# 2018 SEASON WEEKLYGUIDE



WASHINGTON REDSKINS AT NEW ORLEANS SAINTS OCTOBER 8, 2018 | NEW ORLEANS, LA



21300 Redskin Park Drive | Ashburn, VA 20147 | 703.726.7000 @Redskins | www.Redskins.com



REGULAR SEASON - WEEK 5 WASHINGTON REDSKINS (2-1) AT NEW ORLEANS SAINTS (3-1)

Monday, Oct. 8 | 8:15 p.m. ET Mercedes-Benz Superdome (73,208) | New Orleans, La.



# REDSKINS, SAINTS FACE OFF ON MONDAY NIGHT FOOTBALL

The Washington Redskins will make their first prime time appearance of the 2018 season when they face the New Orleans Saints on Monday Night Football. Kickoff from the Mercedes-Benz Superdome is scheduled for 8:15 p.m. ET.

The match-up features one of the NFL's premiere defenses against one of the league's top scoring offensive units.

The Redskins enter Week 5 following the bye week with the No. 2 ranked defense in points per game [14.7 avg.]. The Redskins are also ranked third in total yards per game (278.0 avg.) and passing yards per game (187.3 avg.). The unit has not allowed a 300-yard passer this season. The Saints rank among the NFL's top five in yards per game (418.3 avg.) and points per game (34.3 avg.)

The offense will look to continue its versatility following a Week 3 win over Green Bay. Running back Adrian Peterson's career milestones have added incentives to the 2018 campaign. After passing Jim Brown for No. 10 on the NFL's all-time list for rushing yards in Week 1, Peterson recorded two rushing touchdowns against the Packers to take sole position of seventh on the NFL's all-time list.

# MEDIA CENTER

#### REDSKINS PR:

 Tony Wyllie
 Senior Vice President

 Zena Lewis
 Director of Communications

 Sean DeBarbieri
 Media Services Coordinator

 Tish Carmona
 Corporate Communications

wylliet@redskins.com lewisz@redskins.com debarbieris@redskins.com carmonat@redskins.com

#### MEDIA INFORMATION:

Media Guide and Online Media Portal: redskins.1stroundmediagroup.com

#### MEDIA AVAILABILITY:

Tuesday (10/2): Wednesday (10/3):	No availability 1 p.m.: Practice Jay Gruden press conference following practice Alex Smith press conference before practice at noon Open Locker Room following practice
	Saints Conference Call:
	3:30 p.m. Head Coach Sean Payton
Thursday (10/4):	1 p.m.: Practice
	Jay Gruden press conference following practice Greg Manusky press conference following practice Open Locker Room following practice
Friday (10/5):	12:15 p.m.: Practice
	Jay Gruden press conference following practice
	Open Locker Room following practice
Saturday (10/6):	No availability
Sunday (10/7):	No availability
Monday (10/8):	1 p.m.: Washington Redskins at New Orleans Saints

#### GAME CENTER SERIES HISTORY: Redskins trail all-time series, 17-9 All meetings in regular season play Last meeting: Nov. 19, 2017 (34-31 OT, NO) TELEVISION: ESPN Joe Tessitore (play-by-play) Jason Witten (color) Lisa Salters (sidelines) Booger McFarland (field analyst) RADIO: Redskins Radio Network Larry Michael (play-by-play) Chris Cooley (analysis) Rick "Doc" Walker (sidelines) Westwood One Sports Kevin Harlan (play-by-play) Kurt Warner (color) WestwoodOne Ross Tucker (sidelines)

# **REDSKINS 2018 SCHEDULE/RESULTS**

PRESEASON DATE Aug. 9 (Thu.) Aug. 16 (Thu.) Aug. 24 (Fri.) Aug. 30 (Thu.)	OPPONENT at New England Patriots vs. NEW YORK JETS # vs. DENVER BRONCOS at Baltimore Ravens	TV NBC4/NBCSN ESPN/ABC7 NBC4/NBCSN NBC4/NBCSN	15-13 W 29-17 L
<u>REGULAR SEAS</u> DATE		ту	TIME/RESULT
	at Arizona Cardinals	FOX	24-6 W
Sept. 9	vs. INDIANAPOLIS COLTS	CBS	24-6 W 21-9 I
Sept. 16 Sept. 23	vs. GREEN BAY PACKERS	FOX	31-17 W
Sept. 23	BYE	FUX	31-17 VV
Oct. 8 (Mon.)	at New Orleans Saints #	ESPN	8:15 p.m.
Oct. 14	vs. CAROLINA PANTHERS	FOX	1:00 p.m.*
Oct. 21	vs. DALLAS COWBOYS	CBS	4:25 p.m.*
Oct. 28	at New York Giants	FOX	1:00 p.m.*
Nov. 4	vs. ATLANTA FALCONS	FOX	1:00 p.m.*
Nov. 11	at Tampa Bay Buccaneers	FOX	1:00 p.m.*
Nov. 18	vs. HOUSTON TEXANS	CBS	1:00 p.m.*
Nov. 22 (Thu.)	at Dallas Cowboys #	FOX	4:30 p.m.
Dec. 3 (Mon.)	at Philadelphia Eagles #	ESPN	8:15 p.m.
Dec. 9	vs. NEW YORK GIANTS	FOX	1:00 p.m.*
Dec. 16	at Jacksonville Jaguars	FOX	1:00 p.m.*
TBD	at Tennessee Titans	TBD	TBD
Dec. 30	vs. PHILADELPHIA EAGLES	FOX	1:00 p.m.*
All times Easter	n * Subject to	o Flexible Sched	uling

 All times Eastern
 \* Subject to Flexible Scheduling

 Home games bolded
 # Nationally televised

 Alumni Homecoming Weekend
 \* Nationally televised

# CLASS OF 2018: BOBBY BEATHARD ENSHRINED IN THE PRO FOOTBALL FAME

**RICHMOND, Va. (Aug. 4, 2018)** — Former Washington Redskins General Manager Bobby Beathard was enshrined in Canton, Ohio at the Pro Football Hall of Fame as a member of the Class of 2018. Beathard, the architect behind some of the most legendary teams in Redskins lore, was presented by former Washington Redskins head coach and Pro Football Hall of Famer Joe Gibbs.

Beathard's illustrious career as an NFL executive included 11 seasons as General Manager of the Redskins from 1978-88. After taking the job on Feb. 24, 1978, Beathard guided the organization to three Super Bowl appearances, including victories in Super Bowls XVII and XXII. Many of the players he acquired remained on the roster for the team's Super Bowl XXVI victory as well.

In Beathard's 11 seasons as General Manager, the Redskins averaged 9.5 wins a year. The team posted a regular season winning percentage of .625 (105-63) in that time frame, best in the NFC and second-best in the NFL. No team in that time frame posted a better postseason winning percentage than the Redskins, who went 11-3 in postseason play in his tenure for a winning percentage of .786.

Draft classes during Beathard's tenure featured three members of the Pro Football Hall of Fame, including wide receiver Art Monk (1980, No. 18 overall), guard Russ Grimm (1981, No. 69) and cornerback Darrell Green (1983, No. 28).

The classes also featured four additional members of the Redskins Ring of Fame, including linebacker Monte Coleman (1979, No. 289), defensive end Dexter Manley (1981, No. 119), defensive end Charles Mann (1983, No. 84) and quarterback Mark Rypien (1986, No. 146).

Additionally, Beathard oversaw the college free agent additions of Redskins Ring of Famers Jeff Bostic and Joe Jacoby and supplemented the team with a number of former USFL stars, including quarterback Doug Williams and wide receivers Gary Clark and Ricky Sanders. All of the players listed were led on the field by Coach Gibbs, the former San Diego Chargers offensive coordinator whom Beathard hired prior to the 1981 season.

Beathard began his career as a part-time scout for the American Football League's Kansas City Chiefs in 1963. He earned an AFL championship ring with the organization in 1966 en route to the team's berth in Super Bowl I. He would later serve as a scout for the Atlanta Falcons from 1968-71 and as Director of Player Personnel for the Miami Dolphins from 1972-77 prior to joining the Redskins. He finished his career as General Manager of the San Diego Chargers, serving in that capacity from 1990-2000. In all, Beathard's teams made seven Super Bowl appearances, including one by Kansas City (1966), two by Miami (1972-73), three by Washington (1982-83 and 1987) and one by San Diego (1994).

Beathard was born in Zanesville, Ohio, on Jan. 24, 1937. He grew up in the Los Angeles area and attended El Segundo H.S. before playing quarterback at Cal Poly-San Luis Obispo, where he helped lead the 1957 and 1958 teams to consecutive 9-1 records.





Bobby Beathard (L) and Joe Gibbs (R) unveil Beathard's Pro Football Hall of Fame bust during the enshrinement ceremony in Canton, Ohio. - photo courtesy of the Pro Football Hall of Fame



# NFL WINNING PERCENTAGES (1978-88)

Under Beathard's guidance from 1978-88, the Redskins compiled a 105-63 regular season record (.625, No. 2 in the NFL) and an 11-3 postseason record (.786, No. 1) for a combined winning percentage of .637, the highest mark in the NFL in that timeframe.

#### COMBINED REGULAR SEASON & POSTSEASON WINNING PCT. [BEATHARD'S TENURE IN WASHINGTON, 1978-88]

Team	W	L	т	Pct.
1. Washington Redskins	116	66	0	0.637
2. Miami Dolphins	113	67	1	0.627
3. Chicago Bears	108	70	0	0.607
4t. Denver Broncos	106	71	1	0.598
4t. Los Angeles Raiders	107	72	0	0.598



# WHAT TO WATCH FOR THIS WEEK



» **Redskins** recording 300 or more net yards in a game for a fourth consecutive week and 400 or more yards for the second time this season.

» **Redskins** scoring 20 or more points in the first half for the third time this season and the first time since scoring that many points in the first half in three games since 2016.

» Alex Smith (2,943) completing 27 passes to pass Boomer Esiason (2,969) for 26th on the NFL's all-time list.

 $\,$  » Running Back Adrian Peterson (102) scoring three rushing touchdowns to pass Hall of Famer John Riggins (104) for sixth on the NFL's all-time list.

» **Peterson** (6) recording 200 or more yards rushing and setting an NFL record for the most career games with 200-plus yards rushing. He is currently tied with Hall of Famer O.J. Simpson (6) for the NFL record.

» **Peterson** (25) scoring two or more rushing touchdowns to move into sole possession of fourth place on the NFL's list of career games with two-plus rushing touchdowns. He is currently tied with Shaun Alexander (25), Marcus Allen (25) and Priest Holmes (25).

» **Peterson** (12,512) rushing for 228 yards and passing Hall of Famer Tony Dorsett for ninth on the NFL's all-time list.

» **Peterson** (14,627) registering 185 yards from scrimmage to pass Jim Brown (14,811) for 26th on the NFL's all-time list.

» **Peterson** (14,627) registering 264 yards from scrimmage to pass Ricky Watters (14,891) for 25th on the NFL's all-time list.

» **Peterson** (107) scoring three offensive touchdowns to pass Barry Sanders (109) for 10th on the NFL's all-time list.

» Running Back **Chris Thompson** (1,281) compiling 103 receiving yards to move into 10th on the all-time franchise list for career receiving yards by a running back passing Eddie Saenz (1,327), Clinton Portis (1,340) and Clarence Harmon (1,383).

» **Thompson** (1,281) registering 125 receiving yards to pass Mike Thomas (1,405) for the ninth most career receiving yards by a running back in Redskins history.

» **Thompson** (1,281) recording 181 receiving yards to pass Jim Podoley (1,461) for the eighth most career receiving yards by a running back in Redskins history.

» **Thompson** (149) hauling in two receptions to pass Larry Centers (150) for the seventh most by a running back in franchise history.

» **Thompson** (149) recording six receptions to pass Kelvin Bryant (154) for the sixth most by a running back in franchise history.

» **Thompson** (149) snagging 17 receptions to pass Ladell Betts (165) for the fifth most by a running back in franchise history.

» Tight end **Jordan Reed** (2,981) registering 17 receiving yards to pass No. 14 Rod Gardner (2,997) on the Redskins all-time list and notching 139 receiving yards to pass No. 13 Roy Jefferson (3,119).

» **Reed** (23) catching two touchdowns to take sole position of No. 10 among Redskins all-time touchdown receptions.

» Wide Receiver **Jamison Crowder** (657) recording 138 punt return yards to pass No. 7 Dick James (794) on the Redskins all-time list.

» **Crowder** (one) returning a punt for a touchdown to become the eighth Redskins player to record multiple career punt return touchdowns, joining Brian Mitchell, Rickie Harris, Dick Todd, Bert Zagers, Cliff Battles, Mike Nelms and Johnny Williams.

 $\,$ » Tight end **Vernon Davis** (552) chasing No. 8 Jimmy Graham (572), No. 7 Heath Miller (592) and No. 6 Greg Olsen (641) on the NFL's list of career receptions by a tight end.

» **Davis** (60) catching a touchdown pass to break a tie with former Redskins great Jerry Smith for seventh on the list of career touchdown receptions by a tight end in NFL history.

» **Davis** (60) chasing Shannon Sharpe (62) for the sixth-most career touchdown receptions by a tight end in NFL history. » **Davis** (1,317) recording 105 receiving yards to move into 9th alltime for a tight end in Redskins history, passing Jamie Asher (1,421).

 $\,$  » Cornerback  $Quinton\ Dunbar\ recording\ his\ second\ interception\ of the season\ giving\ him\ a\ career\ single\ season\ high\ in\ interceptions\ with\ two.$ 

 $\,$  » Linebacker Zach Brown recording three tackles for loss to capture 50 for his career.

» Defensive lineman **Matt Ioannidis** recording a sack in four-consecutive weeks for the first time in his career and becoming only the 10th Redskin to ever accomplish the feat.

» Linebacker **Ryan Kerrigan** starting his 116th consecutive regular season game, the longest active streak among active NFL linebackers. Kerrigan has not missed a start in his NFL career.

» Kerrigan remaining as one of six NFL players (and only three non-quarterbacks) to have started every game since the start of the 2011 season (Brandon Carr, Patrick Peterson, Philip Rivers, Matt Ryan and Matthew Stafford).

» **Kerrigan** recording his fourth career interception return touchdown to take sole possession of second-most in franchise history. He is currently tied with DeAngelo Hall, Monte Coleman, Andre Collins, Brig Owens and Mike Bass (three each).

» **Kerrigan** registering a sack for at least two yards to record 500 career sack yards.

» Linebacker Pernell McPhee appearing in his 100th career game.

» Kicker **Dustin Hopkins** (334) scoring 15 points and passing Hugh Taylor (348) and Gary Clark (348) for 8th on the Redskins all-time scoring list.

» **Hopkins** (five) kicking his sixth career field goal of 50 yards or more to take sole possession of third-most in team history.

» **Hopkins** (20) connecting on two field goals from 40-49 yards to pass Graham Gano (21) for fifth on the franchise list for career field goals made from that distance.

### A WIN OVER THE SAINTS WOULD

... push the Redskins to a 3-1 record.

 $\dots$  give the Redskins their first 3-1 start in the first four games of the regular season since 2011.

... improve the Redskins to 2-0 in their first two road games.

 $\ldots$  give the Redskins their first 2-0 start on the road since the 2016 season.

...put the Redskins at 3-0 against the NFC.

 $\ldots$  be the first time the Redskins started a season 3-0 against NFC foes since 2005.

... be the Redskins' 29th all-time victory on Monday Night Football.

... end the Redskins' five game skid on Monday Night Football.

...improve the Redskins all-time regular season record against New Orleans to 18-9 and lift the team's road record against the Saints to 10-4.

...hand the Redskins their first win in New Orleans since 2012.

...give the Redskins their third consecutive victory following the bye week.

# HEAD COACH JAY GRUDEN

Jay Gruden enters his fifth season with the Washington Redskins in 2018 after being named the 29th head coach in franchise history on January 9, 2014.

Previously a decorated quarterback in the college and Arena Football League ranks and a successful NFL assistant, Gruden has showcased his offensive acumen honed from his diverse football background throughout his tenure with the Redskins.

In 2017, the Redskins won at least seven games for their third straight season for the first time since a four-year streak from 1999-2002, marking the fourth-longest streak of seven-win seasons in team history. Gruden's team reached seven wins despite dealing with substantial injury issues throughout the season, as 72 different players appeared in game action for the squad, the second-most used by the team in a single season since the 1970 AFL-NFL merger, trailing only the 108 used to complete the 1987 strike season.

Among the team's highlights in the 2017 season was the team's 4-0 record against NFC West opponents, the franchise's second full-division sweep since NFL realignment in 2002 and the team's first since 2005. The season also produced three Pro Bowlers, with linebacker Ryan Kerrigan, guard Brandon Scherff and tackle Trent Williams all earning return selections among the league's best.

A year earlier, Gruden guided the Redskins to an 8-7-1 record in 2016, giving the franchise back-to-back winning seasons for the first time since 1996-97. The team was led by Gruden's recordshattering offense, which posted team records in total net yards (6,545), net passing yards (4,758) and yards per play (6.40), ranking in the Top 3 in the NFL in all three categories.

Gruden's offense — once called "easily one of the three or four best designed offenses in the NFL" by Andy Benoit of The MMQB was more than just historically efficient and explosive that season. The distribution of the offensive contributions allowed eight Redskins players (DeSean Jackson, Pierre Garçon, Jamison Crowder, Rob Kelley, Chris Thompson, Jordan Reed, Vernon Davis and Matt Jones) to finish the season with at least 500 yards from scrimmage, tying the 2011 New Orleans Saints for the most in a single season in NFL history.

In 2015, Gruden led the Redskins to an NFC East Championship, posting a 9-7 record to complete the second "worst-to-first" turnaround in team history. Gruden became the sixth coach in team history to lead the Redskins to a playoff berth within the first two vears at the helm, joining Ray Flaherty, Dutch Bergman, Dudley DeGroot, George Allen and Joe Gibbs.

Under Gruden's guidance, the 2015 Redskins featured what was at the time the most prolific passing attack in franchise history. Quarterback Kirk Cousins, named the starter in the middle of the preseason, set then-single-season team records for attempts (543), completions (379), passing yards (4,166) and 300-yard passing games (seven) while throwing 29 touchdown passes, including at least one in all 16 games. Cousins' success coincided with the emergence of tight end Jordan Reed, who finished the season with 87 receptions for 952 yards (both team records for a tight end) with 11 receiving touchdowns.

Gruden assumed control of the Redskins in 2014 and guided the team through a campaign in which three different quarterbacks (Robert Griffin III, Kirk Cousins and Colt McCoy) recorded victories as starters. He installed an offensive system that produced two Pro Bowlers in his first season (tackle Trent Williams and running back Alfred Morris).

Excluding interim coaches, Gruden, 46 at the time of his hiring, became the team's youngest head coaching hire since hiring eventual Pro Football Hall of Famer Joe Gibbs at 40 years of age in 1981. He became the first Redskins head coach hired directly from an offensive coordinator role on another team since Norv Turner in 1994.

Before joining the Redskins, Gruden spent his previous three seasons as offensive coordinator for the Cincinnati Bengals. In his tenure in Cincinnati, the Bengals averaged 10 wins a season, making three consecutive playoff appearances and earning an AFC North championship in 2013. Members of the Bengals' offense accounted for seven Pro Bowl selections in his three seasons in Cincinnati.

Gruden was tasked with the development of guarterback Andy Dalton, a 2011 second-round pick. In three seasons together, Gruden helped Dalton to a 30-18 regular season record as a starter (.625), as Dalton's 30 wins in that time frame ranked tied for fifth-most among NFL quarterbacks. Dalton's 80 passing touchdowns ranked third-most in NFL history for a quarterback in his first three seasons, trailing only Dan Marino (98) and Peyton Manning (85).

Prior to joining the Bengals, Gruden served two years with the Florida Tuskers of the United Football League from 2009-10. In 2009, Gruden served as offensive coordinator as the Tuskers compiled a 6-0 regular season record and earned a UFL championship game berth. In 2010, he assumed the roles of head coach and general manager and led the Tuskers to their second consecutive championship dame appearance.

Gruden coached for seven seasons (2002-08) with the Tampa Bay Buccaneers, earning a Super Bowl championship ring as an offensive assistant in 2002. There he worked under his brother, Jon (then the Bucs' head coach), and current Redskins President Bruce Allen (the Bucs' general manager from 2004-08). Gruden helped quide the Buccaneers to the team's first championship, a 48-21 victory in Super Bowl XXXVII.

Gruden also ranks among the most outstanding players and coaches in the history of the Arena Football League, having won six combined league championships - four as a guarterback and two as a head coach. Gruden played quarterback (2002-03) and served as head coach (2004-08) of the AFL's Orlando Predators while simultaneously working as an offensive assistant with the Buccaneers. In all, Gruden served as head coach of the Predators for nine seasons (1998-2001 and 2004-08), leading the Predators to four championship game appearances and two league titles as a coach. During a two-year hiatus from coaching the Predators in 2002-03, he returned to the playing field as Orlando's quarterback, leading the Predators to playoff appearances in both seasons.

In his eight seasons as a player in the AFL, Gruden completed 1,673-of-2,775 passes (60.3 percent) for 21,578 yards with 398 touchdowns and 99 interceptions. In addition to his time with Orlando, he spent six seasons (1991-96) at quarterback for the Tampa Bay Storm, winning four AFL titles and being named MVP of Arena Bowl VII in 1993. He was also named the 1992 AFL Most Valuable Player and was honored with induction into the AFL Hall of Fame in 1999.

Gruden played quarterback for four seasons for former Redskins draft pick Howard Schnellenberger at the University of Louisville (1985-88) and was a two-time team MVP.

Gruden was born March 4, 1967, in Tiffin, Ohio. He and his wife, Sherry, have three sons – J.J., Joey and Jack – and a grandson, Trey.

#### **GRUDEN FOOTBALL TIMELINE** 1985-88 Quarterback University of Louisville 1989 Student Assistant University of Louisville 1990 **Ouarterback** Barcelona Dragons (WLAF) 1990 Quarterback Sacramento Surge (WLAF) 1990-91 Graduate Assistant University of Louisville 1991-96 Tampa Bay Storm (AFL) Quarterback Nashville Kats (AFL) 1997 Offensive Coordinator 1998-2001 Head Coach Orlando Predators (AFL) 2002-08\* Offensive Assistant Tampa Bay Buccaneers 2002-03\* Quarterback **Orlando Predators** 2004-08\* **Orlando Predators** Head Coach 2009 Florida Tuskers (UFL) Offensive Coordinator 2010 Head Coach Florida Tuskers 2011-13 Offensive Coordinator Cincinnati Bengals 2014-Pres. Head Coach Washington Redskins

\*Held iobs concurrently

# 2018 LEAGUE LEADERS

#### **Redskins Offense**

 $\,$   $\,$  Ranked second in the NFC and third in the NFL in average time of possession (33:31)

» Ranked third in the NFC and fourth in the NFL in interception rate [1.04%]

» Ranked tied for first in the NFL and NFC in Goal to Go percentage (100%)

» Ranked tied for seventh in the NFC in rushing plays of 10 or more yards (13)

» Ranked tied for third in the NFC and tied for seventh in the NFL in first downs per game (23.3)

» Ranked seventh in the NFC in passing first down percentage [37.5%]

» Ranked tied for third in the NFC and tied for fifth in the NFL in 1st downs drawn by a penalty [11]

 $\,$   $\,$  Ranked sixth in the NFC and ninth in the NFL in completion percentage [71.1%]

» Ranked sixth in the NFC and ninth in the NFL in team passer rating [102.2]

» Ranked third in the NFC and fifth in the NFL in rushing yards per game (137.7)

» Ranked seventh in the NFC in rushing attempts (99)

» Ranked first in the NFL and NFC in rushing attempts per game (33.0)

» Ranked seventh in the NFC in rushing plays of 10 or more percentage (13.1%)

» Ranked sixth in the NFC in receiving yards average (11.6)

» Ranked seventh in the NFC in receiving first down percentage [54.5%]

» Ranked seventh in the NFC in average yards at catch [5.8]

» Ranked fourth in the NFC in average yards after catch (5.8)

#### Redskins Defense

» Ranked first in the NFC and second in the NFL in points per game (14.7)

» Ranked tied for sixth in the NFC in interceptions (3)

» Ranked second in the NFC and fourth in the NFL in yard differential per game (105.0)

» Ranked first in the NFC and third in the NFL in yards per game (278.0)

» Ranked sixth in the NFC in kickoff return average (22.0)

» Ranked sixth in the NFC and seventh in the NFL in rushing yards per game (90.7)

» Ranked third in the NFC and fifth in the NFL in first downs per game (16.7)

» Ranked first in the NFC and third in the NFL in yards per play [4.71]

» Ranked second in the NFC and third in the NFL in passing yards per game (187.3)

 $\,$   $\,$  Ranked first in the NFC and third in the NFL in passing yards per play (4.80)

» Ranked fifth in the NFC and tenth in the NFL in interception rate (2.73%)

» Ranked third in the NFC and sixth in the NFL in point differential per game (6.7)

» Ranked tied for first in the NFL and NFC in fourth down percentage (0.00%)

#### **Redskins Special Teams**

» Ranked tied for fifth in the NFC and tied for eighth in the NFL in 40-49 yard field goals made (3)

» Ranked tied for third in the NFC and tied for ninth in the NFL in kickoff touchbacks (8)

» Ranked tied for first in the NFL and NFC in extra point percentage (100%)

» Ranked tied for first in the NFL and NFC in kickoff touchback percentage (86.7%)

 $\,\,$   $\,$  Ranked fifth in the NFC and seventh in the NFL in kickoff average [64.7]

 $\,$   $\,$  Ranked tied for first in the NFL and NFC in kickoff return yards against [44]

» Ranked tied for fifth in the NFC in punts inside the 20 (6)

» Ranked second in the NFC and tied for third in the NFL in punt fair catches (8)

#### **Redskins Players**

 $\,$  > Alex Smith is sixth in the NFC and ninth in the NFL in passer rating (102.2)

» Smith is sixth in the NFC and eighth in the NFL in completion percentage (68.8%)

» Smith is seventh in the NFC in passing first down percentage [37.5%]

» Adrian Peterson is tied for fourth in the NFC and tied for ninth in the NFL in rushing attempts (56)

» Peterson is second in the NFC and third in the NFL in rushing attempts per game [18.7]

» Peterson is tied for fifth in the NFC and tied for seventh in the NFL in rushing plays of over 10 yards (8)

 $\,$  > Paul Richardson Jr. is sixth in the NFC in average yards at catch (11.2)

» Mason Foster is tied for first in the NFC and tied for sixth in the NFL in assisted tackles [14]

» Quinton Dunbar is tied sixth in the NFC in passes defended (4)

» D.J. Swearinger Sr. is tied for fourth in the NFC and tied for

fifth in the NFL in interceptions (2)

# NOTES FROM LAST GAME

» The Washington Redskins defeated the Green Bay Packers, 31-17, at FedExField on Sunday and have now narrowed their deficit in the all-time regular season series record against the Packers to 15-18-1. The Redskins now hold a 3-1 regular season record against the Packers at FedExField.

» The Redskins improved their home record at FedExField to 85-84-1 all-time in regular season play.

» The Redskins moved their regular season record to 2-1. It is the first time the team has opened back-to-back regular seasons with a 2-1 record since starting 2-1 to open the 2007 and 2008 campaigns.

» The Redskins have now earned back-to-back regular season wins against the Packers since defeating Green Bay during the 1986 and 1988 seasons. The win moves the Redskins to a 5-3 record against NFC North opponents under Jay Gruden.

» The Redskins recorded 386 total net yards (166 rushing, 220 passing) and have now recorded 300 or more net yards in a game for a third consecutive week.

» The Redskins scored on drives of 75, 79, 98, and 74 yards and now have recorded at least three scoring drives of 70 or more yards in wins at Arizona Cardinals and against the Green Bay Packers. The last time the Redskins recorded four scoring drives of 70 or more yards was on Nov. 19, 2017 at the New Orleans Saints.

» The Redskins led 28-10 after the first half and have now scored 20 or more points before the break for the second time this season. The last time the Redskins scored 28 or more points in the first half was on Nov. 22, 2012 at the Dallas Cowboys. The Redskins scored 28 points in the second quarter en route to a 38-31 win over their division rival.

» The Redskins have now outscored their opponent 52-24 in the first half and have held the opposition to an average of 8.0 points for the first two quarters.

 $\,$  » The Redskins defense recorded four sacks for the first time since registering four sacks against the Denver Broncos on Dec. 24, 2017.

» Alex Smith's nine-yard touchdown pass to Jamison Crowder in the second quarter capped an eight play, 98-yard drive. According to Pro Football Reference records dating back to 1999, it is the first time since the Redskins have recorded a scoring drive 98 or more yards since they engineered an eight-play, 99-yard drive against the Chicago Bears on Oct. 31, 1999. Brad Johnson capped the drive with a one yard rushing touchdown. The scoring drive ranks second since 1999 and it is now the sixth time the Redskins have recorded a scoring drive of 95 yards or more in that time frame.

» Smith completed 12-of-20 passes for 220 yards with two touchdowns and one interception for a passer rating of 110.4. Smith also rushed for 20 yards on seven attempts.

» Wide receiver Jamison Crowder finished with four receptions for 39 yards (9.8 avg.) and one touchdown. Crowder has now recorded 201 career receptions and with his third reception of the game became the 19th player in Redskins history to record 200 career catches with the team. Crowder recorded his 13th career touchdown giving him his first score since Dec. 24, 2017.

» Tight end Vernon Davis finished with a team high 70 receiving yards from two receptions. His reception of 50 yards was the longest of the season. With his performance, Davis (1,317) moves into 10th all-time in receiving yards among tight ends in Redskins history.

» Running Back Adrian Peterson finished with 120 rushing yards from 19 carries (6.3 avg.) and two rushing touchdowns. Peterson has now recorded 102 career rushing touchdowns and with his first rushing touchdown of the game has now taken sole possession of 7th place on the NFL's all-time list passing Shaun Alexander and Marshall Faulk. Peterson is now three touchdowns shy of passing NFL Hall of Famer and Redskins legend John Riggins for No. 6 on the NFL all-time list for career rushing touchdowns.

» Peterson has now recorded 52 career games with 100 or more

rushing yards. He is currently ranked ninth all-time in this category and trails Curtis Martin and Edgerrin James (57 games) for seventh all-time.

» Peterson has now recorded at least two rushing touchdowns in 25 games played for his career. The last time Peterson scored multiple touchdowns in a game was Oct. 15, 2017 as a member of the Arizona Cardinals. Peterson is the active leader in the category and is tied for the fourth all-time with Marcus Allen, Priest Holmes and Shaun Alexander.

» Peterson has now recorded 17 career games with at least 100 rushing yards and two or more rushing touchdowns. He is currently ranked tied for sixth in this category all-time with Eric Dickerson and Barry Sanders.

» Peterson (14,627) registered 120 scrimmage yards to pass Marvin Harrison (14,608) for 27th on the NFL's all-time list.

» Peterson increased his career totals against the Green Bay Packers in rushing yards (1,899) and rushing touchdowns (14). He now ranks third all-time in rushing yards against the Packers behind Walter Payton (2,484) and Barry Sanders (2,059) and trails Payton (19) in rushing touchdowns for first on the list.

» Center Tony Bergstrom made his eighth career start, seventh at center and the fourth with the Washington Redskins at the position.

» Tight end Jordan Reed hauled in four receptions for 65 receiving yards. With his performance, he has now passed Bill Anderson for No. 15 on the Redskins all-time list in receiving yards.

» Paul Richardson Jr. scored his first touchdown as a Redskin. The 46-yard touchdown reception was the second longest of his career. He registered a 61-yard touchdown reception against Jacksonville on Dec. 10, 2017.

» Center Chase Roullier started at left guard in place of veteran Shawn Lauvao. It is the first time Roullier has started at the position after making nine consecutive starts at center.

» Defensive lineman Jonathan Allen recorded five tackles (three solo) and a game-high two sacks for a loss of 14 yards. Allen's two sacks are a career high for sacks in a game.

» Linebacker Mason Foster recorded 10 total tackles (two solo) and has now recorded double-digit tackles in back-to-back games since recording tackles in double figures since Week 14 and 15 of the 2016 season.

» Defensive lineman Matt loannidis finished with two tackles, a quarterback hit, a tackle for loss and one sack for a loss of seven yards. Ioannidis has now recorded a sack in three consecutive weeks for the first time in his career.

» Linebacker Ryan Kerrigan started his 115th consecutive regular season game, the longest active streak among active NFL linebackers. Kerrigan has not missed a start in his NFL career. At the end of the game, he remains one of six NFL players (and only three nonquarterbacks) to have started every game since the start of the 2011 season (Brandon Carr, Patrick Peterson, Philip Rivers, Matt Ryan and Matthew Stafford).


» Safety Montae Nicholson recorded eight tackles (four solo) for a career high in tackles for a single game.

» Cornerback Fabian Moreau made a consecutive start for the first time in his career and registered his first career forced fumble. Moreau also finished the game with four tackles (three solo) for a career high in a game.

» Defensive lineman Daron Payne recorded his first career sack after sacking Green Bay Packers quarterback Aaron Rodgers in the third quarter for a loss of four yards. Payne also finished the game with five tackles (four solo).

» Kicker Dustin Hopkins (330) scored on a 35-yard field goal for his only attempt of the game. With the score, Hopkins passed Shaun Suisham for 4th on the Redskins kickers' all-time scoring list.

# THE OPPONENT



The New Orleans Saints enter the game with a 3-1 record following three consecutive wins. Head coach Sean Payton returns for his 12th season, after leading the Saints to the postseason last year.

Quarterback Drew Brees continues to build on his Hall of Fame career and is already off to a fast start in 2018. Brees is 122-for-161 for 1,295 yards and eight touchdowns. Brees also needs just 201 yards to pass Peyton Manning and Brett Favre to become the NFL's

all-time leader in passing yards.

Running back Alvin Kamara continues to build on his Rookie of the Year performance from last season and will get reinforcements in the backfield with Mark Ingram making his season debut. Kamara has recorded 611 all-purpose yards, with 56 rushing attempts and 35 receptions, and a combined six touchdowns.

Wide receiver Michael Thomas ranks fourth in the league in receiving yards. Thomas has recorded 42 receptions for 445 yards and three touchdowns. Veteran tight end Benjamin Watson and wide receiver Ted Ginn Jr. round out a talented receiving corps.

Demario Davis and Cameron Jordan lead an explosive front seven for the Saints. Davis leads the team in tackles with 37 and has also forced a fumble and recorded two sacks. Jordan leads the team with four sacks and has tallied 15 tackles in four games.

Defensive backs Marshon Lattimore and Marcus Williams lead the Saints' pass defense. Lattimore has 13 tackles and a forced fumble this season while Williams has 15 tackles and an interception.

Veteran kicker Wil Lutz continues to spotlight special teams play. He has connected on 10-of-11 field goals, including a long of 49 yards. The three-year veteran holds a career field goal percentage of 85.2.

2018 I FAGIIF DANKINGS

2018	LEAUUE KANKINU	5
REDSKINS 23 17 14 5 18 14 14 3	OFFENSE Pts/Game Yds/Play Yds/Game Rush Yds/Game Pass Yds/Game 3rd Down Pct. Time of Poss.	SAINTS 3 6 4 18 7 20 10
REDSKINS 2 3 3 7 3 20	DEFENSE Pts/Game Yds/Play Yds/Game Rush Yds/Game Pass Yds/Game 3rd Down Pct.	SAINTS 29 29 24 3 30 28

# SEAN PAYTON



Since he was hired as head coach of the New Orleans Saints in 2006, Sean Payton has led the Saints to five playoff berths, three NFC South division titles and the franchise's first World Championship in Super Bowl XLIV.

Payton has a 93-61 overall record (.604), including a 6-4 postseason mark (.600). Throughout his tenure, Payton holds the franchise's top winning percentage (.604) for a head coach and ranks seventh among current NFL head coaches (min. 50 games). He's one win short of sur-

passing Jim Mora (93 victories from 1986-96) for the most victories by a head coach in team history.

Payton is the longest tenured head coach in the NFC South and trails only New England's Bill Belichick (2000), Cincinnati's Marvin Lewis (2003) and Green Bay's Mike McCarthy (hired one week prior to Payton in 2006) in active tenure.

Payton has presided over prolific offenses since his arrival, leading the league in net yards per game in 2006, 2008, 2009, 2011 and 2014, and finishing first in scoring in 2008 and 2009. These are the only five times the Saints have led the NFL in offense. Ranking in the top ten offensively every season since Payton arrived, the Saints have the third-longest streak (10 seasons) in the NFL since the 1970 AFL-NFL merger. In team history, the Saints have scored at least 45 points on 17 separate occasions with 13 of these outputs occurring under Payton's watch. During his tenure, the Saints have set 26 team single-season records, four of them NFL marks. He's also sent 16 players with a total of 36 selections to the Pro Bowl and earned the honor of coaching the NFC squad following the 2006 season.

Payton was hired as the 14th head coach in Saints history on Jan. 18, 2006 after serving as a member of the Dallas Cowboys coaching staff from 2003-05 under 2013 Pro Football Hall of Fame inductee Bill Parcells. In 2009, en route to the Super Bowl XLIV title, Payton guided the Saints to the team's second NFC South title in four seasons with a 13-3 record. Along the way the Saints set a franchise-record for most regular season wins in a season [13] and posted the franchise's longest winning streak and best start when they won their first 13 contests.

Prior to his time in New Orleans and Dallas, Payton spent four years with the New York Giants (1999-2002), the last three as offensive coordinator after spending his first season as quarterbacks coach. He spent 1997 and 1998 as Philadelphia's quarterbacks coach.

Following the 1993 season, Payton moved to Miami (Ohio) (1994-95) where he was quarterbacks coach. He spent 1996 as quarterbacks coach at Illinois before entering the NFL with Philadelphia.

Payton wrapped two coaching stints at San Diego State University (1988-89 and 1992-93) around a stop at Indiana State (1990-91).

Payton earned a bachelor's degree in communications at Eastern Illinois. The three-time AP All-American selection had professional stints with Chicago of the Arena Football League, Ottawa of the Canadian Football League and the Chicago Bears in 1987. Payton was inducted into the Eastern Illinois Hall of Fame in September of 2000.

# SERIES HISTORY

Monday's matchup between the Redskins and Saints is the second meeting on Monday Night Football and the 27th all-time meeting between the two franchises dating back to their first meeting on Sept. 24, 1967.

In their last meeting on Monday Night Football, the Redskins dropped a 20-3 decision to the Saints on Nov. 23, 1992. The Redskins hold a 17-9 record against the Saints all-time, with all 26 meetings coming in regular season play.

A win on Monday would give the Redskins five victories in their last seven meetings with the Saints dating back to 2006. The Redskins have scored 30 or more points in the last four contests against the Saints and have won two of the contests by reaching the 40-point mark.

Included below are the 26 previous games contested between the Redskins and Saints:

Date 9/24/1967 12/17/1967 9/22/1968 9/21/1969 12/14/1969 10/31/1971 10/28/1973 9/21/1975 10/26/1980 12/26/1982 10/5/1986 11/6/1988 10/1/1989 11/23/1992 9/11/1994 12/30/2001 10/13/2002 11/30/2003 12/17/2006 9/14/2008 12/6/2009 0/0/2012	Gameat New Orleansvs. New Orleansat New Orleansat New Orleansat New Orleansvs. New Orleansat New Orleansvs. New Orleansat New Orleansat New Orleansvs. New Orleansat New Orleansvs. New Orleansat New Orleansat New Orleansat New Orleansvs. New Orleans	Result         30-10 W         30-14 L         37-17 L         26-20 W         17-14 W         24-14 W         19-3 L         41-3 W         14-10 L         22-14 W         27-10 W         14-6 W         27-24 W         16-14 W         31-17 W         20-3 L         38-24 W         40-10 W         43-27 L         24-20 L         16-10 W         29-24 W         33-30 (0T) L



# LEADING THE FAN EXPERIENCE

In May, the Washington Redskins hired Brian Lafemina as the team's President of Business Operations and Chief Operating Officer.

In this newly created role, Lafemina will oversee all club business operations and report directly to Owner Dan Snyder.

"Nothing could have prepared me more for this role than working at the NFL," Lafemina said. "Dan first approached me about a year ago to discuss the possibility of me joining the Redskins. During that time, I was able to see first-hand his passion for the Redskins, the game of football and his deep commitment to the Washington, D.C. community. Working with Dan and Bruce Allen to develop a new dynamic stadium that matches the vibrancy of this organization and its fan base will be an exciting challenge and one of our top priorities. I would also be remiss if I didn't thank everyone I have worked with at the NFL, starting with Roger Goodell."

Lafemina spent eight years at the NFL, leading Club Business Development and building the team that works to create and share best practices across all of the NFL's 32 member clubs. During his tenure, the league saw significant growth in game day fan satisfaction, season ticket sales, suite sales, local sponsorship and media revenue. In addition, Lafemina led or played key roles in leaguewide initiatives on fan experience, ticketing strategy, Super Bowl strategy, Pro Bowl strategy and stadium development.

"I am thrilled to welcome Brian to the Washington Redskins. Brian has been one of the most highly regarded NFL executives amongst league ownership for many years because of his deep understanding of our business, his focus on partner relationships and his genuine belief that fans must be at the center of every decision we make. Brian is coming to Washington with fresh thinking and big ideas to implement, and I have full confidence that with Brian's addition and with Bruce Allen continuing as team President, the Redskins' success will continue to grow, both on and off the field."

- Redskins Owner Daniel M. Snyder



Before joining the NFL, Lafemina spent 22 years at The Madison Square Garden Company in a variety of roles, starting as an intern and working his way up to Senior Vice President of Madison Square Garden Sports, where he was responsible for managing the business operations of the New York Knicks and New York Rangers.

Lafemina is a 1989 graduate of Rutgers University, where he earned his bachelor's degree in economics.

# NOTABLE REDSKINS/SAINTS CONNECTIONS

#### Former Saints on Redskins:

WR Michael Floyd (2018) K Dustin Hopkins (2014) T Ty Nsekhe (2014) RB Adrian Peterson (2017)

#### Former Redskins on Saints:

Offensive Coordinator Peter Carmichael (2001) Linebackers Coach Mike Nolan (1997-99) Defensive Assistant Coach Leigh Torrence (CB-Player, 2006-08) Special Teams Coordinator Bradford Banta (2014-16) G Josh LeRibeus (2012-15)

#### Redskins from Louisiana:

Wide Receivers Coach Ike Hilliard (Patterson, La.)

Head Strength & Conditioning Coach Chad Englehart (Abita Springs, La.)

Vice President of Player Personnel Doug Williams (Zachary, La.) S Deshazor Everett (DeRidder, La.) CB Danny Johnson (Jackson, La.)

#### Saints from the D.C./Maryland/Virginia area:

Assistant Wide Receivers Coach Ronald Curry (Hampton, Va.) T Jermon Bushrod (King George, Va.) CB Ken Crawley (Washington, D.C.) TE Benjamin Watson (Norfolk, Va.)

#### Redskins who went to college in Louisiana:

Head Strength and Conditioning Coach Chad Englehart (Southeastern Louisiana)

Vice President of Player Personnel Doug Williams (Grambling State)

CB Danny Johnson (Southern)

#### Saints who went to college in the D.C./Maryland/Virginia area:

Offensive Assistant Coach Joseph Brady (William & Mary) Assistant Offensive Line Coach Brendan Nugent (Catholic University of America)

T Jermon Bushrod (Towson)

#### Notable Pro Connections:

Assistant Head Coach/Offensive Line Coach Bill Callahan (1995-97) worked with Saints Head Coach Sean Payton (97-98) for the Philadelphia Eagles. Callahan served as Offensive Line Coach and Payton as Quarterbacks Coach.

Callahan (1998-03), Running Backs Coach Randy Jordan (03) and Director of Football Operations Paul Kelly (98-03) worked for the Oakland Raiders when Saints Assistant Wide Receivers Coach Ronald Curry (WR-Player, 02-08) played there. Callahan served as Head Coach, Jordan as Special Teams Assistant Coach and Kelly as a Coaches Assistant (98-01)/Assistant to the Head Coach (02-03).

Callahan (2008-11), Offensive Coordinator Matt Cavanaugh (2009-12), Special Teams Coordinator Ben Kotwica (07-13), Quarterbacks Coach/Passing Game Coordinator Kevin O'Connell (QB-Player, 10-11) and Saints Special Teams Coach Mike Westhoff (01-12) and Assistant Special Teams Coach Kevin O'Dea (08-09) were all members of the New York Jets. Callahan served as Assistant Head Coach/Offensive Line, Cavanaugh as Quarterbacks Coach, Kotwica as Quality Control Coach (07-08)/Assistant Special Teams (09-12), Westhoff as Special Teams Coach and O'Dea as Special Teams Coordinator.

Cavanaugh (1999-04) worked with Saints Linebackers Coach Mike Nolan (01-04) for the Baltimore Ravens. Cavanaugh served as Offensive Coordinator and Nolan as Wide Receivers Coach (01)/Defensive Coordinator (02-04).

Cavanaugh (2013-14) worked with Saints Assistant Offensive Line Coach Brendan Nugent (13-14) for the Chicago Bears. Saints T Jermon Bushrod (13-15) played there at the time. Cavanaugh served as Quarterbacks Coach and Nugent as Offensive Quality Control Coach.

Defensive Coordinator Greg Manusky (2000) worked with Saints Coach Kevin O'Dea (1996-01) for the Tampa Bay Buccaneers. Manusky served as a Training Camp Coach and O'Dea as Offensive and Defensive Assistant Coach.

Manusky (2002-06) worked with Saints Offensive Coordinator Pete Carmichael (02-05) for the San Diego Chargers. Saints QB Drew Brees (01-05) played there at the time. Manusky served as Linebackers Coach and Carmichael as Offensive Assistant/Quality Control Coach.

Manusky (2007-10), Defensive Line Coach Jim Tomsula (07-15), TE Vernon Davis (06-15) and QB Alex Smith (05-12) and Saints Mike Nolan (2005-08) were all members of the San Francisco 49ers. Manusky served as Defensive Coordinator and Nolan as Head Coach.

Tomsula, Davis and QB Colt McCoy (13) and Saints Assistant Wide Receivers Coach Ronald Curry (13-15) and WR Ted Ginn Jr. (10-12) were all members of the 49ers. Tomsula served as Defensive Line Coach (07-14)/Head Coach (15) and Curry as Offensive Assistant Coach (13-14)/ Wide Receivers Coach (15).

Quarterbacks Coach/Passing Game Coordinator Kevin O'Connell (QB-Player, 2008-09) played with Saints TE Benjamin Watson (04-09) on the New England Patriots.

O'Connell (QB-Player, O9) played on the Detroit Lions when Saints Special Teams Coordinator Bradford Banta (2008-13) worked there.

O'Connell (2015) worked for the Cleveland Browns when Saints LB Craig Robertson (11-15) played there. O'Connell served as Quarterbacks Coach.

Defensive Quality Control Coach Cannon Matthews (2013) also worked for the Browns when Craig Robertson played there. Matthews served as Defensive Coaching Intern.

Matthews worked for the Browns when Saints LB Demario Davis played there in 2016. Matthews served as Assistant Defensive Backs Coach.

Wide Receivers Coach Ike Hilliard (2011) worked with Saints Assistant Head Coach/Tight Ends Dan Campbell (10-15) and Mike Nolan (10-11) for the Miami Dolphins. Hilliard served as Assistant Wide Receivers Coach, Campbell as Tight Ends Coach and Nolan as Defensive Coordinator

Outside Linebacker Coach Chad Grimm (2013-14) worked for the San Diego Chargers when Saints LB Manti Te'O (13-16) played there. Grimm served as Defensive Quality Control Coach.

Director of Player Development Malcom Blacken (2001-09) and Saints Dan Campbell (TE-Player, 06-08), Special Teams Coordinator Bradford Banta (LS-Player, 01-03, 08-13) and Assistant Special Teams Coach Kevin O'Dea (02-03) were all members of the Detroit Lions. Blacken served as Strength and Conditioning Coach, Banta as Assistant Special Teams Coach and O'Dea as Special Teams Assistant Coach.

OL Tony Bergstrom (2012-15) played on the Oakland Raiders when Saints Defensive Coordinator Dennis Allen (12-14) worked there. Allen served as Head Coach.

Bergstrom (2017) played with Saints TE Benjamin Watson (16-17) on the Baltimore Ravens.

LB Zach Brown (2016) played with Saints RB Mike Gillislee (15-16) and RB Jonathan Williams (16) on the Buffalo Bills.

DB Kenny Ladler (2014-15) also played with Mike Gillislee on the Bills.

WR Michael Floyd (2012-16) and S D.J Swearinger Sr. (15-16) played with Saints WR Ted Ginn Jr. (14) and DE Alex Okafor (13-16) on the Arizona Cardinals. Floyd (2017) played with Saints QB Teddy Bridgewater (14-17) on the Minnesota Vikings.

LB Mason Foster (2011-14) played on the Tampa Bay Buccaneers when Saints Kevin O'Dea (14-15) worked there. O'Dea served as Special Teams Coordinator.

Swearinger Sr. (2015) also played for the Buccaneers when Kevin O'Dea worked there.

Foster (2015), DL Ziggy Hood (15) and LB Pernell McPhee (15-17) played with Saints T Jermon Bushrod (13-15) and WR Cameron Meredith (15-17) on the Chicago Bears.

G Shawn Lauvao (2010-13) and QB Colt McCoy (10-12) played with Saints LB Craig Robertson (11-15) and TE Benjamin Watson (10-12) on the Cleveland Browns.

CB Josh Norman (2012-15) played with Saints S Kurt Coleman (15-17), WR Ted Ginn Jr. (13) and LB A.J. Klein (13-16) on the Carolina

# NOTABLE REDSKINS/SAINTS CONNECTIONS

Panthers.

RB Adrian Peterson (2007-16) played with Saints QB Teddy Bridgewater (14-17) and FB Zach Line (13-16) on the Minnesota Vikings.

WR Paul Richardson Jr. (2014-16) played with Saints C Max Unger (09-14) on the Seattle Seahawks.

QB Alex Smith (2013-17) played with Saints S Kurt Coleman (14) on the Kansas City Chiefs. Saints Assistant Special Teams coach Kevin O'Dea worked there in 2013 and served as Assistant Special Teams Coach.

LB Zach Vigil (2015-16) played with Saints T Jermon Bushrod (16-17) on the Miami Dolphins. Saints Assistant Head Coach/Tight Ends Dan Campbell (10-15) worked there and served as Head Coach.

#### Notable College Connections:

Running Backs Coach Randy Jordan (2008-11) worked at Texas A&M when S Deshazor Everett (11-14) and Saints Defensive Assistant Coach Michael Hodges (LB-Player, 08-11) played there. Jordan served as Running Backs Coach.

Assistant Defensive Backs Coach James Rowe (2013) worked at Florida when CB Quinton Dunbar (11-14) and Saints LB Alex Anzalone (13-16) played there. Rowe served as a Graduate Assistant.

DL Caleb Brantley (14-16) also played with Alex Anzalone at Florida.

Dunbar and TE Jordan Reed (09-12) played with Saints RB Mike Gillislee (09-12) at Florida.

Tight Ends Coach Wes Phillips (OB-Player, 97-01) played with Saints Pass Rush Specialist Brian Young (DL-Player, 96-99) at UTEP.

Director of Player Development Malcolm Blacken (2011-12) worked at Colorado when WR Paul Richardson Jr. (10-13) and Saints CB Ken Crawley (12-15) played there. Blacken served as Director of Speed, Strength & Conditioning.

S Troy Apke (2014-17) played at Penn State when Saints Offensive Assistant Coach Joseph Brady (15-16) worked there. Brady served as a Graduate Assistant.

T Geron Christian Sr. (2015-17) and LB Josh Harvey-Clemons (15-16) played with Saints DT Sheldon Rankins (12-15) at Louisville.

WR Michael Floyd (2008-11) played with Saints LB Manti Te'O (09-12) at Notre Dame.

LB Mason Foster (2007-10) played at Washington when Saints Running Backs Coach Joel Thomas (09-12) worked there. Thomas served as Running Backs Coach.

K Dustin Hopkins (2009-12) and RB Chris Thompson (09-12) played with Saints CB Patrick Robinson (06-09) and CB P.J. Williams (12-14) at Florida State.

LB Ryan Kerrigan (2007-10) played at Purdue when Saints Joel Thomas (06-08) worked there. Thomas served as Running Backs Coach.

QB Colt McCoy (2005-09) played with Saints DE Alex Okafor (09-12) at Texas.

LB Preston Smith (2011-14) played with Saints DB J.T. Gray (14-17) at Mississippi State.

TE Jeremy Sprinkle (2013-16) played with Saints DL Mitchell Loewen (11-15) and RB Jonathan Williams (12-15) at Arkansas. Saints Joel Thomas (13-14) worked there and served as Running Backs Coach.

LS Nick Sundberg (2005-08) played with Saints DE Cameron Jordan (07-10) at California.

	SER	RIES SUPERLATIVES	
		<u>REDSKINS</u>	
<b>PASSING</b> Completions Attempts Yards TDs	30 43 367 4	Jason Campbell, 12/06/09 Patrick Ramsey, 10/13/02 Jason Campbell, 12/06/09 Four Times Last Time: Kirk Cousins, 11/15/15	<b>QB Alex Smi</b> 76-of-127, 85 <b>RB Adrian P</b> 50 att., 179 y <b>RB Chris Th</b>
<b>RUSHING</b> Attempts Yards TDs	32 119 3	Reggie Brooks, 09/11/94 Ladell Betts, 12/17/06 Ray McDonald, 09/24/67	6 att., 71 yard WR Jamison 11 rec., 132 ya WR Paul Ric
<b>RECEIVING</b> Receptions Yards TDs	8 164 2	Two Times Last Time: Gary Clark, 11/18/90 Santana Moss, 09/14/08 Seven Times: Last Time: Jordan Reed, 11/15/15	2 rec., 33 yaı WR Josh Do 4 rec., 81 yar TE Jordan R 3 rec., 29 yaı
<b>DEFENSE</b> Sacks Interceptions	2 2	LaVar Arrington, 10/13/02 Two Times Last Time: Chris Horton, 09/14/08	<b>DE Jonathar</b> First career (
BASSING		<u>SAINTS</u>	<b>NT Daron Pa</b> First career (
<b>PASSING</b> Completions Attempts Yards TDs	35 52 419 3	Drew Brees, 12/06/09 Drew Brees, 09/09/12 Drew Brees, 12/06/09 Two Times Last Time: Drew Brees, 09/09/12	DE Matt loar 1 QBH LB Preston S
<b>RUSHING</b> Attempts Yards TDs	30 165 2	Deuce McAllister, 11/30/03 Deuce McAllister, 11/30/03 Aaron Brooks, 11/30/03	5 tackles (3 s LB Zach Bro 11 tackles (10 LB Mason Fo 34 tackles (2
<b>RECEIVING</b> Receptions Yards TDs	10 146 2	Two Times Last Time: Eric Martin, 11/18/90 Eric Martin, 11/06/88 Two Times Last Time: Brandin Cooks, 11/15/15	<b>LB Ryan Ker</b> 8 tackles (7 s <b>CB Josh Nor</b> 32 tackles (2
<b>DEFENSE</b> Sacks Interceptions	3 2	Darren Howard, 10/13/02 Jay Bellamy, 10/13/02	<b>CB Quinton I</b> First career ( <b>S D.J. Swear</b> 10 tackles (9

# CAREER STATS VS. SAINTS

#### **Projected Offensive Starters**

**QB Alex Smith [four games]:** 76-of-127, 850 yards, 5 TD, 5 INT

**RB Adrian Peterson [three games]:** 50 att., 179 yards

**RB Chris Thompson [two games]:** 6 att., 71 yards

WR Jamison Crowder [two games]: 11 rec., 132 yards, 1 TD

WR Paul Richardson, Jr. (one game): 2 rec., 33 yards

WR Josh Doctson (one game): 4 rec., 81 yards

**TE Jordan Reed [two games]:** 3 rec., 29 yards, 2 TD

> Projected Defensive Starters (Stats according to STATS, INC.)

**DE Jonathan Allen:** First career game vs. Saints

NT Daron Payne: First career game vs. Saints

**DE Matt Ioannidis (one game):** 1 QBH

**LB Preston Smith [two games]:** 5 tackles (3 solo, 2 assist), 1 QBH, 1 TFL

LB Zach Brown [two games]: 11 tackles (10 solo, 1 assist), 1 TFL, 1 PD

LB Mason Foster [seven games]: 34 tackles (21 solo, 13 assist), 3 PD, 1 INT, 1 TD, 1 TFL

LB Ryan Kerrigan [three games]: 8 tackles (7 solo, 1 assist), 3 QBH, 2 sacks, 2 TFL

**CB Josh Norman [seven games]:** 32 tackles (25 solo, 7 assist), 3 PD, 1 INT, 1 FF

**CB Quinton Dunbar:** First career game vs. Saints

S D.J. Swearinger, Sr. [three game]: 10 tackles (9 solo, 1 assist), 1 INT, 1 TFL, 1 FR, 1 PD

S Montae Nicholson [one game]: 4 tackles (4 solo)

# TALE OF THE TAPE

# **OFFENSE**

DEFENSE

REDSKINS		SAINTS	REDSKINS		SAINTS
64	POINTS	137	44	POINTS	121
14	Points in 1st Quarter	20	7	Points in 1st Quarter	31
38	Points in 2nd Quarter	35	17	Points in 2nd Quarter	27
3	Points in 3rd Quarter	14	7	Points in 3rd Quarter	26
9	Points in 4th Quarter	62	13	Points in 4th Quarter	37
7	Offensive Touchdowns	15	6	Offensive Touchdowns	14
3	Rushing TDs	7	2	Rushing TDs	3
4	Passing TDs	8	4	Passing TDs	11
0	Return TDs	0	0	Return TDs	1
5	Field Goals	10	1	Field Goals	5
1149	Yards From Scrimmage	1673	834	Yards From Scrimmage	1562
383	Yards Per Game	418.3	278	Yards Per Game	390.5
201	Total Plays	264	177	Total Plays	241
5.7	Avg. Per Play	6.3	4.7	Avg. Per Play	6.5
5/2	Fumbles/Lost	6/4	4/2	Fumbles/Lost	6/2
1	Had Intercepted	0	3	Had Intercepted	1
16/39	Third-down Conversions	19/48	16/38	Third-down Conversions	21/46
41.0	Third-down Percentage	39.6	42.1	Third-down Percentage	45.7
2/3	Fourth-down Conversions	3/3	0/3	Fourth-down Conversions	1/2
66.7	Fourth-down Percentages	100	0	Fourth-down Percentages	50
22/219	Penalties/Yards	28/301	26/208	Penalties/Yards	22/234
33:31	Time of Possession Avg.	31:24	26:29	Time of Possession Avg.	28:36
	PASSING			PASSING	
96	Pass Attempts	163	110	Pass Attempts	134
66	Pass Completions	123	68	Pass Completions	100
68.8	Completion Percentage	75.5	61.8	Completion Percentage	74.6
767	Passing Yards	1305	597	Passing Yards	1292
255.7	Avg. Yards/Game	326.3	199	Avg. Yards/Game	323
4	Passing Touchdowns	8	4	Passing Touchdowns	11
1	Interceptions	0	3	Interceptions	1
102.2	Rating	114.7	77	Rating	128.7
6	Times Sacked	6	7	Times Sacked	9
5	Completions of 25+ yards	9	3	Completions of 25+ yards	11
	RUSHING			RUSHING	
99	Rush Attempts	95	60	Rush Attempts	98
413	Rush Yards	418	272	Rush Yards	318
4.17	Yards Per Carry	4.40	4.53	Yards Per Carry	3.24
137.7	Yards Per Game	104.5	90.7	Yards Per Game	79.5
3	Touchdowns	7	2	Touchdowns	3
23	First Downs	30	19	First Downs	13
13	Rushes of 10+ yards	9	9	Rushes of 10+ yards	8
	RECEIVING			RECEIVING	
66	Receptions	123	68	Receptions	100
767	Receiving yards	1305	597	Receiving yards	1292
11.6	Yards Per Catch	10.6	8.8	Yards Per Catch	1292
255.7	Yards Per Catch	326.3	199	Yards Per Catch	323
255.7 4	Touchdowns	320.3	4	Touchdowns	323 11
4 36	First Downs	61	27	First Downs	64
5	Receptions of 25+ yards	9	3	Receptions of 25+ yards	11
5		J			11

# LAST MEETING

#### Saints 34, Redskins 31 OT

Associated Press Nov. 19, 2017

NEW ORLEANS -- The New Orleans Saints extended their winning streak to eight games with an unlikely comeback, erasing a 15-point deficit inside the final six minutes or regulation and kicking a short field goal in overtime to defeat the Washington Redskins 34-31 on Sunday.

Mark Ingram capped a 131-yard rushing performance with gains of 20 and 31 yards on back-to-back carries in overtime to set up Wil Lutz's winning 28-yard kick.

Drew Brees passed for 385 yards and two touchdowns, going 11 of 11 for 164 yards and his only two touchdowns on New Orleans' final two possessions of regulation. His first TD went to tight end Josh Hill with 2:53 to go and the last to Alvin Kamara with 1:05 left.

The Saints (8-2) set up their final drive with by stopping Samaje Perine on third-and-1 at the two-minute warning when a first down would have allowed Washington (4-6) to run out the clock.

After Kamara had corralled a bobble while running between two converging defenders to score from 18 yards out, he took a pitch on a misdirection play to the left side and easily reached the end zone for a 2-point conversion as the Superdome crowd -- at least those who hadn't left early -- went wild.

Washington managed to get into winning field-goal range in the final minute of regulation, only to be pushed back by a fluky grounding penalty that appeared to result from Kirk Cousins' miscommunication with a receiver, followed by a sack as time expired.

The Redskins also received the ball first in overtime, but the Saints' hobbled defense, which gave up more yards than in any game during its winning streak, rallied to force a quick punt and Ingram did the rest.

Cousins passed for 322 yards and three touchdowns.

Aggressively looking down field against a hobbled Saints secondary, Cousins completed 22 of 32 passes with no interceptions. His touchdowns went for 40 yards to Ryan Grant, 16 to Chris Thompson and 7 to Jeremy Sprinkle. Grant's TD, which made it 24-13 in the third quarter, capped a drive extended by a successful fake punt on fourth-and-1 from the Redskins 15-yard line.

Perine carried 23 times for 117 yards, including his 1-yard TD.

New Orleans' defense entered the game without veteran safety Kenny Vaccaro and then lost top cornerback Marshon Lattimore at the end of Washington's first possession when he twisted his left ankle while diving to break up a pass in the end zone. The Saints also entered the game without leading tackler and starting middle linebacker A.J. Klein.

The Redskins gained 456 yards -- their second most this season -- against a Saints defense that had not allowed more 347 yards in any game during New Orleans' winning streak.

INJURIES

Redskins: Guard Shawn Lauvao left in the first half with what team officials described as a stinger and did not return. Reserve defensive end Terrell McClain left the game for good in the first half with an injured toe.

Saints: Lattimore tried to return for the first defensive series of the second half, but came off the field soon after and went to the locker room. Defensive end Alex Okafor needed help off the field, favoring his left leg, in the fourth quarter.

### **REDSKINS FALL TO SAINTS, 34-31 OT**

	Redskins	Saints
TOTAL FIRST DOWNS	24	27
By Rushing	6	10
By Passing	15	16
By Penalty	З	1
THIRD DOWN EFFICIENCY	4-12-33%	4-12-33%
FOURTH DOWN EFFICIENCY	2-2-100%	1-1-100%
TOTAL NET YARDS	456	535
Total Offensive Plays (inc. times thrown passing	] 67	66
Average gain per offensive play	6.8	8.1
NET YARDS RUSHING	156	160
Total Rushing Plays	33	23
Average gain per rushing play	4.7	7.0
Tackles for a loss-number and yards	4-5	4-22
NET YARDS PASSING	300	375
Times thrown - yards lost attempting to pass	2-22	2-10
Gross vards passing	322	385
PASS ATTEMPTS-COMPLETIONS-HAD INTERCEPTED	32-22-0	41-29-1
Avq qain per pass play (inc.# thrown passing)	8.8	8.7
KICKOFFS Number-In End Zone-Touchbacks	6-6-2	7-7-7
PUNTS Number and Average	5-49.6	3-39.7
Had Blocked	0	O
FGs - PATs Had Blocked	0-0	0-0
Net Punting Average	38.0	39.7
TOTAL RETURN YARDAGE (Not Including Kickoffs	] 0	38
No. and Yards Punt Returns	0-0	2-38
No. and Yards Kickoff Returns	0-0	4-80
No. and Yards Interception Returns	1-0	0-0
PENALTIES Number and Yards	9-67	7-54
FUMBLES Number and Lost	1-0	0-0
TOUCHDOWNS	4	3
Rushing	1	1
Passing	3	2
EXTRA POINTS Made-Attempts	4-4	3-3
Kicking Made-Attempts	4-4	2-2
Rushing Made-Attempts	0-0	1-1
FIELD GOALS Made-Attempts	1-1	4-4
RED ZONE EFFICIENCY	3-3-100%	2-4-50%
GOAL TO GO EFFICIENCY	2-2-100%	1-2-50%
SAFETIES	0	0
FINAL SCORE	31	34
TIME OF POSSESSION	32:11	30:24
	02.11	00.2 1



# 2018 NFL STANDINGS AND RANKINGS

### NATIONAL FOOTBALL CONFERENCE

<b>East Division</b> <b>Team</b> <b>Redskins</b> Cowboys Eagles Giants	<b>W</b> 2 2 1	L 2 2 3	<b>T</b> 0 0	<b>Pct</b> . <b>667</b> .500 .500 .250	<b>Conf</b> <b>2-0-0</b> 2-2-0 1-1-0 0-2-0	<b>Div</b> <b>0-0-0</b> 1-0-0 0-0-0 0-1-0	<b>Streak</b> Won 1 Won 1 Lost 1 Lost 1
<b>North Division Team</b> Bears Packers Vikings Lions	<b>W</b> 3 2 1 1	<b>L</b> 1 2 3	<b>T</b> 0 1 1 0	<b>Pct</b> .750 .625 .375 .250	<b>Conf</b> 3-1-0 1-1-1 1-1-1 0-2-0	<b>Div</b> 0-1-0 1-0-1 0-0-1 0-0-0	<b>Streak</b> Won 3 Won 1 Lost 2 Lost 1
South Division Team Saints Panthers Buccaneers Falcons	<b>W</b> 3 2 2 1	<b>L</b> 1 2 3	<b>T</b> 0 0 0	<b>Pct</b> .750 .667 .500 .250	<b>Conf</b> 2-1-0 1-1-0 2-1-0 1-2-0	<b>Div</b> 1-1-0 0-1-0 1-0-0 1-1-0	<b>Streak</b> Won 3 Won 1 Lost 2 Lost 2
<b>West Division</b> <b>Team</b> Rams Seahawks 49ers Cardinals	<b>W</b> 4 2 1 0	L 0 2 3 4	<b>T</b> 0 0 0	<b>Pct</b> 1.000 .500 .250 .000	<b>Conf</b> 2-0-0 2-1-0 1-1-0 0-4-0	<b>Div</b> 1-0-0 1-0-0 0-0-0 0-2-0	<b>Streak</b> Won 4 Won 2 Lost 2 Lost 4
<u> i</u>	AME	RICA	N FO	OTBALL	CONFERI	ENCE	
<b>East Division</b> <b>Team</b> Miami Dolphins Patriots Bills Jets	<b>W</b> 5 3 2 1 1	<b>L</b> 1 3 3	<b>T</b> 0 0 0	<b>Pct</b> .750 .500 .250 .250	<b>Conf</b> 3-1-0 2-1-0 0-2-0 0-3-0	<b>Div</b> 1-1-0 1-0-0 0-0-0 0-1-0	<b>Streak</b> Lost 1 Won 1 Lost 1 Lost 3
<b>North Division</b> <b>Team</b> Bengals Ravens Browns Steelers	<b>W</b> 3 1 1	<b>L</b> 1 2 2	<b>T</b> 0 1 1	<b>Pct</b> .750 .750 .375 .375	<b>Conf</b> 2-0-0 3-1-0 1-1-1 0-2-1	<b>Div</b> 1-0-0 1-1-0 0-0-1 0-1-1	<b>Streak</b> Won 1 Won 2 Lost 1 Lost 1
<b>South Division</b> <b>Team</b> Titans Jaguars Texans Colts	<b>W</b> 3 1 1	<b>L</b> 1 3 3	<b>T</b> 0 0 0	<b>Pct</b> .750 .750 .250 .250	<b>Conf</b> 2-1-0 2-1-0 1-2-0 0-2-0	<b>Div</b> 2-0-0 0-1-0 1-1-0 0-1-0	<b>Streak</b> Won 3 Won 1 Won 1 Lost 2
<b>West Division</b> <b>Team</b> Chiefs Broncos Chargers Raiders	<b>W</b> 4 2 1	<b>L</b> 0 2 3	<b>T</b> 0 0 0	<b>Pct</b> 1.000 .500 .500 .250	<b>Conf</b> 3-0-0 1-2-0 1-1-0 1-2-0	<b>Div</b> 2-0-0 1-1-0 0-1-0 0-1-0	<b>Streak</b> Won 4 Lost 2 Won 1 Won 1

# **REDSKINS 2018 SEASON RANKINGS**

OFFENSE	No.	Rank (NFL/NFC)
Yards / Game	383.0	14/7
Yards / Play	5.72	17/8
Rushing Yards / Game	137.7	5/3
Rushing Yards / Play	4.17	17/10
Passing Yards / Game	245.3	18/9
Passing Yards / Play	7.22	9/5
Interception Rate	1.04%	4/3
Sacks / Pass Attempt	6.25%	15/5
First Downs / Game	23.3	7t/3t
3rd Down Pct	41.03%	14/9
4th Down Pct	66.67%	9t/4
Red Zone Pct	54.55%	19t /10t
Goal to Go%	100.00%	11/1t
		· · · · · · · · · · · · · · · · · · ·
Avg Time of Possession	33:31	3/2
Points / Game	21.3	23/11
DEFENSE	No.	Rank (NFL/NFC)
Yards / Game	278.0	3/1
Yards / Play	4.71	3/1
Rushing Yards / Game	90.7	7/6
Rushing Yards / Play	4.53	23/10
Passing Yards / Game	187.3	3/2
Passing Yards / Play	4.8	3/1
Interception Rate	2.73%	10/5
Sacks / Pass Attempt	6.36%	20/11
First Downs / Game	16.7	5/3
3rd Down Pct	42.11%	20/11
4th Down Pct	0.00%	1t/1t
Red Zone Pct	71.43%	24t/12
Goal to Go%	75.00%	20/9
Points / Game	14.70	2/1
Points / Game Point Differential / Game		
	6.7	6/3
Yard Differential / Game	105	4/2
SPECIAL TEAMS	No.	Rank (NFL/NFC)
Field Goals Made	83.33%	18t/9t
Punt Return Avg	6.8	18/7
Kickoff Return Ävg	14.6	32/16
Punt Coverage Avg	12.2	26/13
Kickoff Coverage Avg	22	13/6

# ALL-TIME WINS

The Redskins have the fifth-most victories in NFL history, including both regular season and postseason play.

Franchise (Founded)	Total Wins
1. Green Bay Packers (1921)	773
2. Chicago Bears (1920)	769
3. New York Giants (1925)	712
4. Pittsburgh Steelers (1933)*	651
5. Washington Redskins (1932)	618
* Does not include victories bv 194.	3 combined

Uoes not include victories by 1943 combine "Phil-Pitt Steagles" team

# SKINFORMATION

# **PRONUNCIATION GUIDE**

### PLAYER PRONUNCIATION GUIDE

Troy Apke Geron Christian Sr. Josh Doctson Deshazor Everett Shaun Dion Hamilton Matt Ioannidis Shawn Lauvao Ty Nsekhe Daron Payne Samaje Perine Chase Roullier Brandon Scherff D.J. Swearinger Sr. app-KEY JARE-en DOCK-sun de-SHAY-zor Shawn DEE-on eye-an-NYE-dis luh-VOW en-SECK-he duh-RON sah-MAH-jay / PEE-rhine ROO-lee-ay SCHER-eff SWEAR-in-jurr

#### **RESERVE LISTS**

Arie Kouandjio Manasseh Garner Derrius Guice r-REE / kwan-JOE muh-NESS-uh GICE (rhymes with 'Dice')

#### **COACHING STAFF PRONUNCIATION GUIDE**

Ben Kotwica Kavan Latham Greg Manusky Jim Tomsula cot-WEE-kuh kuh-VON man-US-key tom-SOO-luh

# ROSTER SUPERLATIVES

As of Sept. 22:

Shortest Player
Average Height 6' 0"
Heaviest Player Morgan Moses (335 lbs.)
Lightest PlayerJamison Crowder (177 lbs.)
Average Weight 245.6 lbs
Oldest Player
Youngest PlayerTim Settle (21)
Average Age 23.1 years

### A NOTE ON NAMES

Please include suffixes for the names of safety D.J. Swearinger Sr., offensive tackle Geron Christian Sr. and wide receiver Paul Richardson Jr., in first references when possible.


# COACH MEDIA AVAILABILITY NOTES

On a typical game week, Head Coach Jay Gruden will address media at 2 p.m. on Monday and following practice on Wednesday, Thursday and Friday.

On such weeks, Defensive Coordinator Greg Manusky will address media after practice on Thursday. Offensive Coordinator Matt Cavanaugh will address media following practice on Friday.

Media availability sessions will take place in the Media Interview Room at Inova Sports Performance Center at Redskins Park in Loudon County.

# 2018 MEDIA GUIDE INFORMATION



A digital edition of the 2018 Washington Redskins Media Guide is available for download by directing your browser to <a href="http://redskins.1stroundmediagroup.com">http://redskins.1stroundmediagroup.com</a>.

The bookmarked PDF includes:

- » Bios for executives, coaches, players and other team personnel
- » Rosters and pronunciation guides
- » 2017 recap information
- » Team history and records
- » Information on Redskins facilities and events
- » 2018 media policies and guidelines

The guide is in PDF format and can be viewed with Adobe Acrobat Reader, which can be downloaded for free at <u>get.adobe.com/reader</u>. Furthermore, updated weekly information will be made available throughout the season on the team's online medial portal.

# 2018 DRAFT RECAP

### TEAM DRAFT NOTES

» Dating back to 2011, the Redskins have now selected at least seven players in eight consecutive drafts for the first time since the league adopted the seven-round format in 1994.

» Including their 10 selections in the 2017 NFL Draft, the Redskins have now selected eight or more players in back-to-back drafts for only the third time since the NFL adopted the seven-round format in 1994, including instances in 2011-12, 2014-15 and 2017-18.

» The Redskins made two trades during the draft. On Day 2, the Redskins sent the Nos. 44 and 142 overall picks to the San Francisco 49ers for the Nos. 59 and 74 overall selections. On Day 3, the team traded the Nos. 205 and 231 picks to the Los Angeles Rams for the Nos. 197 and 256 selections.

» Of the Redskins' eight selections, seven were made with picks acquired by trade, including draft-day trades with San Francisco (RB Derrius Guice and T Geron Christian) and the Los Angeles Rams (LB Shaun Dion Hamilton and WR Trey Quinn), an offseason trade with Denver (S Troy Apke and DL Tim Settle) and a 2017 preseason trade with the Rams (CB Greg Stroman).

» The Redskins' seven selections with picks acquired by trades are the team's most since 2011 (eight). The only player selected by Washington with one of the team's original picks was DL Daron Payne with the No. 13 overall selection.

» The Redskins have selected at least four players with picks acquired via trade in each of the last five drafts. It is the team's longest such stretch since a five-draft span from 1985-89.

» The Redskins selected two pairs of college teammates in the same draft for the first time since 2012.

» The Redskins have now selected at least one pair of college teammates in six of the last eight drafts (Nebraska's Roy Helu Jr., DeJon Gomes and Niles Paul in 2011; SMU's Josh LeRibeus and Richard Crawford and Iowa's Adam Gettis and Jordan Bernstine in 2012; Florida State's Chris Thompson and Brandon Jenkins in 2013; Arkansas' Martrell Spaight and Tevin Mitchel in 2015; Alabama's Jonathan Allen and Ryan Anderson in 2017; Alabama's Daron Payne and Shaun Dion Hamilton and Virginia Tech's Tim Settle and Greg Stroman in 2018).

» The 2018 NFL Draft marks the sixth time the Redskins have selected a pair of teammates out of Alabama (1941, 1948, 1951, 1962 and 2017).

» The 2018 NFL Draft marks the first time the Redskins have selected a pair of teammates out of Virginia Tech.

» The Redskins have now selected a pair of college teammates from the same school in back-to-back years for the first time since



1964-65, when the team selected a pair of teammates from Arizona State in both drafts. In those drafts, the Redskins selected Pro Football Hall of Fame HB/WR Charley Taylor and G John Seedborg from Arizona State in 1964, and then added legendary TE Jerry Smith and HB Dave Estrada from the same university in 1965.

» With four selections from the University of Alabama across the 2017-18 drafts, the Redskins selected at least four players from a single school in a two-year span for the first time since selecting T Mark Doak (No. 147 overall), DB Ardell Johnson (No. 277) and G Dennis Pavelka (No. 412) from Nebraska in 1975 and selecting Nebraska DE Dean Gissler (No. 308) in 1976.

» The Redskins made multiple picks in the seventh round for the third consecutive year, marking the team's first three-year stretch with multiple seventh-round picks since selecting at least two players in that round in each of the 2010-12 NFL Drafts.

» The Redskins selected five defensive players and have now picked at least five defensive players in consecutive drafts for the first time since 1989-90, when the draft consisted of 12 rounds.

» The Redskins have now selected at least one defensive lineman in each of the last three drafts (Matt Ioannidis in 2016, Jonathan Allen in 2017 and Daron Payne and Tim Settle in 2018). It marks the first time the team has taken a defensive lineman in three straight drafts since selecting one in each of the 2000-02 drafts, when all three selections were taken in sixth round or later (Del Cowsette in 2000, Mario Monds in 2001 and Greg Scott in 2002).

» The last time the Redskins took a defensive lineman in the fifth round or earlier in three consecutive drafts was from 1991-93 (Bobby Wilson in 1991, Shane Collins in 1992 and Sterling Palmer in 1993).

» All eight of the Redskins' draft picks played their collegiate careers in the Football Bowl Subdivision, marking the sixth straight year the team's entire draft class had played at the FBS level. The last Redskins draft pick to play in the Football Championship Subdivision was South Dakota's Tom Compton (2012).

 $\,$  » Seven of the eight members of the Redskins' draft class played at schools in "Power Five" conferences.

» The Redskins selected three players from the Southeastern Conference, three players from the Atlantic Coast Conference, and one player each from the Big Ten and American Athletic Conferences. The SEC leads all conferences with 14 of the Redskins' 43 selections since 2014, followed by the ACC with 10 selections.

### DL DARON PAYNE (RD. 1, NO. 13)

» Payne was the 467th selection made by the Redskins in the Common Draft era (since 1967) and the 29th first-round selection in that time frame. He is the 60th first-round selection by the Redskins all-time since the institution of the draft in 1936.

» Payne's selection marks the second straight year in which the Redskins have selected a defensive player with their first selection of the draft (DL Jonathan Allen in 2017). The last time the Redskins selected defensive players with their first selection in consecutive drafts was in the 2013-14 drafts, in which the team selected CB David Amerson and LB Trent Murphy, respectively (both in the second round).

» With the first-round selections of Allen and Payne across the 2017-18 drafts, the Redskins have now selected a defensive player in the first round of consecutive drafts for the first time since 2004 (S Sean Taylor) and 2005 (CB Carlos Rogers).

» The selections of Payne and Allen – both University of Alabama products – in the first round of back-to-back years marks the first time the Redskins have selected players from the same school in the first round of consecutive drafts in the Common Draft era. It is the second such occurrence in the team's full draft history, including the selections of Oklahoma's George Thomas and Leon Heath in the 1950 and 1951 drafts, respectively.

» Payne and Allen became the first set of college teammates

# 2018 DRAFT RECAP (CONT.)

from the same position group selected by the same NFL franchise in consecutive first rounds since the San Francisco 49ers took Oregon defensive linemen Arik Armstead and DeForest Buckner in the 2015-16 drafts, respectively.

» Payne is the 10th defensive player selected by the Redskins in the first round since 1999, joining CB Champ Bailey (1999), LB LaVar Arrington (2000), S Sean Taylor (2004), CB Carlos Rogers (2005), S LaRon Landry (2007), DE/LB Brian Orakpo (2009), LB Ryan Kerrigan (2011) and DL Jonathan Allen (2017). Nine of the 10 defensive players selected by the Redskins in the first round in that time frame have earned at least one Pro Bowl selection during their career. The lone exception – Allen – was limited to five games by a season-ending Lisfranc injury as a rookie last year.

» Payne's selection marks the sixth time in the Common Draft era that the Redskins have selected a defensive lineman in the first round, joining Jonathan Allen (2017), Ryan Kerrigan (2011), Brian Orakpo (2009, transitioned to linebacker in 2010), Kenard Lang (1997) and Bobby Wilson (1991). The Redskins also selected Tracy Rocker (1989, third round), Markus Koch (1986, second round), Bob Slater (1984, second round), Duncan McColl (1977, fourth round) and Bill Brundige (1970, second round) with the team's first selections of each of the drafts listed.

» With the selections of Payne and Allen, the Redskins have now used first-round selections on defensive linemen in consecutive drafts for the first time in the Common Draft era.

» Payne is the 24th player from the University of Alabama selected by the Redskins all-time, joining B Riley Smith (1936), B Charley Holm (1939), E Sandy Sanford (1940), T Fred Davis (1941), G Ed Hickerson (1941), G Tony Leon (1943), B Bobby Jenkins (1945), T Fay Mills (1946), B Harry Gilmer (1948), B Lowell Tew (1948), T Dick Flowers (1949), E Ed White (1950), B Eddie Salem (1951), C Elliot Speed (1951), B Billy Hicks (1956), T Billy Neighbors (1962), E Tommy Brooker (1962), DB Steve Higginbotham (1972), DT Thomas Rayam (1990), T Chris Samuels (2000), G Arie Kouandjio (2015), DL Jonathan Allen (2017) and LB Ryan Anderson (2017).

» Payne's selection at No. 13 marks the fifth-highest the Redskins have selected a player from the University of Alabama, trailing B Harry Gilmer (No. 1 in 1948), B Riley Smith (No. 2 in 1936), T Chris Samuels (No. 3 in 2000) and B Lowell Tew (No. 4 in 1948).

» Payne is the eighth Southeastern Conference product selected by the Redskins in the first round in the Common Draft era. The Redskins have now selected an SEC product in the first round of consecutive drafts for the first time since 1999 (Georgia CB Champ Bailey) and 2000 (Alabama T Chris Samuels).

» Payne becomes the third player selected by the Redskins alltime with the No. 13 overall pick, joining FB Ray McDonald (1967) and DE/LB Brian Orakpo (2009).

### RB DERRIUS GUICE (RD. 2, NO. 59)

» Guice was the 468th selection made by the Redskins in the Common Draft era (since 1967) and the 38th second-round selection in that time frame. He is the 56th second-round selection by the Redskins all-time since the institution of the draft in 1936.

» Guice became the first offensive player selected by the Redskins in the second round since the team selected three offensive players in the second round of the 2008 NFL Draft.

» Prior to Guice's selection, the Redskins had selected a defensive player with their last six second-round picks, including the selections of LB Ryan Anderson (2017), S Su'a Cravens (2016), LB Preston Smith (2015), LB Trent Murphy (2014), CB David Amerson (2013) and DL Jarvis Jenkins (2011). (Note: The team did not make a second-round selection in 2012.) The six consecutive secondround picks on defensive players prior to Guice represented the longest stretch used by the Redskins on one side of the ball in the second round in the Common Draft era.

» Guice becomes the first running back selected by the Redskins in the second round since the team drafted Iowa's Ladell Betts with the No. 56 overall pick in 2002.

» Dating back to 2011, the Redskins have now selected a running back in eight consecutive drafts, the team's longest stretch since taking a running back in nine consecutive years across the 1983-91 drafts, which each consisted of 12 rounds.

» Guice is the 12th LSU product selected by the Redskins alltime, joining E Charlie Webb (1946), B Red Knight (1947), E Charlie Webb (1947), B Dan Sandifer (1948), T Ray Potter (1952), B Vince Gonzales (1956), E Billy Shoemake (1959), RB Bob Brunet (1968), TE Robert Royal (2002), S LaRon Landry (2007) and LB Perry Riley (2010).

» Guice becomes the first LSU product selected by the Redskins in the second round in franchise history. His selection marks the fourth-highest the Redskins have selected a player from LSU, trailing S LaRon Landry's selection at No. 6 overall in 2007, B Red Knight's selection at No. 17 overall in 1947 and B Dan Sandifer's selection at No. 28 overall in 1948.

» Including the selections DL Jonathan Allen and LB Ryan Anderson in 2017 and the selections of DL Da'Ron Payne and Guice in 2018, the Redskins have selected four players from the Southeastern Conference with their four most-recent first- and second-round picks. It marks the first time the Redskins have taken four players from the same conference with four consecutive first- or secondround picks in the Common Draft era.

» Guice becomes the sixth player selected by the Redskins alltime with the No. 59 overall pick, joining T Roy Young (1938), T Bob Hendren (1946), T Hank Harris (1947), B Gary Lowe (1956) and FB Jim Snowden (1964).

» Guice was selected with a pick acquired by the Redskins in a draft day trade in which the Redskins sent the Nos. 44 and 142 overall picks to San Francisco in exchange for the Nos. 59 and 75 overall selections. It marked the Redskins first selection using an acquired pick in the 2018 NFL Draft. The No. 59 overall selection originally belonged to the New Orleans Saints, who traded the pick to San Francisco during the 2017 NFL Draft for the right to select 2017 Offensive Rookie of the Year Alvin Kamara.

#### T GERON CHRISTIAN (RD. 3, NO. 74)

» Christian was the 469th selection made by the Redskins in the Common Draft era (since 1967) and the 35th third-round selection in that time frame. He is the 65th third-round selection by the Redskins all-time since the institution of the draft in 1936.

» Christian became the first offensive lineman selected by the Redskins in the third round since the team selected two linemen – T Morgan Moses and G/C Spencer Long – in the third round of the 2014 NFL Draft. Those two players combined to appear in 96 regular season games with 80 starts for the Redskins across the 2014-17 campaigns.

» Christian became the ninth offensive lineman selected by the Redskins in the first three rounds since 2000. Three of the offensive linemen selected in that timespan (Chris Samuels in 2000, Trent Williams in 2010 and Brandon Scherff in 2015) have combined for 14 career Pro Bowl appearances.

» Christian is the fifth player from Louisville selected by the Redskins all-time, joining T Ron Petty (1961), TE Jamie Asher (1995), LB Robert McCune (2005) and LB Josh Harvey-Clemons (2017).

» With Christian's selection in 2018 and the seventh-round selection of LB Josh Harvey-Clemons in 2017, the Redskins have now selected a Louisville product in consecutive drafts for the first time in team history.

» Christian became the first Louisville product selected by the Redskins in the third round in franchise history. His selection at No. 74 marks the highest the Redskins have selected a player from Louisville, surpassing TE Jamie Asher's No. 137 overall selection in the 1995 NFL Draft.

# 2018 DRAFT RECAP (CONT.)

» Christian became the fourth player selected by the Redskins all-time with the No. 74 overall pick, joining G Marcel Saunders (1936), E Russ Brown (1964) and G Paul Siever (1992).

#### DB TROY APKE (RD. 4, NO. 109)

» Apke was the 470th selection made by the Redskins in the Common Draft era (since 1967) and the 34th fourth-round selection in that time frame. He is the 49th fourth-round selection by the Redskins all-time since the institution of the draft in 1936.

» Apke's selection with the No. 109 overall pick marks the highest the Redskins have selected a safety since selecting LaRon Landry with the No. 6 overall pick in the 2007 NFL Draft. (Note: Su'a Cravens was initially selected as a linebacker with the No. 53 overall pick in 2016).

» Apke became the second safety selected by the Redskins in the fourth round in the past two years after the team selected Montae Nicholson with the No. 123 overall pick in the 2017 NFL Draft. Apke and Nicholson are both natives of Allegheny County, Pennsylvania, as Apke played his high school career at Mt. Lebanon High School and Nicholson completed his prep career at Gateway High School, approximately 25 miles away.

» The 2017-18 drafts mark the Redskins' first time selecting the same position in the fourth round in back-to-back years since selecting linebackers Shawn Barber and Nate Stimson in the fourth round of the 1998 and 1999 NFL Drafts, respectively.

» Apke was the 22nd Penn State product selected by the Redskins all-time, joining G Johnny Jaffurs (1943), B Joe Colone (1947), B Don Bailey (1955), E Jack Faris (1958), QB Richie Lucas (1960), T Andy Stynchula (1960), G Earl Kohlhaas (1960), B Jim Kerr (1961), E Bob Mitinger (1962), B Ton Urbanik (1964), DB Paul Johnson (1970), LB James Kates (1970), LB Rich Milot (1979), LB Larry Kubin (1981), LB Andre Collins (1990), G Paul Siever (1992), WR Terry Smith (1992), C Greg Huntington (1993), T Andre Johnson (1996), LB LaVar Arrington (2000) and RB Evan Royster (2011).

» Penn State's 22 all-time selections by the Redskins are the fourth-most of any program, trailing Notre Dame (34), USC (30) and Alabama (24). Their 12 selections by the Redskins in the Common Draft era are tied with Nebraska for the most in that timeframe.

» Apke became the first defensive player from Penn State selected by the Redskins since selecting three-time Pro Bowl linebacker LaVar Arrington with the No. 2 overall pick in the 2000 NFL Draft.

» Apke becomes the sixth player selected by the Redskins alltime with the No. 109 overall pick, joining G Henry Bartos (1938), T Monte Moncrief (1946), RB Jamie Morris (1988), DB Rico Labbe (1990) and QB Sage Rosenfels (2001).

### DL TIM SETTLE (RD. 5, NO. 163)

» Settle was the 471st selection made by the Redskins in the Common Draft era (since 1967) and the 49th fifth-round selection in that time frame. He is the 74th fifth-round selection by the Redskins all-time since the institution of the draft in 1936.

» Settle was the second defensive lineman selected by the Redskins in the fifth round in the past three drafts. The team selected DL Matt loannidis with the No. 152 overall pick in the 2016 NFL Draft.

» With the selection of Settle and the first-round selection of DL Da'Ron Payne, the Redskins have now selected two defensive linemen in the same draft for the first time since selecting Anthony Montgomery and Kedric Golston in the 2006 NFL Draft.

» Settle played his prep career at Stonewall Jackson H.S. in Manassas, Va., approximately 25 miles from team headquarters in Ashburn, Va. Including the selection of Stone Bridge H.S.'s Jonathan Allen last year, the Redskins have now selected players from the Northern Virginia metro area in back-to-back drafts.

» Settle was the seventh Virginia Tech product selected by the

Redskins all-time, joining C Buzz Nutter (1953), E Tom Petty (1955), TE Ken Barefoot (1968), T Derek Smith (1999), DB Kyshoen Jarrett (2015) and CB Kendall Fuller (2016).

» Settle became the fourth player selected by the Redskins alltime with the No. 163 overall pick, joining T Doug Conaway (1952), TE Danzell Lee (1985) and DE Dexter Nottage (1994).

#### LB SHAUN DION HAMILTON (RD. 6, 197)

» Hamilton was the 472nd selection made by the Redskins in the Common Draft era (since 1967) and the 57th sixth-round selection in that time frame. He is the 83rd sixth-round selection by the Redskins all-time since the institution of the draft in 1936.

» Hamilton was the second linebacker from Alabama selected by the Redskins in the last two drafts, joining LB Ryan Anderson (No. 49 overall in 2017). Including the selections of DL Jonathan Allen and DL Da'Ron Payne in the 2017 and 2018 drafts, respectively, the Redskins have now selected a defensive lineman and linebacker from Alabama in back-to-back drafts.

» Hamilton was the 25th player from the University of Alabama selected by the Redskins all-time, joining B Riley Smith (1936), B Charley Holm (1939), E Sandy Sanford (1940), T Fred Davis (1941), G Ed Hickerson (1941), G Tony Leon (1943), B Bobby Jenkins (1945), T Fay Mills (1946), B Harry Gilmer (1948), B Lowell Tew (1948), T Dick Flowers (1949), E Ed White (1950), B Eddie Salem (1951), C Elliot Speed (1951), B Billy Hicks (1956), T Billy Neighbors (1962), E Tommy Brooker (1962), DB Steve Higginbotham (1972), DT Thomas Rayam (1990), T Chris Samuels (2000), G Arie Kouandjio (2015), DL Jonathan Allen (2017), LB Ryan Anderson (2017) and DL Da'Ron Payne (2018).

» Alabama's 25 all-time selections by the Redskins are thirdmost from any school in franchise history, trailing only Notre Dame (34) and USC (30).

» Hamilton becomes the third player selected by the Redskins all-time with the No. 197 overall pick, joining T Len Vella (1962) and QB Gus Frerotte (1994).

#### DB GREG STROMAN (RD. 7, NO. 241)

» Stroman was the 473rd selection made by the Redskins in the Common Draft era (since 1967) and the 62nd seventh-round selection in that time frame. He is the 93rd seventh-round selection by the Redskins all-time since the institution of the draft in 1936.

» Stroman was the eighth Virginia Tech product selected by the Redskins all-time, joining C Buzz Nutter (1953), E Tom Petty (1955), TE Ken Barefoot (1968), T Derek Smith (1999), DB Kyshoen Jarrett (2015), CB Kendall Fuller (2016) and DL Tim Settle (2018).

» With Stroman's selection, the Redskins selected teammates from Virginia Tech in a single draft for the first time in team history.

» In addition to playing collegiately with fifth-round pick Tim Settle, Stroman played his prep career with Settle at Stonewall Jackson H.S. in Manassas, Va., approximately 25 miles from team headquarters in Ashburn, Va.

» Stroman was the third Virginia Tech defensive back selected by the Redskins in the last four drafts, joining the selections of DB Kyshoen Jarrett (2015) and CB Kendall Fuller (2016).

» The Redskins have now selected a cornerback in the seventh round in back-to-back years, including the selection of Joshua Holsey in 2017.

» Stroman becomes the third player selected by the Redskins all-time with the No. 241 overall pick, joining T George Tolford (1961) and WR Lawrence McCullough (1980).

# 2018 DRAFT RECAP (CONT.)

# WR TREY QUINN (RD. 7, NO. 256)

» Quinn was the 474th selection made by the Redskins in the Common Draft era (since 1967) and the 63rd seventh-round selection in that time frame. He is the 94th seventh-round selection by the Redskins all-time since the institution of the draft in 1936.

» Quinn was selected with the final pick of the 2018 NFL Draft, a selection now known as "Mr. Irrelevant." The nomenclature began in 1976, and is part of "Irrelevant Week," described thusly by the organizers' website: "Over the past 40 years, Irrelevant Week has become a much-anticipated and beloved celebration honoring football's underdog, while also making charitable contributions to the community. Through Irrelevant Week, the organization has donated more than \$1 million to charities over the past three decades. Previous beneficiaries include the American Cancer Society, Big Brothers Big Sisters, Goodwill Industries, YMCA, Special Olympics, Habitat for Humanity, NFL Alumni, and the American Red Cross, among others."

» Quinn was the second member of the Redskins to be tabbed as Mr. Irrelevant since its inception in 1976, joining Nebraska C Matt Elliott (1992). The Redskins also selected G Bo Bogovich with the last pick of the 1943 NFL Draft prior to the adoption of the pick's nickname in 1976.

» Quinn was the eighth SMU product selected by the Redskins all-time, joining T Sid Halliday (1945), E Gabby Martin (1945), C Dick Hightower (1952), E Ben White (1952), WR Aldrick Robinson (2011), G Josh LeRibeus (2012) and CB Richard Crawford (2012).

» The Redskins selected a total of four SMU products from 1936-2010, including two selections from the school in each of the 1945 and 1952 NFL Drafts. Including Quinn, the Redskins have now selected four SMU products in the last eight drafts since 2011.

» Quinn became the second player selected by the Redskins alltime with the No. 256 overall pick, joining G Ed Pucci (1953).



Photo: Nina Kylie

# 2018 SUPPLEMENTAL DRAFT RECAP

### CB ADONIS ALEXANDER (RD. 6)

» Alexander was the fifth selection made by the Redskins from the Supplemental Draft (since 1977) and the first sixth-round selection in that time frame.

» Including the NFL Draft and Supplemental Draft, Alexander was the ninth Virginia Tech product selected by the Redskins alltime, joining C Buzz Nutter (1953), E Tom Petty (1955), TE Ken Barefoot (1968), T Derek Smith (1999), DB Kyshoen Jarrett (2015), CB Kendall Fuller (2016), DL Tim Settle (2018) and CB Greg Stroman (2018).

» With Alexander's selection, the Redskins selected teammates from Virginia Tech in a single draft year for the first time in team history.

» Including combined picks in the NFL Draft and Supplemental Draft, Alexander was the fourth Virginia Tech defensive back selected joining the selections of DB Kyshoen Jarrett (2015), CB Kendall Fuller (2016), Greg Stroman (2018) from the NFL Draft.

» The Redskins have now selected a cornerback for the first time in the Supplemental Draft. Alexander becomes the second player from the college ranks and second defensive player selected joining DE Jeremy Jarmon (2009).

» With the selection of Alexander in the Supplemental Draft and the selection of his Virginia Tech teammates DL Tim Settle and CB Greg Stroman in the NFL Draft, the Redskins have now selected at least three players from the same school for the 12th time since 1936. The last time the Redskins selected three college teammates in the same draft was 2011 when Washington selected RB Roy Helu, S DeJon Gomes and WR Niles Paul from Nebraska with consecutive picks in the NFL Draft.

» With the selection of Alexander in the Supplemental Draft and the selection of his Virginia Tech teammates DL Tim Settle and CB Greg Stroman in the NFL Draft, marks the first time that all three players picked in the same draft year played on the same defensive unit in college before becoming eligible for either draft.

#### REDSKINS SUPPLEMENTAL DRAFT HISTORY

Year	Rd. (Pick)	Name		College/Team
1984	1 [27]	Tony Zendejas	K	L.A. Express
1984	2 (55)	Gary Clark	WR	Jacksonville Bulls
1984	3 (83)	Clarence Verdin	WR	Houston Gamblers
2009	3	Jeremy Jarmon	DE	Kentucky
2018	6	Adonis Alexander	CB	Virginia Tech

The 1984 Redskins supplemental draft gave the team the rights to the players who had been eligible to be drafted but were not because they were under contract with teams in the United States Football League or the Canadian Football League.



Gary Clark

# TRENDING

# 5,000-YARD SEASONS

In Week 16 of the 2017 season, the Redskins reached 5,000 yards of offense for a 13th consecutive season. The Redskins are one of only five NFL teams with an active streak of 13 or more 5,000-yard seasons.

#### CONSECUTIVE 5,000-YARD SEASONS [ACTIVE NFL STREAKS]:

Team (Years)	<u>Seasons</u>
1. New Orleans Saints (2000-17)	18
2t. New England Patriots (2002-17)	16
2t. Philadelphia Eagles (2002-17)	16
4. Dallas Cowboys (2003-17)	15
5. Washington Redskins (2005-17)	13

# AVERAGE YARDS AFTER CATCH

The Redskins' passing offense has flourished in recent seasons by getting the ball to their playmakers with space to create after the catch. The Redskins rank third in the NFL in average yards after catch since 2017.

### AVERAGE YARDS AFTER CATCH SINCE 2017:

Team	YAC/Rec
1. Los Angeles Rams	6.8
2t. Washington Redskins	6.1
2t. Jacksonville Jaguars	6.1
4t. Pittsburgh Steelers	6.0
4t. New Orleans Saints	6.0

Of Washington's 4,093 passing yards in 2017, 52.3 percent came following catches, the third-highest percentage in the NFL.

#### PCT. OF PASSING YARDS GAINED AFTER THE CATCH (2017):

Team	Pass Yds.	YAC	Pct.
1. New Orleans Saints	4,334	2,359	54.4
2. Green Bay Packers	3,532	1,909	54.0
3. Washington Redskins	4,093	2,140	52.3
4. Jacksonville Jaguars	3,716	1,932	52.0
5. Cincinnati Bengals	3,386	1,758	51.9

# TOGETHER AGAIN: 11 TO 85 FOR 6

Quarterback Alex Smith and tight end Vernon Davis were teammates in San Francisco from 2006-2012 connecting on 30 touchdowns. The last time the duo connected for a score was on Sept. 23, 2012 at Minnesota.

With the reunion, Davis and Smith once again are ranked among the top active NFL quarterback-tight end combinations in touchdowns.

#### MOST TOUCHDOWNS - ACTIVE QB-TE COMBINATIONS

Quarterback/Tight End	TDs
1. Philip Rivers/Antonio Gates	88
2. Tom Brady/Rob Gronkowski	76
3. Cam Newton/Greg Olson	31
4. Alex Smith/Vernon Davis	30
5. Andy Dalton/Tyler Eifert	20

# SACK STREAK

Prior to a sack-free game vs. Minnesota in Week 10, the Redskins have recorded a sack in 32 consecutive regular season games across the 2015-17 seasons. Prior to its end, the streak ranked as the longest active streak in the NFL.

The 32-game streak across that stretch ranked as the secondlongest streak by the Redskins since the NFL adopted sacks as an official statistic in 1982.

CONSECUTIVE GAMES WITH A SACK	
[REDSKINS, REGULAR SEASON GAMES SINCE 1982]	:

Streak Start/End	Games
1. Week 2 (1984) – Week 14 (1987)	60
2. Week 10 (2015) – Week 9 (2017)	32
3. Week 15 (2008) – Week 12 (2010)	30
4. Week 1 (1982) – Week 16 (1983)	25
5. Week 15 (1995) – Week 5 (1997)	23
Week 11 (2017) - Present	11

# IOANNIDIS IN THE INTERIOR

DL Matt loannidis has had a fast start to the 2018 campaign. The Temple product has registered a sack in three-consecutive games and is one-of-seven players in the league with an active sack streak of three or more games.

#### CONSECUTIVE GAMES WITH A SACK [REDSKINS, REGULAR SEASON GAMES SINCE 1982]:

Player	Team	Games
1t. Khalil Mack	CHI	4
1t. Danielle Hunter	MIN	4
3t. Matt Ioannidis	WAS	3
3t. Allen Bailey	KC	3
3t. Darius Leonard	IND	3
3t. Takkarist McKinley	ATL	3
3t. Jason Pierre-Paul	ТВ	3

# FORCING FUMBLES

Aided in part by a league-best 21 defensive forced fumbles in 2015 and the addition of Josh Norman and his co-opted "Peanut Punch" in 2016, the Redskins are among the league leaders in defensive forced fumbles since the start of the 2015 campaign.

#### DEFENSIVE FORCED FUMBLES SINCE 2015:

Team	FF
1. Arizona Cardinals	57
2. Carolina Panthers	53
3. Tampa Bay Buccaneers	53
4. Washington Redskins	50
5. Los Angeles Rams	49

# TRENDING

# STRENGTH OF SCHEDULE

The Redskins have the 13th-toughest strength of schedule in 2018 in the NFC as measured by the combined winning percentage of opponents. Washington's strength of schedule is the second-toughest in the NFC East behind the New York Giants.

### 2018 STRENGTH OF SCHEDULE AMONG NFC TEAMS

Team	Opp. Win Pct. (Wins)
1. Green Bay Packers	.539 (138)
2t. New Orleans	.535 (137)
2t. Detroit Lions	.535 (137)
4. Tampa Bay Buccaneers	.531 (136)
5t. Los Angeles Rams	.523 (134)
5t. Seattle Seahawks	.523 (134)
7t. New York Giants*	.520 (133)
7t. Minnesota Vikings	.520 (133)
7t. Chicago Bears	.520 (133)
7t. Arizona Cardinals	.520 (133)
11. Carolina Panthers	.512 (131)
12. Atlanta Falcons	.509 (130)
13. Washington Redskins*	.504 (129)
14t. San Francisco 49ers	.500 (128)
14t. Dallas Cowboys*	.500 (128)
16. Philadelphia Eagles*	.492 (126)

\*Members of the NFC East

# 400-YARD GAMES

Since the 2015 season, the Redskins have reached 400 yards in 18 games which is tied for sixth in the NFL in that time frame.

#### 400-YARD GAMES (NFL SINCE 2015)

Team	Games
1. New Orleans Saints	24
2. New England Patriots	22
3t. Pittsburgh Steelers	20
3t. Atlanta Falcons	20
5. Philadelphia Eagles	19
6t. Washington Redskins	18
6t. Dallas Cowboys	18

# PASS PROTECTION

When healthy, the Redskins have received stout pass protection since hiring Offensive Line Coach Bill Callahan prior to the 2015 season.

#### SACKS ALLOWED SINCE 2015:

Team	Sacks All.
1. Oakland Raiders	83
2. New Orleans Saints	85
3. Pittsburgh Steelers	87
4. Baltimore Ravens	94
5. Washington Redskins	97
6. New York Giants	98
7t. Los Angeles Chargers	100
7t. Los Angeles Rams	100
9t. Atlanta Falcons	103
9t. New England Patriots	103

# **DIVISION PARITY**

Parity has been a topic de jour in recent years, and the leaguewide trends provide the evidence. Each year since the 12-team playoff format was adopted in 1990, at least four teams have qualified for the playoffs after missing the postseason the year before. Through 2017, the NFC East and the NFC West are the only divisions to have all four teams earn at least one division title since 2011.

# **DIVISION CHAMPIONS, 2011-17**

NFC EASTAFC EAST2017Philadelphia Eagles2017New England Pa2016Dallas Cowboys2016New England Pa2017Mark England Pa2016New England Pa			
2017Philadelphia Eagles2017New England Pa2016Dallas Cowboys2016New England Pa			
2016 Dallas Cowboys 2016 New England Pa			
2015 Washington Redskins 2015 New England Pa			
2014 Dallas Cowboys 2014 New England Pa			
2013 Philadelphia Eagles 2013 New England Pa			
2012 Washington Redskins 2012 New England Pa			
2011 New York Giants 2011 New England Pa			
	1010		
NFC NORTH AFC NORTH			
2017 Minnesota Vikings 2017 Pittsburgh Stee	elers		
2016 Green Bay Packers 2016 Pittsburgh Stee			
2015 Minnesota Vikings 2015 Cincinnati Ben			
2014 Green Bay Packers 2014 Pittsburgh Stee			
2013 Green Bay Packers 2013 Cincinnati Ben			
2012 Green Bay Packers 2012 Baltimore Rav			
2011 Green Bay Packers 2011 Baltimore Rav			
	0110		
NFC SOUTH AFC SOUTH	AFC SOUTH		
2017 New Orleans Saints 2017 Jacksonville Jac	quars		
2016 Atlanta Falcons 2016 Houston Texa			
2015 Carolina Panthers 2015 Houston Texa	ins		
2014 Carolina Panthers 2014 Indianapolis C	olts		
2013 Carolina Panthers 2013 Indianapolis C			
2012 Atlanta Falcons 2012 Houston Texa			
2011 New Orleans Saints 2011 Houston Texa	ins		
NFC WEST AFC WEST			
2017 Los Angeles Rams 2017 Kansas City Ch	iefs		
2016 Seattle Seahawks 2016 Kansas City Ch	iefs		
2015 Arizona Cardinals 2015 Denver Bronc	os		
2014 Seattle Seahawks 2014 Denver Bronc	os		
2013 Seattle Seahawks 2013 Denver Bronc	os		
2012 San Francisco 49ers 2012 Denver Bronc	os		
2011 San Francisco 49ers 2011 Denver Bronc	os		

# 13 YEARS, NO NFC EAST REPEATS

No division has been more hotly contested in this era than the NFC East, as the 2017 season marked the division's 13th consecutive campaign without a repeat champion, easily the league's longest stretch. No other division has gone more than three years since their last repeat champion.

#### SEASONS SINCE HAVING A REPEAT CHAMPION [DIVISIONS THROUGH 2017]

Division	Years	Last Repeat Champion
NFC East	13	Philadelphia Eagles (2003-04)
NFC North	3	Green Bay Packers (2011-14)
NFC West	3	Seattle Seahawks (2013-14)
NFC South	2	Carolina Panthers (2013-15)
AFC South	1	Houston Texans (2015-16)
AFC East	0	New England Patriots (2009-17)
AFC North	0	Pittsburgh Steelers (2016-17)
AFC West	0	Kansas City Chiefs (2016-17)

# TRENDING

# STARTING STRONG

From Weeks 2-8, the Redskins scored points on their first possession of six consecutive games for the first time since the 1970 AFL-NFL merger. The stretch helped the Redskins rank fifth in the NFL in points scored on opening possessions in 2017.

POINTS ON FIRST OFFENSIVE POSSESSIO	N (NFL	SINCE 2017]:

Team	TD	FG	Points
1t. Los Angeles Rams	7	6	67
1t. New Orleans Saints	7	6	67
3t. Kansas City Chiefs	6	6	60
3t. Atlanta Falcons	5	7	56
5t. New England Patriots	7	3	58
5t. Washington Redskins	6	4	54
5t. Jacksonville Jaguars	5	5	50

Conversely, the Redskins' defense surrendered only 17 points on teams' opening drives in 2017. In Week 10, the Redskins allowed a touchdown on Minnesota's opening drive, snapping a streak of seven straight games without allowing any opening-possession points, the team's longest since the final seven games of the 2007 season. Prior to the drive, Washington had not surrendered any openingdrive points to opponents since allowing an opening drive touchdown in Week 1.

Through three games in 2018, Washington has allowed seven points on opening drives

Below is a breakdown of how opponents fared against Washington on their opening possessions in 2017 by game. The Redskins rank tied for second in the NFL in number of scoring drives allowed on opponents' first possessions (four).

#### **OPPONENTS' FIRST OFFENSIVE POSSESSIONS (REDSKINS, SINCE 2017):**

-					
	Game	Plays	Net Yds	Time	Result
	vs. Philadelphia	3	56	1:07	Touchdown
	at LA Rams	6	21	2:53	Punt
	vs. Oakland	2	3	0:48	Interception
	at Kansas City	3	-7	1:26	Punt
	vs. San Francisco	5	24	2:23	Punt
	at Philadelphia	3	-21	2:39	Interception
	vs. Dallas	1	4	0:08	Fumble
	at Seattle	3	-6	2:00	Punt
	vs. Minnesota	5	75	2:39	Touchdown
	at New Orleans	3	-6	1:09	Interception
	vs. NY Giants	3	6	1:39	Punt
	at Dallas	3	4	1:36	Punt
	at LA Chargers	10	60	5:07	Field Goal
	vs. Arizona	3	-7	0:47	Fumble
	vs. Denver	3	9	1:53	Punt
	at NY Giants	2	75	0:17	Touchdown
	at Arizona	8	38	4:47	Punt
	vs. Indianapolis	11	75	5:35	Touchdown
	vs. Green Bay	5	11	2:11	Punt

In Week 8, the Redskins opened their game against the Cowboys by forcing and recovering a fumble on Dallas' first play from scrimmage. It marked the 10th time since 2000 that the Redskins have earned a takeaway on their opponent's first play from scrimmage.

#### **OPENING PLAY TAKEAWAYS (REDSKINS SINCE 2000):**

Date	Game	Play	FR/INT By
10/29/17	vs. DAL	Fumble	Josh Norman
10/18/15	at NYJ	Fumble	Bashaud Breeland
11/30/14	at IND	Fumble	Jason Hatcher
9/16/12	at STL	Fumble	Josh Wilson
10/11/09	at CAR	Fumble	Albert Haynesworth
12/18/05	vs. DAL	Interception	Cornelius Griffin
11/14/04	vs. CIN	Interception	Sean Taylor
12/21/03	at CHI	Fumble	Matt Bowen
11/16/03	at CAR	Fumble	lfeanyi Ohalete
12/24/00	vs. ARI	Fumble	Derek Smith

## FLIGHT MARSHALS

In 2016, the Redskins made a major splash in their secondary, adding free agent Josh Norman to the group. A year later, the unit found additional leadership in both the coaching and player ranks.

In January of 2017, the Redskins named Torrian Gray as the team's Defensive Backs Coach after he spent the previous 11 seasons producing NFL defensive backs at Virginia Tech (2006-15) and Florida (2016). Two months later, the Redskins signed safety D.J. Swearinger on the first day of unrestricted free agency. Swearinger's swagger and Gray's emphasis on technique brought new life to a unit that has dubbed itself the "Flight Marshals."

"We control everything in the air, man," Swearinger told The Washington Post. "Like we say, man, we're going to get on this flight, it's going to be a long flight, we're going to keep everybody in their seat belts and we're going to keep the red light on. The wide receivers, you gotta stay in your seat belt."

The unit's signature celebration was on display against the 49ers in Week 6. After a game-sealing interception with three seconds remaining, Swearinger and his Flight Marshal teammates mimed a security screening/frisking.

No matter the nickname, Swearinger's impact has been immediately felt by Redskins coaches and players. He was named the team's defensive captain prior to ever stepping foot on the field for the Redskins in a regular season game. It was proof that Swearinger's teammates believed he could back up his reputation for trash talk with a reputation for stellar play.

"It's one thing being a vocal guy, but you have to back it up with production and sound play and know what you are talking about. I've had guys before that are talkers that don't know what they are doing, but he brings both," Head Coach Jay Gruden said. "He brings an edge to him that rubs off on people."

While Swearinger and Norman – former high school teammates in Greenwood, S.C. – account for most of the spotlight and the volume among the group, the Redskins had a number of young players make important contributions in the secondary in 2017. Receiverconvert Quinton Dunbar was called upon to start in place of an injured Norman and registered a couple of critical passes defensed in a win over San Francisco in Week 6. Rookie safety Montae Nicholson announced his presence in a big way in Week 3, intercepting Raiders quarterback Derek Carr on the game's first possession and later leveling and knocking wide receiver Michael Crabtree out of the game with a legal hit.

Collectively, the unit held passers to an 81.0 rating in 2017, the lowest allowed by the Redskins since 2008 (75.6). The Redskins ranked 10th in opposing passer rating, finishing in the top half in the NFL and in the Top 10 in the category for the first time since 2008.

#### **OPPONENT PASSER RATING, REDSKINS, LAST 11 YEARS:**

Maar	Own Dta	NEL Denk	
Year	Opp. Rtg.	NFL Rank	NFC Rank
2018 Redskins	77.0	3	1
2017 Redskins	81.0	10	6
2016 Redskins	91.1	20	7
2015 Redskins	96.1	22	11
2014 Redskins	108.3	32	16
2013 Redskins	96.1	27	14
2012 Redskins	87.0	18	8
2011 Redskins	87.4	24	12
2010 Redskins	89.6	24	13
2009 Redskins	85.7	18	8
2008 Redskins	75.6	7	4

Through three games in 2018, the Redskins have allowed a 77.0 passer rating, the third best mark in the NFL and best mark in the NFC. Opposing quarterbacks are completing passes against Washinton at a 61.8 percent clip, but Washington has limited opponents to an NFL-best three 25+ yard passing plays.

The Washington defense has also allowed only four offensive touchdowns this season, tied for the third best mark in the NFL.

# ALEX SMITH

The Washington Redskins ignited the NFL offseason talks after acquiring Alex Smith via trade with the Kansas City Chiefs on March 14, 2018.

Smith made his Redskins regular season debut at Arizona and led the team to a 24-6 victory at State Farm Stadium in Glendale, Ariz. He finished the game 21-for-30 with 255 yards and two touchdowns. Smith's passer rating of 118.1 ranks eighth all-time in Redskins history in Week 1 matchups and is the fourth best passer rating among Redskins quarterbacks making their first start with the team.

"Yeah, he did a great job, both on schedule and off schedule. That's kind of the MO of his career," said Gruden. "He does a great job of managing the game, keeping us out of negative down and distance and negative plays. He does a great job of extending plays from time to time also, so couldn't be more excited about his performance and moving forward, I think there's a lot to build on there."

"...we came up with Alex Smith, but we had to find a way to get it done. And it wasn't easy because there were a few teams in it that wanted Alex Smith. He chose us and he chose us for a reason. It's because who we are, the legacy of the Washington Redskins, the history of the Washington Redskins."

- Senior Vice President of Player Personnel Doug Williams

Smith picked up his first home win as a Redskin in Week 3 after leading the offense and helping to score 31 points en route to a 31-17 win over the Green Bay Packers. Smith finished the game 12-for-20 with 220 yards, two touchdown passes and one interception. He picked up his second head-to-head win over fellow 2005 NFL Draft pick Aaron Rodgers and moved to 2-2 all-time against the Cal product.

# RANKINGS REPORT (2017)

A look at Smith's Top 10 rankings in various passing categories in 2017:

Passing Category	No.	NFL Rank	AFC Rank
Rating	104.7	1	1
300-Yard Games	5	4t	3
Yards/Game	269.5	7	4
Yards/Attempt	8.0	2	1
Touchdowns	26	9	4
Completions/Game	22.7	6	3
Completion Pct.	67.5	3	1
Passing First Downs	184	9	5
25+ Yard Passes	38	4	2
Interception Pct.	1.0	1t	1t

# BEST INTERCEPTION PERCENTAGE IN 2018

Alex Smith has continued to build on his reputation of protecting the ball. In three games this season Smith has attempted 96 passes and has thrown only one interception. He is top five in the league in interception percentage.

Player	INT %
1t. Drew Brees	0.0
1t. Patrick Mahomes	0.0
3. Aaron Rodgers	0.6
4. Eli Manning	0.7
5. Alex Smith	1.0



# ACTIVE NFL QB CAREER LEADERBOARD

#### PASSING TOUCHDOWNS Player Seasons TD 2000-2018(19) 1t. Tom Brady 497 2. Drew Brees 2001-2018(18) 496 353 3. Philip Rivers 2004-2018(15) 4. Eli Manning 2004-2018(15) 343 5. Ben Roethlisberger 2004-2018(15) 337 6. Aaron Rodgers 2005-2018(14) 320 7. Matt Ryan 2008-2018(11) 270 8. Matthew Stafford 2009-2018(10) 224 9. Joe Flacco 2008-2018(11) 208 10. Alex Smith 2005-2018(12) 187

#### PASS COMPLETIONS

<u>Player</u>	Seasons	Comp.
1. Drew Brees	2001-2018(18)	6,344
2. Tom Brady	2000-2018(19)	5,716
3. Eli Manning	2004-2018(15)	4,536
4. Ben Roethlisberger	2004-2018(15)	4,283
5. Philip Rivers	2004-2018(15)	4,271
6. Matt Ryan	2008-2018(11)	3,729
7. Joe Flacco	2008-2018(11)	3,377
8. Aaron Rodgers	2005-2018(14)	3,287
9. Matthew Stafford	2009-2017(10)	3,117
10. Alex Smith	2005-2018(13)	2,943

#### PASSING YARDS

<u>Player</u>	Seasons	<u>Yards</u>
1. Drew Brees	2001-2018(18)	71,740
2. Tom Brady	2000-2018(19)	67,077
3. Eli Manning	2004-2018(15)	52,737
4. Ben Roethlisberger	2004-2018(15)	52,479
5. Philip Rivers	2004-2018(15)	51,504
6. Matt Ryan	2008-2018(11)	43,112
7. Aaron Rodgers	2005-2018(14)	39,632
8. Joe Flacco	2008-2018(11)	37,032
9. Matthew Stafford	2009-2017(9)	35,951
10. Alex Smith	2005-2018(13)	32,655

Season ranges listed do not include years in which a player did not appear in game action

# ALEX SMITH

# NO. 1 OVERALL DRAFT PICKS UNDER CENTER

Alex Smith is the fourth No. 1 overall selection to play for the Redskins at the quarterback position and the first since Jeff George in 2000. Among active quarterbacks who were selected No. 1 overall, Smith ranks top five in completions, completion percentage, passing yards, touchdowns and passer rating.

### MOST COMPLETIONS

Player	Comp.
1. Eli Manning	4,536
2. Matthew Stafford	3,117
3. Alex Smith	2,943
4. Cam Newton	2,065
5. Sam Bradford	1,855

#### **HIGHEST COMPLETION PERCENTAGE**

Player	Comp. Pct.
1t. Alex Smith	62.5
1t. Sam Bradford	62.5
3. Matthew Stafford	62.2
4. Jameis Winston	61.1
5. Eli Manning	60.1

#### MOST PASSING YARDS

Player	Passing Yards
1. Eli Manning	52,737
2. Matthew Stafford	35,951
3. Alex Smith	32,655
4. Cam Newton	25,720
5. Andrew Luck	20,204

#### MOST PASSING TOUCHDOWNS

Player	Passing TDs
1. Eli Manning	343
2. Matthew Stafford	224
3. Alex Smith	187
4. Cam Newton	163
5. Andrew Luck	141

#### **HIGHEST PASSER RATING**

Player	Rating
1. Matthew Stafford	88.4
2t. Alex Smith	87.7
2t. Andrew Luck	87.7
4. Jameis Winston	87.0
5. Cam Newton	85.7

# CAREER RUSHING YARDS AMONG ACTIVE QBS

Among active quarterbacks, Alex Smith is ranked among top five rushers in rushing yards:

<u>Player</u>	Yards
1. Cam Newton	4,456
2. Russell Wilson	3,317
3. Aaron Rodgers	2,737
4. Alex Smith	2,481
5. Ryan Fitzpatrick	2,139



# SINGLE-SEASON CAREER WATCH

Alex Smith is coming off of the best statistical season of his career in 2017. Smith set career highs in completions (341), passing yards (4,042), touchdown passes (26) and passer rating (104.7).

#### PASS COMPLETIONS (SINGLE SEASON)

Season	Comp
1. 2017	
2. 2016	
3. 2013	
4. 2015	
5. 2014	

#### PASSING YARDS (SINGLE SEASON)

Season	<u>Yards</u>
1. 2017	4,042
2. 2016	3,502
3. 2015	3,486
4. 2013	
5. 2014	3,265

#### PASSING TOUCHDOWNS (SINGLE SEASON)

Sea	ason	TDs
1.	2017	
2.	2013	23
З.	2015	
4t.	2014	
4t.	2009	

#### PASSER RATING (SINGLE SEASON)

Season	Rating
1. 2017	
2. 2012	
3. 2015	
4. 2014	
5. 2016	

# ADRIAN PETERSON



"We're fortunate that he was on the streets and he had a great workout – hats off to him for staying in great shape, really. A lot of guys can tank it and not workout, but he was in great physical condition and he showed it on Sunday, being able to carry the ball as many times as he did without wiltering. He actually got stronger as the game went on.""

- Head Coach Jay Gruden

Monday afternoon press conference following Week 1

# ALL-TIME RANKINGS REPORT

A look at Peterson's rankings in various offensive categories all-time:

Rushing Category	No.	All-Time Rank
Attempts	2,630	20
Rushing Yards	12,512	10
Rushing Yards/Game*	92.0	3
Rushing Yards/Attempt	4.76	15
Rushing Touchdowns	102	7
Scrimmage Yards	14,627	27
Overall Touchdowns	107	19

\*Minimum of 100 games played

# AVERAGE YARDS PER GAME IN 2018

Adrian Peterson is top five in the league in average rushing yards per game in 2018 and is one-of-two FedEx Ground Players of the Week to appear on the list.

Player	Yards/G
1. Ezekiel Elliot	106.5
2. Christian McCaffrey	90.3
3. Todd Gurley II	84.5
4. Adrian Peterson*	78.7
5. Matt Breida*	78.3

\*FedEx Ground Player of the Week

The Washington Redskins bolstered their depth at the running back position by signing seven-time Pro Bowler Adrian Peterson on Aug. 20 after losing second round pick Derrius Guice to a torn ACL in the first preseason game.

Peterson impressed during his workout and in his performance in the preseason and carried that over to the regular season. Against the Cardinals in Week 1, Peterson rushed for 96 yards on 26 carries and caught two passes for 70 yards, including a 52 yard reception that was the third longest of his career. He was also the only player in Week 1 to lead a team in both rushing and receiving.

In Week 3, Peterson rushed for 120 yards on 19 carries (6.3 avg.) and scored two rushing touchdowns to help the Redskins secure their first home win of the season, defeating the Green Bay Packers, 31-17. He was awarded the FedEx Ground Player of the Week Award for his efforts against Green Bay.

"He's a great player, he's a pro and we're happy to have him," said Gruden. "He fell into our lap at a critical time, we needed a player and he was there for us. He is everything as advertised."

Peterson has amassed 12,512 rushing yards on 2,630 attempts (4.8 avg.) and 102 touchdowns in 136 career games. He has started in 126 of the 136 games he has appeared in. Peterson has also registered 257 receptions for 2,115 yards and five touchdowns through the air.

He has been selected to seven Pro Bowls and was the 2012 NFL MVP after finishing second all-time in rushing yards for a single season (2,097). The 12th-year pro currently ranks third all-time in yards per game (92.0), is seventh all-time in rushing touchdowns

### ALL-TIME

RUSHING YARDS			
<u>Player</u>	Season	Yards	
1. Emmitt Smith*	1990-2004(15)	18,355	
2. Walter Payton*	1975-1987(13)	16,726	
3. Barry Sanders*	1989-1998(10)	15,269	
4. Frank Gore	2005-2018 (14)	14,165	
5. Curtis Martin*	1995-2005 (11)	14,101	
6. LaDainian Tomlinson*	2001-2011(11)	13,684	
7. Jerome Bettis*	1993-2005 (13)	13,662	
8. Eric Dickerson*	1983-1993 (11)	13,259	
9. Tony Dorsett*	1977-1988 (12)	12,739	
10. Adrian Peterson	2007-2018 (12)	12,512	

#### **RUSHING TOUCHDOWNS**

Player	Seasons	<u> TD</u>
1. Emmitt Smith*	1990-2004(15)	164
2. LaDainian Tomlinson*	2001-2011(11)	145
3. Marcus Allen*	1982-1997(16)	123
4. Walter Payton*	1975-1987(13)	110
5. Jim Brown*	1957-1965(9)	106
6. John Riggins*	1971-1985(14)	104
7. Adrian Peterson	2007-2018(12)	102
t8. Shaun Alexander	2000-2008(9)	100
t8. Marshall Faulk*	1994-2005(12)	100
10. Barry Sanders*	1989-1998(10)	99

#### RUSHING YARDS PER GAME (MINIMUM 100 GAMES PLAYED)

<u>Player</u>	Seasons	Yds/G
1. Jim Brown*	1957-1965(9)	104.3
2. Barry Sanders*	2000-2017(18)	99.8
3. Adrian Peterson	2005-2017(12)	92.0
4. Eric Dickerson*	1983-1993(11)	90.8
5. Walter Payton*	1975-1987(13)	88.0

\*Member of the Pro Football Hall of Fame

# ADRIAN PETERSON

# SETTING THE STANDARD

Adrian Peterson is one of the most accomplished running backs in the NFL. The 12th year pro is top 3 in every major rushing category among current NFL running backs.

#### MOST RUSHING YARDS

Player	<b>Rushing Yards</b>	
1. Frank Gore	14,165	
2. Adrian Peterson	12,512	
<ol><li>Marshawn Lynch</li></ol>	10,303	
HIGHEST YARDS PER CARRY (MINIMUM 1,000 ATTEMPTS)		
Player 1. Adrian Peterson	<u>Yds/Carry</u> 4.76	
2. LeSean McCoy	<b>4.76</b> 4.61	
3. Mark Ingram	4.53	
	4.00	
MOST RUSHING TOUCHDOWNS		
Player	Rushing TDs	
1. Adrian Peterson	102	
<ol><li>Marshawn Lynch</li></ol>	84	
3. Frank Gore	77	
MOST RUSHING YARDS I		
(MINIMUM 100 GAI	MES]	
Player	Yards/G	
1. Adrian Peterson	92.0	
2. LeSean McCoy	74.8	
3. Frank Gore	70.8	
MOST 10+ YARD RUSHES		
Player	10+	
1. Frank Gore	346	
2. Adrian Peterson	343	
3. LeSean McCoy	296	
-		


#### MOST RUSHING FIRST DOWN

Player	 1st
1. Frank Gore	645
2. Adrian Peterson	588
3. LeSean McCoy	514

# SINCE 2007

Since entering the league in 2007, Adrian Peterson has been one of the most explosive players in the National Football League. Peterson is ranked top 3 in attempts, rushing yards, rushing yards per game, rushing touchdowns, scrimmage yards and overall touchdowns from 2007-2018.

Rushing Category	No.	Rank Since 2007
Rushes	2,630	2
Rushing Yards	12,392	1
Rushing Yards/Game	92.0	1
Rushing Yards Touchdowns	102	1
Scrimmage Yards	14,507	2
Overall Touchdowns	107	1



### **GAME CHANGER**

During the course of his 12-year career, Adrian Peterson has gained the reputation as a game changing offensive threat. In 136 career games, Peterson has rushed for 100-plus yards in 52 contests and has scored multiple touchdowns in 25 of those games. He has also rushed for 200-plus yards in six games, tied for an all-time NFL record.

#### **100+ YARD RUSHING GAMES**

Player	<u>Games</u>
<ol> <li>Emmitt Smith*</li> </ol>	78
2. Walter Payton*	77
<ol><li>Barry Sanders*</li></ol>	76
4. Eric Dickerson*	64
5. Jerome Bettis*	61
6. Jim Brown*	58
7t. Edgerrin James	57
7t. Curtis Martin*	57
9. Adrian Peterson	52
10. Fred Taylor	49

#### **2+ RUSHING TOUCHDOWN GAMES**

Player	Games
1. LaDainian Tomlinson*	38
<ol><li>Emmitt Smith*</li></ol>	36
3. Jim Brown*	27
4t. Adrian Peterson	25
4t. Shaun Alexander	25
4t. Marcus Allen*	25
4t. Priest Holmes	25
8t. Walter Payton*	24
8t. John Riggins*	24
10. Franco Harris*	23

#### 200+ YARD RUSHING GAMES

Player	<b>Games</b>
1t. Adrian Peterson	6
1t. OJ Simpson*	6
3. Tiki Barber	5
4t. Jim Brown*	4
4t. Earl Campbell*	4
4t. Barry Sanders*	4
4t. LaDainian Tomlinson*	4
8t. 8 player tied	З

# **CHRIS THOMPSON**

Following the Week 1 win over Arizona, Head Coach Jay Gruden was asked about running back Chris Thompson's resiliency in coming back from the injury that sidelined him for the second half of the 2017 season.

"Yeah, nothing surprised me about Chris. We all know how I feel about Chris. The way he's battled back from that injury, was a testament to what kind of person he is, also the player he is. He can get open in the backfield, he protected well, obviously ran the ball well. He's a critical player for this football team."

The Redskins signed Thompson to a multi-year contract extension in Week 1 of the 2017 season, locking up the third-down back that Gruden considers the best in the NFL.

"When you're talking about third downs, that's the most important down in football. There's nobody better as a third-down back in my opinion than Chris."

- Head Coach Jay Gruden on RB Chris Thompson

Dubbed the "Chris Army Knife" by some fans for his ability to run, catch and block, Thompson's story has been one of perseverance. At Florida State, two broken vetebrae ended his 2011 season and a knee injury ended his 2012 campaign. Shoulder surgery cut his 2013 rookie season in Washington short, he spent the majority of the 2014 season on the team's practice squad and in 2017 a knee injury caused him to miss the final six games of the season.

But Thompson's role has blossomed in recent years. Before missing the final six games of the season in 2017, Thompson was one of, if not the best receiving back in football. In 10 games he caught 39 passes for 510 yards and scored four touchdowns. He also rushed for 294 yards on 64 attempts with two rushing touchdowns. In 10 games he amassed 804 scrimmage yards. From Week 1 to Week 11 of the 2017 season, Thompson ranked first among running backs in receiving yards (510), average yards per reception (13.1) and receiving yards per game (51.0). He was tied with L.A. Chargers RB Melvin Gordon for first in receiving touchdowns (4) and was second in 25+ yard receptions (5) behind L.A. Rams RB Todd Gurley (6).

So far this season, Thompson has picked up right where he left off. Three games into the 2018 season, he has registered 20 receptions for 155 receiving yards and one touchdown and has added 83 yards on the ground for a total of 238 yards from scrimmage. Thompson is third in the NFL in receiving yards per game and fourth in the NFL in receptions per game among running backs.

"It's great that you see the hard work pay off for somebody like Chris," Gruden said. "He's such a great kid off the field. You want to see him succeed in the worst way because he does everything exactly right the way you ask him. In practice, he takes all the reps, he works hard, never takes a play off. He's never been late one time to a meeting or a workout. He's a coach's dream, quite frankly."

Though the team often rations his touches, Thompson has become one of the most efficient running backs in the NFL with the ball in his hands. Thompson's 6.7 yards per touch rank second among active NFL running backs with at least 200 career offensive touches.

#### CAREER YARDS PER OFFENSIVE TOUCH [ACTIVE NFL RUNNING BACKS, MIN. 200 TOUCHES]:

Player	Touches	Yards	Avg.
1. Alvin Kamara	292	2,165	7.4
2. James White	317	2,147	6.8
3. Chris Thompson	334	2,242	6.7
4. Darren Sproles	1227	8054	6.6
5. Duke Johnson Jr.	468	2,950	6.3



#### 2017 THOMPSON TIDBITS

\*\* Thompson recorded only the sixth season in franchise history with at least 275 rushing yards and at least 500 receiving yards, joining Jim Podoley (1957), Charley Taylor (1964 and 1965), Clarence Harmon (1980), Joe Washington (1981).

\*\* Thompson was one of six NFL players with at least 275 rushing yards and at least 500 receiving yards in 2017, joining Todd Gurley II, Le'Veon Bell, Alvin Kamara, Christian McCaffrey and Duke Johnson Jr. Thompson accomplished the feat in 10 games, while the other five players all appeared in at least 15 games.

\*\* Before a Week 11 contest in which he suffered a seasonending injury, Thompson led the Redskins in both rushing and receiving yards, the only player in the NFL at the time to lead a team in both categories.

\*\* Thompson led all NFL running backs (min. 30 receptions) with 13.1 yards per catch in 2017, joining Larry Brown (14.2 in 1972), Clarence Harmon (13.6 in 1979) and Roy Helu Jr. (11.4 in 2014) as the only Redskins running backs to lead the league in the category since the 1970 AFL-NFL merger.

\*\* Thompson's receiving average was the best by a qualified Redskins running back since Clarence Harmon (13.6) in 1979.

\*\* Thompson's 13.1 yards-per-catch average was the highest by any NFL running back with at least 35 receptions since San Francisco's Garrison Hearst in 1998 [13.7].

\*\* Thompson accrued 804 scrimmage yards on 103 combined offensive touches, averaging 7.8 scrimmage yards per touch. His 7.8-yard average was the best among qualified players in team history since the 1970 AFL-NFL merger. The mark is the fifth-best in team history dating back to the franchise's inception in 1932, trailing only Steve Bagarus (10.6 in 1945), Eddie Saenz (8.7 in 1947) and Dick Todd (8.4 in 1940 and 8.0 in 1948).

# MOST RECEIVING YARDS PER GAME AMONG RBs

Chris Thompson is third in the league in receiving yards per game among running backs in 2018.

Player	Rec Yds/G
1. Alvin Kamara	84.0
2. Christian McCaffrey	52.3
3. Chris Thompson	51.7
4. Melvin Gordon III	49.8
5. Todd Gurley II	48.3

# JORDAN REED

In recent seasons, Redskins players have often extolled the ability of tight end Jordan Reed to anyone who will listen.

"As I've said before and said every week, I don't know anybody who can guard that young man. When he's on, he's on, and it's tough to stop. He's the best receiving tight end in the NFL, hands down."

#### - Five-time Pro Bowl tackle Trent Williams on Jordan Reed, as told to Master Tesfatsion of The Washington Post

The NFL officially took notice in 2016 when Reed earned his first career Pro Bowl selection, the first by a Redskins tight end since Chris Cooley in 2008. Reed joined Cooley (2007-08), Stephen Alexander (2000), Jean Fugett (1977) and Jerry Smith (1967 and 1969) as the only Redskins tight ends to earn Pro Bowl honors since the game's inception in 1950.

Despite being limited by injury to only 12 games with eight starts in 2016, the ex-college-quarterback recorded 66 receptions for 686 yards with six receiving touchdowns. A year earlier, he compiled arguably the greatest season by a tight end in franchise history. During the 2015 regular season, Reed recorded 87 receptions for 952 yards (both team records for a tight end) with 11 receiving touchdowns, becoming the first tight end to lead the Redskins in all three categories since Fugett in 1977.

"He was a puppy when he came in here physically; now he's filling out and he's a bigger guy. He's playing with a ton of confidence," Head Coach Jay Gruden said in 2016. "We can move him around and do a lot of different things with him. He's a smart player. He can see coverages, he can work off leverage of the defenders, he's got big strong hands and he's excellent after the catch. Really, the sky is the limit for Jordan. I have all of the confidence in the world that when the ball is thrown to him, he's going to be in the right spot and make the catch. And he can beat a lot of people. He's getting better and better, more and more confident and he's blocking better, too. He's a heck of a player, no doubt."

In 54 career games with 28 starts for Washington, Reed has compiled 285 career receptions for 2,916 yards with 23 receiving touchdowns. In Week 4 of the 2016 season against Cleveland, Reed recorded his 200th career reception in his 38th career game, becoming the fastest tight end to reach 200 career receptions in NFL history, surpassing Pro Football Hall of Famer Kellen Winslow.

#### CAREER GAMES NEEDED TO REACH 200 RECEPTIONS (TIGHT ENDS, NFL HISTORY)

Player	Team	Games
1. Jordan Reed	Was	38
2. Kellen Winslow Sr.*	SD	39
*Pro Football Hall of Fa	amer	

While various injuries limited Reed to 9, 11, 14, 12 and 6 games in his first five NFL seasons, Reed's per-game productivity ranks among the league's best. Reed ranks first among all NFL tight ends in receptions per game since entering the league in 2013.

#### RECEPTIONS PER GAME (NFL TIGHT ENDS SINCE 2013)

<u>Player</u>	Rec	Games	Rec/G
1. Jordan Reed	289	55	5.3
2. Travis Kelce	330	68	4.9
3. Rob Gronkowski	304	63	4.8
4. Delanie Walker	360	77	4.7
5. Greg Olsen	333	72	4.6



Since his breakout campaign in 2015, Reed has ranked among the leaders at his position in receptions, touchdowns and first downs despite playing fewer games than anyone in the Top 10.

#### RECEPTIONS (NFL TIGHT ENDS SINCE 2015)

Team	Games	Rec	Yards	TD
KC	51	263	3345	20
Phi	47	258	2820	14
Ten	47	237	2747	16
Dal	48	209	1946	11
Min	52	207	2055	22
Was	35	194	2017	20
Sea/GB	47	186	2217	19
NE	41	183	3033	23
Det/Ind	47	178	1972	13
Car	40	176	2401	11
	KC Phi Ten Dal Min <b>Was</b> Sea/GB NE Det/Ind	KC         51           Phi         47           Ten         47           Dal         48           Min         52           Was         35           Sea/GB         47           NE         41           Det/Ind         47	KC         51         263           Phi         47         258           Ten         47         237           Dal         48         209           Min         52         207           Was         35         194           Sea/GB         47         186           NE         41         183           Det/Ind         47         178	KC         51         263         3345           Phi         47         258         2820           Ten         47         237         2747           Dal         48         209         1946           Min         52         207         2055           Was         35         194         2017           Sea/GB         47         186         2217           NE         41         183         3033           Det/Ind         47         178         1972

#### **RECEIVING TOUCHDOWNS (NFL TIGHT ENDS SINCE 2015)**

Player	Team	TD
1. Rob Gronkowski	NE	23
2. Kyle Rudolph	Min	22
<b>3t. Jordan Reed</b>	Was	20
3t. Travis Kelce	KC	20
5t. Cameron Brate	TB	19
5t. Tyler Eifert	Cin	19
5t. Jimmy Graham	Sea/GB	19

#### **RECEIVING FIRST DOWNS (NFL TIGHT ENDS SINCE 2015)**

Team	Rec. 1st
KC	162
Phi	141
NE	138
Ten	134
Min	121
Car	120
Sea/GB	113
Was	112
Det/Ind	100
Dal	95
	KC Phi NE Ten Min Car Sea/GB <b>Was</b> Det/Ind

# @REAL\_JORDANREED

# CAREER RECORDS BY REDSKINS TIGHT ENDS

# CAREER RECEPTIONS [TIGHT ENDS, REDSKINS HISTORY]:

Player	Seasons	Rec.
1. Chris Cooley	2004-12 (9)	429
2. Jerry Smith	1965-77 (13)	421
3. Jordan Reed	2013-18 (6)	289
4. Don Warren	1979-92 (14)	244
5. Bill Anderson	1958-63 (6)	168

#### CAREER RECEIVING YARDS [TIGHT ENDS, REDSKINS HISTORY]:

Player	Seasons	Yards
1. Jerry Smith	1965-77 (13)	5,496
2. Chris Cooley	2004-12 (9)	4,711
3. Jordan Reed	2013-18 (6)	2,981
4. Bill Anderson	1958-63 (6)	2,929
5. Don Warren	1979-92 (14)	2,536

#### CAREER RECEIVING TOUCHDOWNS (TIGHT ENDS, REDSKINS HISTORY):

Player	Seasons	TD
1. Jerry Smith	1965-77 (13)	60
2. Chris Cooley	2004-12 (9)	33
3. Jordan Reed	2013-18 (6)	23
4. Jean Fugett	1976-79 (4)	21
5. Clint Didier	1982-87 (6)	19

# MULTI-TD GAMES (SINCE 1960)

Reed's seven career games with multiple touchdown receptions rank sixth in team history.

#### GAMES WITH MULTIPLE RECEIVING TOUCHDOWNS (CAREER, REDSKINS SINCE 1960):

Player	<u>Games</u>
1. Charley Taylor	17
2. Art Monk	12
3. Bobby Mitchell	11
4. Jerry Smith	10
5. Gary Clark	8
6. Jordan Reed	7
7. Santana Moss	6

# MULTI-TD GAMES (SINCE 1960)

Reed's four games with multiple touchdowns in 2015 tied for the most by a member of the Redskins since 1960. The Redskins were 4-0 in 2015 when Reed caught multiple touchdowns.

#### GAMES WITH MULTIPLE RECEIVING TOUCHDOWNS [SINGLE-SEASON, REDSKINS SINCE 1960]:

Player	Season	ТО
1t. Jordan Reed	2015	4
1t. Bobby Mitchell	1962	4
1t. Jerry Smith	1967	4
4t. Many players tied		З

# SINGLE-SEASON TIGHT END RECORDS

Despite missing two games, Reed posted arguably the finest season by a tight end in team history in 2015, breaking or challenging records for a tight end in nearly every single category:

#### RECEPTIONS IN A SINGLE SEASON (TIGHT ENDS, REDSKINS HISTORY):

Player	Season	Games	Rec.
1. Jordan Reed	2015	14	87
2. Chris Cooley	2008	16	83
3. Chris Cooley	2010	16	77
4. Chris Cooley	2005	16	71
5. Jerry Smith	1967	14	67
6t. Jordan Reed	2016	11	66
6t. Chris Cooley	2007	16	66
8. Fred Davis	2011	12	59

#### <u>RECEIVING YARDS IN A SINGLE SEASON</u> (TIGHT ENDS, REDSKINS HISTORY):

Player	Season	Games	<u>Yards</u>
1. Jordan Reed	2015	14	952
2t. Chris Cooley	2010	16	849
2t. Chris Cooley	2008	16	849
2t. Jerry Smith	1967	14	849
5. Fred Davis	2011	12	796
6. Chris Cooley	2007	16	786
7. Chris Cooley	2005	16	774
8t. Bill Anderson	1959	11	734
8t. Chris Cooley	2006	16	734
10. Clint Didier	1986	14	691

#### RECEIVING TOUCHDOWNS IN A SINGLE SEASON (TIGHT ENDS, REDSKINS HISTORY):

Player	Season	Games	то
1. Jerry Smith	1967	14	12
2. Jordan Reed	2015	14	11
3t. Pat Richter	1968	14	9
3t. Jerry Smith	1969	14	9
3t. Jerry Smith	1970	14	9
6. Chris Cooley	2007	16	8
7t. Chris Cooley	2005	16	7
7t. Jean Fugett	1978	14	7
7t. Jerry Smith	1972	14	7

# RECEIVING TOUCHDOWNS (SINGLE REG. SEASON)

Reed's 11 receiving touchdowns in 2015 were one shy of the team regular season record of 12, set previously by four different players:

<u>Player</u>	Season	TD
1t. Ricky Sanders	1988	12
1t. Jerry Smith	1967	12
1t. Charley Taylor	1966	12
1t. Hugh Taylor	1952	12
5t. Jordan Reed	2015	11
5t. Bobby Mitchell	1962	11
7t. Gary Clark	1991	10
7t. Bobby Mitchell	1964	10
9t. Many tied		9

# **JAMISON CROWDER**

Thirty-four wide receivers were drafted in the 2015 NFL Draft. As of the conclusion of the 2017 season, 30 of them had appeared in NFL game action. Thirteen of those players were drafted ahead of the moment when the Washington Redskins selected Jamison Crowder with the No. 105 overall selection in the fourth round.

However, only two of Crowder's classmates (Dakland's Amari Cooper and Minnesota's Stefon Diggs) have recorded more career receptions than the Duke product, who has placed himself on the NFL radar with 192 receptions for 2,240 yards and 12 receiving touchdowns in his young career.

Crowder entered his rookie season in 2015 with expectations of assuming the team's role at punt returner, but Crowder rapidly exceeded those limits and earned the team's top slot receiver role and became another weapon for the Redskins on third down.

"We had a penciled-in punt returner job for him, but for him to win the starting inside slot receiver is a testament to him and how quickly he picked it up and his production," Head Coach Jay Gruden said. "When you draft guys, you have high hopes for them, but you never expect them to be this much of a factor this early, especially fourth-fifth rounders."

# "He's one of those kids: You can put him in a phone booth and you probably wouldn't get a hand on him."

#### - Receivers Coach Ike Hilliard to The Washington Post's Liz Clarke

In Week 5 of his sophomore campaign in 2016, Crowder ended the Redskins' 124-game punt return touchdown drought with an 85-yard touchdown at Baltimore. His punt return for touchdown was the Redskins' first since Oct. 26, 2008, when Santana Moss returned a punt 80 yards for a touchdown at Detroit.

At 23 years and 114 days old, Crowder became the youngest member of the Redskins to return a punt for a touchdown since Brian Mitchell (23 years, 35 days) at Cincinnati on Sept. 22, 1991, according to records provided by Pro Football Reference.

Crowder finished the 2016 season with a 12.1-yard punt return average, the best by a member of the Redskins since 2001. His fourth-place ranking in the NFL in punt return average was the best by a member of the Redskins since Brian Mitchell's second-place finish in 1995. The dual threat was the only player in the NFL in 2016 to catch at least 65 passes and average at least 11.0 yards per return.

On offense, Crowder's 192 receptions from 2015-17 are the second-most by a member of the Redskins in the first three years of an NFL career. Crowder has hauled in nine receptions for 79 yards and a touchdown in 2018 thus far.

#### RECEPTIONS, FIRST THREE NFL SEASONS (REDSKINS HISTORY):

Player	Years	Rec	Yds	TD
1. Gary Clark	1985-87	202	3257	19
2. Jamison Crowder	2015-17	192	2,240	12
3. Jordan Reed	2013-15	182	1,916	14
4. Rod Gardner	2001-03	176	2,347	17
5. Chris Cooley	2004-06	165	1,822	19

Crowder's 59 receptions in 2015 were the most in Redskins rookie history, and the second-most among players in their first NFL season, surpassing Pro Football Hall of Famer Art Monk's total of 58 in 1980.

#### **RECEPTIONS BY A ROOKIE (REDSKINS HISTORY):**

Player	Year	Rec	Yds	TD
1. Jamison Crowder	2015	59	604	2
2. Art Monk	1980	58	797	З
3. Charley Taylor	1964	53	814	5



# 2015 NFL DRAFT

Thirteen wide receivers were selected before Jamison Crowder in the 2015 NFL Draft. Only two players from the draft class have more career receptions than Crowder.

#### TOP 15 RECEIVERS SELECTED [2015 NFL DRAFT]:

Rd.	Overall	Team*	Selection
1	4	Oak	1. Amari Cooper
1	7	Chi	2. Kevin White
1	14	Mia	3. DeVante Parker
1	20	Phi	4. Nelson Agholor
1	26	Bal	5. Breshad Perriman
1	29	Ind	6. Phillip Dorsett
2	37	NYJ	7. Devin Smith
2	40	Ten	8. Dorial Green-Beckham
3	69	Sea	9. Tyler Lockett
З	70	Hou	10. Jaelen Strong
3	76	KC	11. Chris Conley
3	87	Pit	12. Sammie Coates
З	94	GB	13. Ty Montgomery
4	105	Was	14. Jamison Crowder
4	107	Atl	15. Justin Hardy

\*Team that made the selection

#### CAREER RECEPTIONS [WIDE RECEIVERS SELECTED IN 2015 NFL DRAFT]:

Player	Team	Rec	Yds	TD
1. Amari Cooper	Oak	224	3,173	19
2. Stefon Diggs	Min	227	2,783	18
3. Jamison Crowder	Was	201	2,319	13
4. Tyler Lockett	Sea	154	2,065	12
5. DeVante Parker	Mia	141	1,948	8

# VERNON DAVIS

What does it take to have coaches, teammates and broadcasters refer to you as "The Ageless One"?

How about a 6-foot-3, 244-pound veteran registering only 3.8 percent body fat the day after completing his 12th NFL season? What about that same man reportedly still running the 40-yard dash in the 4.4 range into his mid-30s?

For Vernon Davis, those astoundingly true facts tell only part of the story. A native of Washington, D.C., Davis came home in free agency in 2016 and delivered 87 catches and 1,231 yards in his first two seasons in burgundy and gold. At age 32-33 in those seasons, he ranks second only to Redskins legend Jerry Smith in both categories among tight ends age 30 or older in team history, according to records provided by Pro Football Reference.

Ageless as a physical specimen, Davis is trying to make his career production withstand the test of time as well. He now ranks in the Top 10 in NFL history in career receptions, receiving yards and receiving touchdowns by a tight end.

#### CAREER RECEPTIONS [TIGHT ENDS, NFL HISTORY]:

Player	Seasons	Rec.
1. Tony Gonzalez	1997-2013 (17)	1,325
2. Jason Witten	2003-17 (15)	1,152
3. Antonio Gates	2003-18 (16)	934
4. Shannon Sharpe	1990-2003 (14)	815
5. Ozzie Newsome	1978-90 (13)	662
6. Greg Olsen	2007-18 (12)	641
7. Heath Miller	2005-15 (11)	592
8. Jimmy Graham	2010-18 (9)	572
9. Vernon Davis	2006-18 (13)	552
10. Jeremy Shockey	2002-11 (10)	547
11. Kellen Winslow	1979-87 (9)	541
12. Benjamin Watson	2004-2018 (14)	508
13t. Dallas Clark	2003-13 (11)	505
13t. Frank Wycheck	1993-2003 (11)	505

#### CAREER RECEIVING YARDS (TIGHT ENDS, NFL HISTORY):

Player	Seasons	Yards
1. Tony Gonzalez	1997-2013 (17)	15,127
2. Jason Witten	2003-17 (15)	12,448
3. Antonio Gates	2003-18 (16)	11,596
4. Shannon Sharpe	1990-2003 (15)	10,060
5. Ozzie Newsome	1978-90 (13)	7,980
6. Jackie Smith	1963-78 (16)	7,918
7. Greg Olsen	2007-18 (12)	7,589
8t. Pete Retzlaff	1956-66 (11)	7,412
8t. Rob Gronkowski	2010-18 (9)	7,412
10. Vernon Davis	2006-18 (13)	7,158
11. Jimmy Graham	2010-18 (9)	6,969
12. Kellen Winslow	1979-87 (9)	6,741

#### CAREER RECEIVING TOUCHDOWNS (TIGHT ENDS, NFL HISTORY):

Player	Seasons	TD
1. Antonio Gates	2003-18 (16)	115
2. Tony Gonzalez	1997-2013 (17)	111
3. Rob Gronkowski	2010-18 (9)	77
4. Jimmy Graham	2010-18 (9)	70
5. Jason Witten	2003-17 (15)	68
6. Shannon Sharpe	1990-2003 (14)	62
7t. Vernon Davis	2006-18 (13)	60
7t. Jerry Smith	1965-77 (13)	60
9. Wesley Walls	1989-2003 (14)	54
10t. Dallas Clark	2003-13 (11)	53
10t. Greg Olsen	2007-18 (12)	53



"We all should get on Vernon Davis' diet. I mean, really. The guy's a freak. He's the most impressive guy I've been around really as far as taking care of his body, and whatever he's doing, he needs to tell all our young guys to do it because he's amazing.

He's running around like a 20-year-old kid. We're going to have to try to dive into that but I know he has a great routine in the offseason, during the season. His diet is top-notch. His workouts are on point. Not to mention he prepares and he's just always got a smile on his face.

He's just one of those guys you look forward to seeing every day and then you watch him practice and it's always hard and effective. Great guy, great player."

- Head Coach Jay Gruden on Vernon Davis

# RYAN KERRIGAN

With a wrestling-inspired sack celebration, linebacker Ryan Kerrigan has earned the moniker "The Showstopper" since joining the Redskins in 2011. But while it might not have the same cachet, calling the three-time Pro Bowler "Mr. Reliable" might be just as apt.

If patience is a virtue, the Redskins were virtuous in the first round of the 2011 NFL Draft, as the team opted to trade back from its No. 10 overall selection to the 16th overall pick. With the selection, the Redskins selected Kerrigan, the then-defensive end out of Purdue.

Kerrigan has started all 114 regular season games played by the Redskins since he entered the league in 2011, the longest active streak of consecutive starts by any NFL linebacker. In 2016, Kerrigan became the first member of the Redskins to start all 16 games in each of the first six seasons of an NFL career since the adoption of the 16-game schedule in 1978. In Week 4 of the 2017 season, Kerrigan became the first member of the Redskins since at least 1970 to open a career with 100 consecutive regular season starts.

The Muncie, Ind. native is only the fifth player in NFL history to open a career with at least 7.5 sacks in each of his first seven seasons, joining Jared Allen, Derrick Thomas, DeMarcus Ware and Reggie White. He also became only the fifth member of the Redskins to post multiple 10-sack seasons since 1982 (Dexter Manley, 4; Charles Mann, 4; Andre Carter, 2; Brian Orakpo, 2). He's also displayed aptitude with the ball in hands, as he has returned all three of his career interceptions for touchdowns, joining Julius Peppers and Pro Football Hall of Famer Jason Taylor as the only players in league history with 60+ sacks and three or more interception return touchdowns.

Kerrigan's productivity has provided a number of opportunities for him to showcase his co-opted celebration.

"Will Compton has been kind of getting in my ear for a while to do the Shawn Michaels from wrestling — the HBK," Kerrigan said in 2014 of the inspiration for his celebrations. "All he kept saying was, 'Hit the HBK, hit the HBK.' Finally, I did right by him and hit the HBK a couple times. On the second and third ones, when I didn't do it, he was giving me a bunch of hell on the sidelines, like, 'Why didn't you do it? You need to trademark it.' I'm like, 'Well, I can't trademark it, it's HBK,' But that's where it came from."

The gesture resonated with wrestling fans and Redskins fans alike. The celebration was promoted by WWE on Twitter, and Redskins fans immediately began referring to the celebration as the "Heartbreak Kerrigan," or #HBKerrigan in hashtag form.

The Purdue product ended his college career tied for the Football Bowl Subdivision record with 14 career forced fumbles, and his innate knack for knocking the ball loose has translated to the NFL. Kerrigan has been credited with 22 forced fumbles in his career, the most by a member of the Redskins since 1994 and among the most by any NFL player since 2011.

Kerrigan's impact on the Redskins has transcended football, as he was honored with the team's Walter Payton Man of the Year award in 2015. In addition to participating in numerous events through the Washington Redskins Charitable Foundation, Kerrigan welcomed 185 guests to the Grand Hyatt Washington in 2015 for his third Celebrity Waiter Night, raising more than \$100,000 for his Blitz for the Better Foundation, which provides support to seriously ill, special needs and physically challenged children throughout the Greater Washington D.C. area.

In training camp in 2016, the question was posed to Head Coach Jay Gruden: Is there a better example for young players than Kerrigan?

"Not really, no," Gruden said. "He's very humble, number one. Keeps to himself and does exactly what's asked of him in practice. He practices hard; in fact, we have to pull him back a little bit because he practices so hard and we want to keep him healthy for the 16-week grind. He's a top-notch guy, on and off the field, character-wise. He's what you're looking for."

# **REDSKINS ALL-TIME SACK LEADERS**

#### SINCE SACKS BECAME OFFICIAL IN 1982:

<u>Player</u>	Seasons	Sacks
1. Dexter Manley	1982-89 (8)	91.0
2. Charles Mann	1983-93 (11)	82.0
3. Ryan Kerrigan	2011-17 (7)	71.5
4. Monte Coleman	1979-94 (16)	43.5
5. Ken Harvey	1994-98 (5)	41.5

### **DUAL THREAT**

#### 60+ CAREER SACKS AND 3+ INT RETURN TD (NFL HISTORY)

Player	Seasons	Sacks	INT TD
Julius Peppers	2002-17 (16)	154.5	4
Jason Taylor	1997-2011 (15)	139.5	3
Ryan Kerrigan	2011-17 (7)	71.5	3

### SINGLE-SEASON SACK LEADERS

#### **REDSKINS SINCE SACKS BECAME OFFICIAL IN 1982:**

<u> Player</u>	Season	<u>Sacks</u>
1. Dexter Manley	1986	18.5
2. Dexter Manley	1985	15.0
3. Charles Mann	1985	14.5
4t. Ryan Kerrigan	2014	13.5
4t. Ken Harvey	1994	13.5
4t. Dexter Manley	1984	13.5

### 2011 NFL DRAFT

#### CAREER SACKS BY 2011 NFL DRAFT PICKS:

Player	Team	Sacks
1. Von Miller	DEN	87.5
2. J.J. Watt	HOU	81.0
3. Justin Houston	KC	72.5
4. Ryan Kerrigan	WAS	71.5
5. Robert Quinn	LAR	63.5

### FORCED FUMBLES

#### SINCE KERRIGAN ENTERED THE NFL IN 2011:

<u>Player</u>	FF
1. Von Miller	23
2. Ryan Kerrigan	22
<ol><li>Cliff Avril</li></ol>	21
4. Robert Quinn	20
5t. Charles Tillman	19
5t. J.J. Watt	19

# SECONDARY SPOTLIGHT

# JOSH NORMAN

When the Carolina Panthers rescinded cornerback Josh Norman's franchise tag and allowed the All-Pro defender to enter unrestricted free agency on April 20, roles instantly became reversed. The then-28-year-old lockdown corner became the subject of teams trying to lock down his services.

The Redskins mobilized quickly, dispatching members of the Redskins' coaching staff on April 22 to pick up Norman and his family from his Carolina home and bring them to team headquarters. The group arrived back in Ashburn early that afternoon, and after the full press and a family vote, Norman was a member of the Washington Redskins by 9:30 p.m.

"It was an exciting 24 hours there and we're happy as heck to get him," Head Coach Jay Gruden said. "I think he's one of the premier corners in the National Football League."

Norman joined the Redskins having previously appeared in 53 regular season games with 38 starts for Carolina, recording 178 tackles (136 solo), 36 passes defensed, seven interceptions (two returned for touchdowns), four forced fumbles and three fumbles recovered from 2012-15.

In 2015, Norman started all 16 regular season games and all three postseason games for the Panthers, recording career highs in interceptions (four), forced fumbles (three) and fumbles recovered (two) in addition to tying for the league lead in interceptions returned for touchdowns (two). His highly decorated 2015 campaign resulted in a myriad of honors, including All-Pro selections from both the Associated Press and Pro Football Writers Association in addition to sharing PFWA Co-Most Improved Player of the Year honors with new teammate Kirk Cousins.

Since that breakout campaign in 2015, few defensive backs have been as disruptive as the man known colloquially as "J-No."

#### FUMBLES FORCED SINCE 2015 [NFL DEFENSIVE BACKS]:

Player	FF
1t. Byron Maxwell	8
1t. Keanu Neal	8
3t. Josh Norman	7
3t. Mike Adams	7
5t. Three players tied	6

#### PASSES DEFENSED SINCE 2015 (NFL):

Player	PD
1. Robert Alford	59
2t. Marcus Peters	56
2t. Darius Slay	56
4. Casey Hayward	52
5. Brent Grimes	49
6. Malcolm Butler	48
7. Ronald Darby	47
8t. Josh Norman	46
8t. Bashaud Breeland	46
8t. David Amerson	46

Norman's accolades and productivity speak for themselves, but what kind of person were the Redskins getting? Gruden and the Redskins learned early in 2016.

"I've been very impressed with Josh from the day that he got here," Gruden said. "He works extremely hard. He's got a great energy every single time that he walks out onto the field, and he's the last one off the field. He's attentive at meetings – he's excellent. As far as his off-the-field 'antics' or on-the-field penalties that he's gotten, he's a physical football player. He's in your face and he's very competitive. You don't want to change that about him at all; that's what makes him, him. Obviously we might have to work on his hand placement in bump-and-run so he doesn't hit the receiver in the head, but his aggression, his competitive style, that's what drew us to him in the first place. We would never change that."

# DJ SWEARINGER, SR.

In 2017, the Washington Redskins signed four-year safety DJ Swearinger Sr. Swearinger came to Washington after stops in Houston, Tampa Bay and Arizona.

Since signing with the Redskins, Swearinger has assumed a leadership role in the secondary and is one of the team's vocal leaders. He had an impressive first season with the team registering four interceptions and 10 passes defensed. His four interceptions was tied for a team-high and was tied for the 12th best mark in the league

So far this season, Swearinger has picked up right where he left off. In three games thus far, he has two interceptions and four passes defensed. His two interceptions are tied for fifth in the NFL and his four passes defensed are tied for fifth among safeties in 2018.

In the Week 2 matchup against the Indianapolis Colts, Swearinger intercepted Colts QB Andrew Luck twice marking his second multi-interception game as a Redskin. He became the 19th player in franchise history to record multiple games with two or more interceptions.

### **BALL HAWK**

MOST INTERCEPTIONS SINCE 2017 [SAFETIES]				
Player	Team	Int.		
1. Kevin Byard	TEN	8		
2t. D.J. Swearinger	WAS	6		
2t. Tre Boston	LAC/ARI	6		
2t. Ha Ha Clinton-Dix	GB	6		
2t. Jordan Poyer	BUF	6		
2t. Harrison Smith	MIN	6		
3t. Eric Weddle	BAL	6		

# **QUINTON DUNBAR**

In 2015, the Washington Redskins signed college free agent Quinton Dunbar as a wide receiver. A few months later during training camp, the coaching staff transitioned Dunbar to cornerback.

For the 2018 season, Dunbar has emerged to become an option for the starting role opposite Josh Norman in the secondary. Head Coach Jay Gruden has gone on record spotlighting Dunbar's athletic ability.

"Yeah, that is a great tribute to him and his work, you know, but when you have that type of speed and that type of length you try to find a spot for a guy with that type of athletic ability and Quinton has done a good job with buying in and making the adjustment.," said Gruden. "Now, with the opportunity he has in front of him, it's going to be up to him whether he takes the next step..."

Dunbar intercepted Sam Bradford in the Redskins Week 1 win over Arizona. It was the fourth-consecutive season that Dunbar has recorded an interception. He is the first Redskin to accomplish this feat since Bashad Breeland recorded an interception in consecutive seasons from 2014-17.

### DUNBAR AMONG DBS IN THE DIVISION

#### INTERCEPTIONS AMONG ACTIVE DEFENSIVE BACKS AGAINST THE NFC EAST SINCE 2015:

Player	Team	Int.
1. Malcolm Jenkins	PHI	4
2t. Quinton Dunbar	WAS	3
2t. Janoris Jenkins	NYG	З
2t. Josh Norman	WAS	3

# SPOTLIGHT ON SPECIAL TEAMS

# **KICKER DUSTIN HOPKINS**

The Redskins surprised many in Week 2 of the 2015 season when they elected to move on from kicker Kai Forbath, who exited as the franchise leader in field goal percentage among players with at least 50 attempts, in favor of signing kicker Dustin Hopkins.

After a solid debut in 2015, Hopkins went 34-for-42 on field goal attempts in 2016, breaking Mark Moseley's record (33 in 1983) for the most field goals in a single season in team history. In Week 3 that year, he tied a team record with five field goals in a 5-for-5 performance in a victory as part of an NFC Special Teams Player of the Week and Player of the Month performance.

#### MOST FIELD GOALS MADE (SINGLE SEASON, REDSKINS HISTORY):

Player	Season	FGM	FGA	FG Pct.	Pts.
1. Dustin Hopkins	2016	34	42	81.0	138
2. Mark Moseley	1983	33	47	70.2	161
3t. Graham Gano	2011	31	41	75.6	118
3t. Chip Lohmiller	1991	31	43	72.1	149
5t. Chip Lohmiller	1990	30	40	75.0	131
5t. Chip Lohmiller	1992	30	40	75.0	120

Now in his third season with the Redskins, Hopkins already ranks fifth in franchise history in career field goals made.

#### MOST FIELD GOALS MADE (CAREER, REDSKINS HISTORY):

Player	Seasons	FGM	FGA	FG Pct.
1. Mark Moseley	1974-86	263	397	66.2
2. Chip Lohmiller	1988-94	175	245	71.4
3. Curt Knight	1969-73	101	175	57.7
4. Shaun Suisham	2006-09	81	101	80.2
5. Dustin Hopkins	2015-18	78	93	83.9

Beyond Hopkins' ability to boot the ball through the uprights, his ability to get it to stop and turn on a dime after 10 yards was vital to a Redskins' victory against Tampa Bay in Week 7 of the 2015 season. After facing an early 24-0 deficit, the Redskins scored late in the first half and at the start of the second half to cut the lead to 24-14, at which point Gruden and Special Teams Coordinator Ben Kotwica turned to Hopkins to deliver a surprise onside kick early in the third. Receiver Rashad Ross batted the skidding ball to safety Trenton Robinson, ending a league-wide O-for-24 skid on onside kick attempts to start the 2015 season. The onside kick helped jumpstart the Redskins en route to recording the largest comeback victory in franchise history.

# "His onside kicks, they're like magic balls. I don't know how he keeps them in play."

#### - Head Coach Jay Gruden

It was only the fourth successful onside kick by the Redskins since 2000 and ended a streak of 18 unsuccessful onside kick attempts by the Redskins over the previous nine seasons.

#### SUCCESSFUL ONSIDE KICKS (REDSKINS SINCE 2000):

Year	Week	Qtr.	Opp	Kicker
2015	7	3	TB	Dustin Hopkins
2007	9	2	NYJ	Shaun Suisham
2003	5	4	Phi	John Hall
2000	12	3	StL	Scott Bentley

# PUNTER TRESS WAY

In recent years, the Redskins have expressed a desire to create competition at every position and reward their own players who perform at high levels. Punter Tress Way is emblematic of both ideals.

The Redskins spent the majority of the 2014 offseason evaluating a punting battle between newcomers Robert Malone and Blake Clingan, but the race received a darkhorse candidate when the team claimed Way off waivers from Chicago on Aug. 20 that year. Way was given 10 days to stake a claim to the punting job.

Way accomplished the feat and has since posted historically relevant numbers, earned the special teams captaincy in 2015 and been rewarded with a multi-year contract extension in 2016.

In 2014, Way's punting numbers rewarded the coaching staff's faith. Way averaged 47.5 yards per punt, the highest by a Redskins player since World War II. He finished the season averaging 47.5 yards per punt to rank fourth in team history, trailing only Sammy Baugh's full-season NFL record (51.4 yards per punt in 1940) and Baugh's 1941 and 1942 campaigns (48.7 and 48.2). Way became the first member of the Redskins to lead the NFL in punting for a season since Sam Baker in 1958 (45.4).

#### **REDSKINS TO LEAD NFL IN PUNTING SINCE 1939:**

Player	Season	Avg.
Tress Way	2014	47.5
Sam Baker	1958	45.4
Sammy Baugh	1945	43.3
Sammy Baugh	1943	45.9
Sammy Baugh	1942	48.2
Sammy Baugh	1941	48.7
Sammy Baugh	1940	51.4

While Way's left leg has been on display, the Redskins gave their third-year punter a chance to show off his right arm in Week 3 of the 2016 season. Locked in a tight, divisional road game against the New York Giants, Way threw a perfect spiral to cornerback Quinton Dunbar for a 31-yard gain on a fake punt. The fake punt was the Redskins' first successful fake kick of any kind since Week 10 of the 2009 season vs. Denver, when punter Hunter Smith connected with fullback Mike Sellers for a 35-yard touchdown.

In 2017 and throughout his career, Way has waged his field position war by dropping punts inside the 20 with regularity.

#### PUNTS DOWNED INSIDE THE 20 (SINGLE SEASON, REDSKINS SINCE 1976):

Player	Season	No.
1t. Tress Way	2017	33
1t. Matt Turk	1998	33
<ol><li>Matt Turk</li></ol>	1997	32
4. Tom Tupa	2004	30
5t. Mike Bragg	1977	29
5t. Jeff Hayes	1983	29
5t. Matt Turk	1995	29
8. Sav Rocca	2011	28
9t. Bryan Barker	2001	27
9t. Derrick Frost	2006	27

#### PUNTS DOWNED INSIDE THE 20 [CAREER, REDSKINS SINCE 1976]:

Player	Years	No.
1. Matt Turk	1995-99 (5)	134
2. Tress Way	2014-18 (5)	<b>97</b>
3. Mike Bragg	1968-79 (12)*	79
4. Sav Rocca	2011-13 (3)	76
5. Derrick Frost	2005-07 (3)	73

\* Stat not tracked until 1976

# **ROSTERS/DEPTH**

#### 2018 WASHINGTON REDSKINS ROSTER (ALPHABETICAL) as of Setptember 18, 2018

О.	LAST	FIRST	POS	HT	WT	D.O.B.	AGE	EXP.	COLLEGE	HS HOMETOWN	HOW ACQ.
9	Alexander	Adonis	CB	6-3	197	11/7/1996	21	R	Virginia Tech	Charlotte, N.C.	SD6-'18
3	Allen	Jonathan	DL	6-3	294	1/16/1995	23	2	Alabama	Ashburn, Va.	D1-'17
2	Anderson	Ryan	LB	6-2	253	8/12/1994	24	2	Alabama	Daphne, Ala.	D2-'17
0	Apke	Troy	S	6-1	200	4/11/1995	23	R	Penn State	Pittsburgh, Pa.	D4-'18
6	Bergstrom	Tony	OL	6-5	310	8/6/1986	32	7	Utah	Salt Lake City, Utah	FA-'17
6	Bibbs	Kapri	RB	5-11	203	1/10/1993	25	3	Colorado State	Plainfield, Ill.	FA-'17
9	Brantley	Caleb	DL	6-2	307	9/2/1994	24	2	Florida	Crescent City, Fla.	FA-'18
3	Brown	Zach	LB	6-1	250	10/23/1989	28	7	North Carolina	Columbia, Md.	UFA (BUF)-'17
4	Christian Sr.	Geron	Т	6-5	302	9/10/1996	22	R	Louisville	Ocala, Fla.	D3-'18
0	Crowder	Jamison	WR	5-9	177	6/17/1993	25	4	Duke	Monroe, N.C.	D4a-'15
5	Davis	Vernon	TE	6-3	244	1/31/1984	34	13	Maryland	Washington, D.C.	UFA (DEN)-'10
8	Doctson	Josh	WR	6-2	202	12/3/1992	25	3	TCU	Mansfield, Texas	D1-'16
3	Dunbar	Quinton	CB	6-2	197	7/22/1992	26	4	Florida	Miami, Fla.	CFA-'15
5	Dunn	Casey	С	6-4	300	10/11/1994	23	R	Auburn	Trussville, Ala.	CFA-'18
2	Everett	Deshazor	S	6-0	195	2/22/1992	26	4	Texas A&M	DeRidder, La.	FA-'15
7	Floyd	Michael	WR	6-1	220	11/27/1989	28	7	Nortre Dame	St. Paul, Minn.	FA-'18
4	Foster	Mason	LB	6-1	250	3/1/1989	29	8	Washington	Seaside, Calif.	FA-'15
1	Hamilton	Shaun Dion	LB	6-0	235	9/11/1995	23	R	Alabama	Montgomery, Ala.	D6-'18
3	Harris	Maurice	WR	6-3	200	11/11/1992	25	3	California	Greensboro, N.C.	CFA-'16
0	Harvey-Clemons	Josh	LB	6-4	230	2/20/1994	24	2	Louisville	Valdosta, Ga.	D7a-'17
)	Hood	Ziggy	DL	6-3	305	2/16/1987	31	10	Missouri	Amarillo, Texas	FA-'16
5	Hopkins	Dustin	K	6-2	203	10/1/1990	28	5	Florida State	Houston, Texas	FA-'15
		Matt	DL	6-3	305		28				D5-'16
8 1 R	Ioannidis Johnson		CB	6-3 5-9	305 181	1/11/1994	24 22	3 R	Temple Southern	Flemington, N.J.	
		Danny				11/17/1995			Purdue	Jackson, La.	CFA-'18
1	Kerrigan	Ryan	LB	6-4	259	8/16/1988	30	8		Muncie, Ind.	D1-'11
3	Ladler	Kenny	DB	6-1	200	6/23/1992	26	2	Vanderbilt	Stone Mountain, Ga.	FA-'18
7	Lauvao	Shawn	G	6-3	308	10/26/1987	30	9	Arizona State	Honolulu, Hawaii	UFA (CLE)-'14
2	McCoy	Colt	QB	6-1	210	9/5/1986	32	9	Texas	Tuscola, Texas	UFA (SF)-'14
5	McPhee	Pernell	LB	6-3	265	12/17/1988	29	8	Mississippi State	Pahokee, Fla.	FA-'18
	Moreau	Fabian	CB	6-0	200	4/9/1994	24	2	UCLA	Davie, Fla.	D3-'17
5	Moses	Morgan	Т	6-6	335	3/3/1991	27	5	Virginia	North Chesterfield, Va.	D3a-'14
5 R	Nicholson	Montae	S	6-2	215	12/4/1995	22	2	Michigan State	Monroeville, Pa.	D4b-'17
1	Norman	Josh	CB	6-0	200	12/15/1987	30	7	Coastal Carolina	Greenwood, S.C.	UFA (CAR)-'1
)	Nsekhe	Ту	Т	6-8	330	10/27/1985	32	4	Texas State	Arlington, Texas	FA-'15
5	Payne	Daron	DL	6-3	319	5/27/1997	21	R	Alabama	Irondale, Ala.	D1-'18
!	Perine	Samaje	RB	5-11	233	9/16/1995	23	2	Oklahoma	Pflugerville, Texas	D4a-'17
5	Peterson	Adrian	RB	6-1	220	3/21/1985	33	12	Oklahoma	Palestine, Texas	FA-'18
3	Quick	Brian	WR	6-3	215	6/5/1989	29	7	Appalachian State	Columbia, S.C.	UFA (LAR)-'1'
5	Reed	Jordan	TE	6-2	245	7/3/1990	28	6	Florida	New London, Conn.	D3-'13
)	Richardson Jr.	Paul	WR	6-0	180	4/13/1992	26	5	Colorado	Gardena, Calif.	UFA (SEA)-'18
3	Roullier	Chase	C	6-4	310	8/23/1993	25	2	Wyoming	Burnsville, Minn.	D6a-'17
5	Scherff	Brandon	G	6-5	315	12/26/1991	26	4	Iowa	Denison, Iowa	D1-'15
7	Settle	Tim	DL	6-3	328	7/11/1997	20	R	Virginia Tech	Manassas, Va.	D1-15 D5-'18
1	Smith	Alex	QB	6-4	213	5/7/1984	34	14	Utah	La Mesa, Calif.	T (KC)-'18
4	Smith	Preston	LB	6-5	265	11/17/1992	25	4		Stone Mountain, Ga.	D2-'15
+ 7									Mississippi State		
	Sprinkle	Jeremy	TE	6-5	252	8/10/1994	24	2	Arkansas	White Hall, Ark.	D5-'17
7	Stroman	Greg	CB	5-11	180	3/8/1996	22	R	Virginia Tech	Manassas, Va.	D7a-'18
7	Sundberg	Nick	LS	6-0	256	7/29/1987	31	9	California	Phoenix, Ariz.	FA-'10
5	Swearinger Sr.	D.J.	S	5-10	205	9/1/1991	27	6	South Carolina	Greenwood, S.C.	UFA (ARI)-'17
5	Thompson	Chris	RB	5-8	195	10/20/1990	27	5	Florida State	Madison, Fla.	D5a-'13
5	Vigil	Zach	LB	6-2	238	3/28/1991	27	4	Utah State	Clearfield, Utah	W (MIA)-'16
	Way	Tress	Р	6-1	216	4/18/1990	28	5	Oklahoma	Tulsa, Okla.	W (CHI)-'14
1	Williams	Trent	Т	6-5	320	7/19/1988	30	9	Oklahoma	Longview, Texas	D1-'10
RACT	ICE SQUAD										
5	Chesson	Jehu	WR	6-2	204	12/20/1993	24	3	Michigan	St. Louis, Mo.	FA-'18
5	Cobbs Jr.	Simmie	WR	6-3	220	8/25/1995	23	R	Indiana	Oak Park, Ill.	CFA-'18
2	Durant	Chris	Т	6-4	310	12/19/1995	22	R	William & Mary	Oak Hill, Va.	FA-'18
W	-	Matt	TE	6-6	260	3/26/1995	23	R	Pittsburgh	Mendham, N.J.	CFA-'18
2	Holtz	J.P.	TE	6-3	240	8/28/1993	25	1	Pittsburgh	Pittsburgh, Pa.	FA-'18
1	Kidsy	Darvin	WR	6-0	180	3/19/1995	23	R	Texas Southern	Missouri City, Texas	CFA-'18
* }	McKinzy	Cassanova	LB	6-3	257	11/17/1992	25	1	Auburn	Birmingham, Ala.	UFA (TB)-'16
, l	Parris	Timon	Т	6-6	315	9/11/1992	23	R	Stony Brook	Floral Park, N.Y.	CFA-'18
4	Wicker	JoJo	DT	6-2	296	6/9/1996	23	R	Arizona State	Long Beach, Calif.	FA-'18
•	WICKCI	3030	DI	0-2	290	0/2/1290	22	ĸ	1 millona State	Long Deach, Call.	17-10
0.51010	VF/INIUPFD										
1010	VE/INJURED	Tular	C	6.1	215	1/24/1002	25	2	Campio	Halden M:	CEA UZ
	Catalina Davis	Tyler	G	6-6	315	1/24/1993	25	2	Georgia Georgia Stata	Holden, Mass. Warner Robins, Co.	CFA-'17
		Robert	WR	6-3	212	4/2/1995	23	1	Georgia State	Warner Robins, Ga.	D6b-'17
	Garner	Manasseh	TE	6-2	240	3/11/1992	26	1	Pittsburgh	Pittsburgh, Pa.	FA-'17
	Guice	Derrius	RB	5-11	225	6/21/1997	21	R	LSU	Baton Rouge, La.	D2-'18
	Kelley	Rob	RB	6-0	229	10/3/1992	25	3	Tulane	New Orleans, La.	CFA-'16
	Kouandjio	Arie	G	6-5	316	4/23/1992	26	4	Alabama	Hyattsville, Md.	D4b-'15
	Marshall	Byron	RB	5-9	225	2/13/1994	24	2	Oregon	San Jose, Calif.	PS (PHI)-'17
	Quinn	Trey	WR	6-0	200	12/7/1995	22	R	SMU	Lake Charles, La.	D7b-'18
	Sims	Cam	WR	6-5	214	1/6/1996	22	R	Alabama	Monroe, La.	CFA-'18
IVSIO	CALLY UNABLE	TO PERFORM									
	McGee	Stacy	DL	6-3	339	1/17/1990	28	6	Oklahoma	Muskogee, Okla.	UFA (OAK)-'1
ON F	OOTBALL INJUR	Y									
	Holsey	Joshua	CB	5-11	195	6/25/1994	24	2	Auburn	Fairburn, Ga.	D7b-'17

Key: UFA - unrestricted free agent | FA - free agent | RFA - restricted free agent | CFA - college free agent | T - trade | W - waivers | D - draft | SD - supplemental draft | PS - signed from practice squad

#### Head Coach: Jay Gruden

Assistant Coaches: Bill Callahan (Assistant Head Coach/Offensive Line), Matt Cavanaugh (Offensive Coordinator), Ben Kotwica (Special Teams Coordinator), Greg Manusky (Defensive Coordinator), Kevin O'Connell (Passing Game Coordinator), Chad Englehart (Strength & Conditioning), Torrian Gray (Defensive Backs), Chad Grimm (Outside Linebackers), Ike Hilliard (Wide Receivers), Randy Jordan (Running Backs), Paul Kelly (Director of Football Operations), Cannon Matthews (Defensive Quality Control), Bret Munsey (Asst. Special Teams), Kavan Latham (Asst. Strength & Conditioning), Chris O'Hara (O'ffensive Line), Jake Sankal (Asst. Strength & Conditioning/Nutritionist), James Rowe (Asst. Defensive Backs), Jim Tomsula (Defensive Line)

#### 2018 WASHINGTON REDSKINS ROSTER (NUMERICAL) as of September 18, 2018

	airsn	LAST	POS	HIN	WT	D.O.B.	AGE		COLLEGE	HS HOMETOWN	HOW ACQ.
	Dustin	Hopkins	K	6-2	203	10/1/1990	28	5	Florida State	Houston, Texas	FA-'15
	Fress	Way	Р	6-1	216	4/18/1990	28	5	Oklahoma	Tulsa, Okla.	W (CHI)-'14
	Paul	Richardson Jr.	WR	6-0	180	4/13/1992	26	5	Colorado	Gardena, Calif.	UFA (SEA)-'1
	Alex	Smith	QB	6-4	213	5/7/1984	34	14	Utah	La Mesa, Calif.	T (KC)-'18
	Colt	McCoy	QB	6-1	210	9/5/1986	32	9	Texas	Tuscola, Texas	UFA (SF)-'14
	Maurice	Harris	WR	6-3	200	11/11/1992	25	3	California	Greensboro, N.C.	CFA-'16
	Michael	Floyd	WR	6-1	220	11/27/1989	28	7	Nortre Dame	St. Paul, Minn.	FA-'18
	losh	Doctson	WR	6-2	202	12/3/1992	25	3	TCU	Mansfield, Texas	D1-'16
	Deshazor	Everett	S	6-0	195	2/22/1992	26	4	Texas A&M	DeRidder, La.	FA-'15
	Quinton	Dunbar	CB	6-2	197	7/22/1992	26	4	Florida	Miami, Fla.	CFA-'15
	losh	Norman	CB	6-0	200	12/15/1987	30	7	Coastal Carolina	Greenwood, S.C.	UFA (CAR)-'1
	Chris	Thompson	RB	5-8	195	10/20/1990	27	5	Florida State	Madison, Fla.	D5a-'13
	Adrian	Peterson	RB	6-1	220	3/21/1985	33	12	Oklahoma	Palestine, Texas	FA-'18
	Ггоу	Apke	S	6-1	200	4/11/1995	23	R	Penn State	Pittsburgh, Pa.	D4-'18
	Fabian	Moreau	CB	6-0	200	4/9/1994	24	2	UCLA	Davie, Fla.	D3-'17
	Samaje	Perine	RB	5-11	233	9/16/1995	23	2	Oklahoma	Pflugerville, Texas	D4a-'17
	Montae	Nicholson	S	6-2	215	12/4/1995	22	2	Michigan State	Monroeville, Pa.	D4b-'17
	D.J.	Swearinger Sr.	S	5-10	205	9/1/1991	27	6	South Carolina	Greenwood, S.C.	UFA (ARI)-'1'
	Greg	Stroman	CB	5-11	180	3/8/1996	22	R	Virginia Tech	Manassas, Va.	D7a-'18
	Adonis	Alexander	CB	6-3	197	11/7/1996	21	R	Virginia Tech	Charlotte, N.C.	SD6-'18
0 J	losh	Harvey-Clemons	LB	6-4	230	2/20/1994	24	2	Louisville	Valdosta, Ga.	D7a-'17
1 I	Danny	Johnson	CB	5-9	181	11/17/1995	22	R	Southern	Jackson, La.	CFA-'18
6 H	Kapri	Bibbs	RB	5-11	203	1/10/1993	25	3	Colorado State	Plainfield, Ill.	FA-'17
8 H	Kenny	Ladler	DB	6-1	200	6/23/1992	26	2	Vanderbilt	Stone Mountain, Ga.	FA-'18
	Shaun Dion	Hamilton	LB	6-0	235	9/11/1995	23	R	Alabama	Montgomery, Ala.	D6-'18
	Ryan	Anderson	LB	6-2	253	8/12/1994	24	2	Alabama	Daphne, Ala.	D2-'17
	Zach	Brown	LB	6-1	250	10/23/1989	28	7	North Carolina	Columbia, Md.	UFA (BUF)-'1
	Mason	Foster	LB	6-1	250	3/1/1989	29	8	Washington	Seaside, Calif.	FA-'15
	Casey	Dunn	C	6-4	300	10/11/1994	23	R	Auburn	Trussville, Ala.	CFA-'18
	Zach	Vigil	LB	6-2	238	3/28/1991	23	4	Utah State	Clearfield, Utah	W (MIA)-'16
	Nick	Sundberg	LS	6-0	256	7/29/1987	31	9	California	Phoenix, Ariz.	FA-'10
							32	7	Utah		
	Fony	Bergstrom	OL	6-5	310	8/6/1986		9		Salt Lake City, Utah	FA-'17
	Frent	Williams	Т	6-5	320	7/19/1988	30		Oklahoma	Longview, Texas	D1-'10
	Chase	Roullier	C	6-4	310	8/23/1993	25	2	Wyoming	Burnsville, Minn.	D6a-'17
	Geron	Christian Sr.	Т	6-5	302	9/10/1996	22	R	Louisville	Ocala, Fla.	D3-'18
	Brandon	Scherff	G	6-5	315	12/26/1991	26	4	Iowa	Denison, Iowa	D1-'15
	Morgan	Moses	Т	6-6	335	3/3/1991	27	5	Virginia	North Chesterfield, Va.	D3a-'14
	Shawn	Lauvao	G	6-3	308	10/26/1987	30	9	Arizona State	Honolulu, Hawaii	UFA (CLE)-'1
9 1	Гу	Nsekhe	Т	6-8	330	10/27/1985	32	4	Texas State	Arlington, Texas	FA-'15
80 J	lamison	Crowder	WR	5-9	177	6/17/1993	25	4	Duke	Monroe, N.C.	D4a-'15
33 I	Brian	Quick	WR	6-3	215	6/5/1989	29	7	Appalachian State	Columbia, S.C.	UFA (LAR)-'1
35 V	Vernon	Davis	TE	6-3	244	1/31/1984	34	13	Maryland	Washington, D.C.	UFA (DEN)-'I
36 J	lordan	Reed	TE	6-2	245	7/3/1990	28	6	Florida	New London, Conn.	D3-'13
57 J	leremy	Sprinkle	TE	6-5	252	8/10/1994	24	2	Arkansas	White Hall, Ark.	D5-'17
	Ziggy	Hood	DL	6-3	305	2/16/1987	31	10	Missouri	Amarillo, Texas	FA-'16
	Ryan	Kerrigan	LB	6-4	259	8/16/1988	30	8	Purdue	Muncie, Ind.	D1-'11
	Ionathan	Allen	DL	6-3	294	1/16/1995	23	2	Alabama	Ashburn, Va.	D1-'17
	Preston	Smith	LB	6-5	265	11/17/1992	25	4	Mississippi State	Stone Mountain, Ga.	D2-'15
	Daron	Payne	DL	6-3	319	5/27/1997	21	R	Alabama	Irondale, Ala.	D1-'18
	Pernell	McPhee	LB	6-3	265	12/17/1988	29	8	Mississippi State	Pahokee, Fla.	FA-'18
	Tim	Settle	DL	6-3	328	7/11/1997	21	R	Virginia Tech	Manassas, Va.	D5-'18
		Ioannidis	DL		305		21	3			D5-18 D5-'16
	Matt			6-3		1/11/1994			Temple	Flemington, N.J.	
9 (	Caleb	Brantley	DL	6-2	307	9/2/1994	24	2	Florida	Crescent City, Fla.	FA-'18
	CE SQUAD										
5 5	Simmie	Cobbs Jr.	WR	6-3	220	8/25/1995	23	R	Indiana	Oak Park, Ill.	CFA-'18
	lehu	Chesson	WR	6-2	204	12/20/1993	24	3	Michigan	St. Louis, Mo.	FA-'18
1 W M	Matt	Flanagan	TE	6-6	260	3/26/1995	23	R	Pittsburgh	Mendham, N.J.	CFA-'18
8 0	Cassanova	McKinzy	LB	6-3	257	11/17/1992	25	1	Auburn	Birmingham, Ala.	UFA (TB)-'16
	Fimon	Parris	Т	6-6	315	9/11/1995	23	R	Stony Brook	Floral Park, N.Y.	CFA-'18
	Chris	Durant	Т	6-4	310	12/19/1995	22	R	William & Mary	Oak Hill, Va.	FA-'18
	loJo	Wicker	DT	6-2	296	6/9/1996	22	R	Arizona State	Long Beach, Calif.	FA-'18
	I.P.	Holtz	TE	6-3	240	8/28/1993	25	1	Pittsburgh	Pittsburgh, Pa.	FA-'18
	Darvin	Kidsy	WR	6-0	180	3/19/1995	23	R	Texas Southern	Missouri City, Texas	CFA-'18
					- 50						10
RESIDERAM	E/INJURED										
	Tyler	Catalina	G	6-6	315	1/24/1993	25	2	Georgia	Holden, Mass.	CFA-'17
	Robert	Davis	WR	6-3	212	4/2/1995	23	1	Georgia State	Warner Robins, Ga.	D6b-'17
	Manasseh	Garner	TE	6-2	240	3/11/1992	26	1	Pittsburgh	Pittsburgh, Pa.	FA-'17
	Derrius	Guice	RB	5-11	225	6/21/1997	21	R	LSU	Baton Rouge, La.	D2-'18
	Rob	Kelley	RB	6-0	229	10/3/1992	25	3	Tulane	New Orleans, La.	CFA-'16
	Arie	Kouandjio	G	6-5	316	4/23/1992	26	4	Alabama	Hyattsville, Md.	D4b-'15
	Byron	Marshall	RB	5-9	225	2/13/1994	24	2	Oregon	San Jose, Calif.	PS (PHI)-'17
1	Ггеу	Quinn	WR	6-0	200	12/7/1995	22	R	SMU	Lake Charles, La.	D7b-'18
	Cam	Sims	WR	6-5	214	1/6/1996	22	R	Alabama	Monroe, La.	CFA-'18
-				-							-
HYSICA	LLY UNABLE	TO PERFORM									
	Stacy	McGee	DL	6-3	339	1/17/1990	28	6	Oklahoma	Muskogee, Okla.	UFA (OAK)-'
	-									ų . ···	. , , ,
	OTBALL INJU	PV									
ON-FO											

Key: UFA - unrestricted free agent | FA - free agent | RFA - restricted free agent | CFA - college free agent | T - trade | W - waivers | D - draft | SD - supplemental draft | PS - signed from practice squad

#### Head Coach: Jay Gruden

Assistant Coaches: Bill Callahan (Assistant Head Coach/Offensive Line), Matt Cavanaugh (Offensive Coordinator), Ben Kotwica (Special Teams Coordinator), Greg Manusky (Defensive Coordinator), Kevin O'Connell (Passing Game Coordinator), Chad Englehart (Strength & Conditioning), Torrian Gray (Defensive Backs), Chad Grimm (Outside Linebackers), Ike Hilliard (Wide Receivers), Randy Jordan (Running Backs), Paul Kelly (Director of Football Operations), Cannon Matthews (Defensive Quality Control), Bret Munsey (Asst. Special Teams), Kavan Latham (Asst. Strength & Conditioning), Chris O'Hara (Offensive Quality Control), Kirk Olivadotti (Inside Linebackers), Wes Phillips (Tight Ends), Phil Rauscher (Asst. Offensive Line), Jake Sankal (Asst. Strength & Conditioning/Nutritionist), James Rowe (Asst. Defensive Backs), Jim Tomsula (Defensive Line)

#### 2018 WASHINGTON REDSKINS ROSTER (POSITIONAL) as of September 18, 2018

NO.	FIRST	LAST	POS	НT	WT	D.O.B.	AGE	EXP	. COLLEGE	HS HOMETOWN	HOW ACQ.
						QUARTERE					
11	Alex	Smith	QB	6-4	213		34	14	Utah	La Mesa, Calif.	T (KC)-'18
12	Colt	McCoy	QB	6-1	210	9/5/1986	32	9	Texas	Tuscola, Texas	UFA (SF)-'14
						RUNNING E	BACKS (	4)			
25	Chris	Thompson	RB	5-8	195	10/20/1990	27	5	Florida State	Madison, Fla.	D5a-'13
26	Adrian	Peterson	RB	6-1	220	3/21/1985	33	12	Oklahoma	Palestine, Texas	FA-'18
32	Samaje	Perine	RB	5-11	233	9/16/1995	23	2	Oklahoma	Pflugerville, Texas	D4a-'17
46	Kapri	Bibbs	RB	5-11	203	1/10/1993	25	3	Colorado State	Plainfield, Ill.	FA-'17
						WIDE RECE	IVERS	(6)			
10	Paul	Richardson Jr.	WR	6-0	180	4/13/1992	26	5	Colorado	Gardena, Calif.	UFA (SEA)-'18
13	Maurice	Harris	WR	6-3	200	11/11/1992	25	3	California	Greensboro, N.C.	CFA-'16
17	Michael	Floyd	WR	6-1	220	11/27/1989	28	7	Nortre Dame	St. Paul, Minn.	FA-'18
8	Josh	Doctson	WR	6-2	202	12/3/1992	25	3	TCU	Mansfield, Texas	D1-'16
0	Jamison	Crowder	WR	5-9	177	6/17/1993	25	4	Duke	Monroe, N.C.	D4a-'15
3	Quick	Brian	WR	6-3	215	6/5/1989	29	7	Appalachian State	Columbia, S.C.	UFA (LAR)-'17
						TIGHT E	NDS (3)				
5	Vernon	Davis	TE	6-3	244	1/31/1984	34	13	Maryland	Washington, D.C.	UFA (DEN)-'16
6	Jordan	Reed	TE	6-2	245	7/3/1990	28	6	Florida	New London, Conn.	D3-'13
7	Jeremy	Sprinkle	TE	6-5	252	8/10/1994	24	2	Arkansas	White Hall, Ark.	D5-'17
	2					OFFENSIVE L				·	
5	Casey	Dunn	С	6-4	300	10/11/1994	23	R	Auburn	Trussville, Ala.	CFA-'18
6	Tony	Bergstrom	OL	6-5	310	8/6/1986	32	7	Utah	Salt Lake City, Utah	FA-'17
1	Trent	Williams	Т	6-5	320	7/19/1988	30	9	Oklahoma	Longview, Texas	D1-'10
4	Geron	Christian Sr.	Т	6-5	302	9/10/1996	22	R	Louisville	Ocala, Fla.	D3-'18
3	Chase	Roullier	Ċ	6-4	310	8/23/1993	25	2	Wyoming	Burnsville, Minn.	D6a-'17
5	Brandon	Scherff	G	6-5	315	12/26/1991	26	4	Iowa	Denison, Iowa	D1-'15
6	Morgan	Moses	T	6-6	335	3/3/1991	20	5	Virginia	North Chesterfield, Va.	D3a-'14
7	Shawn	Lauvao	G	6-3	308	10/26/1987	30	9	Arizona State	Honolulu, Hawaii	UFA (CLE)-'14
, 9	Ty	Nsekhe	Т	6-8	330	10/27/1987	30	4	Texas State	Arlington, Texas	FA-'15
9	1 y	INSCRICE	1	0-8		DEFENSIVE L			Texas State	Armigion, Texas	FA-15
0	7:	Hood	DL	6-3	305	2/16/1987	31	10	Missouri	Amarillo, Texas	FA-'16
	Ziggy								Alabama		
3	Jonathan	Allen	DL	6-3	294	1/16/1995	23	2		Ashburn, Va.	D1-'17
5	Daron	Payne	DL	6-3	319	5/27/1997	21	R	Alabama	Irondale, Ala.	D1-'18
7	Tim	Settle	DL	6-3	328	7/11/1997	21	R	Virginia Tech	Manassas, Va.	D5-'18
8	Matt	Ioannidis	DL	6-3	305	1/11/1994	24	3	Temple	Flemington, N.J.	D5-'16
9	Caleb	Brantley	DL	6-2	307	9/2/1994	24 KEDS (0	2	Florida	Crescent City, Fla.	FA-'18
						LINEBACI					5.5 H.5
0	Josh	Harvey-Clemons	LB	6-4	230	2/20/1994	24	2	Louisville	Valdosta, Ga.	D7a-'17
1	Shaun Dion	Hamilton	LB	6-0	235	9/11/1995	23	R	Alabama	Montgomery, Ala.	D6-'18
2	Ryan	Anderson	LB	6-2	253	8/12/1994	24	2	Alabama	Daphne, Ala.	D2-'17
3	Zach	Brown	LB	6-1	250	10/23/1989	28	7	North Carolina	Columbia, Md.	UFA (BUF)-'17
4	Mason	Foster	LB	6-1	250	3/1/1989	29	8	Washington	Seaside, Calif.	FA-'15
6	Zach	Vigil	LB	6-2	238	3/28/1991	27	4	Utah State	Clearfield, Utah	W (MIA)-'16
1	Ryan	Kerrigan	LB	6-4	259	8/16/1988	30	8	Purdue	Muncie, Ind.	D1-'11
4	Preston	Smith	LB	6-5	265	11/17/1992	25	4	Mississippi State	Stone Mountain, Ga.	D2-'15
6	Pernell	McPhee	LB	6-3	265	12/17/1988	29	8	Mississippi State	Pahokee, Fla.	FA-'18
						DEFENSIVE	BACKS	(11)			
2	Deshazor	Everett	S	6-0	195	2/22/1992	26	4	Texas A&M	DeRidder, La.	FA-'15
3	Quinton	Dunbar	CB	6-2	197	7/22/1992	26	4	Florida	Miami, Fla.	CFA-'15
4	Josh	Norman	CB	6-0	200	12/15/1987	30	7	Coastal Carolina	Greenwood, S.C.	UFA (CAR)-'16
7	Greg	Stroman	CB	5-11	180	3/8/1996	22	R	Virginia Tech	Manassas, Va.	D7a-'18
0	Troy	Apke	S	6-1	200	4/11/1995	23	R	Penn State	Pittsburgh, Pa.	D4-'18
1	Fabian	Moreau	CB	6-0	200	4/9/1994	24	2	UCLA	Davie, Fla.	D3-'17
9	Adonis	Alexander	CB	6-3	197	11/7/1996	21	R	Virginia Tech	Charlotte, N.C.	SD6-'18
5	Montae	Nicholson	S	6-2	215	12/4/1995	22	2	Michigan State	Monroeville, Pa.	D4b-'17
6	D.J.	Swearinger Sr.	S	5-10	205	9/1/1991	27	6	South Carolina	Greenwood, S.C.	UFA (ARI)-'17
1	Danny	Johnson	CB	5-9	181	11/17/1995	22	R	Southern	Jackson, La.	CFA-'18
8	Kenny	Ladler	DB	6-1	200	6/23/1992	26	2	Vanderbilt	Stone Mountain, Ga.	FA-'18
0	ixenity	Laurer		0-1	200	SPECIAL			, and cront	Stone moulitalli, Oa.	171-10
	Dustin	Hopkins	К	6-2	203	10/1/1990	28	5	Florida State	Houston, Texas	FA-'15
1		•								Tulsa, Okla.	FA-15 W (CHI)-'14
5	Tress	Way	Р	6-1	216	4/18/1990	28	5	Oklahoma	,	
57	Nick	Sundberg	LS	6-0	256	7/29/1987	31	9	California	Phoenix, Ariz.	FA-'10

Head Coach: Jay Gruden

Assistant Coaches: Bill Callahan (Assistant Head Coach/Offensive Line), Matt Cavanaugh (Offensive Coordinator), Ben Kotwica (Special Teams Coordinator), Greg Manusky (Defensive Coordinator), Kevin O'Connell (Passing Game Coordinator), Chad Englehart (Strength & Conditioning), Torrian Gray (Defensive Backs), Chad Grimm (Outside Linebackers), Ike Hilliard (Wide Receivers), Randy Jordan (Running Backs), Paul Kelly (Director of Football Operations), Cannon Matthews (Defensive Quality Control), Bret Munsey (Asst. Special Teams), Kavan Latham (Asst. Strength & Conditioning)/Nutritionist), James Rowe (Asst. Defensive Backs), Jim Tomsula (Defensive Line)

#### 2018 WASHINGTON REDSKINS UNOFFICIAL DEPTH CHART as of September 18, 2018

32 Samaje Perine

#### OFFENSE

WR	18 Josh Doctson	13 Maurice Harris	
LT	71 Trent Williams	74 Geron Christian Sr.	
LG	77 Shawn Lauvao	55 Casey Dunn	
С	73 Chase Roullier	66 Tony Bergstrom	
RG	75 Brandon Scherff	55 Casey Dunn	
RT	76 Morgan Moses	79 Ty Nsekhe	
ТЕ	86 Jordan Reed	85 Vernon Davis	87 Jeremy Sprinkle
WR	80 Jamison Crowder	13 Maurice Harris	
WR	10 Paul Richardson Jr.	83 Brian Quick	17 Michael Floyd
QB	11 Alex Smith	12 Colt McCoy	
RB	26 Adrian Peterson	25 Chris Thompson	46 Kapri Bibbs

#### DEFENSE

DE	93 Jonathan Allen	90 Ziggy Hood	
NT	95 Daron Payne	<u>97 Tim Settle</u>	
DE	98 Matt Ioannidis	99 Caleb Brantley	
SLB	94 Preston Smith	52 Ryan Anderson	
MLB	53 Zach Brown	40 Josh Harvey-Clemons	
MLB	54 Mason Foster	56 Zach Vigil	51 Shaun Dion Hamilton
WLB	91 Ryan Kerrigan	96 Pernell McPhee	
СВ	23 Quinton Dunbar	31 Fabian Moreau	41 Danny Johnson
СВ	24 Josh Norman	<u>37 Greg Stroman</u>	39 Adonis Alexander
SS	35 Montae Nicholson	22 Deshazor Everett	48 Kenny Ladler
FS	36 D.J. Swearinger Sr.	<u>30 Troy Apke</u>	

#### SPECIAL TEAMS

Р	5 Tress Way
К	3 Dustin Hopkins
н	5 Tress Way
LS	57 Nick Sundberg
KR	41 Danny Johnson
PR	80 Jamison Crowder

37 Greg Stroman 37 Greg Stroman

**Rookies Bolded and Underlined** 

(Injured players in parentheses)

# HOW THE 2018 WASHINGTON REDSKINS WERE BUILT

as of September 18, 2018

YEAR	DRAFT/CFA	FREE AGENT	TRADE	WAIVERS	PRACTICE SQUAD
	29	20	1	2	1
2010	T Trent Williams (1)	LS Nick Sundberg			
2011	LB Ryan Kerrigan (1)				
2013	TE Jordan Reed (3)				
	RB Chris Thompson (5a)				
2014	T Morgan Moses (3a)	G Shawn Lauvao (UFA - CLE)		P Tress Way (CHI)	
		QB Colt McCoy (UFA - SF)			
2015	G Brandon Scherff (1)	S Deshazor Everett			
	LB Preston Smith (2)	K Dustin Hopkins			
	WR Jamison Crowder (4a)	T Ty Nsekhe			
	CB Quinton Dunbar (CFA)				
2016	WR Josh Doctson (1)	TE Vernon Davis (UFA - DEN)		LB Zach Vigil (MIA)	
	DL Matt Ioannidis (5)	LB Mason Foster			
	WR Maurice Harris (CFA)	DL Ziggy Hood			
		CB Josh Norman (UFA - CAR)			
2017	DL Jonathan Allen (1)	OL Tony Bergstrom			
	LB Ryan Anderson (2)	LB Zach Brown (UFA - BUF)			
	CB Fabian Moreau (3)	S D.J. Swearinger Sr. (UFA - ARI)			
	RB Samaje Perine (4a)				
	S Montae Nicholson (4b)				
	TE Jeremy Sprinkle (5)				
	C Chase Roullier (6a)				
	LB Josh Harvey-Clemons (7a)				
2018	DL Daron Payne (1)	DL Caleb Brantley	QB Alex Smith (KC)		RB Kapri Bibbs
	T Geron Christian Sr. (3)	WR Michael Floyd			
	S Troy Apke (4)	S Kenny Ladler			
	DL Tim Settle (5)	LB Pernell McPhee			
	LB Shaun Dion Hamilton (6)	RB Adrian Peterson			
	CB Greg Stroman (7a)	WR Brian Quick			
	CB Adonis Alexander (S6)	WR Paul Richardson Jr.			
	C Casey Dunn (CFA)				
	CB Danny Johnson (CFA)				

#### HOW THE 2018 WASHINGTON REDSKINS ENTERED THE NFL as of September 18, 2018

YEAR	1ST ROUND	2ND ROUND	3RD ROUND	4TH ROUND
	11	6	8	4
2005	QB Alex Smith (SF, 1)			
2006	TE Vernon Davis (SF, 6)			
2007	RB Adrian Peterson (MIN, 7)			
2009	DL Ziggy Hood (PIT, 32)			
2010	T Trent Williams (WAS, 4)		QB Colt McCoy (CLE, 85)	
			G Shawn Lauvao (CLE, 92)	
2011	LB Ryan Kerrigan (WAS, 16)		LB Mason Foster (TB, 84)	
2012	WR Michael Floyd (ARI, 13)	WR Brian Quick (STL, 33)		
		LB Zach Brown (TEN, 52)	OL Tony Bergstrom (OAK, 95)	
2013		S D.J. Swearinger Sr. (HOU, 57)	TE Jordan Reed (WAS, 85)	
2014		WR Paul Richardson Jr. (SEA, 45)	T Morgan Moses (WAS, 66)	
2015	G Brandon Scherff (WAS, 5)	LB Preston Smith (WAS, 38)		WR Jamison Crowder (WAS, 105)
2016	WR Josh Doctson (WAS, 22)			
2017	DL Jonathan Allen (WAS, 17)	LB Ryan Anderson (WAS, 49)	CB Fabian Moreau (WAS, 81)	RB Samaje Perine (WAS, 114)
				S Montae Nicholson (WAS, 123)
2018	DL Daron Payne (WAS, 13)		T Geron Christian Sr. (WAS, 74)	S Troy Apke (WAS, 109)
YEAR	5TH ROUND	6TH ROUND	7TH ROUND	FREE AGENT
	6	5	2	11
2009				LS Nick Sundberg (CAR)
2011	LB Pernell McPhee (BAL, 165)			
2012	CB Josh Norman (CAR, 143)			T Ty Nsekhe (IND)
2013	RB Chris Thompson (WAS, 154)	K Dustin Hopkins (BUF, 177)		P Tress Way (CHI)
2014				DB Kenny Ladler (BUF)
				RB Kapri Bibbs (DEN)
2015				CB Quinton Dunbar (WAS)
				CB Deshazor Everett (TB)
				LB Zach Vigil (MIA)
2016	DL Matt Ioannidis (WAS, 152)			WR Maurice Harris (WAS)
2017	TE Jeremy Sprinkle (WAS, 154)	DL Caleb Brantley (CLE, 195)	LB Josh Harvey-Clemons (WAS, 230)	
		C Chase Roullier (WAS, 199)		
2018	DL Tim Settle (WAS, 163)	LB Shaun Dion Hamilton (WAS, 205)	CB Greg Stroman (WAS, 241)	C Casey Dunn (WAS)
		CB Adonis Alexander (WAS, SD)		CB Danny Johnson (WAS)
			1	

#### 2018 WASHINGTON REDSKINS PRONUNCIATION GUIDE

i.

AC	TIVE ROSTER
Troy Apke	app-KEY
Jehu Chesson	jay-EWE
Geron Christian, Sr.	JARE-en
Josh Doctson	DOCK-sun
Deshazor Everett	de-SHAY-zor
Shaun Dion Hamilton	Shawn DEE-on
Matt Ioannidis	eye-an-NYE-dis
Shawn Lauvao	luh-VOW
Ty Nsekhe	en-SECK-he
Daron Payne	duh-RON
Samaje Perine	sah-MAH-jay / PEE-rhine
<b>Breshad Perriman</b>	bre-SHAWD
<b>Chase Roullier</b>	ROO-lee-ay
<b>Brandon Scherff</b>	SCHER-eff
D.J. Swearinger, Sr.	SWEAR-in-jurr
RF	ESERVE LISTS
Manasseh Garner	muh-NESS-uh
<b>Derrius Guice</b>	GICE (rhymes with 'Dice')
Arie Kouandjio	r-REE / kwan-JOE
COA	ACHING STAFF
Ben Kotwica	cot-WEE-kuh
Kavan Latham	kuh-VON
Greg Manusky	man-US-key
Jim Tomsula	tom-SOO-luh

110.	DATE	POS	FIRST	LAST	NAME	FULL	TRANSACTION
1	January 1		Quinton	Dunbar	Quinton Dunbar	Dunbar, Quinton	Signed Multi-Year Contract Extension
2	January 1		Alex	Balducci	Alex Balducci	Balducci, Alex	Signed Reserve/Future Contract
3	January 1		Tavaris	Barnes	Tavaris Barnes	Barnes, Tavaris	Signed Reserve/Future Contract
4	January 1		Chris	Bazile	Chris Bazile	Bazile, Chris	Signed Reserve/Future Contract
5	January 1		Kenny	Hilliard	Kenny Hilliard	Hilliard, Kenny	Signed Reserve/Future Contract
6	January 1		Cameron	Jefferson	Cameron Jefferson	Jefferson, Cameron	Signed Reserve/Future Contract
7	January 1		John	Kling	John Kling	Kling, John	Signed Reserve/Future Contract
8	January 1		Alex	McCalister	Alex McCalister	McCalister, Alex	Signed Reserve/Future Contract
9	January 1		Cassanova	McKinzy	Cassanova McKinzy	McKinzy, Cassanova	Signed Reserve/Future Contract
10	January 1		Ondre	Pipkins	Ondre Pipkins	Pipkins, Ondre	Signed Reserve/Future Contract
11	January 1		James	Sample	James Sample	Sample, James	Signed Reserve/Future Contract
12	January 1	S	Orion	Stewart	Orion Stewart	Stewart, Orion	Signed Reserve/Future Contract
13	January 2	-	Stephen	Morris	Stephen Morris	Morris, Stephen	Signed Reserve/Future Contract
14	January 3	DL	Montori	Hughes	Montori Hughes	Hughes, Montori	Signed Reserve/Future Contract
15	January 9		Kenny	Ladler	Kenny Ladler	Ladler, Kenny	Signed Reserve/Future Contract
16	January 19		Orlando	Franklin	Orlando Franklin	Franklin, Orlando	Signed Reserve/Future Contract
17	January 25	LB	Mason	Foster	Mason Foster	Foster, Mason	Re-signed
18	February 14	S	Su'a	Cravens	Su'a Cravens	Cravens, Su'a	Reinstated from Reserve/Left Squad List
19	March 6	S	Deshazor	Everett	Deshazor Everett	Everett, Deshazor	Re-signed
20	March 6	Т	Kevin	Bowen	Kevin Bowen	Bowen, Kevin	Waived
21	March 6		Dare	Ogunbowale	Dare Ogunbowale	Ogunbowale, Dare	Waived
22	March 6		Kenny	Hilliard	Kenny Hilliard	Hilliard, Kenny	Waived
23	March 12		Dustin	Hopkins	Dustin Hopkins	Hopkins, Dustin	Re-signed
24	March 14		Kendall	Fuller	Kendall Fuller	Fuller, Kendall	Traded to Kansas City
25	March 14		Alex	Smith	Alex Smith	Smith, Alex	Acquired from Kansas City via Trade
28	March 15		Zach	Brown	Zach Brown	Brown, Zach	Re-signed
26	March 15		Paul	Richardson	Paul Richardson	Richardson, Paul	Signed as Unrestricted Free Agent
27	March 15	-	Alex	Smith	Alex Smith	Smith, Alex	Signed Multi-Year Contract Extension
29	March 16	Р	Sam	Irwin-Hill	Sam Irwin-Hill	Irwin-Hill, Sam	Signed as Free Agent
30	March 16		Brian	Quick	Brian Quick	Quick, Brian	Re-signed
31	March 19	CB	Orlando	Scandrick	Orlando Scandrick	Scandrick, Orlando	Signed as Free Agent
32	March 20		Kevin	O'Connell	Kevin O'Connell	O'Connell, Kevin	Promoted to Passing Game Coordinator
33	March 20		Phil	Rauscher	Phil Rauscher	Rauscher, Phil	Announced as Assistant Offensive Line Coach
34	March 26	LB	Pernell	McPhee	Pernell McPhee	McPhee, Pernell	Signed as Free Agent
35	March 29	S	Su'a	Cravens	Su'a Cravens	Cravens, Su'a	Traded to Denver
36	March 29	RB	LeShun	Daniels	LeShun Daniels	Daniels, LeShun	Waived
37	April 3	DL	Phil	Taylor Sr.	Phil Taylor Sr.	Taylor Sr., Phil	Re-signed
38	April 6	QB	Kevin	Hogan	Kevin Hogan	Hogan, Kevin	Acquired from Cleveland via Trade
39	April 9	QB	Stephen	Morris	Stephen Morris	Morris, Stephen	Waived
40	April 13	LB	Otha	Peters	Otha Peters	Peters, Otha	Waived
41	April 13	S	Orion	Stewart	Orion Stewart	Stewart, Orion	Waived
43	April 16	OL	Tony	Bergstrom	Tony Bergstrom	Bergstrom, Tony	Re-signed
42	April 16	Т	Ту	Nsekhe	Ty Nsekhe	Nsekhe, Ty	Re-signed
44	April 16	G	Brandon	Scherff	Brandon Scherff	Scherff, Brandon	Fifth-Year Option Exercised
45	April 26	DL	Daron	Payne	Daron Payne	Payne, Daron	Draft Selection (Round 1, No. 13 Overall)
46	April 27	RB	Derrius	Guice	Derrius Guice	Guice, Derrius	Draft Selection (Round 2, No. 59 Overall)
47	April 27	Т	Geron	Christian Sr.	Geron Christian Sr.	Christian Sr., Geron	Draft Selection (Round 3, No. 74 Overall)
48	April 28	S	Troy	Apke	Troy Apke	Apke, Troy	Draft Selection (Round 4, No. 109 Overall)
49	April 28	DL	Tim	Settle	Tim Settle	Settle, Tim	Draft Selection (Round 5, No. 163 Overall)
50	April 28	LB	Shaun Dion	Hamilton	Shaun Dion Hamilton	Hamilton, Shaun Dion	Draft Selection (Round 6, No. 197 Overall)
51	April 28	CB	Greg	Stroman	Greg Stroman	Stroman, Greg	Draft Selection (Round 7, No. 241 Overall)
52	April 28	WR	Trey	Quinn	Trey Quinn	Quinn, Trey	Draft Selection (Round 7, No. 256 Overall)
53	April 30	DL	A.J.	Francis	A.J. Francis	Francis, A.J.	Released
54	April 30		Montori	Hughes	Montori Hughes	Hughes, Montori	Released
55	April 30	DL	Terrell	McClain	Terrell McClain	McClain, Terrell	Released
56	April 30	TE	Chris	Bazile	Chris Bazile	Bazile, Chris	Waived
57	April 30	LB	Cassanova	McKinzy	Cassanova McKinzy	McKinzy, Cassanova	Waived
58	April 30	DB	James	Sample	James Sample	Sample, James	Waived
59	May 2	S	Quin	Blanding	Quin Blanding	Blanding, Quin	Signed as College Free Agent
60	May 2	RB	Martez	Carter	Martez Carter	Carter, Martez	Signed as College Free Agent
61	May 2	WR	Simmie	Cobbs Jr.	Simmie Cobbs Jr.	Cobbs Jr., Simmie	Signed as College Free Agent
62	May 2	LB	Jerod	Fernandez	Jerod Fernandez	Fernandez, Jerod	Signed as College Free Agent
63	May 2		Shay	Fields	Shay Fields	Fields, Shay	Signed as College Free Agent
64	May 2		Matt	Flanagan	Matt Flanagan	Flanagan, Matt	Signed as College Free Agent
65	May 2	WR	Mikah	Holder	Mikah Holder	Holder, Mikah	Signed as College Free Agent
66	May 2	CB	Danny	Johnson	Danny Johnson	Johnson, Danny	Signed as College Free Agent
67	May 2	Т	Timon	Parris	Timon Parris	Parris, Timon	Signed as College Free Agent
68	May 2		De'Mornay	Pierson-El	De'Mornay Pierson-El	Pierson-El, De'Mornay	Signed as College Free Agent
69	May 2	WR	Cam	Sims	Cam Sims	Sims, Cam	Signed as College Free Agent
70	May 2	CB	Ranthony	Texada	Ranthony Texada	Texada, Ranthony	Signed as College Free Agent
71	May 2	FB	Elijah	Wellman	Elijah Wellman	Wellman, Elijah	Signed as College Free Agent
72	May 3	С	Sean	Welsh	Sean Welsh	Welsh, Sean	Signed as College Free Agent
73	May 3		Orlando	Franklin	Orlando Franklin	Franklin, Orlando	Released
74	May 8	G	Shawn	Lauvao	Shawn Lauvao	Lauvao, Shawn	Re-signed
75	May 10		Daron	Payne	Daron Payne	Payne, Daron	Signed Contract
76	May 10	RB	Derrius	Guice	Derrius Guice	Guice, Derrius	Signed Contract
77	May 10	S	Troy	Apke	Troy Apke	Apke, Troy	Signed Contract
78	May 10 May 10	DL	Tim	Settle	Tim Settle	Settle, Tim	Signed Contract
79	May 10 May 10	LB	Shaun Dion	Hamilton	Shaun Dion Hamilton	Hamilton, Shaun Dion	Signed Contract
80	May 10 May 10		Greg	Stroman	Greg Stroman	Stroman, Greg	Signed Contract
81	May 10 May 10		Trey	Quinn	Trey Quinn	Quinn, Trey	Signed Contract
82	May 14		Mikah	Holder	Mikah Holder	Holder, Mikah	Waived
	May 14 May 14	C	Sean	Welsh	Sean Welsh	Welsh, Sean	Waived (Designated Left Squad)
83				** 01011	00001 11 01001	eisii, seutt	
83 84	May 14 May 14		Vontae	Diggs	Vontae Diggs	Diggs, Vontae	Signed as College Free Agent

NO	DATE	POS	FIRST	LAST	NAME	FULL	TRANSACTION
NO. 85	May 14		Casey	Dunn	Casey Dunn	Dunn, Casey	Signed as College Free Agent
85 86	May 14 May 14		Darvin	Kidsy	Darvin Kidsy	Kidsy, Darvin	Signed as College Free Agent
87	May 22	G	Isaiah	Williams	Isaiah Williams	Williams, Isaiah	Signed as Free Agent
88	•	G	Arie				
	May 22			Kouandjio	Arie Kouandjio	Kouandjio, Arie	Waived (Designated Injured)
89	May 30		Garrett	Hudson	Garrett Hudson	Hudson, Garrett	Signed as College Free Agent
90	May 30		De'Mornay	Pierson-El	De'Mornay Pierson-El	Pierson-El, De'Mornay	Waived
91	June 14	T	Geron	Christian Sr.	Geron Christian Sr.	Christian Sr., Geron	Signed Contract
92	July 11		Adonis	Alexander	Adonis Alexander	Alexander, Adonis	Supplemental Draft Selection (Round 6)
93	July 13	CB	Adonis	Alexander	Adonis Alexander	Alexander, Adonis	Signed Contract
94	July 13	Р	Sam	Irwin-Hill	Sam Irwin-Hill	Irwin-Hill, Sam	Waived
95	July 25		Keith	Marshall	Keith Marshall	Marshall, Keith	Waived
96	July 25			Iworah	Prince Charles Iworah	Iworah, Prince Charles	Signed as Free Agent
97	August 1		Alex	Balducci	Alex Balducci	Balducci, Alex	Waived
98	August 1		Dadi	Nicolas	Dadi Nicolas	Nicolas, Dadi	Signed as Free Agent
99	August 6	LB	Alex	McCalister	Alex McCalister	McCalister, Alex	Waived (Designated Injured)
100	August 6	LB	Cassanova	McKinzy	Cassanova McKinzy	McKinzy, Cassanova	Signed as Free Agent
101	August 7	DL	Dante	Sawyer	Dante Sawyer	Sawyer, Dante	Signed as College Free Agent
102	August 7	DL	Tavaris	Barnes	Tavaris Barnes	Barnes, Tavaris	Waived (Designated Injured)
103	August 11	FB	Elijah	Wellman	Elijah Wellman	Wellman, Elijah	Waived (Designated Injured)
104	August 11	TE	Manasseh	Garner	Manasseh Garner	Garner, Manasseh	Placed on Reserve/Injured List
	August 11	RB	Derrius	Guice	Derrius Guice	Guice, Derrius	Placed on Reserve/Injured List
	August 11	TE		Holtz	J.P. Holtz	Holtz, J.P.	Signed as Free Agent
107	August 11		Jeff	Knox	Jeff Knox	Knox, Jeff	Signed as Free Agent
	August 11		Jalen	Wilkerson	Jalen Wilkerson	Wilkerson, Jalen	Signed as Free Agent
100	August 13		Robert	Davis	Robert Davis	Davis, Robert	Placed on Reserve/Injured List
	August 13		Dan	Williams III	Dan Williams III	Williams III, Dan	Signed as Free Agent
	August 13 August 14		Orlando	Scandrick	Orlando Scandrick	Scandrick, Orlando	Released
			Alex			,	
	August 14			McCalister Cortor	Alex McCalister	McCalister, Alex	Waived from Reserve/Injured List with Settlement
	August 18		Martez	Carter	Martez Carter	Carter, Martez	Waived (Designated Injured)
	August 18		Jeff	Knox	Jeff Knox	Knox, Jeff	Waived
	August 18		Jalen	Wilkerson	Jalen Wilkerson	Wilkerson, Jalen	Waived
	August 18	T	Kendall	Calhoun	Kendall Calhoun	Calhoun, Kendall	Signed as Free Agent
	August 18		Darius	Hillary	Darius Hillary	Hillary, Darius	Signed as Free Agent
	August 18		Allenzae	Staggers	Allenzae Staggers	Staggers, Allenzae	Signed as Free Agent
	August 20	Т	Cameron	Jefferson	Cameron Jefferson	Jefferson, Cameron	Waived (Designated Injured)
120	August 20	RB	Adrian	Peterson	Adrian Peterson	Peterson, Adrian	Signed as Free Agent
121	August 20	RB	De'Veon	Smith	De'Veon Smith	Smith, De'Veon	Signed as Free Agent
122	August 24	RB	Martez	Carter	Martez Carter	Carter, Martez	Waived from Reserve/Injured List with Settlement
123	August 24	OL	Cameron	Jefferson	Cameron Jefferson	Jefferson, Cameron	Waived from Reserve/Injured List with Settlement
124	August 24	RB	Elijah	Wellman	Elijah Wellman	Wellman, Elijah	Waived from Reserve/Injured List with Settlement
125	August 25	DB	Darius	Hillary	Darius Hillary	Hillary, Darius	Waived
	August 25	DL	JoJo	Wicker	JoJo Wicker	Wicker, JoJo	Signed as Free Agent
127	August 26	WR	Allenzae	Staggers	Allenzae Staggers	Staggers, Allenzae	Waived
128	August 26		Connor	Jessop	Connor Jessop	Jessop, Connor	Signed as Free Agent
129		ČВ		Blanding	Quin Blanding	Blanding, Quin	Waived
130		Т	Kendall	Calhoun	Kendall Calhoun	Calhoun, Kendall	Waived
131	September 1	T	T.J.	Clemmings	T.J. Clemmings	Clemmings, T.J.	Waived
	September 1		Simmie	Cobbs Jr.	Simmie Cobbs Jr.	Cobbs Jr., Simmie	Waived
132			Vontae	Diggs	Vontae Diggs	Diggs, Vontae	Waived
134	September 1		Jerod	Fernandez	Jerod Fernandez	Fernandez, Jerod	Waived
	September 1		Shay	Fields	Shay Fields		Waived
	September 1					Fields, Shay	
	1		Matt	Flanagan	Matt Flanagan	Flanagan, Matt	Waived
137	September 1		Kevin	Hogan	Kevin Hogan	Hogan, Kevin	Waived
	September 1		J.P.	Hotlz	J.P. Hotlz	Hotlz, J.P.	Waived
	September 1		Garrett	Hudson	Garrett Hudson	Hudson, Garrett	Waived
140	September 1		Prince Charles	Iworah	Prince Charles Iworah	Iworah, Prince Charles	Waived
141	September 1	-	Connor	Jessop	Connor Jessop	Jessop, Connor	Waived
142	September 1	G	Kyle	Kalis	Kyle Kalis	Kalis, Kyle	Waived
143	September 1	WR	Darvin	Kidsy	Darvin Kidsy	Kidsy, Darvin	Waived
144	September 1	Т	John	Kling	John Kling	Kling, John	Waived
145	September 1	DB	Kenny	Ladler	Kenny Ladler	Ladler, Kenny	Waived
146	September 1	LB	Cassanova	McKinzy	Cassanova McKinzy	McKinzy, Cassanova	Waived
147	September 1	LB	Dadi	Nicolas	Dadi Nicolas	Nicolas, Dadi	Waived
148	September 1	Т	Timon	Parris	Timon Parris	Parris, Timon	Waived
149	September 1		Ondre	Pipkins	Ondre Pipkins	Pipkins, Ondre	Waived
150	September 1		Pete	Robertson	Pete Robertson	Robertson, Pete	Waived
151	September 1		Dante	Sawyer	Dante Sawyer	Sawyer, Dante	Waived
152	September 1		De'Veon	Smith	De'Veon Smith	Smith, De'Veon	Waived
152	September 1		Fish	Smithson	Fish Smithson	Smithson, Fish	Waived
155			Martrell	Spaight	Martrell Spaight	Spaight, Martrell	Waived
154	September 1		Ranthony	Texada	Ranthony Texada	Texada, Ranthony	Waived
155	September 1		JoJo	Wicker	JoJo Wicker	Wicker, JoJo	Waived
156			Daniel	Williams III	Daniel Williams III	Williams III, Daniel	Waived
	-						
158	September 1	G	Isaiah	Williams	Isaiah Williams	Williams, Isaiah	Waived
159	September 1		Kapri	Bibbs	Kapri Bibbs	Bibbs, Kapri	Released
160			Phil	Taylor Sr.	Phil Taylor Sr.	Taylor Sr., Phil	Released
161	September 1		Brian	Quick	Brian Quick	Quick, Brian	Released
162	September 1	С	Demetrius	Rhaney	Demetrius Rhaney	Rhaney, Demetrius	Released
163	September 1	G	Tyler	Catalina	Tyler Catalina	Catalina, Tyler	Placed on Reserve/Injured List
164	September 2	RB	Kapri	Bibbs	Kapri Bibbs	Bibbs, Kapri	Signed to Practice Squad
165	September 2		Simmie	Cobbs Jr.	Simmie Cobbs Jr.	Cobbs Jr., Simmie	Signed to Practice Squad
105	-		Matt	Flanagan	Matt Flanagan	Flanagan, Matt	Signed to Practice Squad
166	September 2				<u> </u>		
			Darvin	Kidsy	Darvin Kidsy	Kidsy, Darvin	Signed to Practice Squad
166	September 2 September 2 September 2	WR	Darvin Kenny	Kidsy Ladler	Darvin Kidsy Kenny Ladler	Kidsy, Darvin Ladler, Kenny	Signed to Practice Squad Signed to Practice Squad

NO.	DATE	POS	FIRST	LAST	NAME	FULL	TRANSACTION
170	September 2	Т	Timon	Parris	Timon Parris	Parris, Timon	Signed to Practice Squad
171	September 2	DT	JoJo	Wicker	JoJo Wicker	Wicker, JoJo	Signed to Practice Squad
172	September 2	DT	Caushaud	Lyons	Caushaud Lyons	Lyons, Caushaud	Signed to Practice Squad
173	September 2	QB	Nic	Shimonek	Nic Shimonek	Shimonek, Nic	Signed to Practice Squad
174	September 2	DT	Caleb	Brantley	Caleb Brantley	Brantley, Caleb	Signed as a Free Agent
175	September 2	DE	Anthony	Lanier	Anthony Lanier	Lanier, Anthony	Waived (Designated Injured)
176	September 3	DT	Caushaud	Lyons	Caushaud Lyons	Lyons, Caushaud	Released from Practice Squad
177	September 5	WR	Jehu	Chesson	Jehu Chesson	Chesson, Jehu	Signed to Practice Squad
178	September 5	TE	J.P.	Holtz	J.P. Holtz	Holtz, J.P.	Signed to Practice Squad
179	September 5	QB	Nic	Shimonek	Nic Shimonek	Shimonek, Nic	Released from Practice Squad
180	September 5	LB	Josh	Keyes	Josh Keyes	Keyes, Josh	Signed as Free Agent
181	September 5	RB	Byron	Marshall	Byron Marshall	Marshall, Byron	Placed on Reserve/Injured List
182	September 11	LB	Josh	Keyes	Josh Keyes	Keyes, Josh	Waived
183	September 11	WR	Brian	Quick	Brian Quick	Quick, Brian	Signed as a Free Agent
184	September 11	DB	Kenny	Ladler	Kenny Ladler	Ladler, Kenny	Signed to Active Roster from Practice Squad
185	September 11	WR	Cam	Sims	Cam Sims	Sims, Cam	Placed on Reserve/Injured List
186	September 11	WR	Teo	Redding	Teo Redding	Redding, Teo	Signed to Practice Squad
187	September 12	WR	Trey	Quinn	Trey Quinn	Quinn, Trey	Placed on Reserve/Injured List
188	September 12	WR	Jehu	Chesson	Jehu Chesson	Chesson, Jehu	Signed to Active Roster from Practice Squad
189	September 12	S	Jeremy	Reaves	Jeremy Reaves	Reaves, Jeremy	Signed to Practice Squad
190	September 17	WR	Jehu	Chesson	Jehu Chesson	Chesson, Jehu	Waived
191	September 18	WR	Michael	Floyd	Michael Floyd	Floyd, Michael	Signed as Free Agent
192	September 18	WR	Breshad	Perriman	Breshad Perriman	Perriman, Breshad	Signed as Free Agent
193	September 18	WR	Teo	Redding	Teo Redding	Redding, Teo	Released from Practice Squad
194	September 18	S	Jeremy	Reaves	Jeremy Reaves	Reaves, Jeremy	Released from Practice Squad
195	September 18	RB	Rob	Kelley	Rob Kelley	Kelley, Rob	Placed on Reserve/Injured List
196	September 18	WR	Jehu	Chesson	Jehu Chesson	Chesson, Jehu	Signed to Practice Squad
197	September 18	Т	Chris	Durant	Chris Durant	Durant, Chris	Signed to Practice Squad
198	September 22		Breshad	Perriman	Breshad Perriman	Perriman, Breshad	Waived
199	September 22		Kapri	Bibbs	Kapri Bibbs	Bibbs, Kapri	Signed to Active Roster from Practice Squad

DATE	POS	NAME	TRANSACTION
January 1	CB	Quinton Dunbar	Signed Multi-Year Contract Extension
January 1	OL	Alex Balducci	Signed Reserve/Future Contract
January 1	DL	Tavaris Barnes	Signed Reserve/Future Contract
January 1	TE	Chris Bazile	Signed Reserve/Future Contract
January 1	RB	Kenny Hilliard	Signed Reserve/Future Contract
January 1	OL	Cameron Jefferson	Signed Reserve/Future Contract
January 1	OL	John Kling	Signed Reserve/Future Contract
January 1	LB	Alex McCalister	Signed Reserve/Future Contract
January 1	LB	Cassanova McKinzy	Signed Reserve/Future Contract
January 1	DL	Ondre Pipkins	Signed Reserve/Future Contract
January 1	DB	James Sample	Signed Reserve/Future Contract
January 1	S	Orion Stewart	Signed Reserve/Future Contract
January 2	QB	Stephen Morris	Signed Reserve/Future Contract
January 3	DL	Montori Hughes	Signed Reserve/Future Contract
January 9	DB	Kenny Ladler	Signed Reserve/Future Contract
January 19	OL	Orlando Franklin	Signed Reserve/Future Contract
January 25	LB	Mason Foster	Re-signed
February 14	S	Su'a Cravens	Reinstated from Reserve/Left Squad List
March 6	S	Deshazor Everett	Re-signed
March 6	Т	Kevin Bowen	Waived
March 6	RB	Dare Ogunbowale	Waived
March 6	RB	Kenny Hilliard	Waived
March 12	Κ	Dustin Hopkins	Re-signed
March 14	CB	Kendall Fuller	Traded to Kansas City
March 14	QB	Alex Smith	Acquired from Kansas City via Trade
March 15	LB	Zach Brown	Re-signed
March 15	WR	Paul Richardson	Signed as Unrestricted Free Agent
March 15	QB	Alex Smith	Signed Multi-Year Contract Extension
March 16	Р	Sam Irwin-Hill	Signed as Free Agent
March 16	WR	•	Re-signed
March 19	CB	Orlando Scandrick	Signed as Free Agent
March 20		Kevin O'Connell	Promoted to Passing Game Coordinator
March 20		Phil Rauscher	Announced as Assistant Offensive Line Coach
March 26	LB	Pernell McPhee	Signed as Free Agent
March 29	S	Su'a Cravens	Traded to Denver
March 29	RB	LeShun Daniels	Waived
April 3	DL	Phil Taylor Sr.	Re-signed
April 6	QB	Kevin Hogan	Acquired from Cleveland via Trade
April 9	QB	Stephen Morris	Waived
April 13	LB	Otha Peters	Waived
April 13	S	Orion Stewart	Waived
April 16	OL	Tony Bergstrom	Re-signed
April 16	T	Ty Nsekhe	Re-signed
April 16	G	Brandon Scherff	Fifth-Year Option Exercised
April 26	DL	Daron Payne	Draft Selection (Round 1, No. 13 Overall)
April 27	RB T	Derrius Guice	Draft Selection (Round 2, No. 59 Overall)
April 27	T	Geron Christian Sr.	Draft Selection (Round 3, No. 74 Overall)
April 28	S DI	Troy Apke	Draft Selection (Round 4, No. 109 Overall)
April 28	DL	Tim Settle	Draft Selection (Round 5, No. 163 Overall)

DATE	POS	NAME	TRANSACTION
	LB	Shaun Dion Hamilton	Draft Selection (Round 6, No. 197 Overall)
April 28 April 28	CB	Greg Stroman	Draft Selection (Round 7, No. 241 Overall)
April 28	WR	Trey Quinn	Draft Selection (Round 7, No. 256 Overall)
April 30	DL	A.J. Francis	Released
April 30	DL	Montori Hughes	Released
April 30	DL	Terrell McClain	Released
April 30	TE	Chris Bazile	Waived
April 30	LB	Cassanova McKinzy	Waived
April 30	DB	James Sample	Waived
May 2	S	Quin Blanding	Signed as College Free Agent
May 2	RB	Martez Carter	Signed as College Free Agent
May 2	WR	Simmie Cobbs Jr.	Signed as College Free Agent
May 2	LB	Jerod Fernandez	Signed as College Free Agent
May 2	WR	Shay Fields	Signed as College Free Agent
May 2	TE	Matt Flanagan	Signed as College Free Agent
May 2	WR	Mikah Holder	Signed as College Free Agent
May 2	CB	Danny Johnson	Signed as College Free Agent
May 2	Т	Timon Parris	Signed as College Free Agent
May 2	WR	De'Mornay Pierson-El	Signed as College Free Agent
May 2	WR	Cam Sims	Signed as College Free Agent
May 2	CB	Ranthony Texada	Signed as College Free Agent
May 2	FB	Elijah Wellman	Signed as College Free Agent
May 3	С	Sean Welsh	Signed as College Free Agent
May 3	OL	Orlando Franklin	Released
May 8	G	Shawn Lauvao	Re-signed
May 10	DL	Daron Payne	Signed Contract
May 10	RB	Derrius Guice	Signed Contract
May 10	S	Troy Apke	Signed Contract
May 10	DL	Tim Settle	Signed Contract
May 10	LB	Shaun Dion Hamilton	Signed Contract
May 10	CB	Greg Stroman	Signed Contract
May 10	WR	Trey Quinn	Signed Contract
May 14	WR	Mikah Holder	Waived
May 14	С	Sean Welsh	Waived (Designated Left Squad)
May 14	LB	Vontae Diggs	Signed as College Free Agent
May 14	С	Casey Dunn	Signed as College Free Agent
May 14	WR	Darvin Kidsy	Signed as College Free Agent
May 22	G	Isaiah Williams	Signed as Free Agent
May 22	G	Arie Kouandjio	Waived (Designated Injured)
May 30	TE	Garrett Hudson	Signed as College Free Agent
May 30	WR	De'Mornay Pierson-El	Waived
June 14	Т	Geron Christian Sr.	Signed Contract
July 11	CB	Adonis Alexander	Supplemental Draft Selection (Round 6)
July 13	CB	Adonis Alexander	Signed Contract
July 13	Р	Sam Irwin-Hill	Waived
July 25	RB	Keith Marshall	Waived
July 25	DB	Prince Charles Iworah	Signed as Free Agent
August 1	OL L D	Alex Balducci	Waived
August 1	LB	Dadi Nicolas	Signed as Free Agent

DATE	POS	NAME	TRANSACTION
August 6	LB	Alex McCalister	Waived
August 6	LB	Cassanova McKinzy	Signed as Free Agent
August 7	DL	Dante Sawyer	Signed as College Free Agent
August 7	DL	Tavaris Barnes	Waived (Designated Injured)
August 11	FB	Elijah Wellman	Waived (Designated Injured)
August 11	TE	Manasseh Garner	Placed on Reserve/Injured List
August 11	RB	Derrius Guice	Placed on Reserve/Injured List
August 11	TE	J.P. Holtz	Signed as Free Agent
August 11	LB	Jeff Knox	Signed as Free Agent
August 11	DL	Jalen Wilkerson	Signed as Free Agent
August 13	WR	Robert Davis	Placed on Reserve/Injured List
August 13	WR	Dan Williams III	Signed as Free Agent
August 14	CB	Orlando Scandrick	Released
August 14	LB	Alex McCalister	Waived from Reserve/Injured List with Settlement
August 18	RB	Martez Carter	Waived (Designated Injured)
August 18	LB	Jeff Knox	Waived
August 18	DE	Jalen Wilkerson	Waived
August 18	Т	Kendall Calhoun	Signed as Free Agent
August 18	CB	Darius Hillary	Signed as Free Agent
August 18	WR	Allenzae Staggers	Signed as Free Agent
August 20	Т	Cameron Jefferson	Waived (Designated Injured)
August 20	RB	Adrian Peterson	Signed as Free Agent
August 20	RB	De'Veon Smith	Signed as Free Agent
August 24	RB	Martez Carter	Waived from Reserve/Injured List with Settlement
August 24	OL	Cameron Jefferson	Waived from Reserve/Injured List with Settlement
August 24	RB	Elijah Wellman	Waived from Reserve/Injured List with Settlement
August 25	CB	Darius Hillary	Waived
August 25	DL	JoJo Wicker	Signed as Free Agent
August 26	WR	Allenzae Staggers	Waived
August 26	QB	Connor Jessop	Signed as Free Agent
September 1	CB	Quin Blanding	Waived
September 1	Т	Kendall Calhoun	Waived
September 1	T	T.J. Clemmings	Waived
September 1	WR	Simmie Cobbs Jr.	Waived
September 1	LB	Vontae Diggs Jerod Fernandez	Waived
September 1 September 1	LB	Shay Fields	Waived
September 1 September 1	WR TE	Matt Flanagan	Waived Waived
September 1	QB	Kevin Hogan	Waived
September 1	ТE	J.P. Hotlz	Waived
September 1	TE	Garrett Hudson	Waived
September 1	DB	Prince Charles Iworah	Waived
September 1	QB	Connor Jessop	Waived
September 1	QВ G	Kyle Kalis	Waived
September 1	WR	Darvin Kidsy	Waived
September 1	T	John Kling	Waived
September 1	DB	Kenny Ladler	Waived
September 1	LB	Cassanova McKinzy	Waived
September 1	LB	Dadi Nicolas	Waived
September 1	υ		

DATE	POS	NAME	TRANSACTION
September 1	Т	Timon Parris	Waived
September 1	NT	Ondre Pipkins	Waived
September 1	LB	Pete Robertson	Waived
September 1	DE	Dante Sawyer	Waived
September 1	RB	De'Veon Smith	Waived
September 1	DB	Fish Smithson	Waived
September 1	LB	Martrell Spaight	Waived
September 1	DB	Ranthony Texada	Waived
September 1	DT	JoJo Wicker	Waived
September 1	WR	Daniel Williams III	Waived
September 1	G	Isaiah Williams	Waived
September 1	RB	Kapri Bibbs	Released
September 1	DL	Phil Taylor Sr.	Released
September 1	WR	Brian Quick	Released
September 1	С	Demetrius Rhaney	Released
September 1	G	Tyler Catalina	Placed on Reserve/Injured List
September 2	RB	Kapri Bibbs	Signed to Practice Squad
September 2	WR	Simmie Cobbs Jr.	Signed to Practice Squad
September 2	TE	Matt Flanagan	Signed to Practice Squad
September 2	WR	Darvin Kidsy	Signed to Practice Squad
September 2	DB	Kenny Ladler	Signed to Practice Squad
September 2	LB	Cassanova McKinzy	Signed to Practice Squad
September 2	Т	Timon Parris	Signed to Practice Squad
September 2	DT	JoJo Wicker	Signed to Practice Squad
September 2	DT	Caushaud Lyons	Signed to Practice Squad
September 2	QB	Nic Shimonek	Signed to Practice Squad
September 2	DT	Caleb Brantley	Signed as a Free Agent
September 2	DE	Anthony Lanier	Waived (Designated Injured)
September 3	DT	Caushaud Lyons	Released from Practice Squad
September 5	WR	Jehu Chesson	Signed to Practice Squad
September 5	TE	J.P. Holtz	Signed to Practice Squad
September 5	QB	Nic Shimonek	Released from Practice Squad
September 5	LB	Josh Keyes	Signed as Free Agent
September 5	RB	Byron Marshall	Placed on Reserve/Injured List
September 11	WR	Cam Sims	Placed on Reserve/Injured List
September 11	DB	Kenny Ladler	Signed to Active Roster from Practice Squad
September 11	LB	Josh Keyes	Waived
September 11	WR	Brian Quick	Signed as a Free Agent
September 11	WR	Teo Redding	Signed to Practice Squad
September 12	WR	Trey Quinn	Placed on Reserve/Injured List
September 12	WR	Jehu Chesson	Signed to Active Roster from Practice Squad
September 12	S	Jeremy Reaves	Signed to Practice Squad
September 17	WR	Jehu Chesson	Waived
September 18	WR	Michael Floyed	Signed as a Free Agent
September 18	WR	Breshad Perriman	Signed as a Free Agent
September 18	WR	Teo Redding	Released from Practice Squad
September 18	S	Jeremy Reaves	Released from Practice Squad
September 18	RB	Rob Kelley	Placed on Reserve/Injured List
September 18	Т	Chris Durant	Signed to Practice Squad

DATE	POS	NAME	TRANSACTION
September 18	WR	Jehu Chesson	Signed to Practice Squad
September 22	WR	Breshad Perriman	Waived
September 22	RB	Kapri Bibbs	Signed to Active Roster from Practice Squad

NAME	POS	TRANSACTION	DATE
Alexander, Adonis	CB	Supplemental Draft Selection (Round 6)	July 11
Alexander, Adonis	CB	Supplemental Draft Selection (Round 6)	July 13
Apke, Troy	S	Draft Selection (Round 4, No. 109 Overall)	April 28
Apke, Troy	S	Signed Contract	May 10
Balducci, Alex	OL	Signed Reserve/Future Contract	January 1
Balducci, Alex	OL	Waived	August 1
Barnes, Tavaris	DL	Signed Reserve/Future Contract	January 1
Barnes, Tavaris	DL	Waived (Designated Injured)	August 7
Bazile, Chris	TE	Signed Reserve/Future Contract	January 1
Bazile, Chris	TE	Waived	April 30
Bergstrom, Tony	OL	Re-signed	April 16
Bibbs, Kapri	RB	Released	September 1
Bibbs, Kapri	RB	Signed to Practice Squad	September 2
Bibbs, Kapri	RB	Signed to Active Roster from Practice Squad	September 22
Blanding, Quin	S	Signed as College Free Agent	May 2
Blanding, Quin	S	Waived	September 1
Bowen, Kevin	Т	Waived	March 6
Brantley, Caleb	DT	Signed as Free Agent	September 2
Brown, Zach	LB	Re-signed	March 15
Calhoun, Kendall	Т	Signed as Free Agent	August 18
Calhoun, Kendall	Т	Waived	September 1
Catalina, Tyler	G	Placed on Reserve/Injured List	September 1
Carter, Martez	RB	Signed as College Free Agent	May 2
Carter, Martez	RB	Waived (Designated Injured)	August 18
Carter, Martez	RB	Waived from Reserve/Injured List with Settlement	August 24
Chesson, Jehu	WR	Signed to Practice Squad	September 5
Chesson, Jehu	WR	Signed to Active Roster from Practice Squad	September 12
Chesson, Jehu	WR	Waived	September 17
Chesson, Jehu	WR	Signed to Practice Squad	September 18
Christian Sr., Geron	Т	Draft Selection (Round 3, No. 74 Overall)	April 27
Christian Sr., Geron	Т	Signed Contract	June 14
T.J. Clemmings	Т	Waived	September 1
Cobbs Jr., Simmie	WR	Signed as College Free Agent	May 2
Cobbs Jr., Simmie	WR	Waived	September 1
Cobbs Jr., Simmie	WR	Signed to Practice Squad	September 2
Cravens, Su'a	S	Reinstated from Reserve/Left Squad List	February 14
Cravens, Su'a	S	Traded to Denver	March 29
Daniels, LeShun	RB	Waived	March 29
Davis, Robert	WR	Placed on Reserve/Injured List	August 13
Diggs, Vontae	LB	Signed as College Free Agent	May 14
Diggs, Vontae	LB	Waived	September 1
Dunbar, Quinton	CB	Signed Multi-Year Contract Extension	January 1
Dunn, Casey	С	Signed as College Free Agent	May 14
Durant, Chris	Т	Signed to Practice Squad	September 18
Everett, Deshazor	S	Re-signed	March 6
Fernandez, Jerod	LB	Signed as College Free Agent	May 2
Fernandez, Jerod	LB	Waived	September 1
Fields, Shay	WR	Signed as College Free Agent	May 2

NAME	POS	TRANSACTION	DATE
Fields, Shay	WR	Waived	September 1
Flanagan, Matt	TE	Signed as College Free Agent	May 2
Flanagan, Matt	TE	Waived	September 1
Flanagan, Matt	TE	Signed to Practice Squad	September 2
Floyd, Michael	WR	Signed as Free Agent	September 18
Foster, Mason	LB	Re-signed	January 25
Francis, A.J.	DL	Released	April 30
Franklin, Orlando	OL	Signed Reserve/Future Contract	January 19
Franklin, Orlando	OL	Released	May 3
Fuller, Kendall	CB	Traded to Kansas City	March 14
Garner, Manasseh	TE	Placed on Reserve/Injured List	August 11
Guice, Derrius	RB	Draft Selection (Round 2, No. 59 Overall)	April 27
Guice, Derrius	RB	Signed Contract	May 10
Guice, Derrius	RB	Placed on Reserve/Injured List	August 11
Hamilton, Shaun Dion	LB	Draft Selection (Round 6, No. 197 Overall)	April 28
Hamilton, Shaun Dion	LB	Signed Contract	May 10
Hillary, Darius	CB	Signed as Free Agent	August 18
Hillary, Darius	CB	Waived	August 25
Hilliard, Kenny	RB	Signed Reserve/Future Contract	January 1
Hilliard, Kenny	RB	Waived	March 6
Hogan, Kevin	QB	Acquired from Cleveland via Trade	April 6
Hogan, Kevin	QB	Waived	September 1
Holder, Mikah	WR	Signed as College Free Agent	May 2
Holder, Mikah	WR	Waived	May 14
Holtz, J.P.	TE	Signed as Free Agent	August 11
Holtz, J.P.	TE	Waived	September 1
Holtz, J.P.	TE	Signed to Practice Squad	September 5
Hopkins, Dustin	Κ	Re-signed	March 12
Hudson, Garrett	TE	Signed as College Free Agent	May 30
Hudson, Garrett	TE	Waived	September 1
Hughes, Montori	DL	Signed Reserve/Future Contract	January 3
Hughes, Montori	DL	Released	April 30
Irwin-Hill, Sam	Р	Signed as Free Agent	March 16
Irwin-Hill, Sam	Р	Waived	July 13
Iworah, Prince Charles	DB	Signed as Free Agent	July 25
Iworah, Prince Charles	DB	Waived	September 1
Jefferson, Cameron	OL	Signed Reserve/Future Contract	January 1
Jefferson, Cameron	OL	Waived (Designated Injured)	August 20
Jefferson, Cameron	OL	Waived from Reserve/Injured List with Settlement	August 24
Jessop, Connor	QB	Signed as Free Agent	August 26
Jessop, Connor	QB	Waived	September 1
Johnson, Danny	CB	Signed as College Free Agent	May 2
Kalis, Kyle	G	Waived	September 1
Kelley, Rob	RB	Placed on Reserve/Injured List	September 18
Keyes, Josh	LB	Signed as Free Agent	September 5
Keyes, Josh	LB	Waived	September 11
Kidsy, Darvin	WR	Signed as College Free Agent	May 14
Kidsy, Darvin	WR	Waived	September 1

NAME	POS	TRANSACTION	DATE
Kidsy, Darvin	WR	Signed to Practice Squad	September 2
Kling, John	OL	Signed Reserve/Future Contract	January 1
Kling, John	OL	Waived	September 1
Knox, Jeff	LB	Signed as Free Agent	August 11
Knox, Jeff	LB	Waived	August 18
Kouandjio, Arie	G	Waived (Designated Injured)	May 22
Ladler, Kenny	DB	Signed Reserve/Future Contract	January 9
Ladler, Kenny	DB	Waived	September 1
Ladler, Kenny	DB	Signed to Practice Squad	September 2
Ladler, Kenny	DB	Signed to Active Roster from Practice Squad	September 11
Lanier, Anthony	DE	Waived (Designated Injured)	September 2
Lauvao, Shawn	G	Re-signed	May 8
Lyons, Caushaud	DT	Signed to Practice Squad	September 2
Lyons, Caushaud	DT	Released from Practice Squad	September 3
Marshall, Byron	RB	Placed on Reserve/Injured List	September 5
Marshall, Keith	RB	Waived	July 25
McCalister, Alex	LB	Signed Reserve/Future Contract	January 1
McCalister, Alex	LB	Waived	August 6
McCalister, Alex	LB	Waived from Reserve/Injured List with Settlement	August 14
McClain, Terrell	DL	Released	April 30
McKinzy, Cassanova	LB	Signed Reserve/Future Contract	January 1
McKinzy, Cassanova	LB	Waived	April 30
McKinzy, Cassanova	LB	Signed as Free Agent	August 6
McKinzy, Cassanova	LB	Waived	September 1
McKinzy, Cassanova	LB	Signed to Practice Squad	September 2
McPhee, Pernell	LB	Signed as Free Agent	March 26
Morris, Stephen	QB	Signed Reserve/Future Contract	January 2
Morris, Stephen	QB	Waived	April 9
Nicolas, Dadi	LB	Signed as Free Agent	August 1
Nicolas, Dadi	LB	Waived	September 1
Nsekhe, Ty	Т	Re-signed	April 16
O'Connell, Kevin		Promoted to Passing Game Coordinator	March 20
Ogunbowale, Dare	RB	Waived	March 6
Parris, Timon	Т	Signed as College Free Agent	May 2
Parris, Timon	Т	Waived	September 1
Parris, Timon	Т	Signed to Practice Squad	September 2
Payne, Daron	DL	Draft Selection (Round 1, No. 13 Overall)	April 26
Payne, Daron	DL	Signed Contract	May 10
Perriman, Breshad	WR	Signed as Free Agent	September 18
Perriman, Breshad	WR	Waived	September 22
Peters, Otha	LB	Waived	April 13
Peterson, Adrian	RB	Signed as Free Agent	August 20
Pierson-El, De'Mornay	WR	Signed as College Free Agent	May 2
Pierson-El, De'Mornay	WR	Waived	May 30
Pipkins, Ondre	DL	Signed Reserve/Future Contract	January 1
Pipkins, Ondre	DL	Waived	September 1
Quick, Brian	WR	Re-signed	March 16
Quick, Brian	WR	Released	September 1

NAME	POS	TRANSACTION	DATE
Quick, Brian	WR	Signed as Free Agent	September 11
Quinn, Trey	WR	Draft Selection (Round 7, No. 256 Overall)	April 28
Quinn, Trey	WR	Signed Contract	May 10
Quinn, Trey	WR	Placed on Reserve/Injured List	September 12
Rauscher, Phil		Announced as Assistant Offensive Line Coach	March 20
Reaves, Jeremy	S	Signed to Practice Squad	September 12
Reaves, Jeremy	S	Released from Practice Squad	September 18
Redding, Teo	WR	Signed to Practice Squad	September 11
Redding, Teo	WR	Released from Practice Squad	September 18
Rhaney, Demetrius	С	Released	September 1
Richardson, Paul	WR	Signed as Unrestricted Free Agent	March 15
Robertson, Pete	LB	Waived	September 1
Sample, James	DB	Signed Reserve/Future Contract	January 1
Sample, James	DB	Waived	April 30
Sawyer, Dante	DL	Signed as College Free Agent	August 7
Sawyer, Dante	DL	Waived	September
Scandrick, Orlando	CB	Signed as Free Agent	March 19
Scandrick, Orlando	CB	Released	August 14
Scherff, Brandon	G	Fifth-Year Option Exercised	April 16
Settle, Tim	DL	Draft Selection (Round 5, No. 163 Overall)	April 28
Settle, Tim	DL	Signed Contract	May 10
Shimonek, Nic	QB	Signed to Practice Squad	September 2
Shimonek, Nic	QB	Released from Practice Squad	September 5
Sims, Cam	WR	Signed as College Free Agent	May 2
Sims, Cam	WR	Placed on Reserve/Injured List	September 11
Smith, Alex	QB	Acquired from Kansas City via Trade	March 14
Smith, Alex	QB	Signed Multi-Year Contract Extension	March 15
Smith, De'Veon	RB	Signed as Free Agent	August 20
Smith, De'Veon	RB	Waived	September 1
Smithson, Fish	DB	Waived	September 1
Spaight, Martrell	LB	Waived	September 1
Staggers, Allenzae	WR	Signed as Free Agent	August 18
Staggers, Allenzae	WR	Waived	August 26
Stewart, Orion	S	Signed Reserve/Future Contract	January 1
Stewart, Orion	S	Waived	April 13
Stroman, Greg	CB	Draft Selection (Round 7, No. 241 Overall)	April 28
Stroman, Greg	CB	Signed Contract	May 10
Taylor Sr., Phil	DL	Re-signed	April 3
Taylor Sr., Phil	DL	Released	September 1
Texada, Ranthony	CB	Signed as College Free Agent	May 2
Texada, Ranthony	CB	Waived	September 1
Wellman, Elijah	FB	Signed as College Free Agent	May 2
Wellman, Elijah	FB	Waived (Designated Injured)	August 11
Wellman, Elijah	FB	Waived from Reserve/Injured List with Settlement	August 24
Welsh, Sean	С	Signed as College Free Agent	May 3
Welsh, Sean	С	Waived (Designated Left Squad)	May 14
Wicker, JoJo	DL	Signed as Free Agent	August 26
Wicker, JoJo	DL	Waived	September 1

NAME	POS	TRANSACTION	DATE
Wicker, JoJo	DL	Signed to Practice Squad	September 2
Williams II, Dan	WR	Signed as Free Agent	August 13
Williams II, Dan	WR	Waived	September 1
Wilkerson, Jalen	DL	Signed as Free Agent	August 11
Wilkerson, Jalen	DL	Waived	August 18
Williams, Isaiah	G	Signed as Free Agent	May 22
Williams, Isaiah	G	Waived	September 1

## (BY POSITION)

NAME	POS	TRANSACTION	DATE
	100	QUARTERBACKS	
Hogan, Kevin	QB	Acquired from Cleveland via Trade	April 6
Hogan, Kevin	QB	Waived	September 1
Jessop, Connor	QB	Signed as Free Agent	August 26
Jessop, Connor	QB	Waived	September 1
Morris, Stephen	QB	Signed Reserve/Future Contract	January 2
Morris, Stephen	QB	Waived	April 9
Shimonek, Nic	QB	Signed to Practice Squad	September 2
Shimonek, Nic	QB	Released from Practice Squad	September 5
Smith, Alex	QB	Acquired from Kansas City via Trade	March 14
Smith, Alex	QB	Signed Multi-Year Contract Extension	March 15
		RUNNING BACKS/FULLBACKS	
Bibbs, Kapri	RB	Released	September 1
Bibbs, Kapri	RB	Signed to Practice Squad	Septemeber 2
Bibbs, Kapri	RB	Signed to Active Roster from Practice Squad	September 22
Carter, Martez	RB	Signed as College Free Agent	May 2
Carter, Martez	RB	Waived (Designated Injured)	August 18
Carter, Martez	RB	Waived from Reserve/Injured List with Settlement	August 24
Daniels, LeShun	RB	Waived	March 29
Guice, Derrius	RB	Draft Selection (Round 2, No. 59 Overall)	April 27
Guice, Derrius	RB	Signed Contract	May 10
Guice, Derrius	RB	Placed on Reserve/Injured List	August 11
Hilliard, Kenny	RB	Signed Reserve/Future Contract	January 1
Hilliard, Kenny	RB	Waived	March 6
Kelley, Rob	RB	Placed on Reserve/Injured List	September 18
Marshall, Byron	RB	Placed on Reserve/Injured List	September 5
Marshall, Keith	RB	Waived	July 25
Ogunbowale, Dare	RB	Waived	March 6
Peterson, Adrian	RB	Signed as Free Agent	August 20
Smith, De'Veon	RB	Signed as Free Agent	August 20
Smith, De'Veon	RB	Waived	September 1
Wellman, Elijah	FB	Signed as College Free Agent	May 2
Wellman, Elijah	FB	Waived (Designated Injured)	August 11
Wellman, Elijah	FB	Waived from Reserve/Injured List with Settlement WIDE RECEIVERS	August 24
Chesson, Jehu	WR	Signed to Practice Squad	September 5
Chesson, Jehu	WR	Signed to Active Roster from Practice Squad	September 12
Chesson, Jehu	WR	Waived	September 17
Chesson, Jehu	WR	Signed to Practice Squad	September 18
Cobbs Jr., Simmie	WR	Signed as College Free Agent	May 2
Cobbs Jr., Simmie	WR	Waived	September 1
Cobbs Jr., Simmie	WR	Signed to Practice Squad	Septemeber 2
Davis, Robert	WR	Placed on Reserve/Injured List	August 13
Fields, Shay	WR	Signed as College Free Agent	May 2
Fields, Shay	WR	Waived	Septemeber 1
Floyd, Michael	WR	Signed as Free Agent	September 18
Holder, Mikah	WR	Signed as College Free Agent	May 2
Holder, Mikah	WR	Waived	May 14
Kidsy, Darvin	WR	Signed as College Free Agent	May 14
Kidsy, Darvin	WR	Waived	September 1
Kidsy, Darvin	WR	Signed to Practice Squad	September 2

## 2018 WASHINGTON REDSKINS TRANSACTIONS (BY POSITION)

NAME	POS	TRANSACTION	DATE
Perriman, Breshad	WR	Signed as Free Agent	September 18
Perriman, Breshad	WR	Waived	September 22
Pierson-El, De'Mornay	WR	Signed as College Free Agent	May 2
Pierson-El, De'Mornay	WR	Waived	May 30
Quick, Brian	WR	Re-signed	March 16
Quick, Brian	WR	Released	September 1
Quick, Brian	WR	Signed as Free Agent	September 11
Quinn, Trey	WR	Draft Selection (Round 7, No. 256 Overall)	April 28
Quinn, Trey	WR	Signed Contract	May 10
Quinn, Trey	WR	Placed on Reserve/Injured List	September 12
Redding, Teo	WR	Signed to Practice Squad	September 11
Redding, Teo	WR	Released from Practice Squad	September 18
Richardson, Paul	WR	Signed as Unrestricted Free Agent	March 15
Sims, Cam	WR	Signed as College Free Agent	May 2
Sims, Cam	WR	Placed on Reserve/Injured List	September 11
Staggers, Allenzae	WR	Signed as Free Agent	August 18
Staggers, Allenzae	WR	Waived	August 26
Williams III, Dan	WR	Signed as Free Agent	August 13
Williams III, Dan	WR	Waived	September 1
	.,	TIGHT ENDS	September 1
Bazile, Chris	TE	Signed Reserve/Future Contract	January 1
Bazile, Chris	TE	Waived	April 30
Flanagan, Matt	TE	Signed as College Free Agent	May 2
Flanagan, Matt	TE	Waived	September 1
Flanagan, Matt	TE	Signed to Practice Squad	September 2
Garner, Mannasseh	TE	Placed on Reserve/Injured List	August 11
Holtz, J.P.	TE	Signed as Free Agent	August 11
Holtz, J.P.	TE	Waived	September 1
Holtz, J.P.	TE	Signed to Practice Squad	September 5
Hudson, Garrett	TE	Signed as College Free Agent	May 30
Hudson, Garrett	TE	Waived	September 1
nuuson, Ganett	1L	OFFENSIVE LINE	September 1
Balducci, Alex	OL	Signed Reserve/Future Contract	January 1
Balducci, Alex	OL	Waived	August 1
Bergstrom, Tony	OL	Re-signed	April 16
Bowen, Kevin	T	Waived	March 6
Calhoun, Kendall	T T	Signed as Free Agent	August 18
Calhoun, Kendall	T T	Waived	September 1
Christian Sr., Geron	T T	Draft Selection (Round 3, No. 74 Overall)	-
Christian Sr., Geron	T T	Signed Contract	April 27 June 14
		Signed Contract Signed as College Free Agent	
Dunn, Casey Durant, Chris	C	Signed as College Free Agent Signed to Practice Squad	May 14 September 18
	T	0	September 18
Franklin, Orlando	OL OL	Signed Reserve/Future Contract	January 19 May 3
Franklin, Orlando	OL OL	Released	May 3
Jefferson, Cameron	OL	Signed Reserve/Future Contract	January 1
Jefferson, Cameron	OL	Waived (Designated Injured)	August 20
Jefferson, Cameron	OL	Waived from Reserve/Injured List with Settlement	August 24
Kling, John	OL	Signed Reserve/Future Contract	January 1
Kling, John	OL	Waived	September 1
Kouandjio, Arie	G	Waived (Designated Injured)	May 22
Lauvao, Shawn	G	Re-signed	May 8

## 2018 WASHINGTON REDSKINS TRANSACTIONS (BY POSITION)

NAME	POS	TRANSACTION	DATE
Nsekhe, Ty	Т	Re-signed	April 16
Parris, Timon	Т	Signed as College Free Agent	May 2
Parris, Timon	Т	Waived	September 1
Parris, Timon	Т	Signed to Practice Squad	September 2
Scherff, Brandon	G	Fifth-Year Option Exercised	April 16
Welsh, Sean	С	Signed as College Free Agent	May 3
Welsh, Sean	С	Waived (Designated Left Squad)	May 14
Williams, Isaiah	G	Signed as Free Agent	May 22
Williams, Isaiah	G	Waived	September 1
		DEFENSIVE LINE	
Barnes, Tavaris	DL	Signed Reserve/Future Contract	January 1
Barnes, Tavaris	DL	Waived (Designated Injured)	August 7
Brantley, Caleb	DT	Signed as Free Agent	September 2
Francis, A.J.	DL	Released	April 30
Hughes, Montori	DL	Signed Reserve/Future Contract	January 3
Hughes, Montori	DL	Released	April 30
Lanier, Anthony	DE	Waived	September 2
Lyons, Caushaud	DT	Signed to Practice Squad	September 2
Lyons, Caushaud	DT	Released from Practice Squad	September 3
McClain, Terrell	DL	Released	April 30
Payne, Daron	DL	Draft Selection (Round 1, No. 13 Overall)	April 26
Payne, Daron	DL	Signed Contract	May 10
Pipkins, Ondre	DL	Signed Reserve/Future Contract	January 1
Sawyer, Dante	DL	Signed as College Free Agent	August 7
Settle, Tim	DL	Draft Selection (Round 5, No. 163 Overall)	April 28
Settle, Tim	DL	Signed Contract	May 10
Taylor Sr., Phil	DL	Re-signed	April 3
Taylor Sr., Phil	DL	Released	September 1
Wicker, JoJo	DL	Signed as Free Agent	August 25
Wicker, JoJo	DL	Waived	September 1
Wicker, JoJo	DL	Signed to Practice Squad	September 2
Wilkerson, Jalen	DL	Signed as College Free Agent	August 11
Wilkerson, Jalen	DL	Waived	August 18
		LINEBACKERS	
Brown, Zach	LB	Re-signed	March 15
Diggs, Vontae	LB	Signed as College Free Agent	May 14
Diggs, Vontae	LB	Waived	September 1
Fernandez, Jerod	LB	Signed as College Free Agent	May 2
Fernandez, Jerod	LB	Waived	September 1
Foster, Mason	LB	Re-signed	January 25
Hamilton, Shaun Dion	LB	Draft Selection (Round 6, No. 197 Overall)	April 28
Hamilton, Shaun Dion	LB	Signed Contract	May 10
Keyes, Josh	LB	Signed as Free Agent	September 5
Keyes, Josh	LB	Waived	September 11
Knox, Jeff	LB	Signed as Free Agent	August 11
Knox, Jeff	LB	Waived	August 18
McCalister, Alex	LB	Signed Reserve/Future Contract	January 1
McCalister, Alex	LB	Waived	August 6
McCalister, Alex	LB	Waived from Reserve/Injured List with Settlement	August 14
McKinzy, Cassanova	LB	Signed Reserve/Future Contract	January 1
McKinzy, Cassanova	LB	Waived	April 30

## 2018 WASHINGTON REDSKINS TRANSACTIONS (BY POSITION)

NAME	POS	TRANSACTION	DATE
McKinzy, Cassanova	LB	Signed as Free Agent	August 6
AcKinzy, Cassanova	LB	Waived	September 1
McKinzy, Cassanova	LB	Signed to Practice Squad	September 2
McPhee, Pernell	LB	Signed as Free Agent	March 26
Nicolas, Dadi	LB	Signed as Free Agent	August 1
Nicolas, Dadi	LB	Waived	September 1
Peters, Otha	LB	Waived	April 13
		DEFENSIVE BACKS	
Apke, Troy	S	Draft Selection (Round 4, No. 109 Overall)	April 28
Apke, Troy	S	Signed Contract	May 10
Blanding, Quin	S	Signed as College Free Agent	May 2
Blanding, Quin	S	Waived	September 1
Cravens, Su'a	S	Reinstated from Reserve/Left Squad List	February 14
Cravens, Su'a	S	Traded to Denver	March 29
Dunbar, Quinton	CB	Signed Multi-Year Contract Extension	January 1
Everett, Deshazor	S	Re-signed	March 6
Fuller, Kendall	CB	Traded to Kansas City	March 14
Hillary, Darius	CB	Signed as Free Agent	August 18
Hillary, Darius	CB	Waived	August 25
worah, Prince Charles	DB	Signed as Free Agent	July 25
worah, Prince Charles	DB	Waived	September 1
ohnson, Danny	CB	Signed as College Free Agent	May 2
adler, Kenny	DB	Signed Reserve/Future Contract	January 9
adler, Kenny	DB	Waived	September 1
adler, Kenny	DB	Signed to Practice Squad	September 2
adler, Kenny	DB	Signed to Active Roster from Practice Squad	September 11
Reaves, Jeremy	S	Signed to Practice Squad	September 12
Reaves, Jeremy	S	Released from Practice Squad	September 18
ample, James	DB	Signed Reserve/Future Contract	January 1
ample, James	DB	Waived	April 30
Scandrick, Orlando	CB	Signed as Free Agent	March 19
candrick, Orlando	CB	Released	August 14
tewart, Orion	S	Signed Reserve/Future Contract	January 1
tewart, Orion	S	Waived	April 13
Stroman, Greg	CB	Draft Selection (Round 7, No. 241 Overall)	April 28
stroman, Greg	CB	Signed Contract	May 10
Texada, Ranthony	CB	Signed as College Free Agent	May 2
exada, Ranthony	CB	Waived	September 1
, - J	-	SPECIALISTS	·r ·· ·· · · ·
Iopkins, Dustin	Κ	Re-signed	March 12
rwin-Hill, Sam	Р	Signed as Free Agent	March 16
rwin-Hill, Sam	Р	Waived	July 13
		COACHES	-
Connell, Kevin		Promoted to Passing Game Coordinator	March 20
Rauscher, Phil		Announced as Assistant Offensive Line Coach	March 20

# **2018 STATISTICS**

WON 2, LOST 1			* RUSHING	No. Yds Avg Long TD
09/09 W 24- 6	at Arizona		Peterson	56 236 4.2 41 3
09/16 L 9-21	Indianapolis		Thompson	15 83 5.5 16 0
09/23 W 31-17	Green Bay	82,000	A. Smith	19 48 2.5 7 0
10/08	at New Orleans		Crowder	3 35 11.7 25 0
10/14	Carolina		Kelley	4 8 2.0 6 0
10/21	Dallas		Bibbs	2 3 1.5 2 0
10/28	at N.Y. Giants		TEAM	99 413 4.2 41 3
11/04	Atlanta		OPPONENTS	60 272 4.5 18 2
11/11	at Tampa Bay		* RECEIVING	No. Yds Avg Long TD
11/18	Houston		Thompson	20 155 7.8 23 1
11/22	at Dallas		Reed	14 168 12.0 34 1
12/03	at Philadelphia		Richardson	9 131 14.6 46t 1
12/09	N.Y. Giants		Crowder	9 79 8.8 18 1
12/16	at Jacksonville		Peterson	5 100 20.0 52 0
12/23	at Tennessee		Doctson	5 48 9.6 14 0
12/30	Philadelphia	055	V. Davis	
		OPP	TEAM	
TOTAL FIRST DOWNS		50	OPPONENTS	68 597 8.8 64t 4
Rushing	23	19	* INTERCEPTIONS	No. Yds Avg Long TD
Passing	36	27	Swearinger	2 11 5.5 7 0
Penalty	11	4	Dunbar	1 -3 -3.0 -3 0
3rd Down: Made	/Att 16/39	16/38	TEAM	3 8 2.7 7 0
3rd Down Pct.	41.0	42.1	OPPONENTS	1 1 1.0 1 0
4th Down: Made	/Att 2/3	0/3	* PUNTING	No. Yds Avg Net TB In Lg B
4th Down Pct.	66.7	0.0	Way	14 603 43.1 37.9 0 6 59 0
POSSESSION AVG.	33:31	26:29	TEAM	14 603 43.1 37.9 0 6 59 0
TOTAL NET YARDS	1149	834	OPPONENTS	15 730 48.7 44.2 2 6 60 0
Avg. Per Game	383.0	278.0	* PUNT RETURNS	Ret FC Yds Avg Long TD
Total Plays	201	177	Ouinn	2 2 12 6.0 12 0
Avg. Per Play	5.7	4.7	Stroman	2 6 15 7.5 9 0
NET YARDS RUSHING		272	TEAM	4 8 27 6.8 12 0
Avg. Per Game	137.7	90.7	OPPONENTS	6 5 73 12.2 44 0
Total Rushes	99	90.7 60	* KICKOFF RETURNS	No. Yds Avg Long TD
				2 2
NET YARDS PASSING		562	Johnson	2 39 19.5 24 0
Avg. Per Game	245.3	187.3	Stroman	2 34 17.0 18 0
Sacked/Yards Lo		7/35	Thompson	1 0 0.0 0 0
Gross Yards	767	597	TEAM	5 73 14.6 24 0
Att./Completion		110/68	OPPONENTS	2 44 22.0 25 0
Completion Pct.		61.8	* FIELD GOALS	1-19 20-29 30-39 40-49 50+
Had Intercepted		3	Hopkins	0/0 1/1 2/2 2/3 0/0
PUNTS/AVERAGE	14/43.1	15/48.7	TEAM	0/0 1/1 2/2 2/3 0/0
NET PUNTING AVG.	14/37.9	15/44.2	OPPONENTS	0/0 0/0 0/0 1/1 0/0
PENALTIES/YARDS	22/219	26/208	Hopkins: (31G)(49G	G,49N,27G,49G)(35G)
FUMBLES/BALL LOST	<b>r</b> 5/2	4/2	OPP: ()()(41G)	
TOUCHDOWNS	7	6		
Rushing	3	2		
Passing	4	4		
Returns	0	0		
* SCORE BY PERIO	DS Q1 Q2 Q3	Q4 OT PTS		
TEAM	14 38 3	9 0 64	1	
OPPONENTS	7 17 7	13 0 44		
	D-Ru-Pa-Rt K-PAT	FG S PTS		
	$\begin{array}{cccc} \mathbf{D} - \mathbf{K} \mathbf{U} - \mathbf{F} \mathbf{a} - \mathbf{K} \mathbf{U} & \mathbf{K} - \mathbf{F} \mathbf{K} \mathbf{I} \\ \mathbf{D} & \mathbf{O} & \mathbf{O} & \mathbf{O} & \mathbf{O} & \mathbf{O} & \mathbf{O} \\ \end{array}$	5/6022	l	
=	,			
		0 6		
		0 6		
	1 0 1 0	06		
	1 0 1 0	0 6		
	7 3 4 0 7/7	5/6064		
	6 2 4 0 5/5	1/1044		
2-Pt Conv: TM 0-0	), OPP 0-1			
SACKS: Ioannidis	3, Allen 2, Ande	rson 1,		
Payne 1, TM 7, OH				
FUM/LOST: A. Smit		1/1.		
	LI S/U, Peterson	-/-/		
Reed 1/1	th 5/0, reterson	_/ _/		
* PASSING	Att Cmp		Yds/Att TD TD% I	int Int% Long Sack/Lost Rating

* PASSING	Att	Cmp	Yds	Cmp%	Yds/Att	TD	TD%	Int	Int%	Long	Sack/I	Lost	Rating
A. Smith	96	66	767	68.8	7.99	4	4.2	1	1.0	52	6/	31	102.2
TEAM	96	66	767	68.8	7.99	4	4.2	1	1.0	52	6/	31	102.2
OPPONENTS	110	68	597	61.8	5.43	4	3.6	3	2.7	64t	7/	35	77.0

	<i>(</i> <b>11</b> )					EFENSIVE ST							
Player	(IIA) Total	<u>CKUES</u> Solo	Asst.	AND PI TFL	D ACCOR Sacks	DING TO COA Sack Yds	ACHES' FIL QBP/H	M REVIEW) Ints/Yds	PD	FF	FR	Safety	TDs
Mason Foster	32	19	13	1	0	0	1/1	0/0	1	0	0	0	0
Zach Brown	24	16	8	2	0	0	0/0	0/0	0	0	0	0	0
Montae Nicholson	21	18	3	0	0	0	0/1	0/0	2	0	0	0	0
Quinton Dunbar	18	14	4	0	0	0	0/0	1/-3	5	0	0	0	0
DJ Swearinger	18	15	3	0	0	0	0/0	2/11	4	0	0	0	0
Josh Norman	17	10	7	0	0	0	0/0	0/0	2	0	1	0	0
Daron Payne	16	11	5	1	0	0	5/1	0/0	0	0	0	0	0
Jonathan Allen	15	11	4	3	2	14	15/7	0/0	0	0	0	0	0
Preston Smith	11	9	2	2	0	0	8/3	0/0	0	0	0	0	0
Matt Ioannidis	10	5	5	3	3	13	11/4	0/0	0	1	1	0	0
Ziggy Hood	5	3	2	0	0	0	0/0	0/0	0	0	0	0	0
Josh Harvey-Clemons	5	3	2	0	0	0	0/1	0/0	2	0	0	0	0
Ryan Anderson	4	3	1	2	1	4	3/2	0/0	0	0	0	0	0
Fabian Moreau	4	4	0	0	0	0	0/0	0/0	7	1	0	0	0
Ryan Kerrigan	3	1	2	1	0	0	15/1	0/0	0	0	0	0	0
Zach Vigil	3	3	0	0	0	0	0/0	0/0	0	0	0	0	0
Deshazor Everett	1	0	1	0	0	0	0/0	0/0	0	0	0	0	0
Pernell McPhee	1	1	0	0	0	0	9/4	0/0	0	0	0	0	0
Tim Settle	1	0	1	0	0	0	1/0	0/0	0	0	0	0	0
Greg Stroman	0	0	0	0	0	0	0/0	0/0	0	0	0	0	0
TOTALS	209	146	63	15	6	31	68/25	3/8	23	2	2	0	0

	REGULAR SEASON SPECIAL TEAMS STATISTICS (ACCORDING TO COACHES' FILM REVIEW)														
Player	Player Total Solo Asst. FF FR PATs Blk FG Blk Punts Blk Inside 20* Safety T														
Josh Harvey-Clemons	3	2	1	0	0	0	0	0	0	0	0				
Shaun Dion Hamilton	2	2	0	0	0	0	0	0	1	0	0				
Kenny Ladler	2	2	0	0	0	0	0	0	0	0	0				
Troy Apke	1	1	0	0	0	0	0	0	0	0	0				
Deshazor Everett	1	1	0	0	0	0	0	0	0	0	0				
Danny Johnson	1	1	0	0	0	0	0	0	0	0	0				
Jeremy Sprinkle	1	0	1	0	0	0	0	0	0	0	0				
Greg Stroman	1	0	1	0	0	0	0	0	0	0	0				
TOTAL	12	9	3	0	0	0	0	0	1	0	0				

\*Indicates player who downed a punt inside the 20. Fair catches/punts out of bounds not included.

#### RECORD WHEN...

	W-L
Redskins win time of possession	1-1
Redskins lose time of possession	1-0
Time of possession is even	0-0
Redskins win turnover battle	1-1
Redskins lose turnover battle	0-0
Turnover battle is even	1-0
Redskins wear Burgundy pants	1-0
Redskins wear Gold pants	0-0
Redskins wear White pants	1-1
Redskins wear Throwback pants	0-0
Redskins wear Burgundy jerseys	1-1
Redskins wear White jerseys	1-0
Redskins wear Throwback jerseys	0-0
Redskins score 17 points or less	0-1
Opponent scores 17 points or less	2-0
Redskins score 18 points or more	2-0
Opponent scores 18 points or more	0-1

	W-L
Redskins score first	2-0
Opponent scores first	0-1
Redskins score on first possession	1-0
Redskins lead after 1st quarter	1-0
Redskins trail after 1st quarter	0-1
Score tied after 1st quarter	1-0
Redskins lead at halftime	2-0
Redskins trail at halftime	0-1
Score tied at halftime	0-0
Redskins lead after 3rd quarter	2-0
Redskins trail after 3rd quarter	0-1
Score tied after 3rd quarter	0-0
Redskins score under two-minute warning	1-0
Opponent scores under two-minute warning	0-0
Game goes to overtime	0-0
vs. NFC East	0-0
vs. NFC East at home	0-0
vs. NFC East on road	0-0
vs. NFC West	1-0
vs. NFC North	1-0
vs. NFC South	0-0
vs. NFC	2-0
vs. AFC East	0-0
vs. AFC West	0-0
vs. AFC North	0-0

vs. AFC South

vs. AFC

0-1

0-1

	W-L
Redskins Overall	2-1
Redskins at FedExField	1-1
Redskins on the road	1-0
Redskins on Sunday Night	0-0
Redskins on Monday Night	0-0
Redskins on Thursday Night	0-0
Redskins on grass	2-1
Redskins on artificial turf	0-0
Redskins in a dome	1-0
Redskins in September	2-1
Redskins in October	0-0
Redskins in November	0-0
Redskins in December	0-0
Redskins in January	0-0
Redskins win coin toss	0-1
Redskins lose coin toss	2-0
Redskins total 0-199 net yards	0-0
Redskins total 200-299 net yards	0-0
Redskins total 300-399 net yards	1-1
Redskins total 400+ net yards	1-0
Redskins total 0-99 rushing yards	0-1
Redskins total 100-149 rushing yards	0-0
Redskins total 150+ rushing yards	2-0
Redskins have (a) 100-yard rusher(s)	1-0
Redskins total 0-149 passing yards	0-0
Redskins total 150-199 passing yards	0-0
Redskins total 200-299 passing yards	2-1
Redskins total 300+ passing yards	0-0

Redskins have a 300-yard passer

0-0

									Р	ARTICI	PATION								
Alka, Jonaham         DE         DE <thde< th="">         DE         DE</thde<>	Image: state of the state					@NO	CAR	DAL	_	_		HOU	@DAL	@PHI	NYG	@JAX	@TEN	PHI	
Adderson Sym     SUB     NA     N	Image: state of the state	Alexander, Adonis																	
Aple. Tory         SUB         NA	Image: state of the state																		
BergenormanySUBSUBCCC <td>Image: state of the state</td> <td></td>	Image: state of the state																		
Branley, ClasheNLANLANLBN	Image: state of the state	Bergstrom, Tony	SUB	SUB	С														3-1-0-0
iowa. Ach         M.B	1         33.00           1         1000           1         33.00           1         33.00           1         33.00           1         32.00           1         32.00           1         32.00           1         32.00           1         1002           1         000.1           1         000.1           1         000.1           1         000.1           1         000.1           1         000.1           1         100.2           1         100.2           1         100.2           1         100.0           1         300.0           1         300.0           1         300.0           1         100.2           1         100.2           1         300.0           1         100.2           1         100.0           1         100.0           1         100.0           1         100.0           1         100.0           1         100.0           1																		
Cheson, Pahan         PS         M	Image: Constraint of the second sec		_																
Chashan S., Georg         NA	Image: state of the state																		
Darks         Ward         Ward <t< td=""><td>Image: state of the state</td><td></td><td></td><td></td><td></td><td></td><td></td><td></td><td></td><td></td><td></td><td></td><td></td><td></td><td></td><td></td><td></td><td></td><td></td></t<>	Image: state of the state																		
Decision. Josh         WR         SUB         SUB         N	Image: Constraint of the second sec				WR														
Dambar     Subs     CB	Image: Constraint of the second se																		
Dam. Casey         INA         INA         SUB	Image: Constraint of the second se																		
Piod. Machael     NWT     NWT     NMT	Image: Constraint of the second sec																		
Nonon     MLB     MLB<	Image: Constraint of the second sec	Everett, Deshazor			SUB														3-1-0-0
Hamiltonin         SUB         SUB         SUB         SUB         M	Image: Constraint of the second sec																		
Haris Marice     INA     SUB     <	Image: second																		
Harvey-Clearons, Josh         SUB	Image: Constraint of the second sec																		
Hopkins. Dustin       SUB	Image: Constraint of the second sec																		
Joanniki Matt     DE     SUB     <	Image: Constraint of the second se																		
SUB       S	Image: Constraint of the second sec																		
Kalley, Rob       SUB       SUB       IR       IR <td>Image: Constraint of the system of the sy</td> <td></td>	Image: Constraint of the system of the sy																		
Karrigan, Ryan       WLB       WLB       WLB       WLB       Image: Constraint of the state of the	Image: Constraint of the second sec																		
Kayes, Josh       INA       NWT       NWT       Image: Substrain of the substraint of the substresure of the substresuper substraint of the substresure of the su	Image: Constraint of the second sec																		
Lader, chany     PS     SUB     SUB     SUB     I	Image: Constraint of the second sec	Keyes, Josh	INA	NWT	NWT														0-0-0-1
McCoy, Colt       DNP	Image: Constraint of the second sec	adler, Kenny																	
McPhee, Pernell     SUB	Image: state of the state o																		
Moreau, Fabian     SUB     CB     CB     CB     Image: Constraint of the state of the	Image: state of the state o																		
Moses, Morgan     RT	Image: state of the state o																		
Nicholson, Montae     SS     SS <t< td=""><td>Image: Constraint of the system         Image: Constraint of the system         Image: Constraint of the system         Image: Constraint of the system           Image: Constraint of the system         Image: Constraint of the system         Image: Constraint of the system         Image: Constraint of the system           Image: Constraint of the system         Image: Constraint of the system         Image: Constraint of the system         Image: Constraint of the system           Image: Constraint of the system         Image: Constraint of the system         Image: Constraint of the system         Image: Constraint of the system           Image: Constraint of the system         Image: Constraint of the system         Image: Constraint of the system         Image: Constraint of the system           Image: Constraint of the system         Image: Constraint of the system         Image: Constraint of the system         Image: Constraint of the system           Image: Constraint of the system         Image: Constraint of the system         Image: Constraint of the system         Image: Constraint of the system           Image: Constraint of the system         Image: Constraint of the system         Image: Constraint of the system         Image: Constraint of the system           Image: Constraint of the system         Image: Constraint of the system         Image: Constraint of the system         Image: Constraint of the system           Image: Constraint of the system         Image: Constraint of the system</td><td></td><td></td><td></td><td></td><td></td><td></td><td></td><td></td><td></td><td></td><td></td><td></td><td></td><td></td><td></td><td></td><td></td><td></td></t<>	Image: Constraint of the system           Image: Constraint of the system         Image: Constraint of the system         Image: Constraint of the system         Image: Constraint of the system           Image: Constraint of the system         Image: Constraint of the system         Image: Constraint of the system         Image: Constraint of the system           Image: Constraint of the system         Image: Constraint of the system         Image: Constraint of the system         Image: Constraint of the system           Image: Constraint of the system         Image: Constraint of the system         Image: Constraint of the system         Image: Constraint of the system           Image: Constraint of the system         Image: Constraint of the system         Image: Constraint of the system         Image: Constraint of the system           Image: Constraint of the system         Image: Constraint of the system         Image: Constraint of the system         Image: Constraint of the system           Image: Constraint of the system         Image: Constraint of the system         Image: Constraint of the system         Image: Constraint of the system           Image: Constraint of the system         Image: Constraint of the system         Image: Constraint of the system         Image: Constraint of the system           Image: Constraint of the system         Image: Constraint of the system																		
Sackhe, TySUBSUBSUBSUBImageImageImageImageImageImageImageImageImageAgine, DaronNTNTNTNTImage <t< td=""><td>Image: Constraint of the second sec</td><td>Nicholson, Montae</td><td></td><td></td><td></td><td></td><td></td><td></td><td></td><td></td><td></td><td></td><td></td><td></td><td></td><td></td><td></td><td></td><td></td></t<>	Image: Constraint of the second sec	Nicholson, Montae																	
Payne, Daron     NT     NT<	Image: state of the state o																		
Perine, Samaje     INA	Image: Constraint of the system         Image: Consten         Image: Constraint of the system																		
Peterson, Adrian     RB     RB <th< td=""><td>Image: state of the state o</td><td></td><td></td><td></td><td></td><td></td><td></td><td></td><td></td><td></td><td></td><td></td><td></td><td></td><td></td><td></td><td></td><td></td><td></td></th<>	Image: state of the state o																		
Quick, Brian     NWT     SUB     SUB     III     IIII     IIII     IIIIIIIIIIIIIIIIIIIIIIIIIIIIIIIIIIII	Image: Constraint of the second sec																		
Reed, Jordan       TE       SUB       TE       SUB       TE       SUB       TE       SUB	Image: Constraint of the	Quick, Brian	NWT	SUB	SUB														2-0-0-0
Richardson Jr., Paul       WR (2)       WR (2)       SUB       Image: Subscription of the subscript	Image: Constraint of the																		
koallier, Chase       C       C       LG       Image: State of the s	Image: Constraint of the																		
RG       RG <th< td=""><td>Image: Constraint of the second se</td><td></td><td></td><td></td><td></td><td></td><td></td><td></td><td></td><td></td><td></td><td></td><td></td><td></td><td></td><td></td><td></td><td></td><td></td></th<>	Image: Constraint of the second se																		
Settle, Tim       SUB       SUB       SUB       III       III       III       IIII       IIIII       IIIIIIIIIIIIIIIIIIIIIIIIIIIIIIIIIIII	Image: Constraint of the second sec																		
Smith, Alex       QB	Image: Constraint of the second sec																		
Smith Preston     SLB     SLB     SLB     SLB     I <th< td=""><td></td><td></td><td></td><td></td><td></td><td></td><td></td><td></td><td></td><td></td><td></td><td></td><td></td><td></td><td></td><td></td><td></td><td></td><td></td></th<>																			
Sprinkle, Jeremy         SUB         SUB         WR         Image: Constraint of the synthesis of th	Image: Section of the sectio																		
Stroman, Greg       SUB	3-0-0-0         3-0-0-0           3-3-0-0         3-3-0-0           3-3-0-0         3-3-0-0           3-3-0-0         3-0-0-0           3-0-0-0         3-0-0-0																		
Sundberg, Nick         SUB	3-0-0.0           3-3.0-0           3-3.0-0           3-0-0.0           3-0-0.0           3-0-0.0           3-0-0.0	· · ·																	
Swearinger, D.J.         FS         FS         FS         Image: Constraint of the constraint of	3-0-0-0 3-0-0-0 3-0-0-0																		
Vigit,Zach         SUB	3-0-0-0 3-0-0-0		FS	FS	FS														
Way, Tress         SUB         SUB         Image: Control of the second	3-0-0-0																		
	$\sim$		_																
	Image: sector of the sector	Trinkins, Trent																	5500
Image: Problem     Image: Probl	Image: set in the set in th																		
	Image: Problem intermediate																		
Image: Sector of the sector																			
	Image: state																		
	Image: state																		
	Image: state																		
				-															
			_																
			+																

					STARTING I	LINEUPS								
	OFFENSE													
	WR	LT	LG	С	RG	RT	TE	WR	QB	RB	WR/RB/TE			
9/9 @ARI	J. Doctson	T. Williams	S. Lauvao	C. Roullier	B. Scherff	M. Moses	J. Reed	J. Crowder	A. Smith	A. Peterson	P. Richardson Jr.			
9/16 IND	J. Doctson	T. Williams	S. Lauvao	C. Roullier	B. Scherff	M. Moses	V. Davis	J. Crowder	A. Smith	A. Peterson	P. Richardson Jr.			
9/23 GB	V. Davis	T. Williams	C. Roullier	T. Bergstrom	B. Scherff	M. Moses	J. Reed	J. Crowder	A. Smith	A. Peterson	J. Sprinkle			
10/8 @NO														
10/14 CAR														
10/21 DAL														
10/28 @NYG														
11/4 ATL														
11/11 @TB														
11/18 HOU														
11/22 @DAL														
12/3 @PHI														
12/9 NYG														
12/16 @JAX														
12/23 @TEN														
12/30 PHI														

#### DEFENSE

	DE	NT	DE	SLB	MLB	MLB	WLB	СВ	СВ	S	S
9/9 @ARI	J. Allen	D. Payne	M. Ioannidis	P. Smith	Z. Brown	M. Foster	R. Kerrigan	D. Everett	J. Norman	M. Nicholson	D. Swearinger
9/16 IND	J. Allen	D. Payne	P. Smith	F. Moreau	Z. Brown	M. Foster	R. Kerrigan	Q. Dunbar	J. Norman	M. Nicholson	D. Swearinger
9/23 GB	J. Allen	D. Payne	P. Smith	F. Moreau	Z. Brown	M. Foster	R. Kerrigan	Q. Dunbar	J. Norman	M. Nicholson	D. Swearinger
10/8 @NO											
10/14 CAR											
10/21 DAL											
10/28 @NYG											
11/4 ATL											
11/11 @TB											
11/18 HOU											
11/22 @DAL											
12/3 @PHI											
12/9 NYG											
12/16 @JAX											
12/23 @TEN											
12/30 PHI											

																KED			EN15 101	ALS										( )		( )	( )				
																		REDSK	INS																		
		FIRST I	DOWNS						TOTAL	OFFEN	SE				I	NT BY R	EDSKI	NS	PUNTS		PUNT R	ETURN	IS		KO RE	ETURNS		PEN.	FUM				SCO	RING			
	Tot.	Rush	Pass	Pen.	Yds.	Plays	Rush	Att.	Avg.	Pass	Att.	Comp.	Int.	Sk. (Yds.)	No.	Yds.	Long	TD	NoAvg.	No.	Yds.	Avg.	TD	No.	Yds.	Avg.	TD	No. (Yds.)	No. (L)	TD	Rush	Pass	Ret.	PAT	2-pt.	FG	Poss.
9/9 @ARI	30	10	13	7	429	75	182	42	4.3	247	30	21	0	38	1	-3	-3	0	4-46.5	2	12	6.0	0	2	24	12.0	0	9 63	3 1	3	1	2	0	3	0	1	38:08
9/16 IND	20	4	16	0	334	71	65	22	3.0	269	46	33	0	3 23	2	11	7	0	5-36.4	1	6	6.0	0	1	16	16.0	0	7 90	2 1	0	0	0	0	0	0	3	33:20
9/23 GB	20	9	7	4	386	55	166	35	4.7	220	20	12	1	0 0	0	0	0	0	5-47.0	1	9	9.0	0	2	33	16.5	0	6 66	0 0	4	2	2	0	4	0	1	29:05
10/8 @NO																																			( I	( )	
10/14 CAR																																			1	1	
10/21 DAL																																			( I	( I	
10/28 @NYG																																			1	1	
11/4 ATL																																			( I	( )	
11/11 @TB																																			1	1	
11/18 HOU																																			( I	( )	
11/22 @DAL																																				1	
12/3 @PHI																																			( I	( I	
12/9 NYG																																			1	1	
12/16 @JAX																																			( I	( )	
12/23 @TEN																																				1	
12/30 PHI																																					1
TOTALS	70	23	36	11	1149	201	413	99	4.2	736	96	66	1	6 (-31)	3	8	7	0	14-43.1	4	27	6.8	0	5	73	14.6	0	22 (-219)	5 (-2)	7	3	4	0	7	0	5	100:33

	NEN	

																	U	PPONE	410																		
		FIRST I	DOWNS	5					TOTAL	OFFEN	SE				IN	F BY O	PPONE	NTS	PUNTS		PUNT R	RETURN	IS		KO RE	TURNS		PEN.	FUM				SCO	RING			
-	Tot.	Rush	Pass	Pen.	Yds.	Plays	Rush	Att.	Avg.	Pass	Att.	Comp.	Int.	Sk. (Yds.)	No.	Yds.	Long	TD	NoAvg.	No.	Yds.	Avg.	TD	No.	Yds.	Avg.	TD	No. (Yds.)	No. (L)	TD	Rush	Pass	Ret.	PAT	2-pt.	FG	Poss.
9/9 @ARI	14	7	6	1	213	51	68	15	4.5	145	34	20	1	28	0	0	0	0	5-52.6	2	44	22.0	0	0	0	0.0	0	9 67	11	1	1	0	0	0	0	0	21:52
9/16 IND	17	5	10	2	281	60	104	28	3.7	177	31	21	2	12	0	0	0	0	5-47.0	0	0	0.0	0	1	19	19.0	0	6 26	0 0	3	1	2	0	3	0	0	26:40
9/23 GB	19	7	11	1	340	66	100	17	5.9	240	45	27	0	4 25	1	1	1	0	5-46.4	4	29	7.3	9	1	25	25.0	0	11 115	2 1	2	0	2	0	2	0	1	30:35
10/8 @NO																																					
10/14 CAR																																					
10/21 DAL																																					
10/28 @NYG																																					
11/4 ATL																																					
11/11 @TB																																					
11/18 HOU																																					1
11/22 @DAL																																					
12/3 @PHI																																					1
12/9 NYG																																					
12/16 @JAX																																					
12/23 @TEN																																					
12/30 PHI																																					
TOTALS	50	19	27	4	834	177	272	60	4.5	562	110	68	3	7 (-35)	1	1	0	0	15-48.7	6	73	12.2	9	2	44	22.0	0	26 (-208)	3 (-2)	6	2	4	0	5	0	1	79:07

							MIS	CELLANEOUS	GAME-BY-GAME	STATS					
	Final	Coin Toss	Lead Changes	Score First	Score on 1st Poss.	Score after Q1	Halftime Score	Score after Q3	TOP Advantage	WAS Turnover Margin	WAS AVG. Starting Field Position	OPP AVG. Starting Field Position	More 20+ yard plays	Jersey Color	Pant Color
9/9 @ARI	WAS 24-6	ARI (Defer)	1	WAS	Neither	0-0	WAS 21-0	WAS 21-0	WAS -38:08	+1	WAS 18	ARI 29	WAS (3)	White	Burgandy
9/16 IND	IND 21-9	WAS (Defer)	1	IND	IND	IND 7-0	IND 14-3	IND 14-6	WAS -33:20	+1	WAS 29	IND 25	Even	Burgandy	White
9/23 GB	WAS 31-17	GB (Defer)	1	WAS	WAS	WAS 14-0	WAS 28-10	WAS 28-17	GB -30:55	Even	WAS 31	GB 26	WAS (5)	Burgandy	White
10/8 @NO															
10/14 CAR															
10/21 DAL															
10/28 @NYG															
11/4 ATL															
11/11 @TB															
11/18 HOU															
11/22 @DAL															
12/3 @PHI															
12/9 NYG															
12/16 @JAX															
12/23 @TEN															
12/30 PHI															

					PASSING					
					11 Alex Smith					
	ATT	COM	YDS	PERC	YDS/ATT	TD	INT	LG	SK (YDS)	RATE
9/9 @ARI	30	21	255	70.0%	8.5	2	0	52	3 (8)	118.1
9/16 IND	46	33	292	71.7%	6.3	0	0	34	3 (23)	88.3
9/23 GB	20	12	220	60.0%	11.0	2	1	50	0 (0)	110.4
10/8 @NO										
10/14 CAR										
10/21 DAL										
10/28 @NYG										
11/4 ATL										
11/11 @TB										
11/18 HOU										
11/22 @DAL										
12/3 @PHI										
12/9 NYG										
12/16 @JAX										
12/23 @TEN										
12/30 PHI										
TOTALS	96	66	767	68.8%	8.0	4	1	52	6 (31)	102.2

12 Colt McCoy

					12 000 112000					
	ATT	СОМ	YDS	PERC	YDS/ATT	TD	INT	LG	SK (YDS)	RATE
9/9 @ARI					Did N	ot Play				
9/16 IND					Did N	ot Play				
9/23 GB					Did N	ot Play				
10/8 @NO										
10/14 CAR										
10/21 DAL										
10/28 @NYG										
11/4 ATL										
11/11 @TB										
11/18 HOU										
11/22 @DAL										
12/3 @PHI										
12/9 NYG										
12/16 @JAX										
12/23 @TEN										
12/30 PHI										
TOTALS	0	0	0	0	0	0	0	0	0 (0)	0.0

					RUS	HING					
		3	5 Kapri Bibb	s		_		80.	Jamison Crow	der	
	ATT	YDS	AVG.	LG	TD		ATT	YDS	AVG.	LG	TD
9/9 @ARI			Practice Squad	1		9/9 @ARI	0	0	0.0	0	0
9/16 IND			Practice Squad	1		9/16 IND	2	29	14.5	25	0
9/23 GB	2	3	1.5	2	0	9/23 GB	1	6	6.0	6	0
10/8 @NO						10/8 @NO					
10/14 CAR						10/14 CAR					
10/21 DAL						10/21 DAL					
10/28 @NYG						10/28 @NYG					
11/4 ATL						11/4 ATL					
11/11 @TB						11/11 @TB					
11/18 HOU						11/18 HOU					
11/22 @DAL						11/22 @DAL					
12/3 @PHI						12/3 @PHI					
12/9 NYG						12/9 NYG					
12/16 @JAX						12/16 @JAX					
12/23 @TEN						12/23 @TEN					
12/30 PHI						12/30 PHI					
TOTALS	2	3	1.5	2	0	TOTALS	3	35	11.7	25	0

_			20 Rob Kelley	7		_		32	2 Samaje Peri	ne	
	ATT	YDS	AVG.	LG	TD		ATT	YDS	AVG.	LG	TD
9/9 @ARI	3	7	2.3	6	0	9/9 @ARI			Inactive		
9/16 IND	1	1	1.0	1	0	9/16 IND			Inactive		
9/23 GB		]	Reserve/Injure	d		9/23 GB			Inactive		
10/8 @NO						10/8 @NO					
10/14 CAR						10/14 CAR					
10/21 DAL						10/21 DAL					
10/28 @NYG						10/28 @NYG					
11/4 ATL						11/4 ATL					
11/11 @TB						11/11 @TB					
11/18 HOU						11/18 HOU					
11/22 @DAL						11/22 @DAL					
12/3 @PHI						12/3 @PHI					
12/9 NYG						12/9 NYG					
12/16 @JAX						12/16 @JAX					
12/23 @TEN						12/23 @TEN					
12/30 PHI						12/30 PHI					
TOTALS	4	8	2.0	6	0	TOTALS	0	0	0	0	0

		26	Adrian Peter	son				25	Chris Thomp	son	
	ATT	YDS	AVG.	LG	TD	7	ATT	YDS	AVG.	LG	TD
9/9 @ARI	26	96	3.7	17	1	9/9 @ARI	5	65	13.0	16	0
9/16 IND	11	20	1.8	14	0	9/16 IND	4	1	0.3	8	0
9/23 GB	19	120	6.3	41	2	9/23 GB	6	17	2.8	7	0
10/8 @NO						10/8 @NO					
10/14 CAR						10/14 CAR					
10/21 DAL						10/21 DAL					
10/28 @NYG						10/28 @NYG					
11/4 ATL						11/4 ATL					
11/11 @TB						11/11 @TB					
11/18 HOU						11/18 HOU					
11/22 @DAL						11/22 @DAL					
12/3 @PHI						12/3 @PHI					
12/9 NYG						12/9 NYG					
12/16 @JAX						12/16 @JAX					
12/23 @TEN						12/23 @TEN					
12/30 PHI						12/30 PHI					
TOTALS	56	236	4.2	41	3	TOTALS	15	83	5.5	16	0

					REC	EIVING					
		16 Jehu C	Chesson					80 Jamison	Crowder		
	REC	YDS	AVG.	LG	TD		REC	YDS	AVG.	LG	TD
9/9 @ARI			Practice Squad	d		9/9 @ARI	3	32	10.7	17	0
9/16 IND	0	0	0.0	0	0	9/16 IND	2	8	4.0	8	0
9/23 GB			Practice Squad	d		9/23 GB	4	39	9.8	18	1
10/8 @NO						10/8 @NO					
10/14 CAR						10/14 CAR					
10/21 DAL						10/21 DAL					
10/28 @NYG						10/28 @NYG					
11/4 ATL						11/4 ATL					
11/11 @TB						11/11 @TB					
11/18 HOU						11/18 HOU					
11/22 @DAL						11/22 @DAL					
12/3 @PHI						12/3 @PHI					
12/9 NYG						12/9 NYG					
12/16 @JAX						12/16 @JAX					
12/23 @TEN						12/23 @TEN					
12/30 PHI						12/30 PHI					
TOTALS	0	0	0	0	0	TOTALS	9	79	8.8	18	1

		8	5 Vernon Dav	⁄is				1	8 Josh Doctso	n	
	REC	YDS	AVG.	LG	TD		REC	YDS	AVG.	LG	TD
9/9 @ARI	1	9	9.0	9	0	9/9 @ARI	1	11	11.0	11	0
9/16 IND	1	7	7.0	7	0	9/16 IND	4	37	9.3	14	0
9/23 GB	2	70	35.0	50	0	9/23 GB	0	0	0.0	0	0
10/8 @NO						10/8 @NO					
10/14 CAR						10/14 CAR					
10/21 DAL						10/21 DAL					
10/28 @NYG						10/28 @NYG					
11/4 ATL						11/4 ATL					
11/11 @TB						11/11 @TB					
11/18 HOU						11/18 HOU					
11/22 @DAL						11/22 @DAL					
12/3 @PHI						12/3 @PHI					
12/9 NYG						12/9 NYG					
12/16 @JAX						12/16 @JAX					
12/23 @TEN						12/23 @TEN					
12/30 PHI						12/30 PHI					
TOTALS	4	86	21.5	50	0	TOTALS	5	48	9.6	14	0

		13	Maurice Har	ris					20 Rob Kelley	7	
	REC	YDS	AVG.	LG	TD		REC	YDS	AVG.	LG	TD
9/9 @ARI			Inactive			9/9 @ARI	0	0	0.0	0	0
9/16 IND			Inactive			9/16 IND	0	0	0.0	0	0
9/23 GB	0	0	0.0	0	0	9/23 GB		]	Reserve/Injure	d	
10/8 @NO						10/8 @NO					
10/14 CAR						10/14 CAR					
10/21 DAL						10/21 DAL					
10/28 @NYG						10/28 @NYG					
11/4 ATL						11/4 ATL					
11/11 @TB						11/11 @TB					
11/18 HOU						11/18 HOU					
11/22 @DAL						11/22 @DAL					
12/3 @PHI						12/3 @PHI					
12/9 NYG						12/9 NYG					
12/16 @JAX						12/16 @JAX					
12/23 @TEN						12/23 @TEN					
12/30 PHI						12/30 PHI					
TOTALS	0	0	0	36	0	TOTALS	0	0	0	0	0

					REC	EIVING							
		32	2 Samaje Peri	ne			26 Adrian Peterson						
	REC	YDS	AVG.	LG	TD		REC	YDS	AVG.	LG	TD		
9/9 @ARI			Inactive			9/9 @ARI	2	70	35.0	52	0		
9/16 IND			Inactive			9/16 IND	3	30	10.0	21	0		
9/23 GB			Inactive			9/23 GB	0	0	0.0	0	0		
10/8 @NO						10/8 @NO							
10/14 CAR						10/14 CAR							
10/21 DAL						10/21 DAL							
10/28 @NYG						10/28 @NYG							
11/4 ATL						11/4 ATL							
11/11 @TB						11/11 @TB							
11/18 HOU						11/18 HOU							
11/22 @DAL						11/22 @DAL							
12/3 @PHI						12/3 @PHI							
12/9 NYG						12/9 NYG							
12/16 @JAX						12/16 @JAX							
12/23 @TEN						12/23 @TEN							
12/30 PHI						12/30 PHI							
TOTALS	0	0	0	0	0	TOTALS	5	100	20.0	52	0		

		1	14 Trey Quin	n		86 Jordan Reed						
	REC	YDS	AVG.	LG	TD		REC	YDS	AVG.	LG	TD	
9/9 @ARI	0	0	0.0	0	0	9/9 @ARI	4	48	12.0	22	1	
9/16 IND		]	Reserve/Injure	d	-	9/16 IND	6	55	9.2	19	0	
9/23 GB		]	Reserve/Injure	d		9/23 GB	4	65	16.3	34	0	
10/8 @NO						10/8 @NO						
10/14 CAR						10/14 CAR						
10/21 DAL						10/21 DAL						
10/28 @NYG						10/28 @NYG						
11/4 ATL						11/4 ATL						
11/11 @TB						11/11 @TB						
11/18 HOU						11/18 HOU						
11/22 @DAL						11/22 @DAL						
12/3 @PHI						12/3 @PHI						
12/9 NYG						12/9 NYG						
12/16 @JAX						12/16 @JAX						
12/23 @TEN						12/23 @TEN						
12/30 PHI						12/30 PHI						
TOTALS	0	0	0	0	0	TOTALS	14	168	12.0	34	1	

		10 Pa	aul Richardso	on Jr.			89 Cam Sims					
	REC	YDS	AVG.	LG	TD		REC	YDS	AVG.	LG	TD	
9/9 @ARI	4	22	5.5	7	0	9/9 @ARI	0	0	0.0	0	0	
9/16 IND	4	63	15.8	34	0	9/16 IND			Reserve/Injure	d		
9/23 GB	1	46	46.0	46	1	9/23 GB			Reserve/Injure	d		
10/8 @NO						10/8 @NO						
10/14 CAR						10/14 CAR						
10/21 DAL						10/21 DAL						
10/28 @NYG						10/28 @NYG						
11/4 ATL						11/4 ATL						
11/11 @TB						11/11 @TB						
11/18 HOU						11/18 HOU						
11/22 @DAL						11/22 @DAL						
12/3 @PHI						12/3 @PHI						
12/9 NYG						12/9 NYG						
12/16 @JAX						12/16 @JAX						
12/23 @TEN						12/23 @TEN						
12/30 PHI						12/30 PHI						
TOTALS	9	131	14.6	46	1	TOTALS	0	0	0	0	0	

RECEIVING												
		87	Jeremy Sprin	ıkle	25 Chris Thompson							
	REC	YDS	AVG.	LG	TD		REC	YDS	AVG.	LG	TD	
9/9 @ARI	0	0	0.0	0	0	9/9 @ARI	6	63	10.5	23	1	
9/16 IND	0	0	0.0	0	0	9/16 IND	13	92	7.1	14	0	
9/23 GB	0	0	0.0	0	0	9/23 GB	1	0	0.0	0	0	
10/8 @NO						10/8 @NO						
10/14 CAR						10/14 CAR						
10/21 DAL						10/21 DAL						
10/28 @NYG						10/28 @NYG						
11/4 ATL						11/4 ATL						
11/11 @TB						11/11 @TB						
11/18 HOU						11/18 HOU						
11/22 @DAL						11/22 @DAL						
12/3 @PHI						12/3 @PHI						
12/9 NYG						12/9 NYG						
12/16 @JAX						12/16 @JAX						
12/23 @TEN						12/23 @TEN						
12/30 PHI						12/30 PHI						
TOTALS	0	0	0	0	0	TOTALS	20	155	7.8	23	1	

							DEF	ENS	IVE LINE								
			95 J	onathan Allen								99 C	aleb Brantley				
	TOT	SOLO	ASST.	SACKS/YDS	PD	INT.	FR	FF		TOT	SOLO	ASST.	SACKS/YDS	PD	INT.	FR	FF
9/9 @ARI	1	0	1	0/0	0	0	0	0	9/9 @ARI				Inactive				
9/16 IND	4	3	1	0/0	0	0	0	0	9/16 IND				Inactive				
9/23 GB	5	3	2	2/14	0	0	0	0	9/23 GB				Inactive				
10/8 @NO									10/8 @NO								
10/14 CAR									10/14 CAR								
10/21 DAL									10/21 DAL								
10/28 @NYG									10/28 @NYG								
11/4 ATL									11/4 ATL								
11/11 @TB									11/11 @TB								
11/18 HOU									11/18 HOU								
11/22 @DAL									11/22 @DAL								
12/3 @PHI									12/3 @PHI								
12/9 NYG									12/9 NYG								
12/16 @JAX									12/16 @JAX								
12/23 @TEN									12/23 @TEN								
12/30 PHI									12/30 PHI								
TOTALS	10	6	4	0/0	0	0	0	0	TOTALS	0	0	0	0/0	0	0	0	0

			90	Ziggy Hood								98 N	Aatt Ioannidis				
	TOT	SOLO	ASST.	SACKS/YDS	PD	INT.	FR	FF		TOT	SOLO	ASST.	SACKS/YDS	PD	INT.	FR	FF
9/9 @ARI	1	0	1	0/0	0	0	0	0	9/9 @ARI	1	1	0	1/4	0	0	1	1
9/16 IND	2	1	1	0/0	0	0	0	0	9/16 IND	2	2	0	1/2	0	0	0	0
9/23 GB	0	0	0	0/0	0	0	0	0	9/23 GB	2	1	1	1/7	0	0	0	0
10/8 @NO									10/8 @NO								
10/14 CAR									10/14 CAR								
10/21 DAL									10/21 DAL								
10/28 @NYG									10/28 @NYG								
11/4 ATL									11/4 ATL								
11/11 @TB									11/11 @TB								
11/18 HOU									11/18 HOU								
11/22 @DAL									11/22 @DAL								
12/3 @PHI									12/3 @PHI								
12/9 NYG									12/9 NYG								
12/16 @JAX									12/16 @JAX								
12/23 @TEN									12/23 @TEN								
12/30 PHI									12/30 PHI								
TOTALS	3	1	2	0/0	0	0	0	0	TOTALS	5	4	1	3/13	0	0	1	1

			<b>95</b> I	Daron Payne								97	7 Tim Settle				
	TOT	SOLO	ASST.	SACKS/YDS	PD	INT.	FR	FF		TOT	SOLO	ASST.	SACKS/YDS	PD	INT.	FR	FF
9/9 @ARI	3	2	1	0/0	0	0	0	0	9/9 @ARI	0	0	0	0/0	0	0	0	0
9/16 IND	2	1	1	0/0	0	0	0	0	9/16 IND	0	0	0	0/0	0	0	0	0
9/23 GB	5	4	1	1/4	0	0	0	0	9/23 GB	0	0	0	0/0	0	0	0	0
10/8 @NO									10/8 @NO								
10/14 CAR									10/14 CAR								
10/21 DAL									10/21 DAL								
10/28 @NYG									10/28 @NYG								
11/4 ATL									11/4 ATL								
11/11 @TB									11/11 @TB								
11/18 HOU									11/18 HOU								
11/22 @DAL									11/22 @DAL								
12/3 @PHI									12/3 @PHI								
12/9 NYG									12/9 NYG								
12/16 @JAX									12/16 @JAX								
12/23 @TEN									12/23 @TEN								
12/30 PHI									12/30 PHI								
TOTALS	10	7	3	0/0	0	0	0	0	TOTALS	0	0	0	0/0	0	0	0	0

							LIN	NEB/	ACKERS								
-			52 R	yan Anderson								53	Zach Brown				
	TOT	SOLO	ASST.	SACKS/YDS	PD	INT.	FR	FF		TOT	SOLO	ASST.	SACKS/YDS	PD	INT.	FR	FF
9/9 @ARI	1	1	0	1/4.0	0	0	0	0	9/9 @ARI	5	5	0	0/0	0	0	0	0
9/16 IND	0	0	0	0/0	0	0	0	0	9/16 IND	10	4	6	0/0	0	0	0	0
9/23 GB	1	0	1	0/0	0	0	0	0	9/23 GB	6	3	3	0/0	0	0	0	0
10/8 @NO									10/8 @NO								
10/14 CAR									10/14 CAR								
10/21 DAL									10/21 DAL								
10/28 @NYG									10/28 @NYG								
11/4 ATL									11/4 ATL								
11/11 @TB									11/11 @TB								
11/18 HOU									11/18 HOU								
11/22 @DAL									11/22 @DAL								
12/3 @PHI									12/3 @PHI								
12/9 NYG									12/9 NYG								
12/16 @JAX									12/16 @JAX								
12/23 @TEN									12/23 @TEN								
12/30 PHI									12/30 PHI								
TOTALS	2	1	1	1/4.0	0	0	0	0	TOTALS	21	12	9	0/0	0	0	0	0

			54 I	Mason Foster								51 Shau	n Dion Hamilton	1			
	TOT	SOLO	ASST.	SACKS/YDS	PD	INT.	FR	FF		ТОТ	SOLO	ASST.	SACKS/YDS	PD	INT.	FR	FF
9/9 @ARI	5	3	2	0/0	0	0	0	0	9/9 @ARI	0	0	0	0/0	0	0	0	0
9/16 IND	11	8	3	0/0	1	0	0	0	9/16 IND	0	0	0	0/0	0	0	0	0
9/23 GB	10	2	8	0/0	0	0	0	0	9/23 GB	2	2	0	0/0	0	0	0	0
10/8 @NO									10/8 @NO								
10/14 CAR									10/14 CAR								
10/21 DAL									10/21 DAL								
10/28 @NYG									10/28 @NYG								
11/4 ATL									11/4 ATL								
11/11 @TB									11/11 @TB								
11/18 HOU									11/18 HOU								
11/22 @DAL									11/22 @DAL								
12/3 @PHI									12/3 @PHI								
12/9 NYG									12/9 NYG								
12/16 @JAX									12/16 @JAX								
12/23 @TEN									12/23 @TEN								
12/30 PHI									12/30 PHI								
TOTALS	26	13	13	0/0	1	0	0	0	TOTALS	2	2	0	0/0	0	0	0	0

			40 Josh	Harvey-Clemons	5							91 R	yan Kerrigan				
	TOT	SOLO	ASST.	SACKS/YDS	PD	INT.	FR	FF		TOT	SOLO	ASST.	SACKS/YDS	PD	INT.	FR	FF
9/9 @ARI	0	0	0	0/0	1	0	0	0	9/9 @ARI	0	0	0	0/0	0	0	0	0
9/16 IND	0	0	0	0/0	0	0	0	0	9/16 IND	1	0	1	0/0	0	0	0	0
9/23 GB	3	2	1	0/0	0	0	0	0	9/23 GB	1	0	1	0/0	0	0	0	0
10/8 @NO									10/8 @NO								
10/14 CAR									10/14 CAR								
10/21 DAL									10/21 DAL								
10/28 @NYG									10/28 @NYG								
11/4 ATL									11/4 ATL								
11/11 @TB									11/11 @TB								
11/18 HOU									11/18 HOU								
11/22 @DAL									11/22 @DAL								
12/3 @PHI									12/3 @PHI								
12/9 NYG									12/9 NYG								
12/16 @JAX									12/16 @JAX								
12/23 @TEN									12/23 @TEN								
12/30 PHI									12/30 PHI								
TOTALS	3	2	1	0/0	1	0	0	0	TOTALS	2	0	2	0/0	0	0	0	0

							LIN	EBA	CKERS								
			50	Josh Keyes								96 P	ernell McPhee				
	TOT	SOLO	ASST.	SACKS/YDS	PD	INT.	FR	FF		TOT	SOLO	ASST.	SACKS/YDS	PD	INT.	FR	FF
9/9 @ARI				Inactive					9/9 @ARI	1	0	1	0/0	0	0	0	0
9/16 IND			No	ot With Team					9/16 IND	0	0	0	0/0	0	0	0	0
9/23 GB			No	ot With Team					9/23 GB	0	0	0	0/0	0	0	0	0
10/8 @NO									10/8 @NO								
10/14 CAR									10/14 CAR								
10/21 DAL									10/21 DAL								
10/28 @NYG									10/28 @NYG								
11/4 ATL									11/4 ATL								
11/11 @TB									11/11 @TB								
11/18 HOU									11/18 HOU								
11/22 @DAL									11/22 @DAL								
12/3 @PHI									12/3 @PHI								
12/9 NYG									12/9 NYG								
12/16 @JAX									12/16 @JAX								
12/23 @TEN									12/23 @TEN								
12/30 PHI									12/30 PHI								
TOTALS	0	0	0	0/0	0	0	0	0	TOTALS	1	0	1	0/0	0	0	0	0

			94 H	Preston Smith					_			56	5 Zach Vigil				
	TOT	SOLO	ASST.	SACKS/YDS	PD	INT.	FR	FF		TOT	SOLO	ASST.	SACKS/YDS	PD	INT.	FR	FF
9/9 @ARI	0	0	0	0/0	0	0	0	0	9/9 @ARI	3	3	0	0/0	0	0	0	0
9/16 IND	4	2	2	0/0	0	0	0	0	9/16 IND	0	0	0	0/0	0	0	0	0
9/23 GB	7	6	1	0/0	0	0	0	0	9/23 GB	0	0	0	0/0	0	0	0	0
10/8 @NO									10/8 @NO								
10/14 CAR									10/14 CAR								
10/21 DAL									10/21 DAL								
10/28 @NYG									10/28 @NYG								
11/4 ATL									11/4 ATL								
11/11 @TB									11/11 @TB								
11/18 HOU									11/18 HOU								
11/22 @DAL									11/22 @DAL								
12/3 @PHI									12/3 @PHI								
12/9 NYG									12/9 NYG								
12/16 @JAX									12/16 @JAX								
12/23 @TEN									12/23 @TEN								
12/30 PHI									12/30 PHI								
TOTALS	11	8	3	0/0	0	0	0	0	TOTALS	3	3	0	0/0	0	0	0	0

						Ι	DEFE	INSI	VE BACKS								
			39 Ad	lonis Alexander								47 Qu	uinton Dunbar				
	TOT	SOLO	ASST.	SACKS/YDS	PD	INT.	FR	FF		TOT	SOLO	ASST.	SACKS/YDS	PD	INT.	FR	FF
9/9 @ARI				Inactive					9/9 @ARI	5	4	1	0/0	3	1	0	0
9/16 IND				Inactive					9/16 IND	5	5	0	0/0	1	0	0	0
9/23 GB				Inactive					9/23 GB	6	6	0	0/0	0	0	0	0
10/8 @NO									10/8 @NO								
10/14 CAR									10/14 CAR								
10/21 DAL									10/21 DAL								
10/28 @NYG									10/28 @NYG								
11/4 ATL									11/4 ATL								
11/11 @TB									11/11 @TB								
11/18 HOU									11/18 HOU								
11/22 @DAL									11/22 @DAL								
12/3 @PHI									12/3 @PHI								
12/9 NYG									12/9 NYG								
12/16 @JAX									12/16 @JAX								
12/23 @TEN									12/23 @TEN								
12/30 PHI									12/30 PHI								
TOTALS	0	0	0	0/0	0	0	0	0	TOTALS	16	15	1	0/0	4	1	0	0

			22 De	shazor Everett								41 D	anny Johnson				
	TOT	SOLO	ASST.	SACKS/YDS	PD	INT.	FR	FF		TOT	SOLO	ASST.	SACKS/YDS	PD	INT.	FR	FF
9/9 @ARI	0	0	0	0/0	0	0	0	0	9/9 @ARI	1	1	0	0/0	0	0	0	0
9/16 IND	0	0	0	0/0	0	0	0	0	9/16 IND	0	0	0	0/0	0	0	0	0
9/23 GB	1	1	0	0/0	0	0	0	0	9/23 GB	0	0	0	0/0	0	0	0	0
10/8 @NO									10/8 @NO								
10/14 CAR									10/14 CAR								
10/21 DAL									10/21 DAL								
10/28 @NYG									10/28 @NYG								
11/4 ATL									11/4 ATL								
11/11 @TB									11/11 @TB								
11/18 HOU									11/18 HOU								
11/22 @DAL									11/22 @DAL								
12/3 @PHI									12/3 @PHI								1
12/9 NYG									12/9 NYG								
12/16 @JAX									12/16 @JAX								1
12/23 @TEN									12/23 @TEN								
12/30 PHI									12/30 PHI								
TOTALS	1	1	0	0/0	0	0	0	0	TOTALS	1	1	0	0/0	0	0	0	0

			48 I	Kenny Ladler								31 F	abian Moreau				
	ТОТ	SOLO	ASST.	SACKS/YDS	PD	INT.	FR	FF		ТОТ	SOLO	ASST.	SACKS/YDS	PD	INT.	FR	FF
9/9 @ARI			Pr	actice Squad					9/9 @ARI	2	1	1	0/0	0	0	0	0
9/16 IND	0	0	0	0	0	0	0	0	9/16 IND	2	1	1	0/0	0	0	0	0
9/23 GB	1	1	0	0/0	0	0	0	0	9/23 GB	4	3	1	0/0	0	0	0	1
10/8 @NO									10/8 @NO								
10/14 CAR									10/14 CAR								
10/21 DAL									10/21 DAL								
10/28 @NYG									10/28 @NYG								
11/4 ATL									11/4 ATL								
11/11 @TB									11/11 @TB								
11/18 HOU									11/18 HOU								
11/22 @DAL									11/22 @DAL								
12/3 @PHI									12/3 @PHI								
12/9 NYG									12/9 NYG								
12/16 @JAX									12/16 @JAX								
12/23 @TEN									12/23 @TEN								
12/30 PHI									12/30 PHI								
TOTALS	1	1	0	0/0	0	0	0	0	TOTALS	8	5	3	0/0	0	0	0	1

							DEFI	ENSI	VE BACKS								
			35 Mo	ontae Nicholson								24 .	Josh Norman				
	ТОТ	SOLO	ASST.	SACKS/YDS	PD	INT.	FR	FF		ТОТ	SOLO	ASST.	SACKS/YDS	PD	INT.	FR	FF
9/9 @ARI	5	5	0	0/0	0	0	0	0	9/9 @ARI	1	1	0	0/0	0	0	0	0
9/16 IND	6	4	2	0/0	1	0	0	0	9/16 IND	7	4	3	0/0	0	0	0	0
9/23 GB	8	4	4	0/0	0	0	0	0	9/23 GB	7	2	5	0/0	0	0	1	0
10/8 @NO									10/8 @NO								
10/14 CAR									10/14 CAR								
10/21 DAL									10/21 DAL								
10/28 @NYG									10/28 @NYG								
11/4 ATL									11/4 ATL								
11/11 @TB									11/11 @TB								
11/18 HOU									11/18 HOU								
11/22 @DAL									11/22 @DAL								
12/3 @PHI									12/3 @PHI								
12/9 NYG									12/9 NYG								
12/16 @JAX									12/16 @JAX								
12/23 @TEN									12/23 @TEN								
12/30 PHI									12/30 PHI								
TOTALS	19	13	6	0/0	1	0	0	0	TOTALS	15	7	8	0/0	0	0	1	0

			37 (	Greg Stroman					_			36 D	.J. Swearinger				
	TOT	SOLO	ASST.	SACKS/YDS	PD	INT.	FR	FF		TOT	SOLO	ASST.	SACKS/YDS	PD	INT.	FR	FF
9/9 @ARI	0	0	0	0/0	0	0	0	0	9/9 @ARI	5	5	0	0/0	1	0	0	0
9/16 IND	0	0	0	0/0	0	0	0	0	9/16 IND	3	3	0	0/0	2	2	0	0
9/23 GB	0	0	0	0/0	0	0	0	0	9/23 GB	2	2	0	0/0	1	0	0	0
10/8 @NO									10/8 @NO								
10/14 CAR									10/14 CAR								
10/21 DAL									10/21 DAL								
10/28 @NYG									10/28 @NYG								
11/4 ATL									11/4 ATL								
11/11 @TB									11/11 @TB								
11/18 HOU									11/18 HOU								
11/22 @DAL									11/22 @DAL								
12/3 @PHI									12/3 @PHI								
12/9 NYG									12/9 NYG								
12/16 @JAX									12/16 @JAX								
12/23 @TEN									12/23 @TEN								
12/30 PHI									12/30 PHI								
TOTALS	0	0	0	0/0	0	0	0	0	TOTALS	10	10	0	0/0	4	2	0	0

						KICKOFI	F RETURNS						
			25 Chris T	Thompson			_			41 Danny	<b>Johnson</b>		
	NO.	YDS	AVG.	FC	LG	TD		NO.	YDS	AVG.	FC	LG	TD
9/9 @ARI	1	0	0.0	0	0	0	9/9 @ARI	1	24	24.0	0	24	0
9/16 IND	0	0	0.0	0	0	0	9/16 IND	0	0	0.0	0	0	0
9/23 GB	0	0	0.0	0	0	0	9/23 GB	1	15	15.0	0	15	0
10/8 @NO							10/8 @NO						
10/14 CAR							10/14 CAR						
10/21 DAL							10/21 DAL						
10/28 @NYG							10/28 @NYG						
11/4 ATL							11/4 ATL						
11/11 @TB							11/11 @TB						
11/18 HOU							11/18 HOU						
11/22 @DAL							11/22 @DAL						
12/3 @PHI							12/3 @PHI						
12/9 NYG							12/9 NYG						
12/16 @JAX							12/16 @JAX						
12/23 @TEN							12/23 @TEN						
12/30 PHI							12/30 PHI						
TOTALS	1	0	0.0	0	0	0	TOTALS	2	39	19.5	0	24	0

			13 Mauri	ce Harris			_			37 Greg	Stroman		
	NO.	YDS	AVG.	FC	LG	TD		NO.	YDS	AVG.	FC	LG	TD
9/9 @ARI			Inac	ctive			9/9 @ARI	0	0	0	0	0	0
9/16 IND			Inac	ctive			9/16 IND	1	16	16.0	0	16	0
9/23 GB	0	0	0.0	0	0	0	9/23 GB	1	18	18.0	0	18	0
10/8 @NO							10/8 @NO						
10/14 CAR							10/14 CAR						
10/21 DAL							10/21 DAL						
10/28 @NYG							10/28 @NYG						
11/4 ATL							11/4 ATL						
11/11 @TB							11/11 @TB						
11/18 HOU							11/18 HOU						
11/22 @DAL							11/22 @DAL						
12/3 @PHI							12/3 @PHI						
12/9 NYG							12/9 NYG						
12/16 @JAX							12/16 @JAX						
12/23 @TEN							12/23 @TEN						
12/30 PHI							12/30 PHI						
TOTALS	0	0	0	0	0	0	TOTALS	2	34	17.0	0	18	0

KICKOFF RETURNS

						PUNT F	RETURNS						
			13 Mauri	ce Harris			_			14 Trey	y Quinn		
	NO.	YDS	AVG.	FC	LG	TD		NO.	YDS	AVG.	FC	LG	TD
9/9 @ARI			Inac	ctive			9/9 @ARI	2	12	6.0	2	12	0
9/16 IND			Inac	ctive			9/16 IND			Injured	Reserve		
9/23 GB	0	0	0.0	0	0	0	9/23 GB			Injured	Reserve		
10/8 @NO							10/8 @NO						
10/14 CAR							10/14 CAR						
10/21 DAL							10/21 DAL						
10/28 @NYG							10/28 @NYG						
11/4 ATL							11/4 ATL						
11/11 @TB							11/11 @TB						
11/18 HOU							11/18 HOU						
11/22 @DAL							11/22 @DAL						
12/3 @PHI							12/3 @PHI						
12/9 NYG							12/9 NYG						
12/16 @JAX							12/16 @JAX						
12/23 @TEN							12/23 @TEN						
12/30 PHI							12/30 PHI						
TOTALS	0	0	0	0	0	0	TOTALS	2	12	6.0	2	12	0

			37 Greg	Stroman		
	NO.	YDS	AVG.	FC	LG	TD
9/9 @ARI	0	0	0	0	0	0
9/16 IND	1	6	6.0	3	6	0
9/23 GB	1	9	9.0	3	9	0
10/8 @NO						
10/14 CAR						
10/21 DAL						
10/28 @NYG						
11/4 ATL						
11/11 @TB						
11/18 HOU						
11/22 @DAL						
12/3 @PHI						
12/9 NYG						
12/16 @JAX						
12/23 @TEN						
12/30 PHI						
TOTALS	2	15	7.5	6	9	0

- - -

-

													KICK													
												3 Di	ustin 1	Нор	kins											
				U	nder			-29 Yc			-39 Y			49 Y			)+ Y			Tota	Ι	OPPO	NENTS	' KICKOI	FF RET	URNS
	XP	-	XPA	FG	-	FGA	FG	- F	GA	FG	- 1	FGA	FG	-	FGA	FG	-	FGA	FG	-	FGA	NO.	YDS	AVG.	ТВ	TD
9/9 @ARI	3	-	3	0	-	0	0	-	0	1	-	1	0	-	0	0	-	0	1	-	1	0	0	0.0	4	0
9/16 IND	0	-	0	0	-	0	1	-	1	0	-	0	2	-	3	0	-	0	3	-	4	1	19	19.0	3	0
9/23 GB	4	-	4	0	-	0	0	-	0	1	-	1	0	-	0	0	-	0	1	-	1	1	25	25.0	5	0
10/8 @NO		-			-			-			-			-			-									
10/14 CAR		-			-			-			-			-			-									
10/21 DAL		-			-			-			-			-			-									
10/28 @NYG		-			-			-			-			-			-									
11/4 ATL		-			-			-			-			-			-									
11/11 @TB		-			-			-			-			-			-									
11/18 HOU		-			-			-			-			-			-									
11/22 @DAL		-			-			-			-			-			-									
12/3 @PHI		-			-			-			-			-			-									
12/9 NYG		-			-			-			-			-			-									
12/16 @JAX		-			-			-			-			-			-									
12/23 @TEN		-			-			-			-			-			-									
12/30 PHI																										
TOTALS	7	-	7	0	-	0	1	-	1	2	-	2	2	-	3	0	-	0	5	-	6	2	44	22.0	12	0
	1	00.09	%		0.0%	6	1	00.0%		1	00.0%	6	6	6.79	6		0.0%	6		83.3	%					

						PUNTI	NG						
						5 Tress	Way						
				GROSS	NET		INSIDE			OPPONEN	NTS' PUNT	RETURNS	
	NO.	YDS	LG	AVG.	AVG.	ТВ	20	BLK	NO.	YDS	AVG.	FC	TD
9/9 @ARI	4	186	59	46.5	35.5	0	2	0	2	44	22.0	2	0
9/16 IND	5	182	53	36.4	36.4	0	2	0	0	0	0.0	2	0
9/23 GB	5	235	57	47	41.2	0	1	0	4	29	7.3	1	0
10/8 @NO													
10/14 CAR													
10/21 DAL													
10/28 @NYG													
11/4 ATL													
11/11 @TB													
11/18 HOU													
11/22 @DAL													
12/3 @PHI													
12/9 NYG													
12/16 @JAX													
12/23 @TEN													
12/30 PHI													
TOTALS	14	603	59	43.1	37.9	0	5	0	6	73	12.2	5	0

			TAKEAWAYS REDSKINS			
	TAKEAWAY	FORCED BY	REC'D BY/INTERCEPTOR	DOWN-DIST-YD LINE-QT	RT YDS	PTS OFF
9/9 @ARI	Interception	(Sam Bradford)	Quinton Dunbar	2-14-WAS 47-3	-3	3
9/9 @ARI	Fumble	(Matt Ioannidis)	Matt Ioannidis	3-7-WAS 45-4	0	0
9/16 IND	Interception	(Andrew Luck)	D.J. Swearinger Sr.	3-4-WAS-37-2	4	3
9/16 IND	Interception	(Andrew Luck)	D.J. Swearinger Sr.	3-10-IND-22-3	7	3
9/23 GB	Fumble	(Fabian Moreau)	Josh Norman	2-6-GB-46-4	0	3

			OPPONENTS			
	TAKEAWAY	FORCED BY (REDSKIN)	<b>REC'D BY/INTERCEPTOR</b>	DOWN-DIST-YD LINE-QT	RT YDS	PTS OFF
9/9 @ARI	Fumble	Tre Boston (Adrian Peterson)	Tre Boston	3-9-ARI-40-4	0	0
9/16 IND	Fumble	Darius Leonard (Jordan Reed)	Pierre Desir	1-10-IND-29-4	0	0
9/23 GB	Interception	Ha Ha Clinton-Dix (Alex Smith)	Ha Ha Clinton-Dix	1-10-WAS-43-2	1	0

		SCORING DRIVES REDSKINS						
	OBTAINED	SCORING PLAY	PLAYS	YDS	<b>DRIVE TIME</b>	WAS-OPP	QT	REMAINING
9/9 @ARI	Punt	C. Thompson 13 yd. pass from A. Smith (D. Hopkins kick)	11	80	5:53	7-0	2	14:54
9/9 @ARI	Punt	A. Peterson 1 yd. rush (D. Hopkins kick)	11	80	9:06	14-0	2	4:10
9/9 @ARI	Punt	J. Reed 4 yd. pass from A. Smith (D. Hopkins kick)	10	92	3:11	21-0	2	0:08
9/9 @ARI	Interception	D. Hopkins 31 yd. field goal	10	63	4:42	24-0	4	12:13
9/16 IND	Interception	D. Hopkins 49 yd. field goal	5	22	1:57	3-14	2	11:12
9/16 IND	Interception	D. Hopkins 27 yd. field goal	7	20	3:37	6-14	3	5:40
9/16 IND	Punt	D. Hopkins 49 yd. field goal	11	42	6:07	9-14	4	13:28
9/23 GB	Kickoff	P. Richardson 46 yd. pass from A. Smith (D. Hopkins kick)	4	75	2:06	7-0	1	12:54
9/23 GB	Punt	A. Peterson 2 yd. rush (D. Hopkins kick)	10	79	6:04	14-0	1	2:14
9/23 GB	Punt	J. Crowder 9 yd. pass from A. Smith (D. Hopkins kick)	8	98	3:14	21-3	2	4:26
9/23 GB	Kickoff	A. Peterson 2 yd. rush (D. Hopkins kick)	5	74	1:54	28-10	2	0:21
9/23 GB	Fumble	D. Hopkins 35 yd. field goal	8	29	3:25	31-17	4	1:58

Returns of any kind for touchdowns are not included on this chart; they do not count as drives.

		SCORING DRIVES						
		OPPONENTS	DI LYC	175.6	DDU/F STA	WAG ODT	07	DELLASTA
0/0 @ 4.01	OBTAINED Kickoff	SCORING PLAY	PLAYS	YDS	DRIVE TIME	WAS-OPP	QT	REMAINING
9/9 @ARI		D. Johnson 2 yd. rush (Two-Point Conversion FAILS)	13	75	6:26	24-6	4	5:47
9/16 IND	Kickoff	E. Ebron 7 yd. pass from A. Luck (A. Vinatieri kick is GOOD)	11	75	5:35	0-7	1	9:25
9/16 IND	Kickoff	N. Hines 8 yd. run (A. Vinatieri kick is GOOD)	8	38	4:21	3-14	2	6:51
9/16 IND	Kickoff	T. Hilton 3 yd. pass from A. Luck (A. Vinatieri kick is GOOD)	13	75	5:56	9-21	4	7:32
9/23 GB	Kickoff	M. Crosby 41 yd. field goal	9	52	4:22	14-3	2	12:52
9/23 GB	Kickoff	G. Allison 64 yd. pass from A. Rodgers (M. Crosby kick is GOOD	4	76	2:11	21-10	2	2:15
9/23 GB	Kickoff	D. Adams 2 yd. pass from A. Rodgers (M. Crosby kick is GOOD)	15	75	7:02	28-17	3	7:58
	_							
	1						I	
	1						I	
	1						I	
	1						I	
	1						I	
	1						I	
							I	
	1						I	
							I	
	1						I	
	1							
	1						I	
		•				-	-	

								REDS	KINS						
				FIELD	GOAL	PUI	NTS	I	LOST DRIVE	2		DRIVE ENDS			
	Total	TD	FG	Missed	Blk	No.	Blk	Downs	Fumble	Int.	Safety	Half/Game	Pts.	Scoring %	1st Drive
9/9 @ARI	10	3	1	0	0	4	0	0	1	0	0	4/10	24	40.0%	Punt
9/16 IND	11	0	3	1	0	5	0	1	1	0	0	6/11	9	27.3%	Punt
9/23 GB	12	4	1	0	0	5	0	0	0	1	0	6/12	31	41.7%	Touchdown
10/8 @NO															
10/14 CAR															
10/21 DAL															
10/28 @NYG															
11/4 ATL															
11/11 @TB															
11/18 HOU															
11/22 @DAL															
12/3 @PHI															
12/9 NYG															
12/16 @JAX															
12/23 @TEN															
12/30 PHI															
TOTALS	33	7	5	1	0	14	0	1	2	1	0	16/33	64	36.4%	

								OPPO	NENTS						
				FIELD	GOAL	PUI	NTS	I	OST DRIVE	E		DRIVE ENDS			
	Total	TD	FG	Missed	Blk	No.	Blk	Downs	Fumble	Int.	Safety	Half/Game	Pts.	Scoring %	1st Drive
9/9 @ARI	10	1	0	0	0	5	0	1	1	1	0	4/10	6	10.0%	Punt
9/16 IND	12	3	0	0	0	5	0	0	0	2	0	7/12	21	25.0%	Touchdown
9/23 GB	12	2	1	0	0	5	0	1	1	0	0	6/12	17	25.0%	Punt
10/8 @NO															
10/14 CAR															
10/21 DAL															
10/28 @NYG															
11/4 ATL															
11/11 @TB															
11/18 HOU															
11/22 @DAL															
12/3 @PHI															
12/9 NYG															
12/16 @JAX															
12/23 @TEN															
12/30 PHI															
TOTALS	34	6	1	0	0	15	0	2	2	3	0	17/34	44	20.6%	

				OPENIN	G DRIVES				
		REDS	SKINS		_		OPPO	NENTS	
	PLAYS	YDS	TIME	RESULTS		PLAYS	YDS	TIME	RESULTS
9/9 @ARI	8	38	4:47	Punt	9/9 @ARI	7	32	4:26	Punt
9/16 IND	4	31	2:48	Punt	9/16 IND	11	75	5:35	Touchdown
9/23 GB	4	75	2:06	Touchdown	9/23 GB	5	11	2:11	Punt
10/8 @NO					10/8 @NO				
10/14 CAR					10/14 CAR				
10/21 DAL					10/21 DAL				
10/28 @NYG					10/28 @NYG				
11/4 ATL					11/4 ATL				
11/11 @TB					11/11 @TB				
11/18 HOU					11/18 HOU				
11/22 @DAL					11/22 @DAL				
12/3 @PHI					12/3 @PHI				
12/9 NYG					12/9 NYG				
12/16 @JAX					12/16 @JAX				
12/23 @TEN					12/23 @TEN				
12/30 PHI					12/30 PHI				

				IN THE REI	O ZONE				
				REDSK	INS				
	POSS	TD	FG	MISS/BLK FG	INT	FUM	DOWNS	HALF/GAME	AVG. POINTS
9/9 @ARI	4	3	1	0/0	0	0	0	2/4	5.3
9/16 IND	2	0	2	0/0	0	0	0	1/2	3.0
9/23 GB	5	3	1	0/0	0	0	0	3/5	4.2
10/8 @NO									
10/14 CAR									
10/21 DAL									
10/28 @NYG									
11/4 ATL									
11/11 @TB									
11/18 HOU									
11/22 @DAL									
12/3 @PHI									
12/9 NYG									
12/16 @JAX									
12/23 @TEN									
12/30 PHI									
TOTALS	11	6	4	0/0	0	0	0	6/11	4.4

				OPPONE	INTS				
	POSS	TD	FG	MISS/BLK FG	INT	FUM	DOWNS	HALF/GAME	AVG. POINTS
9/9 @ARI	2	1	0	0/0	0	0	1	0/2	4.5
9/16 IND	3	3	0	0/0	0	0	0	2/3	9.0
9/23 GB	2	1	1	0/0	0	0	0	1/2	4.5
10/8 @NO									
10/14 CAR									
10/21 DAL									
10/28 @NYG									
11/4 ATL									
11/11 @TB									
11/18 HOU									
11/22 @DAL									
12/3 @PHI									
12/9 NYG									
12/16 @JAX									
12/23 @TEN									
12/30 PHI									
TOTALS	7	5	1	0/0	0	0	1	3/7	4.5

													31	KD I	DOV	VN I	CEE	ICI	ENC	ĽΥ														
															R	EDS	KIN	IS																
	3	&	1	3	&	2	3	&	3	3	&	4	3	&	5	3	&	6	3	&	7	3	&	8	3	&	9	3	&	10+	CO	NV/	/ATT	%
9/9 @ARI	2	-	2	1	-	1	0	-	0	1	-	2	0	-	0	0	-	1	1	-	1	0	-	1	0	-	1	1	-	4	6	-	13	46.2%
9/16 IND	2	-	3	1	-	1	0	-	0	0	-	2	0	-	2	0	-	1	1	-	1	0	-	0	0	-	0	1	-	5	5	-	15	33.3%
9/23 GB	2	-	2	0	-	0	0	-	0	0	-	0	1	-	2	1	-	2	1	-	1	0	-	0	0	-	1	0	-	3	5	-	11	45.5%
10/8 @NO		-			-			-			-			-			-			-			-			-			-					
10/14 CAR		-			-			-			-			-			-			-			-			-			-					
10/21 DAL		-			-			-			-			-			-			-			-			-			-					
10/28 @NYG		-			-			-			-			-			-			-			-			-			-					
11/4 ATL		-			-			-			-			-			-			-			-			-			-					
11/11 @TB		-			-			-			-			-			-			-			-			-			-					
11/18 HOU		-			-			-			-			-			-			-			-			-			-					
11/22 @DAL		-			-			-			-			-			-			-			-			-			-					
12/3 @PHI		-			-			-			-			-			-			-			-			-			-					
12/9 NYG		-			-			-			-			-			-			-			-			-			-					
12/16 @JAX		-			-			-			-			-			-			-			-			-			-					
12/23 @TEN		-			-			-			-			-			-			-			-			-			-					
12/30 PHI																																		
TOTALS	6	-	7	2	-	2	0	-	0	1	-	4	1	-	4	1	-	4	3	-	3	0	-	1	0	-	2	2	-	12	16	-	39	41.0%
	8	35.79	6	1	00.0	%		0.0		2	25.0%	)	2	5.0%	6	2	5.0%	6	10	00.09	6	(	0.0%		0	0.0%			16.7	%				
		3RD & 1-3								3RD	& 4	1-6								3	RD	& 7+	F											
		8	-	9		8	8.9%	6			3	-	12		2	5.0%	ó				5	-	18			2	7.89	6						

															OP	PO	NEN	ITS																
	3	&	1	3	&	2	3	&	3	3	&	4	3	&	5	3	&	6	3	&	7	3	&	8	3	&	9	3	&	10+	CC	DNV	/ATT	%
9/9 @ARI	0	-	0	0	-	0	0	-	1	1	-	1	0	-	1	0	-	0	0	-	3	0	-	0	0	-	0	0	-	2	1	-	8	12.5%
9/16 IND	4	-	4	2	-	2	2	-	2	0	-	1	0	-	1	0	-	1	0	-	0	0	-	0	0	-	0	1	-	5	9	-	16	56.3%
9/23 GB	1	-	1	0	-	0	1	-	2	0	-	0	1	-	2	0	-	0	1	-	1	1	-	1	0	-	1	1	-	6	6	-	14	42.9%
10/8 @NO		-			-			-			-			-			-			-			-			-			-					
10/14 CAR		-			-			-			-			-			-			-			-			-			-					
10/21 DAL		-			-			-			-			-			-			-			-			-			-					
10/28 @NYG		-			-			-			-			-			-			-			-			-			-					
11/4 ATL		-			-			-			-			-			-			-			-			-			-					
11/11 @TB		-			-			-			-			-			-			-			-			-			-					
11/18 HOU		-			-			-			-			-			-			-			-			-			-					
11/22 @DAL		-			-			-			-			-			-			-			-			-			-					
12/3 @PHI		-			-			-			-			-			-			-			-			-			-					
12/9 NYG		-			-			-			-			-			-			-			-			-			-					
12/16 @JAX		-			-			-			-			-			-			-			-			-			-					
12/23 @TEN		-			-			-			-			-			-			-			-			-			-					
12/30 PHI																																		
TOTALS	5	-	5	2	-	2	3	-	5	1	-	2	1	-	4	0	-	1	1	-	4	1	-	1	0	-	1	2	-	13	16	-	38	42.1%
	1	00.0	%	1	00.0	%	(	50.09	%		50.0%	6	2	25.09	%		0.0%	ò	4	25.0%	6	1	00.0%	6	(	0.0%			15.4	%				
				3R	D &	1-3							3RI	)&	4-6								3	RD	& 7-	+								
		10	-	12		8	3.3%	ó			2	-	7		2	8.6%	6				4	-	19	_	_	2	1.19	%	_					

			GA	ME-BY-GAME INDIVID	UAL HIGHS			
				REDS	SKINS			
		PASSING		RUSI	HING	RECE	IVING	TACKLES
	Yards	Attempts	Completions	Yards	Attempts	Yards	Receptions	Total
9/9 @ARI	A. Smith (255)	A. Smith (30)	A. Smith (21)	A. Peterson (96)	A. Peterson (26)	A. Peterson (70)	C. Thompson (6)	Multiple (5)
9/16 IND	A. Smith (292)	A. Smith (46)	A. Smith (33)	J. Crowder (29)	A. Peterson (11)	C. Thompson (92)	C. Thompson (13)	M. Foster (11)
9/23 GB	A. Smith (220)	A. Smith (20)	A. Smith (12)	A. Peterson (120)	A. Peterson (19)	V. Davis (70)	Multiple (4)	M. Foster (10)
10/8 @NO								
10/14 CAR								
10/21 DAL								
10/28 @NYG								
11/4 ATL								
11/11 @TB								
11/18 HOU								
11/22 @DAL								
12/3 @PHI								
12/9 NYG								
12/16 @JAX								
12/23 @TEN								
12/30 PHI								

				OPPO	NENTS			
		PASSING		RUS	HING	RECE	IVING	TACKLES
	Yards	Attempts	Completions	Yards	Attempts	Yards	Receptions	Total
9/9 @ARI	S. Bradford (153)	S. Bradford (34)	S. Bradford (20)	D. Johnson (37)	D. Johnson (9)	L. Fitzgerald (76)	L. Fitzgerald (7)	Multiple (11)
9/16 IND	A. Luck (179)	A. Luck (31)	A. Luck (21)	J. Wilkins (61)	Multiple (10)	T. Hilton (83)	T. Hilton (7)	D. Leonard (18)
9/23 GB	A. Rodgers (265)	A. Rodgers (44)	A. Rodgers (27)	A. Jones (42)	A. Jones (6)	G. Allison (76)	D. Adams (7)	Multiple (9)
10/8 @NO								
10/14 CAR								
10/21 DAL								
10/28 @NYG								
11/4 ATL								
11/11 @TB								
11/18 HOU								
11/22 @DAL								
12/3 @PHI								
12/9 NYG								
12/16 @JAX								
12/23 @TEN								
12/30 PHI								

				OVE	RALL			
		PASSING		RUS	HING	RECE	IVING	TACKLES
	Yards	Attempts	Completions	Yards	Attempts	Yards	Receptions	Total
9/9 @ARI	A. Smith (255)	S. Bradford (34)	A. Smith (21)	A. Peterson (96)	A. Peterson (26)	L. Fitzgerald (76)	L. Fitzgerald (7)	Multiple (11)
9/16 IND	A. Smith (292)	A. Smith (46)	A. Smith (33)	J. Wilkins (61)	A. Peterson (11)	C. Thompson (92)	C. Thompson (13)	D. Leonard (18)
9/23 GB	A. Rodgers (265)	A. Rodgers (44)	A. Rodgers (27)	A. Peterson (120)	A. Peterson (19)	G. Allison (76)	D. Adams (7)	M. Foster (10)
10/8 @NO								
10/14 CAR								
10/21 DAL								
10/28 @NYG								
11/4 ATL								
11/11 @TB								
11/18 HOU								
11/22 @DAL								
12/3 @PHI								
12/9 NYG								
12/16 @JAX								
12/23 @TEN								
12/30 PHI								

		<b>REGULAR SEASON HIGHS</b>	S/LOWS	
		REDSKINS		OPPONENTS
	HIGH	LOW	HIGH	LOW
Points	31 vs. GB	9 vs. IND	21 vs. IND	6 @ARI
First Downs	30 @ARI	20 vs. IND, GB	19 vs. GB	14 @ARI
Total Offense	429 @ARI	334 vs. IND	340 vs. GB	213 @ARI
Net Yards Rushing	182 @ARI	65 vs. IND	104 vs. IND	68 @ARI
Net Yards Passing	292 vs. IND	220 vs. GB	240 vs. GB	153 @ARI
Offensive Plays	75 @ARI	55 vs. GB	66 vs. GB	51 @ARI
Rushing Attempts	42 @ARI	22 vs. IND	28 vs. IND	15 @ARI
Pass Attempts	46 vs. IND	20 vs. GB	45 vs. GB	31 vs. IND
Pass Completions	33 vs. IND	12 vs. GB	27 vs. GB	20 @ARI
Passes Had Intercepted	1 vs. GB	0 @ARI, vs. IND	2 vs. IND	0 vs. GB
Sacks Allowed	3 @ARI, vs. IND	0 vs. GB	4 vs. GB	1 vs. IND
Fumbles	3 @ARI	0 vs. GB	1 @ARI, vs. GB	0 vs. IND
Fumbles Lost	1 @ARI, vs. IND	0 vs. GB	1 @ARI, vs. GB	0 vs. IND
Total Turnovers	1 vs. Multiple	1 vs. Multiple	2 @ARI, vs. IND	1 vs. GB
Penalties	9 @ARI	6 vs. GB	11 vs. GB	6 vs. IND
Yards Penalized	90 vs. IND	63 @ARI	115 vs. GB	26 vs. IND
Time of Possession	38:08 @ARI	29:05 vs. GB	30:55 vs. GB	21:52 @ARI
Defensive Interceptions	2 vs. IND	0 vs. GB	1 vs. GB	0 @ARI, vs. IND
Total Takeaways	2 @ARI, vs. IND	1 vs. GB	1 vs. Multiple	1 vs. Multiple
Drive (plays)	15 @ARI	2 vs. GB	15 vs. GB	1 vs. IND
Drive (yards)	98 vs. GB	(-2) vs. GB	76 vs. GB	(-2) vs. GB
Third Down Conversions	6 @ARI	5 vs. IND. GB	9 vs. IND	1 @ARI

	REGULAR SEASON INDIVIDUAL	HIGHS
	REDSKINS	OPPONENTS
Yards Rushing	120 by Adrian Peterson vs. GB	61 by Jordan Wilkins vs. IND
Rushing Attempts	26 by Adrian Peterson @ARI	10 by Jordan Wilkins, Marlon Mack vs. IND
Rushing TDs	2 by Adrian Peterson vs. GB	1 by David Johnson @ARI, Nyheim Hines vs. IND
Receptions	13 by Chris Thompson vs. IND	7 by Multiple
Yards Receiving	92 by Chris Thompson vs. IND	83 by T.Y. Hilton vs. IND
Receiving TDs	1 by Multiple	1 by Multiple
Combined Yards (rush/rec)	166 by Adrian Peterson @ARI	83 by T.Y. Hilton vs. IND
All-Purpose Yards (rush/rec/ret)	166 by Adrian Peterson @ARI	89 by Ty Montgomery vs. GB
Yards Passing	292 by Alex Smith vs. IND	265 by Aaron Rodgers vs. GB
Pass Attempts	46 by Alex Smith vs. IND	44 by Aaron Rodgers vs. GB
Pass Completions	33 by Alex Smith vs. IND	27 by Aaron Rodgers vs. GB
TD Passes	2 by Alex Smith @ARI, vs. GB	2 by Andrew Luck vs. IND, Aaron Rodgers vs. GB
Interceptions Thrown	1 by Alex Smith vs. GB	2 by Andrew Luck vs. IND
Longest Run	41 by Adrian Peterson vs. GB	18 by Jordan Wilkins vs. IND
Longest Pass Completion	52 from Alex Smith to Adrian Peterson @ARI	64 from Aaron Rodgers to Geronimo Allison vs. GB
Longest Kickoff Return	24 by Danny Johnson @ARI	25 by Ty Montgomery vs. GB
Longest Punt Return	12 by Trey Quinn @ARI	44 by Christian Kirk @ARI
Longest Interception Return	7 by D.J. Swearinger Sr. vs. IND	1 by Ha Ha Clinton-Dix vs. GB
Longest Punt	59 by Tress Way @ARI	60 by Andy Lee @ARI
Longest Field Goal	49 by Dustin Hopkins vs. IND	41 by Mason Crosby vs. GB
Touchdowns Scored	2 by Adrian Peterson vs. GB	1 by Multiple
Points Scored	12 by Adrian Peterson vs. GB	6 by Multiple

## 20-YARD PLAYS FROM SCRIMMAGE

		20-YARD PLAYS REDSKINS	KOM SCRIMIN	IAGE	OPPONENTS
	YDS			YDS	PLAY
9/9 @ARI	31	Alex Smith pass to Jordan Reed (15 yd. penalty added)	9/9 @ARI	27	Sam Bradford pass to Larry Fitzgerald
9/9 @ARI	23	Alex Smith pass to Chris Thompson	9/9 @ARI	27	Sam Bradford pass to Larry Fitzgerald
9/9 @ARI	22	Alex Smith pass to Jordan Reed	9/16 IND	32	Andrew Luck pass to T.Y. Hilton (15 yd. penalty added)
9/16 IND	34	Alex Smith pass to Paul Richardson Jr.	9/16 IND	22	Andrew Luck pass to T.Y. Hilton
9/16 IND	25	Jamison Crowder end around	9/16 IND	21	Andrew Luck pass to Ryan Grant
9/16 IND	21	Alex Smith pass to Adrian Peterson	9/23 GB	64	Aaron Rodgers pass to Geronimo Allison
9/23 GB	50	Alex Smith pass to Vernon Davis			
9/23 GB	46	Alex Smith pass to Paul Richardson Jr.			
9/23 GB	41	Adrian Peterson run			
9/23 GB	34	Alex Smith pass to Jordan Reed			
9/23 GB	20	Alex Smith pass to Vernon Davis			
	1				
	1				
				_	
	-				
	_				
1	1				
1	1				
1	1				
1	1				
1					

					INSTANT REPLAYS CHALLENGE BY REDSKINS		
	QT	TIME	DOWN	YDS	PLAY	<b>RULING ON THE FIELD</b>	REVIEW RESULT
9/23 GB	3	2:33	4	2	Aaron Rodgers pass to Randall Cobb to WAS 40 for 3 yards	Catch	Reversed

## CHALLENGE BY OPPONENTS

-	QT TIME	DOWN	YDS	PLAY	RULING ON THE FIELD	REVIEW RESULT

	OT	TIME	DOWN	YDS	PLAY	RULING ON THE FIELD	REVIEW RESULT
/16 IND	2	3:59	1	10	Jamison Crowder run, fumble	Fumble	Reversed (down by contact)
/23 GB	2	0:28	2	2	Adrian Peterson left guard for 2 yards, TOUCHDOWN	Touchdown	Upheld
/23 GB	3	8:02	1	2	Aaron Rodgers pass to Davante Adams for 2 yd., TOUCHDOWN	Touchdown	Upheld
/23 GB	4	5:32	2	6	Aaron Rodgers pass to Randall Cobb, fumble	Fumble	Upheld
_							
			_				
				_			

		TEAM TOTALS
Won in Overtime		
By Redskins:	12/26/10	at Jacksonville Jaguars, 20-17 OT (last score at 12:13 by G. Gano 31 yd. FG)
By Opponent:	11/20/11	vs. Dallas Cowboys, 27-24 OT (last score at 5:47 by D. Bailey 39 yd. FG)
Won by Scoring in the	Last Two Min	utes of Regulation
By Redskins:	9/30/12	at Tampa Bay Buccaneers, 24-22 (last score at 0:03 by B. Cundiff 41 yd. FG)
By Opponent:	10/21/12	at New York Giants, 27-23 (last score at 1:13 by Eli Manning 77-yd. pass to Victor Cruz)
		70 Minutes of Regulation
By Redskins:	11/20/11	loss vs. Dallas Cowboys, 27-24 OT (tied game at 24 with 0:14 by D. Stallworth 4 yd. pass from R. Grossman)
By Opponent:	12/6/09	loss vs. New Orleans Saints, 33-30 OT (tied game at 30 with 1:19 by R. Meachem 53 yd. pass from D. Brees)
Shutout		
By Redskins:	9/30/91	vs. Philadelphia Eagles, 23-0
By Opponent:	10/30/11	at Buffalo Bills, 23-0
Held Opponent without	a Touchdow	D
By Redskins:	9/26/11	loss at Dallas Cowboys, 18-16
By Opponent:	11/13/11	loss at Miami Dolphins, 20-9
Game Finished in a Tie		
Redskins Home:	11/23/97	vs. New York Giants, 7-7
Redskins Away:	10/5/69	at San Francisco 49ers, 17-17
Scoreless First Half		
Redskins Home:	10/19/08	win vs. Cleveland Browns, 14-11
Redskins Away:	10/19/00	None since 1970
Won by 20 or More Poi	nts	
By Redskins:	12/13/09	at Oakland Raiders, 34-13
By Opponent:	1/1/12	at Philadelphia Eagles, 34-10
Won After Trailing by		
By Redskins:	10/2/99	vs. Carolina Panthers, 38-36 (trailed 0-21 in 2nd quarter)
By Opponent:	9/12/99	vs. Dallas Cowboys, 41-35 OT (trailed 14-35 in 4th quarter)
Held a 28 or More Poin	t I and	
By Redskins:	10/7/07	win vs. Detroit Lions, 34-3 (33)
By Opponent:	12/5/10	loss at New York Giants, 31-7 (28)
J - 11		
Held a 21 or More Poin	t Lead	
By Redskins:	12/13/09	win at Oakland Raiders, 34-13 (21)
By Opponent:	1/1/12	loss at Philadelphia Eagles, 34-10 (24)
Scored 20 or More Poir	-	
By Redskins:	12/18/05	win vs. Dallas Cowboys, 35-7 (21 points in 2nd quarter)
By Opponent:	11/15/10	loss vs. Philadelphia Eagles, 59-28 (28 points in 1st quarter)
Scored 20 or More Poir	te in a Half	
By Redskins:	10/14/12	win vs. Minnesota Vikings, 38-26 (21 points in 2nd half)
By Opponent:	9/23/12	loss vs. Cincinnati Bengals, 38-31 (24 points in 1st half)
, II		
Touchdowns Scored by	Offense and	Defense
By Redskins:	10/14/12	win vs. Minnesota Vikings, 38-26 (4 offense, 1 defense)
By Opponent:	12/11/11	loss vs. New England Patriots, 34-27 (3 offense, 1 defense)
Touchdowns Scored by		
By Redskins:	12/7/97	win vs. Arizona Cardinals, 38-28 (3 offense, 1 defense, 1 special teams)
By Opponent:	9/5/88	loss at New York Giants, 27-20 (1 offense, 1 defense, 1 special teams)
Safaty Sagrad		
Safety Scored By Redskins:	12/23/07	Kedric Golston vs. Minnesota Vikings (Stopped RB Tony Richardson in end zone)
By Opponent:	12/23/07 10/18/09	Tamba Hali vs. Kansas City Chiefs (Sacked QB Todd Collins in end zone)
2, opponent.	10/10/07	Tanca Tan 19, Manoao Ony Oniolo (Suoned QD 1000 Connio in ona 2010)
Two-Point Conversion		
By Redskins:	11/6/11	John Beck pass to Leonard Hankerson vs. San Francisco 49ers
By Opponent:	10/14/12	Christian Ponder pass to Kyle Rudolph vs. Minnesota Vikings
No Penalties in Game		

æ

TEAM TOTALS

By Redskins:	11/16/03	loss at Carolina Panthers, 20-17	
By Opponent:	11/5/89	loss vs. Dallas Cowboys, 13-3	

## 50 or More Points Scored in a Game

By Redskins:	9/19/99	win at New York Giants, 50-21
By Opponent:	11/15/10	loss vs. Philadelphia Eagles, 59-28

## 40 or More Points Scored in a Game

By Redskins:	9/9/12
By Opponent:	11/15/10

win at New Orleans Saints, 40-32 loss vs. Philadelphia Eagles, 59-28



		TEAM TOTALS
Won in Overtime		
By Redskins:	10/27/14	at Dallas Cowboys, 20-17 OT (last score at 9:43 on 40-yard field goal by Kai Forbath)
By Opponent:	11/19/17	at New Orleans Saints, 34-31 OT (last score at 7:25 on 28-yard field goal by Wil Lutz)
Won by Scoring in the	Last Two Min	nutes of Regulation
By Redskins:	11/5/17	at Seattle Seahawks, 17-14 (last score at :59 on 1-yard touchdown run from Rob Kelley)
By Opponent:	10/2/17	at Kansas City Chiefs, 29-20 (go-ahead score at :04 on 43-yard field goal from Harrison Butker)
Tied Game by Scoring	in the Lost Ty	vo Minutes of Regulation
By Redskins:	10/2/17	loss at Kansas City Chiefs, 29-20 (tied game, 20-20, at :47 on 40-yard field goal by Dustin Hopkins)
By Opponent:	11/19/17	loss at New Orleans Saints, 34-31 OT (tied game at 31 with 1:03 on Alvin Kamara 18-yard touchdown pass from Drew Brees)
<b>GI</b> ( )		
Shutout By Redskins:	9/30/91	vs. Philadelphia Eagles, 23-0
By Opponent:	12/7/14	vs. St. Louis Rams, 24-0
by opponent.	12///11	15. 51. Louis Rains, 21. 6
Held Opponent withou	t a Touchdow	n
By Redskins:	12/17/17	win vs. Arizona Cardinals, 20-15
By Opponent:	9/16/18	loss vs. Indianapolis Colts, 21-9
Game Finished in a Tie	e	
Redskins Home:	11/23/97	vs. New York Giants, 7-7
Redskins Away:	10/30/16	at Cincinnati Bengals, 27-27
Scoreless First Half, Bo	oth Teams	
Redskins Home:	10/19/08	win vs. Cleveland Browns, 14-11
Redskins Away:		None since 1970
Held Opponent Scorele	ee in First Ha	lf and a second s
By Redskins:	9/9/18	win at Arizona Cardinals, 24-6 (led 21-0 at halftime)
By Opponent:	1/1/17	loss vs. New York Giants, 19-10 (trailed 10-0 at halftime)
	• .	
Won by 20 or More Po By Redskins:	ints 12/24/16	at Chicago Bears, 41-21
By Opponent:	12/24/10	at Chicago Bears, 41-21 at Dallas Cowboys, 38-14
by opponent.	11/50/17	
Won After Trailing by		
By Redskins:	10/25/15	vs. Tampa Bay Buccaneers, 31-30 (trailed 24-0 in 2nd quarter)
By Opponent:	9/12/99	vs. Dallas Cowboys, 41-35 OT (trailed 14-35 in 4th quarter)
Held a 28 or More Poin	nt Lead	
By Redskins:	11/15/15	win vs. New Orleans Saints, 47-14 (33)
By Opponent:	11/22/15	loss at Carolina Panthers, 44-16 (28)
Held a 21 or More Poir	nt Lead	
By Redskins:	9/9/18	win at Arizona Cardinals, 24-6 (led 21-0 in the 3rd quarter)
By Opponent:	12/10/17	loss at Los Angeles Chargers, 30-13 (led 30-6 in the 4th quarter)
Scored 20 or More Poi	nts in a Auart	
By Redskins:	9/9/18	win at Arizona Cardinals, 24-6 (21 points in the 2nd quarter)
By Opponent:	11/30/17	loss at Dallas Cowboys, 38-14 (21 points in 4th quarter)
Scored 20 or More Poi		win we Green Day Darland 21 17/20 a single in 1-that
By Redskins: By Opponent:	9/23/18 12/10/17	win vs. Green Bay Packers, 31-17 (28 points in 1st half) loss at Los Angeles Chargers, 30-13 (23 points in 1st half)
Dy opponenti	12,10,11	
Touchdowns Scored by		
By Redskins:	12/10/17	loss at Los Angeles Chargers, 30-13 (1 offense, 1 defense)
By Opponent:	10/29/17	loss vs. Dallas Cowboys, 33-19 (2 offense, 1 defense)
		ense and Special Teams
By Redskins:	12/7/97	win vs. Arizona Cardinals, 38-28 (3 offense, 1 defense, 1 special teams)
By Opponent:	9/5/88	loss at New York Giants, 27-20 (1 offense, 1 defense, 1 special teams)
Safety Scored		
By Redskins:	1/10/16	Preston Smith vs. Green Bay Packers (NFC Wild Card) (Aaron Rodgers sacked in end zone)
By Opponent:	11/5/17	Bobby Wagner at Seattle Seahawks (Kirk Cousins sacked in end zone)
Guassa - IT - D · · ·	·	
Successful Two-Point ( By Redskins:	2000 2010 2010 2010 2010 2010 2010 2010	Kirk Cousing page to Jamison Crowder at Philadelphia Ecolog
By Opponent:	12/26/15 12/24/17	Kirk Cousins pass to Jamison Crowder at Philadelphia Eagles Brock Osweiler pass to C.J. Anderson vs. Denver Broncos
2, Opponent.		

		TEAM TOTALS
No Penalties in Game		
By Redskins:	11/16/03	loss at Carolina Panthers, 20-17
By Opponent:	11/5/89	loss vs. Dallas Cowboys, 13-3
50 or More Points Sco	ored in a Game	
By Redskins:	10/23/05	win vs. San Francisco 49ers, 52-17
By Opponent:	11/15/10	loss vs. Philadelphia Eagles, 59-28
40 or More Points Sco	ored in a Game	
By Redskins:	12/24/16	win at Chicago Bears, 41-21
By Opponent:	11/22/15	loss at Carolina Panthers, 44-16
		OFFENSIVE TOTALS
500 or More Total Net		
By Redskins:	11/24/16	loss at Dallas Cowboys, 31-26 (505; 56 rushing, 449 passing)
By Opponent:	11/19/17	loss at New Orleans Saints, 34-31 OT (535; 160 rushing, 375 passing)
400 or More Total Net		
By Redskins:	9/9/18	win at Arizona Cardinals, 24-6 (429; 182 rushing, 247 passing)
By Opponent:	12/10/17	loss at Los Angeles Chargers, 30-13 (488; 174 rushing, 314 passing)
300 or More Net Yard		
By Redskins:	11/3/85	win at Atlanta Falcons, 44-10 (307)
By Opponent:	11/29/59	loss at New York Giants, 45-14 (351)
200 or More Net Yard	ls Rushing by T	`eam
By Redskins:	9/17/17	win at Los Angeles Rams, 27-20 (229)
By Opponent:	12/31/17	loss at New York Giants, 18-10 (260)
Individual 200-Yard F	Rushing Game	
By Redskins:	12/30/12	Alfred Morris (33-200-3 TDs) vs. Dallas Cowboys
By Opponent:	12/30/06	Tiki Barber (23-234-3 TDs) vs. New York Giants
Individual 150-Yard F	Rushing Game	
By Redskins:	12/30/12	Alfred Morris (33-200-3 TDs) vs. Dallas Cowboys
By Opponent:	12/31/17	Orleans Darkwa (20-154-1 TD) at New York Giants
Individual 100-Yard F	Rushing Game	
By Redskins:	9/23/18	Adrian Peterson (19-120-2 TD) vs. Green Bay Packers
By Opponent:	12/31/17	Orleans Darkwa (20-154-1 TD) at New York Giants
Two 100-Yard Rusher	rs in the Same (	Same
	12/4/05	Clinton Portis (27-136-2 TDs) & Rock Cartwright (9-118) at St. Louis Rams
By Opponent:	11/3/96	Darick Holmes (22-122-3 TDs) & Thurman Thomas (23-107-1 TD) at Buffalo Bills
Consecutive 100-Yard	Rushing Game	es (Same Season)
By Redskins:	11/19/17 -	
Dy ICUSKIIIS.	11/23/17	Samaje Perine (23-117-1 TD) at New Orleans Saints / Samaje Perine (24-100) vs. New York Giants
By Opponent:	12/19/16 - 1/1/17	Jonathan Stewart (25-132) vs. Carolina Panthers / Jordan Howard (18-119) at Chicago Bears / Paul Perkins (21-102) vs. New York Giants
Combined 200 Var J	Duching ber T	Distance
Combined 200-Yard H	12/30/12	263 by Alfred Morris (33-200-3 TDs) & Robert Griffin III (6-63-1 TD) vs. Dallas Cowboys
By Redskins: By Opponent:	12/30/12 12/31/17	243 by Orleans Darkwa (20-154-1 TD) & Wayne Gallman (15-89-) at New York Giants
T. J. J 1 . 4 . 60	Maria	
Individual with 30 or 2		Alfred Marrie (22,200,2 TDa) va Dallas Cavibava
By Redskins: By Opponent:	12/30/12 10/29/17	Alfred Morris (33-200-3 TDs) vs. Dallas Cowboys Ezekiel Elliott (33-150-2 TDs) vs. Dallas Cowboys
	Maria di t	
Individual with 25 or		Advien Paterson (26.06.1) at Avizona Cardinala
By Redskins:	9/9/18 11/20/17	Adrian Peterson (26-96-1) at Arizona Cardinals
By Opponent:	11/30/17	Alfred Morris (27-127-1 TD) at Dallas Cowboys
Rushing Play of 60 or		
By Redskins:	9/17/17	61t by Chris Thompson at Los Angeles Rams
By Opponent:	12/31/17	75t by Orleans Darkwa at New York Giants

By Opponent: 12/31/17 75t by Orleans Darkwa at New York Giants

r More Yards	OFFENSIVE TOTALS
	41 by Adrian Peterson vs. Green Bay Packers
12/31/17	75t by Orleans Darkwa at New York Giants
	Adrian Peterson (19-120-2 TDs) vs. Green Bay Packers
10/29/17	Ezekiel Elliott (33-150-2 TDs) vs. Dallas Cowboys
g by Team	
11/24/16	loss at Dallas Cowboys, 31-26 (449)
1/3/16	win at Dallas Cowboys, 34-23 (412)
g by Team	
11/19/17	loss at New Orleans Saints, 34-31 OT (300)
12/10/17	loss at Los Angeles Chargers, 30-13 (314)
More Pass Atte	emots
	Kirk Cousins (53-41-449-3 TDs) at Dallas Cowboys
12/26/15	Sam Bradford (56-37-380-1 TD-0 INTs) at Philadelphia Eagles
Mono Doca Atte	man to
	-
	Alex Smith (46-33-292-0 TDs-0 INTs) vs. Indianapolis Colts Aaron Rodgers (44-27-265-2 TDs-0 INTs) vs. Green Bay Packers
9/23/18	Aaron Kougers $(44-27-205-271Ds-0/1115)$ vs. Green Day Fackers
	-
	Alex Smith (46-33-292-0 TDs-0 INTs) vs. Indianapolis Colts
12/11/16	Carson Wentz (46-32-314-1 TD-1 INT) at Philadelphia Eagles
More Pass Con	npletions
9/16/18	Alex Smith (46-33-292-0 TDs-0 INTs) vs. Indianapolis Colts
9/23/18	Aaron Rodgers (44-27-265-2 TDs-0 INTs) vs. Green Bay Packers
9/24/18	win vs. Green Bay Packers (20 attempts by Alex Smith)
11/12/17	loss vs. Minnesota Vikings (29 attempts by Case Keenum)
Passing Game	
11/24/16	Kirk Cousins (53-41-449-3 TDs) at Dallas Cowboys
1/3/16	Kellen Moore (48-33-435-3 TDs-2 INTs) at Dallas Cowboys
Passing Game	
-	Kirk Cousins (32-22-322-3 TDs) at New Orleans Saints
12/10/17	Phillip Rivers (31-18-319-2 TDs) at Los Angeles Chargers
	s (Same Season)
	s (Same Season)
d Passing Game	s (Same Season) Kirk Cousins (45-26-327-1 TD-1 INT) vs. Minnesota Vikings; Kirk Cousins (32-22-322-3 TDs) at New Orleans Saints
d Passing Game 11/12/17 -	
d Passing Game 11/12/17 - 11/19/17 11/12/17- 11/19/17	Kirk Cousins (45-26-327-1 TD-1 INT) vs. Minnesota Vikings; Kirk Cousins (32-22-322-3 TDs) at New Orleans Saints Case Keenum (29-21-304-4 TDs-2 INTs) vs. Minnesota Vikings; Drew Brees (41-29-385-2 TDs-1 INT) at New Orleans Saint
d Passing Game 11/12/17 - 11/19/17 11/12/17-	Kirk Cousins (45-26-327-1 TD-1 INT) vs. Minnesota Vikings; Kirk Cousins (32-22-322-3 TDs) at New Orleans Saints Case Keenum (29-21-304-4 TDs-2 INTs) vs. Minnesota Vikings; Drew Brees (41-29-385-2 TDs-1 INT) at New Orleans Saint
d Passing Game 11/12/17 - 11/19/17 11/12/17- 11/19/17 or More Touch	Kirk Cousins (45-26-327-1 TD-1 INT) vs. Minnesota Vikings; Kirk Cousins (32-22-322-3 TDs) at New Orleans Saints Case Keenum (29-21-304-4 TDs-2 INTs) vs. Minnesota Vikings; Drew Brees (41-29-385-2 TDs-1 INT) at New Orleans Saint down Passes
d Passing Game 11/12/17 - 11/19/17 11/12/17- 11/19/17 or More Touch 12/26/15	Kirk Cousins (45-26-327-1 TD-1 INT) vs. Minnesota Vikings; Kirk Cousins (32-22-322-3 TDs) at New Orleans Saints Case Keenum (29-21-304-4 TDs-2 INTs) vs. Minnesota Vikings; Drew Brees (41-29-385-2 TDs-1 INT) at New Orleans Saint down Passes Kirk Cousins (46-31-365-4 TDs) at Philadelphia Eagles Case Keenum (29-21-304-4 TDs-2 INTs) vs. Minnesota Vikings
d Passing Game 11/12/17 - 11/19/17 11/12/17- 11/19/17 or More Touch 12/26/15 11/12/17	Kirk Cousins (45-26-327-1 TD-1 INT) vs. Minnesota Vikings; Kirk Cousins (32-22-322-3 TDs) at New Orleans Saints Case Keenum (29-21-304-4 TDs-2 INTs) vs. Minnesota Vikings; Drew Brees (41-29-385-2 TDs-1 INT) at New Orleans Saint down Passes Kirk Cousins (46-31-365-4 TDs) at Philadelphia Eagles Case Keenum (29-21-304-4 TDs-2 INTs) vs. Minnesota Vikings down Passes
d Passing Game 11/12/17 - 11/19/17 11/12/17- 11/19/17 or More Touch 12/26/15 11/12/17 or More Touch	Kirk Cousins (45-26-327-1 TD-1 INT) vs. Minnesota Vikings; Kirk Cousins (32-22-322-3 TDs) at New Orleans Saints Case Keenum (29-21-304-4 TDs-2 INTs) vs. Minnesota Vikings; Drew Brees (41-29-385-2 TDs-1 INT) at New Orleans Saint down Passes Kirk Cousins (46-31-365-4 TDs) at Philadelphia Eagles Case Keenum (29-21-304-4 TDs-2 INTs) vs. Minnesota Vikings
d Passing Game 11/12/17 - 11/19/17 11/12/17- 11/19/17 or More Touch 12/26/15 11/12/17 or More Touch 11/10/91 11/22/15	Kirk Cousins (45-26-327-1 TD-1 INT) vs. Minnesota Vikings; Kirk Cousins (32-22-322-3 TDs) at New Orleans Saints Case Keenum (29-21-304-4 TDs-2 INTs) vs. Minnesota Vikings; Drew Brees (41-29-385-2 TDs-1 INT) at New Orleans Saint down Passes Kirk Cousins (46-31-365-4 TDs) at Philadelphia Eagles Case Keenum (29-21-304-4 TDs-2 INTs) vs. Minnesota Vikings lown Passes Mark Rypien (31-16-442-6 TDs) vs. Atlanta Falcons Cam Newton (34-21-246-5 TDs) at Carolina Panthers
d Passing Game 11/12/17 - 11/19/17 11/12/17- 11/19/17 or More Touch 12/26/15 11/12/17 or More Touch 11/10/91	Kirk Cousins (45-26-327-1 TD-1 INT) vs. Minnesota Vikings; Kirk Cousins (32-22-322-3 TDs) at New Orleans Saints Case Keenum (29-21-304-4 TDs-2 INTs) vs. Minnesota Vikings; Drew Brees (41-29-385-2 TDs-1 INT) at New Orleans Saint down Passes Kirk Cousins (46-31-365-4 TDs) at Philadelphia Eagles Case Keenum (29-21-304-4 TDs-2 INTs) vs. Minnesota Vikings lown Passes Mark Rypien (31-16-442-6 TDs) vs. Atlanta Falcons Cam Newton (34-21-246-5 TDs) at Carolina Panthers
	9/24/18 12/31/17 or More Rushin 9/23/18 10/29/17 ng by Team 11/24/16 1/3/16 ng by Team 11/19/17 12/10/17 r More Pass Atto 11/24/16 12/26/15 r More Pass Atto 9/16/18 9/23/18 r More Pass Con 9/16/18 12/11/16 r More Pass Con 9/16/18 9/23/18 r More Pass Con 9/16/18 9/23/18

## Individual 200-Yard Receiving Game

By Redskins:	10/21/01	Rod Gardner (6-208-1 TD) vs. Carolina Panthers
By Opponent:	11/16/14	Mike Evans (7-209-2 TDs) vs. Tampa Bay Buccaneers

## 2018 WASHINGTON REDSKINS STATISTICS (THE LAST TIME) OFFENSIVE TOTALS

-		OFFENSIVE TOTALS
Individual 150-Yard R		
By Redskins: By Opponent:	9/24/17 11/12/17	Chris Thompson (6-150-1 TD) vs. Oakland Raiders Adam Thielen (8-166-1 TD) vs. Minnesota Vikings
By Opponent.	11/12/17	Addit Theor (6-100-1 1D) vs. Minesota vikings
Individual 100-Yard R	eceiving Game	
By Redskins:	11/23/17	Jamison Crowder (7-141-1 TD) vs. New York Giants
By Opponent:	12/10/17	Tyrell Williams (4-132-TD) & Keenan Allen (6-111) at Los Angeles Chargers
Two 100-Yard Receive	na in tha Sama (	Come
By Redskins:	11/20/16	Pierre Garçon (6-116-1 TD) & Jamison Crowder (3-102-1 TD) vs. Green Bay Packers
By Opponent:	12/10/17	Tyrell Williams (4-132-TD) & Keenan Allen (6-111) at Los Angeles Chargers
Consecutive 100-Yard	-	es (Same Season) DeSean Jackson (3-102-1 TD) at Philadelphia Eagles; DeSean Jackson (7-111) vs. Carolina Panthers; DeSean Jackson (5-114) at
By Redskins:	12/11/16 - 12/24/16	Chicago Bears
By Oppopant:	11/5/17-	-
By Opponent:	11/12/17	Doug Baldwin (7-108-1 TD) at Seattle Seahawks; Adam Thielen (8-166-1 TD) vs. Minnesota Vikings
Pass Play of 80 or Mor	e Vards	
By Redskins:	12/11/16	80t by Kirk Cousins to DeSean Jackson at Philadelphia Eagles
By Opponent:	11/22/12	85t by Tony Romo to Dez Bryant at Dallas Cowboys
× 11		
Pass Play of 60 or Mor		
By Redskins:	10/2/17	69 by Kirk Cousins to Vernon Davis at Kansas City Chiefs
By Opponent:	9/23/18	64t by Aaron Rodgers to Geronimo Allison vs. Green Bay Packers
Pass Play of 40 or Mor	e Yards	
By Redskins:	9/23/18	46t by Alex Smith to Paul Richardson Jr. vs. Green Bay Packers
By Opponent:	9/23/18	64t by Aaron Rodgers to Geronimo Allison vs. Green Bay Packers
Individual with Four o	r More Touchd	own Receptions
By Redskins:		Never
By Opponent:	11/18/07	Terrell Owens (8-173-4 TDs) at Dallas Cowboys
Individual with Three	or More Touch	down Receptions
By Redskins:	10/1/06	Santana Moss (4-138-3 TDs) vs. Jacksonville Jaguars
By Opponent:	12/14/14	Odell Beckham Jr. (12-143-3 TDs) at New York Giants
Lad Team in Both Rus	hing and Receiv	ring Yards in the Same Game
By Redskins:	9/9/18	Adrian Peterson (26-96 rushing, 2-70 receiving) at Arizona Cardinals
By Opponent:	12/4/16	David Johnson (18-84 rushing, 9-91 receiving) at Arizona Cardinals
100 17 18		
100-Yard Rusher & 10		
By Redskins: By Opponent:	11/23/17 12/24/16	Samaje Perine (24-100) & Jamison Crowder (7-141-1 TD) vs. New York Giants Jordan Howard (18-119) & Cameron Meredith (9-135-1 TD) at Chicago Bears
2, opponent.	12/2 f/ 10	
100-Yard Rusher, 100-	Yard Receiver	& 300-Yard Passer in the Same Game
By Redskins:	11/20/16	Kirk Cousins (30-21-375-3 TDs) Rob Kelley (24-137-3 TDs) Pierre Garçon (6-116-1 TD) Jamison Crowder (3-102-1 TD) vs. Green Bay Packers
By Opponent:	12/24/16	Jordan Howard (18-119) Cameron Meredith (9-135-1 TD) Matt Barkley (40-24-323-2 TDs-5 INTs) at Chicago Bears
Бу Орронени.	12/24/10	Jordan Howard (10-117) Cameron Informul (2-155-1 1D) Matt Darkiey (40-24-525-2 1D8-5 IN18) at Cliffago Deals
	-	Touchdown and One Receiving Touchdown in the Same Game
By Redskins:	12/24/16	Chris Thompson (3-20-1 TD rushing, 1-17-1 TD receiving) at Chicago Bears
By Opponent:	9/17/17	Todd Gurley II (16-88-1 TD rushing, 3-48-1 TD receiving) at Los Angeles Rams
Individual with at Leas	t One Rushing	Touchdown and One Touchdown Pass in the Same Game
By Redskins:	11/12/17	Kirk Cousins (45-26-327-1 TD- 1 INT passing; 4-5-2 TDs rushing) vs. Minnesota Vikings
By Opponent:	10/2/17	Alex Smith (37-27-293-1 TD passing, 7-56-1 TD rushing) at Kansas City Chiefs
No Turnovers		
By Redskins:	11/19/17	loss at New Orleans Saints, 34-31 OT
By Opponent:	11/30/17	loss at Dallas Cowboys, 38-14
Touchdown Scored on	First Drive	
By Redskins:	9/23/18	win vs. Green Bay Packers, 31-17 (4 plays, 75 yards, 2:06 / Paul Richardson Jr. 46 yd. pass from Alex Smith)
By Opponent:	9/16/18	loss vs. Indianapolis Colts, 21-9 (11 plays, 75 yards, 5:35 / Eric Ebron 7 yd. pass from Andrew Luck)

## 2018 WASHINGTON REDSKINS STATISTICS (THE LAST TIME) DEFENSIVE TOTALS

# Held Opponent Under 200 Net Yards of Total Offense By Redskins: 11/23/17 win vs. New York Giants, 20-10 (170; 84 rushing, 86 passing)

By Redskins:	11/23/17	win vs. New York Giants, 20-10 (170; 84 rusning, 86 passing)
By Opponent:	12/31/17	loss at New York Giants, 18-10 (197; 61 rushing, 136 passing)

#### Held Opponent Under 300 Net Yards of Total Offense

By Redskins:	9/16/18	loss vs. Indianapolis Colts, 21-9 (281; 104 rushing, 177 passing)
By Opponent:	12/31/17	loss at New York Giants, 18-10 (197; 61 rushing, 136 passing)

## Held Opponent Under 50 Yards Rushing

By Redskins:	9/24/17	win vs. Oakland Raiders, 27-10 (32)
By Opponent:	12/17/17	win vs. Arizona Cardinals, 20-15 (31)

#### Held Opponent Under 75 Yards Rushing

By Redskins:	9/9/18	win at Arizona Cardinals, 24-6 (68)
By Opponent:	9/16/18	loss vs. Indianapolis Colts, 21-9 (65)

#### Held Opponent Under 100 Yards Rushing

By Redskins:	9/9/18	win at Arizona Cardinals, 24-6 (68)
By Opponent:	9/16/18	loss vs. Indianapolis Colts, 21-9 (65)

#### Held Opponent Under 100 Net Yards Passing

By Redskins:	11/30/17	loss at Dallas Cowboys, 38-14 (93)
By Opponent:	11/23/14	loss at San Francisco 49ers, 17-13 (77)

## Held Opponent Under 150 Net Yards Passing

By Redskins:	9/9/18	win at Arizona Cardinals, 24-6 (145)
By Opponent:	12/10/17	loss at Los Angeles Chargers, 30-13 (136)

#### Interception Return for a Touchdown

By Redskins:	12/10/17	Bashaud Breeland at Los Angeles Chargers (96 yards)
By Opponent:	11/23/17	Janoris Jenkins vs. New York Giants (53 yards)

#### Individual with Three or More Interceptions

By Redskins:	10/24/10	DeAngelo Hall at Chicago Bears (4)
By Opponent:	10/16/11	Kurt Coleman vs. Philadelphia Eagles (3)

#### Individual with Two or More Interceptions

By Redskins:	9/16/18	D.J. Swearinger vs. Indianapolis Colts (2)
By Opponent:	12/31/17	Kelvin Sheppard at New York Giants (2)

#### Seven or More Sacks by Team

By Redskins:	9/14/14	win vs. Jacksonville Jaguars, 41-10 (10)
By Opponent:	12/14/14	loss at New York Giants, 24-13 (7)

#### Six or More Sacks by Team

By Redskins:	9/14/14	win vs. Jacksonville Jaguars, 41-10 (10)
By Opponent:	11/23/17	win vs. New York Giants (6)

## Five or More Sacks by Team

 By Redskins:
 12/17/17
 win

 By Opponent:
 11/23/17
 win

win vs. Arizona Cardinals, 20-15 (5) win vs. New York Giants (6)

**Individual with Four or More Sacks** By Redskins: 9/14/14

 By Redskins:
 9/14/14
 Ryan Kerrigan vs. Jacksonville Jaguars (4)

 By Opponent:
 12/1/13
 Justin Tuck vs. New York Giants (4)

## Individual with Three or More Sacks

By Redskins:12/26/15Preston Smith at Philadelphia Eagles (3)By Opponent:12/1/13Justin Tuck vs. New York Giants (4)

Individual with Two or More Sacks By Redskins: 9/23/18

By Opponent: 11/30/17

Fumble Returned for Touchdown

 By Redskins:
 12/26/15

 By Opponent:
 10/2/17

DeAngelo Hall at Philadelphia Eagles (17 yards) Justin Houston at Kansas City Chiefs (13 yards)

Jonathan Allen vs. Green Bay Packers (2)

DeMarcus Lawrence at Dallas Cowboys (2)

		SPECIAL TEAMS TOTALS
Kickoff Return for a		
By Redskins:	11/22/15	Andre Roberts at Carolina Panthers (99 yards)
By Opponent:	10/16/16	Wendell Smallwood vs. Philadelphia Eagles (86 yards)
Punt Return for a T	anahdarra	
		Laurian Canadan at Daltiman Davan (85 and)
By Redskins:	10/9/16	Jamison Crowder at Baltimore Ravens (85 yards)
By Opponent:	11/30/17	Ryan Switzer at Dallas Cowboys (83 yards)
Blocked Punt		
By Redskins:	10/18/15	Jeron Johnson at New York Jets
By Opponent:	9/24/15	Rashad Jennings at New York Giants
Missed Extra Point A By Redskins:	-	Niel Dose at Los Angeles Chargers (hit left unricht)
By Opponent:	12/10/17 12/31/17	Nick Rose at Los Angeles Chargers (hit left upright) Aldrick Rosas at New York Giants (blocked by Anthony Lanier II)
By Opponent.	12/31/17	Alunck Rosas at New Tork Grants (blocked by Anniony Lamer II)
Blocked Field Goal	Attempt	
By Redskins:	12/24/16	Preston Smith at Chicago Bears
By Opponent:	10/29/17	Tyrone Crawford vs. Dallas Cowboys
Blocked Field Goal 1		
By Redskins:	9/24/72 1/8/00	Mike Bass vs. St. Louis Cardinals (32 yards)
By Opponent:	1/8/00	Ron Rice vs. Detroit Lions (94 yards)
Individual with Five	or More Field G	oals
By Redskins:	9/25/16	Dustin Hopkins at New York Giants (5)
By Opponent:	12/17/17	Phil Dawson vs. Arizona Cardinals (5)
Individual with Fou		
By Redskins:	11/13/16	Dustin Hopkins vs. Minnesota Vikings (4)
By Opponent:	12/17/17	Phil Dawson vs. Arizona Cardinals (5)
Individual with Thre	ee or More Field	Goals
By Redskins:	9/16/18	Dustin Hopkins vs. Indianapolis Colts (3)
By Opponent:	12/17/17	Phil Dawson vs. Arizona Cardinals (5)
5 - 11		
Individual with 70-y	ard or More Pur	ıt
By Redskins:	9/25/14	Tress Way vs. New York Giants (77 yards)
By Opponent:	11/17/13	Donnie Jones at Philadelphia Eagles (70 yards)
	1 1 <b>7</b> D	
Individual with 60-y		
By Redskins:	12/24/17	Tress Way vs. Denver Broncos (64 yards)
By Opponent:	9/9/18	Andy Lee at Arizona Cardinals (60 yards)
Individual with 50-y	ard or More Fiel	d Goal
By Redskins:	11/12/17	Nick Rose vs. Minnesota Vikings (55 yards)
By Opponent:	11/19/17	Wil Lutz at New Orleans Saints (52 yards)
D l. 4. D l. 17! . l (	6 D . 4	
Back to Back Kickof By Redskins:	9/23/73	Herb Mul-Key at St. Louis Cardinals (97 yards)
By Opponent:	9/23/73	Don Shy at St. Louis Cardinals (97 yards)
By Opponent.	)/23/13	Don Sity at St. Louis Cardinais (77 yards)
Blocked Punt, Retur	ned for Touchdo	wn
By Redskins:	10/18/15	Rashad Ross at New York Jets (recovery in end zone)
By Opponent:	9/7/14	Alfred Blue at Houston (5 yards)
Successful Onside K	iol	
By Redskins:	10/25/15	vs. Tampa Bay Buccaneers (kicked by Dustin Hopkins, recovered by Trenton Robinson)
By Opponent:	11/8/15	at New England Patriots (kicked by Stephen Gostkowski, recovered by Jonathan Freeny)
by opponent.	11/0/15	at new England Fattors (kleked by Stephen Cosikowski, recovered by Johanian Freeny)
No Punts		
By Redskins:	11/5/00	loss at Arizona Cardinals, 16-15
By Opponent:	9/30/62	win vs. St. Louis Cardinals, 24-14
Successful Fake Pun	.t	
By Redskins:	11/19/17	Niles Paul five-yard run at New Orleans
By Opponent:	9/17/17	Johnny Hekker 28-yard pass to Josh Reynolds at Los Angeles Rams
2, opponent.	2111111	commentation and pass to soon regions at Los Angeles Rams
Successful Fake Fiel	d Goal	
By Redskins:	11/15/09	Hunter Smith 35-yard pass to Mike Sellers vs. Denver Broncos
By Opponent:	10/6/14	Jon Ryan five-yard run vs. Seattle Seahawks
		· · ·

# **GAME SUMMARIES**

# GAME SUMMARIES

## Sept. 9, 2018

## GAME 1

State Farm Stadium (Glendale, Ariz.)

#### **REDSKINS 24, CARDINALS 6**

**GLENDALE, Ariz.** - Alex Smith looked like his old self. So did Adrian Peterson. When the 34-year-old Smith wasn't carving up the Arizona defense, the 33-year-old Peterson was running through it. The result was a 24-6 Washington victory on Sunday, coach Jay Gruden's first win in a season opener in five tries, and it was even more dominant than the final score would indicate.

Smith and Peterson were playing their first game as Redskins and the two veterans made an impact from the start. Smith, acquired from Kansas City in the offseason to replace Kirk Cousins, completed 21 of 30 passes without an interception and had TD throws of 13 yards to Chris Thompson and 4 yards to Jordan Reed. Peterson rushed for 96 yards on 26 carries, including a 1-yard touchdown run.

Peterson, who played for Arizona a year ago and signed with Washington as a free agent on Aug. 20, finished his day with a 52-yard reception, but fumbled at the end of the play. The Redskins outgained the Cardinals 429-213 and had 30 first downs to Arizona's 14 and it was even more one-sided before the Cardinals showed some life late in the game. Washington rushed for 182 yards to Arizona's 68.

Arizona avoided a shutout when David Johnson ran 2 yards for a touchdown with 5:47 to play. Johnson, who signed a three-year, \$39 million contract extension with Arizona on Saturday night with \$30 million guaranteed, carried nine times for 37 yards and caught five passes for 30 yards. Sam Bradford, in his debut as Cardinals quarterback, was 20 of 34 for 153 yards and was intercepted once. The Redskins manhandled the Arizona defense in a dominant first half to lead 21-0 at the break. And the Arizona team under the new coaching regime was booed roundly as it left the field.

The statistics were stunningly one-sided through the first two quarters: 261 yards for the Redskins to 36 yards for the Cardinals. Smith completed 17 of 20 passes for 171 yards and two touchdowns. Bradford, meanwhile, was 3 of 7 for 11 yards. Washington had the ball for 22 minutes, 57 seconds to the Cardinals' 7:03. Arizona got two first downs on its first possession and went three-and-out the only other two times it had the ball in the first half.

Washington, meanwhile, had touchdown drives of 80, 73 and 92 yards behind a powerful rushing game and the efficient management of Smith. The first scoring drive went 80 yards in 11 plays, Smith went 13 yards to Thompson on the first play of the second quarter for the score.

After Arizona's first three-and-out, Washington used up 9:06 in a 15-play, 73-yard drive, Peterson plowing in from the 1-yard line to make it 14-0. The Cardinals went nowhere again and the Redskins took advantage of their last chance of the half. Smith completed 7 of 7 passes for 77 yards in a 10-play, 92-yard drive. Smith threw 4 yards to Reed for the touchdown and it was 21-0 with 8 seconds left in the half.

TEAM	<b>QTR</b>	TIME	SCORING PLAY	DRIVE	PHI	WAS
WAS	2	14:54	C.Thompson 13 yd. pass from A.Smith (D.Hopkins kick)	11-80, 5:53	7	0
WAS	2	4:10	A.Peterson 1 yd. run (D.Hopkins kick)	15-73, 9:06	14	0
WAS	2	0:08	J.Reed 4 yd. pass from A.Smith (D.Hopkins kick)	10-92, 3:11	21	0
WAS	4	12:13	D.Hopkins 31 yd. Field Goal	10-63, 4:42	24	0
ARI	4	5:47	D.Johnson 2 yd. run (pass failed)	13-75, 6:26	24	6

#### PASSING

WAS: A. Smith 21-30 255, 2 TD ARI: S. Bradford 20-34 153, 1 INT

## RUSHING

WAS: A. Peterson 26-96, 1 TD, C.Thompson 5-65, A. Smith 8-14, R. Kelley 3-7 ARI: D. Johnson 9-37 1 TD, C. Edmonds 4-24, S. Bradford 2-7

## RECEIVING

WAS: C.Thompson 6-63, 1 TD, J. Reed 4-48, 1 TD, P. Richardson 4-22, J. Crowder 3-32, A. Peterson 2-70, J. Doctson 1-11, V. Davis 1-9 ARI: L. Fitzgerland 7-76, D. Johnson 5-30, C. Edmonds 4-24, R. Seals-Jones 3-19, C. Kirk 1-4, C. Williams 0-0

## PUNT RETURNS

WAS: T. Quinn 2-12 ARI: C. Kirk 2-44

#### KICKOFF RETURNS

WAS: D. Johnson 1-24 ARI: None

## SACKS

WAS: R. Anderson 1-4, M. Ioannidis 1-4 ARI: R. Nkemdiche 1-1, C. Jones 1-7, P. Peterson 1-0

## INTERCEPTIONS

WAS: Q. Dunbar 1-0 ARI: None Sept. 16, 2018

#### GAME 2

## FedExField (Landover, Md.)

## **COLTS 21, REDSKINS 9**

LANDOVER, Md. -- Andrew Luck could recall a critical error the Indianapolis Colts made on almost every possession, some he made.

When it mattered most, he was almost perfect. Luck shook off two interceptions and capped a methodical drive with his second touchdown of the game to help the Colts beat the Washington Redskins 21-9 Sunday and pick up their first victory of the season.

Luck was 21 of 31 for 179 yards and had a TD pass in a 25th consecutive game, the longest active streak in the NFL. He was 7 of 8 for 62 yards on a 13-play, 75-yard drive that culminated in a Luck-to-T.Y. Hilton score that put Indianapolis (1-1) up 21-9 early in the fourth quarter.

"When we needed to, we put a drive together and got points," Luck said. "On the longer drive where we ended up with a touchdown, everybody, we all just did our jobs and we did them well."

Executing first-year coach Frank Reich's creative play-calling scheme, Luck also found Eric Ebron for a touchdown on the game's opening drive. The balanced offensive attack with 27 rushing and 31 passing attempts kept the Redskins' defense off balance and allowed Luck to pick apart a secondary that struggled in coverage and tackling.

The Colts avoided starting 0-2 for the first time since 2013.

"We felt like we let one slip last week," Hilton said. "In the third quarter we kind of went back to our ways and then we picked it up in the fourth quarter and got it going."

After putting up a Week 1-best 182 rushing yards, the Redskins (1-1) put up just 65 yards on 22 carries. Adrian Peterson was limited to 20 yards on 11 carries, and receiver Jamison Crowder was actually Washington's leading rusher with 29 yards on two sweep plays.

Dropped balls and shoddy offensive line play hampered QB Alex Smith on a day he was 33 of 46 for 292 yards.

"Our running game suffered and we were pretty much one-dimensional," coach Jay Gruden said. "We didn't have a very good run plan. ... Didn't give (Peterson) any good looks.

TEAM	<b>QTR</b>	TIME	SCORING PLAY	DRIVE	IND	WAS
IND	1	9:25	E.Ebron 7 yd. pass from A.Luck (A.Vinatieri kick)	(11-75, 5:35)	7	0
WAS	2	11:12	D.Hopkins 49 yd. Field Goal	(5-27, 1:57)	7	3
IND	2	6:51	N.Hines 8 yd. run (A.Vinatieri kick)	(8-75, 4:21)	14	3
WAS	3	5:40	D.Hopkins 27 yd. Field Goal	[7-20, 3:37]	14	6
WAS	4	13:28	D.Hopkins 49 yd. Field Goal	(11-42, 6:07)	14	9
IND	4	7:32	T.Hilton 3 yd. pass from A.Luck (A.Vinatieri kick)	(13-75, 5:56)	21	9

## PASSING

WAS: A. Smith 33-46, 292 IND: A. Luck 21-31, 179, 2 TD, 2 INT

## RUSHING

WAS: J. Crowder 2-29, A. Peterson 11-20, A. Smith 4-14, C. Thompson 4-1, R. Kelley 1-1 IND: J. Wilkins 10-61, M. Mack 10-34, N. Hines 4-7 1 TD, A Luck 4-2

#### RECEIVING

WAS: C.Thompson 13-92, J. Reed 6-55, P. Richardson 4-63, J. Doctson 4-37, A. Peterson 3-30, J. Crowder 2-8, V. Davis 1-7 IND: T. Hilton 7-83 1 TD, E. Ebron 3-26 1 TD, C. Rogers 3-17, R. Grant 2-30, J. Doyle 2-20, J. Wilkins 2-3. M. Mack 1-2,

#### PUNT RETURNS

WAS: G. Stroman 1-6 IND: None

## KICKOFF RETURNS

WAS: G. Stroman 1-16 IND: Z. Pascal 1-19

## SACKS

WAS: M. Ioannidis 1-2 IND: D. Leonard, 1-10, J. Sheard 1-7, J. Ward 1-6

## INTERCEPTIONS

WAS: D. Swearinger 2-11 IND: None

# GAME SUMMARIES

Sept. 23, 2018

## GAME 3

FedExField (Landover, Md.)

## **REDSKINS 31, PACKERS 17**

LANDOVER, Md. -- Adrian Peterson ran for 120 yards and a pair of 2-yard scores, Alex Smith threw two touchdown passes -- all in the first half Sunday -- and the Washington Redskins held on for a 31-17 victory over a gimpy Aaron Rodgers and the Green Bay Packers, who again had complaints about a roughing-the-passer penalty on Clay Matthews.

On a rainy afternoon, the Redskins (2-1) moved out to leads of 14-0 and, at halftime, 28-10, by putting together TD drives of 74, 75, 79 and 98 yards. Smith connected for TDs of 46 yards to Paul Richardson on the game's fourth play and of 9 to Jamison Crowder in the second quarter.

Peterson, who ran 19 times Sunday, raised his career total to 102 rushing touchdowns, breaking a tie at 100 with Marshall Faulk and Shaun Alexander and moving him alone into seventh place in NFL history behind Emmitt Smith's record of 164. This was Peterson's 52nd game with at least 100 yards on the ground, and first since Nov. 5, 2017, for Arizona against San Francisco.

Playing with a bulky brace on his left knee, which he hurt in Week 1, Rodgers hobbled and limped around, and couldn't do enough to get the Packers (1-1-1) back into the game. He finished 27 for 44 for 265 yards with two TDs -- of 64 yards to Geronimo Allison and 2 yards to Davante Adams -- and was sacked four times.

But Green Bay's receivers had problems with drops, plus Randall Cobb was stripped of the ball by Fabian Moreau -- Josh Norman recovered the fumble -- after a completion with about 5 1/2 minutes remaining in the fourth quarter.

In the third, Packers linebacker Matthews was flagged for roughing Smith -- and there are sure to be more questions about what constitutes a penalty on such plays. Matthews broke in alone on Smith, wrapped him and brought him down. Matthews immediately put his arms up and slapped himself in the helmet as the flag was thrown.

Packers coach Mike McCarthy threw down a play-calling sheet and argued with two officials about the call, even chasing one along the sideline as he backpedaled away.

On Sunday, Smith went 12 for 20 for 220 yards. He also had his streak of 156 consecutive passes without an interception, the longest active run in the NFL, end in the second quarter. Safety Ha Ha Clinton-Dix made the pick when tight end Jordan Reed went one way and Smith threw another.

TEAM	<b>QTR</b>	TIME	SCORING PLAY	DRIVE	GB	WAS
WAS	1	12:54	P.Richardson 46 yd. pass from A.Smith (D.Hopkins kick)	(4-75, 2:06)	0	7
WAS	1	2:14	A.Peterson 2 yd. run (D.Hopkins kick)	(10-79, 6:04)	0	14
GB	2	12:52	M.Crosby 41 yd. Field Goal	(9-52, 4:22)	3	14
WAS	2	4:26	J.Crowder 9 yd. pass from A.Smith (D.Hopkins kick)	[8-98, 3:14]	3	21
GB	2	2:15	G.Allison 64 yd. pass from A.Rodgers (M.Crosby kick)	(4-76, 2:11)	10	21
WAS	2	0:21	A.Peterson 2 yd. run (D.Hopkins kick)	[5-74, 1:54]	10	28
GB	3	7:58	D.Adams 2 yd. pass from A.Rodgers (M.Crosby kick)	(15-75, 7:02)	17	28
WAS	4	1:58	D.Hopkins 35 yd. Field Goal	(8-29, 3:25)	17	31

## PASSING

WAS: A. Smith 12-20 220, 2 TD GB: A. Rodgers 27-44, 265, 2 TD, J. Scott 0-1 0

## RUSHING

WAS: A. Peterson 19-120, 2 TD, A. Smith 7-20, C. Thompson 6-17, J. Crowder 1-6, K. Bibbs 2-3 GB: A. Jones 6-42, J. Williams 5-29, T. Montgomery 4-16, A. Rodgers 2-13

## RECEIVING

WAS: J. Reed 4-65, J. Crowder 4-39, 1 TD, V. Davis 2-70, P. Richardson Jr. 1-46, 1 TD, C. Thompson 1-0 GB: D. Adams 7-52, 1 TD, T. Montgomery 6-49, J. Graham 5-45, R. Cobb 4-22, G. Allison 2-76, 1 TD, J. Williams 2-16, A. Jones 1-5

## PUNT RETURNS

WAS: G. Stroman 1-9 GB: R. Cobb 4-29

## **KICKOFF RETURNS**

WAS: G. Stroman 1-18, D. Johnson 1-15 GB: T. Montgomery 1-25

## SACKS

WAS: J. Allen 2-14, M. Ioannidis 1-7, D. Payne 1-4 GB: None

## INTERCEPTIONS

WAS: None GB: H. Clinton-Dix 1-1

## WASHINGTON

WR

LT

LG

С

RG

RT

ΤE

WR

WR

QΒ

RB

DE

NT

DE

OLB

ILB

ILB

OLB

CB

CB

S

S

Ρ

Κ

Н

LS

KR

PR

18 Josh Doctson

71 Trent Williams

77 Shawn Lauvao

73 Chase Roullier

75 Brandon Scherff

76 Morgan Moses

80 Jamison Crowder

26 Adrian Peterson

96 Muhammad Wilkerson 94 Dean Lowry

**REDSKINS SPECIALISTS** 

10 Paul Richardson Jr.

86 Jordan Reed

11 Alex Smith

97 Kenny Clark

76 Mike Daniels

52 Clay Matthews

50 Blake Martinez

38 Tramon Williams

21 Ha Ha Clinton-Dix

29 Kentrell Brice

5 Tress Way

5 Tress Way

**3** Dustin Hopkins

57 Nick Sundberg

41 Danny Johnson

80 Jamison Crowder

42 Oren Burks

53 Nick Perry

20 Kevin Kina

## ... .....

<u>NO.</u>	NAME POS
3	Dustin HopkinsK
5	Tress WayP
10	Paul Richardson Jr WR
11	Alex Smith QB
12	Colt McCoyQB
13	Maurice HarrisWR
17	Michael Floyd WR
18	Josh Doctson WR
19	Breshad Perriman WR
22	Deshazor Everett
23	Quinton Dunbar CB
24	Josh Norman CB
25	Chris Thompson RB
26	Adrian Peterson RB
30	Troy ApkeS
31	Fabian Moreau CB
32	
	Samaje Perine
35 36	Montae NicholsonS
	D.J. Swearinger Sr S
37	Greg StromanCB
39	Adonis Alexander CB
40	Josh Harvey-ClemonsLB
41	Danny Johnson CB
48	Kenny LadlerS
51	Shaun Dion HamiltonLB
52	Ryan AndersonLB
53	Zach BrownLB
54	Mason FosterLB
55	Casey DunnC
56	Zach VigilLB
57	Nick SundbergLS
66	Tony BergstromOL
71	Trent Williams T
73	Chase RoullierC
74	Geron Christian Sr T
75	Brandon ScherffG
76	Morgan Moses T
77	Shawn LauvaoG
79	Ty Nsekhe T
80	Jamison Crowder WR
83	Brian Quick WR
85	Vernon DavisTE
86	Jordan ReedTE
87	Jeremy Sprinkle TE
90	Ziggy HoodDL
91	Ryan KerriganLB
93	Jonathan AllenDL
94	Preston SmithLB
95	Daron PayneDL
96	Pernell McPheeLB
97	Tim SettleDL
98	Matt IoannidisDL
99	Caleb BrantleyDL

# WASHINGTON REDSKINS vs. GREEN BAY PACKERS

19 Breshad Perriman

87 Jeremy Sprinkle

17 Michael Floyd

32 Samaje Perine

54 James Crawford

**REDSKINS OFFENSE** 

55 Casey Dunn

55 Casey Dunn

85 Vernon Davis

83 Brian Quick

12 Colt McCoy

13 Maurice Harris

25 Chris Thompson

PACKERS DEFENSE

90 Montravius Adams

90 Montravius Adams

93 Reggie Gilbert

56 Korey Toomer

51 Kyler Fackrell

23 Jaire Alexander

35 Jermaine Whitehead

37 Josh Jackson

27 Josh Jones

37 Greg Stroman

37 Greg Stroman

44 Antonio Morrison

79 Ty Nsekhe

66 Tony Bergstrom

13 Maurice Harris

74 Geron Christian Sr.

Week 3 - Sunday, Sept. 23, 2018 - Fedex Field. - 1 p.m. ET

WR

LT

LG

С

RG

RT

ΤE

WR

WR

QΒ

RB

DE

NT

DE

SLB

MLB

MLB

WLB

18 Randall Cobb

65 Lane Taylor

63 Corey Linsley

64 Justin McCray

75 Brvan Bulaga

80 Jimmy Graham

17 Davante Adams

81 Geronimo Allison

12 Aaron Rodgers

**30 Jamaal Williams** 

93 Jonathan Allen

95 Daron Payne

98 Matt Ioannidis

94 Preston Smith

53 Zach Brown

54 Mason Foster

91 Ryan Kerrigan

69 David Bakhtiari



70 Alex Light

84 Lance Kendricks

85 Robert Tonyan

22 Darius Jackson

51 Shaun Dion Hamilton

41 Danny Johnson

48 Kenny Ladler

PACKERS SPECIALISTS

18 Randall Cobb

23 Jaire Alexander

83 Marguez Valdes-Scantling

39 Adonis Alexander

8 Tim Bovle

PACKERS OFFENSE

82 J'Mon Moore

78 Jason Spriggs

62 Lucas Patrick

62 Lucas Patrick

89 Marcedes Lewis

9 DeShone Kizer

88 Ty Montgomery

**REDSKINS DEFENSE** 

99 Caleb Brantley

52 Rvan Anderson

96 Pernell McPhee

40 Josh Harvey-Clemons

90 Ziggy Hood

97 Tim Settle

56 Zach Vigil

19 Equanimeous St. Brown

83 Marguez Valdes-Scantling

74 Byron Bell

74 Byron Bell

\			
	<u>NO</u> .	NAME	
/	2	Mason Crosby	
	6	JK Scott	P
	8	Tim Boyle	
Ι.	9	DeShone Kizer	QB
Ι.	12	Aaron Rodgers	QB
Ι.	17	Davante Adams	.WR
Ι.	18	Randall Cobb	.WR
Ι.	19	Equanimeous St. Brown	WR
Ι.	20	Kevin King	
Ι.	21	Ha Ha Clinton-Dix	
Ι.	22	Darius Jackson	
Ι.	23	Jaire Alexander	
Ι.	27	Josh Jones	
Ι.			
Ι.	29	Kentrell Brice	
Ι.	30	Jamaal Williams	
Ι.	31	Davon House	
Ι.	35	Jermaine Whitehea	
Ι.	36	Raven Greene	S
Ι.	37	Josh Jackson	CB
Ι.	38	Tramon Williams	CB
	39	Deante Burton	CB
-	42	Oren Burks	LB
	43	Hunter Bradley	LS
	44	Antonio Morrison	LB
	50	Blake Martinez	LB
	51	Kyler Fackrell	LB
	52	, Clay Matthews	
	53	Nick Perry	
	54	James Crawford	
	56	Korey Toomer	
	62	Lucas Patrick	
	63	Corey Linsley	
	64		
	65	Lane Taylor	
	69		
	70	David Bakhtiari	
	1	Alex Light	
	74	Byron Bell	
	75	Bryan Bulaga	
	76	Mike Daniels	
	78	Jason Spriggs	
	80	Jimmy Graham	
	81	Geronimo Allison	
	82	J'Mon Moore	
	83	Marquez Valdes-Scantling.	WR
	84	Lance Kendricks	
	85	Robert Tonyan	TE
	88	Ty Montgomery	RB
	89	Marcedes Lewis	TE
	90	Montravius Adams.	DL
	93	Reggie Gilbert	
	94	Dean Lowry	
	96	, Muhammad Wilkerson	
	97	Kenny Clark	
		,	

**GREEN BAY** 

31 Davon House 39 Deante Burton <u>36 Raven Greene</u>	CB CB SS	23 Quinton Dunbar 24 Josh Norman 35 Montae Nicholso	n	31 Fabian Moreau <u>37 Greg Stroman</u> 22 Deshazor Everet	t
	FS	36 D.J. Swearinger	Sr.	<u>30 Troy Apke</u>	
	ay's Ials	Craig Wrolstad (4)	P	PACKERS	5
Umpire Down Judge Line Judge Field Judge Side Judge Back Judge Replay Official NOTE: Rooki		Paul King (121) Jerod Phillips (6) Carl Johnson (101) Jeff Lamberth (21) Adrian Hill (29) Scott Helverson (93) Larry Nemmers	H LS KR	<u>6 JK Scott</u> <u>43 Hunter Bradley</u> 88 Ty Montgomery 18 Randall Cobb	1 <u>{</u>

NO. NAME         DB         30         Dustith Hopkins         K         6-2         203         27         58         Florids Estate         28           39         Alexander, AdonsDL         5         Tracs Will         Florids Estate         28         5         Colvatoro         8           39         Alexander, AdonsDL         Takes Smith         06         6-4         213         34         14         trach         9           30         Alexander, AdonsS         31         Maurice Harris         WR         6-6-3         210         32         9         Tracsan         17           30         AdvaTow	BEBCKING	] [	WAS	SHIN	GTO		MFRI	<u>.</u> Δ1		
ND. MAME         PDS         3         Dust Hopkins         K         6-2         203         27         5         Florida State         28           39         Alzandar, AdvainsOB         10         Paul Rihardson Jr.         WR         6-0         120         25         5         Colaradio         86           93         Alzen, Torv	REDSKINS								COLLEGE	NO
36         Augender, Adonis	NO. NAME POS									
ga         Aler, Jonatham, Li         10         Peul Richardson J.;         WR         G-0         180         28         5         Caldrado         8           30         Apke, Toy				Р	6-1	216	28	5	Oklahoma	6
52         Adderson, RyamLB         11         Alex Smith         DB         6-4         213         34         4         Utam         9           30         Apke, TrayS         13         Maurice Harris         WR         6-3         200         25         3         Calif McCoy         B         7         Notre Dame         17           80         Bargstrom, ToryDL         18         Jach Dactson         WR         6-2         202         25         3         Cultime         18           80         Brank, ZohnB         18         Brestander Frank         6-2         217         25         5         Toruk         7         Christinano N, WR         6-2         217         25         4         Texas AdM         22           20         Outroot Dunbar         CB         6-2         177         264         Alfan Peterson         RB         6-1         220         33         12         Dikhoma         22           21         Verset, Deshazor         25         Samaja Parine         RB         6-1         220         33         12         Dikhoma         33           25         Marina Peterson         S         5         5-10         205		10	Paul Richardson Jr.	WR	6-0	180	26	5	Colorado	8
30         Apte, Troy				QΒ	6-4	213			Utah	9
66         Bergstrom, Tory	-			•						12
98         Berntley, Caleb										
S3         Brown, ZachLB         19         Breshad Perriman         WR         6-2         215         25         3         Central Floridal         22           Valor         Christian Sr., Geron										
74       Christan Sr., Geron										
A. Dinisala Di, Gerida         23         Quinton Dunbar         CB         6-2         197         26         4         Florida         22           BD< Drowder, Jamison JWR										
B         Clubber Jamison. WR         24         Josh Norman         CB         6-0         200         30         7         Coastal Carolina         22           18         Doctson, Josh         WR         28         Adrian Peterson         RB         5-6         195         27         5         Florida State         22           20         Dubra, Quinton         CB         30         Tray Apke         S         6-1         200         32         R         Perm State         32           21         Dubra, Quinton         CB         31         Fabia Moreau         CB         6-0         200         24         2         Uklahoma         33           22         Sumta, Moreau         CB         5-10         205         27         6         South Carolina         37           31         Harris, Maurice         Warginia Tech         33         Adonis Alexander         CB         6-1         210         24         2         Louisville         44           4         Harris, Maurice         Warginia Tech         33         Adonis Alexander         CB         5-9         181         22         X         Alabama         55           4         Harris, Maurice										22
Bio Buss, Vernon         Le         Ze         Chris Thompson         RB         5-8         195         27         5         Florida State         27           23         Dubbar, Quinton         CB         30         Troy Apke         S         6-1         220         31         Pathan Moreau         CB         6-0         230         R         Penn State         33           25         Dunn, Cassy,         C         31         Fabian Moreau         CB         6-0         220         24         24         CULA         33           25         Forster, Masson         38         D.J. Swearinger Sr.         5-10         220         2         Michigan State         33           36         Adonis Alexander         CB         6-3         116         237         R         Virginia Tech         33           31         Harrif, Maurice         WR         40         Joch Alexander         CB         6-3         110         28         Southern         43           40         Havey-Clearons         LB         6-1         200         26         2         Anadonis Matta         50           41         Johnson, Subin										23
110         Diction, JoshWR         28         Adrian Peterson         RB         6-1         220         33         12         Dikhahoma         22           23         Durbsr, OutnoCs         30         Troy Apke         S         6-0         200         24         2         UICLA         33           22         Fund, MichaelWR         35         Montae Nicholson         S         6-2         215         22         2         Michigan State         33           36         Foster, Mason         38         DJ.J. Swearinger Sr.         S         5-10         205         27         8         South Carolina         37           31         Harris, Maurice         38         DJ.J. Swearinger Sr.         S         5-10         205         27         8         South Carolina         53           31         Harris, Maurice         38         Adonis Alexander         CB         6-3         187         21         R         Wirginia Tech         34           31         Harris, Maurice         44         Harvey-Clemons, dsh.l.B         44         Southern         42         Alabama         55           36         Ioanno, Danny         Laleris         Sonor Southern <td< td=""><td></td><td></td><td></td><td></td><td></td><td></td><td></td><td></td><td></td><td>27</td></td<>										27
55       Dunn, Casey       C       a       Fabian Moreau       CB       B       D       200       24       2       ULCA       a         22       Eventt, Dishazon       32       Samaje Perine       RB       5-11       233       22       2       Diklahoma       35         35       Mortae Nicholson       S       6-2       215       22       Michigan State       36         36       Foster, Mason       B       D.J. Swearinger Sr.       S       5-10       205       27       6       South Carolina       37         31       Harris, Maurice       Wirginia Tech       38       Adonis Alexander       CB       6-3       137       21       R       Virginia Tech       38         33       Harris, Maurice       Wirking       S       10       10       14       20       14       20       14       20       14       20       14       20       14       20       14       22       2       14       14       14       14       14       24       2       14       14       14       14       14       14       14       14       14       14       14       14       14       14	18 Doctson, Josh WR				6-1	220	33	12	Oklahoma	29
22       Samaje Perine       RB       5-11       233       22       22       Diklahoma       33         17       Floyd, Michael       35       Montae Nicholson       S       5-2       215       22       2       Michigan State       33         51       Hamilton, Shaun Dion, LB       37       Greg Stroman       CB       5-11       180       22       R       Virginia Tech       33         13       Harris, Maurice       WR       40       Josh Harvey-Clemons       LB       6-4       230       24       2       Louisville       44         0       Hood, Ziggy       DL       48       Kenny Ladler       S       6-1       250       22       R       Alabarna       50         90       Iood, Ziggy       DL       48       Kenny Ladler       S       6-1       250       28       7       Alabarna       50         91       karlins, Matt       DL       S2       Ryan Anderson       LB       6-1       250       28       7       North Carolina       55         14       Johnson, Danny       CB       55       Casey Dunn       C       6-4       300       28       7       Utalstat       56	23 Dunbar, Quinton CB	30	Troy Apke	S	6-1	200	23	R	Penn State	30
17       Floyd, MichaelWR       35       Montae Nicholson       S       6-2       215       22       2       Michigan State       33         64       Foster, MasonLB       36       D.J. Swearinger Sr.       S       5-10       205       27       6       South Carolina       33         13       Harris, MauriceLB       39       Adonis Alexander       CB       6-3       137       21       R       Virginia Tech       33         13       Harris, MauriceWR       40       Jash Harrey-Clemons. JeshLB       44       Danny Johnson       CB       6-9       181       22       R       Southern       44         40       Harvey-Clemons. JeshLB       41       Danny Johnson       CB       5-9       181       22       Vanderbilt       44         34       Hopkins, QustimK       51       Shaun Dion Hamilton       LB       6-0       235       22       Vanderbilt       44         41       Johnson, DannCB       53       Zach Brown       LB       6-1       250       28       7       North Carolina       52         7       Lusions, AwanG       55       Casey Dunn       C       6-4       300       28	55 Dunn, CaseyC	31	Fabian Moreau	CB	6-0	200	24		UCLA	31
1         1         1         3         2         1         2         1         2         1         2         1         1         3         3         1         3         4         4         3	22 Everett, Deshazor S					233				35
14         1034         1034         1034         1034         103<	17 Floyd, Michael WR								- 1	36
51         Hamilton, Shaun Dion.LB         39         Jörg Ströman         CB         5-11         18U         22         R         Virginia Tech         38           13         Harris, MauriceWR         40         Josh Harvey-Clemons LB         6-3         197         21         R         Virginia Tech         43           40         Havey-Clemons, Josh.LB         41         Danny Johnson         CB         5-9         181         22         R         Subtern         44           40         Horpkins, Dustin         Kenny Ladler         S         6-1         250         28         7         North Carolina         55           81         loannidis, MattLD         52         Ryan Anderson         LB         6-1         250         28         7         North Carolina         55           54         Mason Foster         LB         6-1         250         28         R         Auburn         56           71         Lavas, Shawm	54 Foster, MasonLB		= ///							37
13       Harris, MauriceWR       40       Josh Harrey-Clemons, LB       6-4       230       24       2       Louisville       44         40       Jakrey-Clemons, Jash.LB       41       Danny Johnson       CB       5-9       181       22       R       Southern       43         40       Jakrey-Clemons, Jash.LB       41       Danny Johnson       CB       5-9       181       22       R       Southern       43         3       Hopkins, DustinK       51       Shaun Dion Hamilton       LB       6-1       200       26       2       Vanderbilt       44         3       Hopkins, DustinK       51       Shaun Dion Hamilton       LB       6-1       250       28       27       A labama       55         81       Johnson, Case Save Durin       CL       6-4       300       23       R       Auburn       55         71       Licase Poullier       C       6-4       300       23       R       Auburn       56         72       Licase Poullier       C       6-4       310       32       7       Licah       56         74       Macon Foster       LB       6-1       250       23       7										38
40       Harvey-Clemons, JoshL8       41       Danny Johnson, CB       5-9       181       22       R       Southern       43         90       Hood, Zigy,L,       48       Kenny Ladler       S       6-1       200       26       2       Vanderbilt       44         91       Hookins, Dustin,K       51       Shaun Dion Hamilton       LB       6-2       253       22       R       Alabama       55         98       loannidis, MattOL       52       Ryan Andersion       LB       6-1       250       28       7       North Carolina       55         91       Kerrigan, RyanL8       55       Casey Dunn       C.       6-4       300       23       R       Auburn       55         12       McCoy, Colt       08       68       Ton Registrom       DL       6-5       310       9       California       66         68       Ton Registrom       DL       6-5       310       22       Worming       66         74       Geron Christian Sr.       T       6-5       310       24       Traxas State       70         75       Brandon Scherff       G       6-3       300       9       Arizona St										
90       Hood, Ziggy       DL       48       Kenny Ladier       S       6-1       200       28       2       Vanderbilt       44         3       Hopkins, Dustin       K       51       Shaun Dion Hamilton       LB       6-0       235       22       R       Alabarma       55         98       loannon, Danny       CB       53       Zach Brown       LB       6-1       250       28       7       North Carolina       55         91       Kerrigan, Ryan       LB       55       Zach Vijil       LB       6-1       250       28       7       North Carolina       55         53       Zach Nijil       LB       6-2       238       7       Utah State       55         54       Mason Foster       LB       6-1       250       28       7       Utah State       55         55       Sach Vijil       LB       6-2       238       7       Utah       66         12       McCoy, Colt       DB       68       Tonreet Williams       To 6-5       310       32       7       Utah       67         56       Maskin State       T       6-6       315       26       4       lowa										
3         Hopkins, Dustin										
98         Itamidis, Matt         DL         52         Ryan Anderson         LB         6-2         253         24         2         Alabama         51           11         Johnson, Danny         CB         53         Zach Brown         LB         6-1         250         28         7         North Carolina         55           91         Kerrigan, Ryan         LB         55         Casey Dunn         C         6-4         300         23         R         Auburn         55           71         Lauvao, Shawn         G         55         Casey Vigil         LB         6-2         238         27         4         Utah State         56           71         Lauvao, Shawn         G         65         Tony Bergstrom         DL         6-5         310         32         7         Utah         66           70         Noreau, Fabian         CB         71         Trent Williams         T         6-5         310         22         Worming         65           76         Morgan, Moses         T         6-6         310         25         24         Morau         76           79         Nsekhe, Ty         T         77         Shawn Lauvao										
Sol Manual, Max Barnes, CB         S3         Zach Brown         LB         6-1         250         28         7         North Carolina         55           91         Kerrigan, Ryan         LB         6-1         250         29         B         Washington         55           48         Ladler, Kenny         S5         Casey Dunin         C         6-4         300         23         R         Auburn         55           71         Lauvao, Shawn         G         57         Nick Sundberg         LS         6-0         256         31         9         California         66           12         McCoy, Colt         0B         66         Tony Bergstrom         DL         6-5         310         32         7         Utah         66           13         Moreau, Fabian         CB         73         Chase Roullier         C         6-4         310         25         Wyoming         67           14         Norma, Josh         CB         75         Brandon Scherff         G         6-5         315         26         4         Iowa         77           15         Brandon Scherff         G         6-5         310         32         4 <td< td=""><td></td><td></td><td></td><td></td><td></td><td></td><td></td><td></td><td></td><td></td></td<>										
41       Julinsbul, Jaminy, Leb       54       Mason Foster       LB       6-1       250       29       8       Washington       55         48       Ladler, Kenny,										52
91         Kerrigan, Kyan         LB         55         Casey Dunn         C         6-4         300         23         R         Auburn         54           48         Ladler, Kenny         S6         Zach Vigil         LB         8-2         238         27         4         Utah State         55           12         McCoy, Colt         0.08         66         Tony Bergstrom         DL         6-5         310         32         7         Utah         65           12         McCoy, Colt         0.08         66         Tony Bergstrom         DL         6-5         310         32         7         Utah         65           13         Moreau, Fabian         C         6-4         310         25         Wyoming         66           66         Moses, Morgan         T         7         Fabro on Christian Sr.         T         6-5         315         26         4         Iowa         77           24         Norman, Josh         CB         77         Shawn Lauvao         G         6-3         308         30         9         Arizona State         77           29         Nsekhe, Ty         79         Ty Neskehe         T         8-3										53
48       Ladler, Kenny,S       56       Zach Vigil       LB       6-2       238       27       4       Utah State       56         77       Lauvao, Shawn,G       57       Nick Sundberg       LS       6-0       256       31       9       California       66         96       McPhee, PernellLB       71       Trent Williams       T       6-5       310       32       7       Utah       66         76       Moreau, FabianCB       71       Trent Williams       T       6-5       310       32       7       Utah       66         76       Moreau, FabianCB       71       Trent Williams       T       6-5       310       22       Wyoming       66         75       Brandon Scherff       G       6-5       315       26       4       Iowa       70         75       Brandon Scherff       G       6-5       310       32       4       Texas State       76         79       Nsekhe, TyT       73       Ty Nsekhe       T       6-8       330       32       4       Texas State       76         79       Payne, Daron       Dul       Barian Quick       WR       6-3										54
12       McCoy, Colt       0B       66       Tony Bergstrom       DL       6-5       310       32       7       Utah       63         96       McPhee, Pernell       LB       71       Trent Williams       T       6-5       310       25       2       Wyoming       65         31       Moreau, Fabian       CB       73       Chase Roullier       C       6-4       310       25       2       Wyoming       65         76       Morses, Morgan       T       7       Geron Christian Sr.       T       6-6       335       27       5       Virginia       74         24       Norman, Josh       CB       77       Shawn Lauvao       6       6-3       308       30       9       Arizona State       75         79       Nsekhe, Ty       T       79       Ty Nsekhe       T       6-8       320       32       4       Texas State       76         91       Parine, Samaje	-				6-2					56
96         McPhee, PernellLB         71         Trent Williams         T         6-5         320         30         9         Dklahoma         64           31         Moreau, FabianCB         73         Chase Roullier         C         6-4         310         25         2         Wyoming         65           76         Mosses, Morgan         T         75         Brandon Scherff         6         6-5         315         26         4         Iowa         72           35         Nicholson, MontaeS         76         Morgan Moses         T         6-6         335         27         5         Virginia         74           24         Norman, Josh         76         Morgan Moses         T         6-6         335         27         5         Virginia         74           24         Norman, Josh         T         79         Ty Nsekhe         T         6-8         330         32         4         Texas State         76           29         Perine, Samaje         R8         83         Brian Quick         WR         6-3         215         29         7         Appalachian State         76           29         Petrine, Samaje         85	77 Lauvao, ShawnG	57	=	LS	6-0	256	31	9	California	62
31       Moreau, FabianCB       73       Chase Roullier       C       6-4       310       25       2       Wyoming       65         76       Moses, MorganT       75       Brandon Scherff       6       6-5       315       26       4       LouisVille       65         35       Nicholson, MontaeS       76       Morgan Moses       T       6-6       335       27       5       Virginia       74         24       Norman, JoshCB       77       Shawn Lauvao       6       6-3       308       30       9       Arizona State       76         79       Nsekhe, TyT       79       Ty Nsekhe       T       6-8       330       32       4       Texas State       76         32       Perine, SamajeRB       83       Brian Quick       WR       6-3       215       29       7       Appalachian State       76         33       Quick, BrianWR       85       Vernon Davis       TE       6-3       244       34       13       Maryland       86         34       Peterson, AdrianRB       87       Jeremy Sprinkle       TE       6-5       252       24       2       Arkansas       83	12 McCoy, Colt QB	66	Tony Bergstrom	OL	6-5	310	32	7	Utah	63
74Geron Christian Sr.T6-530221RLouisville6675Brandon ScherffG6-5315264Iowa7775Brandon ScherffG6-5315264Iowa7724Norman, JoshCB77Shawn LauvaoG6-3308309Arizona State7779Nsekhe, TyT79Ty NsekheT6-8330324Texas State7679Payne, DaronDL80Jamison CrowderWR5-9177254Duke7632Perine, SamajeRB83Brian QuickWR6-3215297Appalachian State8683Quick, BrianB6Jordan ReedTE6-32443413Maryland8184Perriman, BreshadWR86Jordan ReedTE6-2245286Florida8283Quick, BrianWR90Ziggy HoodDL6-33053110Missouri8484Perston SmithLB6-4259308Purdue8585Scherff, BrandonG96Pernell McPheeLB6-3265254Mississippi State9387Steremy, NickJay Settle, TimDL6-3305243Temple9484Sprinkle,	96 McPhee, PernellLB									64
7.6       Modess, Molgani	31 Moreau, Fabian CB								·	65
35Nicholson, MontaeS1/5Brandon ScherftGGG315264IoWa1/224Norman, JoshCB76Morgan MosesTGG335275Virginia7424Norman, JoshCB77Shawn LauvaoGGG3309Arizona State7679Nsekhe, TV7178Ty NsekheTGGG330324Texas State7695Payne, DaronDL80Jamison CrowderWRGG3215297Appalachian State8619Perriman, Breshad. WR85Vernon DavisTEG324413Maryland8126Peterson, AdrianRB86Jordan ReedTEG2245286Florida8683Quick, BrianWR90Ziggy HoodDLG33053110Missouri8486Aced, Jordan8791Ryan KerriganLBG4259308Purdue8693Roullier, Chase94Preston SmithLBG3265254Mississipi State9594Storten FarmonB95Daron PayneDLG3305243Temple9694Storten F.DuG3305243Temple9799<	76 Moses, Morgan T									69
24Norman, JoshCB76Moligan Muses16333275Virginia7779Nsekhe, Ty77Shawn Lauvao66-3308309Arizona State7779Nsekhe, Ty77Shawn Lauvao66-3308324Texas State7779Nsekhe, Ty79Ty NsekheT6-8330324Texas State7779Payne, DaronReg83Brian QuickWR6-3215297Appalachian State8079Perriman, BreshadWR85Vernon DavisTE6-32143413Maryland8176Peterson, Adrian85Vernon DavisTE6-5252242Arkansas8383Quick, BrianWR90Ziggy HoodDL6-33053110Missouri8475Scherff, Brandon753Jorantan AllenDL6-3294232Alabama8675Scherff, Brandon95Daron PayneDL6-3305243Perple9676Syninkle, Jeremy96Pernell McPheeLB6-3265254Mississippi State9376Scherff, Brandon9697Tim SettleDL6-3305243Temple9677State98Matt Ioan										
79Nsekhe, Ty										
95Payne, DaronDL80Jamison CrowderWR5-9177254Duke7632Perine, SamajeRB83Brian QuickWR6-3215297Appalachian State8019Perriman, BreshadWR85Vernon DavisTE6-32443413Maryland8126Peterson, AdrianRB86Jordan ReedTE6-2245286Florida8283Quick, BrianWR86Jordan ReedTE6-5252242Arkansas8386Reed, JordanTE91Agyan KerriganLB6-4259308Purdue8610Richardson Jr., PaulWR93Jonathan AllenDL6-331921RAlabama8675Scherff, BrandonG95Daron PayneDL6-331921RAlabama9775Strink, AlexDB97Tim SettleDL6-3305243Temple9487Sprinkle, JeremyTE98Matt IoannidisDL6-3305243Temple9698Matt IoannidisDL6-3305243Temple969786Swearinger Sr., D.J.SSill Callahan (Assistant Head Coach/Offensive Line), Matt Cavanugh (Offensive Co- ordinator), Chrad97142414										
32Perine, Samaje		11						-		
19Perriman, BreshadWR85Vernon DavisTE6-32443413Maryland8126Peterson, AdrianRB86Jordan ReedTE6-2245286Florida8283Quick, BrianWR87Jeremy SprinkleTE6-5252242Arkansas8386Reed, JordanTE90Ziggy HoodDL6-33053110Missouri8487Maryland91Ryan KerriganLB6-4259308Purdue8510Richardson Jr., PaulWR93Jonathan AllenDL6-3294232Alabama8673Roullier, Chase94Preston SmithLB6-5265254Mississippi State8575Scherff, Brandon95Daron PayneDL6-331921RAlabama9697Settle, Tim96Pernell McPheeLB6-3305243Temple9694Sprinkle, Jeremy97Tim SettleDL6-2307242Florida9794Settle, Tim98Matt IoannidisDL6-2307242Florida9795Sundberg, NickLS98Matt IoannidisDL6-2307242Florida9795Sundberg, NickLSSistant Head Coach/Offen										80
16Orthman, Brochdam Mr86Jordan ReedTE6-2245286Florida8626Peterson, Adrian										81
20Peter Sun, AurianKb87Jeremy SprinkleTE6-5252242Arkansas8383Quick, BrianWR90Ziggy HoodDL6-33053110Missouri8486Reed, JordanTE91Ryan KerriganLB6-4259308Purdue8510Richardson Jr., PaulWR93Jonathan AllenDL6-3294232Alabama8673Roullier, ChaseC94Preston SmithLB6-5265254Mississippi State8675Scherff, BrandonG95Daron PayneDL6-331921RAlabama9097Settle, TimDL96Pernell McPheeLB6-33265298Mississippi State9394Smith, AlexDL96Pernell McPheeDL6-3305243Temple9494Smith, PrestonLB99Caleb BrantleyDL6-2307242Florida9795Sundberg, NickLSordinator), Ben Kotwica (Special Teams Coordinator), Greg Manusky (Defensive Coordinator), ChadMM86Swearinger Sr., D.JSEnglehart (Strength & Conditioning), Torrian Gray (Defensive Quality Control), Bret Munsey (Assistant Special Teams), Kavan Latham (Assistant Strength & Conditioning), Torrian Gray (Defensive Quality Control), Bret Munsey (Assistant Special Teams), Kavan Latham (Assistant Stren									· · ·	82
86Reed, Jordan7190Ziggy HubuDL6-33053110Missbull8410Richardson Jr., PaulWR91Ryan KerriganLB6-4259308Purdue8510Richardson Jr., PaulWR93Jonathan AllenDL6-3294232Alabama8673Roullier, Chase94Preston SmithLB6-5265254Mississippi State8575Scherff, Brandon95Daron PayneDL6-331921RAlabama9097Settle, Tim96Pernell McPheeLB6-3265298Mississippi State9397Settle, Tim96Pernell McPheeLB6-3305243Temple9494Smith, Alex97Tim SettleDL6-3305243Temple9694Sprinkle, Jeremy99Caleb BrantleyDL6-2307242Florida9797Stroman, GregCBASST. C0ACHES: Bill Callahan (Assistant Head Coach/Offensive Line), Matt Cavanaugh (Offensive Co-ASS97Sundberg, NickLBGame Coordinator), Ben Kotwica (Special Teams Coordinator), Greg Manusky (Defensive Coordinator), ChadASS98Swearinger Sr., D.J.SEnglehart (Strength & Conditioning), Torrian Gray (Defensive Backs), Chad Grimm (Dutside Lineback-Zoc97Sundberg, Nick <td< td=""><td></td><td></td><td></td><td></td><td></td><td></td><td></td><td></td><td>I</td><td>83</td></td<>									I	83
10Richardson Jr., PaulWR93Jonathan AllenDL6-3294232Alabama8673Roullier, Chase		90	Ziggy Hood			305	31	10	Missouri	84
73Roullier, ChaseC94Preston SmithLB6-5265254Mississippi State9575Scherff, Brandon95Daron PayneDL6-331921RAlabama9697Settle, Tim96Pernell McPheeLB6-3265298Mississippi State9397Settle, Tim98Pernell McPheeLB6-332821RVirginia Tech9494Smith, Alex97Tim SettleDL6-3305243Temple9698Matt IoannidisDL6-2307242Florida9799Caleb BrantleyDL6-2307242Florida9799Caleb BrantleyDL6-2307242Florida9797Stroman, GregCBSST. COACHES: Bill Callahan (Assistant Head Coach/Offensive Line), Matt Cavanaugh (Offensive Coordinator), ChadMatt36Swearinger Sr., D.J.SEnglehart (Strength & Conditioning), Torrian Gray (Defensive Backs), Chad Grimm (Dutside Lineback-2625Thompson, ChrisCBers), Ike Hilliard (Wide Receivers), Randy Jordan (Running Backs), Paul Kelly (Director of FootballPa36Vigil, ZachLBGame Coordinator), Chris O'Hara (Dffensive Quality Control), Kirk Olivadotti (Inside Lineback-Coach/PassingJa36Way, TressPPhillips (Tight Ends), Phil Rauscher (Assistant Offensive Line), Jake Sankal										85
75Scherff, Brandon95Daron PayneDL6-331921RAlabama9097Settle, TimDL96Pernell McPheeLB6-3265298Mississippi State9394Smith, Alex0B97Tim SettleDL6-332821RVirginia Tech9494Smith, PrestonDL98Matt IoannidisDL6-3305243Temple9697Stroman, GregCB99Caleb BrantleyDL6-2307242Florida977Stroman, GregCBSyrinkle, JeremyDL6-2307242Florida977Stroman, GregCBSST. COACHES: Bill Callahan (Assistant Head Coach/Offensive Line), Matt Cavanaugh (Offensive Coordinator), ChadMatt36Swearinger Sr., D.J.SEnglehart (Strength & Conditioning), Torrian Gray (Defensive Backs), Chad Grimm (Outside Lineback-7035Thompson, ChrisRBOperations), Cannon Matthews (Defensive Quality Control), Bret Munsey (Assistant Special Teams), Cannon Matthews (Defensive Quality Control), Bret Munsey (Assistant Special Teams), Cannon Matthews (Defensive Quality Control), Kevin O'Connell (Quarterback Coach/Passing) Came Coordinator), Chris O'Hara (Offensive Quality Control), Kirk Olivadotti (Inside Linebackers), WesGame Coordinator), Chris O'Hara (Dffensive Quality Control), Kirk Olivadotti (Inside Linebackers), WesGame Coordinator), Chris O'Hara (Offensive Quality Control), Kirk Olivadotti (Inside Linebackers), Wes										88
97Settle, TimDL96Pernell McPheeLB6-3265298Mississippi State9311Smith, Alex0B97Tim SettleDL6-332821RVirginia Tech9494Smith, PrestonLB97Tim SettleDL6-3305243Temple9697Sprinkle, JeremyTE99Caleb BrantleyDL6-2307242Florida9787Stroman, GregCB99Caleb BrantleyDL6-2307242Florida9787Stroman, GregCB98Matt IoannidisDL6-2307242Florida9786Swearinger Sr., D.JSFiglehart (Strength & Conditioning), Torrian Gray (Defensive Line), Matt Cavanaugh (Offensive Coordinator), ChadMis86Vigil, Zach										89
37       Settle, Hilliand       DL       6-3       328       21       R       Virginia Tech       94         11       Smith, Alex       0B       97       Tim Settle       DL       6-3       328       21       R       Virginia Tech       94         94       Smith, Preston       B8       Matt Ioannidis       DL       6-3       305       24       3       Temple       96         97       Stroman, Greg       99       Caleb Brantley       DL       6-2       307       24       2       Florida       97         87       Stroman, Greg       CB       99       Caleb Brantley       DL       6-2       307       24       2       Florida       97         87       Stroman, Greg       CB       99       Caleb Brantley       DL       6-2       307       24       2       Florida       97         87       Stroman, Greg       CB       ASST. COACHES: Bill Callahan (Assistant Head Coach/Offensive Line), Matt Cavanaugh (Offensive Co-       Assistant Strongth Coach/, Cavanaugh (Offensive Co-       Assistant S	75 Scherff, BrandonG								I	90
11       Sillitit, AleX										93
94Smith, Preston99Caleb BrantleyDL6-2307242Florida9787Sprinkle, JeremyTE37Stroman, GregCB37Stroman, GregCB57Sundberg, NickStroman, SregASST. COACHES: Bill Callahan (Assistant Head Coach/Dffensive Line), Matt Cavanaugh (Dffensive Co- ordinator), Ben Kotwica (Special Teams Coordinator), Greg Manusky (Defensive Coordinator), Chad ordinator), Ben Kotwica (Special Teams Coordinator), Greg Manusky (Defensive Coordinator), Chad ers), Ike Hilliard (Wide Receivers), Randy Jordan (Running Backs), Paul Kelly (Director of Football Operations), Cannon Matthews (Defensive Quality Control), Bret Munsey (Assistant Special Teams), Game Coordinator), Chris D'Hara (Dffensive Quality Control), Kirk Olivadotti (Inside Linebackers), Wes Game Coordinator), Chris D'Hara (Dffensive Quality Control), Kirk Olivadotti (Inside Linebackers), WesJe5Way, TressPhillips (Tight Ends), Phil Rauscher (Assistant Offensive Line), Jake Sankal (Assistant Strength & Con-Sc	11 Smith, Alex QB								- 1	94
<ul> <li>87 Sprinkle, JeremyTE</li> <li>87 Sprinkle, JeremyTE</li> <li>87 Stroman, GregTE</li> <li>87 Stroman, GregTE</li> <li>87 Stroman, GregTE</li> <li>87 Sundberg, NickLS</li> <li>86 Swearinger Sr., D.J S</li> <li>85 Swearinger Sr., D.J S</li> <li>85 Swearinger Sr., D.J S</li> <li>85 Thompson, ChrisRB</li> <li>86 Vigil, ZachLB</li> <li>85 Way, TressP</li> <li>86 Way, TressP</li> <li>87 Sundberg, NickP</li> <li>88 Swearinger Sr., D.J S</li> <li>89 Swearinger Sr., D.J S</li> <li>80 Swearinger Sr., D.J S</li> <li>80 Swearinger Sr., D.J S</li> <li>81 Williame Control and the second strength of Conditioning and the second strength of Con</li></ul>	94 Smith, PrestonLB								· · · ·	
37       Stroman, GregCB       HEAD COACH: Jay Gruden       HE         57       Sundberg, NickLS       ASST. COACHES: Bill Callahan (Assistant Head Coach/Offensive Line), Matt Cavanaugh (Offensive Coordinator), Chad       Mit         36       Swearinger Sr., D.JS       Englehart (Strength & Conditioning), Torrian Gray (Defensive Backs), Chad Grimm (Dutside Lineback-       Zc         25       Thompson, ChrisRB       Englehart (Strength & Conditioning), Torrian Gray (Defensive Dacks), Paul Kelly (Director of Football       Paul Kelly         56       Vigil, ZachLB       Kavan Latham (Assistant Strength & Conditioning), Kevin O'Connell (Quarterback Coach/Passing       Je         5       Way, TressP       Game Coordinator), Chris O'Hara (Offensive Quality Control), Kirk Olivadotti (Inside Linebackers), Wes       Quality Control), Kirk Olivadotti (Inside Linebackers), Wes         71       Williams       Tenth       Finite Ends), Phil Rauscher (Assistant Offensive Line), Jake Sankal (Assistant Strength & Con-       Sc	87 Sprinkle, JeremyTE	11	-	UL	0-2	JU/	64	C.	i iui iua	
<ul> <li>57 Sundberg, NickLS</li> <li>56 Swearinger Sr., D.JS</li> <li>56 Vigil, ZachLB</li> <li>56 Vigil, ZachLB</li> <li>57 Sundberg, NickLB</li> <li>58 Way, TressP</li> <li>50 Way, TressP</li> <li>51 Williams Trant</li> <li>52 Thompson, ChrisP</li> <li>53 Way, TressP</li> <li>54 Way, TressP</li> <li>55 Way, TressP</li> <li>56 Vigil, ZachP</li> <li>56 Vigil, Zach</li></ul>								_1		HE
36       Swearinger Sr., D.JS         25       Thompson, ChrisRB         56       Vigil, ZachLB         5       Way, TressP         74       Williams Turnt										AS Mo
<ul> <li>25 Thompson, ChrisRB</li> <li>25 Thompson, ChrisRB</li> <li>56 Vigil, ZachLB</li> <li>5 Way, TressP</li> <li>74 Williams Trant</li> </ul>										Zo
56       Vigil, ZachLB       bper lattins, Californ Matthews (belefisive Quality Control), Bet Minisey (Assistant Special Fearis), Bet Minisey (Assista		ers],	Ike Hilliard (Wide Receive	rs], Rar	dy Jorda	an (Runn	ing Backs	s], Paul I	Kelly (Director of Football	Pat
5 Way, Tress										Ga
71 Willing Transfer T   Phillips (Tight Ends), Phil Rauscher (Assistant Offensive Line), Jake Sankal (Assistant Strength & Con-	_									Jet Qua
/ 1 Williams, 11 Entremain 1   ditioning/Nutritionist), James Rowe (Assistant Defensive Backs), Jim Tomsula (Defensive Line)   er		Phillip	os (Tight Ends), Phil Rausch	ner (Ass	istant Of	fensive L	ine), Jake	Sankal (	Assistant Strength & Con-	Sci
	/ i Willidilis, If Efft 1	dition	iing/Nutritionist), James R	owe (As	sistant D	efensive	Backs), J	im Toms	sula (Defensive Line)	ers

								_		
	G	REE	N BA	Y NU	MERI	CAL			PACKERS	
<u>NO.</u>	NAME	POS	НТ	WT	AGE	EXP	COLLEGE		PAUNENS	ł
2	Mason Crosby	K	6-1	207	34	12	Colorado	N	IO. NAME POS	
6	JK Scott	Р	6-6	208	22	R	Alabama	17	7 Adams, Davante WR	
8	Tim Boyle	QΒ	6-4	232	23	R	Eastern Kentucky	9	O Adams, MontraviusDL	
9	DeShone Kizer	QΒ	6-4	235	22	2	Notre Dame		3 Alexander, Jaire CB	
12	Aaron Rodgers	QΒ	6-2	225	34	14	California	8		
17	Davante Adams	WR	6-1	215	25	5	Fresno State			
18	Randall Cobb	WR	5-10	192	28	8	Kentucky	6	, , , ,	
19	Equanimeous St. Brown		6-5	214	21	R	Notre Dame		4 Bell, ByronT/G	
20	Kevin King	CB	6-3	200	23	2	Washington	8	, , ,	
21	Ha Ha Clinton-Dix	S	6-1	208	25	5	Alabama	4	3 Bradley, HunterLS	
22	Darius Jackson	RB	6-0	228	24	3	Eastern Michigan	2	9 Brice, KentrellS	
23	Jaire Alexander	CB	5-10	196	21	R	Louisville	7	5 Bulaga, Bryan T	
27	Josh Jones	S	6-2	220	24	2	North Carolina State	4	2 Burks, OrenLB	
29	Kentrell Brice	S	5-11	200	24	3	Louisiana Tech		9 Burton, Deante CB	
30	Jamaal Williams	RB	6-0	213	23	2	Brigham Young			
31	Davon House	CB	6-0	195	29	8	New Mexico State		7 Clark, KennyDL	
35	Jermaine Whitehead	S	5-11	195	25	2	Auburn	2	, , ,	
36	Raven Greene	S	5-11	197	23	R	James Madison	18		
37	Josh Jackson	CB	6-0	196	22	R	lowa	5	4 Crawford, JamesLB	
38	Tramon Williams	CB	5-11	191	35 24	12	Louisiana Tech Kansas State	2	Crosby, MasonK	
39	Deante Burton	CB	6-2	200		1		7	6 Daniels, MikeDL	
42	Oren Burks Hunter Bradley	LB LS	6-3 6-3	233 241	23 24	R R	Vanderbilt Mississippi State	5		
43 44	Antonio Morrison	LB	6-3 6-1	241	24	к З	Florida	9		
44 50	Blake Martinez	LB	6-2	237	23	3	Stanford			
50	Kyler Fackrell	LB	6-5	245	26	3	Utah State		O Graham, JimmyTE	
52	Clay Matthews	LB	6-3	255	32	10	Southern California		6 Greene, RavenS	
53	Nick Perry	LB	6-3	265	28	7	Southern California	3	1 House, Davon CB	
54	James Crawford	LB	6-2	239	23	R	Illinois	2	2 Jackson, Darius RB	
56	Korey Toomer	LB	6-2	235	29	5	Idaho	3	7 Jackson, Josh CB	
62	Lucas Patrick	G	6-3	313	25	2	Duke	2	7 Jones, JoshS	
63	Corey Linsley	C	6-3	301	27	5	Ohio State	8	4 Kendricks, LanceTE	
64	Justin McCray	G	6-3	317	26	2	Central Florida	2	O King, Kevin CB	
65	Lane Taylor	G	6-3	324	28	6	Oklahoma State	9	-	
69	David Bakhtiari	т	6-4	310	26	6	Colorado			
70	Alex Light	T/G	6-5	309	22	R	Richmond	8	, · · ·	
74	Byron Bell	T/G	6-5	320	29	8	New Mexico	70		
75	, Bryan Bulaga	Т	6-5	314	29	9	lowa	6	3 Linsley, Corey C	
76	Mike Daniels	DL	6-0	310	29	7	lowa	94	4 Lowry, DeanDL	
78	Jason Spriggs	Т	6-6	301	24	3	Indiana	5	O Martinez, BlakeLB	
80	Jimmy Graham	TE	6-7	265	31	9	Miami	5	2 Matthews, ClayLB	
81	Geronimo Allison	WR	6-3	202	24	3	Illinois		4 McCray, JustinG	
82	J'Mon Moore	WR	6-3	205	23	R	Missouri		8 Montgomery, Ty RB	
83	Marquez Valdes-Scantling	WR	6-4	206	23	R	South Florida		2 Moore, J'Mon WR	
84	Lance Kendricks	TE	6-3	250	30	8	Wisconsin			
85	Robert Tonyan	TE	6-5	237	24	1	Indiana State		4 Morrison, AntonioLB	
88	Ty Montgomery	RB	6-0	216	25	4	Stanford	6	2 Patrick, LucasG	
89	Marcedes Lewis	TE	6-6	267	34	13	UCLA	5	3 Perry, NickLB	
90	Montravius Adams	DL	6-4	304	23	2	Auburn	12	2 Rodgers, Aaron QB	
93	Reggie Gilbert	LB	6-3	261	25	1	Arizona	6	-	
94	Dean Lowry	DL	6-6	296	24	3	Northwestern		8 Spriggs, Jason T	
96	Muhammad Wilkerson	DL	6-4	315	28	8	Temple	19		
97	Kenny Clark	DL	6-3	314	22	3	UCLA		5 Taylor, LaneG	
HEAD	COACH: Mike McCarthy									
						-		8	5 Tonyan, RobertTE	

ST. COACHES: Joe Philbin (Offensive Coordinator), Mike Pettine (Defensive Coordinator), Winston uss (Associate Head Coach/Linebackers), Mark Lovat (Strength and Conditioning Coordinator), Ron ok (Special Teams Coordinator), James Campen (Offense – Run Game Coordinator/Offensive Line), trick Graham (Defense – Run Game Coordinator/Inside Linebackers), Jim Hostler (Offense – Pass me Coordinator), Joe Whitt Jr. (Defense – Pass Game Coordinator), Brian Angelichio (Tight Ends), ff Blasko (Assistant Offensive Line), Frank Cignetti Jr. (Quarterbacks), Ryan Downard (Defensive ality Control), Maurice Drayton (Assistant Special Teams), Jay Hayes (Assistant Defensive Line), ott McCurley (Defensive Assistant), Jerry Montgomery (Defensive Line), David Raih (Wide Receiv-s), Jason Simmons (Secondary), Ben Sirmans (Running Backs).

	NU.	NAME PUS
	17	Adams, Davante WR
	90	Adams, MontraviusDL
	23	Alexander, Jaire CB
	81	Allison, Geronimo WR
	69	Bakhtiari, David T
	74	Bell, ByronT/G
	8	Boyle, TimQB
	43	Bradley, HunterLS
	29	Brice, KentrellS
	75	Bulaga, Bryan T
	42	Burks, OrenLB
	39	
		Burton, Deante CB
	97	Clark, KennyDL
	21	Clinton-Dix, Ha HaS
	18	Cobb, Randall WR
	54	Crawford, JamesLB
	2	Crosby, MasonK
	76	Daniels, MikeDL
	51	Fackrell, KylerLB
	93	Gilbert, ReggieLB
	80	Graham, JimmyTE
	36	Greene, RavenS
	31	House, Davon CB
	22	Jackson, Darius RB
	37	Jackson, Josh CB
	27	Jones, JoshS
	84	Kendricks, LanceTE
	20	King, Kevin CB
	9	Kizer, DeShone QB
	89	Lewis, Marcedes TE
	70	Light, AlexT/G
	63	Linsley, CoreyC
	94	Lowry, DeanDL
	50	Martinez, BlakeLB
	52	Matthews, ClayLB
	64	McCray, JustinG
	88	Montgomery, Ty RB
	82	Moore, J'MonWR
	44	Morrison, AntonioLB
	62	Patrick, LucasG
	53	Perry, NickLB
	12	Rodgers, Aaron QB
	6	Scott, JKP
	78	Spriggs, Jason T
	19	St. Brown, Equanimeous WR
	65	Taylor, LaneG
	85	Tonyan, RobertTE
	56	Toomer, KoreyLB
	83	Valdes-Scantling, Marquez WR
	35	Whitehead, Jermaine S
	96	Wilkerson, MuhammadDL
	30	Williams, Jamaal RB
	38	Williams, Tramon CB
	50	

## **National Football League Game Summary**

NFL Copyright © 2018 by The National Football League. All rights reserved. This summary and play-by-play is for the express purpose of assisting media in their coverage of the game; any other use of this material is prohibited without the written permission of the National Football League. Updated: 9/23/2018

Date: Sun	day, 9/23,	/2018		Gre	en Bay Packer at FedE>		Washingt andover, MI		Redskins			Star	t Time: 1:02	PM EDT
					Game	Day W	/eather —							
Game We Played Ou		n Turf: Grass							Temp: 62	2° F (16.7° C) F	lumic		96%, Wind: N utdoor Weath	•
						Officia	als ———							
Line	e Judge:	Wrolstad, ( Johnson, C Helverson,	arl (101)		Umpire: Field Judge: Replay Official:	Lambert				Down Judge: Side Judge:				
						- Lineu	ips ———							
		G	reen Bay Packers						Was	hington Reds	skins			
	Offe	ense			Defense				Offense				Defense	
WR	18 R.Co	bb	DE	96	M.Wilkerson		QB	11	A.Smith		CB	23	Q.Dunbar	
LT	69 D.Ba	khtiari	NT	97	K.Clark		RB	26	A.Peterson		CB	24	J.Norman	
	65 L.Tay	•			M.Daniels		C		T.Bergstrom				F.Moreau	
	63 C.Lin		OLB		C.Matthews		LT		T.Williams				M.Nicholson	
	64 J.Mc	-	ILB		B.Martinez		LG		C.Roullier				D.Swearinger	r
	75 B.Bu	5			A.Morrison		RG		B.Scherff		MLB		Z.Brown	
	80 J.Gra		OLB		N.Perry		RT		M.Moses				M.Foster	
	17 D.Ad				T.Williams		WR		J.Crowder				R.Kerrigan	
	81 G.All				J.Alexander		WR		V.Davis				J.Allen	
	12 A.Ro 30 J.Wil	-			H.Clinton-Dix K.Brice		TE		J.Reed J.Sprinkle				P.Smith D.Payne	
K 2 M Cro	shy P61	Scott CB	- Substitutions -	Δ 1or	les S 35 1 Whitehea	ad S k	K 3 D Honkir	ns P		Substitution		2 13	M Harris WR	18
36 R.Gree K.Fackrell, 78 J.Sprig RB 88 T.M	ne, CB 37 LB 54 J.C gs, WR 83	' J.Jackson, Crawford, L 3 M.Valdes-	- <b>Substitutions</b> - 31 D.House, RB 33 / LB 42 O.Burks, LS B 56 K.Toomer, G 6 Scantling, TE 84 L.H I.Lewis, DL 90 M.Ad	43 H 52 L.F Kendi	.Bradley, LB 51 Patrick, T/G 74 B.Be ricks, TE 85 R.Tonya	ll, T an, S . 94	J.Doctson, S J.Harvey-Cle S.Hamilton,	22 [ mon LB 5 he, V	5 T.Way, WR D.Everett, RB 2 s, CB 41 D.Joh 2 R.Anderson, VR 83 B.Quick,	Substitution: 10 P.Richardso 5 C.Thompson nson, RB 46 K. C 55 C.Dunn, L DL 90 E.Hood,	n, WF , CB 3 Bibbs .B 56	37 G.: 5, S 4 Z.Vig	Stroman, LB 4 8 K.Ladler, LB gil, LS 57 N.Su	10 551 Indberg,
36 R.Gree K.Fackrell, 78 J.Sprig RB 88 T.M	ne, CB 37 LB 54 J.C gs, WR 83	' J.Jackson, Crawford, L 3 M.Valdes-	31 D.House, RB 33 / LB 42 O.Burks, LS - B 56 K.Toomer, G 6 Scantling, TE 84 L.K	43 H 52 L.F Kendi ams,	.Bradley, LB 51 Patrick, T/G 74 B.Be ricks, TE 85 R.Tonya	ll, T an, S . 94	J.Doctson, S J.Harvey-Cle S.Hamilton, T 79 T.Nsekl	22 [ mon LB 5 he, V	5 T.Way, WR D.Everett, RB 2 s, CB 41 D.Joh 2 R.Anderson, VR 83 B.Quick,	10 P.Richardso 5 C.Thompson nson, RB 46 K. C 55 C.Dunn, L	n, WF , CB 3 Bibbs .B 56 , LB 9	37 G.: 5, S 4 Z.Vi <u>c</u> 96 P.N	Stroman, LB 4 8 K.Ladler, LB gil, LS 57 N.Su	10 551 Indberg,
36 R.Gree K.Fackrell, 78 J.Sprig RB 88 T.M D.Lowry	ne, CB 37 LB 54 J.C gs, WR 83 lontgomer	' J.Jackson, Crawford, L 3 M.Valdes-	31 D.House, RB 33 / LB 42 O.Burks, LS B 56 K.Toomer, G 6 Scantling, TE 84 L.H I.Lewis, DL 90 M.Ad	43 H 52 L.F Kendi ams,	.Bradley, LB 51 Patrick, T/G 74 B.Be ricks, TE 85 R.Tonya	II, T an, S . 94	J.Doctson, S J.Harvey-Cle S.Hamilton, T 79 T.Nsekl	22 [ mon LB 5 he, V 98 M	5 T.Way, WR D.Everett, RB 2 s, CB 41 D.Joh 2 R.Anderson, VR 83 B.Quick,	10 P.Richardso 5 C.Thompson nson, RB 46 K. C 55 C.Dunn, L DL 90 E.Hood,	n, WF , CB 3 Bibbs .B 56 , LB 9	37 G.: 5, S 4 Z.Vi <u>c</u> 96 P.N	Stroman, LB 4 8 K.Ladler, LB gil, LS 57 N.Su	10 551 Indberg,
36 R.Gree K.Fackrell, 78 J.Sprig	ne, CB 37 LB 54 J.C gs, WR 83 lontgomer	' J.Jackson, Crawford, L 3 M.Valdes-	31 D.House, RB 33 / LB 42 O.Burks, LS B 56 K.Toomer, G 6 Scantling, TE 84 L.H I.Lewis, DL 90 M.Ad	43 H 52 L.F Kendi ams,	.Bradley, LB 51 Patrick, T/G 74 B.Be ricks, TE 85 R.Tonya	II, T an, S . 94	J.Doctson, S J.Harvey-Cle S.Hamilton, T 79 T.Nsekl T.Settle, DL	22 [ mon LB 5 he, V 98 M	5 T.Way, WR D.Everett, RB 2 s, CB 41 D.Joh 2 R.Anderson, VR 83 B.Quick,	10 P.Richardso 5 C.Thompson nson, RB 46 K. C 55 C.Dunn, L DL 90 E.Hood,	n, WF , CB 3 Bibbs .B 56 , LB 9	37 G.: 5, S 4 Z.Vi <u>c</u> 96 P.N	Stroman, LB 4 8 K.Ladler, LB gil, LS 57 N.Su	10 551 Indberg,
36 R.Gree K.Fackrell, 78 J.Sprig RB 88 T.M D.Lowry QB 9 D.Ki; QB 8 T.Bo	ne, CB 37 LB 54 J.C gs, WR 83 lontgomen zer yle, WR 1	<sup>7</sup> J.Jackson, Crawford, L 3 M.Valdes- ry, TE 89 M	31 D.House, RB 33 / LB 42 O.Burks, LS B 56 K.Toomer, G 6 Scantling, TE 84 L.H I.Lewis, DL 90 M.Ad – <b>Did Not Play</b> — – <b>Not Active</b> — wn, CB 20 K.King, F	43 H 52 L.F Kendi ams,	.Bradley, LB 51 Patrick, T/G 74 B.Be ricks, TE 85 R.Tonya LB 93 R.Gilbert, DL	II, T an, 94 94 (	J.Doctson, S J.Harvey-Cle S.Hamilton, T 79 T.Nsekl T.Settle, DL QB 12 C.McC WR 17 M.Flc	22 [ mon LB 5 he, V 98 M Coy	5 T.Way, WR D.Everett, RB 2 s, CB 41 D.Joh 2 R.Anderson, VR 83 B.Quick, I.Ioannidis	10 P.Richardso 5 C.Thompson nson, RB 46 K. C 55 C.Dunn, L DL 90 E.Hood, Did Not Play Not Active B 32 S.Perine,	n, WF , CB 3 Bibbs B 56 , LB 9	37 G.: 5, S 4 Z.Vi <u>c</u> 96 P.N	Stroman, LB 4 8 K.Ladler, LB gil, LS 57 N.Su McPhee, DL 97	10 51 Indberg, 7
36 R.Gree K.Fackrell, 78 J.Sprig RB 88 T.M D.Lowry QB 9 D.Ki; QB 8 T.Bo	ne, CB 37 LB 54 J.C gs, WR 83 lontgomen zer yle, WR 1	2 J.Jackson, Crawford, L 3 M.Valdes- ry, TE 89 M 9 E.St. Bro	31 D.House, RB 33 / LB 42 O.Burks, LS B 56 K.Toomer, G 6 Scantling, TE 84 L.H I.Lewis, DL 90 M.Ad – <b>Did Not Play</b> — – <b>Not Active</b> — wn, CB 20 K.King, F	43 H 52 L.F Kendi ams,	.Bradley, LB 51 Patrick, T/G 74 B.Be ricks, TE 85 R.Tonya LB 93 R.Gilbert, DL	II, T an, S . 94	J.Doctson, S J.Harvey-Cle S.Hamilton, T 79 T.Nsekl T.Settle, DL QB 12 C.McC QB 12 C.McC WR 17 M.Flc G.Christian,	22 [ mon LB 5 he, V 98 M Coy Coy G 77	5 T.Way, WR D.Everett, RB 2 s, CB 41 D.Joh 2 R.Anderson, VR 83 B.Quick, I.Ioannidis 5 30 T.Apke, R S.Lauvao, DT	10 P.Richardso 5 C.Thompson nson, RB 46 K. C 55 C.Dunn, L DL 90 E.Hood, Did Not Play Not Active B 32 S.Perine,	n, WF , CB 3 Bibbs B 56 , LB 9	37 G.: 5, S 4 Z.Vi <u>c</u> 96 P.N	Stroman, LB 4 8 K.Ladler, LB gil, LS 57 N.Su McPhee, DL 97	10 51 Indberg, 7
36 R.Gree K.Fackrell, 78 J.Sprig RB 88 T.M D.Lowry QB 9 D.Ki: QB 8 T.Bo J.Jones, T	ne, CB 37 LB 54 J.C gs, WR 83 lontgomen zer yle, WR 1	2 J.Jackson, Crawford, L 3 M.Valdes- ry, TE 89 M 9 E.St. Bro	31 D.House, RB 33 / LB 42 O.Burks, LS B 56 K.Toomer, G 6 Scantling, TE 84 L.H I.Lewis, DL 90 M.Ad – <b>Did Not Play</b> — – <b>Not Active</b> — wn, CB 20 K.King, F	43 H 52 L.F Kendi ams,	Bradley, LB 51 Patrick, T/G 74 B.Be ricks, TE 85 R.Tonya LB 93 R.Gilbert, DL	II, T	J.Doctson, S J.Harvey-Cle S.Hamilton, T 79 T.Nsekl T.Settle, DL QB 12 C.McC QB 12 C.McC WR 17 M.Flc G.Christian,	22 [ mon LB 5 he, V 98 M Coy Coy G 77	5 T.Way, WR D.Everett, RB 2 s, CB 41 D.Joh 2 R.Anderson, VR 83 B.Quick, I.Ioannidis 5 30 T.Apke, R S.Lauvao, DT	10 P.Richardso 5 C.Thompson nson, RB 46 K. C 55 C.Dunn, L DL 90 E.Hood, Did Not Play Not Active B 32 S.Perine,	n, WF , CB 3 Bibbs B 56 , LB 9	37 G.: 5, S 4 Z.Vi <u>c</u> 96 P.N	Stroman, LB 4 8 K.Ladler, LB gil, LS 57 N.Su McPhee, DL 97	10 51 Indberg, 7
36 R.Gree K.Fackrell, 78 J.Sprig RB 88 T.M D.Lowry QB 9 D.Ki; QB 8 T.Bo	ne, CB 37 LB 54 J.C gs, WR 83 lontgomen zer yle, WR 1	2 J.Jackson, Crawford, L 3 M.Valdes- ry, TE 89 M 9 E.St. Bro	31 D.House, RB 33 / LB 42 O.Burks, LS B 56 K.Toomer, G 6 Scantling, TE 84 L.H I.Lewis, DL 90 M.Ad – <b>Did Not Play</b> — – <b>Not Active</b> — wn, CB 20 K.King, R 2 J.Moore	43 H 52 L.F Kendi ams,	Bradley, LB 51 Patrick, T/G 74 B.Be ricks, TE 85 R.Tonya LB 93 R.Gilbert, DL	II, T	J.Doctson, S J.Harvey-Cle S.Hamilton, T 79 T.Nsekl T.Settle, DL QB 12 C.McC WR 17 M.Flc G.Christian,	22 [ mon LB 5 he, V 98 M Coy Coy G 77	5 T.Way, WR D.Everett, RB 2 s, CB 41 D.Joh 2 R.Anderson, VR 83 B.Quick, I.Ioannidis 5 30 T.Apke, R S.Lauvao, DT	10 P.Richardso 5 C.Thompson nson, RB 46 K. C 55 C.Dunn, L DL 90 E.Hood, Did Not Play Not Active B 32 S.Perine, 99 C.Brantley	n, WF , CB 3 Bibbs B 56 , LB 9	37 G.: 5, S 4 Z.Vi <u>c</u> 96 P.N	Stroman, LB 4 8 K.Ladler, LB gil, LS 57 N.Su McPhee, DL 97	10 51 Indberg, 7
36 R.Gree K.Fackrell, 78 J.Sprig RB 88 T.M D.Lowry QB 9 D.Ki: QB 8 T.Bo J.Jones, T	ne, CB 37 LB 54 J.C gs, WR 83 lontgomen zer yle, WR 1 /G 70 A.Li	2 J.Jackson, Crawford, L 3 M.Valdes- ry, TE 89 M 9 E.St. Bro	31 D.House, RB 33 / LB 42 O.Burks, LS - B 56 K.Toomer, G 6 Scantling, TE 84 L.H I.Lewis, DL 90 M.Ad - Did Not Play — - Not Active — wn, CB 20 K.King, F 2 J.Moore (41)	43 H 52 L.F Kendi ams,	Bradley, LB 51 Patrick, T/G 74 B.Be ricks, TE 85 R.Tonya LB 93 R.Gilbert, DL	II, T	J.Doctson, S J.Harvey-Cle S.Hamilton, T 79 T.Nsekl T.Settle, DL QB 12 C.McC WR 17 M.Flc G.Christian, e () & miss D.Hopkins	22 [ mon LB 5 he, V 98 M Coy Coy G 77	5 T.Way, WR D.Everett, RB 2 s, CB 41 D.Joh 2 R.Anderson, VR 83 B.Quick, I.Ioannidis 5 30 T.Apke, R S.Lauvao, DT	10 P.Richardso 5 C.Thompson nson, RB 46 K. C 55 C.Dunn, L DL 90 E.Hood, Did Not Play Not Active B 32 S.Perine, 99 C.Brantley (35)	n, WF , CB 3 Bibbs B 56 , LB 9 , CB 39	37 G.: 5, S 4 Z.Vi <u>c</u> 96 P.N	Stroman, LB 4 8 K.Ladler, LB gil, LS 57 N.Su McPhee, DL 97	40 3 51 1ndberg, 7
36 R.Gree K.Fackrell, 78 J.Sprig RB 88 T.M D.Lowry QB 9 D.Ki: QB 8 T.Bo J.Jones, T M.Crosby	ne, CB 37 LB 54 J.C gs, WR 83 lontgomen zer yle, WR 1 /G 70 A.Li	2 J.Jackson, Crawford, L 3 M.Valdes- ry, TE 89 M 9 E.St. Bro ight, WR 82	31 D.House, RB 33 / LB 42 O.Burks, LS 4 B 56 K.Toomer, G 6 Scantling, TE 84 L.H I.Lewis, DL 90 M.Ad - Did Not Play — - Not Active — wn, CB 20 K.King, F 2 J.Moore (41) Packers	43 H 52 L.F Kendi ams,	Bradley, LB 51 Patrick, T/G 74 B.Be ricks, TE 85 R.Tonya LB 93 R.Gilbert, DL	II, T	J.Doctson, S J.Harvey-Cle S.Hamilton, T 79 T.Nsekl T.Settle, DL QB 12 C.McC WR 17 M.Flc G.Christian, () & miss D.Hopkins 1	22 [ mon LB 5 he, V 98 M Coy Coy G 77	5 T.Way, WR D.Everett, RB 2 s, CB 41 D.Joh 2 R.Anderson, VR 83 B.Quick, I.Ioannidis 5 30 T.Apke, R S.Lauvao, DT	10 P.Richardso 5 C.Thompson nson, RB 46 K. C 55 C.Dunn, L DL 90 E.Hood, Did Not Play Not Active B 32 S.Perine, 99 C.Brantley (35) 3	n, WF , CB 3 Bibbs B 56 , LB 9 , CB 39 CB 39	37 G.: 5, S 4 Z.Vi <u>c</u> 96 P.N	Stroman, LB 4 8 K.Ladler, LB gil, LS 57 N.Su McPhee, DL 97 lexander, T 74	40 3 51 Indberg, 7 4 <b>Total</b>
36 R.Gree K.Fackrell, 78 J.Sprig RB 88 T.M D.Lowry QB 9 D.Ki: QB 8 T.Bo J.Jones, T M.Crosby VISITOR: HOME:	ne, CB 37 LB 54 J.C gs, WR 83 lontgomer zer yle, WR 1 /G 70 A.Li	' J.Jackson, Crawford, L 3 M.Valdes- ry, TE 89 M .9 E.St. Bro ight, WR 8. Green Bay Washington	31 D.House, RB 33 / LB 42 O.Burks, LS 4 B 56 K.Toomer, G 6 Scantling, TE 84 L.H I.Lewis, DL 90 M.Ad - Did Not Play — - Not Active — wn, CB 20 K.King, F 2 J.Moore (41) Packers n Redskins	43 H 32 L.F Kendi ams, RB 22	.Bradley, LB 51 Patrick, T/G 74 B.Be ricks, TE 85 R.Tonya LB 93 R.Gilbert, DL D.Jackson, S 27 Field Goals	II, T an, S . 94 ( s (made [ coring	J.Doctson, S J.Harvey-Cle S.Hamilton, T 79 T.Nsekl T.Settle, DL QB 12 C.McC WR 17 M.Flc G.Christian, e () & miss D.Hopkins 1 0 14	22 [ mon LB 5 he, V 98 M Coy Coy G 77	5 T.Way, WR D.Everett, RB 2 s, CB 41 D.Joh 2 R.Anderson, VR 83 B.Quick, I.Ioannidis 5 30 T.Apke, R S.Lauvao, DT <b>2</b> 10	10 P.Richardso 5 C.Thompson nson, RB 46 K. C 55 C.Dunn, L DL 90 E.Hood, Did Not Play Not Active B 32 S.Perine, 99 C.Brantley (35) 3 7	n, WF , CB 3 Bibbs B 56 , LB 9 , CB 39 CB 39 CB 39 4 0	37 G.: 5, S 4 Z.Vi <u>c</u> 96 P.N	Stroman, LB 4 8 K.Ladler, LB gil, LS 57 N.Su McPhee, DL 97 lexander, T 74	40 3 51 indberg, 7 4 <b>Total</b> 17 31
36 R.Gree K.Fackrell, 78 J.Sprig RB 88 T.M D.Lowry QB 9 D.Ki: QB 8 T.Bo J.Jones, T M.Crosby VISITOR: HOME:	ne, CB 37 LB 54 J.C gs, WR 83 lontgomen zer yle, WR 1 /G 70 A.Li	2 J.Jackson, Crawford, L 3 M.Valdes- ry, TE 89 M 9 E.St. Bro ight, WR 82 Green Bay Washington <b>Time</b>	<ul> <li>B1 D.House, RB 33 / LB 42 O.Burks, LS</li> <li>B 56 K.Toomer, G 6</li> <li>Scantling, TE 84 L.H</li> <li>Lewis, DL 90 M.Ad</li> <li>Did Not Play —</li> <li>Not Active —</li> <li>wn, CB 20 K.King, F</li> <li>2 J.Moore (41)</li> <li>Packers</li> <li>n Redskins</li> <li>Play Description</li> </ul>	43 H 52 L.F Kendu ams, 28 22	Bradley, LB 51 Patrick, T/G 74 B.Be ricks, TE 85 R.Tonya LB 93 R.Gilbert, DL D.Jackson, S 27 Field Goals Stra Point) (Drive	II, T an, . 94 ( s (made [ coring Info)	J.Doctson, S J.Harvey-Cle S.Hamilton, T 79 T.Nsekl T.Settle, DL QB 12 C.McC WR 17 M.Flc G.Christian, e () & miss D.Hopkins 1 0 14 Plays	22 I mon LB 5. he, V 98 M Coy G 77 ed) _	5 T.Way, WR D.Everett, RB 2 s, CB 41 D.Joh 2 R.Anderson, VR 83 B.Quick, I.Ioannidis 5 30 T.Apke, R S.Lauvao, DT 2 10 14	10 P.Richardso 5 C.Thompson nson, RB 46 K. C 55 C.Dunn, L DL 90 E.Hood, Did Not Play Not Active B 32 S.Perine, 99 C.Brantley (35) 3 7	n, WF , CB 3 Bibbs B 56 , LB 9 , CB 39 CB 39 CB 39 4 0	37 G.: 5, S 4 Z.Vi <u>c</u> 96 P.N	Stroman, LB 4 8 K.Ladler, LB gil, LS 57 N.Su McPhee, DL 97 lexander, T 74 lexander, T 74 0	40 3 51 indberg 7 4 <b>Total</b> 17 31
36 R.Gree K.Fackrell, 78 J.Sprig RB 88 T.M D.Lowry QB 9 D.Ki: QB 8 T.Bo J.Jones, T M.Crosby VISITOR:	ne, CB 37 LB 54 J.C gs, WR 83 lontgomer zer yle, WR 1 /G 70 A.Li	2 J.Jackson, Crawford, L 3 M.Valdes- ry, TE 89 M 9 E.St. Bro ight, WR 82 Green Bay Washington Time 12:54	<ul> <li>B1 D.House, RB 33 / LB 42 O.Burks, LS</li> <li>B 56 K.Toomer, G 6</li> <li>Scantling, TE 84 L.H</li> <li>Lewis, DL 90 M.Ad</li> <li>Did Not Play —</li> <li>Not Active —</li> <li>wn, CB 20 K.King, R</li> <li>2 J.Moore (41)</li> <li>Packers</li> <li>n Redskins</li> <li>Play Description</li> <li>P.Richardson 46 y</li> </ul>	43 H 32 L.F Kendi ams, 28 22 28 22 29 21 20	Bradley, LB 51 Patrick, T/G 74 B.Be ricks, TE 85 R.Tonya LB 93 R.Gilbert, DL D.Jackson, S 27 Field Goals Field Goals Stra Point) (Drive ass from A.Smith (D	II, T an, S . 94 ( ( s (made [ coring Info) .Hopkin:	J.Doctson, S J.Harvey-Cle S.Hamilton, T 79 T.Nsekl T.Settle, DL QB 12 C.McC WR 17 M.Flc G.Christian, e () & misse D.Hopkins 1 0 14 Plays s kick) (4-75	22 I mon LB 5. he, V 98 M Coy G 77 ed) _	5 T.Way, WR D.Everett, RB 2 s, CB 41 D.Joh 2 R.Anderson, VR 83 B.Quick, I.Ioannidis 5 30 T.Apke, R S.Lauvao, DT 2 10 14	10 P.Richardso 5 C.Thompson nson, RB 46 K. C 55 C.Dunn, L DL 90 E.Hood, Did Not Play Not Active B 32 S.Perine, 99 C.Brantley (35) 3 7	n, WF , CB 3 Bibbs B 56 , LB 9 , CB 39 CB 39 CB 39 4 0	37 G.: 5, S 4 Z.Vi <u>c</u> 96 P.N	Stroman, LB 4 8 K.Ladler, LB gil, LS 57 N.Su McPhee, DL 97 lexander, T 74	40 3 51 indberg, 7 4 <b>Total</b> 17 31 Home
36 R.Gree K.Fackrell, 78 J.Sprig RB 88 T.M D.Lowry QB 9 D.Ki; QB 8 T.Bo J.Jones, T M.Crosby VISITOR: HOME:	ne, CB 37 LB 54 J.C gs, WR 83 lontgomen zer yle, WR 1 /G 70 A.Li	2 J.Jackson, Crawford, L 3 M.Valdes- ry, TE 89 M 9 E.St. Bro ight, WR 82 Green Bay Washington Time 12:54 2:14	<ul> <li>B1 D.House, RB 33 / LB 42 O.Burks, LS</li> <li>B 56 K.Toomer, G 6</li> <li>Scantling, TE 84 L.H</li> <li>Lewis, DL 90 M.Ad</li> <li>Did Not Play —</li> <li>Not Active —</li> <li>wn, CB 20 K.King, R</li> <li>2 J.Moore (41)</li> <li>Packers</li> <li>n Redskins</li> <li>Play Description</li> <li>P.Richardson 46 y</li> <li>A.Peterson 2 yd. r</li> </ul>	43 H 52 L.F Kendi ams, 88 22 88 22 88 22 9 9 1 (Ex run (I	Bradley, LB 51 Patrick, T/G 74 B.Be ricks, TE 85 R.Tonya LB 93 R.Gilbert, DL D.Jackson, S 27 Field Goals Field Goals Ctra Point) (Drive ass from A.Smith (D D.Hopkins kick) (10-	II, T an, S . 94 ( ( s (made [ coring Info) .Hopkin:	J.Doctson, S J.Harvey-Cle S.Hamilton, T 79 T.Nsekl T.Settle, DL QB 12 C.McC WR 17 M.Flc G.Christian, e () & misse D.Hopkins 1 0 14 Plays s kick) (4-75	22 I mon LB 5. he, V 98 M Coy G 77 ed) _	5 T.Way, WR D.Everett, RB 2 s, CB 41 D.Joh 2 R.Anderson, VR 83 B.Quick, I.Ioannidis 5 30 T.Apke, R S.Lauvao, DT 2 10 14	10 P.Richardso 5 C.Thompson nson, RB 46 K. C 55 C.Dunn, L DL 90 E.Hood, Did Not Play Not Active B 32 S.Perine, 99 C.Brantley (35) 3 7	n, WF , CB 3 Bibbs B 56 , LB 9 , CB 39 CB 39 CB 39 4 0	37 G.: 5, S 4 Z.Vi <u>c</u> 96 P.N	Stroman, LB 4 8 K.Ladler, LB 9il, LS 57 N.Su McPhee, DL 97 lexander, T 74 0 0 0 Visitor	40 3 51 Indberg 7 4 <b>Total</b> 17 31 Home
36 R.Gree K.Fackrell, 78 J.Sprig RB 88 T.M D.Lowry QB 9 D.Ki: QB 8 T.Bo J.Jones, T M.Crosby VISITOR: HOME: <b>Team</b> Redskins Redskins	ne, CB 37 LB 54 J.C gs, WR 83 lontgomen zer yle, WR 1 /G 70 A.Li	2 J.Jackson, Crawford, L 3 M.Valdes- ry, TE 89 M 9 E.St. Bro ight, WR 82 Green Bay Washington Time 12:54 2:14	<ul> <li>B1 D.House, RB 33 / LB 42 O.Burks, LS</li> <li>B 56 K.Toomer, G 6</li> <li>Scantling, TE 84 L.H</li> <li>Lewis, DL 90 M.Ad</li> <li>Did Not Play —</li> <li>Not Active —</li> <li>wn, CB 20 K.King, R</li> <li>2 J.Moore (41)</li> <li>Packers</li> <li>n Redskins</li> <li>Play Description</li> <li>P.Richardson 46 y</li> </ul>	43 H 52 L.F Kendi ams, 88 22 88 22 88 22 9 9 1 (Ex run (I	Bradley, LB 51 Patrick, T/G 74 B.Be ricks, TE 85 R.Tonya LB 93 R.Gilbert, DL D.Jackson, S 27 Field Goals Field Goals Ctra Point) (Drive ass from A.Smith (D D.Hopkins kick) (10-	II, T an, S . 94 ( ( s (made [ coring Info) .Hopkin:	J.Doctson, S J.Harvey-Cle S.Hamilton, T 79 T.Nsekl T.Settle, DL QB 12 C.McC WR 17 M.Flc G.Christian, e () & misse D.Hopkins 1 0 14 Plays s kick) (4-75	22 I mon LB 5. he, V 98 M Coy G 77 ed) _	5 T.Way, WR D.Everett, RB 2 s, CB 41 D.Joh 2 R.Anderson, VR 83 B.Quick, I.Ioannidis 5 30 T.Apke, R S.Lauvao, DT 2 10 14	10 P.Richardso 5 C.Thompson nson, RB 46 K. C 55 C.Dunn, L DL 90 E.Hood, Did Not Play Not Active B 32 S.Perine, 99 C.Brantley (35) 3 7	n, WF , CB 3 Bibbs B 56 , LB 9 , CB 39 CB 39 CB 39 4 0	37 G.: 5, S 4 Z.Vi <u>c</u> 96 P.N	Stroman, LB 4 8 K.Ladler, LB 9jil, LS 57 N.Su 4cPhee, DL 97 lexander, T 74 0 0 0 Visitor 0	40 3 51 Indberg, 7 4 4 <b>Total</b> 17 31 <b>Home</b>
36 R.Gree K.Fackrell, 78 J.Sprig RB 88 T.M D.Lowry QB 9 D.Ki: QB 8 T.Bo J.Jones, T M.Crosby VISITOR: HOME: Ceam Ledskins Ledskins Ledskins Ledskins	ne, CB 37 LB 54 J.C gs, WR 83 lontgomen zer yle, WR 1 /G 70 A.Li Qtr 1 1	2 J.Jackson, Crawford, L 3 M.Valdes- ry, TE 89 M 9 E.St. Bro ight, WR 82 Green Bay Washington Uashington Time 12:54 2:14 12:52	<ul> <li>B1 D.House, RB 33 / LB 42 O.Burks, LS</li> <li>B 56 K.Toomer, G 6</li> <li>Scantling, TE 84 L.H</li> <li>Lewis, DL 90 M.Ad</li> <li>Did Not Play —</li> <li>Not Active —</li> <li>wn, CB 20 K.King, R</li> <li>2 J.Moore (41)</li> <li>Packers</li> <li>n Redskins</li> <li>Play Description</li> <li>P.Richardson 46 y</li> <li>A.Peterson 2 yd. r</li> </ul>	43 H 52 L.F Kendi ams, RB 22 RB 22 T (Example 1) rd. pa rd. pa rd. pa	Bradley, LB 51 Patrick, T/G 74 B.Be ricks, TE 85 R.Tonya LB 93 R.Gilbert, DL D.Jackson, S 27 Field Goals Trial Point) (Drive ass from A.Smith (D D.Hopkins kick) (10- Goal (9-52, 4:22)	II, T an, 5 .94 (0 s (made [ coring Info) .Hopkins .79, 6:0-	J.Doctson, S J.Harvey-Cle S.Hamilton, T 79 T.Nsekl T.Settle, DL QB 12 C.McC WR 17 M.Flc G.Christian, e () & miss D.Hopkins 1 0 14 Plays s kick) (4-75 14)	22 I mon LB 5 he, V 98 M Coy wd, 9 G 77 ed) -	5 T.Way, WR D.Everett, RB 2 s, CB 41 D.Joh 2 R.Anderson, VR 83 B.Quick, I.Ioannidis 5 30 T.Apke, R S.Lauvao, DT 2 10 14	10 P.Richardso 5 C.Thompson nson, RB 46 K. C 55 C.Dunn, L DL 90 E.Hood, Did Not Play Not Active B 32 S.Perine, 99 C.Brantley (35) 3 7	n, WF , CB 3 Bibbs B 56 , LB 9 , CB 39 CB 39 CB 39 4 0	37 G.: 5, S 4 Z.Vi <u>c</u> 96 P.N	Stroman, LB 4 8 K.Ladler, LB 9jil, LS 57 N.Su McPhee, DL 97 lexander, T 74 0 0 0 Visitor 0 0	40 3 51 Indberg 7 4 4 <b>Tota</b> 17 31 <b>Hom</b> 1 1
36 R.Gree K.Fackrell, 78 J.Sprig RB 88 T.M D.Lowry QB 9 D.Ki: QB 8 T.Bo J.Jones, T M.Crosby VISITOR: HOME:	ne, CB 37 LB 54 J.C gs, WR 83 lontgomen zer yle, WR 1 /G 70 A.Li /G 70 A.Li 2 <b>Qtr</b> 1 1 2	2 J.Jackson, Crawford, L 3 M.Valdes- ry, TE 89 M 9 E.St. Bro ight, WR 82 Green Bay Washington Time 12:54 2:14 12:52 4:26	<ul> <li>B1 D.House, RB 33 / LB 42 O.Burks, LS</li> <li>B 56 K.Toomer, G 6</li> <li>Scantling, TE 84 L.H.</li> <li>Lewis, DL 90 M.Ad</li> <li>Did Not Play —</li> <li>Not Active —</li> <li>wn, CB 20 K.King, F</li> <li>2 J.Moore (41)</li> <li>Packers</li> <li>n Redskins</li> <li>Play Description</li> <li>P.Richardson 46 y</li> <li>A.Peterson 2 yd. r</li> <li>M.Crosby 41 yd. F</li> </ul>	43 H <sup>52</sup> L.F Kendu ams, RB 22 RB 22 rd. pa rd. pa run (I Field u ass f	Bradley, LB 51 Patrick, T/G 74 B.Be ricks, TE 85 R.Tonya LB 93 R.Gilbert, DL D.Jackson, S 27 Field Goals Tra Point) (Drive ass from A.Smith (D D.Hopkins kick) (10- Goal (9-52, 4:22) rom A.Smith (D.Hop	II, T an, 5 .94 .94 (0 s (made [ coring Info) .Hopkin: .79, 6:0- okins kic	J.Doctson, S J.Harvey-Cle S.Hamilton, T 79 T.Nsekl T.Settle, DL QB 12 C.McC WR 17 M.Flc G.Christian, e () & miss D.Hopkins 1 0 14 Plays s kick) (4-75 (4) ck) (8-98, 3:	22 [ mon LB 5. he, V 98 M Coy wyd, 9 G 77 ed) -	5 T.Way, WR D.Everett, RB 2 s, CB 41 D.Joh 2 R.Anderson, VR 83 B.Quick, I.Ioannidis 5 30 T.Apke, R S.Lauvao, DT 2 10 14	10 P.Richardso 5 C.Thompson nson, RB 46 K. C 55 C.Dunn, L DL 90 E.Hood, Did Not Play Not Active B 32 S.Perine, 99 C.Brantley (35) 3 7	n, WF , CB 3 Bibbs B 56 , LB 9 , CB 39 CB 39 CB 39 4 0	37 G.: 5, S 4 Z.Vi <u>c</u> 96 P.N	Stroman, LB 4 8 K.Ladler, LB 9il, LS 57 N.Su McPhee, DL 97 lexander, T 74 0 0 0 Visitor 0 0 3	40 3 51 indberg 7 4 4 <b>Total</b> 17 31 Homo 1 4 1 2
36 R.Gree K.Fackrell, 78 J.Sprig RB 88 T.M D.Lowry QB 9 D.Ki: QB 8 T.Bo J.Jones, T M.Crosby VISITOR: HOME: Ceam Redskins Redskins Redskins Redskins Redskins Redskins Redskins Redskins Redskins Redskins Redskins	ne, CB 37 LB 54 J.C gs, WR 83 lontgomen zer yle, WR 1 /G 70 A.Li Qtr 1 1 2 2 2	2 J.Jackson, Crawford, L 3 M.Valdes- ry, TE 89 M .9 E.St. Bro ight, WR 82 Green Bay Washington Time 12:54 2:14 12:52 4:26 2:15	<ul> <li>B1 D.House, RB 33 / LB 42 O.Burks, LS 6</li> <li>B 56 K.Toomer, G 6</li> <li>Scantling, TE 84 L.H.</li> <li>Lewis, DL 90 M.Ad</li> <li>Did Not Play —</li> <li>Not Active —</li> <li>wn, CB 20 K.King, F</li> <li>2 J.Moore</li></ul>	43 H <sup>52</sup> L.F Kendi ams, RB 22 RB 22 RB 22 rd. pa run (l rield l ass f ass f	Bradley, LB 51 Patrick, T/G 74 B.Be ricks, TE 85 R.Tonya LB 93 R.Gilbert, DL D.Jackson, S 27 Field Goals Trian Point) (Drive ass from A.Smith (D D.Hopkins kick) (10- Goal (9-52, 4:22) rom A.Smith (D.Hop rom A.Rodgers (M.C	II, T an, S .94 .94 (0 s (made [ coring Info) .Hopkin: -79, 6:0- okins kic Crosby ki	J.Doctson, S J.Harvey-Cle S.Hamilton, T 79 T.Nsekl T.Settle, DL QB 12 C.McC WR 17 M.Flc G.Christian, e () & miss D.Hopkins 1 0 14 Plays s kick) (4-75 4) ck) (8-98, 3:: ick) (4-76, 2	22 [ mon LB 5. he, V 98 M Coy wyd, 9 G 77 ed) -	5 T.Way, WR D.Everett, RB 2 s, CB 41 D.Joh 2 R.Anderson, VR 83 B.Quick, I.Ioannidis 5 30 T.Apke, R S.Lauvao, DT 2 10 14	10 P.Richardso 5 C.Thompson nson, RB 46 K. C 55 C.Dunn, L DL 90 E.Hood, Did Not Play Not Active B 32 S.Perine, 99 C.Brantley (35) 3 7	n, WF , CB 3 Bibbs B 56 , LB 9 , CB 39 CB 39 CB 39 4 0	37 G.: 5, S 4 Z.Vi <u>c</u> 96 P.N	Stroman, LB 4 8 K.Ladler, LB 9il, LS 57 N.Su 4cPhee, DL 97 lexander, T 74 0 0 0 Visitor 0 3 3 3	40 3 51 indberg 7 <b>Total</b> 17 31 <b>Hom</b> 1 1 1 2 2
36 R.Gree K.Fackrell, 78 J.Sprig RB 88 T.M D.Lowry QB 9 D.Ki: QB 8 T.Bo J.Jones, T M.Crosby VISITOR: HOME: HOME: Ceam Redskins Redskins Redskins	ne, CB 37 LB 54 J.C gs, WR 83 lontgomen zer yle, WR 1 /G 70 A.Li Qtr 1 1 2 2 2 2 2	Y J.Jackson, Crawford, L 3 M.Valdes- ry, TE 89 M 9 E.St. Bro ight, WR 82 Green Bay Washington Time 12:54 2:14 12:52 4:26 2:15 0:21	<ul> <li>B1 D.House, RB 33 / LB 42 O.Burks, LS 6</li> <li>B 56 K.Toomer, G 6</li> <li>Scantling, TE 84 L.H.</li> <li>Lewis, DL 90 M.Ad</li> <li>Did Not Play —</li> <li>Not Active —</li> <li>wn, CB 20 K.King, F</li> <li>2 J.Moore</li></ul>	43 H i2 L.F Kendu ams, RB 222 RB 222 rd. pa rd. pa run (I Field I ass fi run (I	Bradley, LB 51 Patrick, T/G 74 B.Be ricks, TE 85 R.Tonya LB 93 R.Gilbert, DL D.Jackson, S 27 Field Goals Field Goals Stra Point) (Drive ass from A.Smith (D D.Hopkins kick) (10- Goal (9-52, 4:22) rom A.Smith (D.Hop rom A.Rodgers (M.C D.Hopkins kick) (5-7	II, T an, 5 .94 .94 (0 s (made [ coring Info) .Hopkins .79, 6:0 okins kic Crosby ki 74, 1:54	J.Doctson, S J.Harvey-Cle S.Hamilton, T 79 T.Nsekl T.Settle, DL QB 12 C.McC WR 17 M.Flc G.Christian, e () & miss D.Hopkins 1 0 14 Plays s kick) (4-75 4) ck) (8-98, 3:: tick) (4-76, 2 c)	22 [ mon LB 5 he, V 98 M Coy G 77 ed) - 5, 2:( 14) ::11)	5 T.Way, WR D.Everett, RB 2 s, CB 41 D.Joh 2 R.Anderson, VR 83 B.Quick, I.Ioannidis 5 30 T.Apke, R S.Lauvao, DT 2 10 14	10 P.Richardso 5 C.Thompson nson, RB 46 K. C 55 C.Dunn, L DL 90 E.Hood, Did Not Play Not Active B 32 S.Perine, 99 C.Brantley (35) 3 7	n, WF , CB 3 Bibbs B 56 , LB 9 , CB 39 CB 39 CB 39 4 0	37 G.: 5, S 4 Z.Vi <u>c</u> 96 P.N	Stroman, LB 4 8 K.Ladler, LB 9il, LS 57 N.Su McPhee, DL 97 lexander, T 74 0 0 0 <b>Visitor</b> 0 0 3 3 10	40 3 51 indberg, 7 4 <b>Total</b> 17 31 <b>Home</b> 2 14 14 2 2 2 2
36 R.Gree K.Fackrell, 78 J.Sprig RB 88 T.M D.Lowry QB 9 D.Ki: QB 8 T.Bo J.Jones, T M.Crosby VISITOR: HOME: Feam Redskins Redskins Redskins Redskins Redskins Redskins Redskins Redskins Redskins	ne, CB 37 LB 54 J.C gs, WR 83 lontgomen zer yle, WR 1 /G 70 A.Li /G 70 A.Li 1 1 2 2 2 2 2 2 2	Y J.Jackson, Crawford, L 3 M.Valdes- ry, TE 89 M 9 E.St. Bro ight, WR 82 Green Bay Washington Time 12:54 2:14 12:52 4:26 2:15 0:21 7:58	<ul> <li>B1 D.House, RB 33 / LB 42 O.Burks, LS</li> <li>B 56 K.Toomer, G 6</li> <li>Scantling, TE 84 L.H</li> <li>Lewis, DL 90 M.Ad</li> <li>Did Not Play —</li> <li>Not Active —</li> <li>wn, CB 20 K.King, F</li> <li>2 J.Moore (41)</li> <li>Packers</li> <li>n Redskins</li> <li>Play Description</li> <li>P.Richardson 46 y</li> <li>A.Peterson 2 yd. p</li> <li>G.Allison 64 yd. p:</li> <li>A.Peterson 2 yd. r</li> <li>M.Crosby 41 yd. F</li> <li>J.Crowder 9 yd. p</li> <li>G.Allison 64 yd. p:</li> <li>A.Peterson 2 yd. r</li> </ul>	43 H <sup>52</sup> L.F Kendi ams, RB 222 RB 222 rd. pa run (I <sup>5</sup> reld u ass fr ass fr run (I ss fro	Bradley, LB 51 Patrick, T/G 74 B.Be ricks, TE 85 R.Tonya LB 93 R.Gilbert, DL D.Jackson, S 27 Field Goals Field Goals Stra Point) (Drive ass from A.Smith (D D.Hopkins kick) (10- Goal (9-52, 4:22) rom A.Smith (D.Hop rom A.Rodgers (M.Cr D.Hopkins kick) (5-7 pm A.Rodgers (M.Cr	II, T an, 5 .94 .94 (0 s (made [ coring Info) .Hopkins .79, 6:0 okins kic Crosby ki 74, 1:54	J.Doctson, S J.Harvey-Cle S.Hamilton, T 79 T.Nsekl T.Settle, DL QB 12 C.McC WR 17 M.Flc G.Christian, e () & miss D.Hopkins 1 0 14 Plays s kick) (4-75 4) ck) (8-98, 3:: tick) (4-76, 2 c)	22 [ mon LB 5 he, V 98 M Coy G 77 ed) - 5, 2:( 14) ::11)	5 T.Way, WR D.Everett, RB 2 s, CB 41 D.Joh 2 R.Anderson, VR 83 B.Quick, I.Ioannidis 5 30 T.Apke, R S.Lauvao, DT 2 10 14	10 P.Richardso 5 C.Thompson nson, RB 46 K. C 55 C.Dunn, L DL 90 E.Hood, Did Not Play Not Active B 32 S.Perine, 99 C.Brantley (35) 3 7	n, WF , CB 3 Bibbs B 56 , LB 9 , CB 39 CB 39 CB 39 4 0	37 G.: 5, S 4 Z.Vi <u>c</u> 96 P.N	Stroman, LB 4 8 K.Ladler, LB 9il, LS 57 N.Su McPhee, DL 97 lexander, T 74 0 0 0 <b>Visitor</b> 0 0 3 3 10 10	40 3 51 Indberg, 7 4 <b>Total</b> 17

## Green Bay Packers vs Washington Redskins 9/23/2018 at FedExField

## **Final Individual Statistics**

	Gree	en Bay	/ Pac	kers							,	Wash	ingto	on Ree	dskins			
RUSHING		-	ΑΤΤ	YDS	AVG		LG	TD	RUSH	ING				ATT	YDS	AVG	LG	TD
A.Jones			6	42	7.0		17	0	A.Pete	erson				19	120	6.3	41	2
J.Williams			5	29	5.8		10	0	A.Smit	th				7	20	2.9	7	0
T.Montgomery			4	16	4.0		11	0	C.Tho	mpson				6	17	2.8	5	0
A.Rodgers			2	13	6.5		10	0	J.Crov	der				1	6	6.0	6	0
									K.Bibb	S				2	3	1.5	2	0
Total			17	100	5.9		17	0	Total					35	166	4.7	41	2
PASSING	ATT	СМР	YDS	SK/YD	TD	LG 🗄	IN	RT	PASS	ING		ATT	СМР	YDS	SK/YD	TD	LG IN	RT
A.Rodgers	44	27	265	4/25	2	64	0	93.5	A.Smit	h		20	12	220	0/0	2	50 1	110.4
J.Scott	1	0	0	0/0	0	0	0	39.6										
Total	45	27	265	4/25	2	64	0	91.4	Total			20	12	220	0/0	2	50 1	110.4
PASS RECEIVING		TAR	REC	YDS	AVG		LG	TD	PASS	RECE	IVING		TAR	REC	YDS	AVG	LG	TD
D.Adams		9	7	52	7.4		16	1	J.Reed	1			7	4	65	16.3	34	0
T.Montgomery		7	6	48	8.0		15	0	J.Crov	der			4	4	39	9.8	18	1
J.Graham		7	5	45	9.0		18	0	V.Dav	is			2	2	70	35.0	50	0
R.Cobb		11	4	23	5.8		11	0	P.Rich	ardsor	n		2	1	46	46.0	46	1
G.Allison		4	2	76	38.0		64	1	C.Tho	mpson			2	1	0	0.0	0	0
J.Williams		3	2	16	8.0		11	0	J.Doct	son			3	0	0	0.0	0	0
A.Jones		1	1	5	5.0		5	0										
M.Crosby		1	0	0	0.0		0	0										
L.Kendricks		1	0	0	0.0		0	0										
M.Valdes-Scantling		1	0	0	0.0		0	0										
Total		45	27	265	9.8		64	2	Total				20	12	220	18.3	50	2
INTERCEPTIONS			NO	YDS	AVG		LG	TD	INTE	RCEPT	IONS			NO	YDS	AVG	LG	TD
H.Clinton-Dix			1	1	1.0		1	0										
Total			1	1	1.0		1	0	Total					0	0	0	0	0
PUNTING	NO	YDS	AVG	NET	тв	IN	120	LG	PUNT	ING		NO	YDS	AVG	NET	тв	IN20	LG
J.Scott	5	232	46.4	44.6	0		2	58	T.Way	'		5	235	47.0	41.2	0	1	57
Total	5	232	46.4	44.6	0		2	58	Total			5	235	47.0	41.2	0	1	57
PUNT RETURNS		NO	YDS	AVG	FC		LG	TD	PUNT	RETU	JRNS		NO	YDS	AVG	FC	LG	TD
R.Cobb		4	29	7.3	1		11	0	G.Stro	man			1	9	9.0	3	9	0
									[DOW	NED]			1	0	0.0	0	0	0
Total		4	29	7.3	1		11	0	Total				1	9	9.0	3	9	0
KICKOFF RETURNS		NO	YDS	AVG	FC		LG	TD	KICK	OFF R	ETURNS		NO	YDS	AVG	FC	LG	TD
T.Montgomery		1	25	25.0	0		25	0	G.Stro	man			1	18	18.0	0	18	0
[TOUCHBACK]		5	0	0.0	0		0	0	D.Johr	nson			1	15	15.0	0	15	0
<b>T</b> .1.1			25	25.0	•		25	0	-	CHBACI	K]		2	0	0.0	0	0	
Total	_	1	25	25.0	0		25	0	Total				2	33	16.5	0	18	0
Green Bay P FUMBLES	ackers			FUM	LOS	т	014	/N-REC	٩Ŋ٩	TD	FORCED		-REC	YDS	TD	OUT	BDS	
H.Bradley				1		0	01	0 O		0	0		0	0	0	501	0	
R.Cobb				1		1		0		0	0		0	0	0		0	
J.Scott				1		1		1		0	0			0				
Total				2		1		1		0	0		0 0	0	0 0		0 0	
Washington	Redski	ns		_				_										
FUMBLES				FUM	LOS	бТ	ow	/N-REC	YDS	TD	FORCED	ОРР	-REC	YDS	TD	OUT	BDS	
F.Moreau				0		0		0	0	0	1		0	0	0		0	
F.Moreau J.Norman				0		0 0		0 0	0 0	0 0	1 0		0 1	0 0	0 0		0 0	

# **Final Team Statistics**

	Visitor Packers	Home Redskins
TOTAL FIRST DOWNS	19	20
By Rushing	7	9
By Passing	11	7
By Penalty	1	4
THIRD DOWN EFFICIENCY	6-14-43%	5-11-45%
FOURTH DOWN EFFICIENCY	0-2-0%	0-0-0%
TOTAL NET YARDS	340	386
Total Offensive Plays (inc. times thrown passing)	66	55
Average gain per offensive play	5.2	7.0
NET YARDS RUSHING	100	166
Total Rushing Plays	17	35
Average gain per rushing play	5.9	4.7
Tackles for a loss-number and yards	1-2	1-2
NET YARDS PASSING	240	220
Times thrown - yards lost attempting to pass	4-25	0-0
Gross yards passing	265	220
PASS ATTEMPTS-COMPLETIONS-HAD INTERCEPTED	45-27-0	20-12-1
Avg gain per pass play (inc.# thrown passing)	4.9	11.0
KICKOFFS Number-In End Zone-Touchbacks	4-3-2	6-6-5
PUNTS Number and Average	5-46.4	5-47.0
Had Blocked	0	0
FGs - PATs Had Blocked	0-0	0-0
Net Punting Average	44.6	41.2
TOTAL RETURN YARDAGE (Not Including Kickoffs)	30	9
No. and Yards Punt Returns	4-29	1-9
No. and Yards Kickoff Returns	1-25	2-33
No. and Yards Interception Returns	1-1	0-0
PENALTIES Number and Yards	11-115	6-66
FUMBLES Number and Lost	2-1	0-0
TOUCHDOWNS	2	4
Rushing	0	2
Passing	2	2
EXTRA POINTS Made-Attempts	2-2	4-4
Kicking Made-Attempts	2-2	4-4
FIELD GOALS Made-Attempts	1-1	1-1
RED ZONE EFFICIENCY	1-2-50%	3-5-60%
GOAL TO GO EFFICIENCY	1-1-100%	3-3-100%
SAFETIES	0	0
FINAL SCORE	17	31
TIME OF POSSESSION	30:55	29:05

### Green Bay Packers vs Washington Redskins 9/23/2018 at FedExField

# **Ball Possession And Drive Chart**

**Green Bay Packers** 

#	Time Recd	Time Lost		How Ball Obtained	Drive Began	# Play	Yds Gain	Yds Pen	Net Yds	1st Down	Last Scrm	How Given Up
1	12:54	10:43	2:11	Kickoff	GB 25	5	11	0	11	1	GB 36	Punt
2	9:49	8:18	1:31	Punt	GB 23	3	7	0	7	0	GB 30	Punt
3	2:14	12:52	4:22	Kickoff	GB 25	9	41	11	52	4	* WAS 23	Field Goal
4	11:20	7:40	3:40	Interception	GB 45	6	12	0	12	1	WAS 43	Punt
5	4:26	2:15	2:11	Kickoff	GB 24	4	76	0	76	2	GB 36	Touchdown
6	0:21	0:00	0:21	Kickoff	GB 25	4	32	0	32	2	WAS 43	End of Half
7	15:00	7:58	7:02	Kickoff	GB 25	15	75	0	75	6	* WAS 2	Touchdown
8	5:33	2:32	3:01	Punt	GB 32	5	30	-5	25	1	WAS 43	Downs
9	14:35	12:28	2:07	Punt	GB 16	4	18	-18	0	0	GB 16	Punt
10	10:11	7:26	2:45	Punt	GB 10	6	36	0	36	2	GB 46	Punt
11	5:55	5:23	0:32	Punt	GB 42	2	4	0	4	0	GB 46	Fumble
12	1:58	0:46	1:12	Kickoff	GB 25	4	-2	-10	-12	0	GB 13	Downs

(317) Average GB 26

#	Time Recd	Time Lost		How Ball Obtained	Drive Began	# Play	Yds Gain	Yds Pen	Net Yds	1st Down	Last Scrm	How Given Up
1	15:00	12:54	2:06	Kickoff	WAS 25	4	75	0	75	2	GB 46	Touchdown
2	10:43	9:49	0:54	Punt	WAS 22	3	1	0	1	0	WAS 23	Punt
3	8:18	2:14	6:04	Punt	WAS 21	10	57	22	79	7	* GB 2	Touchdown
4	12:52	11:20	1:32	Kickoff	WAS 25	3	18	0	18	1	WAS 43	Interception
5	7:40	4:26	3:14	Punt	WAS 2	8	98	0	98	4	* GB 9	Touchdown
6	2:15	0:21	1:54	Kickoff	WAS 26	5	74	0	74	3	* GB 2	Touchdown
7	7:58	5:33	2:25	Kickoff	WAS 17	3	5	0	5	0	WAS 22	Punt
8	2:32	14:35	2:57	Downs	WAS 43	4	12	0	12	1	GB 45	Punt
9	12:28	10:11	2:17	Punt	WAS 35	3	10	-10	0	0	WAS 35	Punt
10	7:26	5:55	1:31	Punt	WAS 12	3	4	0	4	0	WAS 16	Punt
11	5:23	1:58	3:25	Fumble	GB 46	8	34	-5	29	2	* GB 17	Field Goal
12	0:46	0:00	0:46	Downs	GB 13	2	-2	0	-2	0	* GB 14	End of Game

(369) Average WAS 31

\* inside opponent's 20

Time of	Possession by Quarter	1st	2nd	3rd	4th	ОТ	Total
Visitor	Green Bay Packers	5:56	8:20	10:03	6:36		30:55
Home	Washington Redskins	9:04	6:40	4:57	8:24		29:05
Kickoff I	Drive NoStart Average	Packers: 6	- GB 25	Red	dskins: 4 - \	WAS 23	

#### Green Bay Packers vs Washington Redskins 9/23/2018 at FedExField

## **Final Defensive Statistics**

Green Bay Packers			Re	egular	Defens	ive Pl	ays					S	pecial '	Team	IS			Misc		
	TKL	AST	СОМВ	SK	/ YDS	TFL	Q	IN	PD	FF	FR	TKL	AST	FF	FR	BL	TKL	AST	FF	FR
K.Clark	6	3	9	0	0	0	0	0	1	0	0	0	0	0	0	0	0	0	0	(
B.Martinez	4	5	9	0	0	0	0	0	1	0	0	0	0	0	0	0	0	0	0	(
N.Perry	4	3	7	0	0	1	0	0	0	0	0	0	0	0	0	0	0	0	0	(
J.Alexander	5	1	6	0	0	0	0	0	0	0	0	1	0	0	0	0	0	0	0	(
H.Clinton-Dix	2	3	5	0	0	0	0	1	1	0	0	0	0	0	0	0	0	0	0	(
K.Brice	2	2	4	0	0	0	0	0	0	0	0	0	0	0	0	0	0	0	0	(
A.Morrison	1	3	4	0	0	0	0	0	0	0	0	0	0	0	0	0	0	0	0	(
J.Jackson	2	1	3	0	0	0	0	0	0	0	0	0	0	0	0	0	0	0	0	(
C.Matthews	1	1	2	0	0	0	1	0	0	0	0	0	0	0	0	0	0	0	0	(
O.Burks	1	1	2	0	0	0	0	0	0	0	0	0	0	0	0	0	0	0	0	(
T.Williams	1	1	2	0	0	0	0	0	0	0	0	0	0	0	0	0	0	0	0	(
D.Lowry	0	2	2	0	0	0	0	0	0	0	0	0	0	0	0	0	0	0	0	(
R.Gilbert	0	2	2	0	0	0	0	0	0	0	0	0	0	0	0	0	0	0	0	(
J.Whitehead	1	0	1	0	0	0	1	0	0	0	0	0	0	0	0	0	0	0	0	(
K.Fackrell	1	0	1	0	0	0	0	0	0	0	0	0	0	0	0	0	0	0	0	(
M.Wilkerson	0	1	1	0	0	0	0	0	0	0	0	0	0	0	0	0	0	0	0	(
M.Valdes-Scantling	0	0	0	0	0	0	0	0	0	0	0	2	0	0	0	0	0	0	0	(
R.Cobb	0	0	0	0	0	0	0	0	0	0	0	0	0	0	0	0	1	0	0	(
J.Scott	0	0	0	0	0	0	0	0	0	0	0	0	0	0	0	0	0	0	0	-
Total	31	29	60	0	0	1	2	1	3	0	0	3	0	0	0	0	1	0	0	1

#### TKL = Tackle AST = Assist COMB = Combined QH=QB Hit IN = Interception PD = Pass Defense FF = Forced Fumble FR = Fumble Recovery

Washington Redskins		Regular Defensive Plays										S	pecial <sup>-</sup>	Геат	S		Misc				
	TKL	AST	СОМВ	SK	/ YDS	TFL	QН	IN	PD	FF	FR	TKL	AST	FF	FR	BL	TKL	AST	FF	FR	
M.Foster	2	8	10	0	0	0	0	0	0	0	0	0	0	0	0	0	0	0	0	0	
M.Nicholson	4	4	8	0	0	0	0	0	0	0	0	0	0	0	0	0	0	0	0	0	
P.Smith	6	1	7	0	0	0	1	0	0	0	0	0	0	0	0	0	0	0	0	0	
J.Norman	2	5	7	0	0	0	0	0	0	0	1	0	0	0	0	0	0	0	0	0	
Q.Dunbar	6	0	6	0	0	0	0	0	0	0	0	0	0	0	0	0	0	0	0	0	
Z.Brown	3	3	6	0	0	0	0	0	0	0	0	0	0	0	0	0	0	0	0	0	
D.Payne	4	1	5	1	4	1	1	0	0	0	0	0	0	0	0	0	0	0	0	0	
J.Allen	3	2	5	2	14	2	3	0	0	0	0	0	0	0	0	0	0	0	0	0	
F.Moreau	3	1	4	0	0	0	0	0	0	1	0	0	0	0	0	0	0	0	0	0	
D.Swearinger	2	0	2	0	0	0	0	0	1	0	0	0	0	0	0	0	0	0	0	0	
M.Ioannidis	1	1	2	1	7	1	1	0	0	0	0	0	0	0	0	0	0	0	0	0	
J.Harvey-Clemons	1	1	2	0	0	0	0	0	0	0	0	1	0	0	0	0	0	0	0	0	
R.Kerrigan	1	0	1	0	0	0	0	0	0	0	0	0	0	0	0	0	0	0	0	0	
R.Anderson	0	1	1	0	0	0	0	0	0	0	0	0	0	0	0	0	0	0	0	0	
S.Hamilton	0	0	0	0	0	0	0	0	0	0	0	2	0	0	0	0	0	0	0	0	
K.Ladler	0	0	0	0	0	0	0	0	0	0	0	1	1	0	0	0	0	0	0	0	
D.Everett	0	0	0	0	0	0	0	0	0	0	0	1	0	0	0	0	0	0	0	0	
Total	38	28	66	4	25	4	6	0	1	1	1	5	1	0	0	0	0	0	0	0	

### Green Bay Packers vs Washington Redskins

9/23/2018 at FedExField

# **First Half Summary**

		Р	ERIOD SCORES		TIME OF POSSESSION		
Packers			$0 \ 10 = 10$	Packers	14:16		
Redskins			14 14 = 28	Redskins	15:44		
				——————————————————————————————————————			
Team	Qtr	Time	Play Description (Extra P	oint) (Drive Info)		Visitor	Home
Redskins	1	12:54	P.Richardson 46 yd. pass fro	m A.Smith (D.Hopkins kick) (4-	75, 2:06)	0	7
Redskins	1	2:14	A.Peterson 2 yd. run (D.Hop	kins kick) (10-79, 6:04)		0	14
Packers	2	12:52	M.Crosby 41 yd. Field Goal (	9-52, 4:22)		3	14
Redskins	2	4:26	J.Crowder 9 yd. pass from A	.Smith (D.Hopkins kick) (8-98, 3	:14)	3	21
Packers	2	2:15	G.Allison 64 yd. pass from A	.Rodgers (M.Crosby kick) (4-76,	2:11)	10	21
Redskins	2	0:21	A.Peterson 2 yd. run (D.Hop	kins kick) (5-74, 1:54)		10	28
					Green Bay Packers	Washington Re	dskins

	Green Bay Packers	Washington Redskins
TOTAL FIRST DOWNS	10	17
First Downs Rushing-Passing-by Penalty	5 - 4 - 1	7 - 7 - 3
THIRD DOWN EFFICIENCY	2-6-33%	4-5-80%
TOTAL NET YARDS	179	323
Total Offensive Plays	30	33
NET YARDS RUSHING	67	109
NET YARDS PASSING	112	214
Gross Yards Passing	126	214
Times thrown-yards lost attempting to pass	2-14	0-0
Pass Attempts-Completions-Had Intercepted	16 - 9 - 0	15 - 10 - 1
Punts-Number and Average	3 - 44	1 - 49
Penalties-Number and Yards	5 - 57	2 - 36
Fumbles-Number and Lost	1 - 0	0 - 0
Red Zone Efficiency	0-1-0%	3-3-100%
Average Drive Start	GB 28	WAS 20

	Green Bay Packers													1	Wash	nington	Reds	kins					
RUSHING			ATT	YDS	AV	G	LG	т	D	RUS	SHI	NG					ATT	YDS	5	AVG	6	LG	TD
A.Jones			4	24	6.	0	10		0	A.Pe	eters	son					12	87	7	7.3	3	41	2
J.Williams			3	24	8.	0	10		0	A.Sr	mith						2	13	3	6.5	5	7	0
T.Montgomery			4	16	4.	0	11		0	C.TI	hom	pson					4	Ģ	9	2.3	3	3	0
A.Rodgers			1	3	3.	0	3		0														
Total			12	67	5.	6	11		0	Tota	al						18	109	)	6.1	1	41	2
PASSING	ΑΤΤ	СМР	YDS	SK/YD	TD	LG	IN	R	т	PAS	SSI	NG			АТТ	СМР	YDS	SK/Y	D	TD	LG	IN	RT
A.Rodgers	15	9	126	2/14	1	64	0	109.	3	A.Sr	mith				15	10	214	0,	0′0	2	50	1	121.5
J.Scott	1	0	0	0/0	0	0	0	39.	6														
Total	16	9	126	2/14	1	64	0	102.	6	Tota	al				15	10	214	0,	0	2	50	1	121.5
PASS RECEIVING		TAR	REC	YDS	AV	G	LG	т	D	PAS	SS R		IVING	6		TAR	REC	YDS	5	AVG	6	LG	TD
D.Adams		6	4	26	6.	5	14		0	J.Re	eed					6	4	6	5	16.3	3	34	0
G.Allison		2	2	76	38.	0	64		1	J.Cr	owd	ler				3	3	33	3	11.0	)	18	1
R.Cobb		5	1	11	11.	0	11		0	V.D	avis					2	2	70	)	35.0	)	50	0
T.Montgomery		1	1	7	7.	0	7		0	P.Ri	ichai	rdson				1	1	46	5	46.0	)	46	1
J.Graham		1	1	6	6.	0	6		0	J.Do	octso	on				3	0	(	)	0.0	)	0	0
M.Crosby		1	0	0	0.	0	0		0														
Total		16	9	126	14.	0	64		1	Tota	al					15	10	214	1	21.4	1	50	2
Green Bay Packers				Regu	lar D	efen	sive	Play	s					Spe	ecial	Teams				м	lisc		
	тк	L AST	CON	1B S	5К /	YDS	5 TF	LQ	IN	N F	PD	FF	FR	TKL	AS	T FF	FR	BL '	ткі	LA	ST	FF	FR
K.Clark		5 1	L	6	0	(	)	0	0	0	1	0	0	0		0 0	0	0		0	0	0	0
J.Alexander		4 1	L	5	0	0	)	0	0	0	0	0	0	1		0 0	0	0		0	0	0	0
B.Martinez		2 3	3	5	0	(	)	0	0	0	0	0	0	0		0 0	0	0		0	0	0	0
H.Clinton-Dix		2 2	2	4	0	(	)	0	0	1	1	0	0	0		0 0	0	0		0	0	0	0
Total	1	L3 7	,	20	0	C	)	0 (	0	1	2	0	0	1		0 0	0	0	(	0	0	0	0

#### Green Bay Packers vs Washington Redskins 9/23/2018 at FedExField

# **First Half Summary**

Washington Redskins			R	egular	Defensi	ive Pla	ays					S	pecial <sup>•</sup>	Team	IS			Misc		
	TKL	AST	СОМВ	SK	/ YDS	TFL	QH	IN	PD	FF	FR	TKL	AST	FF	FR	BL	TKL	AST	FF	FR
M.Foster	1	6	7	0	0	0	0	0	0	0	0	0	0	0	0	0	0	0	0	0
P.Smith	6	0	6	0	0	0	1	0	0	0	0	0	0	0	0	0	0	0	0	0
D.Payne	3	1	4	0	0	0	0	0	0	0	0	0	0	0	0	0	0	0	0	0
Q.Dunbar	3	0	3	0	0	0	0	0	0	0	0	0	0	0	0	0	0	0	0	0
Total	13	7	20	0	0	0	1	0	0	0	0	0	0	0	0	0	0	0	0	0

#### **Play By Play**

### **First Quarter** GB elects to defend the west goal.

Ріаў ву Ріаў	-	23/2018
GB wins the coin to	ss and elects to defer. WAS elects to Receive, and GB elects to defend the west goal.	
M.Crosby kicks 65	yards from GB 35 to end zone, Touchback.	
Washington Redsk	ins at 15:00	
1-10-WAS 25	(15:00) (Shotgun) A.Smith pass short left to J.Reed to WAS 32 for 7 yards (K.Clark, B.Martinez).	
2-3-WAS 32	(14:25) A.Peterson left guard to WAS 34 for 2 yards (O.Burks).	
3-1-WAS 34	(13:44) A.Smith pass short right to V.Davis to GB 46 for 20 yards (J.Alexander).	P1
<u>1-10-GB 46</u>	(13:02) A.Smith pass deep middle to P.Richardson for 46 yards, TOUCHDOWN.	P2
	D.Hopkins extra point is GOOD, Center-N.Sundberg, Holder-T.Way.	
	GB 0 WAS 7, 4 plays, 75 yards, 2:06 drive, 2:06 elapsed	
D.Hopkins kicks 65	yards from WAS 35 to end zone, Touchback.	
Green Bay Packers	s at 12:54	
1-10-GB 25	(12:54) (Shotgun) A.Rodgers pass incomplete short right to R.Cobb.	
2-10-GB 25	(12:48) (Shotgun) J.Williams up the middle to GB 35 for 10 yards (J.Norman; M.Foster).	R1
<u>1-10-GB 35</u>	(12:16) (Shotgun) A.Rodgers sacked at GB 28 for -7 yards (J.Allen).	
2-17-GB 28	(11:33) (Shotgun) A.Rodgers pass short left to D.Adams pushed ob at GB 36 for 8 yards (Q.Dunbar).	
3-9-GB 36	(10:55) (Shotgun) A.Rodgers pass incomplete short middle to R.Cobb.	
4-9-GB 36	(10:49) K.Fackrell reported in as eligible. J.Scott punts 42 yards to WAS 22, Center-H.Bradley, fair catch by G.Stroman.	
Washington Redsk	ins at 10:43	
1-10-WAS 22	(10:43) (Shotgun) A.Peterson left end to WAS 23 for 1 yard (A.Morrison; M.Wilkerson).	
2-9-WAS 23	(10:15) (No Huddle) A.Smith pass incomplete short left to J.Doctson.	
3-9-WAS 23	(10:10) (Shotgun) A.Smith pass incomplete short middle to J.Doctson [C.Matthews].	
4-9-WAS 23	(10:03) T.Way punts 49 yards to GB 28, Center-N.Sundberg. R.Cobb pushed ob at GB 33 for 5 yards (J.Harvey-Clemons).	
	PENALTY on GB-J.Whitehead, Illegal Block Above the Waist, 10 yards, enforced at GB 33.	
Green Bay Packers	s at 9:49	
1-10-GB 23	(9:49) (Shotgun) T.Montgomery left tackle to GB 26 for 3 yards (P.Smith, M.Ioannidis).	
2-7-GB 26	(9:13) (Shotgun) T.Montgomery left guard to GB 30 for 4 yards (P.Smith, Z.Brown).	
3-3-GB 30	(8:30) (Shotgun) A.Rodgers pass incomplete short left to D.Adams.	
4-3-GB 30	(8:26) J.Scott punts 49 yards to WAS 21, Center-H.Bradley, fair catch by G.Stroman.	
Washington Redsk	ins at 8:18	
1-10-WAS 21	(8:18) A.Peterson right tackle to WAS 34 for 13 yards (K.Brice; H.Clinton-Dix).	R3
<u>1-10-WAS 34</u>	(7:34) (Shotgun) A.Smith pass short middle to J.Reed to WAS 43 for 9 yards (J.Alexander).	
2-1-WAS 43	(6:54) (Shotgun) A.Peterson right end pushed ob at GB 45 for 12 yards (J.Alexander).	R4
	PENALTY on WAS-V.Davis, Taunting, 15 yards, enforced between downs.	
<u>1-10-WAS 40</u>	(6:22) (Shotgun) A.Peterson left end to WAS 42 for 2 yards (B.Martinez; D.Lowry).	
2-8-WAS 42	(5:38) (Shotgun) A.Smith pass incomplete deep right to P.Richardson.	
	PENALTY on GB-J.Alexander, Defensive Pass Interference, 22 yards, enforced at WAS 42 - No Play.	X5
<u>1-10-GB 36</u>	(5:32) A.Smith pass incomplete short left to J.Doctson.	
	PENALTY on GB-T.Williams, Defensive Pass Interference, 8 yards, enforced at GB 36 - No Play.	X6
<u>1-10-GB 28</u>	(5:29) (Shotgun) C.Thompson left end to GB 25 for 3 yards (K.Clark).	
2-7-GB 25	(4:49) (Shotgun) C.Thompson left tackle to GB 23 for 2 yards (K.Clark, O.Burks).	
3-5-GB 23 1-10-GB 17	(4:05) (Shotgun) A.Smith scrambles right end to GB 17 for 6 yards (J.Alexander). WAS-M.Moses was injured during the play. He is Out. 76 - is being evaluated for a possible concussion (3:22) (Shotgun) A.Peterson left guard to GB 15 for 2 yards (K.Clark).	R7
2-8-GB 15	(2:58) (No Huddle) A.Smith pass short right to J.Crowder pushed ob at GB 9 for 6 yards (J.Jackson).	
2-8-GB 13 3-2-GB 9	(2:20) (Shotgun) A.Smith pass incomplete short right to J.Doctson.	
J-2-OD 7	(2.20) (Shotgun) A.Simun pass incomplete short right to J.Docison. PENALTY on GB-D.House, Defensive Pass Interference, 7 yards, enforced at GB 9 - No Play.	X8
<u>1-2-GB 2</u>	(2:16) R.Anderson reported in as eligible. A.Peterson left guard for 2 yards, TOUCHDOWN.	ло R9
<u>1-2-0D 2</u>	D.Hopkins extra point is GOOD, Center-N.Sundberg, Holder-T.Way.	К9
[	D. Hopkins exita point is OOOD, Center-in.Sundoeig, fiolder-i. way.	-

GB 0 WAS 14, 10 plays, 79 yards, 3 penalties, 6:04 drive, 12:46 elapsed

D.Hopkins kicks 65 yards from WAS 35 to end zone, Touchback.

#### Green Bay Packers vs Washington Redskins at FedExField

1-10-GB 25	(2:14) (Shotgun) J.Williams le	eft end to C	ъ 6В 30 f	for 5 y	ards (1	M.Fos	ter; D.Payne).					
2-5-GB 30	(1:36) (Shotgun) A.Rodgers p	ass incomp	olete de	ep lef	ft to D.	Adam	18.					
	~					· ·	ards, enforced o	at GB 30 - No	Play.	X2		
<u>1-10-WAS 49</u>	1:30) (Shotgun) A.Rodgers pass short left to R.Cobb to WAS 38 for 11 yards (P.Smith). P3											
<u>1-10-WAS 38</u>	(:52) (Shotgun) A.Jones right end to WAS 28 for 10 yards (M.Foster).											
<u>1-10-WAS 28</u>	Penalty on WAS-J.Norman, Face Mask (15 Yards), declined.         9       (1:30) (Shotgun) A.Rodgers pass short left to R.Cobb to WAS 38 for 11 yards (P.Smith).         8       (:52) (Shotgun) A.Jones right end to WAS 28 for 10 yards (M.Foster).         8       (:11) (Shotgun) A.Jones right end to WAS 20 for 8 yards (D.Payne, M.Nicholson).         RTER       Time         Poss       R         Poss       R         Poss       R         Poss       R         Poss       R         Poss       R         R       Town         4 Down											
END OF QUARTER	ł	Time	Fi	irst D	owns		Effici	encies				
	Score	Poss	R	Р	Х	Т	3 Down	4 Down				
<b>Green Bay Packers</b>	0	5:56	2	1	1	4	0/2	0/0				

2/3

0/0

2 3 9

4

9:04

14

Washington Redskins

Green Bay Packers vs Washington Redskins at FedExField

Play By Play	Second Quarter	9/23/2018
Green Bay Packers	continued.	
2-2-WAS 20	(15:00) (Shotgun) A.Rodgers left end to WAS 17 for 3 yards (P.Smith).	R5
<u>1-10-WAS 17</u>	(14:19) (Shotgun) A.Rodgers pass incomplete deep middle to R.Cobb.	
2-10-WAS 17	(14:12) (Shotgun) A.Rodgers pass incomplete short right to D.Adams [J.Allen].	
3-10-WAS 17	(14:06) (Shotgun) A.Rodgers scrambles up the middle to WAS 6 for 11 yards (D.Swearinger).	
	PENALTY on GB-B.Bulaga, Offensive Holding, 10 yards, enforced at WAS 17 - No Play.	
3-20-WAS 27	(13:32) (Shotgun) A.Rodgers pass short middle to D.Adams to WAS 23 for 4 yards (M.Nicholson, J.Allen).	
4-16-WAS 23	(12:56) M.Crosby 41 yard field goal is GOOD, Center-H.Bradley, Holder-J.Scott.	
	GB 3 WAS 14, 9 plays, 52 yards, 1 penalty, 4:22 drive, 2:08 elapsed	
M.Crosby kicks 65	yards from GB 35 to end zone, Touchback.	1
Washington Redsk	ins at 12:52	
1-10-WAS 25	(12:52) A.Peterson right end to WAS 28 for 3 yards (K.Clark).	
2-7-WAS 28	(12:07) (Shotgun) A.Smith pass short middle to J.Reed to WAS 43 for 15 yards (K.Brice).	P10
<u>1-10-WAS 43</u>	(11:26) A.Smith pass short left intended for J.Reed INTERCEPTED by H.Clinton-Dix at GB 44. H.Clinton-Dix ran ob at GB 45 for 1 yard.	
Green Bay Packers	s at 11:20	
1-10-GB 45	(11:20) (Shotgun) A.Rodgers sacked at GB 38 for -7 yards (M.Ioannidis).	
2-17-GB 38	(10:38) (Shotgun) J.Williams left end to GB 47 for 9 yards (M.Nicholson, M.Foster).	
3-8-GB 47	(9:58) (Shotgun) A.Rodgers pass short right to G.Allison to WAS 41 for 12 yards (J.Norman) [P.Smith].	P6
<u>1-10-WAS 41</u>	(9:17) (Shotgun) T.Montgomery right end to WAS 43 for -2 yards (Z.Brown; M.Foster).	
2-12-WAS 43	(8:39) (Shotgun) A.Rodgers pass short left to D.Adams to WAS 43 for no gain (J.Allen).	
3-12-WAS 43	(7:54) (Shotgun) A.Rodgers pass incomplete deep right to R.Cobb.	
4-12-WAS 43	(7:49) J.Scott punts 41 yards to WAS 2, Center-H.Bradley, downed by GB-M.Valdes-Scantling.	
Washington Redsk	ins at 7:40	
1-10-WAS 2	(7:40) A.Peterson right tackle to WAS 6 for 4 yards (C.Matthews; J.Alexander).	
	Timeout #1 by WAS at 07:17.	
2-6-WAS 6	(7:17) (Shotgun) A.Smith pass incomplete short middle to J.Reed (K.Clark).	
3-6-WAS 6	(7:13) (Shotgun) A.Smith pass deep middle to J.Reed to WAS 40 for 34 yards (B.Martinez, T.Williams).	P11
<u>1-10-WAS 40</u>	(6:28) A.Peterson right end pushed ob at GB 19 for 41 yards (H.Clinton-Dix; B.Martinez).	R12
<u>1-10-GB 19</u>	(5:49) A.Peterson left guard to GB 16 for 3 yards (K.Clark; N.Perry).	
2-7-GB 16	(5:08) (Shotgun) A.Smith pass incomplete short middle to J.Doctson.	
3-7-GB 16	(5:05) (Shotgun) A.Smith scrambles left end pushed ob at GB 9 for 7 yards (J.Whitehead).	R13
<u>1-9-GB 9</u>	(4:30) (Shotgun) A.Smith pass short middle to J.Crowder for 9 yards, TOUCHDOWN.	P14
	D.Hopkins extra point is GOOD, Center-N.Sundberg, Holder-T.Way.	
	GB 3 WAS 21, 8 plays, 98 yards, 3:14 drive, 10:34 elapsed	
D.Hopkins kicks 66	yards from WAS 35 to GB -1. T.Montgomery to GB 24 for 25 yards (S.Hamilton).	
Green Bay Packers	s at 4:26, (1st play from scrimmage 4:19)	
1-10-GB 24	(4:19) (Shotgun) A.Rodgers pass short right to J.Graham to GB 30 for 6 yards (P.Smith, M.Foster).	
2-4-GB 30	(3:43) (Shotgun) A.Jones up the middle to GB 33 for 3 yards (D.Payne).	
3-1-GB 33	(3:01) A.Jones left end to GB 36 for 3 yards (P.Smith).	R7
1-10-GB 36	(2:24) (Shotgun) A.Rodgers pass deep middle to G.Allison for 64 yards, TOUCHDOWN.	P8
	M.Crosby extra point is GOOD, Center-H.Bradley, Holder-J.Scott.	
	GB 10 WAS 21, 4 plays, 76 yards, 2:11 drive, 12:45 elapsed	
 M.Crosby kicks 54 <sup>-</sup>	yards from GB 35 to WAS 11. D.Johnson to WAS 26 for 15 yards (J.Alexander).	I
	ins at 2:15, (1st play from scrimmage 2:10)	
1-10-WAS 26	(2:10) (Shotgun) C.Thompson right end to WAS 29 for 3 yards (N.Perry). GB-M.Wilkerson was injured during the play. He is Out. 96 - has a	n
Two-Minute Warnin	ankle injury	
2-7-WAS 29	(2:00) (Shotgun) A.Smith pass deep right to V.Davis pushed ob at GB 21 for 50 yards (H.Clinton-Dix).	P15
1-10-GB 21	(1:52) (Shotgun) A.Smith pass deep right to 1.Davis planed of at GD 24 for 50 yatas (richards Dirk).	P16
<u>1-3-GB 3</u>	(1:02) (Shotgun) C.Thompson up the middle to GB 2 for 1 yard (B.Martinez, K.Brice).	
2-2-GB 2	(1:0) (Shorgan) C. Filompson up the initiale to GD 2 for 1 yard (D.Martinez, R.Brice). (:28) R.Anderson reported in as eligible. A.Peterson left guard for 2 yards, TOUCHDOWN. The Replay Official reviewed the runner broke the plane ruling, and the play was Unheld. The ruling on the field stands.	R17

The Replay Official reviewed the runner broke the plane ruling, and the play was Upheld. The ruling on the field stands.

		<b>GB 10 W</b>	AS 28,	5 pla	ys, 74	yards	s, 1:54 drive,	14:39 elapsed		
D.Hopkins kicks 65	vards from WAS 35 to end zone	, Touchbac	k.							
Green Bay Packers	at 0:21									
1-10-GB 25	(:21) (Shotgun) T.Montgome	ry left tackl	e to Gl	B 36 f	òr 11 y	vards (	Q.Dunbar, M.	Foster).		R9
Timeout #1 by GB at 00:15.										
<ul> <li><u>1-10-GB 36</u> (:15) (Shotgun) A.Rodgers pass short middle to T.Montgomery to GB 43 for 7 yards (D.Payne, J.Harvey-Clemons). WAS-J.Harvey-Clemons was injured during the play. Timeout #2 by WAS at 00:08.</li> </ul>										
2-3-GB 43	(:08) (Shotgun) A.Rodgers pa	uss short mi	ddle to	D.Ad	lams to	WAS	5 43 for 14 ya	rds (Q.Dunbar)	).	P10
	Timeout #2 by GB at 00:03.									
<u>1-10-WAS 43</u>	(:03) (Field Goal formation). right to M.Crosby.	J.Scott Abo	rted. H	l.Bradl	ley FU	MBLI	ES at WAS 43	, recovered by	GB-J.Scott at GB 49. J.Scott pass incomplete short	
END OF QUARTE	R	Time	Fi	irst D	owns		Effic	iencies		
	Score	Poss	R	Р	Х	Т	3 Down	4 Down		
Green Bay Packers	10	8:20	3	3	0	6	2/4	0/0		
Washington Redskins         28         6:40         3         5         0         8         2/2         0/0										

## **Third Quarter**

#### Play By Play

GB elects to Receive, and WAS elects to defend the East goal.

D.Hopkins kicks 65 yards from WAS 35 to end zone, Touchback.

#### Green Bay Packers at 15:00

	GB 17 WAS 28, 15 plays, 75 yards, 7:02 drive, 7:02 elapsed ards from GB 35 to WAS -1. G.Stroman to WAS 17 for 18 yards (M.Valdes-Scantling).	
-2-WAS 2	(8:02) (Shotgun) A.Rodgers pass short left to D.Adams for 2 yards, TOUCHDOWN. The Replay Official reviewed the runner broke the plane ruling, and the play was Upheld. The ruling on the field stands. M.Crosby extra point is GOOD, Center-H.Bradley, Holder-J.Scott.	
3-10-WAS 15	(8:48) (Shotgun) A.Rodgers pass short right to J.Graham to WAS 2 for 13 yards (J.Norman; M.Nicholson).	F
2-10-WAS 15	(8:52) (Shotgun) A.Rodgers pass incomplete short left to R.Cobb.	
-10-WAS 15	(9:02) (Shotgun) A.Rodgers pass incomplete short right to G.Allison.	
	Timeout #1 by GB at 09:02.	
3-3-WAS 25	(9:48) (No Huddle, Shotgun) A.Rodgers scrambles right end ran ob at WAS 15 for 10 yards.	
2-7-WAS 29	(10:23) (No Huddle, Shotgun) A.Rodgers pass short right to T.Montgomery pushed ob at WAS 25 for 4 yards (J.Norman).	
-10-WAS 32	(11:07) (Shotgun) A.Rodgers pass short right to R.Cobb to WAS 29 for 3 yards (D.Swearinger, R.Anderson).	
3-5-WAS 47	(11:49) (Shotgun) A.Rodgers pass short middle to T.Montgomery to WAS 32 for 15 yards (Q.Dunbar, F.Moreau).	
2-5-WAS 47	(11:57) (No Huddle, Shotgun) A.Rodgers pass incomplete short left to G.Allison.	
-10-GB 48	(12:30) (No Huddle, Shotgun) A.Rodgers pass short right to J.Williams to WAS 47 for 5 yards (Z.Brown, J.Norman).	
2-10-GB 37	(13:14) (No Huddle, Shotgun) A.Rodgers pass short middle to J.Williams to GB 48 for 11 yards (M.Foster, J.Norman).	
-10-GB 37	(13:20) (No Huddle, Shotgun) A.Rodgers pass incomplete short right to J.Williams.	
3-7-GB 28	(13:50) (No Huddle, Shotgun) A.Rodgers pass short middle to R.Cobb to GB 37 for 9 yards (F.Moreau).	-
2-10-GB 25	(14:32) (No Huddle, Shotgun) A.Rodgers pass short left to J.Graham to GB 28 for 3 yards (Q.Dunbar, Z.Brown).	
-10-GB 25	(15:00) (Shotgun) J.Williams left end to GB 25 for no gain (P.Smith; M.Foster).	

#### Washington Redskins at 7:58, (1st play from scrimmage 7:53)

Washington Redskin	is at 7:58, (1st play from scrin	1mage 7:5	3)							
1-10-WAS 17	(7:53) A.Peterson right tackle	to WAS 1	9 for 2	2 yards	(A.Mo	orrison	; D.Lowry).			
2-8-WAS 19	(7:09) (Shotgun) C.Thompson	n right tack	te to V	WAS 2	2 for 3	yards	(K.Clark).			
3-5-WAS 22	(6:25) (Shotgun) A.Smith pas	s short rigl	ht to C	.Thom	pson to	o WAS	S 22 for no gai	n (J.Alexander, N.Perry) [J.White	head].	
4-5-WAS 22	(5:46) T.Way punts 57 yards	to GB 21, 9	Center	-N.Sur	dberg	. R.Co	bb to GB 32 fo	or 11 yards (D.Everett, K.Ladler).		
Green Bay Packers a	nt 5:33									
1-10-GB 32	(5:33) (Shotgun) A.Jones up t	he middle	to GB	49 for	17 yai	rds (M	.Nicholson).			R17
<u>1-10-GB 49</u>	(5:02) (Shotgun) A.Jones left	guard to 5	0 for 1	l yard (	M.Nic	holsor	; M.Foster).			
2-9-50	(4:22) (Shotgun) PENALTY o	n GB-J.Sp.	riggs,	False S	Start, 5	yards	, enforced at 5	0 - No Play.		
2-14-GB 45	(3:57) (Shotgun) A.Rodgers s	acked at G	B 41 t	for -4 y	ards (I	D.Payr	ie).			
3-18-GB 41	(3:14) (Shotgun) A.Rodgers p	ass deep le	eft to I	D.Adan	ns to V	VAS 4	3 for 16 yards	(Q.Dunbar, M.Nicholson).		
	Timeout #1 by WAS at 02:33									
4-2-WAS 43	(2:33) (Shotgun) A.Rodgers p Washington challenged the pa (Shotgun) A.Rodgers pass inc	iss comple	tion ru	ıling, a	nd the					
Washington Redskin		ompiete si		n to K.	C000.					
1-10-WAS 43	(2:32) A.Peterson right tackle	to WAS 4	6 for 3	3 yards	(N.Pe	rry; K.	Clark).			
2-7-WAS 46	(1:50) (Shotgun) A.Smith sac	ked at WA	S 29 f	or -17	yards (	C.Mat	thews).			
	PENALTY on GB-C.Matthews	s, Roughin	g the l	Passer,	15 yai	rds, en	forced at WAS	46 - No Play.		X18
<u>1-10-GB 39</u>	(1:26) A.Peterson left end to (	GB 35 for	4 yard	s (N.Pe	erry, K	.Brice	).			
	PENALTY on WAS-V.Davis, 0	Offensive H	Holdin	g, 10 y	ards, e	nforce	d at GB 39 - N	o Play.		
1-20-GB 49	(:55) (Shotgun) A.Smith pass	incomplet	e shor	t left to	C.The	ompso	n (B.Martinez)			
2-20-GB 49	(:49) (Shotgun) C.Thompson	right end t	o GB -	44 for :	5 yards	s (B.M	artinez).			
3-15-GB 44	(:49) (Shotgun) PENALTY on	WAS-T.Ns	sekhe,	False S	Start, 5	5 yards	, enforced at (	GB 44 - No Play.		
END OF QUARTER	ł	Time	I	First D	owns		Effici	encies		
	Score	Poss	R	Р	Х	Т	3 Down	4 Down		
Green Bay Packers	17	10:03	2	5	0	7	4/5	0/1		
Washington Redskin	is 28	4:57	0	0	1	1	0/1	0/0		

#### Green Bay Packers vs Washington Redskins at FedExField

### **Fourth Quarter**

Play By Play	Fourth Quarter	9/23/2018
Washington Redski	ns continued.	
3-20-GB 49	(15:00) (Shotgun) A.Smith scrambles left end pushed ob at GB 45 for 4 yards (C.Matthews).	
4-16-GB 45	(14:43) T.Way punts 29 yards to GB 16, Center-N.Sundberg, fair catch by R.Cobb.	
Green Bay Packers	s at 14:35	
1-10-GB 16	(14:35) (Shotgun) T.Montgomery up the middle to GB 20 for 4 yards (M.Foster, P.Smith).	
	PENALTY on GB-L.Taylor, Offensive Holding, 8 yards, enforced at GB 16 - No Play.	
1-18-GB 8	(14:15) (Shotgun) A.Rodgers pass incomplete deep left to R.Cobb.	
2-18-GB 8	(14:09) (Shotgun) A.Rodgers pass short right to T.Montgomery to GB 12 for 4 yards (Z.Brown).	
3-14-GB 12	(13:27) (Shotgun) A.Rodgers pass short right to T.Montgomery pushed ob at GB 26 for 14 yards (M.Nicholson).	
	PENALTY on GB-G.Allison, Offensive Holding, 10 yards, enforced at GB 26.	
3-10-GB 16	(13:27) A.Rodgers pass incomplete deep right to L.Kendricks.	
4-10-GB 16	(12:38) J.Scott punts 58 yards to WAS 26, Center-H.Bradley. G.Stroman to WAS 35 for 9 yards (M.Valdes-Scantling).	
Washington Redsk	ins at 12:28	
1-10-WAS 35	(12:28) (Shotgun) A.Peterson right guard to WAS 39 for 4 yards (B.Martinez).	
2-6-WAS 39	(11:46) (Shotgun) A.Smith scrambles right end ran ob at WAS 42 for 3 yards.	
	PENALTY on WAS-T.Nsekhe, Offensive Holding, 10 yards, enforced at WAS 39 - No Play.	
2-16-WAS 29	(11:18) (Shotgun) A.Smith pass short left to J.Crowder to WAS 35 for 6 yards (J.Jackson, B.Martinez).	
3-10-WAS 35	(10:34) (Shotgun) A.Smith pass incomplete deep left to P.Richardson.	
4-10-WAS 35	(10:24) T.Way punts 55 yards to GB 10, Center-N.Sundberg. R.Cobb to GB 20 for 10 yards (S.Hamilton).	
	PENALTY on GB-D.House, Offensive Holding, 10 yards, enforced at GB 20.	
Green Bay Packers	s at 10:11	
1-10-GB 10	(10:11) (Shotgun) A.Rodgers pass short left to J.Graham pushed ob at GB 28 for 18 yards (D.Swearinger).	P18
<u>1-10-GB 28</u>	(9:35) (Shotgun) J.Williams left tackle to GB 33 for 5 yards (R.Kerrigan).	
2-5-GB 33	(8:59) (Shotgun) A.Rodgers pass short right to D.Adams to GB 41 for 8 yards (J.Norman; J.Allen).	P19
<u>1-10-GB 41</u>	(8:27) (No Huddle, Shotgun) A.Rodgers pass incomplete short right to J.Graham (D.Swearinger).	
2-10-GB 41	(8:23) (Shotgun) A.Rodgers pass short right to J.Graham to GB 46 for 5 yards (F.Moreau). WAS-F.Moreau was injured during the play.	
3-5-GB 46	(7:38) (Shotgun) A.Rodgers pass incomplete short middle to T.Montgomery.	
	Penalty on GB-L.Patrick, Offensive Holding, declined.	
4-5-GB 46	(7:33) J.Scott punts 42 yards to WAS 12, Center-H.Bradley, fair catch by G.Stroman.	
Washington Redsk	ins at 7:26	
1-10-WAS 12	(7:26) A.Peterson left end to WAS 10 for -2 yards (N.Perry).	
2-12-WAS 10	(6:47) (Shotgun) J.Crowder right end to WAS 16 for 6 yards (K.Fackrell).	
3-6-WAS 16	(6:12) (No Huddle, Shotgun) A.Smith pass incomplete short right to J.Reed.	
4-6-WAS 16	(6:06) T.Way punts 45 yards to GB 39, Center-N.Sundberg. R.Cobb to GB 42 for 3 yards (K.Ladler).	
Green Bay Packers	s at 5:55	
1-10-GB 42	(5:55) (Shotgun) A.Rodgers pass short left to T.Montgomery pushed ob at GB 46 for 4 yards (Z.Brown).	
2-6-GB 46	(5:32) (Shotgun) A.Rodgers pass short right to R.Cobb to GB 47 for 1 yard (F.Moreau). FUMBLES (F.Moreau), RECOVERED by WAS- J.Norman at GB 46. J.Norman to GB 46 for no gain (R.Cobb).	
Washington Redsk	The Replay Official reviewed the fumble ruling, and the play was Upheld. The ruling on the field stands.	
1-10-GB 46	(5:23) A.Peterson left end to GB 29 for 17 yards (T.Williams, H.Clinton-Dix).	R19
<u>1-10-GB 29</u>	(4:35) A.Peterson right end to GB 27 for 2 yards (A.Morrison; R.Gilbert).	
2-8-GB 27	(3:51) A.Peterson right guard to GB 20 for 7 yards (N.Perry).	
3-1-GB 20	(3:07) A.Smith up the middle to GB 18 for 2 yards (A.Morrison). QB sneak	R20
	Timeout #2 by GB at 03:02.	
<u>1-10-GB 18</u>	(3:02) PENALTY on WAS-T.Nsekhe, False Start, 5 yards, enforced at GB 18 - No Play.	
1-15-GB 23	(3:02) K.Bibbs left tackle to GB 22 for 1 yard (R.Gilbert; K.Clark).	
	Timeout #3 by GB at 02:57.	
2-14-GB 22	(2:57) A.Smith scrambles right end to GB 19 for 3 yards (K.Brice).	
3-11-GB 19	(2:13) K.Bibbs left tackle to GB 17 for 2 yards (N.Perry, B.Martinez). GB-N.Perry was injured during the play. He is Out.	

GB 17 WAS 31, 8 plays, 29 yards, 3:25 drive, 13:02 elapsed

D.Hopkins kicks 65 yards from WAS 35 to end zone, Touchback.

#### Green Bay Packers at 1:58

1-10-GB 25	(1:58) (Shotgun) A.Rodgers pass short left to A.Jones pushed ob at GB 30 for 5 yards (J.Harvey-Clemons).
2-5-GB 30	(1:54) (Shotgun) A.Rodgers pass incomplete short left to J.Graham.
3-5-GB 30	(1:48) (Shotgun) A.Rodgers pass incomplete deep left to A.Jones (Q.Dunbar).
	PENALTY on GB-J.Spriggs, Offensive Holding, 10 yards, enforced at GB 30 - No Play.
3-15-GB 20	(1:40) (Shotgun) A.Rodgers sacked at GB 13 for -7 yards (J.Allen).
4-22-GB 13	(:54) (Shotgun) A.Rodgers pass incomplete deep right to M.Valdes-Scantling.

#### Washington Redskins at 0:46

1-10-GB 13 (:46) A.Smith kneels to GB 14 for -1 yards.

2-11-GB 14 (:46) A.Smith kneels to GB 15 for -1 yards.

END OF QUARTER		Time	F	irst D	owns		Efficiencies			
	Score	Poss	R	Р	Х	Т	3 Down	4 Down		
Green Bay Packers	17	6:36	0	2	0	2	0/3	0/1		
Washington Redskins	31	8:24	2	0	0	2	1/5	0/0		

## **Miscellaneous Statistics Report**

Green Bay Packers vs Washington Redskins

9/23/2018 at FedExField

### Ten Longest Plays for Green Bay Packers

Yards	Qtr	Play Start	Play Description
64	2	1-10-GB 36	(2:24) (Shotgun) A.Rodgers pass deep middle to G.Allison for 64 yards, TOUCHDOWN.
18	4	1-10-GB 10	(10:11) (Shotgun) A.Rodgers pass short left to J.Graham pushed ob at GB 28 for 18 yards (D.Swearinger).
17	3	1-10-GB 32	(5:33) (Shotgun) A.Jones up the middle to GB 49 for 17 yards (M.Nicholson).
16	3	3-18-GB 41	(3:14) (Shotgun) A.Rodgers pass deep left to D.Adams to WAS 43 for 16 yards (Q.Dunbar, M.Nicholson).
15	3	3-5-WAS 47	(11:49) (Shotgun) A.Rodgers pass short middle to T.Montgomery to WAS 32 for 15 yards (Q.Dunbar, F.Moreau).
14	2	2-3-GB 43	(:08) (Shotgun) A.Rodgers pass short middle to D.Adams to WAS 43 for 14 yards (Q.Dunbar).
13	3	3-10-WAS 15	(8:48) (Shotgun) A.Rodgers pass short right to J.Graham to WAS 2 for 13 yards (J.Norman; M.Nicholson).
12	2	3-8-GB 47	(9:58) (Shotgun) A.Rodgers pass short right to G.Allison to WAS 41 for 12 yards (J.Norman) [P.Smith].
11	1	1-10-WAS 49	(1:30) (Shotgun) A.Rodgers pass short left to R.Cobb to WAS 38 for 11 yards (P.Smith).
11	2	1-10-GB 25	(:21) (Shotgun) T.Montgomery left tackle to GB 36 for 11 yards (Q.Dunbar, M.Foster).

#### Ten Longest Plays for Washington Redskins

Yards	Qtr	Play Start	Play Description
50	2	2-7-WAS 29	(2:00) (Shotgun) A.Smith pass deep right to V.Davis pushed ob at GB 21 for 50 yards (H.Clinton-Dix).
46	1	1-10-GB 46	(13:02) A.Smith pass deep middle to P.Richardson for 46 yards, TOUCHDOWN.
41	2	1-10-WAS 40	(6:28) A.Peterson right end pushed ob at GB 19 for 41 yards (H.Clinton-Dix; B.Martinez).
34	2	3-6-WAS 6	(7:13) (Shotgun) A.Smith pass deep middle to J.Reed to WAS 40 for 34 yards (B.Martinez, T.Williams).
20	1	3-1-WAS 34	(13:44) A.Smith pass short right to V.Davis to GB 46 for 20 yards (J.Alexander).
18	2	1-10-GB 21	(1:52) (Shotgun) A.Smith pass short middle to J.Crowder to GB 3 for 18 yards (H.Clinton-Dix, J.Jackson).
17	4	1-10-GB 46	(5:23) A.Peterson left end to GB 29 for 17 yards (T.Williams, H.Clinton-Dix).
15	2	2-7-WAS 28	(12:07) (Shotgun) A.Smith pass short middle to J.Reed to WAS 43 for 15 yards (K.Brice).
13	1	1-10-WAS 21	(8:18) A.Peterson right tackle to WAS 34 for 13 yards (K.Brice; H.Clinton-Dix).
12	1	2-1-WAS 43	(6:54) (Shotgun) A.Peterson right end pushed ob at GB 45 for 12 yards (J.Alexander).

Touchdown Sco	ring Information	Offense	Defense	Special Teams
VISITOR	Green Bay Packers	2	0	0
НОМЕ	Washington Redskins	4	0	0

#### **Player Scoring Information**

Club	Player	TD	Rush TD	Rec KO TD	D TD	Punt Ini TD	t TD	Fum TD	Misc TD	FG	ХР	2Pt Rush	2Pt Rec	Sfty	Points
GB	D.Adams	0	0	1	0	0	0	0	0	0	0	0	0	0	6
GB	G.Allison	0	0	1	0	0	0	0	0	0	0	0	0	0	6
GB	M.Crosby	0	0	0	0	0	0	0	0	1	2	0	0	0	5
WAS	A.Peterson	0	2	0	0	0	0	0	0	0	0	0	0	0	12
WAS	D.Hopkins	0	0	0	0	0	0	0	0	1	4	0	0	0	7
WAS	J.Crowder	0	0	1	0	0	0	0	0	0	0	0	0	0	6
WAS	P.Richardson	0	0	1	0	0	0	0	0	0	0	0	0	0	6

Possession Detail	First Half		Second Half		Game	
	Visitor	Home	Visitor	Home	Visitor	Home
Largest Lead	0	18	0	14	0	18
Drives Leading	0	5	0	6	0	11
Time of Possession Leading	0:00	13:38	0:00	13:21	0:00	26:59
Largest Deficit	-18	0	-14	0	-18	0
Drives Trailing	6	0	6	0	12	0
Time of Possession Trailing	14:16	0:00	16:39	0:00	30:55	0:00
Times Score Tied Up		0		0		0
Lead Changes		1		0		1

## **Playtime Percentage**

Percent of playtime per player on offense, defense and special teams

Green	Bay	Pack	ers
0	ffen	se	Def

Defense Special Teams

Offense Defense

Washington Redskins

Defense Special Teams