

WASHINGTON REDSKINS 2016 WEEKLY GUIDE

WASHINGTON REDSKINS vs CINCINNATI BENGALS Week 8 | October 30

ASHINGTON REDSKINS

21300 Redskin Park Drive | Ashburn, VA 20147 | 703.726.7000 @Redskins | www.Redskins.com | media.Redskins.com



REGULAR SEASON - WEEK 8 WASHINGTON REDSKINS [4-3] AT CINCINNATI BENGALS [3-4]

Sunday, Oct. 30 | 9:30 a.m. ET Wembley Stadium (86,000) | London, United Kingdom

REDSKINS MAKE EUROPEAN REGULAR SEASON DEBUT SUNDAY

The Washington Redskins will travel to London in Week 8 for a cross-conference matchup with the Cincinnati Bengals. Kickoff at Wembley Stadium is scheduled for 9:30 a.m. ET (1:30 p.m. GMT).

The contest at Wembley will mark the Redskins' European debut in regular season play and only their second regular season game outside the United States all-time. In their only other international regular season game to date, the Redskins faced the Buffalo Bills at the Rogers Centre in Toronto exactly five years earlier on Oct. 30, 2011.

The Redskins have twice appeared overseas in preseason competition, once at the former Wembley Stadium in London in 1992 and once at the Osaka Dome in Osaka, Japan in 2002.

The game will be the Redskins' first against the Bengals since hiring Head Coach Jay Gruden prior to the 2014 season. Before joining the Redskins, Gruden spent the 2011-13 seasons as the Bengals' offensive coordinator, helping quide the team to playoff appearances in all three seasons. A win on Sunday would even Gruden's all-time record against AFC opponents with the Redskins at 6-6.

MEDIA CENTER

REDSKINS PR:

Tony Wyllie Senior Vice President **Ross Taylor Director of Communications** Media Services Coordinator Zena Lewis Alexia Grevious Corporate Communications

wylliet@redskins.com taylorr@redskins.com lewisz@redskins.com greviousa@redskins.com

MEDIA INFORMATION:

Media Guide and Online Media Portal: redskins.1stroundmediagroup.com

MEDIA AVAILABILITY:

	<u> </u>
Tuesday (10/25):	No availability
Wednesday (10/26):	1 p.m.: Practice
	Jay Gruden press conference following practice
	Kirk Cousins press conference following practice
	Open Locker Room following practice
	Bengals Conference Calls:
	11:15 a.m.: QB Andy Dalton or WR A.J. Green (TBD)
	12:15 p.m.: Head Coach Marvin Lewis
Thursday (10/27):	1 p.m.: Practice
	Jay Gruden press conference following practice
	Open Locker Room following practice
Friday (10/28):	1:30 p.m.: Practice (Wasps RFC Training Ground)
	Twyford Avenue Sports Ground, Twyford Ave, London W3 9QA
	Post-practice press conferences:
	Jay Gruden, Kirk Cousins, 1-2 other players
	Players available coming off the field
Saturday (10/29):	No availability
Sunday (10/30):	9:30 a.m. ET: Washington Redskins at Cincinnati Bengals

	GAME CENTER	
SERIES HISTORY:	Redskins trail all-time series, 4 All previous meetings in regula Last meeting: Sept. 23, 2012 (3	ir season play
TELEVISION:	FOX Kenny Albert (play-by-play) John Lynch (color) Pam Oliver (sidelines)	FOX
RADIO:	Redskins Radio Network Larry Michael (play-by-play) Chris Cooley (analysis) Rick "Doc" Walker (sidelines)	REDSKINS RADIO
	Westwood One Sports Tom McCarthy (play-by-play)	

REDSKINS 2016 SCHEDULE/RESULTS

Brady Poppinga (color)

WestwoodOne

PRESEASON DATE Aug. 11 (Thu.) Aug. 19 (Fri.) Aug. 26 (Fri.) Aug. 31 (Wed.)	OPPONENT at Atlanta Falco vs. NEW YORK J vs. BUFFALO BII at Tampa Bay Bi	JETS LLS	TV CSN/NBC4^ CSN/NBC4 CSN/NBC4 CSN/NBC4	TIME/RESULT 23-17 L 22-18 W 21-16 W 20-13 W
REGULAR SEAS	ON			
DATE Sept. 12 (Mon.) Sept. 18 Sept. 25 Oct. 2 Oct. 2 Oct. 9 Oct. 16 Oct. 23 Oct. 30 Nov. 6	OPPONENT vs. PITTSBURGH vs. DALLAS COV at New York Giar vs. CLEVELAND at Baltimore Rav vs. PHILADELPH at Detroit Lions at Cincinnati Ber BYE	VBOYS nts BROWNS vens HA EAGLES	FOX FOX CBS FOX FOX FOX	TIME/RESULT 38-16 L 27-23 L 29-27 W 31-20 W 16-10 W 27-20 W 20-17 L 9:30 a.m.
Nov. 13 Nov. 20 Nov. 24 (Thu.) Dec. 4 Dec. 11 Dec. 19 (Mon.) Dec. 24 (Sat.) Jan. 1	vs. MINNESOTA vs. GREEN BAY at Dallas Cowbo at Arizona Cardi at Philadelphia E vs. CAROLINA P at Chicago Bear vs. NEW YORK C	PACKERS # ys # nals Eagles ANTHERS # SIANTS	FOX NBC FOX FOX FOX ESPN FOX FOX	1:00 p.m.* 8:30 p.m.* 4:30 p.m. 4:25 p.m.* 1:00 p.m.* 8:30 p.m. 1:00 p.m. 1:00 p.m.*
All times Easteri Home games ba <u>Alumni Homeco</u> i	lded	# Nationally	Flexible Scheo televised BC4 subcarrie	2

ALUMNI CENTER

Formally organized in 1958, the Washington Redskins Alumni Association was the first organization of its kind in the country. The organization spearheaded the alumni movement among former professional football players and was the model for other alumni groups that later formed in all NFL cities. Now entering its 58th year, the Alumni Association continues to celebrate those who have contributed to more than eight decades of Redskins football dating back to the team's inception in 1932.

The primary objectives of the Redskins Alumni are promoting a continuing interest in current and past players of the Washington Redskins, as well as promoting and fostering interest and funding for charitable purposes. With respect to the latter, the alumni conduct fundraising events to raise money that can be donated to charitable organizations or used in other ways to help improve the quality of life for youth in the Greater Washington community.

Today, Redskins alumni continue to make their presence known throughout the community. As a very active chapter of the NFL Alumni Association, their motto is "Caring for Kids." In addition to the numerous events and appearances Redskins Alumni participate in throughout the year, they hold two major fundraising events of their own — the Redskins Alumni Charity Golf Classic, now in its 38th year, and the annual Washington Redskins Welcome Home Luncheon, now in its 55th year.

The alumni have an office at Redskins Park and can be reached at 703-726-7488. Since his arrival in Washington in December of 2009, President Bruce Allen has made it a priority to build a bridge to the franchise's historic past. During the Redskins' NFC East titlewinning season in 2012, that mission came to the forefront as the team celebrated its 80th anniversary.

"This year, the Washington Redskins will be celebrating our 80th anniversary season. I'm proud to be with the franchise in our nation's capital, one with such a rich tradition and gloried past on and off the field," Allen said in a July 2012 column filling in for Sports Illustrated's Peter King. "The current Redskins players, coaches, fans and staff owe a big debt of gratitude to the people who have made the Redskins one of the flagship franchises in sports."

Throughout the 2012 offseason, the Redskins traversed the Washington D.C./Maryland/Virginia area as part of the team's 'Thank You Tour,' which brought players, coaches, alumni, cheerleaders, team officials and more to fans throughout the entire region to help celebrate the team's historic heritage.

That heritage continues to be honored amongst the game's elite, as in August 2011, former Redskin great Chris Hanburger was enshrined in the Pro Football Hall of Fame in Canton, Ohio. He was presented by his son, Chris. Hanburger was voted into the Hall after being a nominee of the seniors committee. In all, he waited 28 years to be elected.

Hanburger joined Darrell Green (2008), Art Monk (2008) and Russ Grimm (2010) to make four players who spent the majority of their careers with the Redskins to earn the honor in a four-year span. In addition, former Redskins Bruce Smith (2009) and Deion Sanders (2011) have also been elected over that time. Hanburger said of his election to the Hall of Fame: "It's wonderful, I'm overwhelmed. It's just such a tremendous honor to even be nominated, let alone be voted in. You have to think about all of the men that played before I did, certainly the men that I played with and against, and then you look at the guys playing now. It's just a select few that make it in. I was fortunate to play with players on the Redskins defense that made it all work for me."

On Wednesday, Aug. 31, the Washington Redskins Charitable Foundation and Redskins Alumni Association hosted the 55th annual Welcome Home Luncheon at the Hilton McLean in Tyson's Corner. The annual event celebrates the burgundy and gold and kicks off each football season with Redskins players, coaches and alumni.

The Redskins Welcome Home Luncheon is typically the only annual event where fans and corporate partners have the chance to spend time with the entire Redskins team. Each table is usually guaranteed at least one player or coach seated with the attendees. Proceeds from the event benefit the youth programs of the Washington Redskins Charitable Foundation and Redskins Alumni Association. This year, the Redskins used the event to honor their players for contributions both on and off the field. Quarterback Kirk Cousins earned 2015 Bobby Mitchell Offensive Player of the Year presented by STS International, defensive end Chris Baker earned the 2015 Sam Huff Defensive Player of the Year presented by comScore and kicker Dustin Hopkins received the 2015 Mark Moseley Special Teams Player of the Year Award presented by MGM National Harbor. Other presented awards included the Redskins Salute Award presented by Lockheed Martin for efforts with the military and the Redskins Community Man of the Year presented by Washington-First Bank.

Also among the Redskins Alumni Association's premier events is the team's annual Alumni Homecoming celebration, which the Redskins hosted in Week 7 last season. Not including staff and coaches, players in attendance represented nearly 600 combined seasons of Redskins service, 98 combined Super Bowl appearances, 59 combined Super Bowl titles, 26 members of the 80 Greatest Redskins, 17 Redskins Ring of Famers and five Pro Football Hall of Famers. The Redskins used their 2015 Alumni Homecoming celebration to induct center Jeff Bostic into the team's Ring of Fame in addition to inducting linebacker Monte Coleman in December.

This year, the Redskins will use their 2016 Alumni Homecoming weekend against the Minnesota Vikings in Week 10 to honor former General Manager Bobby Beathard with induction in the Ring of Fame. The honor was announced by President Bruce Allen during training camp at the Bon Secours Washington Redskins Training Center in Richmond.

Beathard's illustrious career as an NFL executive included 11 seasons as General Manager of the Redskins from 1978-88. After taking the job on Feb. 24, 1978, Beathard guided the organization to three Super Bowl appearances, including victories in Super Bowls XVII and XXII. Many of the players he acquired remained on the roster for the team's Super Bowl XXVI victory as well.

In Beathard's 11 seasons as General Manager, the Redskins averaged 9.5 wins a year. The team posted a regular season winning percentage of .625 (105-63) in that time frame, best in the NFC and second-best in the NFL. No team in that time frame posted a better postseason winning percentage than the Redskins, who went 11-3 in postseason play in his tenure for a winning percentage of .786.

"This is a wonderful occasion for us, and a real honor to be brought back here by Bruce and Dan," Beathard said. "Of all the years I was in the NFL, this organization has been the most supportive and the most fun. I've never been with an organization who has done this much for the people in it at present and the people who were in it in the past."

WORLD CHAMPIONSHIP LEGACY

The Washington Redskins' five World Championships are tied for fifth-most in NFL history.

Franchise	Total	SB	NFL/AFL
1. Green Bay Packers	13	4	9
2. Chicago Bears	9	1	8
3. New York Giants	8	4	4
4. Pittsburgh Steelers	6	6	0
5t. Washington Redskins	5	3	2
5t. Dallas Cowboys	5	5	0
5t. San Francisco 49ers	5	5	0
8t. Detroit Lions	4	0	4
8t. Baltimore/Indianapolis Colts	4	2	2
8t. Cleveland Browns	4	0	4
8t. New England Patriots	4	4	0

Combined NFL/AFL Championships (1920-65) and Super Bowls (since 1966)



WHAT TO WATCH FOR THIS WEEK



» The Redskins making their European regular season debut.

» The Redskins playing their second regular season game outside the United States all-time. The Redskins faced the Buffalo Bills at the Rogers Centre in Toronto on Oct. 30, 2011, in their only other international regular season game to date.

» This Redskins earning their first regular season win outside of the United States in team history.

» The Redskins participating in the NFL's 17th regular season game played in London since the formation of the NFL International Series in 2007.

 $\,$ » The Redskins improving to 3-1 in the first four road games of a season for the first time since 2008.

» The Redskins winning to hit the halfway mark of a season above .500 for the first time since 2008 (6-2).

» The Redskins tying a team record by reaching 400 yards of offense for a third consecutive game. The franchise has accomplished the feat five times previously (1949, 1981-82, 1983, 2013 and 2015).

» The Redskins exceeding 300 yards of offense in a 12th consecutive regular season game, dating back to last season, for the first time since a 14-game stretch across the 2012-13 seasons.

» The Redskins rushing for 100 yards in a third straight game for the first time since a five-game span across Weeks 15-17 of the 2014 season and Weeks 1-2 of the 2015 season.

» The Redskins reaching 125 rushing yards in a third straight game for the first time since Weeks 9-11 of the 2013 season.

» The Redskins holding a fifth straight opponent to 20 points or fewer for the first time since a five-game streak in Weeks 2-6 of the 2009 season.

» The Redskins' defense posting three sacks in a fourth consecutive game for the first time since the final four games of the 2015 season.

» Cornerback **Bashaud Breeland** (one) intercepting a pass to become the first member of the Redskins since Fred Smoot (2001-03) to open a career with multiple interceptions in three straight seasons.

» Quarterback **Kirk Cousins** recording his 16th career 300-yard passing game, including postseason play, to tie Sonny Jurgensen for the most 300-yard passing games in team history.

» **Cousins** (57) chasing No. 6 Eddie LeBaron (59) on the team's all-time passing touchdowns list.

» **Cousins** throwing three touchdowns to join Sammy Baugh, Sonny Jurgensen, Joe Theismann, Billy Kilmer and Mark Rypien as the only players to throw 60 touchdown passes with the Redskins.

» **Cousins** completing four passes to reach 800 career completions.

» **Cousins** (9,192) accruing 578 passing yards to pass Gus Frerotte (9,769) for seventh-most passing yards in Redskins history.

» **Cousins** rushing for a touchdown in consecutive games for the first time since Weeks 14-15 of the 2015 season.

» **Cousins** (six) rushing for two touchdowns to tie four players (eight) for fourth-most rushing touchdowns by a quarterback in team history.

» Wide receiver **Jamison Crowder** tying a single-season team record with his second punt return touchdown of the season (Brian Mitchell in 1991 and 1994, Mike Nelms in 1981, Bert Zagers in 1957 and John Williams in 1952).

» **Crowder** exceeding 100 receiving yards to become the first member of the Redskins with consecutive 100-yard receiving games since DeSean Jackson in Weeks 8-9 of the 2014 season.

» **Crowder** adding to his current single-season career high in receiving touchdowns (three this season).

» Tight end **Vernon Davis** adding to his 56 career touchdown receptions, seventh-most of any tight end in NFL history.

» **Davis** (6,064) gaining 80 receiving yards to pass Jeremy Shockey (6,143) for 12th-most receiving yards by a tight end in NFL history.

» Wide receiver **Pierre Garçon** extending his streak of consecutive regular season games played with a reception to 94, the sixthlongest active streak in the NFL (Larry Fitzgerald, 186; Brandon Marshall, 151; Steve Smith Sr., 134; Jason Witten, 125; Michael Crabtree, 102). Sixty-five of the games in Garçon's streak have come with Washington, the third-longest streak by a member of the Redskins since the 1970 merger.

» **Garçon** (19 with Washington) catching a touchdown pass to become the 15th player in Redskins history to post 20 touchdown receptions with the team.

» **Garçon** (3,837) gaining 94 receiving yards to pass Henry Ellard (3,930) for 11th-most receiving yards in team history.

» Kicker **Dustin Hopkins** [41] making three field goals to tie Scott Blanton (44) for 10th-most field goals in team history.

» **Hopkins** (177) scoring 23 points to become the 29th player in team history to record 200 career points with the Redskins.

» Wide receiver **DeSean Jackson** (24) recording two 50-plusyard touchdowns to tie Steve Smith, Sr. (26) for fourth in total touchdowns of 50 yards or more in the NFL since the 1970 merger.

» **Jackson** (20) recording a 60-plus-yard touchdown to tie Devin Hester (21) for second-most total touchdowns of 60 yards or more in NFL history.

» Running back **Matt Jones** (three in 2015 and 2016) setting a career high with his next rushing touchdown.

» **Jones** (460) rushing for 31 yards to break his single-season career high from 2015 (490).

» Linebacker **Ryan Kerrigan** starting his 88th consecutive game, tied for second-most among active NFL linebackers. Kerrigan has not missed a start in his NFL career.

» Kerrigan recording a sack in a fourth consecutive game for the first time since a five-game stretch in Weeks 12-16 of the 2014 season.

» Kerrigan recording 1.5 sacks to reach 7.5 sacks this season. He would join Jared Allen, Derrick Thomas, DeMarcus Ware and Reggie White as the only players to register at least 7.5 sacks in each of the first six seasons of an NFL career since the NFL adopted sacks as an official statistic in 1982.

» Linebacker **Trent Murphy** becoming the first member of the Redskins to post at least a half-sack in a seventh consecutive game for the first time in his career.

» Tight end **Jordan Reed** (215) catching 12 passes to tie Rod Gardner for the 15th-most receptions in team history.

» **Reed** (16) catching three touchdown passes to tie Clint Didier (19) for fourth-most by a tight end in Redskins history.

» Safety **Donte Whitner Sr.** playing in his 150th career regular season game.

A WIN WOULD

... represent the Redskins' first regular season victory outside of the United States.

... even the Redskins' all-time record against the Bengals at 5-5

... be the Redskins' first victory against the Bengals since 1991.

... allow the Redskins to enter halfway point of a season above .500 for the first time since 2008 (6-2).

... make the Redskins 3-1 on the road through the first four games of a season for the first time since 2008.

 \dots give Head Coach Jay Gruden a victory in his first game against his former team and even his all-time record against the AFC at 6-6.

HEAD COACH JAY GRUDEN

Jay Gruden is in his third season with the Washington Redskins in 2016 after being named the 29th head coach in franchise history on January 9, 2014.

Previously a decorated quarterback in the college and Arena Football League ranks and a successful NFL assistant, Gruden showcased his offensive acumen honed from his diverse football background in his first two years with the Redskins.

In 2015, Gruden led the Redskins to an NFC East Championship, posting a 9-7 record to complete the second "worst-to-first" turnaround in team history. Gruden became the sixth coach in team history to lead the Redskins to a playoff berth within the first two years at the helm, joining Ray Flaherty, Dutch Bergman, Dudley DeGroot, George Allen and Joe Gibbs.

Under Gruden's guidance, the 2015 Redskins featured one of the most prolific passing attacks in franchise history. Quarterback Kirk Cousins, named the starter in the middle of the preseason, set single-season team records for attempts (543), completions (379), passing yards (4,166) and 300-yard passing games (seven) while throwing 29 touchdown passes, including at least one in all 16 games. Cousins' success coincided with the emergence of thirdyear tight end Jordan Reed, who finished the season with 87 receptions for 952 yards (both team records for a tight end) with 11 receiving touchdowns.

Gruden assumed control of the Redskins in 2014 and guided the team through a campaign in which three different quarterbacks (Robert Griffin III, Kirk Cousins and Colt McCoy) recorded victories as starters. He installed an offensive system that produced two Pro Bowlers in his first season as tackle Trent Williams and running back Alfred Morris earned repeat berths.

Excluding interim coaches, Gruden, 46 at the time of his hiring, became the team's youngest head coaching hire since hiring eventual Pro Football Hall of Famer Joe Gibbs at 40 years of age in 1981. He became the first Redskins head coach hired directly from an offensive coordinator role on another team since Norv Turner in 1994.

Before joining the Redskins, Gruden spent his previous three seasons as offensive coordinator for the Cincinnati Bengals. In his tenure in Cincinnati, the Bengals averaged 10 wins a season, making three consecutive playoff appearances and earning an AFC North championship in 2013. Members of the Bengals' offense accounted for seven Pro Bowl selections in his three seasons in Cincinnati.

Gruden was tasked with the development of quarterback Andy Dalton, a 2011 second-round pick. In three seasons together, Gruden helped Dalton to a 30-18 regular season record as a starter (.625), as Dalton's 30 wins in that time frame ranked tied for fifth-most among NFL quarterbacks. Dalton's 80 passing touchdowns rank third-most in NFL history for a quarterback in his first three seasons, trailing only Dan Marino (98) and Peyton Manning (85).

Prior to joining the Bengals, Gruden served two years with the Florida Tuskers of the United Football League from 2009-10. In 2009, Gruden served as offensive coordinator as the Tuskers compiled a 6-0 regular season record and earned a UFL championship game berth. In 2010, he assumed the roles of head coach and general manager and led the Tuskers to their second consecutive championship game appearance.

Gruden coached for seven seasons (2002-08) with the Tampa Bay Buccaneers, earning a Super Bowl championship ring as an offensive assistant in 2002. There he worked under his brother, Jon (then the Bucs' head coach), and current Redskins President Bruce Allen (the Bucs' general manager from 2004-08). Gruden helped guide the Buccaneers to the team's first league championship, a 48-21 victory in Super Bowl XXXVII.

Gruden also ranks among the most outstanding players and coaches in the history of the Arena Football League, having won six combined league championships – four as a quarterback and two as a head coach. Gruden played quarterback (2002-03) and served as head coach (2004-08) of the AFL's Orlando Predators while simultaneously working as an offensive assistant with the Buccaneers. In all, Gruden served as head coach of the Predators for nine seasons (1998-2001 and 2004-08), leading the Predators to four championship game appearances and two league titles as



GRUDEN FOOTBALL TIMELINE

1985-88 1989 1990 1990-91 1991-96 1997 1998-2001 2002-08* 2002-03* 2004-08* 2009 2010 2011-13 2015-Pres.	Quarterback Student Assistant Quarterback Quarterback Graduate Assistant Quarterback Offensive Coordinator Head Coach Offensive Assistant Quarterback Head Coach Offensive Coordinator Head Coach Offensive Coordinator Head Coach	University of Louisville University of Louisville Barcelona Dragons (WLAF) Sacramento Surge (WLAF) University of Louisville Tampa Bay Storm (AFL) Nashville Kats (AFL) Orlando Predators (AFL) Tampa Bay Buccaneers Orlando Predators Orlando Predators Florida Tuskers (UFL) Florida Tuskers Cincinnati Bengals Washington Redskins
*Held jobs co	ncurrently	

a coach. During a two-year hiatus from coaching the Predators in 2002-03, he returned to the playing field as Orlando's quarterback, leading the Predators to playoff appearances in both seasons.

In his eight seasons as a player in the AFL, Gruden completed 1,673-of-2,775 passes (60.3 percent) for 21,578 yards with 398 touchdowns and 99 interceptions. In addition to his time with Orlando, he spent six seasons (1991-96) at quarterback for the Tampa Bay Storm, winning four AFL titles and being named MVP of ArenaBowl VII in 1993. He was also named the 1992 AFL Most Valuable Player and was honored with induction into the AFL Hall of Fame in 1999.

Gruden played quarterback for four seasons for former Redskins draft pick Howard Schnellenberger at the University of Louisville (1985-88) and was a two-time team MVP.

Gruden was born March 4, 1967, in Tiffin, Ohio. He and his wife, Sherry, have three sons — J.J., Joey and Jack — and a grandson, Trey.

LEAGUE LEADERS

Redskins Offense

 $\,$ $\,$ Ranks first in the NFC and NFL in percentage of 3-and-out drives (8.2%)

» Ranks first in the NFC and fourth in the NFL in percentage of rush attempts gaining 10+ yards (14.4%)

» Ranks first in the NFC and tied for fifth in the NFL in rushing plays of 10+ yards (24)

» Ranks second in the NFC and third in the NFL in percentage of second down plays converted for first downs (37.5%)

» Ranks second in the NFC and fourth in the NFL in receptions per game (25.4)

» Ranks second in the NFC and sixth in the NFL in average rushing yards [4.77]

» Ranks second in the NFC and NFL in percentage of rush attempts resulting in a first down (28.7%)

Ranks second in the NFC and fourth in the NFL in receptions (178)
 Ranks second in the NFC and fourth in the NFL in pass completions (178)

» Ranks second in the NFC and NFL in total yards per play (6.19)

» Ranks second in the NFC and fourth in the NFL in average rushing yards on second down (5.07)

» Ranks second in the NFC and fourth in the NFL in pass completions per game (25.4)

» Ranks tied for second in the NFC and tied for fifth NFL in pass completions of 20+ yards (27)

» Ranks tied for second in the NFC and tied for fourth in the NFL in pass completions of 25+ yards (17)

» Ranks third in the NFC and tied for third in the NFL in total first downs made (156)

» Ranks third in the NFC and fifth in the NFL in receiving yards (2027)

» Ranks third in the NFC and NFL in passing yards per game (277.7)

» Ranks third in the NFC and fifth in the NFL in gross passing yards (2027)

» Ranks tied for third in the NFC and tied for sixth in the NFL in rush attempts resulting in a first down [48]

» Ranks fourth in the NFC and fifth in the NFL in average yards gained on first down (6.35)

» Ranks fourth in the NFC and fifth in the NFL in passing yards at catch (1176)

» Ranks fourth in the NFC and fifth in the NFL in 3rd-and-long conversion percentage (35.3%)

» Ranks fourth in the NFC and ninth in the NFL in receiving targets [259]

» Ranks fourth in the NFC and sixth in the NFL in gross passing yards per game (289.6)

» Ranks fourth in the NFC and eighth in the NFL in pass attempts (266)

» Ranks fourth in the NFC and sixth in the NFL in receiving yards per game (289.6)

» Ranks fifth in the NFC and ninth in the NFL in passing yards per attempt (7.62)

» Ranks fifth in the NFC and NFL in percentage of first down passing plays gaining 4+ yards (60.4%)

» Ranks fifth in the NFC and sixth in the NFL in percentage of firstdown plays gaining 4+ yards (52.2)

 Ranks fifth in the NFC and eighth in the NFL in percentage of pass completions (66.9%)

» Ranks fifth in the NFC and seventh in the NFL in percentage of third down plays converted for first downs (44.2%)

» Ranks tied for fifth in the NFC and tied for eighth in the NFL in pass completions for first downs (92)

» Ranks sixth in the NFC and 10th in the NFL in average passing yards at catch (6.6)

» Ranks sixth in the NFC and ninth in the NFL in yards after catch [849]

» Ranks sixth in the NFC in rushing yards (796)

» Ranks tied for sixth in the NFC in pass completions resulting in a touchdown (10)

- » Ranks seventh in the NFC in average receiving yards (11.4)
- » Ranks seventh in the NFC in targets per game (37.0)
- » Ranks seventh in the NFC in total yards per game (113.7)

 Ranks seventh in the NFC in percentage of rush attempts gaining 4+ yards (43.1%)

- » Ranks seventh in the NFC and NFL in first downs per game (22.3)
- » Ranks seventh in the NFC in rushing yards per game (113.7)
- » Ranks seventh in the NFC in pass attempts per game (38.0)

» Ranks seventh in the NFC and ninth in the NFL in average yards to go on second down (7.81)

- » Ranks seventh in the NFC in passing yards per completion (11.39)
- » Ranks eighth in the NFC in passing yards per play (7.32)
- » Ranks eighth in the NFC in rush attempts (167)

Redskins Defense

- » Ranks first in the NFC and third in the NFL in assisted tackles (150)
- » Ranks first in the NFC and tied for first in the NFL in fumbles forced (9)
- » Ranks tied for second in the NFC and NFL in tackles for loss (38)
- » Ranks third in the NFC and fourth in the NFL in total tackles (432)

» Ranks tied for fourth in the NFC and tied for seventh in the NFL in sacks [19]

- » Ranks fifth in the NFC in yards after catch allowed (706)
- » Ranks fifth in the NFC and ninth in the NFL in sack yards (115)

» Ranks fifth in the NFC and 10th in the NFL in sacks per pass attempt (7.82%)

- » Ranks tied for sixth in the NFC in passes defensed (32)
- » Ranks eighth in the NFC in solo tackles (282)

Redskins Special Teams

» Ranks first in the NFC and tied for fourth in the NFL in field goals made [16]

» Ranks first in the NFC and tied for second in the NFL in field goal attempts (18)

» Ranks first in the NFC and NFL in percentage of kickoffs for touchbacks (78.9%)

» Ranks first in the NFC and NFL in average punt return yards (18.6)

- » Ranks first in the NFC and NFL in total punt return yards (223)
- » Ranks tied for first in the NFC and NFL for longest punt return (85)

» Ranks second in the NFC and fourth in the NFL in kickoff yards [2462]

» Ranks tied for second in the NFC and fourth in the NFL in kickoffs for touchbacks (30)

» Ranks third in the NFC and third in the NFL in average starting line position after kickoff (26.3)

» Ranks third in the NFC and fifth in the NFL in average kickoff return yards (24.3)

» Ranks fifth in the NFC and fifth in the NFL in average kickoff yards [64.8]

Ranks fifth in the NFC in total kick return yards (442)

» Ranks fifth in the NFC and tied for seventh in the NFL in percentage of kickoff returns for 20+ yards (66.7%)

» Ranks tied for sixth in the NFC and tied for ninth in the NFL in field goal percentage made (88.9%)

Continued on next page

LEAGUE LEADERS (CONT.)

Redskins Players

» Will Compton ranks first in the NFC and tied for third in the NFL in assisted tackles [27]

» Compton ranks tied for fifth in the NFC tied for ninth in the NFL in total tackles (58)

» Kirk Cousins ranks second in the NFC and fourth in the NFL in pass completions (177)

» Cousins ranks second in the NFC and fourth in the NFL in pass completions per game [25.3]

» Cousins ranks third in the NFC and sixth in the NFL in pass attempts (265)

» Cousins ranks third in the NFC and fourth in the NFL in passing yards at catch (1148)

» Cousins ranks third in the NFC and sixth NFL in passing yards (1996)

» Cousins ranks third in the NFC and sixth in the NFL in passing yards per game (285.1)

» Cousins ranks fourth in the NFC tied for sixth in the NFL in pass completions for first downs (91)

» Cousins ranks fifth in the NFC and ninth in the NFL in passing yards per attempt (7.53)

» Cousins ranks sixth in the NFC and 10th in the NFL in pass attempts per game (37.9)

» Cousins ranks sixth in the NFC and seventh in the NFL in yards after catch amongst quarterbacks (848)

» Cousins ranks sixth in the NFC in pass completions resulting in a touchdown (10)

 $\,$ $\,$ $\,$ Cousins ranks sixth in the NFC in average passing yards at catch (6.5)

» Cousins ranks seventh in the NFC in pass completion percentage [66.8%]

» Jamison Crowder ranks first in the NFC and NFL in average punt return yards (20.7)

» Crowder ranks first in the NFC and NFL in punt return yards (207)

» Crowder ranks tied for first in the NFC and NFL in longest punt return (85)

» Vernon Davis ranks third in the NFC and sixth in the NFL in average yards after catch amongst tight ends (5.3)

» Davis ranks seventh in the NFC in average yards at catch amongst tight ends (7.1)

» Dustin Hopkins ranks first in the NFC and tied for fourth in the NFL in field goals made [16]

» Hopkins ranks first in the NFC and tied for second NFL in field goals attempted (18)

» Hopkins ranks first in the NFC and third in the NFL in percent of kickoffs resulting in a touchback (78.9%)

» Hopkins ranks second the NFC and fourth in the NFL in touchbacks on kickoffs (30)

» Hopkins ranks second in the NFC and tied for fourth in the NFL in total kickoffs (38)

» Hopkins ranks second in the NFC and fourth in the NFL in total kickoff yards (2462)

» Hopkins ranks fourth in the NFC and tied for ninth in the NFL in field goal percentage (88.9%)

» Matt Jones ranks second in the NFC and third in the NFL in percentage of rush attempts resulting in a first-down (28.3%)

» Jones ranks tied for third in the NFC and tied for ninth in the NFL in longest rush attempt (57)

» Jones ranks third in the NFC and ninth in the NFL in percentage of rush attempts gaining 10+ yards (14.1%)

» Jones ranks fourth in the NFC in rush attempts of 10+ yards (14)

» Jones ranks tied for third in the NFC and tied for sixth in the NFL in rush attempts for first-downs (28)

» Jones ranks fourth in the NFC in total rushing yards (460)

- » Jones ranks sixth in the NFC in rush attempts (99)
- » Jones ranks seventh in the NFC in rushing yards per game [65.7]
- » Jones ranks seventh in the NFC in average rushing yards (4.65)

» Rob Kelley ranks first in the NFC and fifth in the NFL in average rushing yards amongst rookies (6.1)

» Kelley ranks third in the NFC and fourth in the NFL in long rush attempt amongst rookies (45)

» Kelley ranks fourth in the NFC and ninth in the NFL in rushing yards amongst rookies (103)

» Kelley ranks sixth in the NFC in rushing yards per game amongst rookies (17.2)

» Kelley ranks tied for sixth in the NFC in longest rush attempt (45)

Kelley ranks seventh in the NFC in rush attempts amongst rookies

 (17)
 » Ryan Kerrigan ranks tied for first in the NFC and tied for second in the NFL in tackles for loss (9)

» Kerrigan ranks tied for third in the NFC and tied for sixth in the NFL for sacks [6]

» Kerrigan ranks tied for sixth in the NFC and tied for ninth in the NFL in sack yards (39)

» Trent Murphy ranks tied for third in the NFC and tied for sixth in the NFL in sacks [6]

» Jordan Reed ranks tied for second in the NFC and tied for third in the NFL in receptions amongst tight ends (33)

 $\,$ $\,$ Reed ranks third in the NFC and fourth in the NFL in targets amongst tight ends (46)

» Reed ranks third in the NFC and ninth in the NFL in receiving yards amongst tight ends (316)

» Reed ranks third in the NFC in yards after catch amongst tight ends [121]

» Reed ranks fourth in the NFC and tied for seventh in the NFL in yards at catch amongst tight ends (195)

» Reed ranks tied for fourth in the NFC and tied for fifth in the NFL in receptions resulting in a first down amongst tight ends (18)

» Reed ranks eighth in the NFC in average yards at catch amongst tight ends (5.9)

» Reed ranks tied for eighth in the NFC in percentage of receptions resulting in a first-down amongst tight ends (54.5%)

REDSKINS-BENGALS SERIES HISTORY

Sunday's matchup between the Redskins and Bengals will mark the 10th meeting between the two teams all-time. The teams first met in 1970, with the Redskins earning a 20-0 shutout victory in the first season following the NFL-AFL merger.

The Bengals lead the all-time series between the two teams, 5-4. A win by the Redskins on Sunday would snap a three-game losing streak in the series and give the Redskins their first win against the Bengals since 1991.

Included below are the nine previous games contested between the Redskins and Bengals:

Date	Game	Result
10/25/1970	vs. Cincinnati	20-0 W
10/6/1974	at Cincinnati	28-17 L
12/9/1979	vs. Cincinnati	28-14 W
12/15/1985	vs. Cincinnati	27-24 W
12/17/1988	at Cincinnati	20-17 (OT) L
9/22/1991	at Cincinnati	34-27 W
11/14/2004	vs. Cincinnati	17-10 L
12/14/2008	at Cincinnati	20-13 L
9/23/2012	vs. Cincinnati	38-31 L

NOTES FROM LAST GAME

» The Washington Redskins lost to the Detroit Lions, 20-17, in front of an announced crowd of 60,461 people at Ford Field on Sunday.

» The defeat snapped a four-game winning streak this season and also marked the team's first road loss since Week 11 of the 2015 season.

» The Redskins gained 417 yards of offense, exceeding 400 yards for a second straight game. It marks the second time this season that the Redskins have posted back-to-back 400-yard performances (Weeks 2-3).

» The Redskins have now exceeded 300 yards of offense in 11 consecutive regular season games, dating back to last season, for the first time since a 14-game stretch across the 2012-13 seasons.

» The Redskins gained 134 rushing yards and have now posted consecutive 125-plus-yard rushing performances for the first time since Weeks 1-2 of the 2015 season.

» The Redskins recorded 26 first downs for a second straight game. It represents the first time the team has posted 26 or more first downs in consecutive games since Weeks 2-3 of the 2014 season.

» Quarterback Kirk Cousins completed 30-of-39 passes for 301 yards with one passing touchdown and no interceptions. He finished the game with a passer rating of 106.9, his third passer rating of 100.0 or better this season.

» Cousins recorded his 15th career 300-yard passing game, including postseason play, to move past Joe Theismann (14) for sole possession of second-most in team history.

» Cousins also added three rushing attempts for 19 yards, including a career-long 19-yard touchdown run in the fourth quarter.

 $\,$ » The touchdown run was Cousins' first of the season and the sixth of his career.

» The game marked Cousins' first with a rushing touchdown and a passing touchdown since the NFC Wild Card Round vs. Green Bay last season.

» Cousins has thrown at least one touchdown pass in 22 of 23 regular season games since assuming the starting role prior to the 2015 season, including each of the last six games dating back to Week 2.

» Cousins' 30 completions matched his season high from Week 1.

» The Redskins allowed a one-yard touchdown run with 7:20 remaining in the third quarter, snapping a streak of nine consecutive quarters without allowing an offensive touchdown.

» Dating back to Week 5, the Redskins went 152:53 between offensive touchdowns allowed (55:13 at Baltimore, 60:00 vs. Philadelphia and 37:40 at Detroit).

» The touchdown was also the first allowed by the Redskins in the second half of a game since Week 3 against the New York Giants.

» On a 22-yard reception in the first quarter, tight end Vernon Davis (6,064) became the 13th tight end in NFL history to record 6,000 career receiving yards.

» Davis finished the game with season highs in receptions (six) and receiving yards (79). His 79 receiving yards were his most since Week 15 of the 2013 season as a member of the San Francisco 49ers (79).



» Wide receiver Jamison Crowder recorded seven receptions for 108 yards, both season highs.

» The 100-yard receiving performance was the second of Crowder's career and his first since Week 17 of the 2015 season.

» Running back Robert Kelley scored his first career touchdown on a one-yard reception in the fourth quarter.

» Kelley became the first Redskins rookie back to score his first career touchdown via reception since fullback Darrel Young vs. Philadelphia on Nov. 15, 2010.

» Running back Chris Thompson posted season highs with 12 rushing attempts for 73 yards in addition to a season-high seven receptions for 40 yards.

» Wide receiver Pierre Garçon extended his streak of consecutive regular season games played with a reception to 93, the sixthlongest active streak in the NFL. Sixty-five of the games in Garçon's streak have come with Washington, the third-longest streak by a member of the Redskins since the 1970 merger.

» Safety Will Blackmon recorded a 16-yard punt return in the second quarter, his first as a member of the Redskins and his longest since Dec. 11, 2011, as a member of the New York Giants.

» Linebacker Ryan Kerrigan started his 87th consecutive regular season game. He entered the day tied for second-most among active NFL linebackers. Kerrigan has not missed a start in his NFL career.

NOTES FROM LAST GAME (CONT.)

» Kerrigan has now recorded at least one full sack in three consecutive games for the first time since a five-game stretch in Weeks 12-16 of the 2014 season.

» Linebacker Trent Murphy added to his single-season careerhigh with his sixth sack of the season. He also forced his third fumble of the season on the play.

» Murphy has now posted at least a half-sack in six consecutive games for the first time in his career, becoming the first member of the Redskins to accomplish the feat since Marco Coleman in 2000.

 $\,$ » Linebacker Preston Smith recorded his first full sack of the season in the fourth quarter.

» The Redskins recorded three sacks and have now tallied at least three sacks in each of their last three games.

» Defensive lineman Cullen Jenkins played in his 175th career regular season game.

» Defensive end Ricky Jean Francois played in his 100th career regular season game.

» Wide receiver Maurice Harris made his NFL debut after being promoted to the team's active roster from the practice squad on Friday.

» The Redskins have now held four straight opponents to 20 points or fewer for the first time since a five-game streak in Weeks 2-6 of the 2009 season.

» The Redskins played their only guaranteed indoor game of the 2016 season. Including postseason play, the Redskins are now 32-26 all-time in games played indoors, including games contested in stadiums with closed retractable roofs.

» Despite the defeat, the Redskins remain 30-14 all-time against the Lions, including postseason play.

LIONS DEF. REDSKINS, 20-17

	Redskins	Lions
TOTAL FIRST DOWNS	26	19
By Rushing	12	5
By Passing	12	13
By Penalty	2	1
THIRD DOWN EFFICIENCY	9-15-60%	
FOURTH DOWN EFFICIENCY	0-0-0%	
TOTAL NET YARDS	417	344
Total Offensive Plays (inc. times thrown passing)	70	51
Average gain per offensive play	6.0	6.7
NET YARDS RUSHING	134	94
Total Rushing Plays	29	19
Average gain per rushing play	4.6	4.9
Tackles for a loss-number and vards	0-0	1-1
NET YARDS PASSING	283	250
	200	
Times thrown - yards lost attempting to pass	2-18	3-16
Gross yards passing	301	266
PASS ATTEMPTS-COMPLETIONS-HAD INTERCEPTED	39-30-0	29-18-0
Avg gain per pass play (inc.# thrown passing)	6.9	7.8
KICKOFFS Number-In End Zone-Touchbacks	3-3-3	5-5-5
PUNTS Number and Average	2-43.0	3-51.0
Had Blocked	0	0
FGs - PATs Had Blocked	0-0	0-0
Net Punting Average	33.0	45.7
TOTAL RETURN YARDAGE (Not Including Kickoffs)	16	Π
No. and Yards Punt Returns	1-16	n-n
No. and Yards Kickoff Returns	0-0	0-0
No. and Yards Interception Returns	0-0 0-0	0-0
PENALTIES Number and Yards	4-20	4-30
FUMBLES Number and Lost	3-2	1-0
TOUCHDOWNS	2	2
Rushing	1	1
Passing	1	1
EXTRA POINTS Made-Attempts	2-2	2-2
Kicking Made-Attempts	2-2	2-2
FIELD GOALS Made-Attempts	1-2	2-3
RED ZONE EFFICIENCY	2-3-67%	2-3-67%
GOAL TO GO EFFICIENCY	1-2-50%	1-1-100%
SAFETIES	0	Π
FINAL SCORE	17	20
TIME OF POSSESSION	34:59	25:01
	04.00	20.01

THE OPPONENT



The Cincinnati Bengals enter Week 8 following a 31-17 win against the Cleveland Browns in Week 7. Cincinnati currently sits third in the AFC North with a 3-4 record. Head Coach Marvin Lewis is in his 14th season as head coach of the Bengals.

Quarterback Andy Dalton is in his sixth season with Cincinnati after being selected in the second round of the 2011 NFL Draft (35th overall). Dalton has completed 166-of-246 pass attempts (67.5 percent) this season for

2,065 yards with eight passing touchdowns.

Running back Jeremy Hill leads the Bengals rushing with 84 carries for 439 yards and four touchdowns this season. Giovani Bernard has added 66 carries for 247 yards and one touchdown. Bernard also ranks second on the Bengals with 30 receptions, gaining 263 receiving yards.

Wide receiver A.J. Green leads the Bengals in receptions (50) and receiving yards (775) this season and has posted three receiving touchdowns. Wide receiver Brandon LaFell has recorded a team-high four receiving touchdowns.

Linebacker Karlos Dansby leads the Bengals' defense with 48 tackles (28 solo). Safety Shawn Williams ranks second on the team with 39 tackles (24 solo) as well as one sack and one interception. Defensive end Carlos Dunlap has a team-high 5.0 sacks this season. Six different Bengals have each recorded one interception in 2016.

Kicker Mike Nugent has made 14-of-18 field goal attempts (77.8 percent) this season. Punter Kevin Huber has averaged 44.2 yards per punt on 32 punts.

Wide receiver Alex Erickson serves as the Bengals' primary kickoff and punt returner. Erickson has recorded for 10 punt returns for 57 yards and five kickoff returns for 103 yards through seven weeks this season.

2016 LEAGUE RANKINGS

REDSKINS 15t 2 6 15 3 7 12	DFFENSE Pts/Game Yds/Play Yds/Game Rush Yds/Game Pass Yds/Game 3rd Down Pct. Time of Poss.	BENGALS 23 5 5 10 4 28 13
REDSKINS 18t 26 20 26 17 28	DEFENSE Pts/Game Yds/Play Yds/Game Rush Yds/Game Pass Yds/Game 3rd Down Pct.	BENGALS 18t 25 15 24 12 15

MARVIN LEWIS

Head Coach Marvin Lewis is in his 20th season of coaching in the NFL and 14th season as head coach of the Cincinnati Bengals after taking over the job in 2003. Lewis and the Bengals posted a 12-4 record in their 2015 campaign with a first-place finish in the AFC North.

Lewis' first NFL coaching assignment was as linebackers coach for the Pittsburgh Steelers, for whom he worked for three seasons (1992-95). For the following six seasons, Lewis served as the defensive coordinator for the Baltimore Ravens (1996-2001). He was a part of the Super Bowl-winning Baltimore Ra-



vens' team in 2000. In that season, the Ravens defense set the league record for fewest points allowed in a 16-game season (165).

Lewis became the assistant head coach and defensive coordinator for the Washington Redskins in 2002 prior to joining the Bengals. In that season, he led the Redskins defense to rank No. 5 in the NFL.

Following his stint with Washington, Lewis became just the ninth head coach in franchise history for the Bengals in 2003, finishing the season with an 8-8 record, turning around a 2-14 record the previous season. This quick turnaround would account for the biggest improvement in the league.

Earning the unanimous vote as NFL Coach of the Year in 2009, Lewis and the Bengals won the AFC North Division, winning all six of their division matchups. Under Lewis' tutelage, the Bengals were AFC North champions in the 2005, 2013 and 2015 seasons.

The Bengals have made a playoff appearance in each of the past five consecutive seasons. They were one of four NFL teams to make the playoffs every year from 2011-14. Lewis also holds the franchise record for coaching six playoff teams for the Bengals.

Lewis entered the 2015 season with 100 career victories, surpassing Sam Wyche by 36 wins. This accounted for the most wins by a head coach in franchise history.

Lewis's current tenure with Cincinnati ranks for the second longest in the league, trailing only Bill Belichick, who is in his 16th season as head coach of the New England Patriots. Lewis ranked sixth in the 2015 season among active coaches for the most seasons as head coach with one or more teams, behind Belichick (21st season in '15), Jeff Fisher (21), Tom Coughlin (20), Andy Reid (17) and John Fox (14).

Lewis began coaching at the collegiate level in 1981 where he served as linebackers coach at his alma mater Idaho State (1981-84). Idaho State finished 12-1 in Lewis' first season with the team and went on to win the NCAA Division 1-AA championship.

Lewis also had coaching stints at Long Beach State (1985-86), New Mexico (1987-89), and the University of Pittsburgh (1990-91).

While attending Idaho State University, Lewis played at the linebacker position earning All-Big Sky Conference honors for three consecutive years (1978-80). He would also play at the quarterback and free safety position during that time. Lewis earned his bachelor's degree in physical education and master's degree in athletic administration from Idaho State in 1981 and 1982, respectively. He was inducted into Idaho State's Hall of Fame in 2001.

He and his wife, Peggy, have a daughter, Whitney, and a son, Marcus.

NOTABLE REDSKINS/BENGALS CONNECTIONS

Current practice squad and reserve lists not included

Former Bengals on Redskins:

Head Coach Jay Gruden (2011-13)

Former Redskins on Bengals:

Head Coach Marvin Lewis (2002) Defensive Coordinator Paul Guenther (2002-03) Defensive Line Coach Jacob Burney (2010-14) Linebackers Coach Jim Haslett (2010-14) Quarterbacks Coach Bill Lazor (2004-07) Head Strength and Conditioning Coach Chip Morton (2002)

Redskins from Ohio:

Head Coach Jay Gruden (Tiffin) Quarterbacks Coach Matt Cavanaugh (Youngstown)

Redskins who went to college in Ohio:

Offensive Coordinator Sean McVay (Miami) Assistant Offensive Line Coach Kevin Carberry (Ohio) WR Pierre Garçon (Mount Union)

Bengals who went to college in the D.C./Maryland/Virginia area:

Secondary Coach Robert Livingston (William & Mary) Wide Receivers Coach James Urban (Washington & Lee)

Notable Pro Connections:

Quarterbacks Coach Matt Cavanaugh worked with Bengals Head Coach Marvin Lewis for the Baltimore Ravens from 1999-01. Cavanaugh served as the Offensive Coordinator while Lewis served as the Defensive Coordinator.

Head Coach Jay Gruden, Offensive Coordinator Sean McVay, Wide Receivers Coach Ike Hilliard, Special Projects/Assistant Special Teams Coach Bret Munsey and Assistant Strength and Conditioning Coach Chad Englehart worked with Bengals Linebackers Coach Jim Haslett for the Florida Tuskers of the UFL in 2009. Gruden served as the Offensive Coordinator, McVay served as the Tight Ends Coach, Hilliard served as a Volunteer Coach, Munsey served as the Director of Player Personnel, Englehart served as the Head Strength and Conditioning Coach while Haslett served as the Head Coach.

Running Backs Coach Randy Jordan worked with Bengals Linebackers Coach Jim Haslett for the Los Angeles Raiders in 1993. Jordan was a running back while Haslett served as an Assistant Coach.

General Manager Scot McCloughan worked with Bengals Offensive Coordinator Ken Zampese for the Green Bay Packers in 1999. Mc-Cloughan served as a Scout while Zampese served as an Offensive Assistant.

Defensive Backs Coach Perry Fewell and DL Cullen Jenkins worked with Bengals CB Chykie Brown for the New York Giants in 2014. Fewell served as the Defensive Coordinator.

Defensive Quality Control Chad Grimm and CB Greg Toler worked with Bengals LB Karlos Dansby for the Arizona Cardinals in 2009.

Wide Receivers Coach Ike Hilliard (2011) and DE Chris Baker (2010) worked with Bengals LB Karlos Dansby for the Miami Dolphins.

S Donte Whitner Sr. played with Bengals LB Karlos Dansby for the Cleveland Browns from 2014-15.

LB Mason Foster played with Bengals DE Michael Johnson for the Tampa Bay Buccaneers in 2014.

Tight Ends Coach Wes Phillips worked with Bengals CB Adam Jones for the Dallas Cowboys in 2008.

CB Josh Norman worked with Bengals WR Brandon LaFell for the Carolina Panthers from 2012-13.

Special Teams Coordinator Ben Kotwica (2007-08) worked with Bengals K Mike Nugent for the New York Jets.

CB Greg Toler worked with Bengals K Mike Nugent for the Arizona Cardinals in 2009

Head Strength and Conditioning Coach Mike Clark worked with Bengals G Eric Winston for the Kansas City Chiefs in 2012. Clark served as the Strength and Conditioning Coach.

Notable College Connections:

Defensive Coordinator Joe Barry (1991) and Assistant Special Teams Coach Bradford Banta (1990-91) worked with Bengals Offensive Coordinator Ken Zampese for USC. Barry was a linebacker, Banta was a tight end and long snapper while Zampese served as a Graduate Assistant.

Offensive Coordinator Sean McVay played with Bengals Assistant Special Teams/Defensive Quality Control Brayden Coombs at Miami University from 2005-07.

Defensive Backs Coach Perry Fewell worked with Bengals Offensive Quality Control/Offensive Line Coach Robert Couch for Vanderbilt in 1995. Fewell served in the same position while Couch played on the offensive line.

T Morgan Moses worked with Bengals Quarterbacks Coach Bill Lazor for Virginia from 2010-12. Lazor served as the Offensive Coordinator/Quarterbacks Coach.

Running Backs Coach Randy Jordan coached Bengals RB Giovani Bernard at North Carolina in 2012.

QB Colt McCoy played with Bengals CB Chykie Brown for Texas from 2007-09.

G Shawn Lauvao (2009) and WR Rashad Ross (2011) played with Bengals LB Vontaze Burfict for Arizona State.

LB Will Compton (2009-12), C/G Spencer Long (2009-12) and TE Niles Paul (2009-10) played with Bengals HB Rex Burkhead for Nebraska.

LB Terence Garvin played with Bengals DE Will Clarke for West Virginia from 2009-12.

QB Kirk Cousins played with Bengals CB Darqueze Dennard for Michigan State from 2010-11.

CB Quinton Dunbar (2011-14), S Josh Evans (2011-12), RB Matt Jones (2012-14) and TE Jordan Reed (2011-12) played with Bengals QB Jeff Driskel for Florida.

S Josh Evans and TE Jordan Reed played with Bengals DE Carlos Dunlap for Florida in 2009.

LB Houston Bates played with Bengals S Clayton Fejedelem for Illinois in 2013.

LB Trent Murphy played with Bengals HB Ryan Hewitt for Stanford from 2010-13.

G Arie Kouandjio played with Bengals CB Dre Kirkpatrick for Alabama from 2010-11.

DE Ricky Jean Francois played with Bengals WR Brandon LaFell for LSU from 2006-08.

Assistant Special Teams Coach Bradford Banta worked with Bengals CB Chris Lewis-Harris at Tennessee-Chattanooga in 2007.

G Arie Kouandjio played with Bengals QB AJ McCarron for Alabama from 2010-13.

S Donte Whitner Sr. played with Bengals K Mike Nugent for Ohio State from 2003-04.

Running Backs Coach Randy Jordan (2011) and S Deshazor Everett (2011-14) worked with Bengals OT Cedric Ogbuehi for Texas A&M.

S/LB Su'a Cravens played with Bengals CB Josh Shaw for USC from 2013-14.

DE Ricky Jean Francois played with Bengals OT Andrew Whitworth for LSU in 2005.

CB Bashaud Breeland played with Bengals DT DeShawn Williams for Clemson from 2011-13.

Assistant Defensive Backs Coach Aubrey Pleasant played with Bengals G Kevin Zeitler for Wisconsin in 2008.

SERIES SUPERLATIVES

<u>REDSKINS</u>

PASSING

23	Joe Theismann, 12/09/79
37	Patrick Ramsey, 11/14/04
296	Joe Theismann, 12/09/79
2	4 Times
	Last Time: Doug Williams, 12/17/88
45	Jamie Morris, 12/17/88
152	Jamie Morris, 12/17/88
3	Gerald Riggs, 09/22/91
13	Art Monk, 12/15/85
230	Art Monk, 12/15/85
2	Twice
	Last Time: Clarence Harmon, 12/09/79
	37 296 2 45 152 3 13 230

DEFENSE

Sacks	1	10 Times
		Last Time: Perry Riley Jr., 09/23/12
Interceptions	1	7 Times
		Last Time: Rob Jackson, 09/23/12

24	Carson Palmer, 11/14/04
39	Twice
	Last Time: Carson Palmer, 11/14/04
357	Boomer Esiason, 12/15/85
3	Andy Dalton, 09/23/12
	39 357

BENGALS

RUSHING

Attempts	31	Rudi Johnson, 11/14/04
Yards	115	Ickey Woods, 12/17/88
TDs	2	Craig Taylor, 09/22/91

RECEIVING

Receptions	9	A.J. Green, 09/23/12
Yards	183	A.J. Green, 09/23/12
TDs	2	Rodney Holman, 12/15/85

DEFENSE

```
Sacks 3 Michael Johnson, 09/23/12
Interceptions 1 8 Times
Last Time: 11/14/04
(Kim Herring, Tory James and Brian Simmons)
```

CAREER STATS VS. BENGALS

Projected Offensive Starters

QB Kirk Cousins: First game vs. Bengals

RB Matt Jones: First game vs. Bengals

WR DeSean Jackson (one game): 4 rec., 66 yards 2 att., 3 yards

WR Pierre Garçon (three games): 13 rec., 89 yards

WR Jamison Crowder: First game vs. Bengals

TE Jordan Reed: First game vs. Bengals

> Projected Defensive Starters (Stats according to STATS, INC.)

DE Ricky Jean Francois (two games): 3 tackles (1 solo), 1.0 sack

DL Ziggy Hood (11 games): 28 tackles (14 solo), 1 sack, 1 FR, 2 PD

DE Chris Baker (one game): 2 tackles (1 solo)

LB Preston Smith: First game vs. Bengals

LB Will Compton: First game vs. Bengals

LB Mason Foster (one game): 6 tackles (4 solo)

LB Ryan Kerrigan (one game): 4 tackles (1 solo), 2 PD

CB Josh Norman: First game vs. Bengals

CB Bashaud Breeland: First game vs. Bengals

S Will Blackmon (one game): No defensive stats registered

S Duke Ihenacho: First game vs. Bengals

TALE OF THE TAPE

<u>OFFENSE</u>

DEFENSE

REDSKINS		BENGALS	REDSKINS		BENGALS
159	Points	140	162	Points	162
39	Points in 1st Quarter	30	31	Points in 1st Quarter	34
40	Points in 2nd Quarter	47	61	Points in 2nd Quarter	56
36	Points in 3rd Quarter	30	30	Points in 3rd Quarter	36
44	Points in 4th Quarter	33	40	Points in 4th Quarter	36
15	Offensive Touchdowns	14	16	Offensive Touchdowns	20
5	Rushing TDs	6	9	Rushing TDs	6
10	Passing TDs	8	7	Passing TDs	14
1	Return TDs	0	2	Return TDs	0
16	Field Goals	14	12	Field Goals	8
2740	Yards From Scrimmage	2748	2543	Yards From Scrimmage	2482
391.4	Yards Per Game	392.6	363.3	Yards Per Game	354.6
443	Total Plays	452	430	Total Plays	421
6.2	Avg. Per Play	6.1	5.9	Avg. Per Play	5.9
10/4	Fumbles/Lost	7/4	12/5	Fumbles/Lost	7/3
6	Had Intercepted	2	4	Had Intercepted	6
38/86	Third-down Conversions	30/88	37/83	Third-down Conversions	33/84
44.2	Third-down Percentage	34.1	44.6	Third-down Percentage	39.3
2/6	Fourth-down Conversions	4/6	4/7	Fourth-down Conversions	1/3
33.3	Fourth-down Percentages	66.7	57.1	Fourth-down Percentages	33.3
51/392	Penalties/Yards	41/309	54/558	Penalties/Yards	42/393
31:01	Time of Possession Avg.	30:42	28:59	Time of Possession Avg.	29:18
	PASSING			PASSING	
266	Pass Attempts	246	243	Pass Attempts	266
178	Pass Completions	166	161	Pass Completions	144
66.9	Completion Percentage	67.5	66.3	Completion Percentage	63.7
2027	Passing Yards	2065	1820	Passing Yards	1734
289.6	Avg. Yards/Game	295.0	260.0	Avg. Yards/Game	247.7
10	Passing Touchdowns	8	7	Passing Touchdowns	14
6	Interceptions	2	4	Interceptions	6
92.7	Rating	100.7	91.2	Rating	96.7
10	Times Sacked	22	19	Times Sacked	15
17	Completions of 25+ yards	17	11	Completions of 25+ yards	12
	RUSHING			RUSHING	
167	Rush Attempts	184	168	Rush Attempts	180
796	Rush Yards	810	838	Rush Yards	829
4.8	Yards Per Carry	4.4	5.0	Yards Per Carry	4.6
4.8 113.7	Yards Per Game	115.7	119.7	Yards Per Game	118.4
5	Touchdowns	6	9	Touchdowns	6
48	First Downs	42	48	First Downs	43
24	Rushes of 10+ yards	19	24	Rushes of 10+ yards	26
24		15	C4	Rualica of to yarua	20
	RECEIVING			RECEIVING	
178	Receptions	166	161	Receptions	144
2027	Receiving yards	2065	1820	Receiving yards	1734
11.4	Yards Per Catch	12.4	11.3	Yards Per Catch	12.0
289.6	Yards Per Game	295.0	260.0	Yards Per Game	247.7
10	Touchdowns	8	7	Touchdowns	14
92	First Downs	93	89	First Downs	81
17	Receptions of 25+ yards	17	11	Receptions of 25+ yards	12
	-				

LAST MEETING

Bengals 38, Redskins 31

Associated Press Sept. 23, 2012

LANDOVER, Md. -- On the first play of the game, quarterback Andy Dalton lined up wide right, rookie receiver Mohamed Sanu took the shotgun snap, and A.J. Green darted downfield to haul in a 73-yard touchdown pass.

"It's tough overthrowing that man," Sanu said. "I just put it where he could go get it."

The Washington Redskins fans came to see some razzle-dazzle in Robert Griffin III's home debut. They saw Dalton and the Cincinnati Bengals do it better.

Sanu-to-Green was just the opening statement in a game full of innovative plays, fancy moves and mood swings. The Bengals produced three first-half touchdowns on plays that snapped the ball to three different players, blew a 17-point lead, rallied in the fourth quarter and survived a bizarre final sequence Sunday in a 38-31 win over the Redskins.

"The creativity that we've got here, talent that we have at wide (receiver), the running backs, the different things that we're doing, it's big," Dalton said. "You try to find a way to get an advantage in the game, and we found a couple today."

The Bengals (2-1) have made their reputation on defense, but now their offense looks in step with the evolving score-a-whole-lotevery-week NFL. Cincinnati's offense has put up 30-plus points in back-to-back weeks for the first time since November 2006.

"We're making plays," Green said, "all over the field." No doubt about that. They ran several end-arounds, used a nohuddle package that befuddled the Redskins, let BenJarvus Green-Ellis take a direct snap on a 1-yard touchdown run and had touchdown completions of 48, 59 and 73 yards.

Dalton completed 19 of 27 passes for 328 yards and three touchdowns. Green caught nine passes for a career-high 183 yards and a score. The game was tied at 24 when Dalton led a pair of long fourth-quarter drives, hitting tight end Jermaine Gresham on a 6-yard completion to take the lead and Andrew Hawkins down the middle for a 59-yard strike that gave the Bengals a two-touchdown cushion with 7:08 left to play.

But Griffin has quickly proven that he's hard to shut down. He brought the Redskins (1-2) back from a 24-7 deficit, then nearly pulled even again after being down 38-24. His 2-yard run at the end of a 90-yard drive cut the lead to 38-31 with 3:35 remaining, and a potential game-tying drive went from Washington's 2 all the way to Cincinnati's 19 in the final two minutes.

Then it got weird. Griffin was sacked for a 15-yard loss. Then he spiked the ball with 7 seconds left. Then tight end Fred Davis was called for a false start. Then coach Marvin Lewis and the Bengals, anticipating a 10-second runoff, thought the game was over and walked onto the field en masse. Then an official called an unsportsmanlike conduct penalty on a livid Redskins sideline.

The officials -- replacement refs while the regulars are locked out in a labor dispute with the league -- marked off a total of 25 vards for the two penalties, instead of 20.

All of which meant the game ended with Griffin's long incompletion on a third-and-50 from Washington's 41.

It was the second straight week in which an unsportsmanlike conduct penalty thwarted a Redskins drive that could've tied the game in the final two minutes. Last Sunday, Josh Morgan threw the ball at another player in a three-point loss to the St. Louis Rams

"We can't have those type of things in those situations," Griffin said.

Morgan took responsibility immediately after his gaffe, but coach Mike Shanahan was evasive after Sunday's game when asked about the final penalty, other than to indicate there was apparent confusion among the officials.

"They threw the flag at us -- and there was half of the (Bengals) football team on the field," Shanahan said. "I was disappointed in that.'

Griffin repeatedly took a pounding, taking six sacks as he completed 21 of 34 passes for 221 yards and one touchdown. He also ran 12 times for 85 yards and lost a fumble on a jarring hit by Carlos Dunlap, who was making his season debut after missing the first two games with a sprained right knee.

The Redskins had a first-quarter touchdown scored by the defense and a second-quarter field goal set up by a long kickoff return, so it wasn't until the opening drive of the third quarter that the reigning Heisman Trophy winner found some offensive rhythm, more than doubling Washington's total yardage output with an 80yard drive capped by Alfred Morris' 7-yard run.

A 3-yard pass to Santana Moss tied the score in the third quarter, and the Redskins had all the momentum when they forced the first fumble in Green-Ellis' five-year career near midfield on Cincinnati's next drive.

But Michael Johnson's third sack forced Washington into a three-and-out. A few minutes later, Dalton led the first of the two long drives that put the Bengals ahead for good, handing the Redskins their seventh straight home loss.

BENGALS DEF. REDSKINS, 38-31

	Bengals	Redskins
TOTAL FIRST DOWNS	22	31
By Rushing	8	15
By Passing	12	13
By Penalty	2	3
THIRD DOWN EFFICIENCY	3-9-33%	3-12-25%
FOURTH DOWN EFFICIENCY	0-1-0%	0-0-0%
TOTAL NET YARDS	478	381
Total Offensive Plays (inc. times thrown passing)	58	74
Average gain per offensive play	8.2	5.1
NET YARDS RUSHING	93	213
Total Rushing Plays	28	34
Average gain per rushing play	3.3	6.3
Tackles for a loss-number and yards	4-12	2-2
NET YARDS PASSING	385	168
Times thrown - yards lost attempting to pass	2-16	6-53
Gross yards passing	401	221
PASS ATTEMPTS-COMPLETIONS-HAD INTERCEPTED		34-21-0
Avg gain per pass play (inc.# thrown passing)	12.8	4.2
KICKOFFS Number-In End Zone-Touchbacks	7-7-4	6-4-2
PUNTS Number and Average	4-41.3	7-44.3
Had Blocked	O	0
FGs - PATs Had Blocked	0-0	0-0
Net Punting Average	41.5	38.0
TOTAL RETURN YARDAGE (Not Including Kickoffs)	24	-1
No. and Yards Punt Returns	4-24	11
No. and Yards Kickoff Returns	3-63	3-100
No. and Yards Interception Returns	0-0	1-0
PENALTIES Number and Yards	8-80	6-60
FUMBLES Number and Lost	1-1	3-1
TOUCHDOWNS	5	4
Rushing	1	2
Passing	4	1
Interceptions	0	1
EXTRA POINTS Made-Attempts	5-5	4-4
Kicking Made-Attempts FIELD GOALS Made-Attempts	5-5 1-1	4-4 1-1
RED ZONE EFFICIENCY	2-3-67%	3-5-60%
GOAL TO GO EFFICIENCY	2-3-67%	
SAFETIES	0	0
FINAL SCORE	38	31
TIME OF POSSESSION	27:30	32:30
	27.00	52.00

NFL STANDINGS AND RANKINGS

NATIONAL FOOTBALL CONFERENCE

East Division Team Cowboys Eagles Redskins Giants	W 5 4 4 4	L 1 2 3	T 0 0 0	Pct .833 .667 .571 .571	Conf 4-1-0 2-2-0 2-2-0 3-3-0	Div 1-1-0 0-1-0 2-1-0 1-1-0	Streak Won 5 Won 1 Lost 1 Won 2
North Division Team Vikings Packers Lions Bears	W 5 4 1	L 1 2 6	T 0 0 0	Pct .833 .667 .571 .143	Conf 3-1-0 3-2-0 3-2-0 1-3-0	Div 1-0-0 2-1-0 0-2-0 1-1-0	Streak Lost 1 Won 1 Won 3 Lost 3
South Division Team Falcons Buccaneers Saints Panthers	W 4 3 2 1	L 3 4 5	T 0 0 0	Pct .571 .500 .333 .167	Conf 2-2-0 3-2-0 1-2-0 1-4-0	Div 2-1-0 2-0-0 1-1-0 0-3-0	Streak Lost 2 Won 2 Lost 1 Lost 4
West Division Team Seahawks Cardinals Rams 49ers	W 4 3 1	L 1 3 4 6	T 1 0 0	Pct .750 .500 .429 .143	Conf 2-1-1 2-1-1 3-3-0 1-5-0	Div 1-1-1 1-1-1 2-1-0 1-2-0	Streak Tied 1 Tied 1 Lost 3 Lost 6

AMERICAN FOOTBALL CONFERENCE

East Division Team Patriots Bills Dolphins Jets	W 6 4 3 2	L 1 3 4 5	T 0 0 0	Pct .857 .571 .429 .286	Conf 5-1-0 1-3-0 3-3-0 2-3-0	Div 1-1-0 1-2-0 1-1-0 1-0-0	Streak Won 3 Lost 1 Won 2 Won 1
North Division Team Steelers Ravens Bengals Browns	W 4 3 0	L 3 4 7	T 0 0 0	Pct .571 .429 .429 .000	Conf 3-2-0 3-2-0 3-3-0 0-5-0	Div 1-0-0 1-0-0 1-1-0 0-2-0	Streak Lost 2 Lost 4 Won 1 Lost 7
South Division Team Texans Colts Titans Jaguars	W 4 3 2	L 3 4 4	T 0 0 0	Pct .571 .429 .429 .333	Conf 3-2-0 2-3-0 2-3-0 1-3-0	Div 2-0-0 1-2-0 0-2-0 1-0-0	Streak Lost 1 Won 1 Lost 1 Lost 1
West Division Team Raiders Broncos Chiefs Chargers	W 5543	L 2 2 2 4	T 0 0 0	Pct .714 .714 .667 .429	Conf 4-1-0 3-1-0 3-2-0 2-3-0	Div 1-1-0 0-1-0 2-0-0 1-2-0	Streak Won 1 Won 2 Won 2

REDSKINS SEASON RANKINGS

OFFENSE	No.	Rank [NFL/NFC]
Yards / Game	391.4	6/5
Yards / Play	6.19	2/2
Rushing Yards / Game	113.7	15/7
Rushing Yards / Play	4.77	6/2
Passing Yards / Play	277.7	3/3
Passing Yards / Play	7.31	9/5
Interception Rate	2.26%	20/11
Sacks / Pass Attempt	3.76%	3/2
First Downs / Game	22.3	7t/7
3rd Down Pct	44.19%	7/5
4th Down Pct	33.33%	25t/13
Red Zone Pct	42.86%	28t/15
Goal to Go%	53.85%	30/16
Avg Time of Possession	31:01:00	12/8
Points / Game	22.7	15t/8t
DEFENSE Yards / Game Yards / Play Rushing Yards / Game Rushing Yards / Play Passing Yards / Play Passing Yards / Play Interception Rate Sacks / Pass Attempt First Downs / Game 3rd Down Pct 4th Down Pct Red Zone Pct Goal to Go% Points / Game Point Differential / Game Yard Differential / Game	No. 363.3 5.91 119.7 4.99 243.6 7.02 1.65% 7.82% 21.4 44.58% 57.14% 56.52% 80.00% 23.1 -0.4 28.1	Rank [NFL/NFC] 20/11 26/14 26/15 31/15 17/10 19/11 22/12 10/6 24/11 28/14 21/8 18/9 24t/12t 18t/9 26/5
SPECIAL TEAMS	No.	Rank [NFL/NFC]
Field Goals Made	88.89%	9t/6t
Punt Return Avg	18.6	1/1
Kickoff Return Avg	24.3	5/3
Punt Coverage Avg	9	18t/8t
Kickoff Coverage Avg	29	31/15

ALL-TIME WINS

The Redskins have the fifth-most victories in NFL history, including both regular season and postseason play.

Franchise (Founded)	Total Wins			
1. Chicago Bears (1920)	759			
2. Green Bay Packers (1921)	756			
3. New York Giants (1925)	701			
4. Pittsburgh Steelers (1933)*	628			
5. Washington Redskins (1932)	605			
* Does not include victories by 1943 combined				

"Phil-Pitt Steagles" team

SKINFORMATION

PRONUNCIATION GUIDE

ACTIVE ROSTER PRONUNCIATION GUIDE

Bashaud Breeland
Su'a Cravens
Deshazor Everett
Pierre Garçon
Duke Ihenacho
Matt Ioannidis
Ricky Jean Francois
Arie Kouandjio
Shawn Lauvao
Ty Nsekhe
Brandon Scherff
Martrell Spaight

BUSH-aud SOD-uh de-SHAY-zor gar-SDAN EE-ah-NAH-cho eye-an-NYE-dis zhon fran-SWAH R-ree / KWON-joe lah-VOW en-SECK-he SCHER-eff SPAYT

PRACTICE SQUAD & RESERVE LIST PRONUNCIATION GUIDE

David Bruton Jr.			
Josh Doctson			
Junior Galette			
Kedric Golston			
Kory Lichtensteiger			
Joey Mbu			

BRUTE-in DOCK-sun guh-LET KEH-drick / GOAL-stun LICK-ten-STY-grr Emm-Boo

COACHING STAFF PRONUNCIATION GUIDE

Robb Akey Ben Kotwica Greg Manusky A-key cot-WEE-kuh man-US-key

ROSTER SUPERLATIVES

As of Oct. 24:

Tallest Player	Ty Nsekhe (6'8")
Shortest Player	. J. Crowder and C. Thompson (5'8")
Average Height	6' 1.9"
Heaviest Player	M. Moses and T. Nsekhe (335 lbs.)
Lightest Player	DeSean Jackson (175 lbs.)
Average Weight	
Oldest Player	Cullen Jenkins (35)
Youngest Player	Su'a Cravens (21)
Average Age	

A NOTE ON NAMES

Please include suffixes for the names of safety David Bruton Jr., defensive end Anthony Lanier II and safety Donte Whitner Sr. in first references when possible.


In addition, for all text media, please include the cedilla on the "c" in the name of wide receiver Pierre Garçon. On a full keyboard, the ç character can be inserted by holding ALT while typing "0231" on the numpad.

COACH MEDIA AVAILABILITY NOTES

On a typical game week, Head Coach Jay Gruden will address media at 3 p.m. on Monday and following practice on Wednesday, Thursday and Friday.

On such weeks, Defensive Coordinator Joe Barry will address media before practice on Thursday, and Offensive Coordinator Sean McVay will address media following practice on Friday.

2016 MEDIA GUIDE INFORMATION



A digital edition of the 2016 Washington Redskins Media Guide is available for download by directing your browser to http://redskins.1stroundmediagroup.com.

The bookmarked PDF includes:

- » Bios for executives, coaches, players and other team personnel
- » Rosters and pronunciation guides
- » 2015 recap information
- » Team history and records
- » Information on Redskins facilities and events
- » 2016 media policies and guidelines

The guide is in PDF format and can be viewed with Adobe Acrobat Reader, which can be downloaded for free at <u>get.adobe.com/reader</u>. Furthermore, updated weekly information will be made available throughout the season on the team's online medial portal, located at <u>media.redskins.com</u>.

TRENDING

AVOIDING THREE-AND-OUTS

In the Redskins' 73 offensive possessions during the 2016 season, defenses have limited the Redskins to only six three-and-outs. Washington's three-and-out percentage of 8.2 percent ranks first in the NFL this season.

THREE-AND-OUT DRIVES (NFL, 2016):

Team	Drives	3 & Outs	Pct.
1. Washington Redskins	73	6	8.2
2. Atlanta Falcons	78	10	12.8
3. Dallas Cowboys	59	8	13.6
4. Carolina Panthers	72	11	15.3
5. New Orleans Saints	68	11	16.2
6. Kansas City Chiefs	66	11	16.7
7. New York Jets	77	13	16.9
8. Baltimore Ravens	86	15	17.4
9. Tennessee Titans	80	14	17.5
10. New York Giants	78	14	17.9

The Redskins finished 23rd in the NFL in three-and-out percentage a season ago at 24.4 percent. The team's top figure in records available dating back to 2000 was a 17.5 percent mark in 2011.

THREE-AND-OUT DRIVES (REDSKINS SINCE 2000):

Team	Drives	3 & Outs	Pct.
1. 2016 Redskins	73	6	8.2
2. 2011 Redskins	189	33	17.5
3. 2012 Redskins	185	36	19.5
4. 2002 Redskins	198	40	20.2
5. 2000 Redskins	192	40	20.8
6. 2009 Redskins	173	37	21.4
7. 2014 Redskins	193	42	21.8
8t. 2007 Redskins	193	45	23.3
8t. 2003 Redskins	193	45	23.3
10. 2013 Redskins	199	47	23.6

PASS PROTECTION

The Redskins have allowed only 10 sacks in 2016, including two sack-free games. The Redskins have allowed the fourth-fewest sacks in the NFL this season, continuing a trend of stout pass protection dating back to the start of the 2015 season.

SACKS ALLOWED SINCE 2015:

Team	Sacks All.
1. STL/LA Rams	34
2t. Washington Redskins	37
2t. New York Jets	37
4t. Baltimore Ravens	38
4t. New York Giants	38

GAMES ALLOWING 0-1 SACKS SINCE 2015:

Team	Games
1. New York Jets	14
2t. Washington Redskins	13
2t. STL/LA Rams	13
4t. Baltimore Ravens	12
4t. Oakland Raiders	12

YARDS PER PLAY

Through the first seven weeks of the 2016 season, the Redskins have produced yards per play at a near-record pace. Washington's 6.19 yards-per-play average currently sits ahead of the 6.17 mark set by the 2012 Redskins, which led the NFL that season and stands as the team's best average since the 1970 merger.

YARDS PER PLAY (REDSKINS SINCE 1970):

Team	Yds/Play	Yards	Plays
1. 2016 Redskins	6.19	<i>2,740</i>	443
2. 2012 Redskins	6.17	6,131	994
3. 1999 Redskins	5.79	5,965	1,031
4. 1991 Redskins	5.76	5,741	996
5. 2014 Redskins	5.70	5,738	1,006
6. 1989 Redskins	5.60	6,253	1116
7. 2015 Redskins	5.60	5,661	1011
8. 1987 Redskins	5.57	5,597	1,005
9. 1983 Redskins	5.45	6,139	1,127
10. 1996 Redskins	5.45	5,229	960

DIVISION PARITY

Parity has been a topic de jour in the National Football League in recent years, and the league-wide trends provide the evidence.

Each year since the 12-team playoff format was adopted in 1990, at least four teams have qualified for the playoffs after missing the postseason the year before.

No division has seen more turnover at the top in the last four years than the NFC East. Prior to the Redskins' division title in 2015, the NFC East held the distinction as the only division in the NFL to have had all four teams earn a division title in a four-season span from 2011-14. With their division title in 2015, the Redskins became the first NFC East team to win two division titles in the last five years.

DIVISION CHAMPIONS, 2011-15

NFC EAS 2015 2014 2013 2012 2011	ST Washington Redskins Dallas Cowboys Philadelphia Eagles Washington Redskins New York Giants	AFC EA 2015 2014 2013 2012 2012 2011	ST New England Patriots New England Patriots New England Patriots New England Patriots New England Patriots
NFC NO	RTH	AFC NO	RTH
2015	Minnesota Vikings	2015	Cincinnati Bengals
2014	Green Bay Packers	2014	Pittsburgh Steelers
2013	Green Bay Packers	2013	Cincinnati Bengals
2012	Green Bay Packers	2012	Baltimore Ravens
2011	Green Bay Packers	2011	Baltimore Ravens
NFC SO	,	AFC SO	UTH
2015		2015	Houston Texans
2014		2014	Indianapolis Colts
2013		2013	Indianapolis Colts
2012		2012	Houston Texans
2011		2011	Houston Texans
NFC WE 2015 2014 2013 2012 2011	ST Arizona Cardinals Seattle Seahawks Seattle Seahawks San Francisco 49ers	AFC WE 2015 2014 2013 2012	ST Denver Broncos Denver Broncos Denver Broncos Denver Broncos

TRENDING

TD-FREE DEFENSE

In their Week 6 victory vs. Philadelphia, the Redskins held the Eagles without an offensive touchdown. Across Weeks 5-7, the Redskins held opponents without an offensive touchdown for nine consecutive quarters, a stretch of 152:53 of game time.

The Redskins have produced 23 performances holding opponents without an offensive touchdown since the turn of the century, including 11 in the last 10 years. Week 6 marked the Redskins' first time accomplishing the feat since Week 11 of the 2012 season.

GAMES ALLOWING NO OFFENSIVE TOUCHDOWNS [REDSKINS, LAST 10 YEARS]:

_		
Date	Game	Final
10/16/2016	vs. Philadelphia	27-20 W
11/18/2012	vs. Philadelphia	31-6 W
9/26/2011	at Dallas	18-16 L
11/21/2010	at Tennessee	19-16 W
10/18/2009	vs. Kansas City	16-6 L
12/21/2008	vs. Philadelphia	10-3 W
10/12/2008	vs. St. Louis	19-17 L
12/30/2007	vs. Dallas	27-6 W
12/2/2007	vs. Buffalo	17-16 L
10/7/2007	vs. Detroit	34-3 W
9/17/2007	at Philadelphia	20-12 W

FORCING FUMBLES

En route to every practice, Redskins players pass two tackling dummies. Each dummy has a football attached to its arm via velcro, and each day, Defensive Coordinator Joe Barry commands his players to knock the balls loose before stepping onto the practice field.

The exercise is meant to instill and reinforce a mentality for forcing fumbles, and Washington's performance in that category under Barry appears to support the process.

DEFENSIVE FORCED FUMBLES SINCE 2015:

Team	FF
1. Washington Redskins	30
2. Arizona Cardinals	27
3. STL/LA Rams	25
4. Philadelphia Eagles	26
5. New England Patriots	24

TAKEAWAYS

Prior to a takeaway-free game against Philadelphia in Week 6, the Redskins had recorded a takeaway in seven straight regular season games dating back to 2015.

REDSKINS TAKEAWAY STREAKS SINCE 2000:

Streak Start/End	Games
Week 14 (2012) — Week 10 (2013)	13
Week 14 (1999) — Week 8 (2000)	12
Week 7 (2005) — Week 17 (2005)	11
Week 12 (2013) — Week 4 (2014)	10
Week 16 (2009) — Week 8 (2010)	10
Week 13 (2007) — Week 4 (2008)	9
Week 3 (2007) — Week 11 (2007)	8
Week 17 (2011) — Week 7 (2012)	8
Week 16 (2015) — Week 5 (2016)	7
Week 16 (2010) — Week 6 (2011)	7
Week 4 (2004) — Week 11 (2004)	7
Week 12 (2001) — Week 1 (2002)	7

ICING THE PUNTER

In 2015, 41.2 percent of all drives in the NFL have resulted in punts. Meanwhile, Redskins punter Tress Way's season has been almost as notable for his work as a passer (1-for-1, 31 yards) as it has for his work as a punter.

The Redskins have punted only 20 times on 73 offensive possessions this season, boasting 27.4 percent average, second-best in the NFI.

PERCENTAGE OF DRIVES ENDING IN PUNTS (NFL, 2016):

Team	Drives	Punts	Pct.
1. Green Bay Packers	65	17	26.2
2. Washington Redskins	73	20	27.4
3. Atlanta Falcons	78	22	28.2
4. Dallas Cowboys	60	17	28.3
5. San Diego Chargers	80	24	30.0
6. Indianapolis Colts	79	26	32.9
7. New Orleans Saints	68	24	35.3
8. Carolina Panthers	72	26	36.1
9. Pittsburgh Steelers	82	30	36.6
10. Detroit Lions	64	24	37.5

RETURN OF THE RETURN GAME

The Redskins received limited contributions from their punt return unit in 2015, averaging 4.8 yards per return, the second-fewest in the NFL. It marked the fifth consecutive season the team had ranked in the bottom half of the NFL in punt return average.

Redskins coaches remained steadfast behind returner Jamison Crowder entering 2016, and early returns have justified their faith. The Redskins enter Week 8 this season leading the NFL with an 18.6-yard team average on returns this season. The Redskins have not finished in the Top 5 in the NFL in punt return average since leading the league in the category in 1995.

TEAM PUNT RETURN AVERAGE [NFL, 2016]:

Team	PR	Yds	Avg	TD
1. Washington Redskins	12	223	18.6	1
2. Detroit Lions	8	142	17.8	1
3. Minnesota Vikings	13	199	15.3	2
4. Kansas City Chiefs	14	197	14.1	0
5. Atlanta Falcons	10	138	13.8	0

TEAM SINGLE-SEASON PUNT RETURN AVERAGE [REDSKINS HISTORY]:

Team	PR	Yds	Avg	TD
1. 2016 Redskins	12	223	18.6	1
2. 1941 Redskins	45	675	15.0	3
3. 1994 Redskins	32	452	14.1	2
4. 1991 Redskins	46	610	13.3	2
5. 1976 Redskins	52	688	13.2	1

INDIVIDUAL PUNT RETURN AVERAGE [NFL, 2016] MIN. 1.25 PR/TEAM GAME:

Player	Team	PR	Yds	Avg	TD
1. Jamison Crowder	Was	10	207	20.7	1
2. Tyreek Hill	KC	13	197	15.2	0
3. Marcus Sherels	Min	13	190	14.6	2
4. Tommylee Lewis	ND	8	112	14.0	0
5. Eric Weems	Atl	10	138	13.8	0

A NEW BREED

The Redskins' heritage at offensive line runs deep in team lore, dating back to the beloved "Hogs" in the 1980s and 1990s. Their legacy instilled an appreciation for football's oft-anonymous workers in Redskins fans, and since that era of dominant line play, Redskins fans have called for a return of that identity.

Whether the offensive line can or should resurrect the "Hogs" nickname has long been a matter of debate, but what is not up for debate is the team's commitment to trying to create the next era of outstanding offensive line play in Washington.

When General Manager Scot McCloughan joined the Redskins in January 2015, he spoke of a desire to create a football team with a big, physical identity. To that end, McCloughan made two large moves in his first offseason — one in scope and one in size.

The first move may loom largest, as exactly one week after taking the General Manager job, McCloughan named Bill Callahan as Offensive Line Coach. Three months later, McCloughan and Callahan made another big move, drafting behemoth 6-foot-5 Outland Trophy winner Brandon Scherff with the No. 5 overall pick. Scherff, now the starting right guard, pairs with young tackle Morgan Moses to form a right side of the offensive line that the Redskins hope to feature for years to come.

Among the pieces already in place upon Callahan and Scherff's arrival in 2015 was one of the game's elite left tackles — Trent Williams. Williams, a four-time Pro Bowler, has blossomed since being selected with the No. 4 overall pick in the 2010 NFL Draft. The Redskins' offensive captain nicknamed "Silverback" is often described as a freak athlete, an imposing 320-pounder who recorded a 34.5inch vertical and 4.87 40-yard dash at the 2010 NFL Combine. His breathtaking combination of size, speed and strength often leaves coaches, teammates and observers in awe.

"You can't teach what Trent Williams has," Head Coach Jay Gruden said in 2014. "He's a giant of a man plus he's got the feet of a ballerina, so that is genetics right there at its finest.

Williams has continued a tradition of strong left tackle play in Washington this century. Between Williams (2012-15) and former Redskins great Chris Samuels (2001-02, 05-08), Redskins left tackles have been selected to eight of the last 11 Pro Bowls.

Beyond Williams' immense physical gifts, the cornerstone of the offensive line has matured and developed into an unquestioned team leader. This past July, Williams assembled the offensive line at his training facility in Houston for four days of "Hogs 2.0" training prior to camp. Per the Washington Post, "Williams paid for it all out of pocket, including the flight, lodging, training and matching Hogs 2.0 apparel." Jeff Bostic, a former center who was a founding member of the original Hogs, spoke to the unit at training camp in 2016 and commended the group for aspiring to The Hogs' ideals.

"We're not saying in any way that we're capable of filling those shoes, but we are saying that we want to carry that bond and that type of tenacity they played with," Williams said. "That's why we're saying '2.0' instead just 'the Hogs' because we could never be the original Hogs, but we can try to carry out that demeanor and that camaraderie they played with."

ONE-YEAR TURNAROUND

LARGEST YEAR-TO-YEAR DIFFERENTIAL [SACKS ALLOWED, REDSKINS SINCE 1982]:

Team	Sacks All.	Previous Year	Diff.
1. 2015 Redskins	27	58	-31
2. 1999 Redskins	31	61	-30
3. 1986 Redskins	28	52	-24
4. 1994 Redskins	21	40	-19
5. 1996 Redskins	22	36	-14
5. 1996 Reuskins	22	30	-14

"We're trying to emulate that and trying to carry on that tradition here and trying to live up to the standards that they've established."

- Offensive Line Coach Bill Callahan on The Hoas

BILL CALLAHAN

Bill Callahan knows all about "Boss Hog." Joe Bugel, known colloquially as "Boss Hog," spent three decades in the NFL helping shape some of the most iconic offensive lines in football, creating Washington's beloved "Hogs" and helping pave the way to glory for the Redskins in the 1980s and 1990s.



It's a legacy that Bill Callahan, already one of the most esteemed offensive line teachers in the game today, admires and hopes to emulate.

"I've always admired what Joe Bugel has done," Callahan said during the offseason. "He had a great reputation then as he does now and he's just been kind of a mentor in a lot of ways watching his film and watching what he's done with players over the years."

In a sense, the identities and legacies of Callahan and the Redskins parallel one another. Both boast impressive histories of strong offensive line play, and both want to take cues from the franchise's past to perpetuate the tradition of great trench play in Washington.

"No single offseason transaction may impact this franchise more than the hiring of Callahan away from the rival Dallas Cowboys," Washington Times columnist Thom Loverro wrote prior to Callahan's debut season in Washington in 2015.

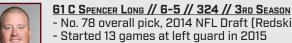
THE LINEUP

71 LT TRENT WILLIAMS // 6-5 // 320 // 7TH SEASON

- No. 4 overall pick, 2010 NFL Draft (Redskins)
- Four-time Pro Bowl selection (2012-15 seasons)
 - No. 56 on NFL Network's "Top 100 Players of 2016"

77 LG SHAWN LAUVAD // 6-3 // 326 // 7TH SEASON

- No. 92 overall pick, 2010 NFL Draft (Browns)
- Signed with WAS as a UFA in 2014
 - Limited to three games in 2015 (ankle)







 No. 78 overall pick, 2014 NFL Draft (Redskins) - Started 13 games at left guard in 2015

- Made first start at center in Week 4 in 2016

75 RG BRANDON SCHERFF // 6-5 // 323 // 2ND SEASON

- No. 5 overall pick, 2015 NFL Draft (Redskins)
- First pick of the Scot McCloughan era in WAS
- 2014 Outland Trophy winner

76 RT MORGAN MOSES // 6-6 // 335 // 3RD SEASON

- No. 66 overall pick, 2014 NFL Draft (Redskins)
- Redskins' 2015 Ed Block Courage Award winner
- Native of Richmond, Va., where Redskins hold camp

KIRK COUSINS

Kirk Cousins has repeatedly said he knows he has to prove himself in 2016. But for the fifth-year NFL quarterback, having to prove himself is nothing new.

Cousins entered 2016 following a record-setting 2015 campaign. In his first full season as a starter, he set single-season team marks for attempts (543), completions (379), passing yards (4,166) and 300-yard passing games (seven) in leading the Redskins to an NFC East title. Cousins threw a touchdown pass in all 16 regular season games in 2015, becoming the first player in team history to throw a touchdown in all 16 games in a season since the adoption of the 16-game schedule in 1978.

The year was temporary vindication for Cousins, who did not even earn the starting role until Head Coach Jay Gruden said "It's Kirk's team" on Aug. 31 that year.

"He's always in the meetings, he's on time, he's wanting to do extra work, he's studying the film, he's a gym rat, he's a film rat. That's just what you need to be a successful quarterback in this league," Gruden said in training camp in 2016. "The great quarterbacks are that way in their first year and in their 15th year, that's the way you have to be at the position, and he's got the mental makeup to be a great one."

The 2015 season was another opportunity for Cousins to prove himself in a football career defined by those moments. As a prep quarterback at Holland (Mich.) Christian H.S., he was lightly recruited, fielding a small handful of late scholarship offers, primarily from MAC programs. When Michigan State showed late interest, Cousins mentions that he took his official visit to East Lansing hoping to recruit the coaching staff rather than have the coaching staff recruit him.

That lightly regarded recruit would go on to earn Michigan State's starting role as a sophomore, beating out future NFL quarterback Nick Foles in the process. He became only the second player in Spartan history to be named team captain as a sophomore en route to becoming a three-year captain for the program. He set records in virtually every passing category in school history while appearings in 45 games, starting 39 of his last 40 contests.

Cousins once again had to prove himself upon transitioning to the NFL level. He was the second quarterback selected by the Redskins in the 2012 NFL Draft and entered the league having to compete with veteran Rex Grossman for backup duties. Cousins proved himself capable as a rookie that season in a couple of crucial situations, including leading a game-tying drive in an eventual overtime win against the eventual Super Bowl champion Baltimore Ravens in Week 14 and winning his first career start in Cleveland a week later to keep the team alive for its eventual NFC East title that season.

Now in his fifth season with the Redskins, Cousins has appeared in 37 games with 32 starts, completing 796-of-1,215 passes for 9,192 yards with 57 passing touchdowns. He ranks in the Top 10 in team history in completions, passing touchdowns and passing yardage. Cousins has also accrued 15 career 300-yard games, the second-most in franchise history.

So while some observers wait for Cousins to prove himself again, the quarterback has already garnered respect around the NFL.

"I don't know what people are looking for. He threw for over 4,000 yards and over 25 touchdowns [in 2015]. The last six games of the season his quarterback rating was over 100," Pittsburgh Steelers Head Coach Mike Tomlin said prior to Week 1 in 2016. "He needs no endorsement from me."

After his breakout campaign as a starter in 2015, the Redskins franchise tagged Cousins for 2016. Playing on the one-year franchise tag doesn't faze Cousins, who has viewed his entire football career as a series of one-day opportunities.

"In this league it's one year at a time – whether you're on a longterm deal, one-year deal or two-year deal. I mean, I had a four-year deal as a rookie but it didn't feel like a four-year deal, it felt like a one-day deal every single day I was here," Cousins said during training camp. "So I don't think things have changed a whole lot in that regard. I have got to go out there and prove myself each and every game of every season. When you do that, I think the rest will take care of itself."



REDSKINS CAREER LEADERBOARD

PASSING TOUCHDOWNS

Seasons	TD
1937-52 (16)	187
1964-74 (11)	179
1974-85 (12)	160
1971-78 (8)	103
1988-93 (6)	101
1952-59 (7)	59
2012-16 (5)	57
2006-09 (4)	55
1994-98 (5)	48
1961-63 (3)	46
	1937-52 (16) 1964-74 (11) 1974-85 (12) 1971-78 (8) 1988-93 (6) 1952-59 (7) 2012-16 (5) 2006-09 (4) 1994-98 (5)

PASS COMPLETIONS

Player	Seasons	Comp.
1. Joe Theismann	1974-85 (12)	2044
2. Sonny Jurgensen	1964-74 (11)	1831
3. Sammy Baugh	1937-52 (16)	1693
4. Mark Rypien	1988-93 (6)	1244
5. Jason Campbell	2006-09 (4)	1002
6. Billy Kilmer	1971-78 (8)	953
7. Kirk Cousins	2012-16 (5)	796
8. Gus Frerotte	1994-98 (5)	744
9. Robert Griffin III	2012-14 (3)	679
10. Brad Johnson	1999-2000 (2)	544

PASSING YARDS

Player	Seasons	Yards
1. Joe Theismann	1974-85 (12)	25,206
2. Sonny Jurgensen	1964-74 (11)	22,585
3. Sammy Baugh	1937-52 (16)	21,886
4. Mark Rypien	1988-93 (6)	15,928
5. Billy Kilmer	1971-78 (8)	12,352
6. Jason Campbell	2006-09 (4)	10,860
7. Gus Frerotte	1994-98 (5)	9,769
8. Kirk Cousins	2012-16 (5)	9,192
9. Norm Snead	1961-63 (3)	8,306
10. Robert Griffin III	2012-14 (3)	8,097

Season ranges listed do not include years in which a player did not appear in game action

@KIRKCOUSINS8

GOING STREAKING

Cousins threw a touchdown pass in 17 consecutive games (including 16 in regular season play) in 2015, the second-longest streak in team history.

Player	Season(s)	<u>Games</u>
1. Sonny Jurgensen	1966-68	23
2. Kirk Cousins	2015	17*
3. Joe Theismann	1982-83	15*
4. Joe Theismann	1984	13
5. Donovan McNabb	2010	12

*Includes postseason play

COMPLETIONS

Cousins averaged 23.7 completions per game in 2015 and shattered Jason Campbell's team record for completions in a season.

PASS COMPLETIONS (REDSKINS, SINGLE-SEASON)

Player	Season	Comp.	Att.
1. Kirk Cousins	2015	379	543
2. Jason Campbell	2009	327	507
3. Brad Johnson	1999	316	519
4. Jason Campbell	2008	315	506
5. Joe Theismann	1981	293	496

<u>COMPLETION PERCENTAGE</u> [REDSKINS, SINGLE-SEASON - MIN. 150 ATT.]

Player	Season	Comp.	Att.	Pct.
1. Sammy Baugh	1945	128	182	70.3
2. Kirk Cousins	2015	379	543	69.8
3. Robert Griffin III	2012	258	393	65.6
4. Jason Campbell	2009	327	507	64.5
5. Joe Theismann	1982	161	252	63.9

LEAGUE LEADER

Cousins led the NFL in completion percentage in 2015, marking the 11th time a member of the Redskins accomplished the feat.

REDSKINS TO LEAD NFL IN COMPLETION PERCENTAGE [Qualified Passers]

Player	Season	Att.	Comp.	Pct.
Sammy Baugh*	1940	177	111	62.7
Sammy Baugh*	1942	225	132	58.7
Sammy Baugh*	1943	239	133	55.6
Frankie Filchock	1944	147	84	57.1
Sammy Baugh*	1945	182	128	70.3
Sammy Baugh*	1947	354	210	59.3
Sammy Baugh*	1948	315	185	58.7
Sammy Baugh*	1949	255	145	56.9
Sonny Jurgensen*	1969	442	274	62.0
Sonny Jurgensen*	1970	337	202	59.9
Kirk Cousins	2015	543	379	69.8
* Pro Football Hall of	Famer			

300-YARD PASSING GAMES

Cousins' seven 300-yard passing games in 2015 broke the Redskins' single-season record. His 15 career 300-yard games rank second in team history:

300-YARD PASSING GAMES (REDSKINS, SINGLE-SEASON)

Player	Season	Games
1. Kirk Cousins	2015	7
2t. Mark Rypien	1989	5
2t. Joe Schroeder	1986	5
2t. Sonny Jurgensen	1967	5

300-YARD PASSING GAMES (REDSKINS, CAREER)

Player	Seasons	<u>Games</u>
1. Sonny Jurgensen	1964-74	16
2. Kirk Cousins	2012-16	15
3. Joe Theismann	1974-85	14
4. Mark Rypien	1988-93	11
5t. Multiple players tied		7

MAKING HIMSELF AT HOME IN 2015

Cousins' 117.0 passer rating in home games led all qualified NFL quarterbacks in 2015.

<u>Player</u>	Team	Rating	C/A	Pct.	Yds	TD	INT
1. Kirk Cousins	Was	117.0	192/257	74.7	<i>2,170</i>	16	2
2. Drew Brees	ND	112.5	237/337	70.3	2,853	23	5
3. Russell Wilson	Sea	112.4	163/248	65.7	2,146	17	2
4. Andy Dalton	Cin	105.2	129/191	67.5	1,589	12	4
5. Cam Newton	Car	104.6	140/238	58.8	2,056	20	6

Cousins' 117.0 passer rating in home games in 2015 was the best by a Redskins quarterback since at least 1950, surpassing the 111.8 mark set by Sonny Jurgensen in 1970.

RED ZONE

Despite early struggles in 2016, Cousins boasts a stout 39:2 career TD:INT ratio inside the 20.

CAREER PASSES BY LOCATION

<u>Location</u>	Att	Cmp	Pct	TD	Int	Rate
Own 1-19	132	79	59.8	1	8	56.1
Own 20-39	406	271	66.7	5	10	89.1
Between 40s	284	196	69.0	6	10	89.2
Opp 39-20	239	162	67.8	6	6	83.1
RED ZONE	154	88	57.1	39	2	100.6

Cousins is responsible for two of the three highest single-season red zone passer ratings by a Redskins quarterback since 1991.

RED ZONE PASSING EFFICIENCY (REDSKINS BY SEASON SINCE 1991)

Att	Cmp	Pct	ТО	Int	Rate
78	50	64.1	22	0	113.5
66	41	62.1	18	0	110.9
22	13	59.1	6	0	107.4
	78 66	78 50 66 41	78 50 64.1 66 41 62.1	78 50 64.1 22 66 41 62.1 18	78 50 64.1 22 0 66 41 62.1 18 0

JORDAN REED

Early in his career, Jordan Reed flashed his talent, but a myriad of injuries and other factors limited his productivity in his first two NFL seasons from 2013-14. But since the start of the 2015 season, Reed's ability has been on full display.

RECEPTIONS (NFL TIGHT ENDS SINCE 2015)

Player	Team	Rec	Yards	TD
1. Jordan Reed	Was	120	1,268	13
2. Delanie Walker	Ten	118	1,418	9
3. Greg Olsen	Car	116	1,714	9

In 39 career games with 18 starts for Washington, Reed has compiled 215 career receptions for 2,232 yards with 16 receiving touchdowns. In Week 4 of the 2016 season against Cleveland, Reed recorded his 200th career reception in his 38th career game, becoming the fastest tight end to reach 200 career receptions in NFL history, surpassing Pro Football Hall of Famer Kellen Winslow.

CAREER GAMES NEEDED TO REACH 200 RECEPTIONS (TIGHT ENDS, NFL HISTORY)

Player	Team	Games
1. Jordan Reed	Was	38
2. Kellen Winslow Sr.*	SD	39
*Pro Football Hall of Fa	amer	

Including Reed's performance early in the 2016 season, the fourth-year tight end leads all NFL tight ends in total receptions and ranks second in number of receptions resulting in first downs since the start of the 2015 campaign.

RECEIVING FIRST DOWNS (NFL TIGHT ENDS SINCE 2015)

Player	Team	Rec. 1st
1. Greg Olsen	Car	80
2. Jordan Reed	Was	72
3. Gary Barnidge	Cle	71


In 2015, Reed's growth stock surged through the ceiling as he compiled arguably the greatest season by a tight end in the Redskins' 84-year history. During the 2015 regular season, Reed recorded 87 receptions for 952 yards (both team records for a tight end) with 11 receiving touchdowns, ranking among the league leaders in nearly every statistical category among tight ends.

RECEPTIONS (NFL TIGHT ENDS, 2015)

Player	Team	Rec	Games	Rec/G
1. Delanie Walker	Ten	94	15	6.3
2. Jordan Reed	Was	87	14	6.2
3. Gary Barnidge	Cle	79	16	4.9
4t. Greg Olsen	Car	77	16	4.8
4t. Jason Witten	Dal	77	16	4.8

RECEIVING TOUCHDOWNS (NFL TIGHT ENDS, 2015):

Player	Team	TD
1. Tyler Eifert	Cin	13
2t. Jordan Reed	Was	11
2t. Rob Gronkowski	NE	11



"As I've said before and said every week, I don't know anybody who can guard that young man. When he's on, he's on, and it's tough to stop. He's the best receiving tight end in the NFL, hands down."

- Four-time Pro Bowl tackle Trent Williams on Jordan Reed in 2015, as told to Master Tesfatsion of The Washington Post

Reed led all Redskins players in receptions, receiving yards and receiving touchdowns in 2015, becoming the first Redskins tight end to lead the team in all three categories since Jean Fugett in 1977.

In addition to his 11 regular season receiving touchdowns a year ago, Reed added his first career postseason touchdown in the NFC Wild Card Round last season in the midst of a nine-catch, 120-yard afternoon. Reed's touchdown against Green Bay was his 12th total of the year, as he became the fifth member of the Redskins to record 12 combined receiving touchdowns across a single regular season and postseason (Gary Clark in 1991, Ricky Sanders in 1988, Jerry Smith in 1967, Charley Taylor in 1966 and Hugh Taylor in 1952; all had 12).

@REAL_JORDANREED

CAREER RECORDS BY REDSKINS TIGHT ENDS

CAREER RECEPTIONS (TIGHT ENDS, REDSKINS HISTORY):

<u> Player</u>	Seasons	Rec.
1. Chris Cooley	2004-12 (9)	429
2. Jerry Smith	1965-77 (13)	421
3. Don Warren	1979-92 (14)	244
4. Jordan Reed	2013-16 (4)	215
5. Bill Anderson	1958-63 (6)	168

CAREER RECEIVING YARDS [TIGHT ENDS, REDSKINS HISTORY]:

Player	Seasons	Yards
1. Jerry Smith	1965-77 (13)	5,496
2.Chris Cooley	2004-12 (9)	4,711
3. Bill Anderson	1958-63 (6)	2,929
4. Don Warren	1979-92 (14)	2,536
5. Jordan Reed	2013-16 (4)	2,232

CAREER RECEIVING TOUCHDOWNS (TIGHT ENDS, REDSKINS HISTORY):

Player	Seasons	TD
1. Jerry Smith	1965-77 (13)	60
2. Chris Cooley	2004-12 (9)	33
3. Jean Fugett	1976-79 (4)	21
4. Clint Didier	1982-87 (6)	19
5. Jordan Reed	2013-16 (4)	16

MULTI-TD GAMES (SINCE 1960)

Reed's five career games with multiple touchdowns rank seventh in team history.

GAMES WITH MULTIPLE RECEIVING TOUCHDOWNS [CAREER, REDSKINS SINCE 1960]:

Player	<u>Games</u>
1. Charley Taylor	17
2. Art Monk	12
3. Bobby Mitchell	11
4. Jerry Smith	10
5. Gary Clark	8
6. Santana Moss	6
7. Jordan Reed	5

MULTI-TD GAMES (SINCE 1960)

Reed's four games with multiple touchdowns in 2015 tied for the most by a member of the Redskins since 1960. The Redskins were 4-0 in 2015 when Reed caught multiple touchdowns.

GAMES WITH MULTIPLE RECEIVING TOUCHDOWNS [SINGLE-SEASON, REDSKINS SINCE 1960]:

Player	Season	TD
1t. Jordan Reed	2015	4
1t. Bobby Mitchell	1962	4
1t. Jerry Smith	1967	4
4t. Many players tied		3

SINGLE-SEASON TIGHT END RECORDS

Despite missing two games, Reed posted arguably the finest season by a tight end in team history in 2015, breaking or challenging records for a tight end in nearly every single category:

RECEPTIONS IN A SINGLE SEASON (TIGHT ENDS, REDSKINS HISTORY):

Player	Season	Games	Rec.
1. Jordan Reed	2015	14	87
2. Chris Cooley	2008	16	83
3. Chris Cooley	2010	16	77
4. Chris Cooley	2005	16	71
5. Jerry Smith	1967	14	67
6. Chris Cooley	2007	16	66
7. Fred Davis	2011	12	59

<u>RECEIVING YARDS IN A SINGLE SEASON</u> (TIGHT ENDS, REDSKINS HISTORY):

<u>Player</u>	Season	Games	Yards
1. Jordan Reed	2015	14	952
2t. Chris Cooley	2010	16	849
2t. Chris Cooley	2008	16	849
2t. Jerry Smith	1967	14	849
5. Fred Davis	2011	12	796
6. Chris Cooley	2007	16	786
7. Chris Cooley	2005	16	774

RECEIVING TOUCHDOWNS IN A SINGLE SEASON (TIGHT ENDS, REDSKINS HISTORY):

Player	Season	Games	то
1. Jerry Smith	1967	14	12
2. Jordan Reed	2015	14	11
3t. Pat Richter	1968	14	9
3t. Jerry Smith	1969	14	9
3t. Jerry Smith	1970	14	9
6. Chris Cooley	2007	16	8
7t. Chris Cooley	2005	16	7
7t. Jean Fugett	1978	14	7
7t. Jerry Smith	1972	14	7

RECEIVING TOUCHDOWNS (SINGLE REG. SEASON)

Reed's 11 receiving touchdowns in 2015 were one shy of the team regular season record of 12, set previously by four different players:

<u>Player</u>	Season	TD
1t. Ricky Sanders	1988	12
1t. Jerry Smith	1967	12
1t. Charley Taylor	1966	12
1t. Hugh Taylor	1952	12
5t. Jordan Reed	2015	11
5t. Bobby Mitchell	1962	11
7t. Gary Clark	1991	10
7t. Bobby Mitchell	1964	10
9t. Many tied		9

DeSEAN JACKSON

There was a familiar feel to the Redskins' pursuit and signing of "surprise" free agent cornerback Josh Norman in the 2016 offseason. Two years earlier, the Redskins made one of the biggest impact signings of the 2014 offseason when electrifying wide receiver DeSean Jackson unexpectedly hit the market and signed with the burgundy and gold.

Though perhaps diminutive in size, there has been nothing small about Jackson's performance in Washington, as the Cal product recorded 86 receptions for 1,697 yards with 10 touchdowns in his first two seasons with the team from 2014-15. His 19.7 yards-perreception average across 2014-15 ranked first in the NFL among players with at least 40 catches.

Jackson made an instant impact in his first year with the team in 2014, finishing the year with an NFL-best average of 20.9 yards per reception, the fifth-best mark in team history. He became the first member of the Redskins to finish a season as the NFL leader in yards per reception since Henry Ellard (19.5 in 1996) and was the fourth player in team history to accomplish the feat (Ellard in 1996, Jim Podoley in 1957 and Hugh Taylor in 1950).

In 2015, Jackson was limited by injury to nine games but still recorded 30 receptions for 528 yards with four touchdowns. Despite limited opportunties, his explosiveness remained on display, as his four scores covered distances of 56 yards, 63 yards, 28 yards and 77 yards, chronologically. The shortest of the four was a game-tying touchdown in the final minute of the team's Week 13 contest on ESPN's Monday Night Football.

"When that ball is in the air, I'm going to track it down. I've practiced a long time, a lot of hours, many weeks, many days doing that."

- Wide receiver DeSean Jackson

The Redskins knew first-hand what kind of playmaking ability Jackson possessed prior to signing him in 2014. In six years as a Philadelphia Eagle, he caught 32 passes for 572 yards (17.9 avg.) with five receiving touchdowns, his most receiving touchdowns against any opponent, in 11 games against Washington.

"The guy gets downfield and can adjust to the ball like nobody else," Head Coach Jay Gruden said.

Jackson's explosiveness has turned heads since he entered the league in 2008. Jackson leads the NFL in receptions of 50-plus yards (33) and total touchdowns of 50-plus yards (24) in that timeframe.

"I think he's talented tracking the football. When the ball is in the air he does a really good job of tracking it and running underneath it," quarterback Kirk Cousins said. "He's obviously fast. He has a good skill in finding the football and locating it and making the tough catch."

50-YARD TOUCHDOWNS

DeSean Jackson is one of 10 players to record at least 20 total touchdowns covering 50 yards or more since the 1970 merger:

Player	<u> 50+ TD</u>
1. Jerry Rice	36
2. Randy Moss	29
3. Terrell Owens	27
4. Steve Smith, Sr.	26
5. DeSean Jackson	24
6t. Joey Galloway	22
6t. Devin Hester	22
8. Ken Burrough	21
9t. Mel Gray	20
9t. Stanley Morgan	20

LONG DISTANCE

No NFL player has more total touchdowns (including returns) covering 50+ yards than DeSean Jackson since 2008:

Player	50+ Yard TD
1. DeSean Jackson	24
2t. Chris Johnson	14
2t. Jordy Nelson	14
4. Calvin Johnson	13
5. Darren Sproles	12

YARDS PER RECEPTION

DeSean Jackson's 17.4 yards per reception since entering the NFL in 2008 leads all players with at least 300 catches:

Avg.
17.4
16.9
15.9
15.6
15.5

DEEP THREAT

No NFL player has more receptions of 50+ yards than DeSean Jackson since 2008:

50+ Rec.
33
23
21
20
19

IN WASHINGTON

No NFL player (min. 40 rec.) has averaged more yards per catch since DeSean Jackson joined the Redskins in 2014:

<u>Player</u>	Avg.
1. DeSean Jackson	18.3
2. Martavis Bryant	17.3
3. Malcom Floyd	17.3
4. Torrey Smith	17.1
5. Kenny Britt	16.8

60-YARD TOUCHDOWNS

DeSean Jackson's 20 total touchdowns of 60 yards or more are tied for third-most in NFL history:

Player	60+ TO
1. Jerry Rice	23
2. Devin Hester	21
3t. DeSean Jackson	20
3t. Bobby Mitchell	20
4t. Lance Alworth	19

OFFENSIVE PLAYMAKERS

PIERRE GAR<u>ÇON</u>

When the Redskins signed Pierre Garçon in the first hour of free agency during the 2012 offseason, the Redskins hoped they were getting an ascending 25-year-old talent with a Super Bowl appearance under his belt. What the Redskins have gotten from Garçon in four seasons since has been a reliable target, fierce competitor and tenacious blocker who played a significant role in the Redskins' division titles in 2012 and 2015.

Garçon enters Week 8 having appeared in 65 games with 63 starts for the Redskins since 2012, recording 327 receptions for 3,837 yards and 19 receiving touchdowns in four-plus seasons. His 327 receptions with Washington already rank in the Top 10 in team history.

CAREER RECEPTIONS (REDSKINS HISTORY)

<u>Player</u>	Seasons	Rec.
1. Art Monk	1980-93 (14)	888
2. Charley Taylor	1964-77 (13)	649
3. Santana Moss	2005-14 (10)	581
4. Gary Clark	1985-92 (8)	549
5. Chris Cooley	2004-12 (9)	429
6. Jerry Smith	1965-77 (13)	421
7. Ricky Sanders	1986-93 (8)	414
8. Bobby Mitchell	1962-68 (7)	393
9. Pierre Garçon	2012-16 (5)	327
10. Michael Westbrook	1995-2001 (7)	277

In 2013, Garçon rewrote a piece of Redskins history, catching 113 passes to break Pro Football Hall of Famer Art Monk's franchise record for receptions in a season (106 in 1984).

RECEPTIONS IN A SINGLE SEASON (REDSKINS HISTORY)

Player	Season	Rec.
1. Pierre Garçon	2013	113
2. Art Monk	1984	106
3. Santana Moss	2010	93
4. Art Monk	1985	91
5. Laveranues Coles	2004	90
6. Jordan Reed	2015	87
7. Art Monk	1989	86
8. Santana Moss	2005	84
9. Chris Cooley	2008	83
10. Laveranues Coles	2003	82

That season, Garçon became the first member of the Redskins to lead the NFL in receptions since 1984 and also became the third player in NFL history to record at least five receptions in all 16 games of a season since the adoption of the 16-game schedule in 1978 (Jimmy Smith in 2001 and Antonio Brown in 2013).

Garçon has caught a pass in all 65 games he's played with the Redskins, the third-longest streak by a player in Washington since the 1970 merger.

CONSECUTIVE GAMES PLAYED WITH A RECEPTION [REDSKINS SINCE 1970]

Player	Seasons	Games
1. Art Monk	1983-93	164
2. Chris Cooley	2004-09	76
3. Pierre Garçon	2012-16	65
4. Gary Clark	1987-90	56
5. Rod Gardner	2001-04	55

JAMISON CROWDER

Jamison Crowder entered his rookie season in 2015 with expectations of assuming the team's role at punt returner, but Crowder rapidly exceeded those limits and earned the team's top slot receiver role and became another weapon for the Redskins on third down.

"We had a penciled-in punt returner job for him, but for him to win the starting inside slot receiver is a testament to him and how quickly he picked it up and his production," Head Coach Jay Gruden said. "When you draft guys, you have high hopes for them, but you never expect them to be this much of a factor this early, especially fourth-fifth rounders."

In Week 5 of his sophomore campaign in 2016, Crowder ended the Redskins' 124-game punt return touchdown drought with an 85-yard touchdown at Baltimore. His punt return for touchdown was the Redskins' first since Oct. 26, 2008, when Santana Moss returned a punt 80 yards for a touchdown at Detroit.

At 23 years and 114 days old, Crowder became the youngest member of the Redskins to return a punt for a touchdown since Brian Mitchell (23 years, 35 days) at Cincinnati on Sept. 22, 1991, according to records provided by Pro Football Reference.

"He's one of those kids: You can put him in a phone booth and you probably wouldn't get a hand on him."

- Receivers Coach Ike Hilliard to The Washington Post's Liz Clarke

Last season, Crowder ranked third among NFL rookies in receptions (59) and fourth in receiving yards (604) in 2015.

RECEPTIONS BY A ROOKIE (NFL, 2015):

Player	Team	Rec	Yds	TD
1. Amari Cooper	DAK	72	1,070	6
2. Duke Johnson	CLE	61	534	2
3. Jamison Crowder	WAS	59	604	2
4. Stefon Diggs	MIN	52	720	4
5. Tyler Lockett	SEA	51	664	6

Crowder's 59 receptions were the most in Redskins rookie history, and the second-most among players in their first NFL season, surpassing Pro Football Hall of Famer Art Monk's total of 58 in 1980.

RECEPTIONS BY A ROOKIE (REDSKINS HISTORY):

Player	Team	Rec	Yds	TD
1. Jamison Crowder	2015	59	604	2
2. Art Monk	1980	58	797	3
3. Charley Taylor	1964	53	814	5

Crowder's total was the second-most among Redskins players in their first NFL season, trailing only Gary Clark's debut campaign in 1985.

RECEPTIONS, FIRST NFL SEASON (REDSKINS HISTORY):

Player	Team	Rec	Yds	TD
1. Gary Clark	1985	72	926	5
2. Jamison Crowder	2015	59	604	2
3. Art Monk	1980	58	797	З

RYAN KERRIGAN — #HBKERRIGAN

Call him "Heartbreak Kerrigan" (#HBKerrigan on Twitter) or call him "The Showstopper," either way, Redskins fans can call Ryan Kerrigan their own for the foreseeable future.

On the day Redskins players reported to Richmond, Va., for training camp in 2015, the team announced it had reached a multiyear contract extension to keep the productive, reliable fan favorite in burgundy and gold. The extension came on the heels of a monster year for Kerrigan in 2014, as he started all 16 games for a fourth consecutive season and posted a career-high 13.5 sacks.

"To get to a moment like this where you get a chance to play out the rest of your NFL career with the team that drafted you, the team that you love, the city that you love, it hasn't really hit me yet, but it's an awesome feeling," Kerrigan said on the date of his extension.

If patience is a virtue, the Redskins were virtuous in the first round of the 2011 NFL Draft, as the team opted to trade back from its No. 10 overall selection to the 16th overall pick. With the selection, the Redskins selected Kerrigan, the then-defensive end out of Purdue.

Named to his first career Pro Bowl following the 2012 season, the Muncie, Ind. native registered 8.5 sacks in each of the 2012-13 seasons after posting 7.5 in his rookie season in 2011 and exploded in 2014 with a career-high 13.5 sacks. But his productivity has been matched by his reliability, as he has started all 87 regular season games and two postseason games played by the organization since his selection in 2011. In 2015, he became only the fifth player in NFL history to open a career with at least 7.5 sacks in each of his first five seasons, joining Jared Allen, Derrick Thomas, DeMarcus Ware and Requie White.

In Week 2 of the 2014 season, Kerrigan launched a simultaneous assault on Jaguars quarterback Chad Henne and the Redskins' record book, tying a franchise record by becoming the fifth player in team history to record four sacks in a game. But more stunning than Kerrigan's four-sack outburst was the way the normally subdued man celebrated.

"Will Compton has been kind of getting in my ear for a while to do the Shawn Michaels from wrestling — the HBK," Kerrigan said of the inspiration for his celebrations. "All he kept saying was, 'Hit the HBK, hit the HBK.' Finally, I did right by him and hit the HBK a couple times. On the second and third ones, when I didn't do it, he was giving me a bunch of hell on the sidelines, like, 'Why didn't you do it? You need to trademark it.' I'm like, 'Well, I can't trademark it, it's HBK,' But that's where it came from."

The gesture resonated with wrestling fans and Redskins fans alike. The celebration was promoted by WWE on Twitter, and Redskins fans immediately began referring to the celebration as the "#HBKerrigan."

Kerrigan is one of six players selected in the 2011 NFL Draft to have already reached 45 career sacks. Houston's J.J. Watt (76.0), Denver's Von Miller (67.5), Kansas City's Justin Houston (56.0), Los Angeles' Robert Quinn (52.0), Kerrigan (53.5) and Oakland's Aldon Smith (47.5) have combined for 352.5 sacks since entering the league together in the 2011 NFL Draft.

The Purdue product ended his college career tied for the Football Bowl Subdivision record with 14 career forced fumbles, and his innate knack for knocking the ball loose has translated to the NFL. Kerrigan has been credited with 18 forced fumbles in his young career, the most by a member of the Redskins since 1994 and tied for the most by any active NFL player since 2011.

Kerrigan's impact on the Redskins has transcended football, as he was honored with the team's Walter Payton Man of the Year award in 2015. In addition to participating in numerous events through the Washington Redskins Charitable Foundation, Kerrigan welcomed 185 guests to the Grand Hyatt Washington in 2015 for his third Celebrity Waiter Night, raising more than \$100,000 for his Blitz for the Better Foundation, which provides support to seriously ill, special needs and physically challenged children throughout the Greater Washington D.C. area.

REDSKINS ALL-TIME SACK LEADERS

SINCE SACKS BECAME OFFICIAL IN 1982:

Player	Seasons	Sacks
1. Dexter Manley	1982-89 (8)	91.0
2. Charles Mann	1983-93 (11)	82.0
3. Ryan Kerrigan	2011-16 (6)	53.5
4. Monte Coleman	1979-94 (16)	43.5
5. Ken Harvey	1994-98 (5)	41.5
6. Brian Orakpo	2009-14 (6)	40.0
7. Dave Butz	1982-88 (7)	35.5

SINGLE-SEASON SACK LEADERS

REDSKINS SINCE SACKS BECAME OFFICIAL IN 1982:

Player	Season	Sacks
1. Dexter Manley	1986	18.5
2. Dexter Manley	1985	15.0
3. Charles Mann	1985	14.5
4t. Ryan Kerrigan	2014	13.5
4t. Ken Harvey	1994	13.5
4t. Dexter Manley	1984	13.5
7. Marco Coleman	2000	12.5

2011 NFL DRAFT

CAREER SACKS BY 2011 NFL DRAFT PICKS:

Player	Team	Sacks
I. J.J. Watt	HOU	76.0
2. Von Miller	DEN	67.5
3. Justin Houston	KC	56.0
4t. Ryan Kerrigan	WAS	53.5
4t. Robert Quinn	LA	52.0
6. Aldon Smith	DAK	47.5

"To get to a moment like this where you get a chance to play out the rest of your NFL career with the team that drafted you, the team that you love, the city that you love, it hasn't really hit me yet, but it's an awesome feeling." - Kerrigan on his 2015 extension

CORNERBACK CORNER

JOSH NORMAN

When the Carolina Panthers rescinded cornerback Josh Norman's franchise tag and allowed the All-Pro defender to enter unrestricted free agency on April 20, roles instantly became reversed. The 28-year-old lockdown corner became the subject of teams trying to lock down his services.

The Redskins mobilized quickly, dispatching Defensive Coordinator Joe Barry and Defensive Backs Coach Perry Fewell on April 22 to pick up Norman and his family from his Carolina home and bring them to team headquarters. The group arrived back in Ashburn early that afternoon, and after the full press and a family vote, Norman was a member of the Washington Redskins by 9:30 p.m.

"It was an exciting 24 hours there and we're happy as heck to get him," Head Coach Jay Gruden said. "I think he's one of the premier corners in the National Football League. He can matchup with receivers, he can play inside/outside, he's got great ball skills, he's a ball hawk. You can't coach that – you really can't."

Norman joined the Redskins having previously appeared in 53 regular season games with 38 starts for Carolina, recording 178 tackles (136 solo), 36 passes defensed, seven interceptions (two returned for touchdowns), four forced fumbles and three fumbles recovered from 2012-15.

"I'm very, very fortunate enough to be here with this magnitude of an organization. I can't say enough great things about them. The history here is 84-years-plus, so this is the golden age of football when you come down here to the NFC East. So I'm loving it."

- Cornerback Josh Norman

In 2015, Norman started all 16 regular season games and all three postseason games for the Panthers, recording career highs in interceptions (four), forced fumbles (three) and fumbles recovered (two) in addition to tying for the league lead in interceptions returned for touchdowns (two). His highly decorated 2015 campaign resulted in a myriad of honors, including All-Pro selections from both the Associated Press and Pro Football Writers Association in addition to sharing PFWA Co-Most Improved Player of the Year honors with new teammate Kirk Cousins.

Norman's accolades and productivity speak for themselves, but what kind of person were the Redskins getting? Barry learned immediately.

"Obviously to get a player of his caliber, I think anytime you add that on to your roster it's huge, but to get the type of work ethic, the type of character..." Barry said before transitioning into an anecdote. "The story I always tell people is that we walked out of the building with Josh and his family and all of us at about 10:30 on that Friday night, he was going back to the airport to fly back home and I was like, 'OK, bro, when do you think you're going to make it back?' He looked at me literally like I was crazy. He was like, 'What are you talking about? I will be back Sunday night and I will be in the building at 8:00 Monday morning to work.' So, that to me said a lot."

BASHAUD BREELAND

The Redskins believed they found a gem in the fourth round of the 2014 NFL Draft when they selected cornerback Bashaud Breeland out of Clemson. He rewarded their faith as a rookie in 2014, leading the team with two interceptions and starting 15 games the third-most by a Redskins rookie cornerback in team history behind only Champ Bailey (16 in 1999) and Pro Football Hall of Famer Darrell Green (16 in 1983).

In 2015, the signing of Chris Culliver and the return of DeAngelo Hall from injury was supposed to allow Breeland to flourish in nickel role, but various injuries to the Redskins' secondary once again thrusted him into a starting role. Breeland compiled 81 tackles (59 solo), a team- and career-high 16 passes defensed, two interceptions, three forced fumbles and two fumble recoveries in 15 games, including a Week 9 contest in which he was limited by injury.

In Week 5 last season, Breeland posted four passes defensed and his first interception of the season, playing a key role in helping limit Falcons receiver Julio Jones to only five receptions and no receiving touchdowns. A week later, Breeland turned in a career day, recording an interception, forced fumble and a career-high two fumble recoveries to become only the fifth NFL player since the turn of the century to record two fumble recoveries and an interception in a single game.

1 INT, 2 FR IN A SINGLE GAME (NFL SINCE 2000):

Date	Player	Game	INT	FR
10/18/2015	Bashaud Breeland*	WAS/NYJ	1	2
9/21/2015	Darrelle Revis	NYJ/IND	1	2
12/23/2012	Reshad Jones	MIA/BUF	1	2
11/22/2012	Steve Gregory*	NE/NYJ	1	2
9/8/2002	Shawn Barber	PHI/TEN	1	2

*Accomplished feat in first half

With picks in Weeks 5-6 last year, Breeland became the first member of the Redskins to record an interception in consecutive games since London Fletcher did so in three straight games across Weeks 14-16 of the 2012 season.

However, Breeland's biggest play of the 2015 season may not have even ended with the ball in his hands. In Week 7 against the Tampa Bay Buccaners, the Redskins had fought back from a 24-0 deficit to pull within three points. On a first down with slightly more than four minutes remaining, Tampa Bay running back Doug Martin broke free down the right sideline with a clear path to a gameclinching touchdown. Breeland — coming from the opposite side of the field — was able to push Martin out-of-bounds after 49 yards at the Washington 5-yard line for a touchdown-saving stop.

Breeland injured his hamstring with the monstrous effort, but the Redskins' defense responded by holding the Buccaneers to a field goal on the drive, allowing the Washington offense to drive down the field and score a touchdown to complete the largest comeback in franchise history.

After the game, Head Coach Jay Gruden noted the importance of Breeland's stop in the midst of the second-year cornerback's career-high 13-tackle day.

"At the end of the day, they score there, the game's over. That shows what kind of guy he is," Gruden said. "I talk about Breeland being an ultimate competitor. If he takes that one play off, or one instance and they go up by 10, the game's over, most likely. And he hustled, got them down at the five. We got a big stop, held a field goal, we go down and score."

SPOTLIGHT ON SPECIAL TEAMS

KICKER DUSTIN HOPKINS

The Redskins surprised many in Week 2 of the 2015 season when they elected to move on from kicker Kai Forbath, the franchise leader in field goal percentage among players with at least 50 attempts, in favor of signing kicker Dustin Hopkins.

The results were hard to argue with, as Hopkins supplemented his field goal kicking (25-of-28, third-best single-season percentage in team history) with his status as a much-needed weapon in the field position battle.

"You look at the total package of what a kicker needs to bring to your football team and we were looking for a little bit of a stronger leg, especially on kickoffs," Gruden said on the day the team signed Hopkins. "That's the bottom line."

Across the 2013-14 seasons, the Redskins ranked third-to-last in the NFL in touchback percentage, recording touchbacks on only 34.0 percent of kickoffs. In 2015, Hopkins registered touchbacks on 52-of-76 kickoffs (68.4 percent), the ninth-best percentage of any NFL kicker.

[^] Hopkins has opened the 2016 season 16-for-18 on field goal attempts, with his only miss coming on a 56-yard attempt into 30 mph wind gusts at Baltimore. In Week 3, he tied a team record with five field goals in a 5-for-5 performance in a victory as part of an NFC Special Teams Player of the Week and Player of the Month performance.

FIVE FIELD GOALS (REDSKINS, SINGLE GAME):

<u>Player</u>	Date	Opp.	FGM/FGA
Dustin Hopkins	9/25/2016	NYG	5/5
Shaun Suisham	11/4/2007	LYN	5/5
Chip Lohmiller	10/25/1992	Min	5/5
Chip Lohmiller	12/22/1991	Phi	5/6
Chip Lohmiller	12/30/1990	Buf	5/5
Mark Moseley	10/26/1980	NO	5/6
Curt Knight	11/18/1973	Bal	5/5
Curt Knight	11/14/1971	Chi	5/6
Curt Knight	10/10/1971	Hou	5/7

Beyond Hopkins' ability to boot the ball through the uprights and through the back of the end zone, his ability to get it to stop and turn on a dime after 10 yards was vital to a Redskins' victory against Tampa Bay in Week 7 last season. After facing an early 24-0 deficit, the Redskins scored late in the first half and at the start of the second half to cut the lead to 24-14, at which point Gruden and Special Teams Coordinator Ben Kotwica turned to Hopkins to deliver a surprise onside kick early in the third. Receiver Rashad Ross batted the skidding ball to safety Trenton Robinson, ending a league-wide 0-for-24 skid on onside kick attempts to start the 2015 season. The onside kick helped jumpstart the Redskins en route to recording the largest comeback victory in franchise history.

"His onside kicks, they're like magic balls. I don't know how he keeps them in play."

- Head Coach Jay Gruden

It was only the fourth successful onside kick by the Redskins since 2000 and ended a streak of 18 unsuccessful onside kick attempts by the Redskins over the previous nine seasons.

SUCCESSFUL ONSIDE KICKS (REDSKINS SINCE 2000):

Year	Week	Qtr.	Opp	Kicker
2015	7	3	ΤB	Dustin Hopkins
2007	9	2	LYN	Shaun Suisham
2003	5	4	Phi	John Hall
2000	12	З	StL	Scott Bentley

PUNTER TRESS WAY

Since his arrival in January 2015, General Manager Scot Mc-Cloughan has stressed multiple desires. One was to create competition at every position, and another was for the team to reward its own players who performed at high levels.

Punter Tress Way is emblematic of both ideals.

The Redskins spent the majority of the 2014 offseason evaluating a punting battle between newcomers Robert Malone and Blake Clingan, but the race received a darkhorse candidate when the team claimed Way off waivers from Chicago on Aug. 20 that year. Way was given 10 days to stake a claim to the punting job.

Way accomplished the feat and has since posted historically relevant numbers, earned the special teams captaincy in 2015 and been rewarded with a multi-year contract extension in 2016.

In 2014, Way's punting numbers rewarded the coaching staff's faith. Way averaged 47.5 yards per punt, the 35th-best single-season average in NFL history and the highest by a Redskins player since World War II.

Way finished the season averaging 47.5 yards per punt to rank fourth in team history, trailing only Sammy Baugh's full-season NFL record (51.4 yards per punt in 1940) and Baugh's 1941 and 1942 campaigns (48.7 and 48.2). Way became the first member of the Redskins to lead the NFL in punting for a season since Sam Baker in 1958 (45.4). It marked the seventh time a Redskins player had led the league in punting average since 1939.

REDSKINS TO LEAD NFL IN PUNTING SINCE 1939:

Player	Season	Avg.
Tress Way	2014	47.5
Sam Baker	1958	45.4
Sammy Baugh	1945	43.3
Sammy Baugh	1943	45.9
Sammy Baugh	1942	48.2
Sammy Baugh	1941	48.7
Sammy Baugh	1940	51.4

While Way's left leg has been on display since 2014, the Redskins gave their third-year punter a chance to show off his right arm in Week 3 of the 2016 season. Locked in a tight, divisional road game against the New York Giants, Way threw a perfect sprial to cornerback Quinton Dunbar for a 31-yard gain on a fake punt to convert on fourth down. The fake punt was the Redskins' first successful fake kick of any kind since Week 10 of the 2009 season vs. Denver, when punter Hunter Smith connected with fullback Mike Sellers for a 35-yard touchdown.

Though Way was new to Washington in 2014, he was no stranger to playing for the Redskins. The University of Oklahoma product is a native of Tulsa, Okla., where he played his prep career for the Union H.S. Redskins. Part of the school's pregame traditions include chanting "All My Life I Wanted To Be A Redskin."

"I must've got 65, ⁱAll my life I wanted to be a Redskin' texts," Way told multiple news outlets after making the team's roster.

REDSKINS HISTORY

SINGLE SEASON PUNTING AVERAGE:

Player	Season	Avg.
1. Sammy Baugh	1940	51.4**
2. Sammy Baugh	1941	48.7
3. Sammy Baugh	1942	48.2
4. Tress Way	2014	47.5
5. Tress Way	2015	46.1
** NFL Record		

ROSTERS/DEPTH

2016 WASHINGTON REDSKINS ROSTER (ALPHABETICAL) as of October 24, 2016

NO.	LAST	FIRST	POS	HT	WT	D.O.B.	AGE		. COLLEGE	HS HOMETOWN	HOW ACQ.
92	Baker	Chris	DE	6-2	320	10/8/1987	29	5	Hampton	Windsor, Conn.	FA-'11
6	Bates	Houston	LB	6-3	252	12/20/1991	24	2	Louisiana Tech	Covington, La.	CFA-'15
1	Blackmon	Will	S	6-0	212	10/27/1984	31	10	Boston College	Warwick, R.I.	FA-'15
6	Breeland	Bashaud	CB	5-11	200	1/30/1992	24	3	Clemson	Allendale, S.C.	D4-'14
1	Compton	Will	LB	6-1	238	9/19/1989	27	3	Nebraska	Bonne Terre, Mo.	CFA-'13
	Cousins	Kirk	QB	6-3	210	8/19/1988	28	5	Michigan State	Holland, Mich.	D4a-'12
6	Cravens	Su'a	S	6-1	222	7/7/1995	21	R	Southern California	Murrieta, Calif.	D2-'16
0	Crowder	Jamison	WR	5-8	182	6/17/1993	23	2	Duke	Monroe, N.C.	D4a-'15
5	Davis	Vernon	TE	6-3	248	1/31/1984	32	11	Maryland	Washington, D.C.	UFA (DEN)-'10
7	Dunbar	Quinton	CB	6-2	203	7/22/1992	24	2	Florida	Miami, Fla.	CFA-'15
5	Evans	Josh	S	6-0	210	6/5/1991	25	4	Florida	Irvington, N.J.	FA-'16
2	Everett	Deshazor	S	6-0	198	2/22/1992	24	2	Texas A&M	DeRidder, La.	FA-'15
4	Foster	Mason	LB	6-1	250	3/1/1989	27	6	Washington	Seaside, Calif.	FA-'15
8	Fuller	Kendall	CB	5-11	196	2/13/1995	21	R	Virginia Tech	Olney, Md.	D3-'16
8	Garçon	Pierre	WR	6-0	211	8/8/1986	30	9	Mount Union	Greenacres, Fla.	UFA (IND)-'12
2	Garvin	Terence	LB	6-3	235	1/1/1991	25	4	West Virginia	Baltimore, Md.	FA-'16
4	Grant	Ryan	WR	6-0	201	12/19/1990	25	3	Tulane	Beaumont, Texas	D5-'14
3	Harris	Maurice	WR	6-3	200	11/11/1992	23	R	California	Greensboro, N.C.	CFA-'16
)	Hood	Ziggy	DE	6-3	305	2/16/1987	29	8	Missouri	Amarillo, Texas	FA-'16
5	Hopkins	Dustin	K	6-2	206	10/1/1990	29	3	Florida State	Houston, Texas	FA-'15
9	Ihenacho	Duke	S		200		20		San Jose State		
				6-1		6/16/1989		4		Gardena, Calif.	W (DEN)-'14
3	Ioannidis	Matt	DE	6-3	308	1/11/1994	22	R	Temple	Flemington, N.J.	D5-'16
1	Jackson	DeSean	WR	5-10	175	12/1/1986	29	9	California	Long Beach, Calif.	FA-'14
)	Jean Francois	Ricky	DE	6-3	313	11/23/1986	29	8	LSU	Carol City, Fla.	FA-'15
3	Jenkins	Cullen	DL	6-2	305	1/20/1981	35	13	Central Michigan	Belleville, Mich.	FA-'16
l	Jones	Matt	RB	6-2	232	3/7/1993	23	2	Florida	Seffner, Fla.	D3-'15
2	Kelley	Robert	RB	6-0	228	10/3/1992	24	R	Tulane	New Orleans, La.	CFA-'16
l	Kerrigan	Ryan	LB	6-4	265	8/16/1988	28	6	Purdue	Muncie, Ind.	D1-'11
1	Kouandjio	Arie	G	6-5	325	4/23/1992	24	2	Alabama	Hyattsville, Md.	D4b-'15
2	Lanier II	Anthony	DE	6-6	282	5/8/1993	23	R	Alabama A&M	Savannah, Ga.	CFA-'16
7	Lauvao	Shawn	G	6-3	326	10/26/1987	28	7	Arizona State	Honolulu, Hawaii	UFA (CLE)-'14
l	Long	Spencer	G	6-5	324	11/8/1990	25	3	Nebraska	Elkhorn, Neb.	D3b-'14
5	McCoy	Colt	QB	6-1	215	9/5/1986	30	7	Texas	Tuscola, Texas	UFA (SF)-'14
6	Moses	Morgan	T	6-6	335	3/3/1991	25	3	Virginia	North Chesterfield, Va.	D3a-'14
3	Murphy	Trent	LB/DE	6-5	290	12/22/1990	25	3	Stanford	Phoenix, Ariz.	D2-'14
1	Norman	Josh	CB	6-0	200	12/15/1987	28	5	Coastal Carolina	Greenwood, S.C.	UFA (CAR)-'1
÷ Э	Nsekhe		Т	6-8	335		30				FA-'15
		Ту				10/27/1985		2	Texas State	Arlington, Texas	
0	Painter	Vinston	OL	6-4	322	10/11/1989	27	2	Virginia Tech	Norfolk, Va.	W (MIA)-'16
4	Paul	Niles	TE	6-1	242	8/9/1989	27	6	Nebraska	Omaha, Neb.	D5b-'11
5	Phillips	Dashaun	CB	5-11	190	1/3/1991	25	2	Tarleton State	Duncanville, Texas	FA-'15
6	Reed	Jordan	TE	6-2	246	7/3/1990	26	4	Florida	New London, Conn.	D3-'13
9	Ross	Rashad	WR	6-0	180	2/2/1990	26	2	Arizona State	Vallejo, Calif.	FA-'14
5	Scherff	Brandon	G	6-5	323	12/26/1991	24	2	Iowa	Denison, Iowa	D1-'15
4	Smith	Preston	LB	6-5	268	11/17/1992	23	2	Mississippi State	Stone Mountain, Ga.	D2-'15
0	Spaight	Martrell	LB	6-0	238	8/5/1993	23	2	Arkansas	Little Rock, Ark.	D5-'15
	Sudfeld	Nate	QB	6-6	235	10/7/1993	23	R	Indiana	Modesto, Calif.	D6-'16
6	Sullivan	John	С	6-4	310	8/8/1985	31	9	Notre Dame	Greenwich, Conn.	FA-'16
7	Sundberg	Nick	LS	6-0	245	7/29/1987	29	7	California	Phoenix, Ariz.	FA-'10
5	Thompson	Chris	RB	5-8	195	10/20/1990	26	3	Florida State	Madison, Fla.	D5a-'13
0	Toler	Greg	CB	6-0	180	1/2/1985	31	8	St. Paul's	Hyattsville, Md.	UFA (IND)-'16
	Way	Tress	P	6-1	225	4/18/1990	26	3	Oklahoma	Tulsa, Okla.	W (CHI)-'14
9	Whitner Sr.	Donte	s	5-10	208	7/24/1985	31	11	Ohio State	Cleveland, Ohio	FA-'16
1	Williams	Trent	Т	6-5	320		28	7	Oklahoma		D1-'10
1	winnams	Tient	1	0-3	520	7/19/1988	28	/	Oklanoina	Longview, Texas	D1-10
DAC	TICE SOULD										
	TICE SQUAD Brown	Mack	RB	5-11	215	0/24/1001	25	1	Florida	Lithonia Co	FA-'15
4					215	9/24/1991	25		Florida Winston Salam State	Lithonia, Ga.	
9	Fields	Carlos	LB	6-1	248	10/3/1990	26	2	Winston-Salem State	Henderson, N.C.	FA-'15
7	Francis	A.J.	DL	6-5	330	5/7/1990	26	3	Maryland	Washington, D.C.	FA-'16
5	Mbu	Joey	DL	6-3	310	3/28/1993	23	2	Houston	Richmond, Texas	FA-'16
2	Patrick	Ronald	OL	6-1	310	11/1/1991	24	1	South Carolina	Cocoa, Fla.	FA'-16
3	Saxton	Wes	TE	6-4	235	8/13/1993	23	1	South Alabama	Hueytown, Ala.	FA-'16
7	Smith	Туе	CB	6-0	195	5/3/1993	23	2	Towson	Raleigh, N.C.	FA-'16
7	Thompson	Kendal	WR	6-2	192	5/14/1992	24	R	Utah	Oklahoma City, Okla.	CFA-'16
3	Williams	Isaiah	Т	6-3	295	5/5/1993	23	R	Akron	Cleveland, Ohio	CFA-'16
ESR	RVE/INJURED										
2	Bowen	Kevin	Т	6-9	335	7/3/1993	23	R	East Central	La Mesa, Calif.	CFA-'16
	Bruton Jr.	David	S	6-2	225	7/23/1987	29	8	Notre Dame	Miamisburg, Ohio	UFA (DEN)-'1
)		Steven	LB	5-11	245	12/12/1992	23	R	Boston College	Cincinnati, Ohio	D7a-'16
	Daniels	Reggie	WR	6-4	215	5/8/1993	23	R	Richmond	Dendron, Va.	CFA-'16
3			WR	6-2	206	12/3/1992	23	R	TCU	Mansfield, Texas	D1-'16
3 7	Diggs		1111	6-4	330	5/30/1983	33	11	Georgia	Tyrone, Ga.	D6-'06
3 7 3	Diggs Doctson	Josh Kedric	NT								
3 7 8 4	Diggs Doctson Golston	Kedric	NT			11/19/1983	32	13	Virginia Tech	Chesapeake, Va.	FA-'08
3 7 8 4 3	Diggs Doctson Golston Hall	Kedric DeAngelo	S	5-10	202	2/22/1005	31	8	Bowling Green	Convoy, Ohio	FA-'10
3 7 8 4 3 8	Diggs Doctson Golston Hall Lichtensteiger	Kedric DeAngelo Kory	S C	5-10 6-2	295	3/22/1985				D-1-1-1-17-0	D71 11 4
3 7 8 4 3 8	Diggs Doctson Golston Hall	Kedric DeAngelo	S	5-10		3/22/1985 2/16/1994	22	R	Georgia	Raleigh, N.C.	D7b-'16
0 3 7 8 4 3 8 9	Diggs Doctson Golston Hall Lichtensteiger Marshall	Kedric DeAngelo Kory Keith	S C	5-10 6-2	295			R	Georgia	Raleigh, N.C.	D7b-'16
3 7 8 4 3 8 9 9	Diggs Doctson Golston Hall Lichtensteiger Marshall RVE/NON-FOO	Kedric DeAngelo Kory Keith FBALL INJURY	S C RB	5-10 6-2 5-11	295 222	2/16/1994	22		-		
3 7 8 4 3 8 9	Diggs Doctson Golston Hall Lichtensteiger Marshall	Kedric DeAngelo Kory Keith	S C	5-10 6-2	295			R 7	Georgia Stillman	Raleigh, N.C. Montvale, N.J.	D7b-'16 FA-'15
3 7 8 4 3 8 9 ESH 8	Diggs Doctson Golston Hall Lichtensteiger Marshall Galette	Kedric DeAngelo Kory Keith FBALL INJURY Junior	S C RB LB	5-10 6-2 5-11 6-2	295 222	2/16/1994	22		-		
3 7 8 4 3 8 9 1551 8 1551	Diggs Doctson Golston Hall Lichtensteiger Marshall RVE/NON-FOOD Galette RVE/PHYSICAI	Kedric DeAngelo Kory Keith TBALL INJURY Junior LY UNABLE TO	S C RB LB PERFORM	5-10 6-2 5-11 6-2	295 222 260	2/16/1994 3/27/1988	22 28	7	Stillman	Montvale, N.J.	FA-'15
3 7 3 4 3 3 9 1 D(S) 1	Diggs Doctson Golston Hall Lichtensteiger Marshall Galette	Kedric DeAngelo Kory Keith FBALL INJURY Junior	S C RB LB	5-10 6-2 5-11 6-2	295 222	2/16/1994	22		-		
3 7 3 4 3 3 3 3 DSE 3	Diggs Doctson Golston Hall Lichtensteiger Marshall RVE/NON-FOOD Galette RVE/PHYSICAI	Kedric DeAngelo Kory Keith IBALL INJURY Junior LY UNABLE TO Derek	S C RB LB PERFORM	5-10 6-2 5-11 6-2	295 222 260	2/16/1994 3/27/1988	22 28	7	Stillman	Montvale, N.J.	FA-'15

Key: UFA - unrestricted free agent | FA - free agent | RFA - restricted free agent | CFA - college free agent | T - trade | W - waivers | D - draft | SD - supplemental draft | PS - signed from practice squad

Head Coach: Jay Gruden

Assistant Coaches: Joe Barry (Defensive Coordinator), Ben Kotwica (Special Teams Coordinator), Sean McVay (Offensive Coordinator), Robb Akey (Defensive Line), Bradford Banta (Asst. Special Teams), Bill Callahan (Offensive Line), Kevin Carberry (Asst. Offensive Line), Matt Cavanaugh (Quarterbacks), Mike Clark (Strength & Conditioning), Chad Englehart (Asst. Strength & Conditioning), Perry Fewell (Defensive Backs), Chad Grimm (Defensive Quality Control), Ket Hilliard (Wide Receivers), Randy Jordan (Running Backs), Paul Kelly (Director of Football Operations), Greg Manusky (Outside Linebackers), Bret Munsey (Asst. Special Teams/Special Projects), Kirk Olivadotti (Inside Linebackers), Wes Phillips (Tight Ends), Aubrey Pleasant (Assistant Defensive Backs), Jake Sankal (Asst. Strength & Conditioning/Nutritionist), Shane Waldron (Offensive Quality Control)

2016 WASHINGTON REDSKINS ROSTER (NUMERIC) as of October 24, 2016

2	FIRST	LAST	POS	HT	WT	D.O.B.	AGE		COLLEGE	HS HOMETOWN	HOW ACQ.
	Nate	Sudfeld	QB	6-6	235	10/7/1993	23	R	Indiana	Modesto, Calif.	D6-'16
	Dustin	Hopkins	K	6-2	206	10/1/1990	26	3	Florida State	Houston, Texas	FA-'15
	Tress	Way	Р	6-1	225	4/18/1990	26	3	Oklahoma	Tulsa, Okla.	W (CHI)-'14
l	Kirk	Cousins	QB	6-3	210	8/19/1988	28	5 9	Michigan State	Holland, Mich.	D4a-'12
;	DeSean Maurice	Jackson Harris	WR WR	5-10 6-3	175 200	12/1/1986	29 23	R	California California	Long Beach, Calif. Greensboro, N.C.	FA-'14
) L	Ryan	Grant	WR	6-0	200	11/11/1992 12/19/1990	25 25	3	Tulane	Beaumont, Texas	CFA-'16 D5-'14
5	Colt	McCoy	QB	6-1	201	9/5/1986	30	7	Texas	Tuscola, Texas	UFA (SF)-'14
,)	Rashad	Ross	WR	6-0	180	2/2/1990	26	2	Arizona State	Vallejo, Calif.	FA-'14
)	Greg	Toler	CB	6-0	180	1/2/1985	31	8	St. Paul's	Hyattsville, Md.	UFA (IND)-'16
2	Deshazor	Everett	S	6-0	198	2/22/1992	24	2	Texas A&M	DeRidder, La.	FA-'15
Ļ	Josh	Norman	CB	6-0	200	12/15/1987	28	5	Coastal Carolina	Greenwood, S.C.	UFA (CAR)-'16
5	Chris	Thompson	RB	5-8	195	10/20/1990	26	3	Florida State	Madison, Fla.	D5a-'13
5	Bashaud	Breeland	CB	5-11	200	1/30/1992	24	3	Clemson	Allendale, S.C.	D4-'14
)	Duke	Ihenacho	S	6-1	208	6/16/1989	27	4	San Jose State	Gardena, Calif.	W (DEN)-'14
	Matt	Jones	RB	6-2	232	3/7/1993	23	2	Florida	Seffner, Fla.	D3-'15
2	Robert	Kelley	RB	6-0	228	10/3/1992	24	R	Tulane	New Orleans, La.	CFA-'16
5	Dashaun	Phillips	CB	5-11	190	1/3/1991	25	2	Tarleton State	Duncanville, Texas	FA-'15
5	Su'a	Cravens	S	6-1	222	7/7/1995	21	R	Southern California	Murrieta, Calif.	D2-'16
3	Kendall	Fuller	CB	5-11	196	2/13/1995	21	R	Virginia Tech	Olney, Md.	D3-'16
)	Donte	Whitner Sr.	S	5-10	208	7/24/1985	31	11	Ohio State	Cleveland, Ohio	FA-'16
	Will	Blackmon	S	6-0	212	10/27/1984	31	10	Boston College	Warwick, R.I.	FA-'15
i	Josh	Evans	S	6-0	210	6/5/1991	25	4	Florida	Irvington, N.J.	FA-'16
7	Quinton	Dunbar	CB	6-2	203	7/22/1992	24	2	Florida	Miami, Fla.	CFA-'15
)	Martrell	Spaight	LB	6-0	238	8/5/1993	23	2	Arkansas	Little Rock, Ark.	D5-'15
	Will	Compton	LB	6-1	238	9/19/1989	27	3	Nebraska	Bonne Terre, Mo.	CFA-'13
2	Terence	Garvin	LB	6-3	235	1/1/1991	25	4	West Virginia	Baltimore, Md.	FA-'16
ł	Mason	Foster	LB	6-1	250	3/1/1989	27	6	Washington	Seaside, Calif.	FA-'15
5	John	Sullivan	С	6-4	310	8/8/1985	31	9	Notre Dame	Greenwich, Conn.	FA-'16
1	Nick	Sundberg	LS	6-0	245	7/29/1987	29	7	California	Phoenix, Ariz.	FA-'10
)	Vinston	Painter	OL	6-4	322	10/11/1989	27	2	Virginia Tech	Norfolk, Va.	W (MIA)-'16
	Spencer	Long	G	6-5	324	11/8/1990	25	3	Nebraska	Elkhorn, Neb.	D3b-'14
l	Trent	Williams	Т	6-5	320	7/19/1988	28	7	Oklahoma	Longview, Texas	D1-'10
2	Anthony	Lanier II	DE	6-6	282	5/8/1993	23	R	Alabama A&M	Savannah, Ga.	CFA-'16
	Cullen	Jenkins	DL	6-2	305	1/20/1981	35	13	Central Michigan	Belleville, Mich.	FA-'16
	Arie	Kouandjio	G	6-5	325	4/23/1992	24	2	Alabama	Hyattsville, Md.	D4b-'15
	Brandon	Scherff	G	6-5	323	12/26/1991	24	2	Iowa	Denison, Iowa	D1-'15
	Morgan	Moses	Т	6-6	335	3/3/1991	25	3	Virginia	North Chesterfield, Va.	D3a-'14
	Shawn	Lauvao	G	6-3	326	10/26/1987	28	7	Arizona State	Honolulu, Hawaii	UFA (CLE)-'14
)	Ту	Nsekhe	T	6-8	335	10/27/1985	30	2	Texas State	Arlington, Texas	FA-'15
)	Jamison	Crowder	WR	5-8	182	6/17/1993	23	2	Duke	Monroe, N.C.	D4a-'15
1	Niles Vernon	Paul Davis	TE TE	6-1 6-3	242 248	8/9/1989 1/31/1984	27 32	6 11	Nebraska Maryland	Omaha, Neb.	D5b-'11
5 5	Jordan	Reed	TE	6-2	248 246	7/3/1984	32 26	4	Florida	Washington, D.C.	UFA (DEN)-'16 D3-'13
8	Pierre	Garcon	WR	6-0	246	8/8/1986	20 30	4	Mount Union	New London, Conn. Greenacres, Fla.	UFA (IND)-'12
0	Ziggy	Hood	DE	6-3	305	2/16/1987	29	8	Missouri	Amarillo, Texas	FA-'16
1	Ryan	Kerrigan	LB	6-4	265	8/16/1988	28	6	Purdue	Muncie, Ind.	D1-'11
2	Chris	Baker	DE	6-2	320	10/8/1987	29	5	Hampton	Windsor, Conn.	FA-'11
3	Trent	Murphy	LB/DE	6-5	290	12/22/1990	25	3	Stanford	Phoenix, Ariz.	D2-'14
1	Preston	Smith	LB	6-5	268	11/17/1992	23	2	Mississippi State	Stone Mountain, Ga.	D2-'15
5	Houston	Bates	LB	6-3	252	12/20/1991	24	2	Louisiana Tech	Covington, La.	CFA-'15
ŝ	Matt	Ioannidis	DE	6-3	308	1/11/1994	22	R	Temple	Flemington, N.J.	D5-'16
Ĵ	Ricky	Jean Francois	DE	6-3	313	11/23/1986	29	8	LSU	Carol City, Fla.	FA-'15
	litery	Joan Francois	55	0.5	515	11/25/1900		Ŭ	250	euror enty, r iu	
RAC	CTICE SQUAD										
	Mack	Brown	RB	5-11	215	9/24/1991	25	1	Florida	Lithonia, Ga.	FA-'15
	Туе	Smith	CB	6-0	195	5/3/1993	23	2	Towson	Raleigh, N.C.	FA-'16
	Carlos				248	10/3/1990	26	2	Winston-Salem State	Henderson, N.C.	FA-'15
		Fields	LB	6-1							
	Ronald	Fields Patrick	LB OL	6-1 6-1	310		24	1	South Carolina	Cocoa, Fla.	
)	n					11/1/1991 5/5/1993	24 23	1 R	South Carolina Akron	Cocoa, Fla. Cleveland, Ohio	FA'-16 CFA-'16
) ! ;	Ronald	Patrick	OL	6-1	310	11/1/1991					FA'-16
) 2 3 3	Ronald Isaiah	Patrick Williams	OL T	6-1 6-3	310 295	11/1/1991 5/5/1993	23	R	Akron	Cleveland, Ohio	FA'-16 CFA-'16
9 2 3 3 7	Ronald Isaiah Wes	Patrick Williams Saxton	OL T TE	6-1 6-3 6-4	310 295 235	11/1/1991 5/5/1993 8/13/1993	23 23	R 1	Akron South Alabama	Cleveland, Ohio Hueytown, Ala.	FA'-16 CFA-'16 FA-'16
	Ronald Isaiah Wes Kendal	Patrick Williams Saxton Thompson	OL T TE WR	6-1 6-3 6-4 6-2	310 295 235 192	11/1/1991 5/5/1993 8/13/1993 5/14/1992	23 23 24	R 1 R	Akron South Alabama Utah	Cleveland, Ohio Hueytown, Ala. Oklahoma City, Okla.	FA'-16 CFA-'16 FA-'16 CFA-'16
2 3 7 5 7	Ronald Isaiah Wes Kendal Joey A.J.	Patrick Williams Saxton Thompson Mbu Francis	OL T TE WR DL	6-1 6-3 6-4 6-2 6-3	310 295 235 192 310	11/1/1991 5/5/1993 8/13/1993 5/14/1992 3/28/1993	23 23 24 23	R 1 R 2	Akron South Alabama Utah Houston	Cleveland, Ohio Hueytown, Ala. Oklahoma City, Okla. Richmond, Texas	FA'-16 CFA-'16 FA-'16 CFA-'16 FA-'16
0	Ronald Isaiah Wes Kendal Joey A.J.	Patrick Williams Saxton Thompson Mbu Francis	OL T WR DL DL	6-1 6-3 6-4 6-2 6-3 6-5	310 295 235 192 310 330	11/1/1991 5/5/1993 8/13/1993 5/14/1992 3/28/1993 5/7/1990	23 23 24 23 26	R 1 R 2 3	Akron South Alabama Utah Houston Maryland	Cleveland, Ohio Hueytown, Ala. Oklahoma City, Okla. Richmond, Texas Washington, D.C.	FA'-16 CFA-'16 FA-'16 CFA-'16 FA-'16 FA-'16
2 3 7 7 7 7	Ronald Isaiah Wes Kendal Joey A.J. RRVP/INIURPD Reggie	Patrick Williams Saxton Thompson Mbu Francis Diggs	OL T WR DL DL WR	6-1 6-3 6-4 6-2 6-3 6-5 6-4	310 295 235 192 310 330 215	11/1/1991 5/5/1993 8/13/1993 5/14/1992 3/28/1993 5/7/1990 5/8/1993	23 23 24 23 26 23	R 1 R 2 3 R	Akron South Alabama Utah Houston Maryland Richmond	Cleveland, Ohio Hueytown, Ala. Oklahoma City, Okla. Richmond, Texas Washington, D.C. Dendron, Va.	FA'-16 CFA-'16 FA-'16 CFA-'16 FA-'16 FA-'16 FA-'16
DISTO	Ronald Isaiah Wes Kendal Joey A.J. Reggie Josh	Patrick Williams Saxton Thompson Mbu Francis Diggs Doctson	OL TE WR DL DL WR WR	6-1 6-3 6-4 6-2 6-3 6-5 6-4 6-2	310 295 235 192 310 330 215 206	11/1/1991 5/5/1993 8/13/1993 5/14/1992 3/28/1993 5/7/1990 5/8/1993 12/3/1992	23 23 24 23 26 23 23	R 1 2 3 R R	Akron South Alabama Utah Houston Maryland Richmond TCU	Cleveland, Ohio Hueytown, Ala. Oklahoma City, Okla. Richmond, Texas Washington, D.C. Dendron, Va. Mansfield, Texas	FA'-16 CFA-'16 FA-'16 CFA-'16 FA-'16 FA-'16 CFA-'16 D1-'16
ESIE	Ronald Isaiah Wes Kendal Joey A.J. Reggie Josh DeAngelo	Patrick Williams Saxton Thompson Mbu Francis Diggs Doctson Hall	OL TE WR DL DL WR WR S	6-1 6-3 6-4 6-2 6-3 6-5 6-5 6-4 6-2 5-10	310 295 235 192 310 330 215 206 202	11/1/1991 5/5/1993 8/13/1993 5/14/1992 3/28/1993 5/7/1990 5/8/1993 12/3/1992 11/19/1983	23 23 24 23 26 23 23 32	R 1 2 3 R R 13	Akron South Alabama Utah Houston Maryland Richmond TCU Virginia Tech	Cleveland, Ohio Hueytown, Ala. Oklahoma City, Okla. Richmond, Texas Washington, D.C. Dendron, Va. Mansfield, Texas Chesapeake, Va.	FA'-16 CFA-'16 FA-'16 FA-'16 FA-'16 FA-'16 CFA-'16 D1-'16 FA-'08
DSID	Ronald Isaiah Wes Kendal Joey A.J. Reggie Josh DeAngelo David	Patrick Williams Saxton Thompson Mbu Francis Diggs Doctson Hall Bruton Jr.	OL T WR DL DL WR WR S S	6-1 6-3 6-4 6-2 6-3 6-5 6-5 6-4 6-2 5-10 6-2	310 295 235 192 310 330 215 206 202 225	11/1/1991 5/5/1993 8/13/1993 5/14/1992 3/28/1993 5/7/1990 5/8/1993 12/3/1992 11/19/1983 7/23/1987	23 23 24 23 26 23 23 32 29	R 1 2 3 8 R 13 8	Akron South Alabama Utah Houston Maryland Richmond TCU Virginia Tech Notre Dame	Cleveland, Ohio Hueytown, Ala. Oklahoma City, Okla. Richmond, Texas Washington, D.C. Dendron, Va. Mansfield, Texas Chesapeake, Va. Miamisburg, Ohio	FA'-16 CFA-'16 FA-'16 CFA-'16 FA-'16 FA-'16 D1-'16 FA-'08 UFA (DEN)-'10
CSIE	Ronald Isaiah Wes Kendal Joey A.J. Reggie Josh DeAngelo David Keith	Patrick Williams Saxton Thompson Mbu Francis Diggs Doctson Hall Bruton Jr. Marshall	OL TE WR DL DL DL WR WR S S RB	6-1 6-3 6-4 6-2 6-3 6-5 6-5 6-4 6-2 5-10 6-2 5-11	310 295 235 192 310 330 215 206 202 225 222	11/1/1991 5/5/1993 8/13/1993 5/14/1992 3/28/1993 5/7/1990 5/8/1993 12/3/1992 11/19/1983 7/23/1987 2/16/1994	23 23 24 23 26 23 23 32 29 22	R 1 2 3 R R 13 8 R	Akron South Alabama Utah Houston Maryland Richmond TCU Virginia Tech Notre Dame Georgia	Cleveland, Ohio Hueytown, Ala. Oklahoma City, Okla. Richmond, Texas Washington, D.C. Dendron, Va. Mansfield, Texas Chesapeake, Va. Miamisburg, Ohio Raleigh, N.C.	FA'-16 CFA-'16 FA-'16 CFA-'16 FA-'16 FA-'16 D1-'16 FA-'08 UFA (DEN)-'10 D7b-'16
DSIB	Ronald Isaiah Wes Kendal Joey A.J. Reggie Josh DeAngelo David Keith Steven	Patrick Williams Saxton Thompson Mbu Francis Diggs Doctson Hall Bruton Jr. Marshall Daniels	OL T WR DL DL WR WR S S RB LB	6-1 6-3 6-4 6-2 6-3 6-5 6-5 6-4 6-2 5-10 6-2 5-11 5-11	310 295 235 192 310 330 215 206 202 225 222 245	11/1/1991 5/5/1993 8/13/1993 5/14/1992 3/28/1993 5/7/1990 5/8/1993 12/3/1992 11/19/1983 7/23/1987 2/16/1994 12/12/1992	23 23 24 23 26 23 23 32 29 22 23	R 1 2 3 R R 13 8 R R R	Akron South Alabama Utah Houston Maryland Richmond TCU Virginia Tech Notre Dame Georgia Boston College	Cleveland, Ohio Hueytown, Ala. Oklahoma City, Okla. Richmond, Texas Washington, D.C. Dendron, Va. Mansfield, Texas Chesapeake, Va. Miamisburg, Ohio Raleigh, N.C. Cincinnati, Ohio	FA'-16 CFA-'16 FA-'16 CFA-'16 FA-'16 FA-'16 D1-'16 FA-'08 UFA (DEN)-'10 D7b-'16 D7a-'16
) 2 3 7 7 7 7 3 3 0 9 3 4	Ronald Isaiah Wes Kendal Joey A.J. RVE/INIURBI Reggie Josh DeAngelo David Keith Steven Kedric	Patrick Williams Saxton Thompson Mbu Francis Diggs Doctson Hall Bruton Jr. <u>Marshall</u> Daniels Golston	OL T TE WR DL DL UL WR WR S S RB LB NT	6-1 6-3 6-4 6-2 6-3 6-5 6-5 6-4 6-2 5-10 6-2 5-11 5-11 6-4	310 295 235 192 310 330 215 206 202 225 222 245 330	11/1/1991 5/5/1993 8/13/1993 5/14/1992 3/28/1993 5/7/1990 5/8/1993 12/3/1992 11/19/1983 7/23/1987 2/16/1994 12/12/1992 5/30/1983	23 23 24 23 26 23 23 32 29 22 23 33	R 1 2 3 R R 13 8 R R 11	Akron South Alabama Utah Houston Maryland Richmond TCU Virginia Tech Notre Dame <u>Georgia</u> Boston College Georgia	Cleveland, Ohio Hueytown, Ala. Oklahoma City, Okla. Richmond, Texas Washington, D.C. Dendron, Va. Mansfield, Texas Chesapeake, Va. Miamisburg, Ohio Raleigh, N.C. Cincinnati, Ohio Tyrone, Ga.	FA'-16 CFA-'16 CFA-'16 FA-'16 FA-'16 FA-'16 FA-'16 FA-'08 UFA (DEN)-'16 D'7a-'16 D'7a-'16 D'7a-'16 D'7a-'16
9 2 3 7 7 7 7 7 3 3 3 0 9 9 3 3 4 4 2	Ronald Isaiah Wes Kendal Joey A.J. RVE/INIUREI Reggie Josh DeAngelo David Keith Steven Kedric Kedric	Patrick Williams Saxton Thompson Mbu Francis Diggs Doctson Hall Bruton Jr. Marshall Daniels Golston Bowen	OL T WR DL DL WR WR S S RB LB NT T	6-1 6-3 6-4 6-2 6-3 6-5 6-4 6-2 5-10 6-2 5-11 6-4 6-9	310 295 235 192 310 330 215 206 202 225 222 245 330 335	11/1/1991 5/5/1993 8/13/1993 5/14/1992 3/28/1993 5/7/1990 5/8/1993 12/3/1992 11/19/1983 7/23/1987 2/16/1994 12/12/1992 5/30/1983 7/3/1993	23 23 24 23 26 23 23 32 29 22 23 33 23	R 1 2 3 8 R 13 8 R R 11 R	Akron South Alabama Utah Houston Maryland Richmond TCU Virginia Tech Notre Dame Georgia Boston College Georgia East Central	Cleveland, Ohio Hueytown, Ala. Oklahoma City, Okla. Richmond, Texas Washington, D.C. Dendron, Va. Mansfield, Texas Chesapeake, Va. Miamisburg, Ohio Raleigh, N.C. Cincinnati, Ohio Tyrone, Ga. La Mesa, Calif.	FA'-16 CFA-'16 FA-'16 CFA-'16 FA-'16 FA-'16 D1-'16 FA-'08 UFA (DEN)-'16 D7b-'16 D7b-'16 D5-'06 CFA-'16
9 2 3 3 7 7 7 5 7 7 7 3 3 3 9 9 3 4 2	Ronald Isaiah Wes Kendal Joey A.J. RVE/INIURBI Reggie Josh DeAngelo David Keith Steven Kedric	Patrick Williams Saxton Thompson Mbu Francis Diggs Doctson Hall Bruton Jr. <u>Marshall</u> Daniels Golston	OL T TE WR DL DL UL WR WR S S RB LB NT	6-1 6-3 6-4 6-2 6-3 6-5 6-5 6-4 6-2 5-10 6-2 5-11 5-11 6-4	310 295 235 192 310 330 215 206 202 225 222 245 330	11/1/1991 5/5/1993 8/13/1993 5/14/1992 3/28/1993 5/7/1990 5/8/1993 12/3/1992 11/19/1983 7/23/1987 2/16/1994 12/12/1992 5/30/1983	23 23 24 23 26 23 23 32 29 22 23 33	R 1 2 3 R R 13 8 R R 11	Akron South Alabama Utah Houston Maryland Richmond TCU Virginia Tech Notre Dame <u>Georgia</u> Boston College Georgia	Cleveland, Ohio Hueytown, Ala. Oklahoma City, Okla. Richmond, Texas Washington, D.C. Dendron, Va. Mansfield, Texas Chesapeake, Va. Miamisburg, Ohio Raleigh, N.C. Cincinnati, Ohio Tyrone, Ga.	FA'-16 CFA-'16 CFA-'16 CFA-'16 FA-'16 FA-'16 FA-'16 D1-'16 FA-'08 UFA (DEN)-'10 D7b-'16 D7a-'16 D7a-'16 D6-'06
DISTO	Ronald Isaiah Wes Kendal Joey A.J. REGINIURBI Regie Josh DeAngelo David David Keith Steven Kedric Kevin Kory	Patrick Williams Saxton Thompson Mbu Francis Diggs Doctson Hall Bruton Jr. Marshall Daniels Golston Bowen Lichtensteiger	OL T WR DL DL WR WR S S RB LB NT T	6-1 6-3 6-4 6-2 6-3 6-5 6-4 6-2 5-10 6-2 5-11 6-4 6-9	310 295 235 192 310 330 215 206 202 225 222 245 330 335	11/1/1991 5/5/1993 8/13/1993 5/14/1992 3/28/1993 5/7/1990 5/8/1993 12/3/1992 11/19/1983 7/23/1987 2/16/1994 12/12/1992 5/30/1983 7/3/1993	23 23 24 23 26 23 23 32 29 22 23 33 23	R 1 2 3 8 R 13 8 R R 11 R	Akron South Alabama Utah Houston Maryland Richmond TCU Virginia Tech Notre Dame Georgia Boston College Georgia East Central	Cleveland, Ohio Hueytown, Ala. Oklahoma City, Okla. Richmond, Texas Washington, D.C. Dendron, Va. Mansfield, Texas Chesapeake, Va. Miamisburg, Ohio Raleigh, N.C. Cincinnati, Ohio Tyrone, Ga. La Mesa, Calif.	FA'-16 CFA-'16 FA-'16 CFA-'16 FA-'16 FA-'16 D1-'16 FA-'08 UFA (DEN)-'10 D7b-'16 D7b-'16 D7a-'16 D6-'06 CFA-'16
DSID 3 7 5 7 3 3 3 4 2 3 4 2 3	Ronald Isaiah Wes Kendal Joey A.J. RVE/INIUREI Reggie Josh DeAngelo David Keith Steven Kedric Kedric Kevin Kory	Patrick Williams Saxton Thompson Mbu Francis Diggs Doctson Hall Bruton Jr. Marshall Daniels Golston Bowen Lichtensteiger	OL T WR DL DL DL S S RB LB NT T C	$\begin{array}{c} 6-1 \\ 6-3 \\ 6-4 \\ 6-2 \\ 6-3 \\ 6-5 \\ 6-5 \\ 5-10 \\ 6-2 \\ 5-11 \\ 6-4 \\ 6-9 \\ 6-2 \\ 6-2 \\ \end{array}$	310 295 235 192 310 330 215 206 202 225 222 245 330 335 295	11/1/1991 5/5/1993 8/13/1993 5/14/1992 3/28/1993 5/7/1990 5/8/1993 12/3/1992 11/19/1983 7/23/1987 2/16/1994 12/12/1992 5/30/1983 7/3/1993 3/22/1985	23 23 24 23 26 23 23 32 29 22 23 33 23 31	R 1 R 2 3 8 R 13 8 R 11 R 11 R 8 8	Akron South Alabama Utah Houston Maryland Richmond TCU Virginia Tech Notre Dame Georgia Boston College Georgia East Central Bowling Green	Cleveland, Ohio Hueytown, Ala. Oklahoma City, Okla. Richmond, Texas Washington, D.C. Dendron, Va. Mansfield, Texas Chesapeake, Va. Miamisburg, Ohio <u>Raleigh, N.C.</u> Cincinnati, Ohio Tyrone, Ga. La Mesa, Calif. Convoy, Ohio	FA'-16 CFA-'16 FA-'16 CFA-'16 FA-'16 FA-'16 FA-'16 D1-'16 FA-'08 UFA (DEN)-'10 D7b-'16 D7b-'16 D7b-'16 D7b-'16 D6-'06 CFA-'10
22 3 3 7 7 7 7 3 3 3 3 3 3 4 4 2 2 3 3	Ronald Isaiah Wes Kendal Joey A.J. REGINIURBI Regie Josh DeAngelo David David Keith Steven Kedric Kevin Kory	Patrick Williams Saxton Thompson Mbu Francis Diggs Doctson Hall Bruton Jr. Marshall Daniels Golston Bowen Lichtensteiger	OL T WR DL DL WR WR S S RB LB NT T	6-1 6-3 6-4 6-2 6-3 6-5 6-4 6-2 5-10 6-2 5-11 6-4 6-9	310 295 235 192 310 330 215 206 202 225 222 245 330 335	11/1/1991 5/5/1993 8/13/1993 5/14/1992 3/28/1993 5/7/1990 5/8/1993 12/3/1992 11/19/1983 7/23/1987 2/16/1994 12/12/1992 5/30/1983 7/3/1993	23 23 24 23 26 23 23 32 29 22 23 33 23	R 1 2 3 8 R 13 8 R R 11 R	Akron South Alabama Utah Houston Maryland Richmond TCU Virginia Tech Notre Dame Georgia Boston College Georgia East Central	Cleveland, Ohio Hueytown, Ala. Oklahoma City, Okla. Richmond, Texas Washington, D.C. Dendron, Va. Mansfield, Texas Chesapeake, Va. Miamisburg, Ohio Raleigh, N.C. Cincinnati, Ohio Tyrone, Ga. La Mesa, Calif.	FA'-16 CFA-'16 FA-'16 CFA-'16 FA-'16 FA-'16 D1-'16 FA-'08 UFA (DEN)-'16 D7b-'16 D7b-'16 D5-'06 CFA-'16
7 3 3))))) 3 4 4 2 2 3 3	Ronald Isaiah Wes Kendal Joey A.J. Reggie Josh DeAngelo David Keith Steven Kedric Kevin Kory IRVE/NON-FOO Junior	Patrick Williams Saxton Thompson Mbu Francis Diggs Doctson Hall Bruton Jr. Marshall Daniels Golston Bowen Lichtensteiger STBALL INJURY Galette	OL T TE WR DL DL DL S S RB LB NT T C LB	$\begin{array}{c} 6-1 \\ 6-3 \\ 6-2 \\ 6-3 \\ 6-5 \\ \hline \\ 6-2 \\ 5-10 \\ 6-2 \\ 5-11 \\ 6-4 \\ 6-9 \\ 6-2 \\ \hline \\ 6-2 \\ \hline \\ 6-2 \\ \hline \end{array}$	310 295 235 192 310 330 215 206 202 225 222 245 330 335 295	11/1/1991 5/5/1993 8/13/1993 5/14/1992 3/28/1993 5/7/1990 5/8/1993 12/3/1992 11/19/1983 7/23/1987 2/16/1994 12/12/1992 5/30/1983 7/3/1993 3/22/1985	23 23 24 23 26 23 23 32 29 22 23 33 23 31	R 1 R 2 3 8 R 13 8 R 11 R 11 R 8 8	Akron South Alabama Utah Houston Maryland Richmond TCU Virginia Tech Notre Dame Georgia Boston College Georgia East Central Bowling Green	Cleveland, Ohio Hueytown, Ala. Oklahoma City, Okla. Richmond, Texas Washington, D.C. Dendron, Va. Mansfield, Texas Chesapeake, Va. Miamisburg, Ohio <u>Raleigh, N.C.</u> Cincinnati, Ohio Tyrone, Ga. La Mesa, Calif. Convoy, Ohio	FA'-16 CFA-'16 FA-'16 CFA-'16 FA-'16 FA-'16 FA-'16 D1-'16 FA-'08 UFA (DEN)-'10 D7b-'16 D7b-'16 D7b-'16 D7b-'16 D6-'06 CFA-'10
P 2 3 7 5 7 5 7 3 3 4 2 3 0 3 0 0 3 0	Ronald Isaiah Wes Kendal Joey A.J. RVE/INIUREI Reggie Josh DeAngelo David Keith Steven Kedric Kevin Kory RVE/NON-FOO Junior RVE/PHYSICA	Patrick Williams Saxton Thompson Mbu Francis Diggs Doctson Hall Bruton Jr. Marshall Daniels Golston Bowen Lichtensteiger DTBALL INJURY Galette	OL T WR DL DL DL S S S RB LB NT T C LB	6-1 6-3 6-4 6-2 6-3 6-5 6-5 6-2 5-10 6-2 5-11 5-11 6-4 6-9 6-2 6-2 6-2	310 295 235 192 310 330 215 206 202 225 222 245 330 335 295 260	11/1/1991 5/5/1993 8/13/1993 5/14/1992 3/28/1993 5/7/1990 5/8/1993 12/3/1992 11/19/1983 7/23/1987 2/16/1994 12/12/1992 5/30/1983 7/3/1993 3/22/1985	23 23 24 23 26 23 23 32 29 22 23 33 23 31 28	R R 2 3 R R 13 8 R 11 R 8 7	Akron South Alabama Utah Houston Maryland Richmond TCU Virginia Tech Notre Dame Georgia Boston College Georgia East Central Bowling Green Stillman	Cleveland, Ohio Hueytown, Ala. Oklahoma City, Okla. Richmond, Texas Washington, D.C. Dendron, Va. Mansfield, Texas Chesapeake, Va. Miamisburg, Ohio Raleigh, N.C. Cincinnati, Ohio Tyrone, Ga. La Mesa, Calif. Convoy, Ohio	FA'-16 CFA-'16 FA-'16 CFA-'16 FA-'16 FA-'16 FA-'16 FA-'16 FA-'08 UFA (DEN)-'10 D7b-'16 D7a-'16 D7a-'16 D7a-'16 FA-'10 FA-'15
	Ronald Isaiah Wes Kendal Joey A.J. Reggie Josh DeAngelo David Keith Steven Kedric Kevin Kory IRVE/NON-FOO Junior	Patrick Williams Saxton Thompson Mbu Francis Diggs Doctson Hall Bruton Jr. Marshall Daniels Golston Bowen Lichtensteiger STBALL INJURY Galette	OL T TE WR DL DL DL S S RB LB NT T C LB	$\begin{array}{c} 6-1 \\ 6-3 \\ 6-2 \\ 6-3 \\ 6-5 \\ \hline \\ 6-2 \\ 5-10 \\ 6-2 \\ 5-11 \\ 6-4 \\ 6-9 \\ 6-2 \\ \hline \\ 6-2 \\ \hline \\ 6-2 \\ \hline \end{array}$	310 295 235 192 310 330 215 206 202 225 222 245 330 335 295	11/1/1991 5/5/1993 8/13/1993 5/14/1992 3/28/1993 5/7/1990 5/8/1993 12/3/1992 11/19/1983 7/23/1987 2/16/1994 12/12/1992 5/30/1983 7/3/1993 3/22/1985	23 23 24 23 26 23 23 32 29 22 23 33 23 31	R 1 R 2 3 8 R 13 8 R 11 R 11 R 8 8	Akron South Alabama Utah Houston Maryland Richmond TCU Virginia Tech Notre Dame Georgia Boston College Georgia East Central Bowling Green	Cleveland, Ohio Hueytown, Ala. Oklahoma City, Okla. Richmond, Texas Washington, D.C. Dendron, Va. Mansfield, Texas Chesapeake, Va. Miamisburg, Ohio <u>Raleigh, N.C.</u> Cincinnati, Ohio Tyrone, Ga. La Mesa, Calif. Convoy, Ohio	FA'-16 CFA-'16 FA-'16 CFA-'16 FA-'16 FA-'16 FA-'16 FA-'08 UFA (DEN)-'16 D7b-'16 D7b-'16 D7b-'16 D7b-'16 D7b-'16 D6-'06 CFA-'10
DSID	Ronald Isaiah Wes Kendal Joey A.J. RVE/INIUREI Reggie Josh DeAngelo David Keith Steven Kedric Kevin Kory RVE/NON-FOO Junior RVE/PHYSICA	Patrick Williams Saxton Thompson Mbu Francis Diggs Doctson Hall Bruton Jr. Marshall Daniels Golston Bowen Lichtensteiger DTBALL INJURY Galette	OL T WR DL DL DL S S S RB LB NT T C LB	6-1 6-3 6-4 6-2 6-3 6-5 6-5 6-2 5-10 6-2 5-11 5-11 6-4 6-9 6-2 6-2 6-2	310 295 235 192 310 330 215 206 202 225 222 245 330 335 295 260	11/1/1991 5/5/1993 8/13/1993 5/14/1992 3/28/1993 5/7/1990 5/8/1993 12/3/1992 11/19/1983 7/23/1987 2/16/1994 12/12/1992 5/30/1983 7/3/1993 3/22/1985	23 23 24 23 26 23 23 32 29 22 23 33 23 31 28	R R 2 3 R R 13 8 R 11 R 8 7	Akron South Alabama Utah Houston Maryland Richmond TCU Virginia Tech Notre Dame Georgia Boston College Georgia East Central Bowling Green Stillman	Cleveland, Ohio Hueytown, Ala. Oklahoma City, Okla. Richmond, Texas Washington, D.C. Dendron, Va. Mansfield, Texas Chesapeake, Va. Miamisburg, Ohio Raleigh, N.C. Cincinnati, Ohio Tyrone, Ga. La Mesa, Calif. Convoy, Ohio	FA'-16 CFA-'16 CFA-'16 FA-'16 FA-'16 FA-'16 FA-'16 FA-'08 UFA (DEN)-'16 D7b-'16 D7b-'16 D7b-'16 D7b-'16 D7b-'16 D7b-'16 D6-'06 CFA-'10 FA-'15

Key: UFA - unrestricted free agent | FA - free agent | RFA - restricted free agent | CFA - college free agent | T - trade | W - waivers | D - draft | SD - supplemental draft | PS - signed from practice squad

Head Coach: Jay Gruden

Assistant Coaches: Joe Barry (Defensive Coordinator), Ben Kotwica (Special Teams Coordinator), Sean McVay (Offensive Coordinator), Robb Akey (Defensive Line), Bradford Banta (Asst. Special Teams), Bill Callahan (Offensive Line), Kevin Carberry (Asst. Offensive Line), Matt Cavanaugh (Quarterbacks), Mike Clark (Strength & Conditioning), Chad Englehart (Asst. Strength & Conditioning), Perry Fewell (Defensive Backs), Chad Grimm (Defensive Quality Control), Ke Hilliard (Wide Receivers), Randy Jordan (Running Backs), Paul Kelly (Director of Football Operations), Greg Manusky (Outside Linebackers), Bret Munsey (Asst. Special Teams/Special Projects), Kirk Olivadotti (Inside Linebackers), Wes Phillips (Tight Ends), Aubrey Pleasant (Assistant Defensive Backs), Jake Sankal (Asst. Strength & Conditioning/Nutritionist), Shane Waldron (Offensive Quality Control)

2016 WASHINGTON REDSKINS ROSTER (POSITIONAL) as of October 24, 2016

QUARTERBACKS (3) 2 Nate Suffeld QB 6-6 235 R Indiana Modesto, Calif. DS-16 8 Kirk Cousins QB 6-1 215 95/1986 30 7 Texas Tucon, Texas Tucon, Texas Tucon, Texas Tucon, Texas Tucon, Texas Tucon, Texas Seffiner, Fla. DS-13 31 Matt Jones RB 6-2 232 07/1993 23 2 Florida Seffiner, Fla. DS-13 32 Robert Kelley RB 6-0 228 10/07/1992 23 R California Long Beach, Calif. FA-14 13 Matrice Harris WR 6-3 201 17/11/1990 25 3 Tuban New Orleans, La. CFA-16 14 Ryan Grant WR 6-0 201 2/2/1990 23 2 Date Matrice Harits WR 5 2/2/1990 23 Da	NO	FIDST		DOC	TTT-	W/D		ACE	DVP	COLLECE	HS HOMETOWN	
2 Name Surfield Op 6-6 235 10 10/19/98 28 8 Indianal Michigan Surface Del 10 Del 10 16 Coh McCoy OB 6-1 215 Sinth Treas Treas Uteland, Mich Del 10 25 Chris Thompson RB 5-8 10/21/992 23 S Fordia Settion, Fla. Ds-13 32 Robert Lakono RB 6-0 222 3/1992 24 R Tubercert Exets Ds-13 11 DeScan Harison WE 5-10 17 12/1996 27 9 California C	NO.	FIRST	LAST	POS	HT	WT	D.O.B. QUARTEI	AGE RBACK		COLLEGE	HS HOMETOWN	HOW ACQ.
16 Cohn MacOn Part of the point of	2	Nate	Sudfeld	QB	6-6	235	-			Indiana	Modesto, Calif.	D6-'16
Instructure Instructure <thinstructure< th=""> <thinstructure< th=""></thinstructure<></thinstructure<>	8	Kirk	Cousins	QB	6-3	210	8/19/1988	28	5	Michigan State	Holland, Mich.	D4a-'12
25 Chris Mathematican Thrompson RB 8.8 9.8 10.201990 26 3 Forking State Mathematican Dist 1 32 Robert Kelley RB 6.0 2.22 27/1993 2.4 R Tutane New Ordeans, La CFA.16 11 Desken Jackson WR 5.10 1.70 12/191890 28 9 California Greensborn, C.C CFA.16 14 Ryan Grant WR 6.0 180 2/1919 2.5 3 Tutane Greensborn, C.C DS-14 10 Jamissin Crowder WR 5.8 182 6/17/1993 2.3 2 Date Omaha, Neb. DS-11 10 Grano WR 5.8 12.2 6/17/1993 2.3 1 Maryland Mathington, D.C Astate Mathington, D.C Astate </td <td>16</td> <td>Colt</td> <td>McCoy</td> <td>QB</td> <td>6-1</td> <td>215</td> <td>9/5/1986</td> <td>30</td> <td>7</td> <td>Texas</td> <td>Tuscola, Texas</td> <td>UFA (SF)-'14</td>	16	Colt	McCoy	QB	6-1	215	9/5/1986	30	7	Texas	Tuscola, Texas	UFA (SF)-'14
31 Matt Jons RB 6-2 23 37/1993 23 2 Forkin May Strephen Dol-15 2 Robert Kelly RB 6-2 238 0/13/92 24 R Tuane New Orleans, La CFA-16 11 Maurice Harris WR 6-3 200 11/11/1992 23 R Calfornia Cang Beach, Call, F, A-14 13 Maurice Harris WR 6-3 200 11/11/1992 23 2 Jackson Result FA-14 19 Bashad Ross WR 6-0 211 8/8/1986 30 9 Mount Union Greenarces, Ra UFA (DS) 64 Parte Carron WR 6-0 211 8/8/1986 30 9 Norte Dame Greenarces, Ra UFA (DS) 7 Orlan Sullvan C 6-1 22 8/8/1986 31 9 Norte Dame 100 100 100						RU	NNING BACK	S/FULI	LBAC	KS (3)		
32 Reley Reley Reley Partial Partia Partial Partia Partial Partia Partial Partial Partia Partial P	25	Chris	Thompson	RB	5-8	195	10/20/1990	26		Florida State	Madison, Fla.	D5a-'13
UNDE RUCLIVISO 19 California Long Beach, Calif. A.14 13 Maurice Harris WR 6-3 200 11/11/199 23 R California Cong Beach, Calif. FA-14 13 Bashad Ross WR 6-0 201 12/11/199 23 2 Data Beaumont, Texas D5-14 18 Bartin Ross WR 6-0 211 8/81/980 30 9 Montrow Offer California Greenarces, Fla. UFA (DSN) 24 Niles Paul TE 6-1 242 8/91/980 27 6 Netrask Comp Bach, Neb D5-11 Mashingon, DC UFA (DSN) 25 Ordan Baul TE 6-1 242 8/91/980 31 9 Nordal, Neb D5-1 Mashingon, DC UFA (DSN) 26 Ordan Salifyan CC 6-3 32 17/91/990 25 3 Nordal, Neb <td>31</td> <td>Matt</td> <td>Jones</td> <td>RB</td> <td>6-2</td> <td>232</td> <td>3/7/1993</td> <td>23</td> <td>2</td> <td>Florida</td> <td>Seffner, Fla.</td> <td>D3-'15</td>	31	Matt	Jones	RB	6-2	232	3/7/1993	23	2	Florida	Seffner, Fla.	D3-'15
11 Descan Jackson WR 5-10 12/1/1992 29 9 Califormia Generators, NC. CFA-16 14 Ryan Grant WR 6.0 200 12/19/190 25 3 Tulance Beaumont, Texas D5-14 19 Rashad Ros WR 6.0 180 2/12/1907 2.6 2 Atzansu Wanter, Calif, FA-14 80 Jamison Coowder WR 5.8 (1/1/1992 2.3 2 Dake Wanter, Calif, FA-14 80 Paire Gray WR 5.8 (1/1/1992 2.8 Dake Wanter, Calif, FA-14 81 Vernon Davis TE 6.3 2.0 (1/1/1992 2.6 Vignina Washington, D.C. FA-16 60 Vinston Painter OL 6.4 320 Xi/1919 2.5 Norbak, Va. Washington, D.C. FA-16 61 Spacer Laint K Si/141/1990 2.5 <td>32</td> <td>Robert</td> <td>Kelley</td> <td>RB</td> <td>6-0</td> <td>228</td> <td>10/3/1992</td> <td>24</td> <td>R</td> <td>Tulane</td> <td>New Orleans, La.</td> <td>CFA-'16</td>	32	Robert	Kelley	RB	6-0	228	10/3/1992	24	R	Tulane	New Orleans, La.	CFA-'16
13 Maurice Huris WR 6-3 200 1/1/1/92 23 R California Greensboro, N.C. C.FA-16 19 Rashad Ross WR 6-0 201 1/2/19/90 26 2 Arizona State Beamon, Texas D>1-14 19 Rashad Ross WR 6-0 201 1/2/19/90 26 2 Arizona State Monte Calif. FA-14 80 Jamis Curver WR 6-0 201 State Monte Union Curver, C.C. PAi-15 84 Pierre Dardan Reed TE 6-1 24 80/1990 25 4 Plorida Vandon, D.C. WA-16 DA-15 85 Veron Davis TE 6-2 324 1/3/1994 32 3 Monte Dame Greenwich, Com. FA-16 60 Missin C 6-4 324 1/3/1994 32 3 Motes Note: Dame Greenwich, Com. <td></td>												
14 Ryan Grant WR 6.0 120 12/19/190 25 3 Tulane Beaumont, Texas D5-14 19 Rankan Crowder WR 5.8 (71/193) 2.5 2 Arizon Want, Califi, FA-14 80 Parrer Graven WR 5.8 (71/193) 2.5 2 Dake Manne, N.C. D4a/15 84 Niles Parrer Graven TE 6.3 248 171/198 2.6 1 Maryland Washington, D.C. UFA (DEN) ¹ 84 Niles Parrer Long C 6.4 321 11 Maryland Washington, D.C. UFA (DEN) ¹ 85 Jorha Sullivan C 6.4 322 11/199 2 120 Virginia Arcencokono, Conn. FA-16 11 Trent Williwan T 6.5 324 11/1999 2.5 3 Notre Dame Beaumonth, Ron. Dallibhi Dal												
19 Rashad Ross WR 6-0 180 2/2/1909 26 2 Anizon State Monte Calif. FA-14 88 Jamison Cower WR 6-0 211 8/19/86 30 9 Monte Union Gereancers, Fia. UFA (DD)-1 84 Niles Paul TE 6-1 242 8/01989 27 6 Nebraska Omaha, Neb. D5b-11 84 Jordan Reed TE 6-1 242 8/01990 26 4 Florida Washon, D.C. UFA (DEN)-1 85 Verton Davia Statif (Statif (Sta		Maurice										
80 Jamison Crowder WR 5.8 182 6/17/93 2.3 2 Dake Mone_M.C. Dela-15 84 Niles Paul TE 6.0 211 SR/1986 9 Monu Huban Greeneres, Fla. UFA (MDS)-1 85 Jordan Recd TE 6.1 2.2 7 6 Nerskan Omaha, Neh D5b-11 86 Jordan Recd TE 6.2 2.46 17/1799 2.5 4 Nare Jame New London, Conn. FA-16 96 John Sullivan C 6.4 323 11/17990 2.5 3 Norteska Elkhorn, Neh. D5h-14 71 Trent Williams T 6.6 323 11/21999 2.5 3 Norteska Elkhorn, Neh. D5h-14 71 Trent Williams T 6.65 323 12/26/1971 2.8 Norteska Elkhorn, Neh. D5h-14 71 Tr		-									,	
88 Pierce Garçan WR 6.0 211 88 890 9 Monu Linion Greenacres, Fla. UFA (ND)-1 84 Niles Paul TE 6.1 242 890/980 7.7 6 Netraska Omala, Neh. D5:11 85 Verzena Davis TE 6.3 248 1/3/1984 25 4 Florida New London, Com. D3:13 7 Salina Salina Reina Nation Natio											-	
TIGHT ENDS (4) Consider the constraint of the constrain												
84 Niles Paul TE 6-1 242 89/1989 27 6 Nebraska Omala, Neb. D5b-11 85 Veron Davis TE 6-2 246 71/1990 26 4 Horida New London, Conn. D3-13 86 Jordan Reed TE 6-2 246 88/198 31 9 Nore Dame Greenwich, Conn. FA-16 60 Vinston Painter OL 6-5 324 11/1989 27 2 Virginia Tech Norfok, Va. W (MA)-16 61 Spencer Long G 6-5 320 71/19188 28 7 Oklahoma Longvive, Texas D1-10 71 Trent Williams T 6-6 325 10/27/198 28 7 Aizona State Honoluk, Havaii UFA (CLE)-1 7 Shawn Lauvao G 6-3 325 10/27/1985 30 2 Texas State Honoluk, Havaii	88	Pierre	Garçon	WR	6-0	211				Mount Union	Greenacres, Fla.	UFA (IND)-'12
85 Jernon Davis TE 6-5.2 248 1/1/1984 32 11 Maryland Washington, D.C. UFA (DEN)/ 86 Jordan Reed TE 6-5.2 244 13/11/984 32 11 Provida Pression Distant Distant 56 John Sullivan C 6-4 310 88/1985 31 9 Norre Dame Greenwich, Conn. FA-16 61 Spencer Long G 6-5 324 10/11/1990 25 3 Nebraska Elkhorn, Neb. Disb 14 71 Trent Williams T 6-5 323 12/2/3/192 24 2 Alabama Hyatsville, Md. Disb 14 74 Arie Kouandjio G 6-5 323 12/2/3/192 24 2 Lowa Denison, Iowa Distant UHA (DEN)/2 75 Brandon Longrift G 6-5 323 12/2/3/198 23 2 Texas State Honolult, Hawai UFA (DEN)/2 7 Nardon Lam	0.4	NT1	D 1	T	<i>c</i> 1	2.42				NY 1 1	0 1 N 1	D71 111
86 Jordan Reed TE 6.2 24 7/1990 26 4 Horizan New London, Conn. D3/13 56 John Sullivan C 6.4 310 8/8/1985 31 9 Notre Dame Greenwich, Conn. KA'16 60 Vinston Painter OL 6.4 322 10/11/1989 27 2 Virginia Tech Notrolk, Va. W (MLA)-'16 61 Spencer Long 6.5 324 11/1989 28 7 Okhabnat Longview, Texas D1-10 71 Trent Williams T 6.5 323 12/20/191 24 2 Jowa Denison, Lowa D1-15 76 Morgan Moses T 6.6 323 10/27/1987 28 7 Arizon State Hondulu, Hawaii UFA (CE)-7 79 Ty Nsekhe T 6.8 33 10/27/1987 3 7 Arizon State Hondulu, Hawaii UFA (CE)-7 73 Cultan Lanier II DE 6.2 305												
INPERTINCE LINEMENT 66 John Suffigues Distributes										•		
66 John Sullivan C 6.4 310 88/1985 31 9 Norrow Greenwich, Conn. FA-16 60 Vinston Painter OL 6-4 322 101/1/1989 27 2 Virginia Tech Norfok, Va. W(MA)-16 71 Trent Williams T 6-5 324 11/8/1990 25 3 Nebraska Elkhorn, Neb. D3b-14 71 Trent Williams T 6-5 323 12/26/1991 24 2 Jakabarna Daviso, Nova D1-15 5 76 Morgan Moses T 6-6 323 10/26/1987 28 7 Aricon State Honohulu, Hawaii UFA (CLE)-7 79 Ty Nschu Lawao G 6-2 305 1/20/1981 35 13 Central Michigan Belleville, Mich. FA-16 70 Zulen Jakihams DL 6-2 305 1/20/1981 25 Istat	80	Jordan	кееа	TE	6-2	246					new London, Conn.	D3-13
0 Virston Painter OL 6.4 32.2 10/11/1989 27 2 Virginal Tech Norlok, Va. W(MIA)-16 61 Spencer Long G 6.5 32.4 11/8/1990 25 3 Nebraska Elkhorn, Neb. D3-14 71 Trent Willarns T 6.5 32.0 71/91/988 28 7 Oklahoma Hongyan G 6.5 32.5 10/26/1987 28 7 Arizan Hongyan <	56	Iohn	Sullivan	C	6.4	210					Groonwich Corr	EA '16
61 Spencer Long G 6-5 324 11/k/1990 25 3 Nemska. Elkhorn, Neh. D3h-14 71 Trent Williams T 6-5 320 7/19/1988 28 7 Oklahoma Longview, Texas D1-10 74 Arie Kouandjio G 6-5 323 12/26/1991 24 2 Alabama Hydriville, Md. D1-15 76 Morgan Moses T 6-6 323 12/26/1987 28 7 Arono State Honolulu, Hawaii UFA (CLE)-1 79 Ty Nsekhe T 6-6 325 10/27/1987 23 R Alabama A&M Savanah, Ga. CFA-16 71 Culten Jenkins DL 6-2 320 10/8/1987 29 8 Misouri Amarillo, Roka S FA-16 72 Chris Baker DE 6-3 305 11/1948 22 R Templo Marillo, Rokaro, Conn.												
11 Trent Williams T 6-5 320 7/19/1988 28 7 Othoma Longview, Texas D1-10 74 Aric Kouandjio G 6-5 323 1/23(1991 24 2 Alabama Hyatsville, Md. D4b-15 75 Brandon Scherff G 6-5 323 1/22(1991 24 2 Iowa Denison, Iowa D1-15 76 Morgan Moses T 6-6 325 1/22(1987 28 7 Arizona State Honolu, Hawai DFA (CLE)-T 79 Ty Nsekhe T 6-6 825 5/8(1993 23 R Alabama A&M Savannah, Ga. CFA-16 73 Callen Jenkins DL 6-6 282 5/8(1993 23 R Massouri Arangino, NA. DS-16 6/8 74 Katy Jean Francois DE 6-3 303 1/12/1948 29 8 Missouri <td< td=""><td></td><td></td><td></td><td></td><td></td><td></td><td></td><td></td><td></td><td>0</td><td></td><td></td></td<>										0		
14 Aric Kouandjio G 6-5 325 4/23/19/2 24 2 Alabama Hoursville, Md. D4-15 75 Brandon Scherff G 6-5 323 12/26/19/1 24 2 Iowa Denison, Iowa D1-15 76 Morgan Moses T 6-6 323 12/26/19/1 24 2 Iowa Denison, Iowa D1-15 77 Shawn Lauvao G 6-3 326 10/26/19/7 28 7 Arizon State Honoldu, Hawaii UFA (CLE)-1 79 Ty Nethen Laiver 6-6 325 10/21/19/81 35 13 Cantral Michigan Beleville, Mich. FA-16 73 Cullen Lankar DE 6-2 305 12/19/87 29 8 Masoni A&M Savanah, Ga. CFA-16 90 Ricky Jean Francois DE 6-3 308 11/11/94 22 R Temple<		1	-								· · · · · · · · · · · · · · · · · · ·	
75 Brandon Scherff G 6-5 323 12/26/1991 24 2 Iowa Denison, Iowa Dill Denison, Iowa Dill Dill 76 Morgan Moses T 6-6 335 3/3/1991 25 3 Virginia North Chesterfield, Va. D3a-14 77 Shawn Lawao G 6-3 326 10/26/1987 28 7 Arizona State Arlington, Texas FA-15 DEFENSIVE LINEMENTE VICUMENTE IO 72 Anthony Lamier II DE 6-6 282 5/8/1993 23 R Alabama A&M Savannah, Ga. CFA-16 73 Cullen Jenkins DL 6-2 305 216/1987 29 8 Missouri Amarillo, Texas FA-16 74 Baker DE 6-3 303 11/1944 22 R Cenpla Famplon Windsor, Conn. FA-116 79 Ricky Jean Francois DE 6-3 313 11/23/1986 29 8 LSU Carol City, Fla. </td <td></td> <td>-</td> <td></td>											-	
76 Morgan Moses T 6.6 3.5 3/3/1991 25 3 Virginia North Chesterfield, Va. D3a-'14 77 Shawn Lauvao G 6.3 326 10/26/1987 28 7 Arizona State Honolula, Hawaii UFA (CLE)-'1 7 Ty Nether T 6.4 335 10/27/1985 30 2 Texas State Arinigton, Texas FA-'16 73 Cullen Lenkins DL 6.2 305 1/20/1981 35 13 Miasoni Amarillo, Texas FA-'16 90 Ziggy Hood DE 6.3 305 2/16/1987 29 8 Missoni Amarillo, Texas FA-'16 92 Chris Baker DE 6.3 308 1/11/194 22 R Temple Felenington, NJ. D5'16 93 Ricky Spaight LB 6.1 238 8/5/193 23 Aukansas Little Rock, Ark.			5									
77 Shawn Lauvao G 6-3 326 10/26/1987 28 7 Arizona State Hondluk, Havaii UFA (CLE)-1 79 Y Nsekhe T 6-8 335 10/27/1985 30 2 Texas State Arington, Texas FA-'15 71 Culten Jenkins DL 6-2 305 2/16/1987 29 8 Missouri Amarillo, Texas FA-'16 90 Ziggy Hood DE 6-3 305 2/16/1987 29 8 Missouri Amarillo, Texas FA-'16 90 Ziggy Hood DE 6-3 308 1/1/1994 22 R Temple Flemington, NJ. D5-'16 90 Ricky Jean Francois DE 6-3 323 1/1/1994 23 2 Arkansas Little Rock, Ark. D5-'15 51 Will Compton LB 6-3 225 1/1/199 23 2 Arkansas Little Roc											,	
79 Ty Nsekhe T 6-8 35 10/27/1985 30 2 Texas State Arlington, Texas FA-'15 72 Anthony Lanier II DE 6-6 28 5/8/1993 23 R Alabama A&M Savannah, Ga. CFA-'16 73 Cullen Jenkins DL 6-2 305 1/20/1981 35 13 Alabama A&M Savannah, Ga. CFA-'16 90 Ziggy Hood DE 6-3 305 2/16/1987 29 8 Missouri Amarillo, Texas FA-'16 92 Chris Baker DE 6-3 308 1/1/1994 22 R Hampton Windsor, Coan. FA-'16 92 Ricky Jean Francois DE 6-3 303 11/129/1980 27 3 Netraska Botimor, Max. FA-'16 14 Martell Spright LB 6-0 238 8/5/1993 23 2 A kansas Little Rock, Ark. D5'15 51 Will Compton LB 6-1		0								0		
DEFENSIVE LINEMEN (6) 72 Anthony Lankin DE 6-62 322 5/8/1993 23 R A labama A&M Savannah, Ga. CFA-16 90 Ziggy Hood DE 6-2 305 2/16/1987 29 8 Missouri Amarillo, Texas FA-16 90 Ziggy Hood DE 6-3 305 2/16/1987 29 8 Missouri Amarillo, Texas FA-16 92 Chris Baker DE 6-3 308 1/11/1994 22 R Temple Flemington, NJ. D5-16 98 Matt Ioannidis DE 6-3 313 11/23/1986 29 8 LSU Carol City, Fla. FA-15 50 Martrell Spaight LB 6-0 238 8/5/1993 27 3 Nebraska Bonne Terre, Mo. CFA-13 51 Will Compton LB 6-1 250 11/1919 25											,	
72 Anthony Lanier II DE 6-6 282 5/8/1993 23 R Alabama A&M Savannah, Ga. CFA-'16 73 Cullen Jenkins DL 6-2 305 1/20/1981 35 13 Central Michigan Belleville, Mich. FA-'16 92 Chris Baker DE 6-2 305 1/20/1987 29 8 Missouri Amarillo, Texas FA-'16 98 Matt Joannidis DE 6-3 303 1/11/1994 22 R Temple Flemington, NJ. D5'16 99 Ricky Jean Francois DE 6-3 313 1/12/1984 29 8 LSU Carol City, Fla. FA-'15 50 Martrell Spaight LB 6-1 238 8/5/1993 23 2 Arkansas Little Rock, Ark. D5'15 D5'15 51 Will Compton LB 6-1 250 3/1/1989 27 6 Washington Seasic, Calif. FA-'16 54 Mason Foster <	17	1 y	143CKIC	1	0-0	555					A mington, Texas	171-15
73 Cullen Jenkins DL 6-2 305 1/20/1981 35 13 Central Michigan Belleville, Mich. FA-16 90 Ziggy Hood DE 6-3 305 2/16/1987 29 8 Missouri Amarilio, Texas FA-16 92 Chris Baker DE 6-3 308 1/1/1994 29 8 Hampton Windsor, Conn. FA-16 98 Matt Ioannidis DE 6-3 308 1/1/1994 22 R Temple Flemington, NJ. D5·16 99 Ricky Jean Francois DE 6-3 308 1/1/19194 22 R Temple Flemington, NJ. D5·16 50 Martrell Spaight LB 6-1 238 8/5/1993 23 2 Arkansas Little Rock, Ark. D5·15 5 51 Will Compton LB 6-1 238 9/19/1989 27 6 Washington Seaside, Calif. FA-15 51 Ryan Kerrigan LB	72	Anthony	Lanier II	DE	6-6	282				·	Savannah Ga	CFA-'16
90 Ziggy Hood DE 6-3 305 2/16/1987 29 8 Missouri Amarillo, Texas FA-16 92 Chris Baker DE 6-2 320 10/8/1987 29 8 Hampton Windsor, Conn. FA-11 98 Matt Jean Francois DE 6-3 313 11/23/1986 29 8 LSU Carol City, Fla. FA-15 99 Ricky Jean Francois DE 6-3 313 11/23/1986 29 8 LSU Carol City, Fla. FA-15 90 Martrell Spaight LB 6-1 238 9/19/1989 27 3 Nebraska Bonne Terre, Mo. CFA-13 51 Will Compton LB 6-3 235 1/1/1991 25 4 West Virginia Baltimore, Md. FA-16 54 Mason Kerrigan LB 6-5 290 12/21/190 25 3 Stanford Phoenix, Ariz												
92 Chris Baker DE 6-2 320 10/8/1987 29 5 Hampton Windsor, Conn. FA-'11 98 Matt Ioanidis DE 6-3 308 1/1/1/1994 22 R Temple Flemington, NJ. D5'16 98 Ricky Jean Francois DE 6-3 308 1/1/3/1986 29 8 ESU Carol City, Fla. FA-'15 50 Martrell Spaight LB 6-0 238 8/5/1993 23 Arkansas Little Rock, Ark. D5'16 Carol City, Fla. FA-'16 51 Will Compton LB 6-1 238 9/1/1989 27 4 Nebraska Bone Terre, Mo. CFA-'13 52 Terence Garvin LB 6-1 250 3/1/1/1991 25 4 West Virginia Baltimore, Md. D1'1 93 Trent Murphy LB 6-3 20 1/2/2/1990 25 3 <t< td=""><td></td><td></td><td></td><td></td><td></td><td></td><td></td><td></td><td></td><td>0</td><td></td><td></td></t<>										0		
98 Matt Joannidis DE 6-3 308 1/1/1994 22 R Temple Flemington, N.J. D5-16 99 Ricky Jaan Francois DE 6-3 313 11/23/1986 29 8 LSU Carol City, Fla. FA-15 50 Martrell Spaight LB 6-0 238 8/5/1993 23 2 Arkansas Little Rock, Ark. D5-15 51 Will Compton LB 6-1 238 9/19/1989 27 3 Nebraska Bonne Terre, Mo. CFA-13 52 Terence Garvin LB 6-1 250 3/1/1989 27 6 Washington Seaside, Calif. FA-15 91 Ryan Kerrigan LB 6-1 250 3/1/1989 27 5 Stanford Muncie, Ind. D1-11 93 Trent Murphy LB/DE 6-5 260 11/1/1992 23 2 Missisispi State Ston												
99 Ricky Jean Francois DE 6-3 313 11/23/1986 29 8 LSU Carol City, Fla. FA-'15 50 Martrell Spaight LB 6-0 238 8/5/1993 2.3 2 Arkanas Little Rock, Ark. D5-'15 51 Will Compton LB 6-1 238 9/19/1989 27 3 Nebraska Bonne Terre, Mo. CFA-'13 52 Terence Garvin LB 6-1 230 3/1/1989 27 6 Washington Seaside, Calif. FA-'16 54 Mason Foster LB 6-5 290 12/22/1990 25 3 Stanford Phoenix, Ariz. D2.'14 94 Preston Smith LB 6-5 268 11/17/192 23 2 Musississippi State Stone Mountain, Ga. D2.'15 96 Houston Bates LB 6-5 262 12/20/1991 24 2 tosisian Tech<										•		
INTERACKERS (8) Spaight LB 6-0 238 8/5/1993 23 2 Arkansas Litle Rock, Ark. D5-15 51 Will Compton LB 6-1 238 9/19/1989 27 3 Nebraska Bonne Terre, Mo. CFA-'13 52 Terence Garvin LB 6-3 235 1/1/1991 25 4 West Virginia Baltimore, Md. FA-'16 54 Mason Foster LB 6-1 250 3/1/1989 27 6 Washington Seaside, Calif. FA-'15 91 Ryan Kerrigan LB 6-4 265 8/16/1988 28 6 Purdue Muncie, Ind. D1-'11 94 Preston Smith LB 6-5 268 1/17/1992 23 2 Mississippi State Stone Mountain, Ga. D2-'15 96 Houston Bates LB 6-5 268 1/1/2/1985 31 8												
51 Will Compton LB 6-1 238 9/19/1989 27 3 Nebraska Bonne Terre, Mo. CFA-'13 52 Terence Garvin LB 6-3 235 1/1/1991 25 4 West Virginia Baltimore, Md. FA-'16 54 Mason Foster LB 6-1 250 3/1/1989 27 6 Washington Seaside, Calif. FA-'16 54 Mason Foster LB 6-1 250 3/1/1989 27 6 Washington Seaside, Calif. FA-'15 91 Ryan Kerrigan LB 6-1 250 3/1/1989 27 3 Stanford Phoenix, Ariz. D2-'14 93 Trent Murphy LB/DE 6-5 290 1/2/2/1991 24 2 Louisian Tech Covington, La. CFA-'15 96 Houston Bates LB 6-3 252 1/2/1985 31 8 St.Paul's Hyattsville, Md. UFA (IND)-'1 22 Deshazor Everett S <												
52 Terence Garvin LB 6-3 235 1/1/1991 25 4 West Virginia Baltimore, Md. FA-'16 54 Mason Foster LB 6-1 250 3/1/1989 27 6 Washington Seaside, Calif. FA-'15 91 Ryan Kerrigan LB 6-4 250 3/1/1989 27 6 Washington Seaside, Calif. FA-'15 91 Ryan Kerrigan LB 6-4 250 8/16/1988 28 6 Purdue Muncie, Ind. D1-'11 94 Preston Smith LB 6-5 290 12/21/1991 24 2 Louisiana Tech Covington, La. CFA-'15 96 Houston Bates LB 6-3 252 12/20/1991 24 2 Louisiana Tech Covington, La. CFA-'15 97 Peshazor Everett S 6-0 180 1/2/1985 31 8 St. Paul's Hyattsville, Md. UFA (IND)-'1 26 Bashaud Breeland CB	50	Martrell	Spaight	LB	6-0	238	8/5/1993	23	2	Arkansas	Little Rock, Ark.	D5-'15
54 Mason Foster LB 6-1 250 3/1/1989 27 6 Washington Seaside, Calif. FA-'15 91 Ryan Kerrigan LB 6-4 255 8/16/1988 28 6 Purdue Muncie, Ind. D1-'11 93 Trent Murphy LB/DE 6-5 290 12/22/1990 25 3 Stanford Phoenix, Ariz. D2-'14 94 Preston Smith LB 6-5 268 11/17/1990 24 2 Louisiana Tech Covington, La. D2-'15 96 Houston Bates LB 6-3 252 12/20/1991 24 2 Louisiana Tech Covington, La. CFA-'15 91 Mason Bates LB 6-3 252 12/20/1991 24 2 Louisiana Tech Covington, La. CFA-'15 92 Deshazor Everett S 6-0 200 12/15/1987 28 5 Coastal Carolina Greenwood, S.C. UFA (CAR)-'1 24 Josh Norman CB <td>51</td> <td>Will</td> <td>Compton</td> <td>LB</td> <td>6-1</td> <td>238</td> <td>9/19/1989</td> <td>27</td> <td>3</td> <td>Nebraska</td> <td>Bonne Terre, Mo.</td> <td>CFA-'13</td>	51	Will	Compton	LB	6-1	238	9/19/1989	27	3	Nebraska	Bonne Terre, Mo.	CFA-'13
91 Ryan Kerrigan LB 6-4 265 8/16/1988 28 6 Purdue Muncie, Ind. D1-'11 93 Trent Murphy LB/DE 6-5 290 12/22/1990 25 3 Stanford Phoenix, Ariz. D2'14 94 Preston Smith LB 6-5 268 11/17/1992 23 2 Mississispi State Stone Mountain, Ga. D2'15 96 Houston Bates LB 6-3 252 12/20/1992 24 2 Louisiana Tech Covington, La. CFA-'15 90 Greg Toler CB 6-0 180 1/2/1985 31 8 St. Paul's Hyattsville, Md. UFA (IND)-'1 21 Deshazor Everett S 6-0 198 2/22/1992 24 2 Texas A&M DeRider, La. FA-'15 22 Deshazor Everett S 6-1 208 6/16/1989 27 4 San Jose State </td <td>52</td> <td>Terence</td> <td>Garvin</td> <td>LB</td> <td>6-3</td> <td>235</td> <td>1/1/1991</td> <td>25</td> <td>4</td> <td>West Virginia</td> <td>Baltimore, Md.</td> <td>FA-'16</td>	52	Terence	Garvin	LB	6-3	235	1/1/1991	25	4	West Virginia	Baltimore, Md.	FA-'16
93 Trent Murphy LB/DE 6-5 290 12/22/1990 25 3 Stanford Phoenix, Ariz. D2-'14 94 Preston Smith LB 6-5 268 11/17/1992 23 2 Mississippi State Stone Mountain, Ga. D2-'15 96 Houston Bates LB 6-3 252 12/20/1991 24 2 Louisiana Tech Covington, La. CFA-'15 90 Greg Toler CB 6-0 180 1/2/1985 31 8 St. Pau's Hyattsville, Md. UFA (IND)-'1 22 Deshazor Everett S 6-0 198 2/22/1992 24 2 Texas A&M DeRidder, La. FA-'15 24 Josh Norman CB 6-0 200 12/15/1987 28 5 Coastal Carolina Greenwood, S.C. UFA (IAR)-'1 25 Dashaud Breeland CB 5-11 200 1/30/1992 24 3 Clemson Allendale, S.C. D4-'14 29 Duke Ihenacho	54	Mason	Foster	LB	6-1	250	3/1/1989	27	6	Washington	Seaside, Calif.	FA-'15
94 Preston Smith LB 6-5 268 11/17/1992 23 2 Mississippi State Stone Mountain, Ga. D2-'15 96 Houston Bates LB 6-3 252 12/20/1991 24 2 Louisiana Tech Covington, La. CFA-'15 20 Greg Toler CB 6-0 180 1/2/1985 31 8 St. Paul's Hyattsville, Md. UFA (IND)-'1 21 Deshazor Everett S 6-0 198 2/22/1992 24 2 Texas A&M DeRidder, La. FA-'15 24 Josh Norman CB 6-0 200 1/2/15/1987 28 5 Coastal Carolina Greenwood, S.C. UFA (IND)-'1 24 Josh Norman CB 6-1 208 6/16/1989 27 4 San Jose State Gardena, Calif. W (DEN)-'14 35 Dashaun Phillips CB 5-11 190 1/3/1991 25 2 Tarleton State Duncanville, Texas FA-'15 36 Su'a <	91	Ryan	Kerrigan	LB	6-4	265	8/16/1988	28	6	Purdue	Muncie, Ind.	D1-'11
96HoustonBatesLB6-325212/20/1991242Louisiana TechCovington, La.CFA-'1520GregTolerCB6-01801/2/1985318St. Paul'sHyattsville, Md.UFA (IND)-'122DeshazorEverettS6-01982/22/1992242Texas A&MDeRidder, La.FA-'1524JoshNormanCB6-020012/15/1987285Coastal CarolinaGreenwood, S.C.UFA (CAR)-'126BashaudBreelandCB5-112001/30/1992243ClemsonAllendale, S.C.D4-'1429DukeIhenachoS6-12086/16/1989274San Jose StateGardena, Calif.W (DEN)-'1435DashaunPhilipsCB5-111901/3/1991252Tarleton StateDuncaville, TexasFA-'1536Su'aCravensS6-12227/7/199521RSouthern CaliforniaMurrieta, Calif.D2-'1638KendallFullerCB5-111962/13/199521RVirginia TechOlney, Md.D3-'1639DonteWhitner Sr.S5-102087/24/19853111Ohio StateCleveland, OhioFA-'1541WillBlackmonS6-021210/27/19843110Boston CollegeWarwick, R.I.FA	93	Trent	Murphy	LB/DE	6-5	290	12/22/1990	25	3	Stanford	Phoenix, Ariz.	D2-'14
DEFENSIVE BACKS (12) 20 Greg Toler CB 6-0 180 1/2/1985 31 8 St. Paul's Hyattsville, Md. UFA (IND)-'1 22 Deshazor Everett S 6-0 198 2/22/1992 24 2 Texas A&M DeRidder, La. FA-'15 24 Josh Norman CB 6-0 200 12/15/1987 28 5 Coastal Carolina Greenwood, S.C. UFA (CAR)-'' 26 Bashaud Breeland CB 5-11 200 1/30/1992 24 3 Clemson Allendale, S.C. D4-'14 29 Duke Ihenacho S 6-1 208 6/16/1989 27 4 San Jose State Gardena, Calif. W (DEN)-'14 35 Dashaun Phillips CB 5-11 190 1/3/1991 25 2 Tarleton State Duncanville, Texas FA-'15 36 Su'a Cravens S 6-1 222	94	Preston	Smith	LB	6-5	268	11/17/1992	23	2	Mississippi State	Stone Mountain, Ga.	D2-'15
20 Greg Toler CB 6-0 180 1/2/1985 31 8 St. Paul's Hyattsville, Md. UFA (IND)-'1 22 Deshazor Everett S 6-0 198 2/22/1992 24 2 Texas A&M DeRidder, La. FA-'15 24 Josh Norman CB 6-0 200 12/15/1987 28 5 Coastal Carolina Greenwood, S.C. UFA (CAR)-'' 26 Bashaud Breeland CB 5-11 200 1/30/1992 24 3 Clemson Allendale, S.C. D4-'14 29 Duke Ihenacho S 6-1 208 6/16/1989 27 4 San Jose State Gardena, Calif. W (DEN)-'14 35 Dashaun Phillips CB 5-11 190 1/3/1991 25 2 Tarleton State Duncanville, Texas FA-'15 36 Su'a Carvens S 6-1 212 7/7/1995 21 R Southern California Murrieta, Calif. D2'16 38 Kendall Full	96	Houston	Bates	LB	6-3	252					Covington, La.	CFA-'15
22 Deshazor Everett S 6-0 198 2/22/1992 24 2 Texas A&M DeRidder, La. FA-'15 24 Josh Norman CB 6-0 200 12/15/1987 28 5 Coastal Carolina Greenwood, S.C. UFA (CAR)-'' 26 Bashaud Breeland CB 5-11 200 1/30/1992 24 3 Clemson Allendale, S.C. D4-'14 29 Duke Ihenacho S 6-1 208 6/16/1989 27 4 San Jose State Gardena, Calif. W (DEN)-'14 35 Dashaun Phillips CB 5-11 190 1/3/1991 25 2 Tarleton State Duncanville, Texas FA-'15 36 Su'a Cravens S 6-1 222 7/7/1995 21 R Southern California Murrieta, Calif. D2-'16 38 Kendall Fuller CB 5-11 196 2/13/1995 21 R Virginia Tech Olney, Md. D3'16 39 Donte Whitner S								E BACH				
24 Josh Norman CB 6-0 200 12/15/1987 28 5 Coastal Carolina Greenwood, S.C. UFA (CAR)-'' 26 Bashaud Breeland CB 5-11 200 1/30/1992 24 3 Clemson Allendale, S.C. D4-'14 29 Duke Ihenacho S 6-1 208 6/16/1989 27 4 San Jose State Gardena, Calif. W (DEN)-'14 35 Dashaun Phillips CB 5-11 190 1/3/1991 25 2 Tarleton State Duncanville, Texas FA-'15 36 Su'a Cravens S 6-1 222 7/7/1995 21 R Southern California Murrieta, Calif. D2-'16 38 Kendall Fuller CB 5-11 196 2/13/1995 21 R Virginia Tech Olney, Md. D3-'16 39 Donte Whitner Sr. S 5-10 208 7/24/1985 31 11 Ohio State Cleveland, Ohio FA-'16 41 Will Bla		Greg	Toler							St. Paul's	Hyattsville, Md.	UFA (IND)-'16
26 Bashaud Breeland CB 5-11 200 1/30/1992 24 3 Clemson Allendale, S.C. D4'14 29 Duke Ihenacho S 6-1 208 6/16/1989 27 4 San Jose State Gardena, Calif. W (DEN)'14 35 Dashaun Phillips CB 5-11 190 1/3/1991 25 2 Tarleton State Duncanville, Texas FA-'15 36 Su'a Cravens S 6-1 222 7/7/1995 21 R Southern California Murrieta, Calif. D2'16 38 Kendall Fuller CB 5-11 196 2/13/1995 21 R Virginia Tech Olney, Md. D3'16 39 Donte Whitner Sr. S 5-10 208 7/24/1985 31 11 Ohio State Cleveland, Ohio FA-'16 41 Will Blackmon S 6-0 212 10/27/1984 31 10 Boston College Warwick, R.I. FA-'16 47 Quinton Dubar												
29 Duke Ihenacho S 6-1 208 6/16/1989 27 4 San Jose State Gardena, Calif. W (DEN)-'14 35 Dashaun Phillips CB 5-11 190 1/3/1991 25 2 Tarleton State Duncanville, Texas FA-'15 36 Su'a Cravens S 6-1 222 7/7/1995 21 R Southern California Murrieta, Calif. D2-'16 38 Kendall Fuller CB 5-11 196 2/13/1995 21 R Virginia Tech Olney, Md. D3-'16 39 Donte Whitner Sr. S 5-10 208 7/24/1985 31 11 Ohio State Cleveland, Ohio FA-'15 45 Josh Evans S 6-0 212 10/27/1984 31 10 Boston College Warwick, R.I. FA-'16 47 Quinton Dunbar CB 6-2 203 7/22/1992 24 2												UFA (CAR)-'16
35 Dashaun Phillips CB 5-11 190 1/3/1991 25 2 Tarleton State Duncanville, Texas FA-'15 36 Su'a Cravens S 6-1 222 7/7/1995 21 R Southern California Murrieta, Calif. D2-'16 38 Kendall Fuller CB 5-11 196 2/13/1995 21 R Southern California Murrieta, Calif. D2-'16 39 Donte Whitner Sr. S 5-10 208 7/24/1985 31 11 Ohio State Cleveland, Ohio FA-'16 41 Will Blackmon S 6-0 212 10/27/1984 31 10 Boston College Warwick, R.I. FA-'16 45 Josh Evans S 6-0 210 6/5/1991 25 4 Florida Ivington, N.J. FA-'16 47 Quinton Dunbar CB 6-2 203 7/22/1992 24 2 Florida Miami, Fla. CFA-'15 3 Dustin Hopkins <t< td=""><td></td><td></td><td></td><td></td><td></td><td></td><td></td><td></td><td></td><td></td><td></td><td></td></t<>												
36 Su'a Cravens S 6-1 222 7/7/1995 21 R Southern California Murrieta, Calif. D2-'16 38 Kendall Fuller CB 5-11 196 2/13/1995 21 R Virginia Tech Olney, Md. D3-'16 39 Donte Whitner Sr. S 5-10 208 7/24/1985 31 11 Ohio State Cleveland, Ohio FA-'16 41 Will Blackmon S 6-0 212 10/27/1984 31 10 Boston College Warwick, R.I. FA-'15 45 Josh Evans S 6-0 210 6/5/1991 25 4 Florida Ivington, N.J. FA-'16 47 Quinton Dunbar CB 6-2 203 7/22/1992 24 2 Florida Iwiani, Fla. CFA-'15 5 Justin Hopkins K 6-2 206 10/1/1990 26 3 Florida State												
38 Kendall Fuller CB 5-11 196 2/13/1995 21 R Virginia Tech Olney, Md. D3·16 39 Donte Whitner Sr. S 5-10 208 7/24/1985 31 11 Ohio State Cleveland, Ohio FA-'16 41 Will Blackmon S 6-0 212 10/27/1984 31 10 Boston College Warwick, R.I. FA-'16 45 Josh Evans S 6-0 210 6/5/1991 25 4 Florida Irvington, N.J. FA-'16 47 Quinton Dunbar CB 6-2 203 7/22/1992 24 2 Florida Irvington, N.J. FA-'16 47 Quinton Dunbar CB 6-2 203 7/22/1992 24 2 Florida Irvington, N.J. FA-'16 47 Quinton Dunbar CB 6-2 206 10/1/190 26 3 Florida State H			•									
39 Donte Whitner Sr. S 5-10 208 7/24/1985 31 11 Ohio State Cleveland, Ohio FA-'16 41 Will Blackmon S 6-0 212 10/27/1984 31 10 Boston College Warwick, R.I. FA-'16 45 Josh Evans S 6-0 210 6/5/1991 25 4 Florida Irvington, N.J. FA-'16 47 Quinton Dunbar CB 6-2 203 7/22/1992 24 2 Florida Miami, Fla. CFA-'15 SPECIALISTS (3) 3 Dustin Hopkins K 6-2 206 10/1/1990 26 3 Florida State Houston, Texas FA-'15 5 Tress Way P 6-1 225 4/18/1990 26 3 Oklahoma Tulsa, Okla. W (CHI)-'14												
41 Will Blackmon S 6-0 212 10/27/1984 31 10 Boston College Warwick, R.I. FA-'15 45 Josh Evans S 6-0 210 6/5/1991 25 4 Florida Irvington, N.J. FA-'16 47 Quinton Dunbar CB 6-2 203 7/22/1992 24 2 Florida Miami, Fla. CFA-'15 3 Dustin Hopkins K 6-2 206 10/1/1990 26 3 Florida State Houston, Texas FA-'15 5 Tress Way P 6-1 225 4/18/1990 26 3 Oklahoma Tulsa, Okla. W (CHI)-'14										U		
45 Josh Evans S 6-0 210 6/5/1991 25 4 Florida Irvington, N.J. FA-'16 47 Quinton Dunbar CB 6-2 203 7/22/1992 24 2 Florida Miami, Fla. CFA-'15 3 Dustin Hopkins K 6-2 206 10/1/1990 26 3 Florida State Houston, Texas FA-'15 5 Tress Way P 6-1 225 4/18/1990 26 3 Oklahoma Tulsa, Okla. W (CHI)-'14												
47 Quinton Dunbar CB 6-2 203 7/22/1992 24 2 Florida Miami, Fla. CFA-'15 3 Dustin Hopkins K 6-2 206 10/1/1990 26 3 Florida State Houston, Texas FA-'15 5 Tress Way P 6-1 225 4/18/1990 26 3 Oklahoma Tulsa, Okla. W (CHI)-'14										0		
SPECIALISTS (3) 3 Dustin Hopkins K 6-2 206 10/1/1990 26 3 Florida State Houston, Texas FA-'15 5 Tress Way P 6-1 225 4/18/1990 26 3 Oklahoma Tulsa, Okla. W (CHI)-'14											-	
3 Dustin Hopkins K 6-2 206 10/1/1990 26 3 Florida State Houston, Texas FA-'15 5 Tress Way P 6-1 225 4/18/1990 26 3 Oklahoma Tulsa, Okla. W (CHI)-'14	47	Quinton	Dunbar	CB	6-2	203				Florida	Miami, Fla.	CFA-'15
5 Tress Way P 6-1 225 4/18/1990 26 3 Oklahoma Tulsa, Okla. W (CHI)-'14	2	Durth	II1-1	17	<i>(</i>)	201				Elevide Cost	Haustan T	EA 115
			•									
57 INICK Sundberg LS 6-0 245 1/29/198/ 29 7 California Phoenix, Ariz. FA-10												
	51	INICK	Sunaberg	LS	0-0	245	//29/198/	29	/	California	rnoenix, Ařiž.	гА-10

2016 WASHINGTON REDSKINS UNOFFICIAL DEPTH CHART

as of October 24, 2016

OFFENSE

WR	88 Pierre Garçon	13 Maurice Harris	
LT	71 Trent Williams	79 Ty Nsekhe	
LG	77 Shawn Lauvao	61 Spencer Long	
С	61 Spencer Long	56 John Sullivan	
RG	75 Brandon Scherff	74 Arie Kouandjio	
RT	76 Morgan Moses	60 Vinston Painter	
ТЕ	86 Jordan Reed	85 Vernon Davis	84 Niles Paul
WR	80 Jamison Crowder	14 Ryan Grant	
WR	11 DeSean Jackson	19 Rashad Ross	
QB	8 Kirk Cousins	16 Colt McCoy	2 Nate Sudfeld
RB	31 Matt Jones	25 Chris Thompson	32 Robert Kelley

DEFENSE

LDE	99 Ricky Jean Francois		73 Cullen Jenkins	
NT	90 Ziggy Hood		98 Matt Ioannidis	
RDE	92 Chris Baker		72 Anthony Lanier II	
SLB	94 Preston Smith		93 Trent Murphy	
MLB	51 Will Compton		50 Martrell Spaight	
MLB	54 Mason Foster		<u>36 Su'a Cravens</u>	52 Terence Garvin
WLB	91 Ryan Kerrigan		96 Houston Bates	
СВ	26 Bashaud Breeland		20 Greg Toler	35 Dashaun Phillips
СВ	24 Josh Norman		47 Quinton Dunbar	<u>38 Kendall Fuller</u>
SS	29 Duke Ihenacho - O	OR-	39 Donte Whitner Sr.	
FS	41 Will Blackmon		22 Deshazor Everett	45 Josh Evans

SPECIAL TEAMS

Р	5 Tress Way		
К	3 Dustin Hopkins		
Η	5 Tress Way		
LS	57 Nick Sundberg		
KOR	25 Chris Thompson	41 Will Blackmon	19 Rashad Ross
PR	80 Jamison Crowder	41 Will Blackmon	19 Rashad Ross

Rookies Bolded and Underlined

(Injured players in parentheses)

HOW THE 2016 REDSKINS WERE BUILT

as of October 24, 2016

YEAR	DRAFT/CFA	FREE AGENT	TRADE	WAIVERS	PRACTICE SQUAD
	27	23	0	3	0
2010	T Trent Williams (1)	LS Nick Sundberg			
2011	LB Ryan Kerrigan (1)	DE Chris Baker			
	TE Niles Paul (5b)				
2012	QB Kirk Cousins (4a)	WR Pierre Garçon (UFA - IND)			
2013	TE Jordan Reed (3)				
	RB Chris Thompson (5a)				
	LB Will Compton (CFA)				
2014	LB/DE Trent Murphy (2)	WR DeSean Jackson		S Duke Ihenacho (DEN)	
	T Morgan Moses (3a)	G Shawn Lauvao (UFA - CLE)		P Tress Way (CHI)	
	G Spencer Long (3b)	QB Colt McCoy (UFA - SF)			
	CB Bashaud Breeland (4)	WR Rashad Ross			
	WR Ryan Grant (5)				
2015	G Brandon Scherff (1)	CB Will Blackmon			
	LB Preston Smith (2)	CB Deshazor Everett			
	RB Matt Jones (3)	LB Mason Foster			
	WR Jamison Crowder (4a)	K Dustin Hopkins			
	G Arie Kouandjio (4b)	DE Ricky Jean Francois			
	LB Martrell Spaight (5)	T Ty Nsekhe			
	LB Houston Bates (CFA)	CB Dashaun Phillips			
	CB Quinton Dunbar (CFA)				
2016	S Su'a Cravens (2)	TE Vernon Davis (UFA - DEN)		OL Vinston Painter (MIA)	
	CB Kendall Fuller (3)	S Josh Evans			
	DE Matt Ioannidis (5)	LB Terence Garvin			
	QB Nate Sudfeld (6)	DE Ziggy Hood			
	WR Maurice Harris (CFA)	DL Cullen Jenkins			
	RB Robert Kelley (CFA)	CB Josh Norman (UFA - CAR)			
	DE Anthony Lanier II (CFA)	C John Sullivan			
		CB Greg Toler (UFA - IND)			
		S Donte Whitner Sr.			

HOW THE 2016 REDSKINS ENTERED THE NFL as of October 24, 2016

YEAR	1ST ROUND	2ND ROUND	3RD ROUND	4TH ROUND
	6	4	8	6
2006	TE Vernon Davis (SF, 6)			CB Will Blackmon (GB, 115)
	S Donte Whitner Sr. (BUF, 8)			
2008		WR DeSean Jackson (PHI, 49)		
2009	DE Ziggy Hood (PIT, 32)			CB Greg Toler (ARI, 131)
2010	T Trent Williams (WAS, 4)		QB Colt McCoy (CLE, 85)	
			G Shawn Lauvao (CLE, 92)	
2011	LB Ryan Kerrigan (WAS, 16)		LB Mason Foster (TB, 84)	
2012				QB Kirk Cousins (WAS, 102)
2013			TE Jordan Reed (WAS, 85)	
2014		LB/DE Trent Murphy (WAS, 47)	T Morgan Moses (WAS, 66)	CB Bashaud Breeland (WAS, 102)
			G Spencer Long (WAS, 78)	
2015	G Brandon Scherff (WAS, 5)	LB Preston Smith (WAS, 38)	RB Matt Jones (WAS, 95)	WR Jamison Crowder (WAS, 105)
				G Arie Kouandjio (WAS, 112)
2016		S Su'a Cravens (WAS, 53)	CB Kendall Fuller (WAS, 84)	

YEAR	5TH ROUND	6TH ROUND	7TH ROUND	FREE AGENT
	6	6	1	16
2003				DL Cullen Jenkins (GB)
2008		C John Sullivan (MIN, 187)		
		WR Pierre Garçon (IND, 205)		
2009			DL Ricky Jean Francois (SF, 244)	DL Chris Baker (DEN)
				LS Nick Sundberg (CAR)
2011	TE Niles Paul (WAS, 155)			
2012	CB Josh Norman (CAR, 143)			S Duke Ihenacho (DEN)
				T Ty Nsekhe (IND)
2013	RB Chris Thompson (WAS, 154)	S Josh Evans (JAX, 169)		LB Will Compton (WAS)
		OL Vinston Painter (DEN, 173)		LB Terence Garvin (PIT)
		K Dustin Hopkins (BUF, 177)		WR Rashad Ross (TEN)
				P Tress Way (CHI)
2014	WR Ryan Grant (WAS, 142)			CB Dashaun Phillips (DAL)
2015	LB Martrell Spaight (WAS, 141)			LB Houston Bates (WAS)
				CB Quinton Dunbar (WAS)
				CB Deshazor Everett (TB)
2016	DE Matt Ioannidis (WAS, 152)	QB Nate Sudfeld (WAS, 187)		WR Maurice Harris (WAS)
				RB Robert Kelley (WAS)
				DE Anthony Lanier II (WAS)

2016 WASHINGTON REDSKINS PRONUNCIATION GUIDE

ACTIV	E ROSTER
Bashaud Breeland	BUSH-aud
Su'a Cravens	SOO-uh
Deshazor Everett	de-SHAY-zor
Pierre Garçon	gar-SOAN
Duke Ihenacho	EE-ah-NAH-cho
Matt Ioannidis	eye-an-NYE-dis
Ricky Jean Francois	zhon fran-SWAH
Arie Kouandjio	R-ree / KWON-joe
Shawn Lauvao	lah-VOW
Ty Nsekhe	en-SECK-he
Brandon Scherff	SCHER-eff
Martrell Spaight	SPAYT

PRACTICE SQUAD & RESERVE LISTS

David Bruton Jr.	BRUTE-in
Josh Doctson	DOCK-sun
Junior Galette	guh-LET
Kedric Golston	KEH-drick / GOAL-stun
Kory Lichtensteiger	LICK-ten-STY-grr
Joey Mbu	Emm-Boo

COACHING STAFF

Robb Akey	A-key
Ben Kotwica	cot-WEE-kuh
Greg Manusky	man-US-key

DATE	POS	NAME	TRANSACTION
January 1	DL	Kamal Johnson	Signed to Practice Squad
January 4	DL	Christo Bilukidi	Signed Reserve/Future Contract
January 4	LB	Desmond Bishop	Signed Reserve/Future Contract
January 4	DL	Jerrell Powe	Signed Reserve/Future Contract
January 5	CB	Cary Williams	Signed as Free Agent
January 5	С	Kory Lichtensteiger	Activated from Reserve/Injured (Designated for Return)
January 5	DB	Kyshoen Jarrett	Placed on Reserve/Injured List
January 5	С	Brian de la Puente	Waived
January 5	CB	Al Louis-Jean	Signed to Practice Squad
January 5	LB	Derrick Mathews	Released from Practice Squad
January 11	RB	Mack Brown	Signed Reserve/Future Contract
January 11	WR	LaRon Byrd	Signed Reserve/Future Contract
January 11	Т	Takoby Cofield	Signed Reserve/Future Contract
January 11	DL	Anthony Johnson	Signed Reserve/Future Contract
January 11	CB	Al Louis-Jean	Signed Reserve/Future Contract
January 11	С	Austin Reiter	Signed Reserve/Future Contract
January 11	LB	Lynden Trail	Signed Reserve/Future Contract
January 12	DL	Corey Crawford	Signed Reserve/Future Contract
January 12	DL	Kamal Johnson	Signed Reserve/Future Contract
January 12	LB	Derrick Mathews	Signed Reserve/Future Contract
January 14	LB	Willie Jefferson	Signed Reserve/Future Contract
January 22		Greg Manusky	Named as Outside Linebackers Coach
February 3	DL	Ziggy Hood	Signed Reserve/Future Contract
February 17		Kevin Carberry	Named as Assistant Offensive Line Coach
February 17		Shane Waldron	Named as Offensive Quality Control
March 1	QB	Kirk Cousins	Franchise Tagged
March 3	QB	Kirk Cousins	Signed Franchise Tender
March 7	S	Dashon Goldson	Released
March 7	QB	Robert Griffin III	Released
March 7	DE	Jason Hatcher	Released
March 7	S	Jeron Johnson	Released
March 9	LB	Mason Foster	Re-signed
March 9	DE	Kedric Golston	Re-signed
March 9	S	Duke Ihenacho	Re-signed
March 9	QB	Colt McCoy	Re-signed
March 11	DE	Kendall Reyes	Signed as Unresricted Free Agent
March 11	TE	Logan Paulsen	Re-signed
March 12	Р	Tress Way	Signed Contract Extension
March 15	CB	Will Blackmon	Re-signed
March 15	CB	David Bruton Jr.	Signed as Unresricted Free Agent
March 16	LB	Junior Galette	Re-signed
March 16	OL	Josh LeRibeus	Re-signed
March 17	RB	Chris Thompson	Re-signed
March 18	LB	Terence Garvin	Signed as Free Agent
March 31	TE	Vernon Davis	Signed as Unresricted Free Agent
April 12	RB	Silas Redd Jr.	Suspended
April 13	CB	Greg Toler	Signed as Unresricted Free Agent

DATE	POS	NAME	TRANSACTION
April 14	LB	Jackson Jeffcoat	Waived
April 18	OL	Cody Booth	Signed as Free Agent
April 18	LB	Will Compton	Re-signed
April 22	CB	Josh Norman	Signed as Unresricted Free Agent
April 28	WR	Josh Doctson	Draft Choice (Round 1, No. 22 Overall)
April 29	S	Su'a Cravens	Draft Choice (Round 2, No. 53 Overall)
April 29	DB	Kendall Fuller	Draft Choice (Round 3, No. 84 Overall)
April 30	DE	Matt Ioannidis	Draft Choice (Round 5, No. 152 Overall)
April 30	QB	Nate Sudfeld	Draft Choice (Round 6, No. 187 Overall)
April 30	LB	Steven Daniels	Draft Choice (Round 7, No. 232 Overall)
April 30	RB	Keith Marshall	Draft Choice (Round 7, No. 242 Overall)
May 2	CB	Chris Culliver	Released
May 2	DL	Christo Bilukidi	Released
May 2	LB	Desmond Bishop	Released
May 2	WR	LaRon Byrd	Released
May 2	DL	Anthony Johnson	Waived
May 2	DL	Kamal Johnson	Waived
May 2	CB	Al Louis-Jean	Waived
May 2	LB	Derrick Mathews	Waived
May 5	TE	Jordan Reed	Signed Contract Extension
May 6	Т	Kevin Bowen	Signed as College Free Agent
May 6	S	Tevin Carter	Signed as College Free Agent
May 6	TE	Michael Cooper	Signed as College Free Agent
May 6	LB	Shiro Davis	Signed as College Free Agent
May 6	WR	Reggie Diggs	Signed as College Free Agent
May 6	LB	Ejiro Ederaine	Signed as College Free Agent
May 6	Т	Joe Gore	Signed as College Free Agent
May 6	WR	Maurice Harris	Signed as College Free Agent
May 6	G	Dominick Jackson	Signed as College Free Agent
May 6	RB	Robert Kelley	Signed as College Free Agent
May 6	FB	Joe Kerridge	Signed as College Free Agent
May 6	DE	Anthony Lanier II	Signed as College Free Agent
May 6	S	Geno Matias-Smith	Signed as College Free Agent
May 6	WR	Valdez Showers	Signed as College Free Agent
May 9	CB	Lloyd Carrington	Signed as College Free Agent
May 9	LB	Reggie Northrup	Signed as College Free Agent
May 9	WR	Josh Doctson	Signed Contract
May 9	S	Su'a Cravens	Signed Contract
May 9	DE	Matt Ioannidis	Signed Contract
May 9	QB	Nate Sudfeld	Signed Contract
May 9	LB	Steven Daniels	Signed Contract
May 9	RB	Keith Marshall	Signed Contract
May 9	S	Tevin Carter	Waived
May 12	Т	Joe Gore	Waived
May 16	Т	Al Bond	Signed as Free Agent
May 16	G	Nila Kasitati	Signed as College Free Agent
May 16	LB	Mike Wakefield	Signed as College Free Agent

DATE	POS	NAME	TRANSACTION
May 16	RB	Kelsey Young	Signed as College Free Agent
May 16	G	Dominick Jackson	Waived
May 16	LB	Reggie Northrup	Waived
May 17	DB	Mariel Cooper	Signed as College Free Agent
May 17	WR	Andre Roberts	Released
June 1	LB	James Gayle	Waived
June 2	CB	Kendall Fuller	Signed Contract
June 2	WR	Jarvis Turner	Signed as College Free Agent
June 8	TE	Michael Cooper	Waived
July 18	WR	Dez Stewart	Signed as Free Agent
July 21	LB	Adam Hayward	Released
July 25	DB	Kyshoen Jarrett	Waived (Failed Physical)
July 27	WR	Kendal Thompson	Signed as College Free Agent
July 27	WR	T.J. Thorpe	Signed as College Free Agent
July 28	TE	Derek Carrier	Placed on Active/Physically Unable to Perform List
July 28	WR	Reggie Diggs	Placed on Active/Physically Unable to Perform List
July 28	WR	Josh Doctson	Placed on Active/Physically Unable to Perform List
July 28	G	Shawn Lauvao	Placed on Active/Physically Unable to Perform List
July 28	LB	Perry Riley Jr.	Placed on Active/Physically Unable to Perform List
July 28	LB	Junior Galette	Placed on Reserve/Non-Football Injury List
July 29	LB	Perry Riley Jr.	Activated from Active/Physically Unable to Perform List
August 1	G	Shawn Lauvao	Activated from Active/Physically Unable to Perform List
August 2	WR	Reggie Diggs	Activated from Active/Physically Unable to Perform List
August 3	Т	Isaiah Williams	Signed as College Free Agent
August 8	LB	Steven Daniels	Waived with Injured Designation
August 18	Т	Kevin Bowen	Waived with Injured Designation
August 24	С	Bryan Stork	Acquired via Trade from New England
August 27	Т	Al Bond	Waived
August 27	Т	Cody Booth	Waived
August 27	LB	Shiro Davis	Waived
August 27	LB	Ejiro Ederaine	Waived
August 27	CB	Jeremy Harris	Waived
August 27	LB	Willie Jefferson	Waived
August 27	WR	Valdez Showers	Waived
August 27	WR	Dez Stewart	Waived
August 27	WR	Jarvis Turner	Waived
August 27	RB	Kelsey Young	Waived
August 29	С	Bryan Stork	Failed Physical; Trade Rescinded
August 29	DL	Cullen Jenkins	Signed as Unresricted Free Agent
August 29	OL	Vinston Painter	Claimed Off Waivers (Miami)
August 30	DE	Stephen Paea	Released
August 30	LB	Perry Riley Jr.	Released
August 30	TE	Derek Carrier	Placed on Reserve/Physically Unable to Perform List
August 30	WR	Reggie Diggs	Waived with Injured Designation
August 30	RB	Keith Marshall	Placed on Reserve/Injured List
September 3	WR	Josh Doctson	Activated from Active/Physically Unable to Perform List
September 3	DL	Cullen Jenkins	Released

DATE	POS	NAME	TRANSACTION
September 3	OL	Josh LeRibeus	Released
September 3	TE	Logan Paulsen	Released
September 3	NT	Jerrell Powe	Released
September 3	RB	Mack Brown	Waived
September 3	CB	Lloyd Carrington	Waived
September 3	Т	Takoby Cofield	Waived
September 3	CB	Mariel Cooper	Waived with Injury Settlement
September 3	DE	Corey Crawford	Waived
September 3	LB	Carlos Fields	Waived
September 3	WR	Maurice Harris	Waived
September 3	DE	Matt Ioannidis	Waived
September 3	TE	Marcel Jensen	Waived
September 3	G	Nila Kasitati	Waived
September 3	FB	Joe Kerridge	Waived
September 3	S	Geno Matias-Smith	Waived
September 3	OL	Vinston Painter	Waived
September 3	WR	Kendal Thompson	Waived
September 3	WR	T.J. Thorpe	Waived
September 3	LB	Lynden Trail	Waived
September 3	LB	Mike Wakefield	Waived
September 3	Т	Isaiah Williams	Waived
September 4	RB	Mack Brown	Signed to Practice Squad
September 4	WR	Maurice Harris	Signed to Practice Squad
September 4	DE	Matt Ioannidis	Signed to Practice Squad
September 4	G	Nila Kasitati	Signed to Practice Squad
September 4	FB	Joe Kerridge	Signed to Practice Squad
September 4	OL	Vinston Painter	Signed to Practice Squad
September 4	WR	Kendal Thompson	Signed to Practice Squad
September 4	LB	Lynden Trail	Signed to Practice Squad
September 4	Т	Isaiah Williams	Signed to Practice Squad
September 5	DL	Louis Nix III	Signed to Practice Squad
September 5	TE	Wes Saxton	Signed to Practice Squad
September 5	FB	Joe Kerridge	Released from Practice Squad
September 13	С	Austin Reiter	Waived
September 13	G	Nila Kasitati	Released from Practice Squad
September 14	DL	Cullen Jenkins	Signed as Free Agent
September 15	С	Austin Reiter	Signed to Practice Squad
September 19	NT	Kedric Golston	Placed on Reserve/Injured List
September 19	DE	Matt Ioannidis	Signed to Active Roster from Practice Squad
September 19	LB	Jason Fanaika	Signed to Practice Squad
September 19	LB	Amarlo Herrera	Signed to Practice Squad
September 19	DL	Bobby Richardson	Signed to Practice Squad
September 19	DL	Louis Nix III	Released from Practice Squad
September 19	LB	Lynden Trail	Released from Practice Squad
September 20	С	Austin Reiter	Signed to Cleveland's Active Roster from Practice Squad
September 21	OL	Ronald Patrick	Signed to Practice Squad
September 27	S	DeAngelo Hall	Placed on Reserve/Injured List

DATE	POS	NAME	TRANSACTION
September 27	С	Kory Lichtensteiger	Placed on Reserve/Injured List
September 27	OL	Vinston Painter	Signed to Active Roster from Practice Squad
September 27	С	John Sullivan	Signed as Free Agent
September 27	CB	Tye Smith	Signed to Practice Squad
September 27	LB	Amarlo Herrera	Released from Practice Squad
September 28	CB	Lloyd Carrington	Signed to Practice Squad
October 3	CB	Robertson Daniel	Signed to Practice Squad
October 3	CB	Lloyd Carrington	Released from Practice Squad
October 5	S	Josh Evans	Signed as Free Agent
October 5	S	Donte Whitner Sr.	Signed as Free Agent
October 5	S	David Bruton Jr.	Placed on Reserve/Injured List
October 5	DE	Kendall Reyes	Released
October 11	DL	Joey Mbu	Signed to Practice Squad
October 11	LB	Jason Fanaika	Released from Practice Squad
October 11	CB	Robertson Daniel	Released from Practice Squad
October 12	DL	A.J. Francis	Signed to Practice Squad
October 19	LB	Carlos Fields	Signed to Practice Squad
October 19	DL	Bobby Richardson	Released from Practice Squad
October 21	WR	Josh Doctson	Placed on Reserve/Injured List
October 21	WR	Maurice Harris	Signed to Active Roster from Practice Squad

NAME	POS	TRANSACTION	DATE
Bilukidi, Christo	DL	Signed Reserve/Future Contract	January 4
Bilukidi, Christo	DL	Released	May 2
Bishop, Desmond	LB	Signed Reserve/Future Contract	January 4
Bishop, Desmond	LB	Released	May 2
Blackmon, Will	CB	Re-signed	March 15
Bond, Al	Т	Signed as Free Agent	May 16
Bond, Al	Т	Waived	August 27
Booth, Cody	OL	Signed as Free Agent	April 18
Booth, Cody	Т	Waived	August 27
Bowen, Kevin	Т	Signed as College Free Agent	May 6
Bowen, Kevin	Т	Waived with Injured Designation	August 18
Brown, Mack	RB	Signed Reserve/Future Contract	January 11
Brown, Mack	RB	Waived	September 3
Brown, Mack	RB	Signed to Practice Squad	September 4
Bruton Jr., David	CB	Signed as Unresricted Free Agent	March 15
Bruton Jr., David	S	Placed on Reserve/Injured List	October 5
Byrd, LaRon	WR	Signed Reserve/Future Contract	January 11
Byrd, LaRon	WR	Released	May 2
Carberry, Kevin		Named as Assistant Offensive Line Coach	February 17
Carrier, Derek	TE	Placed on Active/Physically Unable to Perform List	July 28
Carrier, Derek	TE	Placed on Reserve/Physically Unable to Perform List	August 30
Carrington, Lloyd	CB	Signed as College Free Agent	May 9
Carrington, Lloyd	CB	Waived	September 3
Carrington, Lloyd	СВ	Signed to Practice Squad	September 28
Carrington, Lloyd	CB	Released from Practice Squad	October 3
Carter, Tevin	S	Signed as College Free Agent	May 6
Carter, Tevin	S	Waived	May 9
Cofield, Takoby	Т	Signed Reserve/Future Contract	January 11
Cofield, Takoby	Т	Waived	September 3
Compton, Will	LB	Re-signed	April 18
Cooper, Mariel	DB	Signed as College Free Agent	May 17
Cooper, Mariel	CB	Waived with Injury Settlement	September 3
Cooper, Michael	TE	Signed as College Free Agent	May 6
Cooper, Michael	TE	Waived	June 8
Cousins, Kirk	QB	Franchise Tagged	March 1
Cousins, Kirk	QB	Signed Franchise Tender	March 3
Cravens, Su'a	S	Draft Choice (Round 2, No. 53 Overall)	April 29
Cravens, Su'a	S	Signed Contract	May 9
Crawford, Corey	DL	Signed Reserve/Future Contract	January 12
Crawford, Corey	DE	Waived	September 3
Culliver, Chris	CB	Released	May 2
Daniel, Robertson	СВ	Signed to Practice Squad	October 3
Daniel, Robertson	СВ	Released from Practice Squad	October 11
Daniels, Steven	LB	Draft Choice (Round 7, No. 232 Overall)	April 30
Daniels, Steven	LB	Signed Contract	May 9
		Signed Contract	Triuy)

NAME	POS	TRANSACTION	DATE
Davis, Shiro	LB	Signed as College Free Agent	May 6
Davis, Shiro	LB	Waived	August 27
Davis, Vernon	TE	Signed as Unresricted Free Agent	March 31
de la Puente, Brian	С	Waived	January 5
Diggs, Reggie	WR	Signed as College Free Agent	May 6
Diggs, Reggie	WR	Placed on Active/Physically Unable to Perform List	July 28
Diggs, Reggie	WR	Activated from Active/Physically Unable to Perform List	August 2
Diggs, Reggie	WR	Waived with Injured Designation	August 30
Doctson, Josh	WR	Draft Choice (Round 1, No. 22 Overall)	April 28
Doctson, Josh	WR	Signed Contract	May 9
Doctson, Josh	WR	Placed on Active/Physically Unable to Perform List	July 28
Doctson, Josh	WR	Activated from Active/Physically Unable to Perform List	September 3
Doctson, Josh	WR	Placed on Reserve/Injured List	October 21
Ederaine, Ejiro	LB	Signed as College Free Agent	May 6
Ederaine, Ejiro	LB	Waived	August 27
Evans, Josh	S	Signed as Free Agent	October 5
Fanaika, Jason	LB	Signed to Practice Squad	September 19
Fanaika, Jason	LB	Released from Practice Squad	October 11
Fields, Carlos	LB	Waived	September 3
Fields, Carlos	LB	Signed to Practice Squad	October 19
Foster, Mason	LB	Re-signed	March 9
Francis, A.J.	DL	Signed to Practice Squad	October 12
Fuller, Kendall	DB	Draft Choice (Round 3, No. 84 Overall)	April 29
Fuller, Kendall	CB	Signed Contract	June 2
Galette, Junior	LB	Re-signed	March 16
Galette, Junior	LB	Placed on Reserve/Non-Football Injury List	July 28
Garvin, Terence	LB	Signed as Free Agent	March 18
Gayle, James	LB	Waived	June 1
Goldson, Dashon	S	Released	March 7
Golston, Kedric	DE	Re-signed	March 9
Golston, Kedric	NT	Placed on Reserve/Injured List	September 19
Gore, Joe	Т	Signed as College Free Agent	May 6
Gore, Joe	T	Waived	May 12
Griffin III, Robert	QB	Released	March 7
Hall, DeAngelo	S	Placed on Reserve/Injured List	September 27
Harris, Jeremy	CB	Waived	August 27
Harris, Maurice	WR	Signed as College Free Agent	May 6
Harris, Maurice	WR	Waived	September 3
Harris, Maurice	WR	Signed to Practice Squad	September 4
Harris, Maurice	WR	Signed to Active Roster from Practice Squad	October 21
Hatcher, Jason	DE	Released	March 7
Hayward, Adam	LB	Released	July 21
Herrera, Amarlo	LB	Signed to Practice Squad	September 19
Herrera, Amarlo	LB	Released from Practice Squad	September 17
Hood, Ziggy	DL	Signed Reserve/Future Contract	February 3
Ihenacho, Duke	S	Re-signed	March 9
menaciio, Duke	3	RC-signed	Iviai cil 9

NAME	POS	TRANSACTION	DATE
Ioannidis, Matt	DE	Draft Choice (Round 5, No. 152 Overall)	April 30
Ioannidis, Matt	DE	Signed Contract	May 9
Ioannidis, Matt	DE	Waived	September 3
Ioannidis, Matt	DE	Signed to Practice Squad	September 4
Ioannidis, Matt	DE	Signed to Active Roster from Practice Squad	September 19
Jackson, Dominick	G	Signed as College Free Agent	May 6
Jackson, Dominick	G	Waived	May 16
Jarrett, Kyshoen	DB	Placed on Reserve/Injured List	January 5
Jarrett, Kyshoen	DB	Waived (Failed Physical)	July 25
Jeffcoat, Jackson	LB	Waived	April 14
Jefferson, Willie	LB	Signed Reserve/Future Contract	January 14
Jefferson, Willie	LB	Waived	August 27
Jenkins, Cullen	DL	Signed as Unresricted Free Agent	August 29
Jenkins, Cullen	DL	Released	September 3
Jenkins, Cullen	DL DL	Signed as Free Agent	September 14
Jensen, Marcel		Waived	-
	TE		September 3
Johnson, Anthony	DL	Signed Reserve/Future Contract	January 11
Johnson, Anthony	DL	Waived	May 2
Johnson, Jeron	S	Released	March 7
Johnson, Kamal	DL	Signed to Practice Squad	January 1
Johnson, Kamal	DL	Signed Reserve/Future Contract	January 12
Johnson, Kamal	DL	Waived	May 2
Kasitati, Nila	G	Signed as College Free Agent	May 16
Kasitati, Nila	G	Waived	September 3
Kasitati, Nila	G	Signed to Practice Squad	September 4
Kasitati, Nila	G	Released from Practice Squad	September 13
Kelley, Robert	RB	Signed as College Free Agent	May 6
Kerridge, Joe	FB	Signed as College Free Agent	May 6
Kerridge, Joe	FB	Waived	September 3
Kerridge, Joe	FB	Signed to Practice Squad	September 4
Kerridge, Joe	FB	Released from Practice Squad	September 5
Lanier II, Anthony	DE	Signed as College Free Agent	May 6
Lauvao, Shawn	G	Placed on Active/Physically Unable to Perform List	July 28
Lauvao, Shawn	G	Activated from Active/Physically Unable to Perform List	August 1
LeRibeus, Josh	OL	Re-signed	March 16
LeRibeus, Josh	OL	Released	September 3
Lichtensteiger, Kory	С	Activated from Reserve/Injured (Designated for Return)	January 5
Lichtensteiger, Kory	С	Placed on Reserve/Injured List	September 27
Louis-Jean, Al	CB	Signed to Practice Squad	January 5
Louis-Jean, Al	CB	Signed Reserve/Future Contract	January 11
Louis-Jean, Al	CB	Waived	May 2
Manusky, Greg		Named as Outside Linebackers Coach	January 22
Marshall, Keith	RB	Draft Choice (Round 7, No. 242 Overall)	April 30
Marshall, Keith	RB	Signed Contract	May 9
		-	-
Marshall, Keith	RB	Placed on Reserve/Injured List	August 30
Mathews, Derrick	LB	Released from Practice Squad	January 5

NAME	POS	TRANSACTION	DATE
Mathews, Derrick	LB	Signed Reserve/Future Contract	January 12
Mathews, Derrick	LB	Waived	May 2
Matias-Smith, Geno	S	Signed as College Free Agent	May 6
Matias-Smith, Geno	S	Waived	September 3
Mbu, Joey	DL	Signed to Practice Squad	October 11
McCoy, Colt	QB	Re-signed	March 9
Nix III, Louis	DL	Signed to Practice Squad	September 5
Nix III, Louis	DL	Released from Practice Squad	September 19
Norman, Josh	CB	Signed as Unresricted Free Agent	April 22
Northrup, Reggie	LB	Signed as College Free Agent	May 9
Paea, Stephen	DE	Released	August 30
Painter, Vinston	OL	Claimed Off Waivers (Miami)	August 29
Painter, Vinston	OL	Waived	September 3
Painter, Vinston	OL	Signed to Practice Squad	September 4
Painter, Vinston	OL	Signed to Active Roster from Practice Squad	September 27
Patrick, Ronald	OL	Signed to Practice Squad	September 21
Paulsen, Logan	TE	Re-signed	March 11
Paulsen, Logan	TE	Released	September 3
Powe, Jerrell	DL	Signed Reserve/Future Contract	January 4
Powe, Jerrell	NT	Released	September 3
Redd Jr., Silas	RB	Suspended	April 12
Reed, Jordan	TE	Signed Contract Extension	May 5
Reiter, Austin	C	Signed Reserve/Future Contract	January 11
Reiter, Austin	C C	Waived	September 13
Reiter, Austin	C C	Signed to Practice Squad	September 15
Reiter, Austin	C C	Signed to Cleveland's Active Roster from Practice Squad	September 20
Reyes, Kendall	DE	Signed as Unresricted Free Agent	March 11
Reyes, Kendall	DE	Released	October 5
Richardson, Bobby	DL	Signed to Practice Squad	September 19
Richardson, Bobby	DL	Released from Practice Squad	October 19
Riley Jr., Perry	LB	Placed on Active/Physically Unable to Perform List	July 28
Riley Jr., Perry	LB	Activated from Active/Physically Unable to Perform List	July 29
Riley Jr., Perry	LB	Released	August 30
Roberts, Andre	WR	Released	May 17
Saxton, Wes	TE	Signed to Practice Squad	September 5
Showers, Valdez	WR		-
Showers, Valdez	WR WR	Signed as College Free Agent Waived	May 6
			August 27
Smith, Tye	CB	Signed to Practice Squad	September 27
Stewart, Dez	WR	Signed as Free Agent	July 18
Stewart, Dez	WR	Waived	August 27
Stork, Bryan	C	Acquired via Trade from New England	August 24
Stork, Bryan	C	Failed Physical; Trade Rescinded	August 29
Sudfeld, Nate	QB	Draft Choice (Round 6, No. 187 Overall)	April 30
Sudfeld, Nate	QB	Signed Contract	May 9
Sullivan, John	C	Signed as Free Agent	September 27
Thompson, Chris	RB	Re-signed	March 17

NAME	POS	TRANSACTION	DATE
Thompson, Kendal	WR	Signed as College Free Agent	July 27
Thompson, Kendal	WR	Waived	September 3
Thompson, Kendal	WR	Signed to Practice Squad	September 4
Thorpe, T.J.	WR	Signed as College Free Agent	July 27
Thorpe, T.J.	WR	Waived	September 3
Toler, Greg	CB	Signed as Unresricted Free Agent	April 13
Trail, Lynden	LB	Signed Reserve/Future Contract	January 11
Trail, Lynden	LB	Waived	September 3
Trail, Lynden	LB	Signed to Practice Squad	September 4
Trail, Lynden	LB	Released from Practice Squad	September 19
Turner, Jarvis	WR	Signed as College Free Agent	June 2
Turner, Jarvis	WR	Waived	August 27
Wakefield, Mike	LB	Signed as College Free Agent	May 16
Wakefield, Mike	LB	Waived	September 3
Waldron, Shane		Named as Offensive Quality Control	February 17
Way, Tress	Р	Signed Contract Extension	March 12
Whitner Sr., Donte	S	Signed as Free Agent	October 5
Williams, Cary	CB	Signed as Free Agent	January 5
Williams, Isaiah	Т	Signed as College Free Agent	August 3
Williams, Isaiah	Т	Waived	September 3
Williams, Isaiah	Т	Signed to Practice Squad	September 4
Young, Kelsey	RB	Signed as College Free Agent	May 16
Young, Kelsey	RB	Waived	August 27

(BY POSITION)

NAME	POS	TRANSACTION	DATE
		QUARTERBACKS	
Cousins, Kirk	QB	Franchise Tagged	March 1
Cousins, Kirk	QB	Signed Franchise Tender	March 3
Griffin III, Robert	QB	Released	March 7
McCoy, Colt	QB	Re-signed	March 9
Sudfeld, Nate	QB	Draft Choice (Round 6, No. 187 Overall)	April 30
Sudfeld, Nate	QB	Signed Contract	May 9
		RUNNING BACKS/FULLBACKS	
Brown, Mack	RB	Signed Reserve/Future Contract	January 11
Brown, Mack	RB	Waived	September 3
Brown, Mack	RB	Signed to Practice Squad	September 4
Kelley, Robert	RB	Signed as College Free Agent	May 6
Kerridge, Joe	FB	Signed as College Free Agent	May 6
Kerridge, Joe	FB	Waived	September 3
Kerridge, Joe	FB	Signed to Practice Squad	September 4
Kerridge, Joe	FB	Released from Practice Squad	September 5
Marshall, Keith	RB	Draft Choice (Round 7, No. 242 Overall)	April 30
Marshall, Keith	RB	Signed Contract	May 9
Marshall, Keith	RB	Placed on Reserve/Injured List	August 30
Redd Jr., Silas	RB	Suspended	April 12
Thompson, Chris	RB	Re-signed	March 17
Young, Kelsey	RB	Signed as College Free Agent	May 16
Young, Kelsey	RB	Waived	August 27
		WIDE RECEIVERS	
Byrd, LaRon	WR	Signed Reserve/Future Contract	January 11
Byrd, LaRon	WR	Released	May 2
Diggs, Reggie	WR	Signed as College Free Agent	May 6
Diggs, Reggie	WR	Placed on Active/Physically Unable to Perform List	July 28
Diggs, Reggie	WR	Activated from Active/Physically Unable to Perform List	August 2
Diggs, Reggie	WR	Waived with Injured Designation	August 30
Doctson, Josh	WR	Draft Choice (Round 1, No. 22 Overall)	April 28
Doctson, Josh	WR	Signed Contract	May 9
Doctson, Josh	WR	Placed on Active/Physically Unable to Perform List	July 28
Doctson, Josh	WR	Activated from Active/Physically Unable to Perform List	September 3
Doctson, Josh	WR	Placed on Reserve/Injured List	October 21
Harris, Maurice	WR	Signed as College Free Agent	May 6
Harris, Maurice	WR	Waived	September 3
Harris, Maurice	WR	Signed to Practice Squad	September 4
Harris, Maurice	WR	Signed to Active Roster from Practice Squad	October 21
Roberts, Andre	WR	Released	May 17
Showers, Valdez	WR	Signed as College Free Agent	May 6
Showers, Valdez	WR	Waived	August 27
Stewart, Dez	WR	Signed as Free Agent	July 18
Stewart, Dez	WR	Waived	August 27
Thompson, Kendal	WR	Signed as College Free Agent	July 27 Soutombor 2
Thompson, Kendal	WR	Waived	September 3

NAME	POS	TRANSACTION	DATE
Thompson, Kendal	WR	Signed to Practice Squad	September 4
Thorpe, T.J.	WR WR	Signed to Fractice Squad Signed as College Free Agent	July 27
Thorpe, T.J.	WR	Waived	September 3
Turner, Jarvis	WR	Signed as College Free Agent	June 2
Turner, Jarvis	WR	Waived	
Turner, Jarvis	WK	TIGHT ENDS	August 27
Corrier Derek	тр		July 29
Carrier, Derek Carrier, Derek	TE	Placed on Active/Physically Unable to Perform List	July 28
	TE	Placed on Reserve/Physically Unable to Perform List	August 30
Cooper, Michael	TE	Signed as College Free Agent Waived	May 6 June 8
Cooper, Michael Davis, Vernon	TE		March 31
	TE	Signed as Unresricted Free Agent Waived	
Jensen, Marcel	TE		September 3 March 11
Paulsen, Logan	TE TE	Re-signed Released	
Paulsen, Logan			September 3
Reed, Jordan	TE	Signed Contract Extension Signed to Practice Squad	May 5 Sontombor 5
Saxton, Wes	TE	OFFENSIVE LINE	September 5
Bond, Al	Т		Mov 16
Bond, Al	T T	Signed as Free Agent Waived	May 16 August 27
Booth, Cody Booth, Cody	OL T	Signed as Free Agent Waived	April 18
Bowen, Kevin	T T		August 27
	T T	Signed as College Free Agent Waived with Injured Designation	May 6
Bowen, Kevin			August 18
Cofield, Takoby	T T	Signed Reserve/Future Contract Waived	January 11 September 3
Cofield, Takoby			September 3
Compton, Will de la Puente, Brian	LB C	Re-signed Waived	April 18
Gore, Joe	T T		January 5
Gore, Joe	T T	Signed as College Free Agent Waived	May 6
Jackson, Dominick			May 12 May 6
Jackson, Dominick	G G	Signed as College Free Agent Waived	•
			May 16 May 16
Kasitati, Nila Kasitati, Nila	G G	Signed as College Free Agent Waived	May 16 September 3
Kasitati, Nila Kasitati, Nila	G		-
Kasitati, Nila Kasitati, Nila	G	Signed to Practice Squad Released from Practice Squad	September 4 September 13
Kashati, Mia Lauvao, Shawn	G	Placed on Active/Physically Unable to Perform List	July 28
Lauvao, Shawn Lauvao, Shawn	G	Activated from Active/Physically Unable to Perform List	-
Lauvao, Snawn LeRibeus, Josh		Re-signed	August 1 March 16
	OL OL	Released	
LeRibeus, Josh Lichtensteiger, Kory	OL C		September 3 January 5
Lichtensteiger, Kory	C C	Activated from Reserve/Injured (Designated for Return) Placed on Reserve/Injured List	-
• •			September 27
Painter, Vinston	OL OL	Claimed Off Waivers (Miami)	August 29
Painter, Vinston	OL OL	Waived Signed to Practice Squad	September 3
Painter, Vinston	OL OL	Signed to Practice Squad	September 4
Painter, Vinston	OL OL	Signed to Active Roster from Practice Squad	September 27
Patrick, Ronald	OL	Signed to Practice Squad	September 21

NAME	POS	TRANSACTION	DATE
Reiter, Austin	С	Signed Reserve/Future Contract	January 11
leiter, Austin	С	Waived	September 13
Reiter, Austin	С	Signed to Practice Squad	September 15
Reiter, Austin	С	Signed to Cleveland's Active Roster from Practice Squad	September 20
Stork, Bryan	С	Acquired via Trade from New England	August 24
Stork, Bryan	С	Failed Physical; Trade Rescinded	August 29
Sullivan, John	С	Signed as Free Agent	September 27
Villiams, Isaiah	Т	Signed as College Free Agent	August 3
Villiams, Isaiah	Т	Waived	September 3
Villiams, Isaiah	Т	Signed to Practice Squad	September 4
		DEFENSIVE LINE	
ilukidi, Christo	DL	Signed Reserve/Future Contract	January 4
Bilukidi, Christo	DL	Released	May 2
Crawford, Corey	DL	Signed Reserve/Future Contract	January 12
Crawford, Corey	DE	Waived	September 3
Francis, A.J.	DL	Signed to Practice Squad	October 12
Golston, Kedric	DE	Re-signed	March 9
Golston, Kedric	NT	Placed on Reserve/Injured List	September 19
Hatcher, Jason	DE	Released	March 7
lood, Ziggy	DL	Signed Reserve/Future Contract	February 3
oannidis, Matt	DE	Draft Choice (Round 5, No. 152 Overall)	April 30
oannidis, Matt	DE	Signed Contract	May 9
oannidis, Matt	DE	Waived	September 3
oannidis, Matt	DE	Signed to Practice Squad	September 4
oannidis, Matt	DE	Signed to Active Roster from Practice Squad	September 19
enkins, Cullen	DL	Signed as Unresricted Free Agent	August 29
enkins, Cullen	DL	Released	September 3
enkins, Cullen	DL	Signed as Free Agent	September 14
ohnson, Anthony	DL	Signed Reserve/Future Contract	January 11
ohnson, Anthony	DL	Waived	May 2
ohnson, Kamal	DL	Signed to Practice Squad	January 1
ohnson, Kamal	DL	Signed Reserve/Future Contract	January 12
ohnson, Kamal	DL	Waived	May 2
anier II, Anthony	DE	Signed as College Free Agent	May 6
Abu, Joey	DL	Signed to Practice Squad	October 11
Nix III, Louis	DL	Signed to Practice Squad	September 5
Nix III, Louis	DL	Released from Practice Squad	September 19
Paea, Stephen	DE	Released	August 30
Powe, Jerrell	DL	Signed Reserve/Future Contract	January 4
Powe, Jerrell	NT	Released	September 3
Reyes, Kendall	DE	Signed as Unresricted Free Agent	March 11
Reyes, Kendall	DE	Released	October 5
Richardson, Bobby	DL	Signed to Practice Squad	September 19
Richardson, Bobby	DL	Released from Practice Squad	October 19
•		LINEBACKERS	
Bishop, Desmond	LB	Signed Reserve/Future Contract	January 4
-			-

NAME	POS	TRANSACTION	DATE
Bishop, Desmond	LB	Released	May 2
Daniels, Steven	LB	Draft Choice (Round 7, No. 232 Overall)	April 30
Daniels, Steven	LB	Signed Contract	May 9
Daniels, Steven	LB	Waived with Injured Designation	August 8
Davis, Shiro	LB	Signed as College Free Agent	May 6
Davis, Shiro	LB	Waived	August 27
Ederaine, Ejiro	LB	Signed as College Free Agent	May 6
Ederaine, Ejiro	LB	Waived	August 27
Fanaika, Jason	LB	Signed to Practice Squad	September 19
Fanaika, Jason	LB	Released from Practice Squad	October 11
Fields, Carlos	LB	Waived	September 3
Fields, Carlos	LB	Signed to Practice Squad	October 19
Foster, Mason	LB	Re-signed	March 9
Hayward, Adam	LB	Released	July 21
Herrera, Amarlo	LB	Signed to Practice Squad	September 19
Herrera, Amarlo	LB	Released from Practice Squad	September 27
Galette, Junior	LB	Re-signed	March 16
Galette, Junior	LB	Placed on Reserve/Non-Football Injury List	July 28
Garvin, Terence	LB	Signed as Free Agent	March 18
Gayle, James	LB	Waived	June 1
leffcoat, Jackson	LB	Waived	April 14
lefferson, Willie	LB	Signed Reserve/Future Contract	January 14
efferson, Willie	LB	Waived	August 27
Mathews, Derrick	LB	Released from Practice Squad	January 5
Mathews, Derrick	LB	Signed Reserve/Future Contract	January 12
Mathews, Derrick	LB	Waived	May 2
Northrup, Reggie	LB	Signed as College Free Agent	May 9
Northrup, Reggie	LB	Waived	May 16
Riley Jr., Perry	LB	Placed on Active/Physically Unable to Perform List	July 28
Riley Jr., Perry	LB	Activated from Active/Physically Unable to Perform List	July 29
Riley Jr., Perry	LB	Released	August 30
Trail, Lynden	LB	Signed Reserve/Future Contract	January 11
Гrail, Lynden	LB	Waived	September 3
Гrail, Lynden	LB	Signed to Practice Squad	September 4
Гrail, Lynden	LB	Released from Practice Squad	September 19
Wakefield, Mike	LB	Signed as College Free Agent	May 16
Wakefield, Mike	LB	Waived	September 3
		DEFENSIVE BACKS	
Blackmon, Will	CB	Re-signed	March 15
Bruton Jr., David	CB	Signed as Unresricted Free Agent	March 15
Bruton Jr., David	S	Placed on Reserve/Injured List	October 5
Carrington, Lloyd	CB	Signed as College Free Agent	May 9
Carrington, Lloyd	CB	Waived	September 3
Carrington, Lloyd	CB	Signed to Practice Squad	September 28
Carrington, Lloyd	CB	Released from Practice Squad	October 3
Carter, Tevin	S	Signed as College Free Agent	May 6

NAME	POS	TRANSACTION	DATE
Carter, Tevin	S	Waived	May 9
Cooper, Mariel	DB	Signed as College Free Agent	May 17
Cooper, Mariel	CB	Waived with Injury Settlement	September 3
Cravens, Su'a	S	Draft Choice (Round 2, No. 53 Overall)	April 29
Cravens, Su'a	S	Signed Contract	May 9
Culliver, Chris	CB	Released	May 2
Daniel, Robertson	CB	Signed to Practice Squad	October 3
Daniel, Robertson	CB	Released from Practice Squad	October 11
Evans, Josh	S	Signed as Free Agent	October 5
Fuller, Kendall	DB	Draft Choice (Round 3, No. 84 Overall)	April 29
Fuller, Kendall	CB	Signed Contract	June 2
Goldson, Dashon	S	Released	March 7
Hall, DeAngelo	S	Placed on Reserve/Injured List	September 27
Harris, Jeremy	CB	Waived	August 27
Ihenacho, Duke	S	Re-signed	March 9
Jarrett, Kyshoen	DB	Placed on Reserve/Injured List	January 5
Jarrett, Kyshoen	DB	Waived (Failed Physical)	July 25
Johnson, Jeron	S	Released	March 7
Louis-Jean, Al	CB	Signed to Practice Squad	January 5
Louis-Jean, Al	CB	Signed Reserve/Future Contract	January 11
Louis-Jean, Al	CB	Waived	May 2
Matias-Smith, Geno	S	Signed as College Free Agent	May 6
Matias-Smith, Geno	S	Waived	September 3
Norman, Josh	CB	Signed as Unresricted Free Agent	April 22
Smith, Tye	CB	Signed to Practice Squad	September 27
Toler, Greg	CB	Signed as Unresricted Free Agent	April 13
Whitner Sr., Donte	S	Signed as Free Agent	October 5
Williams, Cary	CB	Signed as Free Agent	January 5
		SPECIALISTS	ž
Way, Tress	Р	Signed Contract Extension	March 12
		COACHES	
Carberry, Kevin	OL	Named as Assistant Offensive Line Coach	February 17
Manusky, Greg	OLB	Named as Outside Linebackers Coach	January 22
Waldron, Shane	QC	Named as Offensive Quality Control	February 17
	-	- •	•

2016 STATISTICS

							1	-	-	
WON 4, LOST 3		tes sell			* RUSHING	No			Long	TD
09/12 L 16-38	Pittsbu	rgh		79,124		99	460	4.6	57	3
09/18 L 23-27	Dallas		* 8	30,612	C. Thompson	38	193	5.1	20	1
09/25 W 29-27	at New 1	York Gia:	nts *7	78,368	Kelley	17	103	6.1	45	0
10/02 W 31-20	Clevela	nd	*7	16,249	Cousins	12	49	4.1	19t	1
10/09 W 16-10	at Balt				Crowder	1	- 9	-9.0	-9	0
10/16 W 27-20	Philade			78,934		167	796	4.8	57	5
		-								9
10/23 L 17-20	at Detr		^ 6	50,461	OPPONENTS	168	838	5.0	35	
10/30	at Cinc	innati			* RECEIVING	No	. Yds	Avg	Long	TD
11/13	Minneso	ta			Reed	33	316	9.6	26	2
11/20	Green Ba	av			Crowder	31	391	12.6	55t	3
11/24	at Dalla				Garcon	30	329	11.0	23	1
12/04	at Ariz	ona			D. Jackson	27	368	13.6	44t	1
12/11		adelphia			C. Thompson	22	184	8.4	38	1
		1			-					
12/19	Carolin				Davis	18	223	12.4	37	1
12/24	at Chica				Jones	8	73	9.1	16	0
01/01	New Yor	k Giants			Doctson	2	66	33.0	57	0
		WAS	OE	PP	Paul	2	27	13.5	16	0
TOTAL FIRST DOWN	5	156	15	50	Grant	2	10	5.0	5	0
Rushing		48	4	18	Dunbar	1	31	31.0	31	0
Passing		92		39	Ross	1	8	8.0	8	0
-							1			•
Penalty	/	16		_3	Kelley	1		1.0	1t	1
3rd Down: Made	/Att .	38/86	37/8		TEAM	178	2027	11.4	57	10
3rd Down Pct.		44.2	4	14.6	OPPONENTS	161	1820	11.3	54	7
4th Down: Made	/Att	2/6	4 /	7	* INTERCEPTIONS	No.	Yds	Avg	Long	TD
4th Down Pct.		33.3		57.1	Breeland	1	26	26.0	26	0
POSSESSION AVG.		31:01	28:5		Cravens	1	2	2.0	2	Ō
TOTAL NET YARDS		2740	254		Norman	1	1	1.0	1	0
									-	•
Avg. Per Game		391.4		53.3	Dunbar	1	0	0.0	0	0
Total Plays		443	43		TEAM	4	29	7.3	26	0
Avg. Per Play		6.2		5.9	OPPONENTS	6	105	17.5	64t	1
NET YARDS RUSHING	3	796	83	38	* PUNTING	No. Yds 2	Avg N	et TB	In Lo	JВ
Avg. Per Game		113.7	11	9.7	Way	20 889 44	1.5 36	.9 4	8 61	0
Total Rushes		167	16	58	TEAM	20 889 44				0
NET YARDS PASSING	2	1944	170		OPPONENTS	26 1246 4			7 68	
	3									
Avg. Per Game		277.7		13.6	* PUNT RETURNS	Ret F		-	Long	TD
Sacked/Yards Lo	ost i	10/83	19/11	.5	Crowder		1 207			: 1
Gross Yards		2027	182	20	Blackmon	1 1	L 16	16.0) 16	0
N++ /Commlot-	ns 26	6/178	243/16	51	Dunbar	1 () 0	0.0) ()	0
Att./Completion									0.5.	: 1
-		66.9	E	ან.პ	TEAM	12 5	5 223	18.6) 85t	
Completion Pct	•	66.9	6	56.3 4	TEAM					
Completion Pct Had Intercepted	d	6		4	OPPONENTS	8 2	2 72	9.0) 18	0
Completion Pct Had Intercepted PUNTS/AVERAGE	• d	6 20/44.4	26/4	4 17.9	OPPONENTS * KICKOFF RETURNS	8 2 No.	2 72 Yds	9.0 Avg I) 18 Long	0 TD
Completion Pct Had Intercepted PUNTS/AVERAGE NET PUNTING AVG.	d	6 20/44.4 20/36.9	26/4 26/3	4 17.9 37.8	OPPONENTS * KICKOFF RETURNS C. Thompson	8 2 No. 5	2 72 Yds 113	9.0 Avg I 22.6) 18 Long 28	0 TD 0
Completion Pct Had Intercepted PUNTS/AVERAGE NET PUNTING AVG. PENALTIES/YARDS	d 5	6 20/44.4 20/36.9 1/392	26/4 26/3 54/55	4 17.9 37.8 58	OPPONENTS * KICKOFF RETURNS C. Thompson Blackmon	8 2 No. 5 3	2 72 Yds 113 92	9.0 Avg I 22.6 30.7) 18 Long 28 45	0 TD 0
Completion Pct Had Intercepted PUNTS/AVERAGE NET PUNTING AVG.	d 5	6 20/44.4 20/36.9	26/4 26/3	4 17.9 37.8 58	OPPONENTS * KICKOFF RETURNS C. Thompson	8 2 No. 5	2 72 Yds 113 92	9.0 Avg I 22.6) 18 Long 28	0 TD 0
Completion Pct Had Intercepted PUNTS/AVERAGE NET PUNTING AVG. PENALTIES/YARDS	d 5	6 20/44.4 20/36.9 1/392	26/4 26/3 54/55 12/	4 17.9 37.8 58	OPPONENTS * KICKOFF RETURNS C. Thompson Blackmon	8 2 No. 5 3	2 72 Yds 113 92 14	9.0 Avg I 22.6 30.7) 18 Long 28 45	0 TD 0
Completion Pct Had Intercepted PUNTS/AVERAGE NET PUNTING AVG. PENALTIES/YARDS FUMBLES/BALL LOS	d 5	6 20/44.4 20/36.9 1/392 10/4	26/4 26/3 54/55 12/	4 17.9 37.8 58 75	OPPONENTS * KICKOFF RETURNS C. Thompson Blackmon Paul	8 2 No. 5 3 1	2 72 Yds 113 92 14 219	9.0 Avg 1 22.6 30.7 14.0) 18 Long 28 45 14	0 TD 0 0
Completion Pct Had Intercepted PUNTS/AVERAGE NET PUNTING AVG. PENALTIES/YARDS FUMBLES/BALL LOSS TOUCHDOWNS Rushing	d 5	6 20/44.4 20/36.9 1/392 10/4 16 5	26/4 26/3 54/55 12/	4 17.9 37.8 58 75 .8 9	OPPONENTS * KICKOFF RETURNS C. Thompson Blackmon Paul TEAM OPPONENTS	8 2 No. 5 3 1 9 8	2 72 Yds 113 92 14 219 232	9.0 Avg I 22.6 30.7 14.0 24.3 29.0	18 Long 28 45 14 45 86t	0 TD 0 0 0 1
Completion Pct Had Intercepted PUNTS/AVERAGE NET PUNTING AVG. PENALTIES/YARDS FUMBLES/BALL LOSS TOUCHDOWNS Rushing Passing	d 5	6 20/44.4 20/36.9 1/392 10/4 16 5 10	26/4 26/3 54/55 12/	4 17.9 37.8 58 75 .8 9 7	OPPONENTS * KICKOFF RETURNS C. Thompson Blackmon Paul TEAM OPPONENTS * FIELD GOALS	8 2 No. 5 3 1 9 8 1-19 20	Yds 113 92 14 219 232 -29 30	9.0 Avg I 22.6 30.7 14.0 24.3 29.0 -39 40) 18 Long 28 45 14 45 86t D-49 5	0 TD 0 0 0 0 1 50+
Completion Pct Had Intercepter PUNTS/AVERAGE NET PUNTING AVG. PENALTIES/YARDS FUMBLES/BALL LOSS TOUCHDOWNS Rushing Passing Returns	d 5 r	6 20/44.4 20/36.9 1/392 10/4 16 5 10 1	26/4 26/3 54/55 12/ 1	4 17.9 37.8 58 75 -8 9 7 2	OPPONENTS * KICKOFF RETURNS C. Thompson Blackmon Paul TEAM OPPONENTS * FIELD GOALS Hopkins	8 2 No. 5 3 1 9 8 1-19 20 0/ 0 4/	2 72 Yds 113 92 14 219 232 -29 30 (4 7	9.0 Avg I 22.6 30.7 14.0 24.3 29.0 -39 40 / 7 4) 18 Long 28 45 14 45 86t D-49 5 1/5 1	0 TD 0 0 0 1 50+
Completion Pct Had Intercepted PUNTS/AVERAGE NET PUNTING AVG. PENALTIES/YARDS FUMBLES/BALL LOSS TOUCHDOWNS Rushing Passing	d r 5 7 DS Q1	6 20/44.4 20/36.9 1/392 10/4 16 5 10 1 1 Q2 Q3	26/4 26/3 54/55 12/ 1	4 17.9 37.8 58 7 2 DT PTS	OPPONENTS * KICKOFF RETURNS C. Thompson Blackmon Paul TEAM OPPONENTS * FIELD GOALS Hopkins TEAM	8 2 No. 5 3 1 9 8 1-19 20 0/ 0 4 0/ 0 4	2 72 Yds 113 92 14 219 232 -29 30 (4 7 (4 7	9.0 Avg I 22.6 30.7 14.0 24.3 29.0 -39 40 / 7 4 / 7 4) 18 28 45 14 45 86t 0-49 5 1/5 1 4/5 1 4/5 1 4/5 1 5 1 1 1 1 5 1 1 1 1 1 1 1 1 1 1 1 1 1	0 TD 0 0 0 1 50+ 1/2 1/2
Completion Pct Had Intercepter PUNTS/AVERAGE NET PUNTING AVG. PENALTIES/YARDS FUMBLES/BALL LOSS TOUCHDOWNS Rushing Passing Returns	d 5 r	6 20/44.4 20/36.9 1/392 10/4 16 5 10 1	26/4 26/3 54/55 12/ 1	4 17.9 37.8 58 9 7 2 DT PTS 0 159	OPPONENTS	8 2 No. 5 3 1 9 8 1-19 20 0/ 0 4 0/ 0 4 0/ 0 4	Yds 113 92 14 219 232 -29 4 7 4 7 4	9.0 Avg I 22.6 30.7 14.0 24.3 29.0 -39 40 / 7 4 / 7 4 / 4 3) 18 28 45 14 45 86t 0-49 5 1/ 5 1 4/ 5 1 8/ 4 1	0 TD 0 0 0 1 50+ 1/2 1/2 1/2
Completion Pct Had Intercepted PUNTS/AVERAGE NET PUNTING AVG. PENALTIES/YARDS FUMBLES/BALL LOSS TOUCHDOWNS Rushing Passing Returns * SCORE BY PERIOD	d r 5 7 DS Q1	6 20/44.4 20/36.9 1/392 10/4 16 5 10 1 Q2 Q3 40 36	26/4 26/3 54/55 12/ 1	4 17.9 37.8 58 9 7 2 DT PTS 0 159	OPPONENTS * KICKOFF RETURNS C. Thompson Blackmon Paul TEAM OPPONENTS * FIELD GOALS Hopkins TEAM	8 2 No. 5 3 1 9 8 1-19 20 0/ 0 4 0/ 0 4 0/ 0 4	Yds 113 92 14 219 232 -29 4 7 4 7 4	9.0 Avg I 22.6 30.7 14.0 24.3 29.0 -39 40 / 7 4 / 7 4 / 4 3) 18 28 45 14 45 86t 0-49 5 1/ 5 1 4/ 5 1 8/ 4 1	0 TD 0 0 0 1 50+ 1/2 1/2 1/2
Completion Pct Had Intercepter PUNTS/AVERAGE NET PUNTING AVG. PENALTIES/YARDS FUMBLES/BALL LOSS TOUCHDOWNS Rushing Passing Returns * SCORE BY PERIOD TEAM OPPONENTS	d 5 F DS <u>Q1</u> 39 31	6 20/44.4 20/36.9 1/392 10/4 16 5 10 1 Q2 Q3 40 36	26/4 26/3 54/55 12/ 1 1 Q4 Q	4 17.9 17.8 18 19 15 15 15 15 15 15 15 15 15 15	OPPONENTS	8 2 No. 5 3 1 9 8 1-19 20 0/ 0 4 0/ 0 4 0/ 0 4 0/ 0 4 0/ 0 4 0/ 0 4	2 72 Yds 113 113 92 14 219 232 -29 30 (4 7) 7 (4 7) 7 (4 7) 7 (4 7) 7 (4 7) 7	9.0 Avg I 22.6 30.7 14.0 24.3 29.0 -39 40 / 7 4 / 7 4 / 4 3) (49G,) 18 28 45 14 45 86t 0-49 5 4/5 14 5 14 5 14 33G,4	0 TD 0 0 0 1 50+ 1/2 1/2 1/2
Completion Pct Had Intercepted PUNTS/AVERAGE NET PUNTING AVG. PENALTIES/YARDS FUMBLES/BALL LOSS TOUCHDOWNS Rushing Passing Returns * SCORE BY PERIOD TEAM OPPONENTS * SCORING TEAM	d 5 F <u>DS Q1</u> 39 31 D-Ru-Pa-	6 20/44.4 20/36.9 1/392 10/4 16 5 10 1 Q2 Q3 40 36 61 30 Rt K-PAT	26/4 26/3 54/55 12/ 1 Q4 44 40 FG	4 17.9 37.8 58 9 7 2 DT PTS 0 159 0 162 S PTS	OPPONENTS * KICKOFF RETURNS C. Thompson Blackmon Paul TEAM OPPONENTS * FIELD GOALS Hopkins TEAM OPPONENTS Hopkins: (31G,40G,3 25G,37G) (49G) (56N,2	8 2 No. 5 3 1 9 8 1-19 20 0/ 0 4 0/ 0 4 0/ 0 4 0/ 0 4 0/ 0 4 0/ 0 4 0/ 0 4 34G) (36G, 29 27G) (32G, 5	2 72 Yds 113 92 14 219 232 -29 30 (4 7 / 4 7 / 4 7 06,226 00) (45	9.0 Avg I 22.6 30.7 14.0 24.3 29.0 - 39 40 / 7 4 / 7 4 / 4 3) (49G, N, 38G)) 18 28 45 14 45 86t 0-49 5 14/5 33G, 4 0	0 TD 0 0 0 1 50+ 1/2 1/2 1/2 1/2
Completion Pct Had Intercepted PUNTS/AVERAGE NET PUNTING AVG. PENALTIES/YARDS FUMBLES/BALL LOSS TOUCHDOWNS Rushing Passing Returns * SCORE BY PERIOD TEAM OPPONENTS * SCORING TH Hopkins	d F DS Q1 39 31 D-Ru-Pa-2 0 0 0	6 20/44.4 20/36.9 1/392 10/4 16 5 10 1 Q2 Q3 40 36 61 30 Rt K-PAT 0 15/16	26/4 26/3 54/55 12/ 1 Q4 44 40 FG	4 17.9 37.8 38. 58. 9 72. DT PTS 0 159 0 162 S PTS 0 63	OPPONENTS * KICKOFF RETURNS C. Thompson Blackmon Paul TEAM OPPONENTS * FIELD GOALS Hopkins TEAM OPPONENTS Hopkins: (31G,40G,3 25G,37G) (49G) (56N,2 OPP: (46G) (22G,31G)	8 2 No. 5 3 1 9 8 1-19 20 0/ 0 4 0/ 0 4 0/ 0 4 0/ 0 4 0/ 0 4 0/ 0 4 0/ 0 4 34G) (36G, 29 27G) (32G, 5	2 72 Yds 113 92 14 219 232 -29 30 (4 7 / 4 7 / 4 7 06,226 00) (45	9.0 Avg I 22.6 30.7 14.0 24.3 29.0 - 39 40 / 7 4 / 7 4 / 4 3) (49G, N, 38G)) 18 28 45 14 45 86t 0-49 5 14/5 33G, 4 0	0 TD 0 0 0 1 50+ 1/2 1/2 1/2 1/2
Completion Pct Had Intercepted PUNTS/AVERAGE NET PUNTING AVG. PENALTIES/YARDS FUMBLES/BALL LOS TOUCHDOWNS Rushing Passing Returns * SCORE BY PERIO TEAM OPPONENTS * SCORING TE Hopkins Crowder	d 5 r DS Q1 39 31 D-Ru-Pa -1 0 0 0 4 0 3	6 20/44.4 20/36.9 1/392 10/4 16 5 10 1 Q2 Q3 40 36 61 30 Rt K-PAT 0 15/16	26/4 26/3 54/55 12/ 1 Q4 44 40 FG	4 17.9 17.8 18.8 15.8 9 7 2 DT PTS 0 159 0 162 S PTS 0 63 0 24	OPPONENTS * KICKOFF RETURNS C. Thompson Blackmon Paul TEAM OPPONENTS * FIELD GOALS Hopkins TEAM OPPONENTS Hopkins: (31G,40G,3 25G,37G) (49G) (56N,2	8 2 No. 5 3 1 9 8 1-19 20 0/ 0 4 0/ 0 4 0/ 0 4 0/ 0 4 0/ 0 4 0/ 0 4 0/ 0 4 34G) (36G, 29 27G) (32G, 5	2 72 Yds 113 92 14 219 232 -29 30 (4 7 / 4 7 / 4 7 06,226 00) (45	9.0 Avg I 22.6 30.7 14.0 24.3 29.0 - 39 40 / 7 4 / 7 4 / 4 3) (49G, N, 38G)) 18 28 45 14 45 86t 0-49 5 14/5 33G, 4 0	0 TD 0 0 0 1 50+ 1/2 1/2 1/2 1/2
Completion Pct Had Intercepted PUNTS/AVERAGE NET PUNTING AVG. PENALTIES/YARDS FUMBLES/BALL LOS TOUCHDOWNS Rushing Passing Returns * SCORE BY PERIO TEAM OPPONENTS * SCORING TI Hopkins Crowder Jones	d T DS Q1 39 31 D-Ru-Pa- 0 0 4 0 3 3 3 0	$ \begin{array}{c} 6\\ 20/44.4\\ 20/36.9\\ 1/392\\ 10/4\\ 16\\ 5\\ 10\\ 1\\ \hline 0 \\ \hline \hline \hline 0 \\ \hline \hline 0 \\ \hline \hline \hline 0 \\ \hline \hline \hline \hline 0 \\ \hline \hline \hline \hline 0 \\ \hline \hline$	26/4 26/3 54/55 12/ 1 Q4 44 40 FG	4 17.9 17.8 18.8 19.5 15.9 0 15.9 0 16.2 S PTS 0 6.3 0 24 0 18	OPPONENTS * KICKOFF RETURNS C. Thompson Blackmon Paul TEAM OPPONENTS * FIELD GOALS Hopkins TEAM OPPONENTS Hopkins: (31G,40G,3 25G,37G) (49G) (56N,2 OPP: (46G) (22G,31G)	8 2 No. 5 3 1 9 8 1-19 20 0/ 0 4 0/ 0 4 0/ 0 4 0/ 0 4 0/ 0 4 0/ 0 4 0/ 0 4 34G) (36G, 29 27G) (32G, 5	2 72 Yds 113 92 14 219 232 -29 30 (4 7 / 4 7 / 4 7 06,226 00) (45	9.0 Avg I 22.6 30.7 14.0 24.3 29.0 - 39 40 / 7 4 / 7 4 / 4 3) (49G, N, 38G)) 18 28 45 14 45 86t 0-49 5 14/5 33G, 4 0	0 TD 0 0 0 1 50+ 1/2 1/2 1/2 1/2
Completion Pct Had Intercepted PUNTS/AVERAGE NET PUNTING AVG. PENALTIES/YARDS FUMBLES/BALL LOSS TOUCHDOWNS Rushing Passing Returns * SCORE BY PERIO TEAM OPPONENTS * SCORING TH Hopkins Crowder Jones Reed	d 5 r DS Q1 39 31 D-Ru-Pa- 0 0 4 0 3 3 3 0 2 0 2	6 20/44.4 20/36.9 1/392 10/4 16 5 10 1 Q2 Q3 40 36 61 30 Rt K-PAT 0 15/16 1 0	26/4 26/3 54/55 12/ 1 Q4 44 40 FG	4 17.9 37.8 58 58 59 7 2 DT PTS 0 159 0 162 S PTS 0 24 0 63 0 244 0 18 0 12	OPPONENTS * KICKOFF RETURNS C. Thompson Blackmon Paul TEAM OPPONENTS * FIELD GOALS Hopkins TEAM OPPONENTS Hopkins: (31G,40G,3 25G,37G) (49G) (56N,2 OPP: (46G) (22G,31G)	8 2 No. 5 3 1 9 8 1-19 20 0/ 0 4 0/ 0 4 0/ 0 4 0/ 0 4 0/ 0 4 0/ 0 4 0/ 0 4 34G) (36G, 29 27G) (32G, 5	2 72 Yds 113 92 14 219 232 -29 30 (4 7 / 4 7 / 4 7 06,226 00) (45	9.0 Avg I 22.6 30.7 14.0 24.3 29.0 - 39 40 / 7 4 / 7 4 / 4 3) (49G, N, 38G)) 18 28 45 14 45 86t 0-49 5 14/5 33G, 4 0	0 TD 0 0 0 1 50+ 1/2 1/2 1/2 1/2
Completion Pct Had Intercepted PUNTS/AVERAGE NET PUNTING AVG. PENALTIES/YARDS FUMBLES/BALL LOSS TOUCHDOWNS Rushing Passing Returns * SCORE BY PERIOD TEAM OPPONENTS * SCORING TI Hopkins Crowder Jones Reed C. Thompson	DS Q1 39 31 D-Ru-Pa- 0 0 0 4 0 3 3 3 0 2 0 2 2 1 1	6 20/44.4 20/36.9 1/392 10/4 16 5 10 1 Q2 Q3 40 36 61 30 Rt K-PAT 0 15/16 1 0 0	26/4 26/3 54/55 12/ 1 Q4 44 40 FG	4 17.9 17.8 18.8 19.7 2 DT PTS 0 159 0 162 S PTS 0 24 0 18 0 12 0 12	OPPONENTS * KICKOFF RETURNS C. Thompson Blackmon Paul TEAM OPPONENTS * FIELD GOALS Hopkins TEAM OPPONENTS Hopkins: (31G,40G,3 25G,37G) (49G) (56N,2 OPP: (46G) (22G,31G)	8 2 No. 5 3 1 9 8 1-19 20 0/ 0 4 0/ 0 4 0/ 0 4 0/ 0 4 0/ 0 4 0/ 0 4 0/ 0 4 34G) (36G, 29 27G) (32G, 5	2 72 Yds 113 92 14 219 232 -29 30 (4 7 / 4 7 / 4 7 06,226 00) (45	9.0 Avg I 22.6 30.7 14.0 24.3 29.0 - 39 40 / 7 4 / 7 4 / 4 3) (49G, N, 38G)) 18 28 45 14 45 86t 0-49 5 14/5 33G, 4 0	0 TD 0 0 0 1 50+ 1/2 1/2 1/2 1/2
Completion Pct Had Intercepted PUNTS/AVERAGE NET PUNTING AVG. PENALTIES/YARDS FUMBLES/BALL LOSS TOUCHDOWNS Rushing Passing Returns * SCORE BY PERIOD TEAM OPPONENTS * SCORING TI Hopkins Crowder Jones Reed C. Thompson	d 5 r DS Q1 39 31 D-Ru-Pa- 0 0 4 0 3 3 3 0 2 0 2	6 20/44.4 20/36.9 1/392 10/4 16 5 10 1 Q2 Q3 40 36 61 30 Rt K-PAT 0 15/16 1 0	26/4 26/3 54/55 12/ 1 Q4 44 40 FG	4 17.9 37.8 58 58 59 7 2 DT PTS 0 159 0 162 S PTS 0 24 0 63 0 244 0 18 0 12	OPPONENTS * KICKOFF RETURNS C. Thompson Blackmon Paul TEAM OPPONENTS * FIELD GOALS Hopkins TEAM OPPONENTS Hopkins: (31G,40G,3 25G,37G) (49G) (56N,2 OPP: (46G) (22G,31G)	8 2 No. 5 3 1 9 8 1-19 20 0/ 0 4 0/ 0 4 0/ 0 4 0/ 0 4 0/ 0 4 0/ 0 4 0/ 0 4 34G) (36G, 29 27G) (32G, 5	2 72 Yds 113 92 14 219 232 -29 30 (4 7 / 4 7 / 4 7 06,226 00) (45	9.0 Avg I 22.6 30.7 14.0 24.3 29.0 - 39 40 / 7 4 / 7 4 / 4 3) (49G, N, 38G)) 18 28 45 14 45 86t 0-49 5 14/5 33G, 4 0	0 TD 0 0 0 1 50+ 1/2 1/2 1/2 1/2
Completion Pct Had Intercepter PUNTS/AVERAGE NET PUNTING AVG. PENALTIES/YARDS FUMBLES/BALL LOSS TOUCHDOWNS Rushing Passing Returns * SCORE BY PERIOD TEAM OPPONENTS * SCORING TI Hopkins Crowder Jones Reed C. Thompson Cousins	DS Q1 39 31 D-Ru-Pa- 0 0 0 4 0 3 3 3 0 2 0 2 2 1 1	6 20/44.4 20/36.9 1/392 10/4 16 5 10 1 Q2 Q3 40 36 61 30 Rt K-PAT 0 15/16 1 0 0	26/4 26/3 54/55 12/ 1 Q4 44 40 FG	4 17.9 17.8 18.8 19.7 2 DT PTS 0 159 0 162 S PTS 0 24 0 18 0 12 0 12	OPPONENTS * KICKOFF RETURNS C. Thompson Blackmon Paul TEAM OPPONENTS * FIELD GOALS Hopkins TEAM OPPONENTS Hopkins: (31G,40G,3 25G,37G) (49G) (56N,2 OPP: (46G) (22G,31G)	8 2 No. 5 3 1 9 8 1-19 20 0/ 0 4 0/ 0 4 0/ 0 4 0/ 0 4 0/ 0 4 0/ 0 4 0/ 0 4 34G) (36G, 29 27G) (32G, 5	2 72 Yds 113 92 14 219 232 -29 30 (4 7 / 4 7 / 4 7 06,226 00) (45	9.0 Avg I 22.6 30.7 14.0 24.3 29.0 - 39 40 / 7 4 / 7 4 / 4 3) (49G, N, 38G)) 18 28 45 14 45 86t 0-49 5 14/5 33G, 4 0	0 TD 0 0 0 1 50+ 1/2 1/2 1/2 1/2
Completion Pct Had Intercepter PUNTS/AVERAGE NET PUNTING AVG. PENALTIES/YARDS FUMBLES/BALL LOSS TOUCHDOWNS Rushing Passing Returns * SCORE BY PERIOD TEAM OPPONENTS * SCORING T Hopkins Crowder Jones Reed C. Thompson Cousins Davis	DS Q1 39 31 D-Ru-Pa- 0 0 0 4 0 3 3 3 0 2 0 2 2 1 1 1 1 0	6 20/44.4 20/36.9 1/392 10/4 16 5 10 1 Q2 Q3 40 36 61 30 Rt K-PAT 0 15/16 1 0 0 0	26/4 26/3 54/55 12/ 1 Q4 44 40 FG	4 17.9 17.8 18.8 19.7 2 PT PTS 0 159 0 162 S PTS 0 63 0 24 0 12 0 12 0 6	OPPONENTS * KICKOFF RETURNS C. Thompson Blackmon Paul TEAM OPPONENTS * FIELD GOALS Hopkins TEAM OPPONENTS Hopkins: (31G,40G,3 25G,37G) (49G) (56N,2 OPP: (46G) (22G,31G)	8 2 No. 5 3 1 9 8 1-19 20 0/ 0 4 0/ 0 4 0/ 0 4 0/ 0 4 0/ 0 4 0/ 0 4 0/ 0 4 34G) (36G, 29 27G) (32G, 5	2 72 Yds 113 92 14 219 232 -29 30 (4 7 / 4 7 / 4 7 06,226 00) (45	9.0 Avg I 22.6 30.7 14.0 24.3 29.0 - 39 40 / 7 4 / 7 4 / 4 3) (49G, N, 38G)) 18 28 45 14 45 86t 0-49 5 14/5 33G, 4 0	0 TD 0 0 0 1 50+ 1/2 1/2 1/2 1/2
Completion Pct Had Intercepted PUNTS/AVERAGE NET PUNTING AVG. PENALTIES/YARDS FUMBLES/BALL LOSS TOUCHDOWNS Rushing Passing Returns * SCORE BY PERIO TEAM OPPONENTS * SCORING TH Hopkins Crowder Jones Reed C. Thompson Cousins Davis Garcon	DS Q1 39 31 D-Ru-Pa- 0 0 0 4 0 3 3 3 0 2 0 2 2 1 1 1 1 0 1 0 1	6 20/44.4 20/36.9 1/392 10/4 16 5 10 1 Q2 Q3 40 36 61 30 Rt K-PAT 0 15/16 1 0 0 0 0 0 0	26/4 26/3 54/55 12/ 1 Q4 44 40 FG	4 17.9 17.8 18.8 19.7 2 DT PTS 0 159 0 162 S PTS 0 63 0 24 0 18 0 12 0 12 0 0 6 0 6 0 6	OPPONENTS * KICKOFF RETURNS C. Thompson Blackmon Paul TEAM OPPONENTS * FIELD GOALS Hopkins TEAM OPPONENTS Hopkins: (31G,40G,3 25G,37G) (49G) (56N,2 OPP: (46G) (22G,31G)	8 2 No. 5 3 1 9 8 1-19 20 0/ 0 4 0/ 0 4 0/ 0 4 0/ 0 4 0/ 0 4 0/ 0 4 0/ 0 4 34G) (36G, 29 27G) (32G, 5	2 72 Yds 113 92 14 219 232 -29 30 (4 7 / 4 7 / 4 7 06,226 00) (45	9.0 Avg I 22.6 30.7 14.0 24.3 29.0 - 39 40 / 7 4 / 7 4 / 4 3) (49G, N, 38G)) 18 28 45 14 45 86t 0-49 5 14/5 33G, 4 0	0 TD 0 0 0 1 50+ 1/2 1/2 1/2 1/2
Completion Pct Had Intercepter PUNTS/AVERAGE NET PUNTING AVG. PENALTIES/YARDS FUMBLES/BALL LOSS TOUCHDOWNS Rushing Passing Returns * SCORE BY PERIOD TEAM OPPONENTS * SCORING TH Hopkins Crowder Jones Reed C. Thompson Cousins Davis Garcon D. Jackson	DS Q1 39 31 D-Ru-Pa- 0 0 0 4 0 3 3 3 0 2 0 2 2 1 1 1 1 0 1 0 1 1 0 1 1 0 1	6 20/44.4 20/36.9 1/392 10/4 16 5 10 1 Q2 Q3 40 36 61 30 Rt K-PAT 0 15/16 1 0 0 0 0 0 0 0	26/4 26/3 54/55 12/ 1 Q4 44 40 FG	4 17.9 17.8 18.8 9 7 2 DT PTS 0 159 0 162 S PTS 0 63 0 24 0 12 0 12 0 12 0 0 6 0 0 6 0 6 0 6 0 6	OPPONENTS * KICKOFF RETURNS C. Thompson Blackmon Paul TEAM OPPONENTS * FIELD GOALS Hopkins TEAM OPPONENTS Hopkins: (31G,40G,3 25G,37G) (49G) (56N,2 OPP: (46G) (22G,31G)	8 2 No. 5 3 1 9 8 1-19 20 0/ 0 4 0/ 0 4 0/ 0 4 0/ 0 4 0/ 0 4 0/ 0 4 0/ 0 4 34G) (36G, 29 27G) (32G, 5	2 72 Yds 113 92 14 219 232 -29 30 (4 7 / 4 7 / 4 7 06,226 00) (45	9.0 Avg I 22.6 30.7 14.0 24.3 29.0 - 39 40 / 7 4 / 7 4 / 4 3) (49G, N, 38G)) 18 28 45 14 45 86t 0-49 5 14/5 33G, 4 0	0 TD 0 0 0 1 50+ 1/2 1/2 1/2 1/2
Completion Pct Had Intercepted PUNTS/AVERAGE NET PUNTING AVG. PENALTIES/YARDS FUMBLES/BALL LOS TOUCHDOWNS Rushing Passing Returns * SCORE BY PERIO TEAM OPPONENTS * SCORING T Hopkins Crowder Jones Reed C. Thompson Cousins Davis Garcon D. Jackson Kelley		6 20/44.4 20/36.9 1/392 10/4 16 5 10 1 Q2 Q3 40 36 61 30 Rt K-PAT 0 15/16 1 0 0 0 0 0 0 0 0 0 0	26/4 26/3 54/55 12/ 1 44 40 FG 16/18	4 17.9 17.8 18 15 15 15 15 15 15 15 15 15 15	OPPONENTS * KICKOFF RETURNS C. Thompson Blackmon Paul TEAM OPPONENTS * FIELD GOALS Hopkins TEAM OPPONENTS Hopkins: (31G,40G,3 25G,37G) (49G) (56N,2 OPP: (46G) (22G,31G) 28G) (49N,43G,27G)	8 2 No. 5 3 1 9 8 1-19 20 0/ 0 4 0/ 0	2 72 Yds 113 92 14 219 232 -29 30 (4 7 (51G, 4))))))))))))))))))))))))))))))))))))	9.0 Avg I 22.6 30.7 14.0 24.3 29.0 -39 40 / 7 4 / 7 4 / 7 4 / 7 4 / 8) (49G, N, 38G) 5G) (31) 18 200 28 45 14 45 86t 0-49 5 4/5 1 3/4 1 33G,4 .G) (38	0 TD 0 0 0 1 50+ 1/2 1/2 1/2 1/2
Completion Pct Had Intercepted PUNTS/AVERAGE NET PUNTING AVG. PENALTIES/YARDS FUMBLES/BALL LOS TOUCHDOWNS Rushing Passing Returns * SCORE BY PERIO TEAM OPPONENTS * SCORING TI Hopkins Crowder Jones Reed C. Thompson Cousins Davis Garcon D. Jackson Kelley TEAM 1	DS Q1 39 31 D-Ru-Pa-1 0 0 4 0 3 3 3 0 2 0 2 2 1 1 1 1 0 1 0 1 1 0 1 1 1 0	6 20/44.4 20/36.9 1/392 10/4 16 5 10 1 Q2 Q3 40 36 61 30 Rt K-PAT 0 15/16 1 0 0 0 0 0 0 0 0 0 1^15/16	26/4 26/3 54/55 12/ 1 Q4 C 44 40 FG 16/18	4 17.9 37.8 58 58 59 77 20 7 PTS 0 159 0 162 5 PTS 0 24 0 18 0 24 0 12 0 12 0 12 0 12 0 12 0 12 0 5 0 12 0 12 0 5 0 12 0 12 0 12 0 5 0 12 0 15 0 15	OPPONENTS * KICKOFF RETURNS C. Thompson Blackmon Paul TEAM OPPONENTS * FIELD GOALS Hopkins TEAM OPPONENTS Hopkins: (31G,40G,3 25G,37G) (49G) (56N,2 OPP: (46G) (22G,31G)	8 2 No. 5 3 1 9 8 1-19 20 0/ 0 4 0/ 0	2 72 Yds 113 92 14 219 232 -29 30 (4 7 (51G, 4))))))))))))))))))))))))))))))))))))	9.0 Avg I 22.6 30.7 14.0 24.3 29.0 -39 40 / 7 4 / 7 4 / 7 4 / 7 4 / 8) (49G, N, 38G) 5G) (31) 18 200 28 45 14 45 86t 0-49 5 4/5 1 3/4 1 33G,4 .G) (38	0 TD 0 0 0 1 50+ 1/2 1/2 1/2 1/2
Completion Pct Had Intercepted PUNTS/AVERAGE NET PUNTING AVG. PENALTIES/YARDS FUMBLES/BALL LOSS TOUCHDOWNS Rushing Passing Returns * SCORE BY PERION TEAM OPPONENTS * SCORING TI Hopkins Crowder Jones Reed C. Thompson Cousins Davis Garcon D. Jackson Kelley TEAM 1 OPPONENTS	DS Q1 39 31 D-Ru-Pa 30 0 0 4 0 33 3 0 2 2 1 1 1 1 0	6 20/44.4 20/36.9 1/392 10/4 16 5 10 1 Q2 Q3 40 36 61 30 Rt K-PAT 0 15/16 1 0 0 0 0 0 0 0 0 0 0 0 0 0 0 0 0 0 0	26/4 26/3 54/55 12/ 1 Q4 C 44 40 FG 16/18	4 17.9 37.8 58 58 59 77 20 7 PTS 0 159 0 162 5 PTS 0 24 0 18 0 24 0 12 0 12 0 12 0 12 0 12 0 12 0 5 0 12 0 12 0 5 0 12 0 12 0 12 0 5 0 12 0 15 0 15	OPPONENTS * KICKOFF RETURNS C. Thompson Blackmon Paul TEAM OPPONENTS * FIELD GOALS Hopkins TEAM OPPONENTS Hopkins: (31G,40G,3 25G,37G) (49G) (56N,2 OPP: (46G) (22G,31G) 28G) (49N,43G,27G)	8 2 No. 5 3 1 9 8 1-19 20 0/ 0 4 0/ 0	2 72 Yds 113 92 14 219 -29 30 (4 7 (51G, 4))))))))))))))))))))))))))))))))))))	9.0 Avg I 22.6 30.7 14.0 24.3 29.0 -39 40 / 7 4 /) 18 Long 28 45 14 45 86t D-49 5 4/5 1 3/4 1 3/3G,4 (38 	0 TD 0 0 0 1 50+ 1/2 1/2 1/2 1/2
Completion Pct Had Intercepter PUNTS/AVERAGE NET PUNTING AVG. PENALTIES/YARDS FUMBLES/BALL LOSS TOUCHDOWNS Rushing Passing Returns * SCORE BY PERIOD TEAM OPPONENTS * SCORING TI Hopkins Crowder Jones Reed C. Thompson Cousins Davis Garcon D. Jackson Kelley TEAM 1 OPPONENTS 1 2-Pt Conv: TM 0-0	DS Q1 39 31 D-Ru-Pa- 0 0 0 4 0 3 3 3 0 2 0 2 2 1 1 1 0 1 0 0 0 0 0 0 0 0 0 0 0 0 0 0 0 0 0	6 20/44.4 20/36.9 1/392 10/4 16 5 10 1 Q2 Q3 40 36 61 30 Rt K-PAT 0 15/16 1 0 0 0 0 0 0 0 0 0 0 0 0 0 0 0 0 0 0	26/4 26/3 54/55 12/ 1 Q4 C 44 40 FG 16/18	4 17.9 37.8 58 58 59 77 20 7 PTS 0 159 0 162 5 PTS 0 24 0 18 0 24 0 12 0 12 0 12 0 12 0 12 0 12 0 5 0 12 0 12 0 5 0 12 0 12 0 12 0 5 0 12 0 15 0 15	OPPONENTS * KICKOFF RETURNS C. Thompson Blackmon Paul TEAM OPPONENTS * FIELD GOALS Hopkins TEAM OPPONENTS Hopkins: (31G,40G,3 25G,37G) (49G) (56N,2 OPP: (46G) (22G,31G) 28G) (49N,43G,27G) ^J. Crowder 85-yd *W. Smallwood 86-	8 2 No. 5 3 1 9 8 1-19 20 0/ 0 4 0/ 0	2 72 Yds 113 92 14 219 -29 30 7 4 7 7 4 4 96,226 06) (45 (516,4 at BAI vs. Pf	9.0 Avg I 22.6 30.7 14.0 24.3 29.0 -39 40 / 7 4 /) 18 Long 28 45 14 45 86t D-49 5 3/4 1 33G,4 .G) (38 9) /16)	0 TD 0 0 0 1 50+ 1/2 1/2 1/2 1/2
Completion Pct Had Intercepted PUNTS/AVERAGE NET PUNTING AVG. PENALTIES/YARDS FUMBLES/BALL LOSS TOUCHDOWNS Rushing Passing Returns * SCORE BY PERION TEAM OPPONENTS * SCORING TI Hopkins Crowder Jones Reed C. Thompson Cousins Davis Garcon D. Jackson Kelley TEAM 1 OPPONENTS	DS Q1 39 31 D-Ru-Pa- 0 0 0 4 0 3 3 3 0 2 0 2 2 1 1 1 0 1 0 0 0 0 0 0 0 0 0 0 0 0 0 0 0 0 0	6 20/44.4 20/36.9 1/392 10/4 16 5 10 1 Q2 Q3 40 36 61 30 Rt K-PAT 0 15/16 1 0 0 0 0 0 0 0 0 0 0 0 0 0 0 0 0 0 0	26/4 26/3 54/55 12/ 1 Q4 C 44 40 FG 16/18	4 17.9 37.8 58 58 59 77 20 7 PTS 0 159 0 162 5 PTS 0 24 0 18 0 24 0 12 0 12 0 12 0 12 0 12 0 12 0 5 0 12 0 12 0 5 0 12 0 12 0 12 0 5 0 12 0 15 0 15	OPPONENTS * KICKOFF RETURNS C. Thompson Blackmon Paul TEAM OPPONENTS * FIELD GOALS Hopkins TEAM OPPONENTS Hopkins: (31G,40G,3 25G,37G) (49G) (56N,2 OPF: (46G) (22G,31G) 28G) (49N,43G,27G) ^J. Crowder 85-yd	8 2 No. 5 3 1 9 8 1-19 20 0/ 0 4 0/ 0	2 72 Yds 113 92 14 219 -29 30 7 4 7 7 4 4 96,226 06) (45 (516,4 at BAI vs. Pf	9.0 Avg I 22.6 30.7 14.0 24.3 29.0 -39 40 / 7 4 /) 18 Long 28 45 14 45 86t D-49 5 3/4 1 33G,4 .G) (38 9) /16)	0 TD 0 0 0 1 50+ 1/2 1/2 1/2 1/2
Completion Pct Had Intercepter PUNTS/AVERAGE NET PUNTING AVG. PENALTIES/YARDS FUMBLES/BALL LOSS TOUCHDOWNS Rushing Passing Returns * SCORE BY PERIOD TEAM OPPONENTS * SCORING TI Hopkins Crowder Jones Reed C. Thompson Cousins Davis Garcon D. Jackson Kelley TEAM 1 OPPONENTS 1 2-Pt Conv: TM 0-0	d d 5 P DS Q1 39 31 D-Ru-Pa- 0 0 0 4 0 3 3 3 0 2 0 2 2 1 1 1 0 1 1 0 1 1 0 1 1 0 1 1 0 1 1 0 1 6 5 10 8 9 7 0, OPP 0 6, Murphy	6 20/44.4 20/36.9 1/392 10/4 16 5 10 1 Q2 Q3 40 36 61 30 Rt K-PAT 0 15/16 1 0 0 0 0 0 0 0 0 0 0 0 0 0 0 0 0 0 0	26/4 26/3 54/55 12/ 1 1 Q4 C 44 40 FG 16/18 16/18 12/13	4 17.9 17.8 18 19 17 2 17 15 15 15 15 15 15 15 15 15 15	OPPONENTS * KICKOFF RETURNS C. Thompson Blackmon Paul TEAM OPPONENTS * FIELD GOALS Hopkins TEAM OPPONENTS Hopkins: (31G,40G,3 25G,37G) (49G) (56N,2 OPP: (46G) (22G,31G) 28G) (49N,43G,27G) ^J. Crowder 85-yd *W. Smallwood 86-	8 2 No. 5 3 1 9 8 1-19 20 0/ 0 4 0/ 0	2 72 Yds 113 92 14 219 -29 30 7 4 7 7 4 4 96,226 06) (45 (516,4 at BAI vs. Pf	9.0 Avg I 22.6 30.7 14.0 24.3 29.0 -39 40 / 7 4 /) 18 Long 28 45 14 45 86t D-49 5 3/4 1 33G,4 .G) (38 9) /16)	0 TD 0 0 0 1 50+ 1/2 1/2 1/2 1/2
Completion Pct Had Intercepter PUNTS/AVERAGE NET PUNTING AVG. PENALTIES/YARDS FUMBLES/BALL LOSS TOUCHDOWNS Rushing Passing Returns * SCORE BY PERIOD TEAM OPPONENTS * SCORING T Hopkins Crowder Jones Reed C. Thompson Cousins Davis Garcon D. Jackson Kelley TEAM 1 OPPONENTS 1 2-Pt Conv: TM 0-1 SACKS: Kerrigan Jean Francois 1.3	d DS Q1 39 31 D-Ru-Pa- 0 0 0 4 0 3 3 3 0 2 0 2 2 1 1 1 0 1 5 10 8 9 7 0, OPP 0 6, Murphy 5, P. Sm.	6 20/44.4 20/36.9 1/392 10/4 16 5 10 1 Q2 Q3 40 36 61 30 Rt K-PAT 0 15/16 1 0 0 0 0 0 0 0 0 0 0 0 0 0 0 0 1^15/16 2*18/18 -0 Y 6, ith 1.5,	26/4 26/3 54/55 12/ 1 1 Q4 C 44 40 FG 16/18 16/18 12/13 Baker	4 17.9 17.8 18.8 19.7 2 DT PTS 0 159 0 162 S PTS 0 63 0 24 0 12 0 62 0 0 2 0 0 2 1,	OPPONENTS * KICKOFF RETURNS C. Thompson Blackmon Paul TEAM OPPONENTS * FIELD GOALS Hopkins TEAM OPPONENTS Hopkins: (31G,40G,3 25G,37G) (49G) (56N,2 OPP: (46G) (22G,31G) 28G) (49N,43G,27G) ^J. Crowder 85-yd *W. Smallwood 86-	8 2 No. 5 3 1 9 8 1-19 20 0/ 0 4 0/ 0	2 72 Yds 113 92 14 219 -29 30 7 4 7 7 4 4 96,226 06) (45 (516,4 at BAI vs. Pf	9.0 Avg I 22.6 30.7 14.0 24.3 29.0 -39 40 / 7 4 /) 18 Long 28 45 14 45 86t D-49 5 3/4 1 33G,4 .G) (38 9) /16)	0 TD 0 0 0 1 50+ 1/2 1/2 1/2 1/2
Completion Pct Had Intercepted PUNTS/AVERAGE NET PUNTING AVG. PENALTIES/YARDS FUMBLES/BALL LOS TOUCHDOWNS Rushing Passing Returns * SCORE BY PERIO TEAM OPPONENTS * SCORING TI Hopkins Crowder Jones Reed C. Thompson Cousins Davis Garcon D. Jackson Kelley TEAM 1 OPPONENTS 2-Pt Conv: TM 0-0 SACKS: Kerrigan Jean Francois 1.3	d DS Q1 39 31 D-Ru-Pa- 0 0 0 4 0 3 3 3 0 2 0 2 2 1 1 1 0 1 5 10 8 9 7 0, OPP 0 6, Murphy 5, P. Sm.	6 20/44.4 20/36.9 1/392 10/4 16 5 10 1 Q2 Q3 40 36 61 30 Rt K-PAT 0 15/16 1 0 0 0 0 0 0 0 0 0 0 0 0 0 0 0 1^15/16 2*18/18 -0 Y 6, ith 1.5,	26/4 26/3 54/55 12/ 1 1 Q4 C 44 40 FG 16/18 16/18 12/13 Baker	4 17.9 17.8 18.8 19.7 2 DT PTS 0 159 0 162 S PTS 0 63 0 24 0 12 0 62 0 0 2 0 0 2 1,	OPPONENTS * KICKOFF RETURNS C. Thompson Blackmon Paul TEAM OPPONENTS * FIELD GOALS Hopkins TEAM OPPONENTS Hopkins: (31G,40G,3 25G,37G) (49G) (56N,2 OPP: (46G) (22G,31G) 28G) (49N,43G,27G) ^J. Crowder 85-yd *W. Smallwood 86-	8 2 No. 5 3 1 9 8 1-19 20 0/ 0 4 0/ 0	2 72 Yds 113 92 14 219 -29 30 7 4 7 7 4 4 96,226 06) (45 (516,4 at BAI vs. Pf	9.0 Avg I 22.6 30.7 14.0 24.3 29.0 -39 40 / 7 4 /) 18 Long 28 45 14 45 86t D-49 5 3/4 1 33G,4 .G) (38 9) /16)	0 TD 0 0 0 1 50+ 1/2 1/2 1/2 1/2
Completion Pct Had Intercepted PUNTS/AVERAGE NET PUNTING AVG. PENALTIES/YARDS FUMBLES/BALL LOS TOUCHDOWNS Rushing Passing Returns * SCORE BY PERIO TEAM OPPONENTS * SCORING TH Hopkins Crowder Jones Reed C. Thompson Cousins Davis Garcon D. Jackson Kelley TEAM 1 OPPONENTS 1 2-Pt Conv: TM 0-0 SACKS: Kerrigan Jean Francois 1.1 Bruton 1, Hood 1	DS Q1 39 31 D-Ru-Pa- 0 0 4 0 3 3 3 0 2 0 2 2 1 1 1 0 1 5 10 8 9 7 0, OPP 0 6, Murph; 5, P. Sm. Blackmod	6 20/44.4 20/36.9 1/392 10/4 16 5 10 1 Q2 Q3 40 36 61 30 Rt K-PAT 0 15/16 1 0 0 0 0 0 0 0 0 0 0 0 0 0 0 0 0 0 0	26/4 26/3 54/55 12/ 1 1 44 40 FG 16/18 12/13 Baker Garvin	4 17.9 17.8 18.8 19.7 2 DT PTS 0 159 0 162 S PTS 0 63 0 24 0 12 0 62 0 0 2 0 0 2 1,	OPPONENTS * KICKOFF RETURNS C. Thompson Blackmon Paul TEAM OPPONENTS * FIELD GOALS Hopkins TEAM OPPONENTS Hopkins: (31G,40G,3 25G,37G) (49G) (56N,2 OPP: (46G) (22G,31G) 28G) (49N,43G,27G) ^J. Crowder 85-yd *W. Smallwood 86-	8 2 No. 5 3 1 9 8 1-19 20 0/ 0 4 0/ 0	2 72 Yds 113 92 14 219 -29 30 7 4 7 7 4 4 96,226 06) (45 (516,4 at BAI vs. Pf	9.0 Avg I 22.6 30.7 14.0 24.3 29.0 -39 40 / 7 4 /) 18 Long 28 45 14 45 86t D-49 5 3/4 1 33G,4 .G) (38 9) /16)	0 TD 0 0 0 1 50+ 1/2 1/2 1/2 1/2
Completion Pct Had Intercepted PUNTS/AVERAGE NET PUNTING AVG. PENALTIES/YARDS FUMBLES/BALL LOS TOUCHDOWNS Rushing Passing Returns * SCORE BY PERIO TEAM OPPONENTS * SCORING TH Hopkins Crowder Jones Reed C. Thompson Cousins Davis Garcon D. Jackson Kelley TEAM 1 OPPONENTS 1 2-Pt Conv: TM 0-1 SACKS: Kerrigan Jean Francois 1.1 Bruton 1, Hood 1 TM 19, OPP 10 FUM/LOST: Cousins	DS Q1 39 31 D-Ru-Pa-1 0 4 3 2 1 1 1 0 4 3 0 4 5 0 4 0 1 1 0 1 0 1 0 1 0 1 0 1 0 1 0 1 0 1 0 1 0 3 0 1 0 1 0 1 0 1 0 0 0 0 0 0 0 0 0 0 0 0 0 0 0 0 0	6 20/44.4 20/36.9 1/392 10/4 16 5 10 1 Q2 Q3 40 36 61 30 Rt K-PAT 0 15/16 1 0 0 0 0 0 0 0 0 0 0 0 0 0 0 0 0 0 0	26/4 26/3 54/55 12/ 1 1 44 40 FG 16/18 12/13 Baker Garvin	4 17.9 17.8 18.8 19.7 2 DT PTS 0 159 0 162 S PTS 0 63 0 24 0 12 0 62 0 0 2 0 0 2 1,	OPPONENTS * KICKOFF RETURNS C. Thompson Blackmon Paul TEAM OPPONENTS * FIELD GOALS Hopkins TEAM OPPONENTS Hopkins: (31G,40G,3 25G,37G) (49G) (56N,2 OPP: (46G) (22G,31G) 28G) (49N,43G,27G) ^J. Crowder 85-yd *W. Smallwood 86-	8 2 No. 5 3 1 9 8 1-19 20 0/ 0 4 0/ 0	2 72 Yds 113 92 14 219 -29 30 7 4 7 7 4 4 96,226 06) (45 (516,4 at BAI vs. Pf	9.0 Avg I 22.6 30.7 14.0 24.3 29.0 -39 40 / 7 4 /) 18 Long 28 45 14 45 86t D-49 5 3/4 1 33G,4 .G) (38 9) /16)	0 TD 0 0 0 1 50+ 1/2 1/2 1/2 1/2
Completion Pct Had Intercepted PUNTS/AVERAGE NET PUNTING AVG. PENALTIES/YARDS FUMBLES/BALL LOS TOUCHDOWNS Rushing Passing Returns * SCORE BY PERIO TEAM OPPONENTS * SCORING TH Hopkins Crowder Jones Reed C. Thompson Cousins Davis Garcon D. Jackson Kelley TEAM 1 OPPONENTS 1 2-Pt Conv: TM 0-0 SACKS: Kerrigan Jean Francois 1.1 Bruton 1, Hood 1	DS Q1 39 31 D-Ru-Pa-1 0 4 3 2 1 1 1 0 4 3 0 4 5 0 4 0 1 1 0 1 0 1 0 1 0 1 0 1 0 1 0 1 0 1 0 1 0 3 0 1 0 1 0 1 0 1 0 0 0 0 0 0 0 0 0 0 0 0 0 0 0 0 0	6 20/44.4 20/36.9 1/392 10/4 16 5 10 1 Q2 Q3 40 36 61 30 Rt K-PAT 0 15/16 1 0 0 0 0 0 0 0 0 0 0 0 0 0 0 0 0 0 0	26/4 26/3 54/55 12/ 1 1 44 40 FG 16/18 12/13 Baker Garvin	4 17.9 17.8 18.8 19.7 2 DT PTS 0 159 0 162 S PTS 0 63 0 24 0 12 0 62 0 0 2 0 0 2 1,	OPPONENTS * KICKOFF RETURNS C. Thompson Blackmon Paul TEAM OPPONENTS * FIELD GOALS Hopkins TEAM OPPONENTS Hopkins: (31G,40G,3 25G,37G) (49G) (56N,2 OPP: (46G) (22G,31G) 28G) (49N,43G,27G) ^J. Crowder 85-yd *W. Smallwood 86-	8 2 No. 5 3 1 9 8 1-19 20 0/ 0 4 0/ 0	2 72 Yds 113 92 14 219 -29 30 7 4 7 7 4 4 96,226 06) (45 (516,4 at BAI vs. Pf	9.0 Avg I 22.6 30.7 14.0 24.3 29.0 -39 40 / 7 4 /) 18 Long 28 45 14 45 86t D-49 5 3/4 1 33G,4 .G) (38 9) /16)	0 TD 0 0 0 1 50+ 1/2 1/2 1/2 1/1 15G,
Completion Pct Had Intercepted PUNTS/AVERAGE NET PUNTING AVG. PENALTIES/YARDS FUMBLES/BALL LOS TOUCHDOWNS Rushing Passing Returns * SCORE BY PERIO TEAM OPPONENTS * SCORING TH Hopkins Crowder Jones Reed C. Thompson Cousins Davis Garcon D. Jackson Kelley TEAM 1 OPPONENTS 1 2-Pt Conv: TM 0-1 SACKS: Kerrigan Jean Francois 1.1 Bruton 1, Hood 1 TM 19, OPP 10	DS Q1 39 31 D-Ru-Pa-1 0 4 3 2 1 1 1 0 4 3 0 4 5 0 4 0 1 1 0 1 0 1 0 1 0 1 0 1 0 1 0 1 0 1 0 1 0 3 0 1 0 1 0 1 0 1 0 0 0 0 0 0 0 0 0 0 0 0 0 0 0 0 0	6 20/44.4 20/36.9 1/392 10/4 16 5 10 1 Q2 Q3 40 36 61 30 Rt K-PAT 0 15/16 1 0 0 0 0 0 0 0 0 0 0 0 0 0 0 0 0 0 0	26/4 26/3 54/55 12/ 1 Q4 C 44 40 FG 16/18 12/13 Baker Garvin	4 17.9 17.8 18 19 17 2 17 2 12 1, 0 1.9 1.5 1.5 1.5 1.5 1.5 1.5 1.5 1.5	OPPONENTS * KICKOFF RETURNS C. Thompson Blackmon Paul TEAM OPPONENTS * FIELD GOALS Hopkins TEAM OPPONENTS Hopkins: (31G,40G,3 25G,37G) (49G) (56N,2 OPP: (46G) (22G,31G) 28G) (49N,43G,27G) ^J. Crowder 85-yd *W. Smallwood 86-	8 2 No. 5 3 1 9 8 1-19 20 0/ 0 4 0/ 0	2 72 Yds 113 92 14 219 232 -29 30 (4 7 (4 7 (4 7 (4 7 (4 7 (4 7 (4 7 (4 7 (4 7 (5 1G, 4)) (5 1G, 4)) s. PH1	9.0 Avg I 22.6 30.7 14.0 24.3 29.0 / 7 4 /	9) 18 28 45 14 45 86t 0-49 5 14/ 5 1 3/ 4 1 33G,4 0 -G) (38 9) /16)	0 TD 0 0 0 0 1 50+ 1/2 1/2 1/2 1/2 3G,

* PASSING	Att	Cmp	Yds	Cmp%	Yds/Att	TD	TD%	Int	Int%	Long	Sack/	/Lost	Rating
Cousins	265	177	1996	66.8	7.53	10	3.8	6	2.3	57	10/	83	92.3
Way	1	1	31	100.0	31.00	0	0.0	0	0.0	31	0/	0	118.8
TEAM	266	178	2027	66.9	7.62	10	3.8	6	2.3	57	10/	83	92.7
OPPONENTS	243	161	1820	66.3	7.49	7	2.9	4	1.6	54	19/	115	91.2

2016 WASHINGTON REDSKINS DEFENSIVE AND SPECIAL TEAMS STATISTICS

Defensive coaches' review for Week 7 pending; GSIS stats included for Week 7

	(TA	CKLES					TATISTICS DACHES' FI	LM REV	TEW)					
Player	Total	Solo	Asst.	TFL	Sacks	Yds	QBP/H	Ints	Yds	PD	FF	FR	Safety	TDs
Will Compton	71	38	33	1	0	0	2	0	0	5	1	1	0	0
Mason Foster	70	46	24	3	0	0	3	0	0	4	1	0	0	0
Preston Smith	34	23	11	6	1.5	10.5	18	0	0	2	0	0	0	0
Josh Norman	31	21	10	1	0	0	0	1	0	8	1	0	0	0
David Bruton Jr.	27	21	6	1	1	2	2	0	0	2	0	0	0	0
Trent Murphy	27	19	8	7	6	26.5	13	0	0	0	3	0	0	0
Bashaud Breeland	26	20	6	0	0	0	0	1	26	4	0	0	0	0
Will Blackmon	26	13	13	1	0.5	4	3	0	0	2	1	0	0	0
Chris Baker	24	11	13	0	1	0	10	0	0	1	1	0	0	0
Duke Ihenacho	21	15	6	2	0	0	2	0	0	0	0	0	0	0
Ryan Kerrigan	18	16	2	9	6	39	13	0	0	0	1	0	0	0
DeAngelo Hall	17	12	5	0	0	0	0	0	0	1	0	0	0	0
Kendall Fuller	16	13	3	0	0	0	0	0	0	1	0	0	0	0
Su'a Cravens	16	10	6	0	0	0	1	1	0	3	0	0	0	0
Quinton Dunbar	16	13	3	0	0	0	0	1	0	1	0	1	0	0
Ziggy Hood	14	5	9	1	1	0	4	0	0	0	0	0	0	0
Ricky Jean Francois	13	8	5	0	1.5	10	5	0	0	0	1	0	0	0
Donte Whitner	13	9	4	0	0	0	0	0	0	3	0	0	0	0
Cullen Jenkins	9	5	4	0	0	0	1	0	0	0	0	0	0	0
Greg Toler	7	5	2	0	0	0	0	0	0	1	0	1	0	0
Dashaun Phillips	6	4	2	1	0	0	0	0	0	0	0	1	0	0
Matt Ioannidis	6	1	5	0	0	0	0	0	0	0	0	0	0	0
Kendall Reyes	4	2	2	0	0	0	0	0	0	0	0	0	0	0
Terrance Garvin	3	2	1	0	0.5	4	0	0	0	0	0	0	0	0
Kedric Golston	3	1	2	0	0	0	2	0	0	0	0	0	0	0
Houston Bates	1	1	0	0	0	0	0	0	0	0	0	0	0	0
TOTALS	519	334	185	33	19	96	79	4	26	38	10	4	0	0

	REGULAR SEASON SPECIAL TEAMS STATISTICS (ACCORDING TO COACHES' FILM REVIEW)												
Player	Total	Solo	Asst.	FF	FR	PATs Blk	FG Blk	Punts Blk	Inside 20	Safety	TDs		
Terrance Garvin	4	1	3	0	0	0	0	0	0	0	0		
Houston Bates	4	3	1	0	0	0	0	0	0	0	0		
Niles Paul	3	2	1	0	0	0	0	0	0	0	0		
Deshazor Everett	3	3	0	0	0	0	0	0	0	0	0		
Martrell Spaight	3	3	0	0	0	0	0	0	0	0	0		
Duke Ihenacho	2	0	2	0	0	0	0	0	0	0	0		
Will Compton	2	2	0	0	0	0	0	0	0	0	0		
Greg Toler	1	0	1	0	0	0	0	0	0	0	0		
Quinton Dunbar	1	0	1	0	0	0	0	0	0	0	0		
David Bruton Jr.	1	0	1	0	0	0	0	0	0	0	0		
Will Blackmon	1	1	0	0	0	0	0	0	0	0	0		
Su'a Cravens	1	1	0	0	0	0	0	0	0	0	0		
Jamison Crowder	0	0	0	0	0	0	0	0	0	0	1		
Tress Way	0	0	0	0	0	0	0	0	8	0	0		
TOTAL	26	16	10	0	0	0	0	0	8	0	1		

RECORD WHEN...

	W-L
Redskins win time of possession	3-1
Redskins lose time of possession	1-2
Time of possession is even	0-0
Redskins win turnover battle	2-0
Redskins lose turnover battle	2-2
Turnover battle is even	0-1
Redskins wear Burgundy pants	2-1
Redskins wear Gold pants	2-2
Redskins wear White pants	0-0
Redskins wear Throwback pants	0-0
Redskins wear Burgundy jerseys	2-2
Redskins wear White jerseys	2-1
Redskins wear Throwback jerseys	0-0
Redskins score 17 points or less	1-2
Opponent scores 17 points or less	1-0
Redskins score 18 points or more	3-1
Opponent scores 18 points or more	3-3

	W-L
Redskins score first	2-1
Opponent scores first	2-2
Redskins score on first possession	2-0
Redskins lead after 1st quarter	2-1
Redskins trail after 1st quarter	2-1
Score tied after 1st quarter	0-1
Redskins lead at halftime	1-0
Redskins trail at halftime	2-2
Score tied at halftime	1-1
Redskins lead after 3rd quarter	2-1
Redskins trail after 3rd quarter	2-2
Score tied after 3rd quarter	0-0
Redskins score under two-minute warning	1-1
Opponent scores under two-minute warning	0-2
Game goes to overtime	0-0
vs. NFC East	2-1
vs. NFC East at home	1-1
vs. NFC East on road	1-0
vs. NFC West	0-0
vs. NFC North	0-1
vs. NFC South	0-0
vs. NFC	2-2
vs. AFC East	0-0

vs. AFC West

vs. AFC North

vs. AFC South

vs. AFC

0-0

2-1

0-0

2-1

	W-L
Redskins Overall	4-3
Redskins at FedExField	2-2
Redskins on the road	2-1
Redskins on Sunday Night	0-0
Redskins on Monday Night	0-1
Redskins on Thursday Night	0-0
Redskins on grass	3-2
Redskins on artificial turf	1-1
Redskins in a dome	0-0
Redskins in September	1-2
Redskins in October	3-1
Redskins in November	0-0
Redskins in December	0-0
Redskins in January	0-0
Redskins win coin toss	3-2
Redskins lose coin toss	1-1
Redskins total 0-199 net yards	0-0
Redskins total 200-299 net yards	0-0
Redskins total 300-399 net yards	2-1
Redskins total 400+ net yards	2-2
Redskins total 0-99 rushing yards	2-2
Redskins total 100-149 rushing yards	1-1
Redskins total 150+ rushing yards	1-0
Redskins have (a) 100-yard rusher(s)	2-0
Redskins total 0-149 passing yards	0-0
Redskins total 150-199 passing yards	1-0
Redskins total 200-299 passing yards	2-1
Redskins total 300+ passing yards	1-2
D 111 1 2000 1	0.0

Redskins have a 300-yard passer 0-3

							T	ARTICIE	PATION								
Player	PIT	DAL	@NYG	CLE	@BAL	PHI	@DET	@CIN	MIN	GB	@DAL	@ARI	@PHI	CAR	@CHI	NYG	GP-GS-DNP-INA
Baker, Chris	DE	DE	DE	DE	DE	DE	DE	cont		0.5	CD.IL	0.111		- Cilli	com		7-7-0-0
Bates, Houston	SUB	SUB	SUB	SUB	SUB	SUB	SUB										7-0-0-0
Blackmon, Will	SUB	SUB	SUB	FS	FS	FS	FS										7-4-0-0
Bowen, Kevin	IR	IR	IR	IR	IR	IR	IR										0-0-0-0
Breeland, Bashaud	CB	CB	СВ	INA	INA	CB	СВ										5-5-0-2
Brown, Mack	PS	PS	PS	PS	PS	PS	PS										0-0-0-0
Bruton Jr., David	SS	SS	SS	SS	IR	IR	IR										4-4-0-0
Carrier, Derek	PUP	PUP	PUP	PUP	PUP	PUP	PUP										0-0-0-0
Carrington, Lloyd	NWT	NWT	NWT	PS	NWT	NWT	NWT										0-0-0-0
Compton, Will	MIKE	MIKE	MIKE	MIKE	MIKE	MIKE	MIKE										7-7-0-0
Cousins, Kirk	QB	QB	QB	QB	QB	QB	QB										7-7-0-0
Cravens, Su'a	SUB	SUB	SUB	S	INA	INA	SUB										5-1-0-2
Crowder, Jamison	WR (3)	SUB	WR (3)	WR (3)	SUB	SUB	WR (3)										7-4-0-0
Daniel, Robertson	NWT	NWT	NWT	NWT	PS	NWT	NWT										0-0-0-0
Daniels, Steven	IR	IR	IR	IR	IR	IR	IR										0-0-0-0
Davis, Vernon	SUB	TE (2)	TE	SUB	TE (2)	TE	TE										7-5-0-0
Diggs, Reggie	IR	IR	IR	IR	IR	IR	IR										0-0-0-0
Doctson, Josh	SUB	SUB	INA	INA	INA	INA	IR										2-0-0-4
Dunbar, Quinton	SUB	SUB	SUB	CB	CB	SUB	SUB										7-2-0-0
Evans, Josh	NWT	NWT	NWT	NWT	SUB	SUB	INA										2-0-0-1
Everett, Deshazor	SUB	SUB	SUB	SUB	SUB	SUB	SUB										7-0-0-0
Fanaika, Jason	NWT	NWT	PS	PS	PS	NWT	NWT										0-0-0-0
Fields, Carlos Foster, Mason	NWT MO	NWT MO	NWT MO	NWT SUB	NWT MO	NWT MO	PS MO							_			0-0-0-0 7-6-0-0
Foster, Mason Francis, A.J.	NWT	NWT	NWT	NWT	NWT	PS	PS							-			0-0-0-0
Francis, A.J. Fuller, Kendall	INWI	INA	INA	NW1 CB (3)	SUB	PS CB (3)	PS CB (3)										4-3-0-3
Galette, Junior	INA	INA	INA	IR	IR	IR	IR										0-0-0-0
Galette, Junior Garçon Pierre	WR	WR	WR	WR	WR	WR	WR										7-7-0-0
Garçon Pierre Garvin, Terence	SUB	SUB	SUB	SUB	SUB	SUB	SUB										7-0-0-0
Galvin, Terence Golston, Kedric	NT	NT	IR	IR	IR	IR	IR										2-2-0-0
Grant, Ryan	SUB	SUB	SUB	SUB	SUB	SUB	SUB										7-0-0-0
Hall, DeAngelo	FS	FS	FS	IR	IR	IR	IR										3-3-0-0
Harris, Maurice	PS	PS	PS	PS	PS	PS	SUB										1-0-0-0
Harris, Maurice Herrera, Amarlo	NWT	NWT	PS	NWT	NWT	NWT	NWT							-			0-0-0-0
Hood, Ziggy	SUB	SUB	DE	DE	NT	NT	NT										7-5-0-0
Hopkins, Dustin	SUB	SUB	SUB	SUB	SUB	SUB	SUB										7-0-0-0
Ihenacho, Duke	INA	SUB	SUB	SUB	SS	SS	SUB										6-2-0-1
Ioannidis, Matt	PS	PS	SUB	SUB	SUB	SUB	SUB										5-0-0-0
Jackson, DeSean	WR	WR	WR	WR	WR	WR	WR										7-7-0-0
Jean Francois, Ricky	SUB	SUB	SUB	SUB	DE	SUB	SUB										7-1-0-0
Jenkins, Cullen	NWT	SUB	SUB	SUB	SUB	SUB	SUB										6-0-0-0
Jones, Matt	RB	RB	RB	RB	RB	RB	RB										7-7-0-0
Kasitati, Nila	PS	NWT	NWT	NWT	NWT	NWT	NWT										0-0-0-0
Kelley, Robert	DNP	SUB	SUB	SUB	SUB	SUB	SUB										6-0-1-0
Kerrigan, Ryan	WLB	WLB	WLB	WLB	WLB	WLB	WLB										7-7-0-0
Kouandjio, Arie	INA	INA	INA	LG	DNP	DNP	SUB										2-1-2-3
Lanier II, Anthony	INA	INA	INA	INA	INA	INA	INA										0-0-0-7
Lauvao, Shawn	LG	LG	LG	INA	LG	LG	LG										6-6-0-1
Lichtensteiger, Kory	С	С	С	IR	IR	IR	IR										3-3-0-0
Long, Spencer	SUB	SUB	SUB	С	С	С	С										7-4-0-0
Marshall, Keith	IR	IR	IR	IR	IR	IR	IR										0-0-0-0
Mbu, Joey	NWT	NWT	NWT	NWT	NWT	PS	PS										0-0-0-0
McCoy, Colt	DNP	DNP	DNP	DNP	DNP	DNP	DNP										0-0-7-0
Moses, Morgan	RT	RT	RT	RT	RT	RT	RT										7-7-0-0
Murphy, Trent	SUB	SUB	SUB	SUB	SUB	SUB	SUB										7-0-0-0
Nix III, Louis	PS	PS	NWT	NWT	NWT	NWT	NWT										0-0-0-0
Norman, Josh	CB	CB	CB	CB	СВ	CB	CB										7-7-0-0
Nsekhe, Ty	SUB	SUB	SUB	SUB	SUB	SUB	SUB										7-0-0-0
Painter, Vinston	PS	PS	PS	INA	INA	INA	INA										0-0-0-4
Patrick, Ronald	NWT	NWT	PS	PS	PS	PS	PS										0-0-0-0
Paul, Niles	SUB	SUB	SUB	SUB	SUB	TE (2)	SUB										7-1-0-0
Phillips, Dashaun	CB (3)	CB (3)	SUB	INA	SUB	INA	INA										4-2-0-3
Redd Jr., Silas	SUSP	SUSP	SUSP	SUSP	SUSP	SUSP	SUSP										0-0-0-0
Reed, Jordan	TE	TE	SUB	TE	TE	INA	INA										5-4-0-2
Reiter, Austin	INA	PS	NWT	NWT	NWT	NWT	NWT										0-0-0-1
Reyes, Kendall	SUB	INA	INA	SUB	NWT	NWT	NWT										2-0-0-2
Richardson, Bobby	NWT	NWT	PS	PS	PS	PS	NWT										0-0-0-0
Ross, Rashad	INA	INA	SUB	SUB	SUB	SUB	INA										4-0-0-3
Saxton, Wes	PS	PS	PS	PS	PS	PS	PS										0-0-0-0
Scherff, Brandon	RG	RG	RG	RG	RG	RG	RG										7-7-0-0
Smith, Preston	SLB	SLB	SLB	SLB	SLB	SLB	SLB							_			7-7-0-0
Smith, Tye	NWT	NWT	NWT	PS	PS	PS	PS										0-0-0-0
Spaight, Martrell	SUB	INA	INA	SUB	SUB	SUB	SUB										5-0-0-2
10.11.27	INA	INA	INA	INA	INA	INA	INA										0-0-0-7
	NWT	NWT	NWT	SUB	SUB	SUB	SUB										4-0-0-0
Sullivan, John		SUB	SUB	SUB	SUB	SUB	SUB										7-0-0-0
Sullivan, John Sundberg, Nick	SUB		CITID	SUB	SUB	SUB	SUB										7-0-0-0
Sullivan, John Sundberg, Nick Thompson, Chris	SUB	SUB	SUB					i	1	1	1	1					0-0-0-0
Sullivan, John Sundberg, Nick Thompson, Chris Thompson, Kendal	SUB PS	PS	PS	PS	PS	PS	PS										
Sullivan, John Sundberg, Nick Thompson, Chris Thompson, Kendal Toler, Greg	SUB PS SUB	PS SUB	PS CB (3)	PS SUB	SUB	SUB	SUB										7-1-0-0
Sullivan, John Sundberg, Nick Thompson, Chris Thompson, Kendal Toler, Greg Trail, Lynden	SUB PS SUB PS	PS SUB PS	PS CB (3) NWT	PS SUB NWT	SUB NWT	SUB NWT	SUB NWT										7-1-0-0 0-0-0-0
Thompson, Kendal Toler, Greg Trail, Lynden Way, Tress	SUB PS SUB PS SUB	PS SUB PS SUB	PS CB (3) NWT SUB	PS SUB NWT SUB	SUB NWT SUB	SUB NWT SUB	SUB NWT SUB										7-1-0-0 0-0-0-0 7-0-0-0
Sullivan, John Sundberg, Nick Thompson, Chris Thompson, Kendal Toler, Greg Trail, Lynden Way, Tress	SUBPSSUBPSSUBNWT	PS SUB PS SUB NWT	PS CB (3) NWT SUB NWT	PS SUB NWT SUB NWT	SUB NWT SUB SUB	SUB NWT SUB SUB	SUB NWT SUB SS										7-1-0-0 0-0-0-0 7-0-0-0 3-1-0-0
Sullivan, John Sundberg, Nick Thompson, Chris Thompson, Kendal Toler, Greg Trail, Lynden	SUB PS SUB PS SUB	PS SUB PS SUB	PS CB (3) NWT SUB	PS SUB NWT SUB	SUB NWT SUB	SUB NWT SUB	SUB NWT SUB										7-1-0-0 0-0-0-0 7-0-0-0

Key: POS - starter | SUB - played | DNP - did not play | INA - inactive | IR - reserve/injured | PS - practice squad | NWT - not with team | SUSP - suspended | PUP - reserve/physically unable to perform

ISTICS	
NS STAT	
REDSKI	
NGTON	
WASHI	
2016	

					STARTING LINEUPS	SUBURS					
					OFFENSE	SE					
	WR	LT	\mathbf{LG}	С	RG	RT	TE	WR	QB	RB	FB/OTHER
9/12 PIT	D. Jackson	T. Williams	S. Lauvao	K. Lichtensteiger	B. Scherff	M. Moses	J. Reed	P. Garçon	K. Cousins	M. Jones	J. Crowder (WR)
9/18 DAL	D. Jackson	T. Williams	S. Lauvao	K. Lichtensteiger	B. Scherff	M. Moses	J. Reed	P. Garçon	K. Cousins	M. Jones	V. Davis (TE)
9/25 @NYG	D. Jackson	T. Williams	S. Lauvao	K. Lichtensteiger	B. Scherff	M. Moses	V. Davis	P. Garçon	K. Cousins	M. Jones	J. Crowder (WR)
10/2 CLE	D. Jackson	T. Williams	A. Kouandjio	S. Long	B. Scherff	M. Moses	J. Reed	P. Garçon	K. Cousins	M. Jones	J. Crowder (WR)
10/9 @BAL	D. Jackson	T. Williams	S. Lauvao	S. Long	B. Scherff	M. Moses	J. Reed	P. Garçon	K. Cousins	M. Jones	V. Davis (TE)
10/16 PHI	D. Jackson	T. Williams	S. Lauvao	S. Long	B. Scherff	M. Moses	V. Davis	P. Garçon	K. Cousins	M. Jones	N. Paul (TE)
10/23 @DET	D. Jackson	T. Williams	S. Lauvao	S. Long	B. Scherff	M. Moses	V. Davis	P. Garçon	K. Cousins	M. Jones	J. Crowder (WR)
10/30 @CIN											
11/13 MIN											
11/20 GB											
11/24 @DAL											
12/4 @ARI											
12/11 @PHI											
12/19 CAR											
12/24 @CHI											
1/1 NYG											

					DEFENSE	SE					
	LDE	NT	RDE	SLB	MLB	OM	WLB	CB	CB	SS	FS
9/12 PIT	D. Phillips (CB)	K. Golston	C. Baker	P. Smith	W. Compton	M. Foster	R. Kerrigan	B. Breeland	J. Norman	D. Bruton	D. Hall
9/18 DAL	D. Phillips (CB)	K. Golston	C. Baker	P. Smith	W. Compton	M. Foster	R. Kerrigan	B. Breeland	J. Norman	D. Bruton	D. Hall
9/25 @NYG	Z. Hood	G. Toler (CB)	C. Baker	P. Smith	W. Compton	M. Foster	R. Kerrigan	B. Breeland	J. Norman	D. Bruton	D. Hall
10/2 CLE	Z. Hood	K. Fuller (CB)	C. Baker	P. Smith	W. Compton	S. Cravens	R. Kerrigan	Q. Dunbar	J. Norman	D. Bruton	W. Blackmon
10/9 @BAL	R. Jean Francois	Z. Hood	C. Baker	P. Smith	W. Compton	M. Foster	R. Kerrigan	Q. Dunbar	J. Norman	D. Ihenacho	W. Blackmon
10/16 PHI	K. Fuller (CB)	Z. Hood	C. Baker	P. Smith	W. Compton	M. Foster	R. Kerrigan	B. Breeland	J. Norman	D. Ihenacho	W. Blackmon
10/23 @DET	K. Fuller (CB)	Z. Hood	C. Baker	P. Smith	W. Compton	M. Foster	R. Kerrigan	B. Breeland	J. Norman	D. Whitner	W. Blackmon
10/30 @CIN											
11/13 MIN											
11/20 GB											
11/24 @DAL											
12/4 @ARI											
12/11 @PHI											
12/19 CAR											
12/24 @CHI											
1/1 NYG											

2016 WASHINGTON REDSKINS STATISTICS REDSKINSOPEDNENIS FOTALS	
---	--

i							_												
		Poss.	26:42	27:09	33:26	31:03	29:35	34:13	34:59										31:01
		FG	3	3	5	1	-	7											16
		2-pt.	0	0	0	0	0	0	0										0
	SCORING	PAT	1	2	6	4	-	ю	7										15
	SCO	Ret.	0	0	0	0	-	0	0										1
		Pass	0	1	6	ю	-	2	1										10
		Rush	1	1	0	1	0	1	-										5
		ΔŢ	1	6	61	4	6	б	6										16
	FUM	No. (L)	1(0)	0 (0)	3 (1)	1(0)	2 (1)	0 (0)	3 (2)										10 (4)
	PEN.	No. (Yds.)	9 (55)	8 (51)	8 (70)	9 (75)	4 (46)	9 (75)	4 (20)										51 (392)
	P						-												
	SNE	g. TD	0 0	0 0	0 0	0 0	0.0	3 0	0										3 0
	KO RETURNS	s. Avg.	29.0	21.0	5 25.0	5 26.0	5 45.0	2 17.3	'										9 24.3
	KO	 Yds. 	29	42	25	26	45	52	0										219
		No.	1	2	-	1	-	3	0										6
	SN	ΠD	0	0	0	0	-	0	0										1
	RETUR	Avg.	17.0	15.0	19.3	1	44.5	4.3	16.0										18.6
	PUNT RETURNS	Yds.	17	30	58	0	89	13	16										223
		No.	1	2	ę	0	2	ю	-										12
NS	PUNTS	NoAvg.	1-27.0	2-37.5	2-45.5	3-48.7	6-42.2	4-52.8	2-43.0										20-44.5
REDSKINS	S	TD	0	0	0	0	0	0	0										0
I	EDSKIN	Long	26	0	6	1	0	0	0										26
	INT BY REDSKINS	Yds.	26	0	2	1	0	0	0										29
	NI	No.	1	0	2	1	0	0	0										4
		Sk. (Yds.)	0 (0)	2 (14)	2 (14)	3 (27)	1 (10)	0 (0)	2 (18)										10 (83)
		Int.	2	1	0		-	-	0										9
		Comp.	30	28	22	21	29	18	30										178
	Ξ	Att. 0	43	46	36	27	41	34	39										266
	TOTAL OFFENSE	Pass	329	350	313	156	250	263	283										1944
	OTAL C	Avg.	4.6	4.8	3.0	5.6	3.0	7.0	4.6										4.8
	Ţ	Att.	12	17	30	26	20	33	29										167
		Rush	55	82	90	145	60	230	134										796
		Plays	55	65	68	56	62	67	70										443
		Yds.	384	432	403	301	310	493	417										2740
		Pen.	1	2	7	5	2	5	2										16
	FIRST DOWNS	Pass	14	18	13	12	12	Ξ	12										92
	IRST D	Rush	3	4	2	10	4	10	12										48
	F.	Tot.	18	24	20	24	18	26	26										156
			-				-												H
			9/12 PIT	9/18 DAL	9/25 @NYG	10/2 CLE	10/9 @BAL	10/16 PHI	10/23 @DET	10/30 @CIN	11/13 MIN	11/20 GB	11/24 @DAL	12/4 @ARI	12/11 @PHI	12/19 CAR	12/24 @CHI	1/1 NYG	TOTALS

		Poss.	33:18	32:51	26:34	28:57	30:25	25:47	25:01										28:59
		FG F	1 3	2	2	2	1 3	2	2										12 2
		2-pt.	0	0	0	0	0	0	0										0
	NG	PAT :	5	б	ю	2	1	2	6										18
	SCORING	Ret.	0	0	0	0	0	2	0										2
		Pass	3	0	-	1	1	0	1										7
		Rush	2	ю	5	-	0	0											6
		ΠD	5	ю	ю	2	1	2	7										18
	FUM	No. (L)	2 (0)	2(1)	3(1)	3 (2)	1(1)	0 (0)	1 (0)										12 (5)
	PEN.	No. (Yds.)	4 (81)	6 (39)	(128)	7 (101)	9 (65)	13 (114)	4 (30)										54 (558)
		TD N	0	0	0	0	0	-	0										1
	URNS	Avg.	18.0	26.0	15.0	17.0	19.0	55.5											29.0
	KO RETURNS	Yds.	18	52	15	17	19	111	0										232
	F	No.	1	6	-	1	1	2	0										8
	, 4	TD	0	0	0	0	0	0	0										0
	TURNS	Avg.	0.0	7.0	14.0	10.0	0.0	10.3											9.0
	PUNT RETURNS	Yds.	0	7	14	20	0	31	0										72
	PI	No.	0	1	-	5	1	ю	0										8
SIN	SLNUG	NoAvg.	2-53.5	3-47.3	3-47.3	1-55.0	8-47.6	6-44.3	3-51.0										26-47.9
OPPONENTS	SI	TD	0	0	0	0	0	1	0										1
ō	INT BY OPPONENTS	Long	0	0	0	29	12	64	0										64
	BY OP	Yds.	0	0	0	29	12	64	0										105
	LNI	No.	2	1	0	1	1	1	0										9
		Sk. (Yds.)	1 (12)	4 (14)	2 (13)	1 (6)	3 (22)	5 (34)	3 (16)										4 19 (117)
		Int.	1	0	6	1	0	0	0										
		Comp.	27	22	25	28	30	11	18										161
	SE	Att.	37	30	38	40	47	22	29										243
	TOTAL OFFENSE	Pass	288	278	337	217	188	145	250										1703
	TOTAL	Avg.	4.9	3.4	5.7	5.8	6.2	4.5	4.9										5.0
		Att.	30	30	21	28	19	21	19										168
		Rush	147	102	120	163	118	94	94										838
		Plays	89	2	61	69	69	48	51										430
		Yds.	435	380	457	380	306	239	344										2541
		Pen.	0	33	4	2	1	2	1										13
	SNMOC	Pass	14	13	16	16	12	S	13										89
	FIRST DOWNS	Rush	6	~	×	×	2	S	5										48
		Tot.	23	24	28	26	18	12	19										150
			9/12 PIT	9/18 DAL	9/25 @NYG	10/2 CLE	10/9 @BAL	10/16 PHI	10/23 @DET	10/30 @CIN	11/13 MIN	11/20 GB	11/24 @DAL	12/4 @ARI	12/11 @PHI	12/19 CAR	12/24 @CHI	1/1 NYG	TOTALS

							MISC	JELLANEOUS	MISCELLANEOUS GAME-BY-GAME STATS	STATS					
	Final	Coin Toss	Coin Toss Lead Changes Score First	Score First	Score on 1st Poss.	Score after Q1	Halftime Score	Score after Q3	Score after Q3 TOP Advantage	WAS Turnover Margin	WAS AVG. Starting Field Position	WAS AVG. Starting OPP AVG. Starting Field More 20+ yard Field Position Position plays		Jersey Color	Pant Color
9/12 PIT	PIT 38-16	PIT (Defer)	2	WAS	NEITHER	WAS 6-0	PIT 14-6	PIT 24-9	PIT-33:18	-1	WAS 30	PIT 27	PIT (5)	Burgundy	Gold
9/18 DAL	DAL 27-23	WAS (Defer)	5	DAL	DAL	DAL 10-0	DAL 13-10	WAS 23-20	DAL-32:51	Even	WAS 31	DAL 28	WAS (6)	Burgundy	Gold
9/25 @NYG	WAS 29-27	WAS (Defer)	9	DYN	WAS	NYG 14-6	NYG 21-16	NYG 24-23	WAS-33:26	+2	WAS 36	NYG 29	NYG (8)	White	Burgundy
10/2 CLE	WAS 31-20	CLE (Defer)	4	WAS	WAS	WAS 14-0	TIED 17-17	CLE 20-17	WAS-31:03	+2	WAS 32	CLE 28	WAS (4)	Burgundy	Gold
10/9 @BAL	WAS 16-10	WAS (Defer)	2	BAL	BAL	BAL 7-6	BAL 10-6	WAS 16-10	BAL-30:25	Ţ	WAS 24	BAL 26	WAS (3)	White	Burgundy
10/16 PHI	WAS 27-20	WAS (Defer)	2	WAS	NEITHER	WAS 7-0	WAS 21-14	WAS 24-14	WAS-34:13	-1	WAS 21	PHI 24	WAS (8)	Burgundy	Gold
10/23 @DET	DET 20-17	WAS (Defer)	4	DET	NEITHER	TIED 0-0	TIED 3-3	DET 10-3	WAS-34:59	-2	WAS 26	DET 25	DET (5)	White	Burgundy
10/30 @CIN															
11/13 MIN															
11/20 GB															
11/24 @DAL															
12/4 @ARI															
12/11 @PHI															
12/19 CAR															
12/24 @CHI															
DYN 1/1															

8 Kirk Coustans S Kirk Coustans 9/12 PT 47 COM VDS PERC VDS/ATT TD INT LC SK (VDS) RATE 9/13 PDAL 45 33 339 59.9 69.9% 7.7 0 2 33 0.0 7.27 9/18 PAL 46 28 339 69.9% 7.7 0 2 33 0.0 7.27 9/18 PAL 46 28 36.4 60.9% 7.7 0 2 33 0.0 7.7 9/25 GNVG 35 21 296 60.9% 7.7 2 1 10.6 10.0 GBHL 34 18 263 7.7 1 1 26 3.27.9 11.6 10.13 MIN 11.13 MIN 11.13 MIN 1 1 0 2 1 10.0 85.4 10.30 @CIN 33 30 32.3 1 0 2 1 10.0						PASSING					
ATT COM YDS PERC XDSATT TD INT I.G. SK (YDS) 43 30 329 69.8% 77 0 2 33 0 (0) 46 28 324 60.9% 7.9 1 1 57 2(4) 35 21 188 75.8% 68 3 1 27 2(4) 41 29 260 70.7% 6.3 1 1 27 1(10) 34 18 263 32.9% 7.7 1 0 27 2(14) 34 18 263 32.9% 7.7 1 0 0 0 34 18 263 32.9% 7.7 1 0 <th></th> <th></th> <th></th> <th></th> <th></th> <th>8 Kirk Cousins</th> <th></th> <th></th> <th></th> <th></th> <th></th>						8 Kirk Cousins					
43 30 329 69.8% 7.7 0 2 33 0 (0) 46 28 364 60.9% 7.9 1 1 57 2 (14) 35 21 296 60.9% 7.9 1 1 57 2 (14) 37 21 183 77.8% 6.3 1 1 26 3 (27) 41 29 260 70.7% 6.3 1 1 27 1 (10) 41 29 266 70.7% 6.3 1 1 27 1 (10) 41 29 301 70.7% 7.7 2 1 2 (14) 34 18 263 52.9% 7.7 2 2 2 (14) 36 30 301 76.9% 7.7 1 0 2 2 (14) 37 303 301 77 1 1 0 2 2 (14) 36		ATT	COM	NDS	PERC	YDS/ATT	Π	INI	\mathbf{LG}	SK (YDS)	RATE
46 28 364 60.9% 7.9 1 57 2(14) 35 21 296 60.0% 8.5 2 0 551 2(14) 27 21 183 77.8% 6.8 3 1 26 3(27) 41 29 20.0 70.7% 6.3 1 1 26 3(27) 34 18 263 52.9% 7.7 1 1 27 1(10) 39 30 301 76.9% 7.7 1 0 27 2(18) (39) 30 301 76.9% 7.7 1 0 27 2(18) (39) 30 301 76.9% 7.7 1 0 27 2(18) (41) (29) (77) (77) (11) (27) (10) (41) (59) (75) (71) (7) (7) (10) (70)	9/12 PIT	43	30	329	69.8%	7.7	0	2	33	0 (0)	72.7
35 21 296 $600%$ 8.5 2 0 $55t$ $2(14)$ 27 21 183 $77.8%$ 6.8 3 1 26 $3(27)$ 41 29 260 $70.7%$ 6.3 1 1 26 $3(27)$ 34 18 263 $52.9%$ 7.7 1 1 27 $1(10)$ 34 18 263 $52.9%$ 7.7 1 0 0 39 30 301 $76.9%$ 7.7 1 0 27 $2(18)$ 190 $50.9%$ 7.7 1 0 0 27 $2(18)$ 100 301 $76.9%$ 7.7 1 0 0 0 0 0 0 0 0 0 0 0 0 0 0 0 0 0 0 0	9/18 DAL	46	28	364	60.9%	7.9	1	1	57	2 (14)	84.0
$ \begin{array}{c ccccccccccccccccccccccccccccccccccc$	9/25 @NYG	35	21	296	60.0%	8.5	2	0	55t	2 (14)	106.4
41 29 260 70.7% 6.3 1 1 27 100 34 18 263 52.9% 7.7 2 1 37 0(0) 1 39 30 301 76.9% 7.7 2 1 0 27 2(18) N 1 1 0 27 2(18) 2 0(0) N 1 1 0 27 2(18) 2 0(0) N 1 1 0 27 2 2 0(0) N 1 1 0 27 2 2 1 N 1 1 0 1 1 0 2 2 2 N 1 1 1 1 1 0 2 2 2 2 2 2 2 2 2 2 2 2 2 2 2 2 2 2 </td <td>10/2 CLE</td> <td>27</td> <td>21</td> <td>183</td> <td>77.8%</td> <td>6.8</td> <td>3</td> <td>1</td> <td>26</td> <td>3 (27)</td> <td>116.5</td>	10/2 CLE	27	21	183	77.8%	6.8	3	1	26	3 (27)	116.5
34 18 263 $52.9%$ 7.7 2 1 37 $0(0)$ 39 30 301 $76.9%$ 7.7 1 0 27 $2(18)$ 1 1 1 1 1 0 27 $2(18)$ 1 1 1 1 1 1 1 $2(18)$ 1 1 1 1 1 1 1 $2(18)$ 1 1 1 1 1 1 1 $2(18)$ $2(18)$ 1 1 1 1 1 1 1 $2(18)$ $2(18)$ 1 1 1 1 1 1 1 $2(18)$ $2(18)$ $2(18)$ $2(18)$ $2(18)$ 1 1 1 1 1 1 1 1 1 $2(18)$ $2(18)$ $2(18)$ $2(18)$	10/9 @BAL	41	29	260	70.7%	6.3	1	1	27	1 (10)	85.4
IT 39 30 301 76.9% 7.7 1 0 27 2(18) N 1 1 1 1 1 1 2	10/16 PHI	34	18	263	52.9%	7.7	2	1	37	0 (0)	85.8
N L	10/23 @DET	39	30	301	76.9%	7.7	1	0	27	2 (18)	106.9
L L I I I I I I I I I I I I I I I I I I	10/30 @CIN										
I I I I I I I I I I I I I I I I I I I I I I I I I I I I I I I	11/13 MIN										
$ \begin{array}{ c c c c c c c c c c c c c c c c c c c$	11/20 GB										
I I I I I I I II I I I I I II I I I I I II I I I I I	11/24 @DAL										
I II 265 177 1996 66.8% 7.5 10 66 57 10 (83)	12/4 @ARI										
II 265 177 1996 66.8% 7.5 10 66 57 10 (83)	12/11 @PHI										
II Control Control <thcontrol< th=""> <thcontrol< th=""> <thcontro< td=""><td>12/19 CAR</td><td></td><td></td><td></td><td></td><td></td><td></td><td></td><td></td><td></td><td></td></thcontro<></thcontrol<></thcontrol<>	12/19 CAR										
265 177 1996 66.8% 7.5 10 6 57 10 (83)	12/24 @CHI										
265 177 1996 66.8% 7.5 10 6 57 10 (83)	1/1 NYG										
	TOTALS	265	177	1996	66.8%	7.5	10	9	57	10 (83)	92.3

_					16 Colt McCoy					
	ATT	COM	YDS	PERC	YDS/ATT	TD	INT	\mathbf{LG}	SK (YDS)	RATE
9/12 PIT					Did Nc	Did Not Play				
9/18 DAL					Did Nc	Did Not Play				
9/25 @NYG					Did Nc	Did Not Play				
10/2 CLE					Did Nc	Did Not Play				
10/9 @BAL					Did Nc	Did Not Play				
10/16 PHI					Did Nc	Did Not Play				
10/23 @DET					Did Nc	Did Not Play				
10/30 @CIN										
11/13 MIN										
11/20 GB										
11/24 @DAL										
12/4 @ARI										
12/11 @PHI										
12/19 CAR										
12/24 @CHI										
1/1 NYG										
TOTALS	0	0	0	0	0	0	0	0	0 (0)	0.0

FATISTICS
DSKINS ST
TON REI
VASHING
2016 V

	RATE																	0.0
	SK (YDS)																	0 (0)
	ΓG																	0
	INT																	0
	TD	tive	Inactive	tive	Inactive	tive	tive	tive										0
PASSING 2 Nate Sudfeld	YDS/ATT	Inactive	Inac	Inactive	Inac	Inactive	Inactive	Inactive										0
	PERC																	0
	YDS																	0
	COM																	0
	ATT																	0
		9/12 PIT	9/18 DAL	9/25 @NYG	10/2 CLE	10/9 @BAL	10/16 PHI	10/23 @DET	10/30 @CIN	11/13 MIN	11/20 GB	11/24 @DAL	12/4 @ARI	12/11 @PHI	12/19 CAR	12/24 @CHI	1/1 NYG	TOTALS

					5 Tress Way					
	ATT	COM	YDS	PERC	YDS/ATT	TD	INI	LG	SK (YDS)	RATE
9/12 PIT	0	0	0		0.0	0	0	0	0 (0)	
9/18 DAL	0	0	0	ı	0.0	0	0	0	0 (0)	ı
9/25 @NYG	1	1	31	100.0%	31.0	0	0	31	0 (0)	118.8
10/2 CLE	0	0	0	ı	0.0	0	0	0	0 (0)	ı
10/9 @BAL	0	0	0	ı	0.0	0	0	0	0 (0)	ı
10/16 PHI	0	0	0	ı	0.0	0	0	0	0 (0)	ı
10/23 @DET										
10/30 @CIN										
11/13 MIN										
11/20 GB										
11/24 @DAL										
12/4 @ARI										
12/11 @PHI										
12/19 CAR										
12/24 @CHI										
1/1 NYG										
TOTALS	1	1	31	100.0%	31.0	0	0	31	0 (0)	118.8

					RUS	SHING					
			31 Matt Jone	S				3	2 Robert Kell	ey	
	ATT	YDS	AVG.	LG	TD		ATT	YDS	AVG.	LG	TD
9/12 PIT	7	24	3.4	12	0	9/12 PIT			Did Not Play		
9/18 DAL	13	61	4.7	14t	1	9/18 DAL	0	0	-	0	0
9/25 @NYG	17	65	3.8	12	0	9/25 @NYG	4	7	1.8	5	0
10/2 CLE	22	117	5.3	25	1	10/2 CLE	1	4	4.0	4	0
10/9 @BAL	14	31	2.2	12	0	10/9 @BAL	3	18	6.0	16	0
10/16 PHI	16	135	8.4	57	1	10/16 PHI	5	59	11.8	45	0
10/23 @DET	10	27	2.7	7	0	10/23 @DET	4	15	3.8	5	0
10/30 @CIN						10/30 @CIN					
11/13 MIN						11/13 MIN					
11/20 GB						11/20 GB					
11/24 @DAL						11/24 @DAL					
12/4 @ARI						12/4 @ARI					
12/11 @PHI						12/11 @PHI					
12/19 CAR						12/19 CAR					
12/24 @CHI						12/24 @CHI					
1/1 NYG						1/1 NYG					
TOTALS	99	460	4.6	57	3	TOTALS	17	103	6.1	45	0

		25	Chris Thomp	son					8 Kirk Cousin	s	
	ATT	YDS	AVG.	LG	TD		ATT	YDS	AVG.	LG	TD
9/12 PIT	4	23	5.8	9	1	9/12 PIT	0	0	-	0	0
9/18 DAL	2	1	0.5	1	0	9/18 DAL	2	20	10.0	10	0
9/25 @NYG	6	23	3.8	8	0	9/25 @NYG	3	-5	-1.7	-1	0
10/2 CLE	3	24	8.0	20	0	10/2 CLE	0	0	-	0	0
10/9 @BAL	2	12	6.0	9	0	10/9 @BAL	1	-1	-1.0	-1	0
10/16 PHI	9	37	4.1	10	0	10/16 PHI	2	8	4.0	9	0
10/23 @DET	12	73	6.1	16	0	10/23 @DET	3	19	6.3	19t	1
10/30 @CIN						10/30 @CIN					
11/13 MIN						11/13 MIN					
11/20 GB						11/20 GB					
11/24 @DAL						11/24 @DAL					
12/4 @ARI						12/4 @ARI					
12/11 @PHI						12/11 @PHI					
12/19 CAR						12/19 CAR					
12/24 @CHI						12/24 @CHI					
1/1 NYG						1/1 NYG					
TOTALS	38	193	5.1	20	1	TOTALS	11	41	3.7	19	1

		80 J	lamison Crov	vder	
	ATT	YDS	AVG.	LG	TD
9/12 PIT	0	0	-	0	0
9/18 DAL	0	0	-	0	0
9/25 @NYG	0	0	-	0	0
10/2 CLE	0	0	-	0	0
10/9 @BAL	0	0	-	0	0
10/16 PHI	0	0	-	0	0
10/23 @DET	1	-9	-9.0	-9	0
10/30 @CIN	0	0	-	0	0
11/13 MIN					
11/20 GB					
11/24 @DAL					
12/4 @ARI					
12/11 @PHI					
12/19 CAR					
12/24 @CHI					
1/1 NYG					
TOTALS	1	-9	-9.0	-9	0

					REC	EIVING					
		80 J	lamison Crow	vder		_	-	8	5 Vernon Dav	vis	
	REC	YDS	AVG.	LG	TD		REC	YDS	AVG.	LG	TD
9/12 PIT	6	58	9.7	16	0	9/12 PIT	1	20	20.0	20	0
9/18 DAL	6	39	6.5	11t	1	9/18 DAL	5	51	10.2	32	0
9/25 @NYG	4	78	19.5	55t	1	9/25 @NYG	0	0	-	0	0
10/2 CLE	2	21	10.5	15	0	10/2 CLE	1	8	8.0	8	0
10/9 @BAL	3	35	11.7	23	0	10/9 @BAL	3	15	5.0	6	0
10/16 PHI	3	52	17.3	21	1	10/16 PHI	2	50	25.0	37	1
10/23 @DET	7	108	15.4	26	0	10/23 @DET	6	79	13.2	27	0
10/30 @CIN						10/30 @CIN					
11/13 MIN						11/13 MIN					
11/20 GB						11/20 GB					
11/24 @DAL						11/24 @DAL					
12/4 @ARI						12/4 @ARI					
12/11 @PHI						12/11 @PHI					
12/19 CAR						12/19 CAR					
12/24 @CHI						12/24 @CHI					
1/1 NYG						1/1 NYG					
TOTALS	31	391	12.6	55	3	TOTALS	18	223	12.4	37	1

_		1	8 Josh Doctso	n		_		8	8 Pierre Garç	on	
	REC	YDS	AVG.	LG	TD		REC	YDS	AVG.	LG	TD
9/12 PIT	1	9	9.0	9	0	9/12 PIT	6	51	8.5	19	0
9/18 DAL	1	57	57.0	57	0	9/18 DAL	2	25	12.5	16	0
9/25 @NYG			Inactive			9/25 @NYG	5	59	11.8	20	0
10/2 CLE			Inactive			10/2 CLE	4	39	9.8	23	0
10/9 @BAL			Inactive			10/9 @BAL	5	56	11.2	21t	1
10/16 PHI			Inactive			10/16 PHI	6	77	12.8	22	0
10/23 @DET]	Reserve/Injured	1		10/23 @DET	2	22	11.0	17	0
10/30 @CIN						10/30 @CIN					
11/13 MIN						11/13 MIN					
11/20 GB						11/20 GB					
11/24 @DAL						11/24 @DAL					
12/4 @ARI						12/4 @ARI					
12/11 @PHI						12/11 @PHI					
12/19 CAR						12/19 CAR					
12/24 @CHI						12/24 @CHI					
1/1 NYG						1/1 NYG					
TOTALS	2	66	33.0	57	0	TOTALS	30	329	11.0	23	1

		1	l4 Ryan Gran	ıt				11	DeSean Jacks	son	
	REC	YDS	AVG.	LG	TD		REC	YDS	AVG.	LG	TD
9/12 PIT	0	0	-	0	0	9/12 PIT	6	102	17.0	33	0
9/18 DAL	1	5	5.0	5	0	9/18 DAL	3	40	13.3	28	0
9/25 @NYG	0	0	-	0	0	9/25 @NYG	5	96	19.2	55t	1
10/2 CLE	0	0	-	0	0	10/2 CLE	1	5	5.0	5	0
10/9 @BAL	0	0	-	0	0	10/9 @BAL	3	35	11.7	27	0
10/16 PHI	0	0	-	0	0	10/16 PHI	4	55	13.8	35	0
10/23 @DET	1	5	5.0	5	0	10/23 @DET	5	35	7.0	12	0
10/30 @CIN						10/30 @CIN					
11/13 MIN						11/13 MIN					
11/20 GB						11/20 GB					
11/24 @DAL						11/24 @DAL					
12/4 @ARI						12/4 @ARI					
12/11 @PHI						12/11 @PHI					
12/19 CAR						12/19 CAR					
12/24 @CHI						12/24 @CHI					
1/1 NYG						1/1 NYG					
TOTALS	2	10	5.0	5	0	TOTALS	27	368	13.6	55	1

					REC	EIVING					
			84 Niles Paul			_	-	8	86 Jordan Ree	d	
	REC	YDS	AVG.	LG	TD		REC	YDS	AVG.	LG	TD
9/12 PIT	0	0	-	0	0	9/12 PIT	7	64	9.1	14	0
9/18 DAL	1	16	16.0	16	0	9/18 DAL	5	70	14.0	25	0
9/25 @NYG	0	0	-	0	0	9/25 @NYG	4	56	14.0	24	0
10/2 CLE	0	0	-	0	0	10/2 CLE	9	73	8.1	26	2
10/9 @BAL	0	0	-	0	0	10/9 @BAL	8	53	6.6	16	0
10/16 PHI	0	0	-	0	0	10/16 PHI		•	Inactive		
10/23 @DET	1	11	11.0	11	0	10/23 @DET			Inactive		
10/30 @CIN						10/30 @CIN					
11/13 MIN						11/13 MIN					
11/20 GB						11/20 GB					
11/24 @DAL						11/24 @DAL					
12/4 @ARI						12/4 @ARI					
12/11 @PHI						12/11 @PHI					
12/19 CAR						12/19 CAR					
12/24 @CHI						12/24 @CHI					
1/1 NYG						1/1 NYG					
TOTALS	2	27	13.5	16	0	TOTALS	33	316	9.6	26	2

		1	9 Rashad Ros	SS		_			31 Matt Jone	s	
	REC	YDS	AVG.	LG	TD		REC	YDS	AVG.	LG	TD
9/12 PIT			Inactive			9/12 PIT	1	9	9.0	9	0
9/18 DAL			Inactive			9/18 DAL	1	4	4.0	4	0
9/25 @NYG	0	0	-	0	0	9/25 @NYG	2	14	7.0	8	0
10/2 CLE	0	0	-	0	0	10/2 CLE	2	21	10.5	16	0
10/9 @BAL	1	8	8.0	8	0	10/9 @BAL	2	25	12.5	13	0
10/16 PHI	0	0	-	0	0	10/16 PHI	0	0	-	0	0
10/23 @DET			Inactive			10/23 @DET	0	0	-	0	0
10/30 @CIN						10/30 @CIN					
11/13 MIN						11/13 MIN					
11/20 GB						11/20 GB					
11/24 @DAL						11/24 @DAL					
12/4 @ARI						12/4 @ARI					
12/11 @PHI						12/11 @PHI					
12/19 CAR						12/19 CAR					
12/24 @CHI						12/24 @CHI					
1/1 NYG						1/1 NYG					
TOTALS	1	8	8.0	8	0	TOTALS	8	73	9.1	16	0

		25	Chris Thomp	son				47	Quinton Dun	bar	
	REC	YDS	AVG.	LG	TD		REC	YDS	AVG.	LG	TD
9/12 PIT	2	16	8.0	11	0	9/12 PIT	0	0	-	0	0
9/18 DAL	3	57	19.0	38	0	9/18 DAL	0	0	-	0	0
9/25 @NYG	1	-7	-7.0	-7	0	9/25 @NYG	1	31	31.0	31	0
10/2 CLE	2	16	8.0	11	1	10/2 CLE	0	0	-	0	0
10/9 @BAL	4	33	8.3	10	0	10/9 @BAL	0	0	-	0	0
10/16 PHI	3	29	9.7	13	0	10/16 PHI	0	0	-	0	0
10/23 @DET	7	40	5.7	11	0	10/23 @DET	0	0	-	0	0
10/30 @CIN						10/30 @CIN					
11/13 MIN						11/13 MIN					
11/20 GB						11/20 GB					
11/24 @DAL						11/24 @DAL					
12/4 @ARI						12/4 @ARI					
12/11 @PHI						12/11 @PHI					
12/19 CAR						12/19 CAR					
12/24 @CHI						12/24 @CHI					
1/1 NYG						1/1 NYG					
TOTALS	22	184	8.4	38	1	TOTALS	1	31	31.0	31	0

RECEIVING

		32	2 Robert Kell	ey	
	REC	YDS	AVG.	LG	TD
9/12 PIT			Did Not Play		
9/18 DAL	0	0	-	0	0
9/25 @NYG	0	0	-	0	0
10/2 CLE	0	0	-	0	0
10/9 @BAL	0	0	-	0	0
10/16 PHI	0	0	-	0	0
10/23 @DET	1	1	-	1t	1
10/30 @CIN					
11/13 MIN					
11/20 GB					
11/24 @DAL					
12/4 @ARI					
12/11 @PHI					
12/19 CAR					
12/24 @CHI					
1/1 NYG					
TOTALS	1	1	1.0	1	1

							DEF	ENS	IVE LINE								
_			92	Chris Baker								64 K	Cedric Golston				
	TOT	SOLO	ASST.	SACKS/YDS	PD	INT.	FR	FF		TOT	SOLO	ASST.	SACKS/YDS	PD	INT.	FR	FF
9/12 PIT	3	1	2	0/0	0	0	0	0	9/12 PIT	2	2	0	0/0	0	0	0	0
9/18 DAL	5	1	4	0/0	0	0	0	0	9/18 DAL	0	0	0	0/0	0	0	0	0
9/25 @NYG	3	3	0	1/12	0	0	0	1	9/25 @NYG			Re	serve/Injured		-		-
10/2 CLE	4	2	2	0/0	0	0	0	0	10/2 CLE			Re	serve/Injured				
10/9 @BAL	0	0	0	0/0	1	0	0	0	10/9 @BAL			Re	serve/Injured				
10/16 PHI	2	1	1	0/0	0	0	0	0	10/16 PHI			Re	serve/Injured				
10/23 @DET	3	2	1	0/0	0	0	0	0	10/23 @DET			Re	serve/Injured				
10/30 @CIN									10/30 @CIN								
11/13 MIN									11/13 MIN								
11/20 GB									11/20 GB								
11/24 @DAL									11/24 @DAL								
12/4 @ARI									12/4 @ARI								
12/11 @PHI									12/11 @PHI								
12/19 CAR									12/19 CAR								
12/24 @CHI									12/24 @CHI								
1/1 NYG									1/1 NYG								
TOTALS	20	10	10	1/12	1	0	0	1	TOTALS	2	2	0	0/0	0	0	0	0

			90	Ziggy Hood								99 Ricl	ky Jean Francois				
	TOT	SOLO	ASST.	SACKS/YDS	PD	INT.	FR	FF		TOT	SOLO	ASST.	SACKS/YDS	PD	INT.	FR	FF
9/12 PIT	2	1	1	0/0	0	0	0	0	9/12 PIT	0	0	0	0/0	0	0	0	0
9/18 DAL	1	1	0	0/0	0	0	0	0	9/18 DAL	5	1	4	0.5/1	0	0	0	0
9/25 @NYG	2	0	2	0/0	0	0	0	0	9/25 @NYG	2	1	1	0/0	0	0	0	0
10/2 CLE	1	1	0	0/0	0	0	0	1	10/2 CLE	1	1	0	0/0	0	0	0	0
10/9 @BAL	2	1	1	1/8	0	0	0	0	10/9 @BAL	1	1	0	0/0	0	0	0	0
10/16 PHI	1	0	1	0/0	1	0	0	0	10/16 PHI	3	2	1	1/9	0	0	0	0
10/23 @DET	2	1	1	0/0	0	0	0	0	10/23 @DET	0	0	0	0/0	0	0	0	0
10/30 @CIN									10/30 @CIN								
11/13 MIN									11/13 MIN								
11/20 GB									11/20 GB								
11/24 @DAL									11/24 @DAL								
12/4 @ARI									12/4 @ARI								
12/11 @PHI									12/11 @PHI								
12/19 CAR									12/19 CAR								
12/24 @CHI									12/24 @CHI								
1/1 NYG									1/1 NYG								
TOTALS	11	5	6	1/8	1	0	0	1	TOTALS	12	6	6	1.5/10	0	0	0	0

			72 An	thony Lanier II								93 T	rent Murphy				
	TOT	SOLO	ASST.	SACKS/YDS	PD	INT.	FR	FF		ТОТ	SOLO	ASST.	SACKS/YDS	PD	INT.	FR	FF
9/12 PIT				Inactive					9/12 PIT	0	0	0	0/0	0	0	0	0
9/18 DAL				Inactive					9/18 DAL	6	2	4	2/10	0	0	0	1
9/25 @NYG				Inactive					9/25 @NYG	4	1	3	1/1	0	0	0	1
10/2 CLE				Inactive					10/2 CLE	5	5	0	1/6	0	0	0	0
10/9 @BAL				Inactive					10/9 @BAL	3	2	1	0.5/4	0	0	0	0
10/16 PHI				Inactive					10/16 PHI	2	0	2	0.5/4.5	0	0	0	0
10/23 @DET				Inactive					10/23 @DET	2	2	0	1/2	0	0	0	1
10/30 @CIN									10/30 @CIN								
11/13 MIN									11/13 MIN								
11/20 GB									11/20 GB								
11/24 @DAL									11/24 @DAL								
12/4 @ARI									12/4 @ARI								
12/11 @PHI									12/11 @PHI								
12/19 CAR									12/19 CAR								
12/24 @CHI									12/24 @CHI								
1/1 NYG									1/1 NYG								
TOTALS	0	0	0	0/0	0	0	0	0	TOTALS	22	12	10	6/27.5	0	0	0	3

							DEF	ENS	IVE LINE								
			97 H	Kendall Reyes								73 C	Cullen Jenkins				
	TOT	SOLO	ASST.	SACKS/YDS	PD	INT.	FR	FF		тот	SOLO	ASST.	SACKS/YDS	PD	INT.	FR	FF
9/12 PIT	2	1	1	0/0	0	0	0	0	9/12 PIT			No	t With Team				
9/18 DAL				Inactive		-	-	-	9/18 DAL	1	1	0	0/0	0	0	0	0
9/25 @NYG				Inactive					9/25 @NYG	2	2	0	0/0	0	0	0	0
10/2 CLE	3	2	1	0/0	0	0	0	0	10/2 CLE	1	1	0	0/0	0	0	0	0
10/9 @BAL			No	t With Team			-	-	10/9 @BAL	0	0	0	0/0	0	0	0	0
10/16 PHI			No	t With Team					10/16 PHI	2	1	1	0/0	0	0	0	0
10/23 @DET			No	t With Team					10/23 @DET	2	1	1	0/0	0	0	0	0
10/30 @CIN									10/30 @CIN								
11/13 MIN									11/13 MIN								
11/20 GB									11/20 GB								
11/24 @DAL									11/24 @DAL								
12/4 @ARI									12/4 @ARI								
12/11 @PHI									12/11 @PHI								
12/19 CAR									12/19 CAR								
12/24 @CHI									12/24 @CHI								
1/1 NYG									1/1 NYG								
TOTALS	5	3	2	0/0	0	0	0	0	TOTALS	8	6	2	0/0	0	0	0	0

			98 N	Aatt Ioannidis				
	ТОТ	SOLO	ASST.	SACKS/YDS	PD	INT.	FR	FF
9/12 PIT			Pr	actice Squad				
9/18 DAL			Pr	actice Squad				
9/25 @NYG	0	0	0	0/0	0	0	0	0
10/2 CLE	0	0	0	0/0	0	0	0	0
10/9 @BAL	2	1	1	0/0	0	0	0	0
10/16 PHI	0	0	0	0/0	0	0	0	0
10/23 @DET	1	1	0	0/0	0	0	0	0
10/30 @CIN								
11/13 MIN								
11/20 GB								
11/24 @DAL								
12/4 @ARI								
12/11 @PHI								
12/19 CAR								
12/24 @CHI								
1/1 NYG								
TOTALS	3	2	1	0/0	0	0	0	0

							L IN	NEB/	ACKERS								
			96 H	Iouston Bates					_			51 V	Vill Compton				
	TOT	SOLO	ASST.	SACKS/YDS	PD	INT.	FR	FF		TOT	SOLO	ASST.	SACKS/YDS	PD	INT.	FR	FF
9/12 PIT	1	0	1	0/0	0	0	0	0	9/12 PIT	13	5	8	0/0	0	0	0	0
9/18 DAL	0	0	0	0/0	0	0	0	0	9/18 DAL	10	4	6	0/0	1	0	0	0
9/25 @NYG	0	0	0	0/0	0	0	0	0	9/25 @NYG	3	2	1	0/0	1	0	0	0
10/2 CLE	1	0	1	0/0	0	0	0	0	10/2 CLE	11	5	6	0/0	0	0	1	1
10/9 @BAL	1	1	0	0/0	0	0	0	0	10/9 @BAL	9	8	1	0/0	0	0	0	0
10/16 PHI	1	1	0	0/0	0	0	0	0	10/16 PHI	6	3	3	0/0	1	0	0	0
10/23 @DET	0	0	0	0/0	0	0	0	0	10/23 @DET	7	5	2	0/0	1	0	0	0
10/30 @CIN									10/30 @CIN								
11/13 MIN									11/13 MIN								
11/20 GB									11/20 GB								
11/24 @DAL									11/24 @DAL								
12/4 @ARI									12/4 @ARI								
12/11 @PHI									12/11 @PHI								
12/19 CAR									12/19 CAR								
12/24 @CHI									12/24 @CHI								
1/1 NYG									1/1 NYG								
TOTALS	4	2	2	0/0	0	0	0	0	TOTALS	59	32	27	0/0	4	0	1	1

			54 N	Mason Foster								52 T	erence Garvin				
	TOT	SOLO	ASST.	SACKS/YDS	PD	INT.	FR	FF		TOT	SOLO	ASST.	SACKS/YDS	PD	INT.	FR	FF
9/12 PIT	14	9	5	0/0	0	0	0	0	9/12 PIT	1	0	1	0/0	0	0	0	0
9/18 DAL	10	4	6	0/0	0	0	0	0	9/18 DAL	0	0	0	0/0	0	0	0	0
9/25 @NYG	5	5	0	0/0	0	0	0	0	9/25 @NYG	1	0	1	0/0	0	0	0	0
10/2 CLE	5	3	2	0/0	0	0	0	0	10/2 CLE	0	0	0	0/0	0	0	0	0
10/9 @BAL	7	7	0	0/0	0	0	0	0	10/9 @BAL	2	1	1	0.5/4	0	0	0	0
10/16 PHI	5	3	2	0/0	0	0	0	0	10/16 PHI	1	0	1	0/0	0	0	0	0
10/23 @DET	5	2	3	0/0	1	0	0	0	10/23 @DET	0	0	0	0/0	0	0	0	0
10/30 @CIN									10/30 @CIN								
11/13 MIN									11/13 MIN								
11/20 GB									11/20 GB								
11/24 @DAL									11/24 @DAL								
12/4 @ARI									12/4 @ARI								
12/11 @PHI									12/11 @PHI								
12/19 CAR									12/19 CAR								
12/24 @CHI									12/24 @CHI								
1/1 NYG									1/1 NYG								
TOTALS	51	33	18	0/0	1	0	0	0	TOTALS	5	1	4	0.5/4	0	0	0	0

			91 R	yan Kerrigan								94 F	Preston Smith				
	TOT	SOLO	ASST.	SACKS/YDS	PD	INT.	FR	FF		TOT	SOLO	ASST.	SACKS/YDS	PD	INT.	FR	FF
9/12 PIT	2	2	0	1/12	0	0	0	1	9/12 PIT	3	0	3	0/0	0	0	0	0
9/18 DAL	3	3	0	0.5/1	0	0	0	0	9/18 DAL	2	0	2	0.5/2.5	0	0	0	0
9/25 @NYG	4	4	0	0/0	0	0	0	0	9/25 @NYG	5	4	1	0/0	1	0	0	0
10/2 CLE	0	0	0	0/0	0	0	0	0	10/2 CLE	4	3	1	0/0	0	0	0	0
10/9 @BAL	1	1	0	1/6	0	0	0	0	10/9 @BAL	1	1	0	0/0	0	0	0	0
10/16 PHI	4	3	1	2.5/16	0	0	0	0	10/16 PHI	2	1	1	0.5/4.5	0	0	0	0
10/23 @DET	1	1	0	1/8	0	0	0	0	10/23 @DET	2	2	0	1/6	0	0	0	0
10/30 @CIN									10/30 @CIN								
11/13 MIN									11/13 MIN								
11/20 GB									11/20 GB								
11/24 @DAL									11/24 @DAL								
12/4 @ARI									12/4 @ARI								
12/11 @PHI									12/11 @PHI								
12/19 CAR									12/19 CAR								
12/24 @CHI									12/24 @CHI								
1/1 NYG									1/1 NYG								
TOTALS	15	14	1	6/43	0	0	0	1	TOTALS	19	11	8	2/13	1	0	0	0

LINEBACKERS

			50 M	artrell Spaight				
	TOT	SOLO	ASST.	SACKS/YDS	PD	INT.	FR	FF
9/12 PIT	0	0	0	0/0	0	0	0	0
9/18 DAL		-		Inactive		-		
9/25 @NYG				Inactive				
10/2 CLE	0	0	0	0/0	0	0	0	0
10/9 @BAL	0	0	0	0/0	0	0	0	0
10/16 PHI	3	2	1	0/0	0	0	0	0
10/23 @DET	0	0	0	0/0	0	0	0	0
10/30 @CIN								
11/13 MIN								
11/20 GB								
11/24 @DAL								
12/4 @ARI								
12/11 @PHI								
12/19 CAR								
12/24 @CHI								
1/1 NYG								
TOTALS	3	2	1	0/0	0	0	0	0

						Ι	DEFI	ENSI	VE BACKS								
			41 V	Vill Blackmon					_			26 Ba	shaud Breeland				
	TOT	SOLO	ASST.	SACKS/YDS	PD	INT.	FR	FF		TOT	SOLO	ASST.	SACKS/YDS	PD	INT.	FR	FF
9/12 PIT	0	0	0	0/0	0	0	0	0	9/12 PIT	9	6	3	0/0	1	1	0	0
9/18 DAL	1	0	1	0/0	0	0	0	0	9/18 DAL	10	9	1	0/0	2	0	0	0
9/25 @NYG	3	2	1	0/0	0	0	0	1	9/25 @NYG	0	0	0	0/0	0	0	0	0
10/2 CLE	7	4	3	0/0	0	0	0	0	10/2 CLE			-	Inactive	-	-		
10/9 @BAL	2	2	0	0/0	0	0	0	0	10/9 @BAL				Inactive				
10/16 PHI	6	2	4	0.5/4	0	0	0	0	10/16 PHI	4	2	2	0/0	0	0	0	0
10/23 @DET	4	3	1	0/0	2	0	0	0	10/23 @DET	3	3	0	0/0	1	0	0	0
10/30 @CIN									10/30 @CIN								
11/13 MIN									11/13 MIN								
11/20 GB									11/20 GB								
11/24 @DAL									11/24 @DAL								
12/4 @ARI									12/4 @ARI								
12/11 @PHI									12/11 @PHI								
12/19 CAR									12/19 CAR								
12/24 @CHI									12/24 @CHI								
1/1 NYG									1/1 NYG								
TOTALS	23	13	10	0.5/4	2	0	0	1	TOTALS	26	20	6	0/0	4	1	0	0

_			30 Da	wid Bruton Jr.						36 Su'a Cravens							
	TOT	SOLO	ASST.	SACKS/YDS	PD	INT.	FR	FF		ТОТ	SOLO	ASST.	SACKS/YDS	PD	INT.	FR	FF
9/12 PIT	8	4	4	0/0	1	0	0	0	9/12 PIT	4	3	1	0/0	0	0	0	0
9/18 DAL	6	5	1	1/2	0	0	0	0	9/18 DAL	4	3	1	0/0	0	0	0	0
9/25 @NYG	9	8	1	0/0	1	0	0	0	9/25 @NYG	3	1	2	0/0	2	1	0	0
10/2 CLE	4	3	1	0/0	0	0	0	0	10/2 CLE	3	2	1	0/0	1	0	0	0
10/9 @BAL			Re	serve/Injured		-			10/9 @BAL	Inactive							
10/16 PHI			Re	serve/Injured					10/16 PHI	Inactive							
10/23 @DET			Re	serve/Injured					10/23 @DET	1	1	0	0/0	0	0	0	0
10/30 @CIN									10/30 @CIN								
11/13 MIN									11/13 MIN								
11/20 GB									11/20 GB								
11/24 @DAL									11/24 @DAL								
12/4 @ARI									12/4 @ARI								
12/11 @PHI									12/11 @PHI								
12/19 CAR									12/19 CAR								
12/24 @CHI									12/24 @CHI								
1/1 NYG									1/1 NYG								
TOTALS	27	20	7	1/2	2	0	0	0	TOTALS	15	10	5	0/0	3	1	0	0

			47 Q	uinton Dunbar						22 Deshazor Everett								
	ТОТ	SOLO	ASST.	SACKS/YDS	PD	INT.	FR	FF		ТОТ	SOLO	ASST.	SACKS/YDS	PD	INT.	FR	FF	
9/12 PIT	0	0	0	0/0	0	0	0	0	9/12 PIT	0	0	0	0/0	0	0	0	0	
9/18 DAL	0	0	0	0/0	0	0	0	0	9/18 DAL	1	1	0	0/0	0	0	0	0	
9/25 @NYG	3	3	0	0/0	1	1	0	0	9/25 @NYG	0	0	0	0/0	0	0	0	0	
10/2 CLE	3	2	1	0/0	0	0	1	0	10/2 CLE	0	0	0	0/0	0	0	0	0	
10/9 @BAL	5	5	0	0/0	0	0	0	0	10/9 @BAL	1	1	0	0/0	0	0	0	0	
10/16 PHI	1	1	0	0/0	0	0	0	0	10/16 PHI	0	0	0	0/0	0	0	0	0	
10/23 @DET	3	2	1	0/0	0	0	0	0	10/23 @DET		0	0	0/0	0	0	0	0	
10/30 @CIN									10/30 @CIN									
11/13 MIN									11/13 MIN									
11/20 GB									11/20 GB									
11/24 @DAL									11/24 @DAL									
12/4 @ARI									12/4 @ARI									
12/11 @PHI									12/11 @PHI									
12/19 CAR									12/19 CAR									
12/24 @CHI									12/24 @CHI									
1/1 NYG									1/1 NYG									
TOTALS	15	13	2	0/0	1	1	1	0	TOTALS	2	2	0	0/0	0	0	0	0	

							DEFI	ENSI	VE BACKS								
_			38 K	endall Fuller					_			23 I	DeAngelo Hall				
	ТОТ	SOLO	ASST.	SACKS/YDS	PD	INT.	FR	FF		TOT	SOLO	ASST.	SACKS/YDS	PD	INT.	FR	FF
9/12 PIT				Inactive					9/12 PIT	6	3	3	0/0	0	0	0	0
9/18 DAL				Inactive					9/18 DAL	5	3	2	0/0	1	0	0	0
9/25 @NYG				Inactive					9/25 @NYG	5	4	1	0/0	0	0	0	0
10/2 CLE	8	7	1	0/0	0	0	0	0	10/2 CLE		-	Re	serve/Injured	-	-		
10/9 @BAL	3	3	0	0/0	1	0	0	0	10/9 @BAL			Re	serve/Injured				
10/16 PHI	3	1	2	0/0	0	0	0	0	10/16 PHI			Re	serve/Injured				
10/23 @DET	0	0	0	0/0	0	0	0	0	10/23 @DET			Re	serve/Injured				
10/30 @CIN									10/30 @CIN								
11/13 MIN									11/13 MIN								
11/20 GB									11/20 GB								
11/24 @DAL									11/24 @DAL								
12/4 @ARI									12/4 @ARI								
12/11 @PHI									12/11 @PHI								
12/19 CAR									12/19 CAR								
12/24 @CHI									12/24 @CHI								
1/1 NYG									1/1 NYG								
TOTALS	14	11	3	0/0	1	0	0	0	TOTALS	16	10	6	0/0	1	0	0	0

_			29 D	uke Ihenacho								24 .	Josh Norman				
	ТОТ	SOLO	ASST.	SACKS/YDS	PD	INT.	FR	FF		ТОТ	SOLO	ASST.	SACKS/YDS	PD	INT.	FR	FF
9/12 PIT				Inactive					9/12 PIT	6	3	3	0/0	2	0	0	0
9/18 DAL	0	0	0	0/0	0	0	0	0	9/18 DAL	5	4	1	0/0	3	0	0	1
9/25 @NYG	3	3	0	0/0	0	0	0	0	9/25 @NYG	6	5	1	0/0	2	0	0	0
10/2 CLE	2	2	0	0/0	0	0	0	0	10/2 CLE	6	4	2	0/0	1	1	0	0
10/9 @BAL	9	8	1	0/0	1	0	0	0	10/9 @BAL	1	1	0	0/0	0	0	0	0
10/16 PHI	4	3	1	0/0	0	0	0	0	10/16 PHI	2	0	2	0/0	0	0	0	0
10/23 @DET	1	1	0	0/0	0	0	0	0	10/23 @DET	1	1	0	0/0	0	0	0	0
10/30 @CIN									10/30 @CIN								
11/13 MIN									11/13 MIN								
11/20 GB									11/20 GB								
11/24 @DAL									11/24 @DAL								
12/4 @ARI									12/4 @ARI								
12/11 @PHI									12/11 @PHI								
12/19 CAR									12/19 CAR								
12/24 @CHI									12/24 @CHI								
1/1 NYG									1/1 NYG								
TOTALS	19	17	2	0/0	1	0	0	0	TOTALS	27	18	9	0/0	8	1	0	1

			35 Da	ashaun Phillips								20	Greg Toler				
	ТОТ	SOLO	ASST.	SACKS/YDS	PD	INT.	FR	FF		ТОТ	SOLO	ASST.	SACKS/YDS	PD	INT.	FR	FF
9/12 PIT	2	1	1	0/0	0	0	0	0	9/12 PIT	0	0	0	0/0	0	0	0	0
9/18 DAL	5	3	2	0/0	0	0	1	0	9/18 DAL	1	0	1	0/0	0	0	0	0
9/25 @NYG	0	0	0	0/0	0	0	0	0	9/25 @NYG	1	1	0	0/0	0	0	1	0
10/2 CLE				Inactive	-	-			10/2 CLE	0	0	0	0/0	0	0	0	0
10/9 @BAL				Inactive					10/9 @BAL	4	4	0	0/0	0	0	0	0
10/16 PHI				Inactive					10/16 PHI	0	0	0	0/0	0	0	0	0
10/23 @DET				Inactive					10/23 @DET	0	0	0	0/0	1	0	0	0
10/30 @CIN									10/30 @CIN								
11/13 MIN									11/13 MIN								
11/20 GB									11/20 GB								
11/24 @DAL									11/24 @DAL								
12/4 @ARI									12/4 @ARI								
12/11 @PHI									12/11 @PHI								
12/19 CAR									12/19 CAR								
12/24 @CHI									12/24 @CHI								
1/1 NYG									1/1 NYG								
TOTALS	7	4	3	0/0	0	0	1	0	TOTALS	6	5	1	0/0	1	0	1	0

]	DEFH	NSI	VE BACKS								
			45	Josh Evans					_			39 Doi	nte Whitner Sr.				
	ТОТ	SOLO	ASST.	SACKS/YDS	PD	INT.	FR	FF		ТОТ	SOLO	ASST.	SACKS/YDS	PD	INT.	FR	FF
9/12 PIT			No	t With Team					9/12 PIT			No	t With Team				
9/18 DAL			No	t With Team					9/18 DAL			No	t With Team				
9/25 @NYG			No	t With Team					9/25 @NYG			No	t With Team				
10/2 CLE			No	t With Team					10/2 CLE			No	t With Team				
10/9 @BAL	0	0	0	0/0	0	0	0	0	10/9 @BAL	0	0	0	0/0	0	0	0	0
10/16 PHI	1	0	1	0/0	0	0	0	0	10/16 PHI	4	4	0	0/0	0	0	0	0
10/23 @DET				Inactive					10/23 @DET	8	4	4	0/0	0	0	0	0
10/30 @CIN									10/30 @CIN								
11/13 MIN									11/13 MIN								
11/20 GB									11/20 GB								
11/24 @DAL									11/24 @DAL								
12/4 @ARI									12/4 @ARI								
12/11 @PHI									12/11 @PHI								
12/19 CAR									12/19 CAR								
12/24 @CHI									12/24 @CHI								
1/1 NYG									1/1 NYG								
TOTALS	1	0	1	0/0	0	0	0	0	TOTALS	12	8	4	0/0	0	0	0	0

						KICKOFI	F RETURNS						
			41 Will B	Blackmon			_			25 Chris	Thompson		
	NO.	YDS	AVG.	FC	LG	TD		NO.	YDS	AVG.	FC	LG	TD
9/12 PIT	1	29	29.0	0	29	0	9/12 PIT	0	0	-	0	0	0
9/18 DAL	0	0	-	0	0	0	9/18 DAL	1	28	28.0	0	28	0
9/25 @NYG	0	0	-	0	0	0	9/25 @NYG	1	25	25.0	0	25	0
10/2 CLE	0	0	-	0	0	0	10/2 CLE	1	26	26.0	0	26	0
10/9 @BAL	1	45	45.0	0	45	0	10/9 @BAL	0	0	-	0	0	0
10/16 PHI	1	18	18.0	0	18	0	10/16 PHI	2	34	17.0	0	22	0
10/23 @DET	0	0	-	0	0	0	10/23 @DET	0	0	-	0	0	0
10/30 @CIN							10/30 @CIN						
11/13 MIN							11/13 MIN						
11/20 GB							11/20 GB						
11/24 @DAL							11/24 @DAL						
12/4 @ARI							12/4 @ARI						
12/11 @PHI							12/11 @PHI						
12/19 CAR							12/19 CAR						
12/24 @CHI							12/24 @CHI						
1/1 NYG							1/1 NYG						
TOTALS	3	92	30.7	0	45	0	TOTALS	5	113	22.6	0	28	0

			19 Rash	ad Ross			_			84 Nil	es Paul		
	NO.	YDS	AVG.	FC	LG	TD		NO.	YDS	AVG.	FC	LG	TD
9/12 PIT			Inac	ctive			9/12 PIT	0	0	0.0	0	0	0
9/18 DAL			Inac	ctive			9/18 DAL	1	14	14.0	0	14	0
9/25 @NYG	0	0	-	0	0	0	9/25 @NYG	0	0	-	0	0	0
10/2 CLE	0	0	-	0	0	0	10/2 CLE	0	0	-	0	0	0
10/9 @BAL	0	0	-	0	0	0	10/9 @BAL	0	0	-	0	0	0
10/16 PHI	0	0	-	0	0	0	10/16 PHI	0	0	-	0	0	0
10/23 @DET			Inac	ctive			10/23 @DET	0	0	-	0	0	0
10/30 @CIN							10/30 @CIN						
11/13 MIN							11/13 MIN						
11/20 GB							11/20 GB						
11/24 @DAL							11/24 @DAL						
12/4 @ARI							12/4 @ARI						
12/11 @PHI							12/11 @PHI						
12/19 CAR							12/19 CAR						
12/24 @CHI							12/24 @CHI						
1/1 NYG							1/1 NYG						
TOTALS	0	0	0	0	0	0	TOTALS	1	14	14.0	0	14	0

						PUNT F	RETURNS						
			80 Jamison	n Crowder			_			19 Rash	ad Ross		
	NO.	YDS	AVG.	FC	LG	TD		NO.	YDS	AVG.	FC	LG	TD
9/12 PIT	1	17	17.0	1	17	0	9/12 PIT			Inac	ctive		
9/18 DAL	2	30	15.0	0	21	0	9/18 DAL			Inac	ctive		
9/25 @NYG	2	58	29.0	0	50	0	9/25 @NYG	0	0	-	0	0	0
10/2 CLE	0	0	-	0	0	0	10/2 CLE	0	0	-	0	0	0
10/9 @BAL	2	89	44.5	1	85t	1	10/9 @BAL	0	0	-	0	0	0
10/16 PHI	3	13	4.3	2	8	0	10/16 PHI	0	0	-	0	0	0
10/23 @DET	0	0	-	0	0	0	10/23 @DET			Inac	ctive		
10/30 @CIN							10/30 @CIN						
11/13 MIN							11/13 MIN						
11/20 GB							11/20 GB						
11/24 @DAL							11/24 @DAL						
12/4 @ARI							12/4 @ARI						
12/11 @PHI							12/11 @PHI						
12/19 CAR							12/19 CAR						
12/24 @CHI							12/24 @CHI						
1/1 NYG							1/1 NYG						
TOTALS	10	207	20.7	4	85	1	TOTALS	0	0	0	0	0	0

			47 Quinto	on Dunbar						41 Will H	Blackmon		
	NO.	YDS	AVG.	FC	LG	TD		NO.	YDS	AVG.	FC	LG	TD
9/12 PIT	0	0	-	0	0	0	9/12 PIT	0	0	-	0	0	0
9/18 DAL	0	0	-	0	0	0	9/18 DAL	0	0	-	0	0	0
9/25 @NYG	1	0	0.0	0	0	0	9/25 @NYG	0	0	-	0	0	0
10/2 CLE	0	0	-	0	0	0	10/2 CLE	0	0	-	0	0	0
10/9 @BAL	0	0	-	0	0	0	10/9 @BAL	0	0	-	0	0	0
10/16 PHI	0	0	-	0	0	0	10/16 PHI	0	0	-	0	0	0
10/23 @DET	0	0	-	0	0	0	10/23 @DET	1	16	16.0	1	16	0
10/30 @CIN							10/30 @CIN						
11/13 MIN							11/13 MIN						
11/20 GB							11/20 GB						
11/24 @DAL							11/24 @DAL						
12/4 @ARI							12/4 @ARI						
12/11 @PHI							12/11 @PHI						
12/19 CAR							12/19 CAR						
12/24 @CHI							12/24 @CHI						
1/1 NYG							1/1 NYG						
TOTALS	1	0	0.0	0	0	0	TOTALS	1	16	16.0	1	16	0

													KICK	JIN(4 2											
												3 D	istin	Нор	okins											
				Ur	nder	20	20	-29	Yds	30	-39 \	Yds	40-	-49 `	Yds	50)+ Y	ds		Tota	l	OPPO	NENTS	' KICKOI	FF RET	URNS
	XP	-	XPA	FG	-	FGA	FG	-	FGA	FG	-	FGA	FG	-	FGA	FG	-	FGA	FG	-	FGA	NO.	YDS	AVG.	ТВ	TD
9/12 PIT	1	-	1	0	-	0	0	-	0	2	-	2	1	-	1	0	-	0	3	-	3	1	18	18.0	4	0
9/18 DAL	2	-	2	0	-	0	2	-	2	1	-	1	0	-	0	0	-	0	3	-	3	2	52	26.0	4	0
9/25 @NYG	2	-	2	0	-	0	1	-	1	2	-	2	2	-	2	0	-	0	5	-	5	1	15	15.0	7	0
10/2 CLE	4	-	4	0	-	0	0	-	0	0	-	0	1	-	1	0	-	0	1	-	1	1	17	17.0	5	0
10/9 @BAL	1	-	2	0	-	0	1	-	1	0	-	0	0	-	0	0	-	1	1	-	2	1	19	19.0	3	0
10/16 PHI	3	-	3	0	-	0	0	-	0	1	-	1	0	-	0	1	-	1	2	-	2	2	111	55.5	4	1
10/23 @DET	2	-	2	0	-	0	0	-	0	1	-	1	0	-	1	0	-	0	1	-	2	0	0	-	3	0
10/30 @CIN																										
11/13 MIN																										
11/20 GB																										
11/24 @DAL																										
12/4 @ARI																										
12/11 @PHI																										
12/19 CAR																										
12/24 @CHI																										
1/1 NYG																										
TOTALS	15	-	16	0	-	0	4	-	4	7	-	7	4	-	5	1	-	2	16	-	18	8	232	29.0	30	1
	9	93.79	6		0.0%	6	1	.00.0)%	1	00.0	%	8	80.09	%	4	50.0	%		88.9	%					

						PUNTI	NG						
						5 Tress	Way						
				GROSS	NET		INSIDE			OPPONEN	NTS' PUNT	RETURNS	
	NO.	YDS	LG	AVG.	AVG.	ТВ	20	BLK	NO.	YDS	AVG.	FC	TD
9/12 PIT	1	27	27	27.0	27.0	0	1	0	0	0	-	1	0
9/18 DAL	2	75	43	37.5	34.0	0	1	0	1	7	7.0	0	0
9/25 @NYG	2	91	56	45.5	38.5	0	0	0	1	14	14.0	0	0
10/2 CLE	3	146	59	48.7	42.0	0	2	0	2	20	10.0	0	0
10/9 @BAL	6	253	61	42.2	35.5	2	2	0	1	0	0.0	0	0
10/16 PHI	4	211	58	52.8	40.0	1	1	0	3	31	10.3	0	0
10/23 @DET	2	86	59	43.0	33.0	1	1	0	0	0	-	1	0
10/30 @CIN													
11/13 MIN													
11/20 GB													
11/24 @DAL													
12/4 @ARI													
12/11 @PHI													
12/19 CAR													
12/24 @CHI													
1/1 NYG													
TOTALS	20	889	61	44.5	36.9	4	8	0	8	72	9.0	2	0

			TAKEAWAYS			
			REDSKINS			
	TAKEAWAY	FORCED BY	REC'D BY/INTERCEPTOR	DOWN-DIST-YD LINE-QT	RT YDS	PTS OFF
9/12 PIT	Interception	(Ben Roethlisberger)	Bashaud Breeland	2-10-WAS 46-1	26	3
9/18 DAL	Fumble	Josh Norman (Ezekiel Elliott)	Dashaun Phillips	2-1-DAL 34-3	0	3
9/25 @NYG	Fumble	Will Blackmon (Shane Vereen)	Greg Toler	2-27-WAS 47-2	0	0
9/25 @NYG	Interception	(Eli Manning)	Quinton Dunbar	1-10-WAS 15-4	0	0
9/25 @NYG	Interception	(Eli Manning)	Su'a Cravens	1-10-NYG 39-4	2	0
10/2 CLE	Fumble	Will Compton (Malcolm Johnson)	Quinton Dunbar	1-10-WAS 16-3	0	7
10/2 CLE	Fumble	Ziggy Hood (Duke Johnson)	Will Compton	2-2-50-4	0	0
10/2 CLE	Interception	(Cody Kessler)	Josh Norman	2-2-CLE 10-4	1	7
10/9 @BAL	Fumble	Ty Nsekhe (C.J. Mosley)	(Touchback)	2-8-WAS 3-3	0	3
10/16 PHI			None			
10/23 @DET			None			

OPPONENTS

	TAKEAWAY	FORCED BY (REDSKIN)	REC'D BY/INTERCEPTOR	DOWN-DIST-YD LINE-QT	RT YDS	PTS OFF
9/12 PIT	Interception	(Kirk Cousins)	Ryan Shazier	1-10-WAS 44-3	0	7
9/12 PIT	Interception	(Kirk Cousins)	James Harrison	3-3-PIT 3-4	0	0
9/18 DAL	Interception	(Kirk Cousins)	Barry Church	3-6-DAL 6-4	0	7
9/25 @NYG	Fumble	(Quinton Dunbar muffed punt)	Dwayne Harris	4-6-NYG 29-1	0	7
10/2 CLE	Interception	(Kirk Cousins)	Jamar Taylor	1-10-WAS 25-2	29	7
10/9 @BAL	Fumble	Zachary Orr (Matt Jones)	Zachary Orr	1-10-WAS 17-2	0	0
10/9 @BAL	Interception	(Kirk Cousins)	C.J. Mosley	2-8-WAS 3-3	12	0
10/16 PHI	Interception	(Kirk Cousins)	Malcolm Jenkins	1-10-PHI 38-2	64t	7
10/23 @DET	Fumble	Brandon Copeland (Matt Jones)	Tavon Wilson	1-7-DET 7-1	0	3
10/23 @DET	Fumble	Aborted (Kirk Cousins)	Kerry Hyder	3-1-DET 34-3	0	3

		SCORING DRIVES						
		REDSKINS						
	OBTAINED	SCORING PLAY	PLAYS	YDS	DRIVE TIME	WAS-OPP	QT	REMAINING
9/12 PIT	Punt	D. Hopkins 31 yd. Field Goal	9	54	3:24	3-0	1	6:01
9/12 PIT	Intercception	D. Hopkins 40 yd. Field Goal	5	14	2:38	6-0	1	1:13
9/12 PIT	Kickoff	D. Hopkins 34 yd. Field Goal	9	52	5:00	9-24	3	6:01
9/12 PIT	Punt	C. Thompson 1 yd. run (D. Hopkins kick)	7	77	2:18	16-24	4	13:05
9/18 DAL	Kickoff	M. Jones 14 yd. run (D. Hopkins kick)	8	75	3:31	7-10	2	13:08
9/18 DAL	Kickoff	D. Hopkins 36 yd. Field Goal	12	56	4:08	10-13	2	0:31
9/18 DAL	Kickoff	J. Crowder 11 yd. pass from K. Cousins (D. Hopkins kick)	8	75	3:44	17-13	3	11:16
9/18 DAL	Kickoff	D. Hopkins 29 yd. Field Goal	7	27	3:35	20-20	3	2:06
9/18 DAL	Fumble	D. Hopkins 22 yd. Field Goal	5	30	1:35	23-20	3	0:07
9/25 @NYG	Kickff	D. Hopkins 49 yd. Field Goal	7	29	2:43	3-7	1	9:35
9/25 @NYG	Kickoff	D. Hopkins 33 yd. Field Goal	11	60	5:45	6-14	1	0:25
9/25 @NYG	Punt	D. Hopkins 45 yd. Field Goal	7	9	3:58	9-14	2	8:34
9/25 @NYG	Kickoff	D. Jackson 44 yd. pass from K. Cousins (D. Hopkins kick)	2	75	0:32	16-21	2	3:40
9/25 @NYG	Punt	J. Crowder 55 yd. pass from K. Cousins (D. Hopkins kick)	3	50	1:17	23-21	3	9:45
9/25 @NYG	Kickoff	D. Hopkins 25 yd. Field Goal	15	68	6:32	26-24	4	14:57
9/25 @NYG	Kickoff	D. Hopkins 37 yd. Field Goal	10	56	6:02	29-27	4	1:51
10/2 CLE	Kickoff	J. Reed 8 yd. pass from K. Cousins (D. Hopkins kick)	12	75	7:20	7-0	1	7:40
10/2 CLE	Punt	J. Reed 9 yd. pass from K. Cousins (D. Hopkins kick)	8	80	4:14	14-0	1	0:27
10/2 CLE	Kickoff	D. Hopkins 49 yd. Field Goal	10	32	5:26	17-14	2	2:29
10/2 CLE	Fumble	C. Thompson 5 yd. pass from K. Cousins (D. Hopkins kick)	10	91	5:28	24-20	4	10:39
10/2 CLE	Intercception	M. Jones 1 yd. run (D. Hopkins kick)	4	39	2:03	31-20	4	4:25
10/9 @BAL	Punt	P. Garçon 21 yd. pass from K. Cousins (D. Hopkins kick)	3	50	1:33	13-10	3	8:28
10/9 @BAL	Fumble	D. Hopkins 27 yd. Field Goal	11	72	5:55	16-10	3	0:14
10/16 PHI	Punt	J. Crowder 16 yd. pass from K. Cousins (D. Hopkins kick)	3	71	1:31	7-0	1	0:51
10/16 PHI	Punt	V. Davis 13 yd. pass from K. Cousins (D. Hopkins kick)	9	90	5:31	14-0	2	7:48
10/16 PHI	Kickoff	M. Jones 1 yd. run (D. Hopkins kick)	13	75	3:49	21-14	2	0:06
10/16 PHI	Kickoff	D. Hopkins 32 yd. Field Goal	12	65	6:20	24-14	3	8:40
10/16 PHI	Kickoff	D. Hopkins 50 yd. Field Goal	7	58	3:13	27-17	4	9:43
10/23 @DET	Punt	D. Hopkins 38 yd. Field Goal	10	51	3:17	3-3	2	0:00
10/23 @DET	Kickoff	R. Kelley 1 yd. pass from K. Cousins (D. Hopkins kick)	9	75	4:50	10-13	4	8:20
10/23 @DET	Punt	K. Cousins 19 yd. run (D. Hopkins kick)	9	76	4:15	17-13	4	1:05

		SCORING DRIVES						
		OPPONENTS						
	OBTAINED	SCORING PLAY	PLAYS	YDS	DRIVE TIME	WAS-OPP	QT	REMAINING
9/12 PIT	Kickoff	A. Brown 29 yd. pass from B. Roethlisberger (C. Boswell kick)	11	75	5:58	6-7	2	10:18
9/12 PIT	Downs	E. Rogers 3 yd. pass from B. Roethlisberger (C. Boswell kick)	14	67	5:52	6-14	2	0:31
9/12 PIT	Kickoff	C. Boswell 46 yd. Field Goal	8	47	3:42	6-17	3	11:23
9/12 PIT	Interception	A. Brown 26 yd. pass from B. Roethlisberger (C. Boswell kick)	5	75	2:04	6-24	3	7:08
9/12 PIT	Kickoff	D. Williams 15 yd. run (C. Boswell kick)	13	73	7:13	16-31	4	5:55
9/12 PIT	Downs	D. Williams 6 yd. run (C. Boswell kick)	6	45	2:23	16-38	4	1:54
9/18 DAL	Kickoff	D. Bailey 22 yd. Field Goal	13	76	5:35	0-3	1	9:25
9/18 DAL	Punt	E. Elliott 1 yd. run (D. Bailey kick)	9	94	5:13	0-10	1	1:39
9/18 DAL	Punt	D. Bailey 31 yd. Field Goal	10	43	4:31	7-13	2	4:34
9/18 DAL	Kickoff	D. Prescott 6 yd. run (D. Bailey kick)	10	75	5:35	17-20	3	5:41
9/18 DAL	Interception	A. Morris 4 yd. run (D. Bailey kick)	11	80	5:50	23-27	4	4:45
9/25 @NYG	Muffed Punt	S. Vereen 1 yd. run (J. Brown kick)	3	28	1:05	0-7	1	12:18
9/25 @NYG	Kickoff	S. Shepard 23 yd. pass from E. Manning (J. Brown kick)	8	75	3:25	3-14	1	6:10
9/25 @NYG	Kickoff	O. Darkwa 2 yd. run (J. Brown kick)	8	75	4:22	9-21	2	4:12
9/25 @NYG	Kickoff	J. Brown 29 yd. Field Goal	9	64	3:16	23-24	3	6:29
9/25 @NYG	Punt	J. Brown 30 yd. Field Goal	9	58	3:07	26-27	4	7:53
10/2 CLE	Kickoff	I. Crowell 2 yd. run (C. Parkey kick)	12	81	5:54	14-7	2	9:33
10/2 CLE	Interception	T. Pryor 9 yd. pass from C. Kessler (C. Parkey kick)	3	12	1:25	14-14	2	7:55
10/2 CLE	Kickoff	C. Parkey 51 yd. Field Goal	7	42	2:29	17-17	2	0:00
10/2 CLE	Kickoff	C. Parkey 45 yd. Field Goal	11	48	5:35	17-20	3	9:25
10/9 @BAL	Kickoff	C. Gillmore 7 yd. pass from J. Flacco (J. Tucker kick)	9	75	4:47	0-7	1	10:13
10/9 @BAL	Kickoff	J. Tucker 31 yd. Field Goal	12	71	4:56	6-10	2	14:56
10/16 PHI	Punt	C. Sturgis 38 yd. Field Goal	9	70	3:50	24-17	4	12:56
10/16 PHI	Kickoff	C. Sturgis 28 yd. Field Goal	8	69	4:23	27-20	4	5:20
10/23 @DET	Fumble	M. Prater 43 yd. Field Goal	10	55	5:43	0-3	2	9:37
10/23 @DET	Punt	Z. Zenner 1 yd. run (M. Prater kick)	7	86	2:53	3-10	3	7:20
10/23 @DET	Fumble	M. Prater 27 yd. Field Goal	10	53	5:12	3-13	4	13:10
10/23 @DET	Kickoff	A. Boldin 18 yd. pass from M. Stafford (M. Prater kick)	6	75	0:49	17-20	4	0:16

								REDS	SKINS						
				FIELD	GOAL	PUI	NTS	I	LOST DRIVE	2		DRIVE ENDS			
	Total	TD	FG	Missed	Blk	No.	Blk	Downs	Fumble	Int.	Safety	Half/Game	Pts.	Scoring %	1st Drive
9/12 PIT	10	1	3	0	0	1	0	2	0	2	0	1/0	16	40.0%	Punt
9/18 DAL	10	2	3	0	0	2	0	1	0	1	0	0/1	23	50.0%	Punt
9/25 @NYG	11	2	5	0	0	2	0	0	0	0	0	1/1	29	63.6%	Field Goal
10/2 CLE	9	4	1	0	0	3	0	0	0	1	0	0/0	31	55.6%	Touchdown
10/9 @BAL	13	1	1	1	0	6	0	1	1	1	0	0/1	16	15.4%	Punt
10/16 PHI	11	3	2	0	0	4	0	0	0	1	0	0/1	27	45.5%	Punt
10/23 @DET	9	2	1	1	0	2	0	0	2	0	0	0/1	17	33.3%	Punt
10/30 @CIN															
11/13 MIN															
11/20 GB															
11/24 @DAL															
12/4 @ARI															
12/11 @PHI															
12/19 CAR															
12/24 @CHI															
1/1 NYG															
TOTALS	73	15	16	2	0	20	0	4	3	6	0	2/5	159	42.5%	

								OPPO	NENTS						
				FIELD	GOAL	PUI	NTS	I	OST DRIVE	2		DRIVE ENDS			
	Total	TD	FG	Missed	Blk	No.	Blk	Downs	Fumble	Int.	Safety	Half/Game	Pts.	Scoring %	1st Drive
9/12 PIT	10	5	1	0	0	2	0	0	0	1	0	0/1	38	60.0%	Punt
9/18 DAL	10	3	2	0	0	3	0	0	1	0	0	1/0	27	50.0%	Field Goal
9/25 @NYG	11	3	2	0	0	3	0	0	1	2	0	0/0	27	45.5%	Punt
10/2 CLE	10	2	2	0	0	1	0	1	2	1	0	0/1	20	40.0%	Punt
10/9 @BAL	13	1	1	0	0	8	0	2	0	0	0	1/0	10	15.4%	Touchdown
10/16 PHI	10	1	2	0	0	6	0	0	0	0	0	1/0	20	30.0%	Punt
10/23 @DET	8	2	2	1	0	3	0	0	0	0	0	0/0	20	50.0%	Punt
10/30 @CIN															
11/13 MIN															
11/20 GB															
11/24 @DAL															
12/4 @ARI															
12/11 @PHI															
12/19 CAR															
12/24 @CHI															
1/1 NYG															
TOTALS	72	17	12	1	0	26	0	3	4	4	0	3/2	162	40.3%	

				OPENIN	G DRIVES				
		REDS	SKINS		_		OPPO	NENTS	
	PLAYS	YDS	TIME	RESULTS		PLAYS	YDS	TIME	RESULTS
9/12 PIT	7	35	3:44	Punt	9/12 PIT	3	8	1:56	Punt
9/18 DAL	5	37	2:33	Punt	9/18 DAL	13	76	5:35	Field Goal
9/25 @NYG	7	29	2:43	Field Goal	9/25 @NYG	3	4	1:37	Punt
10/2 CLE	12	75	7:20	Touchdown	10/2 CLE	6	20	2:59	Punt
10/9 @BAL	4	21	1:57	Punt	10/9 @BAL	9	75	4:47	Touchdown
10/16 PHI	6	24	3:10	Punt	10/16 PHI	6	17	3:43	Punt
10/23 @DET	9	26	5:19	Punt	10/23 @DET	3	9	1:07	Punt
10/30 @CIN					10/30 @CIN				
11/13 MIN					11/13 MIN				
11/20 GB					11/20 GB				
11/24 @DAL					11/24 @DAL				
12/4 @ARI					12/4 @ARI				
12/11 @PHI					12/11 @PHI				
12/19 CAR					12/19 CAR				
12/24 @CHI					12/24 @CHI				
1/1 NYG					1/1 NYG				

				IN THE REI	O ZONE				
				REDSK	INS				
	POSS	TD	FG	MISS/BLK FG	INT	FUM	DOWNS	HALF/GAME	AVG. POINTS
9/12 PIT	4	1	2	0/0	1	0	0	0/0	3.0
9/18 DAL	5	2	2	0/0	1	0	0	0/0	3.6
9/25 @NYG	4	0	3	0/0	0	0	0	1/0	2.3
10/2 CLE	5	4	1	0/0	0	0	0	0/0	5.4
10/9 @BAL	1	0	1	0/0	0	0	0	0/0	3.0
10/16 PHI	5	3	1	0/0	0	0	0	0/1	4.2
10/23 @DET	3	2	0	0/0	0	1	0	0/0	4.0
10/30 @CIN									
11/13 MIN									
11/20 GB									
11/24 @DAL									
12/4 @ARI									
12/11 @PHI									
12/19 CAR									
12/24 @CHI									
1/1 NYG									
TOTALS	27	12	10	0/0	2	0	0	1/1	3.8

				OPPONE	INTS				
	POSS	TD	FG	MISS/BLK FG	INT	FUM	DOWNS	HALF/GAME	AVG. POINTS
9/12 PIT	3	3	0	0/0	0	0	0	0/0	6.0
9/18 DAL	5	3	2	0/0	0	0	0	0/0	4.8
9/25 @NYG	5	2	2	0/0	1	0	0	0/0	3.6
10/2 CLE	3	2	0	0/0	0	1	0	0/0	4.0
10/9 @BAL	3	1	1	0/0	0	0	1	0/0	3.0
10/16 PHI	1	0	1	0/0	0	0	0	1/0	3.0
10/23 @DET	3	2	1	0/0	0	0	0	0/0	5.0
10/30 @CIN									
11/13 MIN									
11/20 GB									
11/24 @DAL									
12/4 @ARI									
12/11 @PHI									
12/19 CAR									
12/24 @CHI									
1/1 NYG									
TOTALS	23	13	7	0/0	1	1	1	1/0	4.3

													3	RD .	DOV	VN I	0) 0) 0	ICI	EN	CY														
															R	EDS	SKIP	NS																
	3	&	1	3	&	2	3	&	3	3	&	4	3	&	5	3	&	6	3	&	7	3	&	8	3	&	9	3	&	10+	CO	NV/	ATT	%
9/12 PIT	0	-	0	1	-	1	0	-	1	0	-	0	0	-	0	0	-	2	1	-	1	0	-	0	0	-	1	1	-	4	3	-	10	30.0%
9/18 DAL	0	-	1	1	-	1	1	-	1	1	-	2	0	-	0	0	-	1	1	-	3	0	-	0	0	-	0	1	-	3	5	-	12	41.7%
9/25 @NYG	1	-	1	0	-	2	0	-	1	3	-	6	0	-	1	1	-	1	0	-	1	0	-	0	0	-	0	2	-	3	7	-	16	43.8%
10/2 CLE	3	-	3	0	-	0	0	-	0	0	-	0	0	-	0	0	-	0	0	-	0	0	-	0	1	-	1	0	-	4	4	-	8	50.0%
10/9 @BAL	1	-	6	1	-	1	0	-	0	1	-	3	0	-	0	0	-	1	0	-	0	0	-	0	0	-	1	0	-	0	3	-	12	25.0%
10/16 PHI	1	-	1	0	-	2	0	-	0	0	-	0	2	-	2	0	-	0	2	-	2	1	-	2	1	-	1	0	-	3	7	-	13	53.8%
10/23 @DET	4	-	5	1	-	1	1	-	2	1	-	1	0	-	0	1	-	1	0	-	0	0	-	0	1	-	2	0	-	3	9	-	15	60.0%
10/30 @CIN																																		
11/13 MIN																																		
11/20 GB																																		
11/24 @DAL																																		
12/4 @ARI																																		
12/11 @PHI																																		
12/19 CAR																																		
12/24 @CHI																																		
1/1 NYG																																		
TOTALS	10	-	17	4	-	8	2	-	5	6	-	12	2	-	3	2	-	6	4	-	7	1	-	2	3	-	6	4	-	20	38	-	86	44.2%
	4	58.8%	6	4	50.09	%	4	40.09	%	4	50.0%	6	6	6.79	%	3	3.3%	%		57.19	6		50.0%	6	5	0.0%	6		20.0	%				
		3RD & 1-3											3RI)&	4-6								-	3RD	& 7	+								
		16	-	30		5	3.3%	ó			10	-	21		4	7.6%	6				12	-	35			3	4.3%	%						

															OP	POI	NEN	JTS																
	3	&	1	3	&	2	3	&	3	3	&	4	3	&	5	3	&	6	3	&	7	3	&	8	3	&	9	3	&	10+	CO	NV	/ATT	%
9/12 PIT	3	-	3	0	-	1	2	-	3	1	-	2	1	-	2	0	-	0	0	-	0	1	-	2	0	-	0	1	-	1	9	-	14	64.3%
9/18 DAL	1	-	2	0	-	0	0	-	0	1	-	2	0	-	1	0	-	0	0	-	1	1	-	1	1	-	1	2	-	4	6	-	12	50.0%
9/25 @NYG	0	-	0	1	-	1	0	-	0	0	-	0	0	-	0	0	-	1	0	-	0	1	-	1	0	-	1	2	-	5	4	-	9	44.4%
10/2 CLE	1	-	1	0	-	0	1	-	1	0	-	0	0	-	1	0	-	1	1	-	2	1	-	1	2	-	2	2	-	3	8	-	12	66.7%
10/9 @BAL	1	-	2	1	-	2	1	-	1	0	-	1	0	-	0	0	-	1	0	-	0	0	-	2	0	-	1	0	-	5	3	-	15	20.0%
10/16 PHI	0	-	0	1	-	1	0	-	0	1	-	2	0	-	0	0	-	1	0	-	0	0	-	0	1	-	3	1	-	5	4	-	12	33.3%
10/23 @DET	0	-	1	0	-	1	0	-	0	0	-	0	0	-	0	1	-	2	0	-	0	0	-	2	1	-	1	1	-	2	3	-	9	33.3%
10/30 @CIN																																		
11/13 MIN																																		
11/20 GB																																		
11/24 @DAL																																		
12/4 @ARI																																		
12/11 @PHI																																		
12/19 CAR																																		
12/24 @CHI																																		
1/1 NYG																																		
TOTALS	6	-	9	3	-	6	4	-	5	3	-	7	1	-	4	1	-	6	1	-	3	4	-	9	5	-	9	9	-	25	37	-	83	44.6%
	(56.79	6	-	50.09	%		80.09	%	4	42.9%	ó	2	5.0%	6	1	6.79	%	3	3.3%	6	4	44.4%		5	5.6%	6		36.0	%				
				3R)	D &	1-3							3RE	84	4-6								3	RD	& 7-	+								
		13	-	20		6	5.0%	6			5	-	17		2	9.4%	ó				19	-	46			4	1.39	%						

GAME-BY-GAME INDIVIDUAL HIGHS

				REDSKINS				
		PASSING		RUS	HING	RECE	IVING	TACKLES
	Yards	Attempts	Completions	Yards	Attempts	Yards	Receptions	Total
9/12 PIT	K. Cousins (329)	K. Cousins (43)	K. Cousins (30)	M. Jones (24)	M. Jones (7)	D. Jackson (102)	J. Reed (7)	M. Foster (14)
9/18 DAL	K. Cousins (364)	K. Cousins (46)	K. Cousins (28)	M. Jones (61)	M. Jones (13)	J. Reed (70)	J. Crowder (6)	Multiple (10)
9/25 @NYG	K. Cousins (296)	K. Cousins (35)	K. Cousins (21)	M. Jones (65)	M. Jones (17)	D. Jackson (96)	Multiple (5)	D. Bruton Jr. (9)
10/2 CLE	K. Cousins (183)	K. Cousins (27)	K. Cousins (21)	M. Jones (117)	M. Jones (22)	J. Reed (73)	J. Reed (9)	W. Compton (11)
10/9 @BAL	K. Cousins (260)	K. Cousins (41)	K. Cousins (29)	M. Jones (31)	M. Jones (14)	P. Garçon (56)	J. Reed (8)	Multiple (9)
10/16 PHI	K. Cousins (263)	K. Cousins (34)	K. Cousins (18)	M. Jones (135)	M. Jones (16)	P. Garçon (77)	P. Garçon (6)	Multiple (6)
10/23 @DET	K. Cousins (301)	K. Cousins (39)	K. Cousins (30)	C. Thompson (73)	C. Thompson (12)	J. Crowder (108)	Multiple (7)	D. Whitner Sr. (8)
10/30 @CIN								
11/13 MIN								
11/20 GB								
11/24 @DAL								
12/4 @ARI								
12/11 @PHI								
12/19 CAR								
12/24 @CHI								
1/1 NYG								

OPPONENTS

				000000000				
		PASSING		RUS	HING	RECE	IVING	TACKLES
	Yards	Attempts	Completions	Yards	Attempts	Yards	Receptions	Total
9/12 PIT	B. Roethlisberger (300)	B. Roethlisberger (37)	B. Roethlisberger (27)	D. Williams (143)	D. Williams (26)	A. Brown (126)	A. Brown (8)	L. Timmons (8)
9/18 DAL	D. Prescott (292)	D. Prescott (30)	D. Prescott (22)	E. Elliott (83)	E. Elliott (21)	D. Bryant (102)	D. Bryant (7)	S. Lee (10)
9/25 @NYG	E. Manning (350)	E. Manning (38)	E. Manning (25)	S. Vereen (67)	S. Vereen (11)	O. Beckham Jr. (121)	O. Beckham Jr. (7)	D. Harrison (10)
10/2 CLE	C. Kessler (223)	C. Kessler (40)	C. Kessler (28)	I. Crowell (112)	I. Crowell (15)	G. Barnidge (57)	G. Barnidge (7)	Multiple (7)
10/9 @BAL	J. Flacco (210)	J. Flacco (46)	J. Flacco (30)	T. West (95)	T. West (11)	M. Wallace (63)	Multiple (7)	L. Webb (7)
10/16 PHI	C. Wentz (179)	C. Wentz (22)	C. Wentz (11)	R. Mathews (60)	R. Mathews (9)	J. Matthews (75)	Multiple (3)	R. McLeod (14)
10/23 @DET	M. Stafford (266)	M. Stafford (29)	M. Stafford (18)	J. Forsett (33)	Z. Zenner (9)	M. Jones (94)	G. Tate (6)	T. Whitehead (12)
10/30 @CIN								
11/13 MIN								
11/20 GB								
11/24 @DAL								
12/4 @ARI								
12/11 @PHI								
12/19 CAR								
12/24 @CHI								
1/1 NYG								

-				OVERALL				
		PASSING		RUS	HING	RECE	IVING	TACKLES
	Yards	Attempts	Completions	Yards	Attempts	Yards	Receptions	Total
9/12 PIT	K. Cousins (329)	K. Cousins (43)	K. Cousins (30)	D. Williams (143)	D. Williams (26)	A. Brown (126)	A. Brown (8)	M. Foster (14)
9/18 DAL	K. Cousins (364)	K. Cousins (46)	K. Cousins (28)	E. Elliott (83)	E. Elliott (21)	D. Bryant (102)	D. Bryant (7)	Multiple (10)
9/25 @NYG	E. Manning (350)	E. Manning (38)	E. Manning (25)	S. Vereen (67)	M. Jones (17)	O. Beckham Jr. (121)	O. Beckham Jr. (7)	D. Harrison (10)
10/2 CLE	C. Kessler (223)	C. Kessler (40)	C. Kessler (28)	M. Jones (117)	M. Jones (22)	J. Reed (73)	J. Reed (9)	W. Compton (11)
10/9 @BAL	K. Cousins (260)	J. Flacco (46)	J. Flacco (30)	T. West (95)	T. West (11)	M. Wallace (63)	J. Reed (8)	Multiple (9)
10/16 PHI	K. Cousins (263)	K. Cousins (34)	K. Cousins (18)	M. Jones (135)	M. Jones (16)	P. Garçon (77)	P. Garçon (6)	R. McLeod (14)
10/23 @DET	K. Cousins (301)	K. Cousins (39)	K. Cousins (30)	C. Thompson (73)	C. Thompson (12)	J. Crowder (108)	Multiple (7)	T. Whitehead (12)
10/30 @CIN								
11/13 MIN								
11/20 GB								
11/24 @DAL								
12/4 @ARI								
12/11 @PHI								
12/19 CAR								
12/24 @CHI								
1/1 NYG								

		REGULAR SEASON HIGHS /	LOWS	
	R	EDSKINS	OP	PONENTS
	HIGH	LOW	HIGH	LOW
Points	31 vs. CLE	16 (multiple), last @ BAL	38 vs. PIT	10 @ BAL
First Downs	26 (multiple), last @ DET	18 (multiple), last @ BAL	28 @ NYG	12 vs. PHI
Total Offense	493 vs. PHI	301 vs. CLE	457 @ NYG	239 vs. PHI
Net Yards Rushing	230 vs. PHI	55 vs. PIT	163 vs. CLE	94 (multiple), last @ DET
Net Yards Passing	350 vs. DAL	156 vs. CLE	337 @ NYG	145 vs. PHI
Offensive Plays	70 @ DET	55 vs. PIT	69 (multiple), last @ BAL	48 vs. PHI
Rushing Attempts	30 @NYG	12 vs. PIT	30 (multiple), last vs. DAL	19 (multiple), last @ DET
Pass Attempts	46 vs. DAL	27 vs. CLE	47 @ BAL	22 vs. PHI
Pass Completions	30 (multiple), last @ DET	18 vs. PHI	30 @ BAL	11 vs. PHI
Passes Had Intercepted	2 vs. PIT	0 (multiple), last @ DET	2 @ NYG	0 (multiple), last @ DET
Sacks Allowed	3 vs. CLE	0 (multiple), last vs. PHI	5 vs. PHI	1 (multiple), last vs. CLE
Fumbles	3 (multiple), last @ DET	0 (multiple), last vs. PHI	3 (multiple), last vs. CLE	0 vs. PHI
Fumbles Lost	2 @ DET	0 (multiple), last vs. PHI	2 vs. CLE	0 (multiple), last @ DET
Total Turnovers	2 (multiple), last @ DET	1 (multiple), last vs. PHI	3 (multiple), last vs. CLE	0 @ DET
Penalties	9 (multiple), last vs. PHI	4 (multiple), last @ DET	13 vs. PHI	4 (multiple), last @ DET
Yards Penalized	75 (multiple), last vs. PHI	20 @ DET	128 @ NYG	30 @ DET
Time of Possession	34:59 @ DET	26:42 vs. PIT	33:18 vs. PIT	25:01 @ DET
Defensive Interceptions	2 @ NYG	0 (multiple), last @ DET	2 vs. PIT	0 (multiple), last @ DET
Total Takeaways	3 (multiple), last vs. CLE	0 (multiple), last @ DET	2 (multiple), last @ DET	1 (multiple), last vs. PHI
Drive (plays)	15 @ NYG	1 (multile), last @ BAL	14 (multiple), last @ BAL	1 (multiple), last vs. PHI
Drive (yards)	90 vs. PHI	-5 vs. DAL	94 vs. DAL	-6 (multiple), last @ DET
Third Down Conversions	9 @ DET	3 (multiple), last @ BAL	9 vs. PIT	3 (multiple), last @ DET

	REGULAR SEASON INDIV	/IDUAL HIGHS
	REDSKINS	OPPONENTS
Yards Rushing	135 by Matt Jones vs. PHI	143 by DeAngelo Williams vs. PIT
Rushing Attempts	22 by Matt Jones vs. CLE	26 by DeAngelo Williams vs. PIT
Rushing TDs	1 (multiple), last by Kirk Cousins @ DET	2 by DeAngelo Williams vs. PIT
Receptions	9 by Jordan Reed vs. CLE	8 by Antonio Brown vs. PIT
Yards Receiving	108 by Jamison Crowder @ DET	126 by Antonio Brown vs. PIT
Receiving TDs	2 by Jordan Reed vs. CLE	2 by Antonio Brown vs. PIT
Combined Yards (rush/rec)	138 by Matt Jones vs. CLE	171 by DeAngelo Williams vs. PIT
All-Purpose Yards (rush/rec/ret)	138 by Matt Jones vs. CLE	171 by DeAngelo Williams vs. PIT
Yards Passing	364 by Kirk Cousins vs. DAL	350 by Eli Manning @ NYG
Pass Attempts	46 by Kirk Cousins vs. DAL	46 by Joe Flacco @ BAL
Pass Completions	30 (multiple), last by Kirk Cousins @ DET	30 by Joe Flacco @ BAL
TD Passes	3 by Kirk Cousins vs. CLE	3 by Ben Roethlisbeger vs. PIT
Interceptions Thrown	2 by Kirk Cousins vs. PIT	2 by Eli Manning @ NYG
Longest Run	57 by Matt Jones vs. PHI	35 by Terrance West @ BAL
Longest Pass Completion	57 from Kirk Cousins to Josh Doctson vs. DAL	54 from Carson Wentz to Jordan Matthews vs. PHI
Longest Kickoff Return	45 by Will Blackmon @ BAL	86t by Wendell Smallwood vs. PHI
Longest Punt Return	85t by Jamison Crowder @ BAL	18 by Duke Johnson vs. CLE
Longest Interception Return	26 by Bashaud Breeland vs. PIT	64t by Malcolm Jenkins vs. PHI
Longest Punt	61 by Tress Way @ BAL	68 by Sam Koch @ BAL
Longest Field Goal	50 by Dustin Hopkins vs. PHI	51 by Cody Parkey vs. CLE
Touchdowns Scored	2 by Jordan Reed vs. CLE	2 by DeAngelo Williams and Antonio Brown vs. PIT
Points Scored	17 by Dustin Hopkins @ NYG	12 (Multiple) vs. PIT

20-YARD PLAYS FROM SCRIMMAGE

		REDSKINS			OPPONENTS
	YDS	PLAY		YDS	PLAY
9/12 PIT	33	Kirk Cousins pass to DeSean Jackson	9/12 PIT	42	Ben Roethlisberger pass to Sammie Coates
9/12 PIT	31	Kirk Cousins pass to DeSean Jackson	9/12 PIT	29t	Ben Roethlisberger pass to Antonio Brown
9/12 PIT	20	Kirk Cousins pass to Vernon Davis	9/12 PIT	26t	Ben Roethlisberger pass to Antonio Brown
9/18 DAL	57	Kirk Cousins pass to Josh Doctson	9/12 PIT	21	Ben Roethlisberger pass to Antonio Brown
9/18 DAL	38	Kirk Cousins pass to Chris Thompson	9/12 PIT	20	Ben Roethlisberger pass to Eli Rogers
9/18 DAL	32	Kirk Cousins pass to Vernon Davis	9/18 DAL	29	Dak Prescott pass to Jason Witten
9/18 DAL	28	Kirk Cousins pass to DeSean Jackson	9/18 DAL	28	Dak Prescott pass to Cole Beasley
9/18 DAL	25	Kirk Cousins pass to Jordan Reed	9/18 DAL	28	Dak Prescott pass to Geoff Swaim
9/18 DAL	25	Kirk Cousins pass to Niles Paul (16) + Penalty (9)	9/18 DAL	21	Ezekiel Elliott run
9/25 @NYG	55t	Kirk Cousins pass to Jamison Crowder	9/18 DAL	21	Dak Prescott pass to Dez Bryant
9/25 @NYG	44t	Kirk Cousins pass to DeSean Jackson	9/25 @NYG	37	Eli Manning pass to Victor Cruz
9/25 @NYG	31	Kirk Cousins pass to DeSean Jackson	9/25 @NYG	33	Eli Manning pass to Sterling Shepard
9/25 @NYG	31	Tress Way pass to Quinton Dunbar	9/25 @NYG	27	Eli Manning pass to Sterling Shepard
9/25 @NYG	24	Kirk Cousins pass to Jordan Reed	9/25 @NYG	26	Eli Manning pass to Odell Beckham Jr.
9/25 @NYG	20	Kirk Cousins pass to Pierre Garçon	9/25 @NYG	25	Shane Vereen run
10/2 CLE	26	Kirk Cousins pass to Jordan Reed	9/25 @NYG	24	Eli Manning pass to Bobby Rainey
10/2 CLE	25	Matt Jones run	9/25 @NYG	24	Eli Manning pass to Odell Beckham Jr.
10/2 CLE	23	Kirk Cousins pass to Pierre Garçon	9/25 @NYG	23t	Eli Manning pass to Sterling Shepard
0/2 CLE	20	Chris Thompson run	10/2 CLE		None
0/9 @BAL	27	Kirk Cousins pass to DeSean Jackson	10/9 @BAL	35	Terrance West run
0/9 @BAL	23	Kirk Cousins pass to Jamison Crowder	10/9 @BAL	27	Terrance West run
0/9 @BAL	21t	Kirk Cousins pass to Pierre Garçon	10/16 PHI	54	Carson Wentz pass to Jordan Matthews
10/16 PHI	57	Matt Jones run	10/16 PHI	23	Carson Wentz pass to Dorial Green-Beckham
0/16 PHI	45	Robert Kelley run	10/16 PHI	22	Ryan Mathews run
10/16 PHI	37	Kirk Cousins pass to Vernon Davis	10/16 PHI	22	Carson Wentz pass to Zach Ertz
10/16 PHI	35	Kirk Cousins pass to DeSean Jackson	10/23 @DET	52	Matthew Stafford pass to Marvin Jones
0/16 PHI	22	Matt Jones run	10/23 @DET	27	Matthew Stafford pass to Golden Tate
0/16 PHI	22	Kirk Cousins pass to Pierre Garçon	10/23 @DET	23	Matthew Stafford pass to Marvin Jones
0/16 PHI	21	Kirk Cousins pass to Jamison Crowder	10/23 @DET	22	Matthew Stafford pass to Golden Tate
0/16 PHI	20	Kirk Cousins pass to Pierre Garçon	10/23 @DET	20	Matthew Stafford pass to Andre Roberts
10/23 @ DET	27	Kirk Cousins pass to Vernon Davis			· · · · · · · · · · · · · · · · · · ·
10/23 @ DET	26	Kirk Cousins pass to Jamison Crowder			
10/23 @ DET	22	Kirk Cousins pass to Vernon Davis			

					INSTANT REPLAYS		
					CHALLENGE BY REDSKINS		
_	QT	TIME	DOWN	YDS	PLAY	RULING ON THE FIELD	REVIEW RESULT
9/12 PIT	2	11:01	2	8	Ben Roethlisberger incomplete pass to Antonio Brown	Incomplete, not Fumble	Upheld
9/18 DAL					None		
9/25 @NYG	3	6:40	3	11	Eli Manning incomplete pass	Incomplete pass	Upheld
10/2 CLE					None		
10/9 @BAL					None		
10/16 PHI					None		
10/23 @DET					None		

CHALLENGE BY OPPONENTS

-	QT TIME DOWN YDS	PLAY	RULING ON THE FIELD	REVIEW RESULT
9/12 PIT		None		
9/18 DAL		None		
9/25 @NYG		None		
10/2 CLE		None		
10/9 @BAL		None		
10/16 PHI		None		
10/23 @DET		None		

CHALLENGE BY REVIEW ASSISTANT

	QT	TIME	DOWN	YDS	PLAY	RULING ON THE FIELD	REVIEW RESULT
9/12 PIT					None		
9/18 DAL	2	13:08	1	10	Matt Jones 14 yd. run	Touchdown	Upheld
9/25 @NYG	2	3:49	1	10	Kirk Cosuins pass to DeSean Jackson	Completion/Touchdown	Upheld
9/25 @NYG	2	1:18	2	27	Shane Vereen run and fumble	Fumble	Upheld
10/2 CLE					None		
10/9 @BAL	4	0:48	1	10	Joe Flacco pass to Mike Wallace	Completion	Upheld
10/9 @BAL	4	0:39	1	10	Joe Flacco pass to Breshad Perriman	Completion/Touchdown	Reversed
10/16 PHI					None		
10/23 @DET					None		

		TEAM TOTALS
Won in Overtime		TEAM TOTALS
By Redskins:	12/20/14	at Dallas Cowboys, 20-17 OT (last score at 9:43 on 40-yard field goal by Kai Forbath)
By Opponent:	10/11/15	at Atlanta Falcons, 25-19 OT (last score at 12:15 on 59-yard interception return by Robert Alford)
Won by Scoring in the l By Redskins:	Last Two Min 9/25/16	at New York Giants, 29-27 (last score at 1:51 on 37-yard field goal by Dustin Hopkins)
By Opponent:	10/23/16	at Detroit Lions, 20-17 (last score at :16 on 18-yard touchdown pass to Anguan Boldin from Matthew Stafford)
Fied Game by Scoring i	n the Last Tv	vo Minutes of Regulation
By Redskins:	12/7/15	loss vs. Dallas Cowboys, 19-16 (tied game, 16-16, at :44 on 28-yard touchdown pass to DeSean Jackson & extra point by Dustin Hopkins)
By Opponent:	11/3/13	win vs. San Diego Chargers, 30-24 OT (tied game at 24 with 0:03 by Nick Novak 19-yard field goal)
Shutout By Rodalring	0/20/01	ua Dhiladalahia Faslas 22.0
By Redskins: By Opponent:	9/30/91 12/7/14	vs. Philadelphia Eagles, 23-0 vs. St. Louis Rams, 24-0
Held Opponent without		
By Redskins:	11/18/12	win vs. Philadelphia Eagles, 31-6 loss vs. St. Louis Rams, 24-0
By Opponent:	12/7/14	loss vs. St. Louis Kains, 24-0
Game Finished in a Tie		
Redskins Home:	11/23/97	vs. New York Giants, 7-7
Redskins Away:	10/5/69	at San Francisco 49ers, 17-17
coreless First Half, Bo	th Teams	
Redskins Home:	10/19/08	win vs. Cleveland Browns, 14-11
Redskins Away:		None since 1970
loovologo Einst II-16		
Scoreless First Half By Redskins:	12/20/15	win vs. Buffalo Bills, 35-25 (led 21-0 at halftime)
By Opponent:	12/7/14	loss vs. St. Louis Rams, 24-0 (trailed 6-0 at halftime)
Von by 20 or More Poi		
by Redskins: By Opponent:	11/15/15 9/12/16	vs. New Orleans Saints, 47-14 vs. Pittsburgh Steelers, 38-16
y opponent.)/12/10	vs. rasougn sicilits, 56-10
Won After Trailing by 2	20 or More Po	pints
By Redskins:	10/25/15	vs. Tampa Bay Buccaneers, 31-30 (trailed 24-0 in 2nd quarter)
By Opponent:	9/12/99	vs. Dallas Cowboys, 41-35 OT (trailed 14-35 in 4th quarter)
Held a 28 or More Poin	t Lead	
By Redskins:	11/15/15	win vs. New Orleans Saints, 47-14 (33)
By Opponent:	11/22/15	loss at Carolina Panthers, 44-16 (28)
Held a 21 or More Poin	t Lead	
By Redskins:	1/3/16	win at Dallas Cowboys, 34-23 (led 24-0 in the 2nd quarter)
By Opponent:	9/12/16	loss vs. Pittsburgh Steelers, 38-16 (trailed 38-16 in the 4th quarter)
aanad 20 an Maran D '	to in a O t	
cored 20 or More Poin By Redskins:	1/3/16	er win at Dallas Cowboys, 34-23 (21 points in 1st quarter)
By Opponent:	11/30/14	loss at Indianapolis Colts, 49-27 (21 points in 3rd quarter)
Scored 20 or More Poin		win ve Philadalphia Faglas 27.20 (21 points in 1st half)
By Redskins: By Opponent:	10/16/16 9/25/16	win vs. Philadelphia Eagles, 27-20 (21 points in 1st half) win at New York Giants, 29-27 (21 points in 1st half)
J - FF		······································
fouchdowns Scored by		
By Redskins:	12/26/15 10/25/15	win at Philadelphia Eagles, 38-24 (4 offense, 1 defense) win vs. Tampa Bay Buccaneers, 31-30 (2 offense, 1 defense)
By Opponent:	10/23/13	win vs. Tampa Bay Buccaneers, 31-30 (2 offense, 1 defense)
fouchdowns Scored by	Offense, Defe	ense and Special Teams
By Redskins:	12/7/97	win vs. Arizona Cardinals, 38-28 (3 offense, 1 defense, 1 special teams)
By Opponent:	9/5/88	loss at New York Giants, 27-20 (1 offense, 1 defense, 1 special teams)
afety Scored		
by Redskins:	1/10/16	Preston Smith vs. Green Bay Packers (NFC Wild Card) (Sacked QB Aaron Rodgers in end zone)
By Opponent:	1/3/16	J.J. Wilcox and DeMarcus Lawrence at Dallas Cowboys (Alfred Morris tackled in end zone)
we Doint Consumi		
Swo-Point Conversion By Redskins:	12/26/15	Kirk Cousins pass to Jamison Crowder at Philadelphia Eagles
By Opponent:	1/10/16	Aaron Rodgers pass to Jared Abbrederis vs. Green Bay Packers

		2016 WASHINGTON REDSKINS STATISTICS (THE LAST TIME) TEAM TOTALS
No Penalties in Game		
By Redskins:	11/16/03	loss at Carolina Panthers, 20-17
By Opponent:	11/5/89	loss vs. Dallas Cowboys, 13-3
50 or More Points Sco	ored in a Game	
By Redskins:	10/23/05	win vs. San Francisco 49ers, 52-17
By Opponent:	11/15/10	loss vs. Philadelphia Eagles, 59-28
40 or More Points Sco	ored in a Game	
By Redskins:	11/15/15	win vs. New Orleans Saints, 47-14
By Opponent:	11/22/15	loss at Carolina Panthers, 44-16
		OFFENSIVE TOTALS
500 or More Total Ne By Redskins:	t Yards of Offe 11/15/15	nse win vs. New Orleans Saints, 47-14 (510; 209 rushing, 301 passing)
By Opponent:	1/3/16	win at Dallas Cowboys, 34-23 (512; 100 rushing, 412 passing)
400 or More Total Ne		
By Redskins:	10/23/16	loss at Detroit Lions, 20-17 (417; 134 rushing, 283 passing)
By Opponent:	9/25/16	win at New York Giants, 29-27 (457; 120 rushing, 337 passing)
300 or More Net Yard		
By Redskins:	11/3/85	win at Atlanta Falcons, 44-10 (307)
By Opponent:	11/29/59	loss at New York Giants, 45-14 (351)
200 or More Net Yard	ls Rushing by T	Team
By Redskins:	10/16/16	win vs. Philadelphia Eagles, 27-20 (230)
By Opponent:	12/20/15	win vs. Buffalo Bills, 35-25 (240)
Individual 200-Yard I	Rushing Game	
By Redskins:	12/30/12	Alfred Morris (33-200-3 TDs) vs. Dallas Cowboys
By Opponent:	12/30/06	Tiki Barber (23-234-3 TDs) vs. New York Giants
Individual 150-Yard I	Rushing Game	
By Redskins:	12/30/12	Alfred Morris (33-200-3 TDs) vs. Dallas Cowboys
By Opponent:	10/11/15	Devonta Freeman (27-153-1 TD) at Atlanta Falcons
Individual 100-Yard I	Rushing Game	
By Redskins:	10/16/16	Matt Jones (16-135-1 TD) vs. Philadelphia Eagles
By Opponent:	10/2/16	Isaiah Crowell (15-112-1 TD) vs. Cleveland Browns
Two 100-Yard Rushe	rs in the Same (Game
By Redskins:	12/4/05	Clinton Portis (27-136-2 TDs) & Rock Cartwright (9-118) at St. Louis Rams
By Opponent:	11/3/96	Darick Holmes (22-122-3 TDs) & Thurman Thomas (23-107-1 TD) at Buffalo Bills
Consecutive 100-Yard	l Rushing Gam	es (Same Season)
By Redskins:	9/13/15 - 9/20/15	Alfred Morris (25-121) vs. Miami Dolphins / Matt Jones (19-123-2 TDs) vs. St. Louis Rams
	10/11/15 -	Devonta Freeman (27-153-1 TD) at Atlanta Falcons / Chris Ivory (20-146-1 TD) at New York Jets /
By Opponent:	11/8/15	Doug Martin (19-136-0) vs. Tampa Bay Buccaneers / LaGarrette Blount (29-129-1 TD) at New England Patriots
Genetice J 200 March	D	
Combined 200-Yard I By Redskins:	12/30/12	263 by Alfred Morris (33-200-3 TDs) & Robert Griffin III (6-63-1 TD) vs. Dallas Cowboys
By Opponent:	9/9/13	238/212 by LeSean McCoy (31-184-1 TD) & Michael Vick (9-54-1 TD)/Bryce Brown (9-28) vs. Philadelphia Eagles
Individual with 30 or By Redskins:	More Carries 12/30/12	Alfred Morris (33-200-3 TDs) vs. Dallas Cowboys
By Opponent:	9/9/13	LeSean McCoy (31-184-1 TD) vs. Philadelphia Eagles
	v a ·	
Individual with 25 or		Alfred Marrie (25, 121) ve Miani Dalphine
By Redskins: By Opponent:	9/13/15 9/12/16	Alfred Morris (25-121) vs. Miami Dolphins DeAngelo Williams (26-143) vs. Pittsburgh Steelers
Rushing Play of 60 or By Redskins:	More Yards 10/14/12	76t by Robert Griffin III vs. Minnesota Vikings
DY INCUSKIIIS.	10/14/14	UUUY NUUUN SIIIIIII III YS. MIIIIIUSUUU YINIIES

By Redskins:10/14/1276t by Robert Griffin III vs. Minnesota VikingsBy Opponent:12/20/1560t by Mike Gillislee vs. Buffalo Bills

OFFENSIVE TOTALS

		OFFENSIVE TOTALS
Rushing Play of 40 or Mon	re Yards	
By Redskins:	10/16/16	57 by Matt Jones vs. Philadelphia Eagles
By Opponent:	12/20/15	60t by Mike Gillislee vs. Buffalo Bills
Individual with Two or M	ore Rushing	Touchdowns
By Redskins:	9/20/15	Matt Jones (19-123-2 TDs) vs. St. Louis Rams
By Opponent:	9/12/16	DeAngelo Williams (26-143-2 TDs) vs. Pittsburgh Steelers
400 Net Yards Passing by	Team	
By Redskins:	9/21/14	loss at Philadelphia Eagles, 37-34 (427)
By Opponent:	1/3/16	win at Dallas Cowboys, 34-23 (412)
300 Net Yards Passing by	Team	
By Redskins:	9/18/16	loss vs. Dallas Cowboys, 27-23 (364)
By Opponent:	1/3/16	win at Dallas Cowboys, 34-23 (412)
Individual with 50 or Mor	e Pass Atten	npts
By Redskins:	9/22/13	Robert Griffin III (50-32-326-0 TDs-1 INT) vs. Detroit Lions
By Opponent:	12/26/15	Sam Bradford (56-37-380-1 TD-0 INT) at Philadelphia Eagles
Individual with 40 or Mor	e Pass Atten	npts
By Redskins:	10/9/16	Kirk Cousins (41-29-260-1 TD-1 INT) at Baltimore Ravens
By Opponent:	10/9/16	Joe Flacco (46-30-210-1 TD) at Baltimore Ravens
Individual with 30 or Mor	e Pass Comp	oletions
By Redskins:	10/23/16	Kirk Cousins (39-30-301-1 TD) at Detroit Lions
By Opponent:	10/9/16	Joe Flacco (46-30-210-1 TD) at Baltimore Ravens
Individual with 25 or Mor	e Pass Comp	oletions
By Redskins:	10/23/16	Kirk Cousins (39-30-301-1 TD) at Detroit Lions
By Opponent:	10/9/16	Joe Flacco (46-30-210-1 TD) at Baltimore Ravens
No Sacks Allowed		
By Redskins:	10/16/16	win vs. Philadelphia Eagles (34 attempts by Kirk Cousins)
By Opponent:	11/8/15	loss at New England Patriots (39 attempts by Tom Brady)
Individual 400-Yard Passi	ng Game	
5	9/21/14	Kirk Cousins (48-30-427-3 TDs-1 INT) at Philadelphia Eagles
By Opponent:	1/3/16	Kellen Moore (48-33-435-3 TDs-2 INTs) at Dallas Cowboys
Individual 300-Yard Passi	ng Game	
By Redskins:	10/23/16	Kirk Cousins (39-30-301-1 TD) at Detroit Lions
By Opponent:	9/25/16	Eli Manning (38-25-350-1 TD-2 INTs) at New York Giants
Consecutive 300-Yard Pas	sing Games	(Same Season)
By Redskins.	9/12/16 -	Kirk Cousins (43-30-329-0 TD-2 INTs) vs. Pittsburgh Steelers; Kirk Cousins (46-28-364-1 TD-1 INT) vs. Dallas Cowboys
· ·	9/18/16	
By Opponent:	12/26/15 - 1/3/16	Sam Bradford (56-37-380-1 TD-0 INT) at Philadelphia Eagles; Kellen Moore (48-33-435-3 TDs-2 INTs) at Dallas Cowboys
Individual with Four or M	ore Touchd	num Passas
	12/26/15	Kirk Cousins (46-31-365-4 TDs) at Philadelphia Eagles
	1/22/15	Cam Newton (34-21-246-5 TDs) at Carolina Panthers
Individual with Five or Me	ore Touchdo	wn Passes
	1/10/91	Mark Rypien (31-16-442-6 TDs) vs. Atlanta Falcons
	1/22/15	Cam Newton (34-21-246-5 TDs) at Carolina Panthers
Individual with 10 or Mor	e Receptions	3
	10/25/15	Jordan Reed (11-72-2 TDs) vs. Tampa Bay Buccaneers
By Opponent:	12/26/15	Zach Ertz (13-122) at Philadelphia Eagles
Individual 200-Yard Recei	ving Game	
	10/21/01	Rod Gardner (6-208-1 TD) vs. Carolina Panthers
By Opponent:	1/16/14	Mike Evans (7-209-2 TDs) vs. Tampa Bay Buccaneers

2016 WASHINGTON REDSKINS STATISTICS (THE LAST TIME) OFFENSIVE TOTALS

		OFFENSIVE TOTALS
Individual 150-Yard Rece	eiving Game	
By Redskins:	12/20/15	DeSean Jackson (6-153-1 TD) vs. Buffalo Bills
By Opponent:	1/3/16	Terrance Williams (8-173) at Dallas Cowboys
Individual 100-Yard Rece	-	
By Redskins:	10/23/16	Jamison Crowder (7-108) at Detroit Lions
By Opponent:	9/25/16	Odell Beckham Jr. (7-121) at New York Giants
Two 100-Yard Receivers		
By Redskins:	9/21/14	Pierre Garçon (11-138-1 TD) & DeSean Jackson 5-117-1 TD) at Philadelphia Eagles
By Opponent:	12/26/15	Zach Ertz (13-122) & Jordan Matthews (6-104-1 TD) at Philadelphia Eagles
Commention 100 Variab		
Consecutive 100-Yard Re	ceiving Gam	
By Redskins:	12/13/15 -	Jordan Reed (9-120-1 TD) at Chicago Bears; DeSean Jackson (6-153-1 TD) vs. Buffalo Bills; Jordan Reed (9-129-2 TDs) at Philadelphia Ecology James Crowdor (5, 100, 1 TD) at Dellag Cowheren Lorden Reed (0, 120, 1 TD) vg. Crown Ray Reelage (NEC
By Reuskins.	1/10/16	Philadelphia Eagles; Jamison Crowder (5-109-1 TD) at Dallas Cowboys; Jordan Reed (9-120-1 TD) vs. Green Bay Packers (NFC Wild Card)
	9/12/16 -	Antonio Brown (8-126-2 TDs) vs. Pittsburgh Steelers; Dez Bryant (7-102) vs. Dallas Cowboys; Odell Beckham Jr. (7-121) at New
By Opponent:	9/25/16	York Giants
	<i>yi</i> 23/10	
Pass Play of 80 or More Y	Varde	
-		
By Redskins:	9/21/14	81t by Kirk Cousins to DeSean Jackson at Philadelphia Eagles
By Opponent:	11/22/12	85t by Tony Romo to Dez Bryant at Dallas Cowboys
Pass Play of 60 or More Y	Vorde	
By Redskins:	1/3/16	71t by Colt McCoy to Rashad Ross at Dallas Cowboys
By Opponent:	11/15/15	60t by Drew Brees to Brandin Cooks vs. New Orleans Saints
by opponent.	11/10/10	or of Diew Diews to Dialian Cooks 15. New Oreans Danks
Pass Play of 40 or More Y	Vards	
By Redskins:	9/25/16	55t by Kirk Cousins to Jamison Crowder; 44t by Kirk Cousins to DeSean Jackson at New York Giants
By Opponent:	10/23/16	52 by Matthew Stafford to Marvin Jones at Detroit Lions
5 - 11		
Individual with Four or M	Aore Touchd	own Receptions
By Redskins:		Never
By Opponent:	11/18/07	Terrell Owens (8-173-4 TDs) at Dallas Cowboys
Individual with Three or	More Touch	down Receptions
By Redskins:	10/1/06	Santana Moss (4-138-3 TDs) vs. Jacksonville Jaguars
By Opponent:	12/14/14	Odell Beckham (12-143-3 TDs) at New York Giants
	-	ving Yards in the Same Game
By Redskins:	1/1/12	Evan Royster (20-113 rushing, 5-52 receiving) at Philadelphia Eagles
By Opponent:	10/27/14	DeMarco Murray (19-141 rushing, 4-80 receiving) at Dallas Cowboys
100 Vord Duchon & 100 V	Vond Doosing	n in the Some Come
100-Yard Rusher & 100-Y By Redskins:	1/3/16	Alfred Morris (19-100) & Jamison Crowder (5-109-1 TD) at Dallas Cowboys
By Opponent:	9/12/16	DeAngelo Williams (26-143-2 TDs) & Antonio Brown (8-126) vs. Pittsburgh Steelers
By Opponent.)/12/10	Dealigeto winitanis (20-145-2 1Ds) & Antonio Diown (8-120) vs. Entsourgin Steelers
100-Yard Rusher. 100-Ya	rd Receiver	& 300-Yard Passer in the Same Game
By Redskins:	9/15/13	Alfred Morris (13-107) Pierre Garçon (8-143-1 TD) Robert Griffin III (40-26-320-3 TDs-1 INT) at Green Bay Packers
By Opponent:	9/12/16	DeAngelo Williams (26-143-2 TDs) Antonio Brown (8-126-2 TDs) Ben Roethlisberger (32-27-300-3 TDs-1 INT) vs. Pittsburgh Steele
By Opponent.)/12/10	Decargeto winnanis (20-145-2 1Ds) Antonio Drown (6-120-2 1Ds) Den Rocumsberget (32-27-500-5 1Ds-1 1(1) vs. 1 insburget Steek
Individual with at Loost (Ino Duching	Touchdown and One Receiving Touchdown in the Same Game
By Redskins:	11/15/10	Keiland Williams (16-89-2 TDs rushing, 4-50-1 TD receiving) vs. Philadelphia Eagles
By Opponent:	12/29/13	Jerrel Jernigan (2-57-1 TD rushing, 6-90-1 TD receiving) at New York Giants
D _j Opponent.	1.0 1.1 1.3	over overlagen (2 or 1 1D tushing, 0 70-1 1D tool ving) at now 101K Olants
Individual with at Least (One Rushing	Touchdown and One Touchdown Pass in the Same Game
By Redskins:	10/23/16	Kirk Cousins (39-30-301-1 TD passing; 3-19-1 TD rushing) at Detroit Lions
By Opponent:	10/18/15	Ryan Fitzpatrick (26-19-253-2 TDs passing, 4-31-1 TD rushing) at New York Jets
No Turnovers		
By Redskins:	1/3/16	win at Dallas Cowboys, 34-23
By Opponent:	10/16/16	win vs. Philadelphia Eagles, 27-20
Touchdown Scored on Fi	rst Drive	
By Redskins:	10/2/16	win vs. Cleveland Browns, 31-20
By Opponent:	10/9/16	win at Baltimore Ravens, 16-10

Hidd Opponent Under 200 KV varis 0 Tool Offense By Rokhan: 12215 toss at Carvina Parothers, 44-16 (148: 25 rushing, 123 passing) Hidd Opponent Under SU Varis V Tool Offense By Rokhan: 122615 toss at Carvina Parothers, 44-16 (148: 14 rushing, 173 passing) By Rokhan: 122615 toss vs. Dallas Coebogs, 19-16 (267, 74 rushing, 193 passing) Hidd Opponent Under SU Varis Rushing By Rokhan: 122615 toss vs. Dallas Coebogs, 19-16 (267, 74 rushing, 193 passing) Hidd Opponent Under SU Varis Rushing By Rokhan: 122615 toss at Carvina Parathers, 44-16 (14) Hidd Opponent Under SU Varis Rushing By Rokhan: 122615 toss at Carvina Parathers, 44-16 (14) Hidd Opponent Under SU Varis Rushing By Rokhan: 122615 toss at Carvina Parathers, 44-16 (14) Hidd Opponent Under SU Varis Rushing By Rokhan: 122615 toss at Carvina Parathers, 44-16 (14) Hidd Opponent Under SU Varis Rushing By Rokhan: 102516 toss at Detroit Lons, 20-17 (94) By Rokhan: 102516 toss at Detroit Lons, 20-17 (94) By Rokhan: 112505 win at Stattler Scalawsks, 20-17 (89) By Rokhan: 112505 win at Stattler Scalawsks, 20-17 (89) By Rokhan: 112505 win at Stattler Scalawsks, 20-17 (89) By Rokhan: 112515 boss at Stari Francisco 90en, 17-13 (77) Hidd Opponent: 10-19 Varis Parsing By Rokhan: 112515 boss at Stari Francisco 90en, 17-13 (77) Hidd Opponent: 110515 boshan Galdon vs. New Orleans Sains (15 yank) By Opponent: 110516 Middon Jankins vs. Philadelphia Eagles (3) Hidvidual with Two er Joer Latterceptore By Rokhan: 110511 Boshan Galdon vs. New Orleans Sains (15 yank) By Opponent: 110511 Rokhan Jancing 12, 20-14 (15 yank) By Opponent: 110511 Rokhan Jancing 12, 20-14 (15 yank) By Rokhan: 110513 Rokhan Jancing 12, 20-15 (15 yank) By Opponent: 110513 Rokhan Jancing 12, 20-15 (15 yank) By Rokhan: 110514 Natis Ander Jancing (2) By Rokhan: 110515 Rokhan Jancing 12, 20-15 (15 yank) By Opponent: 110515 Rokhan Jancing 12, 20-15 (15 yank) By Opponent: 110515 Rokhan Jancing 12, 20-15 (15 yank) By Opponent: 110516 Rokhan Jancing 12, 20-15 (15 yank) By Opponent	Held Opponent Under	200 Net Yards	s of Total Offense
By Opponent:11/2/15loss at Carolina Pauhlers, 44-16 (186; 14 nushing, 172 parsing)HAI Opponent:VIN Yandi Carolina Pauhlers, 47-20 (239; 94 nushing, 143 parsing)By Opponent:12/715loss as Dallas Cowhoys, 19-16 (267; 74 nushing, 143 parsing)By Opponent:12/215win ar Philadelphia Eagles, 38-24 (45)By Opponent:12/215win at Baltimore Raveas, 16-10 (60)HOH Opponent:12/214loss at Dernit Lions, 20-17 (24)By Opponent:10/216loss at Barinicos Advers, 17-13 (70)By Opponent:11/214loss at Sam Francisco Advers, 17-13 (70)By Opponent:11/214loss at Dernic Ions at Sam Sam (25) yards)By Opponent:11/214loss at Dernic Ions at Sam Sam (25) yards)By Opponent:11/214loss at Dernic Ions at Sam Sam (25) yards)By Opponent:11/214loss at Dernic Ions at Sam Sam (25) yards)By Opponent:11/214loss at Dernic Ions at Sam Sam (25) yards)By Opponent:11/214loss at Dernic Ions at Sam Sam (25) yards)By Opponent:			
Bvd Opponent: 10716/16 win xxx. Philadelphia Eagles, 27.20 (239, 94 making, 135 passing) Bv Opponent: 127715 kos xx. Dallar Cowboys, 19-16 (267, 74 making, 135 passing) Bv Opponent: 122215 kos xx. Dallar Cowboys, 19-16 (267, 74 making, 193 passing) Bv Opponent: 122215 kos xx. Dallar Cowboys, 19-16 (267, 74 making, 193 passing) Bv Opponent: 122215 kos xx. Torolina Panthers, 44-16 (14) Hold Opponent: 102715 win ar Philadelphia Eagles, 38-24 (45) By Opsolatin: 122015 win ar Bhiladelphia Eagles, 38-24 (45) By Opponent: 109/16 win ar Bhiladelphia Eagles, 38-24 (45) By Opponent: 102316 los vat Dervit Lines, 20-17 (94) By Opponent: 102314 los vat San Francisco 49ers, 17-13 (77) Hold Opponent: 101616 win vs. Philadelphia Eagles, 27-20 (145) By Opdolatin: 101616 win vs. Philadelphia Eagles, (25 yando) By Opponent: 1012314 los vat San Francisco 49ers, 17-13 (77) Hord Opponent: 101616 win vs. Philadelphia Eagles, (3) Interceptint Bucktor For Tower Hore Evercewater Tower Sando Andola Addam Faktowa, (2) By Robkian: 101616 win vs. Jackson			
By B			······································
<table-container>By Opponer:12/7.13Iow Su Allan Cowboys, 19-10 (267; Y4 rushing, 193 passing)Hot Opponer:12/2.15iow a Carolina Punther, 44-16 (14)By Robkins:12/2.15iow a Carolina Punthers, 44-16 (14)By Robkins:12/2.15iow a Palialdephin Eagles, 38-24 (45)By Robkins:12/2.16iow a Paliadephin Eagles, 72-01 (45)By Robkins:10/2.10iow a Paliadephin Eagles, 27-20 (145)By Robkins:10/1.61iow a Paliadephin Eagles, 27-20 (145)By Robkins:10/1.61Kotacloadephine Rapice, 10/1.01By Robkins:10/1.61Kotacloadep</table-container>	••		
By Robkins: 1276/15 win at Philadelphia Eagles, 38-24 (45) By Opponent: 1122/15 loss at Carolina Pauthers, 44-16 (14) Held Opponent Under 75 Yarck Rushing By Robkins: 1226/15 win at Philadelphia Eagles, 38-24 (45) By Robkins: 1023/16 win at Baltimore Ravens, 16-10 (60) Held Opponent: 109/16 win at Baltimore Ravens, 16-10 (60) Held Opponent: 109/16 loss at Detroit Lions, 20-17 (94) By Robkins: 1012/314 loss at Detroit Lions, 20-17 (80) By Opponent: 11/23/14 loss at San Francisco 49ens, 17-13 (77) Held Opponent: 11/23/14 loss at San Francisco 49ens, 17-13 (77) Held Opponent: 11/23/14 loss at San Francisco 49ens, 17-13 (77) Held Opponent: 11/23/14 loss at San Francisco 49ens, 17-13 (77) Held Opponent: 10/16/16 win vs. Philadelphia Eagles, 27-20 (145) By Opponent: 10/16/16 Malcolm Jenkins vs. Philadelphia Eagles, (3) Individual with Tree or More Interceptions By Robkins: 10/16/16 By Robkins: 10/24/14 loss at San Varia Adamat Adaom (2) Seven or More Sacks by Team By Robkins:	•		
by Redskin: 1220f15 vin a Philadelphia Eagles, 38-24 (45) by Opponent: 102715 vin a Philadelphia Eagles, 38-24 (45) by Opponent: 102716 vin at Baltimore Ravens, 16-10 (60) Held Opponent Under 79 York Russing Wy Redskin: 102316 bas at Detroit Lions, 20-17 (94) by Opponent: 100916 vin at Baltimore Ravens, 16-10 (60) Held Opponent Under 70 Vork Yarsb By Redskin: 102316 bas at Detroit Lions, 20-17 (94) by Opponent: 102916 vin at Baltimore Ravens, 16-10 (60) Held Opponent Under 70 Vork Yarsb By Redskin: 123044 bos at Detroit Lions, 20-17 (94) by Opponent: 102916 vin at Baltimore Ravens, 16-10 (60) Held Opponent Under 70 Vork Yarsb By Redskin: 123044 bos at San Francisco 49ers, 17-13 (77) Held Opponent: 102314 bos at San Francisco 49ers, 17-13 (77) Held Opponent: 102314 bos at San Francisco 49ers, 17-13 (77) Held Opponent: 102314 bos at San Francisco 49ers, 17-13 (77) Held Opponent: 102167 bos Hold Collekon vs. New Orleans Saints (35 yards) By Opponent: 101167 Malcolm Jankins vs. Philadelphia Eagles (3) Held Vind Vind Parce 70 By Opponent: 1001610 balacolm Jankins vs. Philadelphia Eagles (4) By Opponent: 1001610 balacolm Jankins vs. Philadelphia Eagles (3) Held Vind Wind Parce 70 By Colskins: 107410 balacolm Jankins vs. Philadelphia Eagles (3) Held Vind Wind Yarve 71 By Colskins: 101161 bos vs. Green Bay Packers (NFC Wild Card) (6) Fire of More Sacks by Teur By Rodskins: 101161 vs. Jacksonville Jagnars, 41-10 (10) By Opponent: 101161 bos vs. Green Bay Packers (NFC Wild Card) (6) Fire of More Sacks by Teur By Rodskins: 101161 vs. S. Green Bay Packers (NFC Wild Card) (6) Fire of More Sacks by Teur By Rodskins: 101161 justin Tuck vs. New York Giants (4) By Opponent: 101161 justin Tuck vs. New York Giants (4) By Opponent: 10117 justin Tuck vs. New York Giants (4) By Opponent: 101161 justin Tuck vs. New York Giants (4) By Opponent: 101161 Kreen Fore Sacks By Rodskins: 101616 K	By Opponent:	12/7/15	loss vs. Dallas Cowboys, 19-16 (267; 74 rushing, 193 passing)
By Opponent: 11.22.15 loss at Carolina Panthers, 44-16 (14) Held Opponent: 12.267.15 win at Philadephia Eagles, 38-24 (45) By Opponent: 10.916 win at Philadephia Eagles, 38-24 (45) By Opponent: 10.916 win at Ballamore Ravens, 16-10 (60) Held Opponent: 10.72.16 loss at Detroit Lions, 20-17 (94) By Opponent: 11.72.308 win at Sattific Scahawska, 20-17 (80) By Opponent: 11.72.314 loss at San Francisco 49ers, 17-13 (77) Held Opponent: 10.16716 wins x Philadelphia Eagles, 27-20 (145) By Opponent: 10.16716 wins x Philadelphia Eagles, 27-20 (145) By Opponent: 10.16716 Machamar Assens, 16-10 (60) Herdwink With Twor V Tork Two	Held Opponent Under	50 Yards Rus	hing
By Redskin: 12.26/15 win at Philadelphia Engles, 38-24 (45) By Redskin: 12.26/15 win at Baltimore Ravens, 16-10 (60) Hdd Opponent: 100/16 win at Baltimore Ravens, 16-10 (60) Hdd Opponent: 10.27/16 loss at Derroit Lions, 20-17 (94) By Opponent: 10.09/16 win at Baltimore Ravens, 16-10 (60) Hdd Opponent: 10.27/16 win at Seattle Seahawks, 20-17 (89) By Redskin: 11/23.08 win at Seattle Seahawks, 20-17 (89) By Opponent: 11/23.14 loss at San Francisco 49ers, 17-13 (77) Hdd Opponent Under 150 Net Yards Passing By Redskin: 10/16/16 By Opponent: 10/23/14 loss at San Francisco 49ers, 17-13 (77) Interception Return for a Touchdown By Radskin: 10/16/16 By Rodskin: 10/16/16 Mactor Bencines of Homa, 17-13 (77) Individual with Ture or More Interceptions By Rodskin: 10/24/10 By Rodskin: 10/24/10 DeAngelo Hall at Chicago Bears (4) By Opponent: 10/11/15 Robert Alford at Alfanta Falcons (2) Port or More Sacks by Team By Rodskin: 9/14/14 By Rodskin: 9/14/14 win vs. Ja	By Redskins:	12/26/15	win at Philadelphia Eagles, 38-24 (45)
By Redskin:12260/15vin an Bhiladelphia Eagles, 38-24 (45)By Opponent:1092/16win at Baltimore Ravens, 16-10 (60)Held Opponent:1092/16loss at Detroit Lions, 20-17 (94)By Redskins:1092/16win at Baltimore Ravens, 16-10 (60)Held Opponent:1097/16win at Sautimore Ravens, 16-10 (60)Held Opponent:11/23/14loss at Sauth Seahawks, 20-17 (89)By Redskins:11/23/14loss at San Francisco 49ers, 17-13 (77)Held Opponent:11/23/14loss at San Francisco 49ers, 17-13 (77)Held Opponent:11/23/14loss at San Francisco 49ers, 17-13 (77)By Redskins:10/16 (vin vs. Philadelphia Eagles, 27-20 (145)By Opponent:11/23/14loss at San Francisco 49ers, 17-13 (77)Interception Return for > TorechowrBalon Goldson vs. New Orleans Saints (35 yards)By Opponent:10/16/10Malcolin Jenkins vs. Philadelphia Eagles, (64 yards)Individual with Three or More InterceptionsBoer Alford at Atlana Falcons (2)By Opponent:10/16/10Kurt Coleman vs. Philadelphia Eagles, (3)Endividual with Two or More InterceptionsBoer Alford at Atlana Falcons (2)By Opponent:10/11/15DeAngelo Hall at Denver Broncos (2)By Opponent:10/11/15Necknayille Jaguars, 41-10 (10)By Opponent:10/11/15Necknayille Jaguars, 41-10 (10)By Opponent:10/10/16ins vs. Philadelphia Eagles, 27-20 (5)By Opponent:10/10/16ins vs. Sector Sint at Philadelphia Eagles, 10/10 (6)By Opponent:10/10/	By Opponent:	11/22/15	loss at Carolina Panthers, 44-16 (14)
Py Opponent:109/16win at Baltimore Ravens, 16-10 (60)Held Opponent Under:Vards Ravens, 16-10 (60)By Opponent:109/16vin at Baltimore Ravens, 16-10 (60)Held Opponent Under:Vertarts PassingBy Rodskins:11/23/14oss at San Francisco 49ers, 17-13 (77)By Opponent:11/23/14loss at San Francisco 49ers, 17-13 (77)Held Opponent:11/23/14loss at San Francisco 49ers, 17-13 (77)By Rodskins:11/15Dashon Goldson vs. New Orleans Saints (35 yards)By Opponent:10/16/16win vs. Philadelphin Eagles, 27-20 (145)By Rodskins:11/15/15Dashon Goldson vs. New Orleans Saints (35 yards)By Opponent:10/16/16Malcolm Jenkins vs. Philadelphin Eagles (64 yards)Hordvidual with There or Vore there: By Rodskins:10/24/10DeAngelo Hall at Chicago Bears (4)By Opponent:10/16/10Kurt Coleman vs. Philadelphin Eagles (3)Hordvidual with There or Vore there: By Opponent:10/16/10Kurt Coleman vs. Philadelphin Eagles (3)Hordvidual with There or Vore there: By Opponent:10/16/10Kurt Coleman vs. Philadelphin Eagles (3)Hordvidual with Theore: By Opponent:10/11/15Robens at New York Giants, 24-13 (7)By Robkins:9/14/14win vs. Jacksonville Jaguars, 41-10 (10)By Opponent:10/16/10Ios at New York Giants, 24-13 (7)By Robkins:9/14/14win vs. Jacksonville Jaguars, 41-10 (10)By Opponent:10/16/10Ios at New York Giants, 24-13 (7)By Robkins:9/14/14w	Held Opponent Under	75 Yards Rus	hing
Procession 1023/16 loss at Detroit Lions, 20-17 (94) Py Rodskinn: 109/16 win at Balimore Ravens, 16-10 (60) Held Opponent: 109/17 win at Balimore Ravens, 16-10 (60) Held Opponent: 11/23/14 loss at San Francisco 49ers, 17-13 (77) Held Opponent: 11/23/14 loss at San Francisco 49ers, 17-13 (77) Held Opponent: 10/16/16 win vs. Philadelphin Eagles, 27-20 (145) Py Rodskins: 10/16/16 win vs. Philadelphin Eagles, 17-13 (77) Interception Return for a Touchdown By Rodskins: 11/15/15 Py Rodskins: 11/15/15 Dashon Goldson vs. New Orleans Saints (35 yards) By Opponent: 10/16/16 Kurt Coleman vs. Philadelphin Eagles (64 yards) Individual with Three or More Interceptions By Rodskins: 10/16/11 Py Rodskins: 10/16/11 Kurt Coleman vs. Philadelphin Eagles (3) Individual with Two or Mores Teterceptions By Rodskins: 10/11/15 Ry Rodskins: 10/11/15 Robert Alford at Atlanta Falcons (2) By Opponent: 10/11/14 koats New York Giams, 24-13 (7) Stor More Sacks by Team By Robekins: 9/14/14 win vs. Jacksonville Jaguars, 41-10 (10		12/26/15	win at Philadelphia Eagles, 38-24 (45)
By B	By Opponent:	10/9/16	win at Baltimore Ravens, 16-10 (60)
By B	Held Opponent Under	100 Yards Ru	shing
\tilde{p} opponent:10 9/16win at Baltimore Ravens, 16-10 (60)Held Opponent Under:IV E Yards PassingBy Redskins:11/23/14loss at San Francisco 40ers, 17-13 (77)Held Opponent:11/23/14loss at San Francisco 40ers, 17-13 (77)Held Opponent:11/23/14loss at San Francisco 40ers, 17-13 (77)By Redskins:11/15/15Dasion Goldson vs. New Orleans Saints (35 yards)By Opponent:10/16/16win vs. Philadelphia Eagles, 27-20 (145)By Redskins:11/15/15Dasion Goldson vs. New Orleans Saints (35 yards)By Opponent:10/16/16Walcolm Jenkins vs. Philadelphia Eagles (64 yards)Individual with Three or InterceptorBy Redskins:10/16/16DeAngelo Hall at Chicago Bears (4)By Opponent:10/11/15DeAngelo Hall at Denver Broncos (2)By Redskins:9/14/14win vs. Jacksonville Jaguars, 41-10 (10)By Redskins:9/14/14win vs. Jacksonville Jaguars, 41-10 (10)By Opponent:10/16/16win vs. Jacksonville Jaguars, 41-10 (10)By Opponent:10/16/16win vs. Jacksonville Jaguars, 41-10 (10)By Opponent:10/16/16win vs. Green Bay Packers (NFC Wild Card) (6)Five or More Sacks by TerrPaston Sinks (3, 27-20 (5)By Opponent:10/16/16win vs. New York Giants (4)By Opponent:10/16/16win vs. New York Giants (4)By Opponent:12/14/3Jastin Tack vs. New York Giants (4)By Opponent:12/14/3Jastin Tack vs. New York Giants (4)By Opponent:12/14/3	••		5
By Redskins:11/2.308vin ar Searth Seahawks, 20-17 (89)By Opponent:11/2.31/4loss at San Francisco 49ers, 17-13 (77)Held Opponent Urder I-50 Net Yarce PassingDesp Redskins:10/16/1win sv. Philadelphia Eagles, 27-20 (145)By Redskins:11/2.31/4loss at San Francisco 49ers, 17-13 (77)By Redskins:11/1.51/5Dashon Goldson vs. New Orleans Saints (35 yards)By Opponent:10/16/16Malcoin Jenkins vs. Philadelphia Eagles (64 yards)Individual with Three - V- TercerevionsDesp Redskins:By Redskins:10/2.4/0DeAngelo Hall at Chicago Bears (4)By Opponent:10/16/1Kurt Coleman vs. Philadelphia Eagles (3)By Redskins:10/16/1DeAngelo Hall at Chicago Bears (4)By Opponent:10/11/1Robers Porncos (2)By Opponent:10/11/1Rober Alford at Atlanta Falcons (2)By Opponent:10/11/1Rober Alford at Atlanta Falcons (2)By Opponent:10/11/1Rober Alford at Atlanta Falcons (2)By Opponent:10/11/1Ioss at New York Giants, 24-13 (7)By Redskins:9/14/14vin vs. Jacksonville Jaguars, 41-10 (10)By Opponent:10/16/1vin vs. Scenen Bay Packers (NFC Wild Card) (6)Five or More Sacks by TeureJustin Tuck vs. New York Giants (4)By Opponent:10/16/1vin vs. Scenen Bay Packers (NFC Wild Card) (6)Five or More Sacks by TeureJustin Tuck vs. New York Giants (4)By Opponent:10/16/1vin vs. Jacksonville Jaguars (4)By Opponent:10/16/1vin			
By Redskins:11/2.308vin ar Searth Seahawks, 20-17 (89)By Opponent:11/2.31/4loss at San Francisco 49ers, 17-13 (77)Held Opponent Urder I-50 Net Yarce PassingDesp Redskins:10/16/1win sv. Philadelphia Eagles, 27-20 (145)By Redskins:11/2.31/4loss at San Francisco 49ers, 17-13 (77)By Redskins:11/1.51/5Dashon Goldson vs. New Orleans Saints (35 yards)By Opponent:10/16/16Malcoin Jenkins vs. Philadelphia Eagles (64 yards)Individual with Three - V- TercerevionsDesp Redskins:By Redskins:10/2.4/0DeAngelo Hall at Chicago Bears (4)By Opponent:10/16/1Kurt Coleman vs. Philadelphia Eagles (3)By Redskins:10/16/1DeAngelo Hall at Chicago Bears (4)By Opponent:10/11/1Robers Porncos (2)By Opponent:10/11/1Rober Alford at Atlanta Falcons (2)By Opponent:10/11/1Rober Alford at Atlanta Falcons (2)By Opponent:10/11/1Rober Alford at Atlanta Falcons (2)By Opponent:10/11/1Ioss at New York Giants, 24-13 (7)By Redskins:9/14/14vin vs. Jacksonville Jaguars, 41-10 (10)By Opponent:10/16/1vin vs. Scenen Bay Packers (NFC Wild Card) (6)Five or More Sacks by TeureJustin Tuck vs. New York Giants (4)By Opponent:10/16/1vin vs. Scenen Bay Packers (NFC Wild Card) (6)Five or More Sacks by TeureJustin Tuck vs. New York Giants (4)By Opponent:10/16/1vin vs. Jacksonville Jaguars (4)By Opponent:10/16/1vin		100 87 / 87 1	
Py Opponent:11/23/14loss at San Francisco 49ers, 17-13 (77)Held Opponent Under ISO NET Yards Passing10/16/16win vs. Philadelphia Eagles, 27-20 (145)By Redskins:11/23/14loss at San Francisco 49ers, 17-13 (77)Interception Return for a TouchowTouchowNakon Goldson vs. New Orleans Saints (35 yards)By Redskins:11/15/15Dashon Goldson vs. New Orleans Saints (35 yards)By Opponent:10/16/16Malcolm Jenkins vs. Philadelphia Eagles (64 yards)Individual with Three Touce TouceTouchowSafon Goldson vs. New Orleans Saints (35 yards)By Redskins:11/23/13DeAngelo Hall at Chicago Bears (4)By Opponent:10/16/16Kurt Coleman vs. Philadelphia Eagles (3)Individual with Twoer TouceTouchowBy Redskins:11/23/13DeAngelo Hall at Denver Broncos (2)By Redskins:9/14/14vin vs. Jacksonville Jaguars, 41-10 (10)By Opponent:10/16/16win vs. Jacksonville Jaguars, 41-10 (10)By Opponent:10/16/16vin vs. Sackeson Ville Jaguars, 41-10 (10)By Opponent:10/16/16vin vs. Sac	••		5
Net Vards PassingBy Rodskins:101/6/16win vs. Philadelphia Eagles, 27-20 (145)By Opponent:11/23/14loss at San Francisco 49ers, 17-13 (77)Interception Return for a TouchdownBy Rodskins:11/15/15Dashon Goldson vs. New Orleans Saints (35 yards)By Opponent:101/6/16Malcolm Jenkins vs. Philadelphia Eagles (64 yards)InterceptionsBy Rodskins:10/2/10DeAngelo Hall at Chicago Bears (4)By Rodskins:10/2/10DeAngelo Hall at Chicago Bears (4)By Rodskins:10/2/10DeAngelo Hall at Chicago Bears (4)By Rodskins:10/16/11Kurt Coleman vs. Philadelphia Eagles (3)InterceptionsBy Rodskins:10/11/15Rodsnort Atlanta Falcons (2)Stew on More Sacks by TeamBy Rodskins:9/14/14win vs. Jacksonville Jaguars, 41-10 (10)By Rodskins:9/14/14vin vs. Philadelphia Eagles, 27-20 (5)By Rodskins:9/14/14Ropponent:10/16/16			

		2016 WASHINGTON REDSKINS STATISTICS (THE LAST
		SPECIAL TEAMS TOTALS
Kickoff Return for a		
By Redskins:	11/22/15	Andre Roberts at Carolina Panthers (99 yards)
By Opponent:	10/16/16	Wendell Smallwood vs. Philadelphia Eagles (86 yards)
Punt Return for a T	ouchdown	
By Redskins:	10/9/16	Jamison Crowder at Baltimore Ravens (85 yards)
By Opponent:	9/13/15	Jarvis Landry vs. Miami Dolphins (69 yards)
Blocked Punt		
By Redskins:	10/18/15	Jeron Johnson at New York Jets
By Opponent:	9/24/15	Rashad Jennings at New York Giants
Missed Extra Point	Attemnt	
By Redskins:	10/9/16	Dustin Hopkins at Baltimore Ravens (hit left upright)
By Opponent:	10/4/15	Caleb Sturgis vs. Philadelphia Eagles (wide right)
Blocked Field Cool	ttomnt	
Blocked Field Goal A		DeAngele Hell ve Caroline Derthan
By Redskins:	11/4/12	DeAngelo Hall vs. Carolina Panthers
By Opponent:	11/29/15	Jay Bromley vs. New York Giants
Blocked Field Goal 1		
By Redskins:	9/24/72	Mike Bass vs. St. Louis Cardinals (32 yards)
By Opponent:	1/8/00	Ron Rice vs. Detroit Lions (94 yards)
Individual with Five	or More Field G	oals
By Redskins:	9/25/16	Dustin Hopkins at New York Giants (5)
By Opponent:	9/26/11	Dan Bailey at Dallas Cowboys (6)
Individual with Fou	or More Field (Goals
By Redskins:	9/25/16	Dustin Hopkins at New York Giants (5)
By Opponent:	12/7/15	Dan Bailey vs. Dallas Cowboys (4)
Individual with Thro	e or More Field	Goals
By Redskins:	9/25/16	Dustin Hopkins at New York Giants (5)
By Opponent:	12/7/15	Dan Bailey vs. Dallas Cowboys (4)
Individual with 70-y	ard or More Pur	ıt
By Redskins:	9/25/14	Tress Way vs. New York Giants (77 yards)
By Opponent:	11/17/13	Donnie Jones at Philadelphia Eagles (70 yards)
Individual with 60-y	ard or More Pur	ıt
By Redskins:	10/9/16	Tress Way at Baltimore Ravens (61 yards)
By Opponent:	10/9/16	Sam Koch at Baltimore Ravens (68 yards)
Individual with 50-y	ard or More Fiel	d Goal
By Redskins:	10/16/16	Dustin Hopkins vs. Philadelphia Eagles (50 yards)
By Opponent:	10/2/16	Cody Parkey vs. Cleveland Browns (51 yards)
Back to Back Kickof	f Returns for To	uchdowns
By Redskins:	9/23/73	Herb Mul-Key at St. Louis Cardinals (97 yards)
By Opponent:	9/23/73	Don Shy at St. Louis Cardinals (97 yards)
By Opponent.	9/23/13	Don ony at St. Louis Cardinais (77 yards)
Blocked Punt, Retur	ned for Touchdo 10/18/15	
By Rodeline.		Rashad Ross at New York Jets (recovery in end zone)
By Redskins:	0/7/14	Alfred Blue at Houston (5 yards)
By Redskins: By Opponent:	9/7/14	
By Opponent: Successful Onside K	icks	
By Opponent: Successful Onside K By Redskins:	icks 10/25/15	vs. Tampa Bay Buccaneers (kicked by Dustin Hopkins, recovered by Trenton Robinson)
By Opponent: Successful Onside K	icks	
By Opponent: Successful Onside K By Redskins: By Opponent: No Punts	icks 10/25/15 11/8/15	vs. Tampa Bay Buccaneers (kicked by Dustin Hopkins, recovered by Trenton Robinson) at New England Patriots (kicked by Stephen Gostkowski, recovered by Jonathan Freeny)
By Opponent: Successful Onside K By Redskins: By Opponent:	icks 10/25/15	vs. Tampa Bay Buccaneers (kicked by Dustin Hopkins, recovered by Trenton Robinson)



REDSKINS BIOS



JAY GRUDEN

HEAD COACH 13TH NFL SEASON // 3RD WITH REDSKINS

Jay Gruden enters his third season with the Washington Redskins in 2016 after being named the 29th head coach in franchise history on January 9, 2014.

Previously a decorated quarterback in the college and Arena Football League ranks and a successful NFL assistant, Gruden showcased his offensive acumen honed from his diverse football background in his first two years with the Redskins.

In 2015, Gruden led the Redskins to an NFC East Championship, posting a 9-7 record to complete the second "worstto-first" turnaround in team history. Gruden became the sixth coach in team history to lead the Redskins to a playoff berth within the first two years at the helm, joining Ray Flaherty, Dutch Bergman, Dudley DeGroot, George Allen and Joe Gibbs.

Under Gruden's guidance, the 2015 Redskins featured one of the most prolific passing attacks in franchise history. Quarterback Kirk Cousins, named the starter in the middle of the preseason, set single-season team records for attempts (543), completions (379), passing yards (4,166) and 300yard passing games (seven) while throwing 29 touchdown passes, including at least one in all 16 games. Cousins' success coincided with the emergence of third-year tight end Jordan Reed, who finished the season with 87 receptions for 952 yards (both team records for a tight end) with 11 receiving touchdowns.

Gruden assumed control of the Redskins in 2014 and guided the team through a campaign in which three different quarterbacks (Robert Griffin III, Kirk Cousins and Colt Mc-Coy) recorded victories as starters. He installed an offensive system that produced two Pro Bowlers in his first season as tackle Trent Williams and running back Alfred Morris earned repeat berths.

Excluding interim coaches, Gruden, 46 at the time of his hiring, became the team's youngest head coaching hire since hiring eventual Pro Football Hall of Famer Joe Gibbs at 40 years of age in 1981. He became the first Redskins head coach hired directly from an offensive coordinator role on another team since Norv Turner in 1994.

Before joining the Redskins, Gruden spent his previous three seasons as offensive coordinator for the Cincinnati Bengals. In his tenure in Cincinnati, the Bengals averaged 10 wins a season, making three consecutive playoff appearances and earning an AFC North championship in 2013. Members of the Bengals' offense accounted for seven Pro Bowl selections in his three seasons in Cincinnati.

Gruden was tasked with the development of quarterback Andy Dalton, a 2011 second-round pick. In three seasons together, Gruden helped Dalton to a 30-18 regular season record as a starter (.625), as Dalton's 30 wins in that time frame ranked tied for fifth-most among NFL quarterbacks. Dalton's 80 passing touchdowns rank third-most in NFL history for a quarterback in his first three seasons, trailing only Dan Marino (98) and Peyton Manning (85).

Prior to joining the Bengals, Gruden served two years with the Florida Tuskers of the United Football League from 2009-10. In 2009, Gruden served as offensive coordinator as the Tuskers compiled a 6-0 regular season record and earned a UFL championship game berth. In 2010, he assumed the roles of head coach and general manager and led the Tuskers to their second consecutive championship game appearance. Gruden coached for seven seasons (2002-08) with the Tampa Bay Buccaneers, earning a Super Bowl championship ring as an offensive assistant in 2002. There he worked under his brother, Jon (then the Bucs' head coach), and current Redskins President Bruce Allen (the Bucs' general manager from 2004-08). Gruden helped guide the Buccaneers to the team's first league championship, a 48-21 victory in Super Bowl XXXVII.

Gruden also ranks among the most outstanding players and coaches in the history of the Arena Football League, having won six combined league championships – four as a quarterback and two as a head coach. Gruden played quarterback (2002-03) and served as head coach (2004-08) of the AFL's Orlando Predators while simultaneously working as an offensive assistant with the Buccaneers. In all, Gruden served as head coach of the Predators for nine seasons (1998-2001 and 2004-08), leading the Predators to four championship game appearances and two league titles as a coach. During a two-year hiatus from coaching the Predators in 2002-03, he returned to the playing field as Orlando's quarterback, leading the Predators to playoff appearances in both seasons.

In his eight seasons as a player in the AFL, Gruden completed 1,673-of-2,775 passes (60.3 percent) for 21,578 yards with 398 touchdowns and 99 interceptions. In addition to his time with Orlando, he spent six seasons (1991-96) at quarterback for the Tampa Bay Storm, winning four AFL titles and being named MVP of ArenaBowl VII in 1993. He was also named the 1992 AFL Most Valuable Player and was honored with induction into the AFL Hall of Fame in 1999.

Gruden played quarterback for four seasons for former Redskins draft pick Howard Schnellenberger at the University of Louisville (1985-88) and was a two-time team MVP.

Gruden was born March 4, 1967, in Tiffin, Ohio. He and his wife, Sherry, have three sons - J.J., Joey and Jack - and a grandson, Trey.

GRUDEN FOOTBALL HISTORY

1985-88QuarterbackUniversity of Louisvil1989Student AssistantUniversity of Louisvil1990QuarterbackBarcelona Dragons (V1990QuarterbackSacramento Surge (V1990-91Graduate AssistantUniversity of Louisvil1991-96QuarterbackTampa Bay Storm (A1997Offensive CoordinatorNashville Kats (AFL)1998-2001Head CoachOrlando Predators (A2002-08*Offensive AssistantTampa Bay Buccane	le VLAF) VLAF) Ile FL)
2002-03* Quarterback Orlando Predators 2004-08* Head Coach Orlando Predators 2009 Offensive Coordinator Florida Tuskers (UFL 2010 Head Coach Florida Tuskers 2011-13 Offensive Coordinator Cincinnati Bengals 2014-Pres. Head Coach Washington Redskin	ers)
2014-Pres. Head Coach Washington Redskin	S

*Held jobs concurrently



THE GRUDEN FILE

GRUDEN BY THE NUMBERS

21,578

Career passing yards in the AFL

4,778 Career postseason passing yards in the AFL, third-most all-time

4.166

Passing yards by Kirk Cousins under Gruden in 2015, a Redskins franchise record

1999

Year of induction into the AFL Hall of Fame

398

Career AFL passing touchdowns

15 Redskins all-time division titles, including one secured by Gruden's 2015 squad

13

Combined years as a quarterback in the NCAA, WLAF and AFL

ArenaBowl championships (four as a player, two as a coach)

6

Number of coaches, including Gruden, to lead the Redskins to the playoffs within two years of taking the job (Ray Flaherty, Dutch Bergman, Dudley DeGroot, George Allen and Joe Gibbs)

5

NFL teams, including Gruden's Bengals, to make three playoff appearances from 2011-13

4

Ranking by the AFL on its 2012 list of the league's 25 Greatest Players

3

Number of different starting quarterbacks to earn victories during Gruden's debut season in Washington in 2014

REDSKINS COACHING HISTORY

The Washington Redskins have had 28 different head coaches preside over 29 head coaching tenures in team history.

1.	Lud Wray	
2.	Lone Star Dietz	
З.	Eddie Casey	
4.	Ray Flaherty	
5.	Arthur "Dutch" Bergman	
6.	Dudley DeGroot	
7.	A.G. "Turk" Edwards	1946-48
8.	John Whelchel	
9.	Herman Ball	
10.	Dick Todd	1951 (Interim)
11.	Earl "Curly" Lambeau	
12.	Joe Kuharich	
13.	Mike Nixon	
14.	Bill McPeak	
15.	Otto Graham	
16.	Vince Lombardi	
17		
17.	Bill Austin	
17. 18.	Bill Austin George Allen	
18.	George Allen	1971-77
18. 19.	George Allen Jack Pardee	1971-77
18. 19. 20.	George Allen Jack Pardee Joe Gibbs**	. 1971-77
18. 19. 20. 21.	George Allen Jack Pardee Joe Gibbs** Richie Petitbon Norv Turner	
18. 19. 20. 21. 22.	George Allen Jack Pardee Joe Gibbs** Richie Petitbon Norv Turner Terry Robiskie	
18. 19. 20. 21. 22. 23.	George Allen Jack Pardee Joe Gibbs** Richie Petitbon Norv Turner Terry Robiskie Marty Schottenheimer	
18. 19. 20. 21. 22. 23. 24.	George Allen Jack Pardee Joe Gibbs** Richie Petitbon Norv Turner Terry Robiskie	
19. 19. 20. 21. 22. 23. 24. 25.	George Allen Jack Pardee Joe Gibbs** Richie Petitbon Norv Turner Terry Robiskie Marty Schottenheimer Steve Spurrier Joe Gibbs**.	
19. 19. 20. 21. 22. 23. 24. 25. 26.	George Allen Jack Pardee Joe Gibbs** Richie Petitbon Norv Turner Terry Robiskie Marty Schottenheimer Steve Spurrier Joe Gibbs** Jim Zorn	
 18. 19. 20. 21. 22. 23. 24. 25. 26. 27. 	George Allen Jack Pardee Joe Gibbs** Richie Petitbon Norv Turner Terry Robiskie Marty Schottenheimer Steve Spurrier Joe Gibbs**.	

Pro Football Hall of Famers bolded and italicized.

** Considered both the 20th and 26th head coach in franchise history

ARENA FOOTBALL LEAGUE HALL OF FAMER - CAREER STATS

					PASSING	;				RUSHING	1
Year	Team	Comp	Att	Pct	Yds	Rating	то	Int	Att	Yds	то
1991	Tampa Bay Storm	127	199	63.8	1504	96.4	26	11	17	55	2
1992	Tampa Bay Storm	188	305	61.6	2568	107.6	50	15	13	37	0
1993	Tampa Bay Storm	187	312	59.9	2526	99.9	41	14	15	15	1
1994	Tampa Bay Storm	206	368	56.0	2622	98.1	49	12	9	32	2
1995	Tampa Bay Storm	198	352	56.3	2787	100.2	45	11	20	7	0
1996	Tampa Bay Storm	274	443	61.9	3616	114.0	70	14	8	-14	0
2002	Orlando Predators	310	501	61.9	3621	101.1	68	20	7	-4	0
2003	Orlando Predators	183	295	62.0	2334	123.5	49	2	З	2	0
TOTAL		1673	2775	60.3	21578	105.7	398	99	92	130	5

HONDRS: Most Valuable Player (1992), First-Team All-Arena (1992), All-Star Game (1993), First-Team All-Arena (1995), 10th Anniversary Team (1996), AFL Hall of Fame Inductee (1999), All-ArenaBowl Team (1999), Second-Team 15th Anniversary Team (2001), 20 Greatest Players - No. 4 (2006), 25 Greatest Players - No. 4 (2012)

ARENABOWL APPEARANCES: ArenaBowl V Champion (Quarterback, Tampa Bay Storm, 1991), ArenaBowl VII Champion* (Quarterback, Tampa Bay Storm, 1993), ArenaBowl XI Champion (Quarterback, Tampa Bay Storm, 1995), ArenaBowl X Champion (Quarterback, Tampa Bay Storm, 1996), ArenaBowl XII Champion (Head Coach, Orlando Predators, 1998), ArenaBowl XIII Runner-up (Head Coach, Orlando Predators, 1999), ArenaBowl XIV Champion (Head Coach, Orlando Predators, 2000), ArenaBowl XX Runner-up (Head Coach, Orlando Predators, 2006)

* Named ArenaBowl VII Most Valuable Player

AFL COACHING RECORD: 93-61 (.604)



1989-90	Linebacker	Michigan
1991-93	Linebacker	Southern California
1995	Graduate Asst./DL Coach	Southern California
1996-98	Linebackers/DE Coach	Northern Arizona
1999	Linebackers Coach	Nevada-Las Vegas
2000	Defensive Quality Control	San Francisco 49ers
2001-06	Linebackers Coach	Tampa Bay Buccaneers
2007-08	Defensive Coordinator	Detroit Lions
2009	Linebackers Coach	Tampa Bay Buccaneers
2010-11	Linebackers Coach	Southern California
2012-14	Linebackers Coach	San Diego Chargers
2015-Pres.	Defensive Coordinator	Washington Redskins

Joe Barry enters his second season as the Redskins' defensive coordinator in 2016 after being named to the position on January 20, 2015.

Now in his 15th NFL season, including four as a defensive coordinator, Barry has been a member of a defensive staff that has finished in the Top 10 in total defense five times, including No. 1 overall units in 2002 and 2005. Under Barry, Tampa Bay Buccaneers Hall of Fame linebacker Derrick Brooks was named the 2002 NFL Defensive Player of the Year.

Barry's relentless enthusiasm and energy was present in his first season in Washington in 2015, as he and his staff seamlessly integrated draft picks, veteran additions, undrafted rookies and "off-the-street" free agents en route to a 9-7 record and an NFC East championship. Barry's "starters and starters-in-waiting" philosophy was evident during the season as 32 different players logged a defensive snap, 24 of whom started at least one game.

Barry's 2015 Redskins forced 27 takeaways, including 26 in the final 14 weeks of the season to tie for third-most in the NFL in that time frame. He and his staff adapted and thrived despite a rash of injuries throughout the unit, including moving DeAngelo Hall from cornerback to safety, splitting sixthround pick Kyshoen Jarrett's time between safety and nickelback, getting major contributions from midseason signing Will Blackmon and converting college free agent wide receiver Quinton Dunbar to cornerback during training camp.

Prior to joining the Redskins in 2015, Barry served as linebackers coach for the San Diego Chargers from 2012-14. Prior to his tenure in San Diego, he was the linebackers coach for Southern California from 2010-11. Barry helped mold linebacker Malcolm Smith into a 2011 draft selection who eventually went on to become the MVP of Super Bowl XLVIII.

Barry returned to Tampa Bay for his second stint with the team in 2009, again serving as the team's linebackers coach. During his first tenure with Tampa Bay from 2001-06, the defense allowed the fewest passing yards per game (177.2), the second-fewest yards per game (285.7) and the second-fewest points per game (17.4). In addition, Buccaneers linebackers were named to the Pro Bowl seven times in his first six seasons.

In 2002, Barry helped lead the Buccaneers to their first championship in franchise history with a 48-21 win against the Raiders in Super Bowl XXXVII. The title game featured the Buccaneers' top-ranked defense [252.8 yards per game] against the Raiders' top-ranked offense [389.8], but the Bucs' defense limited Oakland to 269 yards. Tampa Bay forced five interceptions, three of which were returned for touchdowns, including a game-sealing 44-yard interception return for touchdown by Brooks in the fourth quarter.

Barry served as the defensive coordinator for the Detroit Lions from 2007-08, where he led units that ranked tied for third in the NFL in takeaways (37) in 2007 and 10th in sacks per pass play in 2008. His NFL coaching career began in San Francisco in 2000, when he served as a defensive quality control coach.

Barry began his prep career at Ames (Iowa) H.S. before finishing at Fairview H.S. in Boulder, Colo. Barry played linebacker at Michigan from 1989-90 before transferring to USC in 1991, earning varsity letters in the 1992 and '93 seasons. He began his coaching career for the Trojans in 1995. In 1996, he joined the Northern Arizona staff, coaching linebackers and defensive ends for three seasons. Barry was then hired to coach linebackers at Nevada-Las Vegas in 1999.

Barry and his wife, Chris, have two daughters, Camryn and Lauren, and twin sons, Nick and Sam.



1993-96	Linebacker	U.S. Military Academy
1993-96 2005-06	Defensive Coordinator	USMA Prep School
2007-08	Quality Control – Def/ST	New York Jets
2009-12	Asst. Special Teams Coach	New York Jets
2013	Special Teams Coordinator	New York Jets
2014-Pres.	Special Teams Coordinator	Washington Redskins

Ben Kotwica enters his third season as the Redskins' special teams coordinator in 2016 after originally being named to the position on January 15, 2014.

Kotwica, now entering his 10th NFL season, spent the first seven years of his NFL career in various coaching capacities with the New York Jets. Before assuming the role of coordinator for the Jets in 2013, Kotwica assisted with the Jets' special teams in multiple roles across the 2007-12 seasons.

In 2015, Kotwica deftly commanded a unit that used 60 different players in a special teams capacity during the Redskins' 9-7 division-winning campaign. The Redskins allowed only 20.1 yards per kickoff return, the fourth-best average in the NFL. It marked the Redskins' first Top 5 finish in the category since 2011 when the team was in the midst of a stretch of six straight Top 5 seasons from 2006-11. Kotwica's game planning also helped the Redskins recover their first onside kick since 2007, as the Redskins successfully executed a surprise onside kick in the team's record-setting 24-point comeback win against Tampa Bay.

Kotwica's 2015 unit was directly responsible for three touchdowns, including tying a team record with two kickoff return touchdowns and adding a blocked punt recovery for a touchdown. Kotwica and the Redskins also signed kicker Dustin Hopkins in Week 2, and the first-year kicker converted 25-of-28 field goal attempts and posted the third-best field goal percentage in team history (89.3), trailing only Mark Moseley (95.2 in 1982) and Kai Forbath (94.4 in 2012).

In his first season in Washington in 2014, Kotwica's tutelage and eye for talent helped first-year punter Tress Way (47.5 yards per punt) become the first member of the Redskins to lead the NFL in punting for a season since Sam Baker in 1958. Way's average ranked fourth in team history, a feat he accomplished in a season in which he was given 10 days to earn the punting job after being claimed off waivers late in the preseason. Kotwica also helped kicker Kai Forbath successfully convert 24-of-27 field goals (88.9 percent) in

2014.

Prior to Kotwica's arrival in Washington, the Jets accounted for 10 combined kick and punt return touchdowns during his time as an assistant in New York, tied for most in the AFC and tied for second-most in the NFL. The Jets averaged a league-best 24.6 yards per kick return in those six seasons and had a kick returner finish in the Top 5 in the NFL in kick return average four times (Joe McKnight, 2011 and 2012; Brad Smith, 2010; and Leon Washington, 2007). Kotwica helped Leon Washington earn his first career Pro Bowl berth as a kick returner following the 2008 season.

In addition to his football career, Kotwica's background includes his time as a decorated officer who spent eight years in the United States Army after graduating from the United States Military Academy at West Point. His military career included operations in Bosnia-Herzegovina, Korea and Iraq.

Kotwica was commissioned as a 2nd Lieutenant in the Aviation Branch of the Army and was selected to fly the AH-64 Apache Longbow, the world's best attack helicopter. He was an Attack Helicopter Platoon Leader in support of the 82nd Airborne Division from 1998-2001, where he was responsible for the health and welfare of 20 soldiers.

In 2000, Kotwica deployed to Bosnia-Herzegovina for eight months before returning to the states to attend the Aviation Captain Career course. He completed the course in the top 10 percent of his class. Two years later, he returned overseas to Camp Page, Korea where he served as a Military Intelligence Officer for six months. In early 2003, he was selected to serve as the Battalion Executive Officer for a unit comprised of more than 300 soldiers, 24 attack helicopters and more than \$400 million worth of equipment.

In January 2004, he briefly returned to Fort Hood, Texas, to serve as the Training Officer for the 1st Calvary Division. Two months later, he deployed in support of Operation Iraqi Freedom II, serving as a Combat Attack Helicopter Commander and flying more than 1,000 combat hours in support of five maneuver brigades within the 1st Calvary Division. His missions included convoy security operations; VIP escorts for former President George W. Bush, former Secretary of Defense Donald Rumsfeld and former Secretary of State Condoleezza Rice; and search and destroy missions to suppress insurgent activities.

During his service, Kotwica was awarded with the Army Achievement Medal, the Army Commendation Medal, the Meritorious Service Medal and the Bronze Star.

Kotwica played at Army from 1993-96 and was a threeyear starter at linebacker. He was the captain of the only 10-win team in Army history, leading the Black Knights to a 10-2 record and the program's most recent Commander-in-Chief's Trophy in 1996.

Kotwica and his wife, Christina, have four children: daughters, Analyssa and Arianna, and sons, Christian and Brayden.



Sean McVay enters his third season as the Redskins' of-

Washington Redskins

2014-Pres. Offensive Coordinator

fensive coordinator in 2016 after initially being promoted to the position on January 15, 2014. Prior to his promotion during the 2014 offseason, McVay spent three seasons as the team's tight ends coach (2011-13) and one as an offensive assistant (2010).

McVay's group posted a breakout campaign in his second year as Offensive Coordinator in 2015, including record-setting performances by quarterback Kirk Cousins and tight end Jordan Reed. McVay's scheme and tutelage helped Cousins break Redskins records for attempts (543), completions (379), passing yards (4,166) and 300-yard passing games (seven) in a single season. Reed has been a direct beneficiary of McVay's work, spending 2013 as a member of his unit during McVay's time as tight ends coach and being a focal point of the offense in 2015, as Reed recorded 87 receptions for 952 yards (both team records for a tight end) with 11 receiving touchdowns (one shy of the team record) in 2015.

Collectively, McVay's 2015 offense recorded Top 10 rankings in third down percentage (43.5, fifth in the NFL), red zone scoring percentage (61.2, eighth), yards per play (5.6, 10th) and points per game (24.3, 10th). The Redskins also led the NFL with a team-record 69.5 completion percentage in 2015, leading the league in the category for the 11th time in team history and the first time since 1970.

In his first season as Offensive Coordinator in 2014, Mc-Vay helped the offense to a Top 10 league ranking in yards per play (5.7) despite starting three different quarterbacks. His work with the three passers was instrumental in setting a team record for completion percentage (66.5 percent, later broken in 2015) and helping facilitate the explosive debut season of wide receiver DeSean Jackson. Jackson averaged a league-best 20.9 yards per reception and became only the fourth player in team history to lead the NFL in that category.

In 2013, McVay played a crucial role in Reed's development, as the then-rookie compiled 45 receptions for 499 yards – both Redskins' single-season rookie tight end records – despite Reed playing in only nine games. Under Mc-Vay's tutelage, Reed joined Chris Cooley (2004) as the only Redskins tight ends named to the PFWA All-Rookie Team. In addition, McVay helped tight end Logan Paulsen from an undrafted free agent into a 30-game starter from 2010-13, with Paulsen increasing his reception totals each season.

During Washington's NFC East championship season in 2012, McVay's unit produced despite losing starting tight end Fred Davis to a torn Achilles tendon in Week 7. Davis had led the team in both receptions (24) and receiving yards (325) through seven games before being placed on the Reserve/Injured list. McVay guided a unit that provided reliable receiving options on top of contributing significantly as blockers to the Redskins' league-leading 2,709 rushing yards.

In 2011, McVay played an integral role in Davis' emergence, as the then fourth-year tight end surpassed his previous career highs despite playing in only 12 games. Davis caught 59 passes for 796 yards, the second-highest total on the team in both categories. Before missing the final four games of the season, Davis was on pace to set a franchise record in receiving yards by a tight end and was on pace to post the first 1,000-yard receiving season by a tight end in Redskins history.

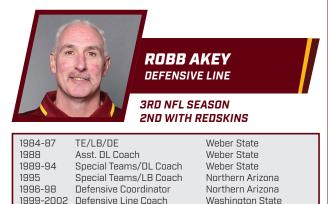
McVay served as an offensive assistant to the Redskins in 2010 in addition to working with the tight ends during the final four weeks of the season following coach Jon Embree's departure. The Redskins offense ranked eighth in the NFL in passing yards per game (244.6) and tight end Chris Cooley ranked second among NFL tight ends in receptions (77) and third in receiving yards (849). The offensive unit also set a franchise record for completions in a season (349), and registered a touchdown pass in 15 consecutive games for the first time in team history. The Redskins' offense led the NFL

with nine completions of at least 50 yards, including one in four consecutive games for the first time since 1987.

McVay joined the Redskins prior to the 2010 season after an undefeated regular season with the Florida Tuskers of the United Football League (UFL). The Tuskers finished a perfect 6-0 before losing in the UFL's inaugural championship game. McVay served as the Tuskers' tight ends coach in addition to working closely with the team's running backs. McVay originally entered the National Football League as an offensive assistant with the Tampa Bay Buccaneers in 2008.

During his time in Tampa Bay, McVay worked closely with wide receiver Antonio Bryant, who recorded career highs in receptions (83), receiving yards (1,248), and touchdowns (seven), en route to winning The Sporting News Comeback Player of the Year Award.

McVay graduated from Miami University (Ohio) where he played wide receiver from 2004-07, earning Miami's Scholar-Athlete Award in 2007. His grandfather, John, served in various roles - including vice president/director of football operations from 1983-94 – for the San Francisco 49ers from 1979-95, overseeing five Super Bowl championship squads and earning induction into the 49ers Hall of Fame in 2013.



Defensive Coordinator Washington State Idaho Asst. DL Coach Minnesota Vikings 2015-Pres. Defensive Line Coach Washington Redskins

Robb Akey enters his second season as the Redskins' defensive line coach in 2016 after initially being named to the position on February 2, 2015.

2003-06

Head Coach

2007-12

2014

Akey oversaw a veteran unit in 2015 that returned 10thyear veteran Jason Hatcher and added strong, vocal presences in previous Super Bowl participants Terrance Knighton and Ricky Jean Francois. Akey's tutelage helped Chris Baker record career highs in games played (16), sacks (6.0), forced fumbles (three) and fumble recoveries (two). The unit was particularly stout when needed most, as the defense finished second in the NFL in opponents' percentage of conversions on third- and/or fourth-and-1 (50.0) in 2015.

Akey joined the Redskins in the 2015 offseason with 26 years of coaching experience, including serving as the assistant defensive line coach for the Minnesota Vikings in 2014. Akey assisted with a Vikings defensive line in 2014 that featured three new starters (defensive end Everson Griffen and defensive tackles Sharrif Floyd and Linval Joseph), helping Griffen post 12.0 sacks and rank second in the NFC and fourth in the NFL among defensive ends in that category. Under Akey's tutelage, Griffen was named NFC Defensive Player of the Month for October after posting an NFC-best six sacks in a four-game span.

Prior to entering the NFL with the Vikings, Akey was the Head Coach at the University of Idaho from 2007-12, leading the Vandals to their second bowl game in school history in 2009. That season, Akey led the second biggest turnaround in college football, improving the Vandals to 8-5 from 2-10

a year earlier. Akey's six-year stay at Idaho is tied for the third-longest tenure in Idaho history. In July 2009, Akey traveled overseas to show support for military installations in the Middle East with four other NCAA head football coaches.

Before his time at Idaho, Akey spent the previous eight seasons at Washington State, where he mentored the defensive line from 1999-2002 and served as Defensive Coordinator from 2003-06. While coaching the Cougars, Akey led defensive tackle Rien Long to 1st-Team All-America honors as well as the Outland Trophy, given annually to the nation's top interior lineman, in 2002. That season, Akey helped the Washington State defense set a school record for sacks with 55.

As the Cougars' defensive coordinator, Akey led one of the best defenses in school history. In 2003, Washington State led the nation in takeaways with 48 in addition to finishing fifth in pass efficiency defense and sixth in rush defense. While at Washington State, Akey helped the Cougars finish with three consecutive 10-win seasons and top-10 finishes from 2001-03, including winning the 2002 PAC-10 Championship and earning a trip to the 2003 Rose Bowl.

Akey spent four seasons (1995-98) at Northern Arizona, starting as Special Teams Coordinator and Linebacker Coach before being promoted to Defensive Coordinator in 1996.

Akey received his first coaching job in 1988 at his alma mater, Weber State. He started as an assistant defensive line coach for one season before being promoted to defensive line coach. Akey coached at Weber State from 1988-94, spending time as the defensive line coach, special teams coordinator and recruiting coordinator. From 1984-87, Akey appeared at tight end, outside linebacker and defensive end during his four-year playing career at Weber State. Akey finished his career as the Wildcat leader in sacks and was named first-team All-Big Sky as a senior in 1987 in addition to receiving honorable mention All-American honors.

A native of Colorado Springs, Colo., Akey is a 1984 graduate of Wasson H.S. Akey and wife, Molly, have two sons, Jack and Daniel.



2000	Tight End/Long Snapper	New York Jets
2001-03	Tight End/Long Snapper	Detroit Lions
2004	Tight End/Long Snapper	Buffalo Bills
2007	Tight Ends Coach	Tennessee-Chattanooga
2008-11	Asst. Special Teams Coach	Detroit Lions
2012-13	Asst. Linebackers Coach	Detroit Lions
2014-Pres.	Asst. Special Teams Coach	Washington Redskins

Bradford Banta was named the Redskins' assistant special teams coach on February 4, 2014. He is entering his third season with the team in 2016.

Along with Special Teams Coordinator Ben Kotwica and Special Projects/Assistant Special Teams Coach Bret Munsey, Banta contributed to the Redskins' special teams success in 2015 despite the unit having to use 60 different players (tied for seventh-most in the NFL) during its NFC East championship season. The unit posted a Top 5 ranking in kickoff coverage (20.1 yards allowed per return) and contrib-

uted three special teams touchdowns, including a team-record-tying two kickoff returns for touchdowns and a blocked punt recovery for a touchdown.

Prior to joining the Redskins, Banta spent six seasons with the Detroit Lions in various coaching capacities. From 2012-13, Banta served as the Lions' assistant linebackers coach. Under his guidance in 2012, the Lions linebacker corps of Stephen Tulloch, Justin Durant and DeAndre Levy led the Lions in total tackles, finishing with 112, 103 and 81, respectively. In 2013, he contributed to a breakout season for Levy, who led all NFL linebackers with six interceptions.

Banta served as the Lions' assistant special teams coach for four seasons from 2008-11. He helped John Wendling tie for first in the NFL in special teams tackles (51) across the 2010-12 seasons. Under Banta in 2011, kicker Jason Hanson finished with 126 points, the fourth-best single-season total in Lions history, and Hanson's five 50-yard field goals made him the first player in NFL history to kick 50 50-yard field goals in his career.

In 2010, the Lions' kick return unit was the third-most improved unit in the NFL in kickoff return average with 3.5 more yards per return than in 2009. Detroit also had the NFL's 10th-most significant improvement in punt return average in 2010 (8.8 avg. in 2009, 12.1 avg. in 2010). Detroit had the fourth-most improved kickoff coverage unit, allowing an average of 2.7 less yards per each kick return in 2010.

Before joining the Lions as a coach in 2008, Banta spent the 2007 season as a tight ends coach for the University of Tennessee-Chattanooga.

After being drafted by the Indianapolis Colts in the fourth round of the 1994 NFL Draft, Banta spent six seasons with the Colts and established himself as one of the league's best long snappers. He joined the New York Jets for the 2000 season before playing three seasons with the Detroit Lions from 2001-03. He finished his 11-year playing career with Buffalo in 2004.

Banta was a two-year starter at tight end at the University of Southern California (1989-93) as well as a four-time letter winner. He earned Honorable Mention All-Pac 10 Conference honors as a junior and senior and received his bachelor's degree in communications with a minor in sociology in 1993.

A native of Baton Rouge, La., Banta was a Parade All-American as a senior at University High School and helped them to the state championship (1988) while playing tight end and linebacker. He and his wife, Amy, have three children.



Malcolm Blacken enters his fourth season as the Director of Player Development in 2016 after being named to the position by the Redskins on March 13, 2013.

Blacken's hiring served to start his third stint with Washington after having previously served as a strength and conditioning coach for the Redskins on two occasions (1996-2000 and 2010). In his last season in Washington in 2010, Blacken was responsible for assisting with all aspects of the Redskins' strength and conditioning program.

From 2011-12, Blacken served as Director of Speed, Strength & Conditioning for the University of Colorado. He worked directly with the football program on a day-to-day basis while overseeing the speed, strength and conditioning needs of all 16 of Colorado's varsity programs. In between his first two stops in Washington, Blacken spent nine years as the Detroit Lions' strength and conditioning coach from 2001-09. Blacken was an assistant strength coach for the University of Virginia's football program in 1995 and worked with all other sports in the Cavaliers' athletic department as well. For three years (1992-94), Blacken served as the head strength and conditioning coach for George Mason University, where he oversaw the program for all of the university's varsity sports.

Blacken began his coaching career at the University of South Carolina in 1990-91 as the football program's assistant strength and conditioning coach.

Blacken graduated from Virginia Tech in 1989 with bachelor's degrees in art and physical education. He was a Hokies running back from 1984-88 and was a four-time letter winner. While at Virginia Tech, Blacken was a two-time winner of the Super Iron Hokie Award (1987-88), which is given yearly to the football program's strongest player at each position.

Off the field, Blacken is an accomplished artist whose paintings have been displayed across the country. Recently he participated in the 2015 NFLPA Smocks and Jocks art auction in San Francisco for Super Bowl 50, with proceeds donated to the retired players fund.. More about Blacken's art can be accessed by visiting ArtByMalcolm.com.

Blacken currently resides in Ashburn, Va., with his wife, Marcy, and two children, Maya and Bo.



1980-81	Associate Coach	Illinois
1982-83	Special Teams/TE Coach	Illinois
1984-85	Offensive Line Coach	Illinois
1986	Quarterbacks Coach	Illinois
1987-88	Offensive Line Coach	Northern Arizona
1989	Offensive Coordinator	Southern Illinois
1990-94	Offensive Line Coach	Wisconsin
1995-97	Offensive Line Coach	Philadelphia Eagles
1998	Off. Coordinator/TE Coach	Oakland Raiders
1999-2001	Off. Coordinator/OL Coach	Oakland Raiders
2002-03	Head Coach	Oakland Raiders
2004-07	Head Coach	Nebraska
2008-11	Asst. Head Coach/OL Coach	New York Jets
2012-14	Off. Coordinator/OL Coach	Dallas Cowboys
2015-Pres.	Offensive Line Coach	Washington Redskins

Bill Callahan enters his second season as the Redskins' offensive line coach in 2016 after initially being named to the position on January 15, 2015.

Callahan is entering his 18th NFL season in 2015 as part of a career that includes head coaching stints at both the pro and collegiate levels as well as the 2002 AFC Championship with the Oakland Raiders. Entering 2016, Callahan has been a member of an offensive staff that has finished in the Top 5 in the NFL in rushing or passing 10 times, including a No. 1 overall finish in rushing twice (2000, 2009) and passing once (2002). Callahan has had 11 offensive linemen combine for 23 Pro Bowl selections during his career.

In his first year in Washington in 2015, Callahan was frequently credited for the largest year-over-year decline in sacks allowed in team history. A year after allowing 58 sacks in 2014, in Callahan's debut campaign the Redskins held opponents to 27 sacks in 2015. The 31-sack turnaround was

the largest in team history since the NFL began recognizing sacks as an official statistic in 1982, surpassing the 3D-sack decrease between the 1998-99 seasons. The performance of the line as a unit helped garner individual honors for Pro Bowl tackle Trent Williams and PFWA All-Rookie guard Brandon Scherff.

Prior to joining the Redskins, Callahan served as offensive coordinator/offensive line coach for the Dallas Cowboys from 2012-14 and helped guide the franchise to its first NFC East title since 2009 in his final season. In 2014, the Cowboys finished second in the NFL in rushing (147.1) with running back DeMarco Murray leading the league in rushing and setting a Dallas franchise record with 1,845 yards. Callahan had two offensive linemen named to The Associated Press' 2014 All-Pro team (tackle Tyron Smith and guard Zack Martin) and had another (center Travis Frederick) selected with Smith and Martin to the Pro Bowl.

Callahan served as assistant head coach/offensive line coach of the New York Jets from 2008-11. During his fouryear tenure with the Jets, the offense ranked second in the NFL in rushing yards per game (137.9) across those four seasons and appeared in two consecutive AFC Championship games (2009-10). In his four seasons, Callahan coached three offensive linemen to nine Pro Bowl appearances (Nick Mangold, 4; D'Brickashaw Ferguson, 3; and Alan Faneca, 2) and helped Mangold earn AP All-Pro honors in the 2009-10 seasons.

Prior to his time in New York, Callahan served as head coach at the University of Nebraska from 2004-07, leading the Cornhuskers to a Big 12 Conference Championship Game appearance in 2006 and two bowl invitations in his four seasons.

Callahan spent six seasons with the Oakland Raiders from 1998-2003, serving as offensive coordinator for four years before becoming the 13th head coach in Raiders history from 2001-02. In 2002, Oakland's offense set a team record for total offense with an NFL-best 6,237 yards and led the NFL in passing yards (4,689) en route to an appearance in Super Bowl XXXVII. He became the fourth rookie head coach in NFL history to earn a Super Bowl berth.

Before joining the Raiders, Callahan coached the offensive line for the Philadelphia Eagles from 1995-97. His unit helped the Eagles rank second in the NFC in passing, fifth in rushing and third in total offense in 1997. Prior to joining the Eagles, Callahan accrued 15 seasons of coaching experience in various capacities at Illinois (1980-86), Northern Arizona (1987-88), Southern Illinois (1989) and Wisconsin (1990-94).

Callahan started at quarterback for three seasons (1975-77) at Illinois Benedictine (lisle, III.) where he earned honorable-mention All-America honors in 1976 and 1977 and graduated with a bachelor's degree in physical education in 1978. In 2004, he was inducted into the Benedictine University Athletics Hall of Fame.

Callahan was born in Chicago, where he attended Mendel Catholic H.S. He and his wife, Valerie, have four children: daughters Cathryn and Jaclyn, and sons Brian and Daniel. His son, Brian, now serves as the quarterbacks coach for the Detroit Lions.



2001-04	Defensive End	Ohio University
2005	Defensive End	Detroit Lions (P. Squad)
2006	Defensive Lineman	Berlin Thunder (NFL Europe)
	Varsity Assistant	St. Rita H.S. (III.)
2007-08	Defensive Lineman	NY Dragons/PHI Soul (AFL)
	Def. Coord./DL/LB Coach	St. Ignatius College Prep (III.)
2009-11	Defensive Graduate Asst.	Kansas
2012-13	Defensive Ends Coach	Stephen F. Austin
2014-15	Offensive Assistant	Dallas Cowboys
2016-Pres.	Asst. Offensive Line Coach	Washington Redskins

Kevin Carberry is entering his third NFL season and his first with the Redskins after being named the team's assistant offensive line coach on February 17, 2016.

Prior to joining the Redskins, Carberry spent the 2014-15 seasons as an offensive assistant for the Dallas Cowboys. During his time in Dallas, he coordinated the daily practice schedule and scripts, assisted with the weekly run game installation and and assisted the offensive staff with video analysis of opponent breakdowns and self-scouting. During practices, he coached the offensive scout teams and assisted with the offensive line in 2014 and tight ends in 2015.

Carberry spent the first five seasons of his coaching career at the collegiate level, serving as a defensive graduate assistant at the University of Kansas from 2009-11 and coaching defensive ends at Stephen F. Austin from 2012-13. He helped the defense lead the Southland Conference with 31.0 sacks in his first season in 2012. At Kansas, he worked with the defensive line and outside linebackers, helping the defense place 26th nationally in sacks per game in 2009.

Prior to entering the coaching ranks, Carberry attended training camps of the Cleveland Browns (2005) and Carolina Panthers (2006) and spent the 2005 season on the practice squad of the Detroit Lions. He also played for the Berlin Thunder of NFL Europe in the spring of 2006. From 2007-08, he played in the Arena Football League for the New York Dragons and Philadelphia Soul and was a member of the Soul's 2008 Arena Bowl Championship squad.

Carberry also coached during his playing career, serving as the defensive coordinator/defensive line and inside linebackers coach at St. Ignatius College Prep in Chicago, III., during his AFL years in 2007-08. In 2006, he was a varsity assistant for Illinois 7A State Champion St. Rita H.S., his alma mater.

Carberry, a four-year letterman at Ohio University, earned All-MAC honors as senior team captain. He graduated from Ohio in 2005 with a bachelor's degree in marketing and earned his Master's in sports administration in 2010 from Kansas.

Carberry is married to his wife, Emily.



MATT CAVANAUGH QUARTERBACKS

33RD NFL SEASON 2ND WITH REDSKINS

1974-77	Quarterback	Pittsburgh
1978-82	Quarterback	New England Patriots
1983-85	Quarterback	San Francisco 49ers
1986-89	Quarterback	Philadelphia Eagles
1990-91	Quarterback	New York Giants
1993	Tight Ends Coach	Pittsburgh
1994-95	Quarterbacks Coach	Phoenix Cardinals
1996	Quarterbacks Coach	San Francisco 49ers
1997-98	Offensive Coordinator	Chicago Bears
1999-2004	Offensive Coordinator	Baltimore Ravens
2005-08	Off. Coordinator/QB Coach	Pittsburgh
2009-12	Quarterbacks Coach	New York Jets
2013-14	Quarterbacks Coach	Chicago Bears
2015-Pres.	Quarterbacks Coach	Washington Redskins

Matt Cavanaugh enters his second season as the Redskins' quarterbacks coach in 2016 after initially being named to the position on January 28, 2015.

Cavanaugh joined the Redskins in 2015 with 22 seasons of previous coaching experience across the professional and collegiate levels. His NFL background also includes 14 combined seasons as a quarterback for the New England Patriots, San Francisco 49ers, Philadelphia Eagles and New York Giants from 1978-91.

Cavanaugh made an immediate impact in his first season in Washington in 2015, helping guide quarterback Kirk Cousins to single-season team records in attempts [543], completions (379), passing yards (4,166) and 300-yard passing games (seven) despite not being named the starter until midway through the preseason. Cavanaugh's coaching helped Cousins post an interception percentage of 2.0, the second-lowest by a Redskins quarterback with at least 400 attempts in a season all-time. After the season, quarterback Colt McCoy called Cavanaugh the team's "MVP" for his work with Cousins in 2015.

Prior to joining the Redskins, Cavanaugh served as quarterbacks coach of the Chicago Bears from 2013-14. In 2013, under Cavanaugh's tutelage, the Bears' quarterbacks rewrote the franchise single-season record books setting team records in passer rating (96.9), passing yards (4,450), passing touchdowns (32) and completion percentage (64.4). It was his second stint in Chicago after having served as the team's offensive coordinator from 1997-98.

Cavanaugh spent four seasons working with quarterbacks for the New York Jets from 2009-12. During those four seasons, the Jets made two AFC Championship game appearances.

Cavanaugh joined the Jets after four seasons as the offensive coordinator and quarterbacks coach at his alma mater, the University of Pittsburgh, from 2005-08. It was his second stint at Pitt after making his coaching debut in 1993 working with the Panthers' tight ends. As offensive coordinator, Cavanaugh helped tutor future NFL running backs LeSean McCoy and LaRod Stephens-Howling.

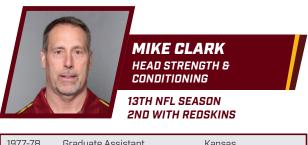
Cavanaugh served as the Baltimore Ravens' offensive coordinator from 1999-2004, a tenure that included the franchise's 34-7 Super Bowl XXXV victory in 2000. During that season, the Ravens ground game churned out a franchise-record 2,199 yards, fifth most in the NFL.

Prior to his first tenure in Chicago from 1997-98, Cavanaugh served as quarterbacks coach for the San Francisco 49ers in 1996, helping Steve Young lead the NFL in passer rating (97.2) and completion percentage (67.7). He got his first taste of NFL coaching in 1994, working as the quarterbacks coach of the Arizona Cardinals, a position he held for two years.

Cavanaugh won two Super Bowl titles as a backup quarterback with the New York Giants (Super Bowl XXV) and the 49ers (Super Bowl XIX). He was a second-round selection (50th overall) of the Patriots in 1978 NFL Draft, spending five seasons with New England (1978-82) before stints with the 49ers (1983-85), Eagles (1986-89) and Giants (1990-91). He appeared in 112 career contests with 19 starts, completing 305-of-579 passes for 4,332 yards and 28 touchdowns.

As a collegiate quarterback, Cavanaugh guided Pitt to the 1976 National Championship and was named the Sugar Bowl MVP after a 27-3 victory over Georgia. He earned All-America honors as a senior in 1977. Cavanaugh earned his bachelor's degree from Pitt in administration of justice.

A native of Youngstown, Ohio, Cavanaugh attended Chaney H.S. He is married to his wife, Maria, and has three children: Amy, Andrew and Mollie.



1977-78	Graduate Assistant	Kansas
1979-80	Def, Coordinator/LB Coach	Topeka (Kan.) H.S.
1981	Strength & Conditioning Coach	Wyoming
1982	Strength & Conditioning Coach	Kansas
1983-87	Strength & Conditioning Coach	Oregon
1988-89	Strength & Conditioning Coach	Southern California
1990-2003	Strength & Conditioning Coach	Texas A&M
2004-09	Strength & Conditioning Coach	Seattle Seahawks
2010-12	Strength & Conditioning Coach	Kansas City Chiefs
2013-14	Strength & Conditioning Coord.	Chicago Bears
2015-Pres.	Head Strength & Conditioning	Washington Redskins

Mike Clark enters his second season as the Redskins' head strength and conditioning coach in 2016 after initially being named to the position on January 27, 2015.

Prior to joining the Redskins in 2015, Clark served as Strength and Conditioning Coordinator for the Chicago Bears from 2013-14. Before his tenure in Chicago, he spent three seasons (2010-12) as the strength and conditioning coach for the Kansas City Chiefs from 2010-12 after serving in the same capacity for six years with the Seattle Seahawks from 2004-09. He was named the NFL Strength and Conditioning Coach of the Year by American Football Monthly in 2005 and was a part of the Seahawks staff that advanced to Super Bowl XL under Head Coach Mike Holmgren.

Prior to joining the NFL ranks, Clark was inducted into the USA Strength and Conditioning Coaches Hall of Fame in 2003 after 25 years working at the collegiate level.

Clark served as the strength and conditioning coach for 14 seasons at Texas A&M (1990-2003), adding the duties of assistant athletic director in 2000. During his time with the Aggies, he was named the Strength Coach of the Year in 1993 and 2000 by the Collegiate Strength and Conditioning Coaches Association. Clark also served as president of the Collegiate Strength and Conditioning Coaches Association in 2000.

Before his time at Texas A&M, Clark served as the strength and conditioning coach at USC (1988-89), Oregon (1983-87), Kansas (1982) and Wyoming (1981).

The native of Wichita, Kan., was the defensive coordinator and linebackers coach at Topeka (Kan.) H.S. from 1979-80.

He originally entered the coaching ranks as a graduate assistant with Kansas (1977-78).

Clark played high school football at Oak Park H.S. in Kansas City and continued as a center at Ottawa (Kan.) University. He and his wife, Kris, have three children, Matthew, J.J. and Alicia.



2006	Head Strength & Conditioning	
2007	Head Strength & Conditioning	HS2 Ath. Performance (La.)
2008	Strength & Conditioning Dir.	Xcel Sports Performance (La.)
2009	Head Strength & Conditioning	Florida Tuskers (UFL)
2010-Pres.	Asst. Strength & Conditioning	Washington Redskins


Chad Englehart is entering his seventh season with the Redskins as the team's assistant strength and conditioning coach after being hired to the position on February 26, 2010.

Prior to joining the Redskins, Englehart served as the head strength and conditioning coach with the Florida Tuskers of the United Football League in 2009. During that time, he worked with Redskins Head Coach Jay Gruden, who served as the Tuskers' offensive coordinator that season. The Tuskers finished with a perfect 6-0 regular season record before losing in the UFL's inaugural championship game.

In 2008, Englehart served as director of strength and conditioning at Xcel Sports Performance in Louisiana. Before that, he was head strength and conditioning coach in 2007 at HS2 Athletic Performance in Mandeville, La., and at the University of New Orleans in 2006.

Englehart holds a Master's degree in human movement with a concentration in corrective exercise from A.T. Still University. He also holds a bachelor's degree in kinesiology with a concentration in exercise science from Southeastern Louisiana University. He is a certified strength and conditioning specialist with the National Strength and Condition Association and is a Performance Enhancement Specialist and Corrective Exercise Specialist with the National Academy of Sports Medicine (NASM). Englehart also holds certifications with USA Weightlifting and USA Track and Field, Functional Movement Screen and TRX Suspension Training certifications as well as a Fitness Nutrition Specialist certification from the NASM and a 3DMAPS (3D Movement Analysis and Performance System) certification from Gray Institute.

Englehart and his wife, Lyndsey, have two daughters, Blair and Elise.



*Served as Interim Head Coach for final seven games of 2009

Defensive Coordinator

Defensive Coordinator

Defensive Backs Coach

2006-09*

2015-Pres

2010-14

Perry Fewell enters his second season as the Redskins' defensive backs coach after initially being named to the position on January 27, 2015.

Buffalo Bills

New York Giants

Washington Redskins

In his first season in Washington in 2015, Fewell skillfully guided a constantly changing unit that was besieged by injuries for most of the season. Fewell lost presumptive starting cornerbacks Chris Culliver and DeAngelo Hall for long stretches of the season but coached second-year corner Bashaud Breeland and midseason signing Will Blackmon to career years. He fostered the development of rookie Quinton Dunbar, a college free agent wide receiver who moved to cornerback out of a team necessity in training camp. He also developed rookie sixth-round pick Kyshoen Jarrett into a dual contributor at safety and nickelback and facilitated Hall's transition from corner to safety once he returned from injury late in the season.

Prior to joining the Redskins, Fewell spent the previous five seasons as defensive coordinator of the New York Giants, a stint that included a 21-17 victory over the New England Patriots in Super Bowl XLVI. In Fewell's five seasons in New York from 2010-14, his unit amassed 160 takeaways, second-most in the NFC and third-most in the NFL.

During the team's Super Bowl campaign in 2011, the Giants were fourth in the NFL in both takeaways (35) and turnover differential (plus-14). In four postseason victories that year, the Giants allowed an average of 14.0 points per game, joining the 2000 Baltimore Ravens as the only team since the turn of the century to allow 14 or fewer points per game in a postseason run requiring all four rounds.

Prior to joining the Giants, Fewell spent four seasons as the Buffalo Bills' defensive coordinator from 2006-09. He was the team's interim head coach for the final seven games of the 2009 season, earning three wins. In 2009, his guidance helped rookie safety Jairus Byrd tie for the NFL lead with nine interceptions in only 14 games and helped Byrd become the first Bills rookie to be selected to the Pro Bowl since Greg Bell in 1984.

Fewell coached defensive backs for the Chicago Bears in 2005 when the Bears led the NFC with 24 interceptions and cornerback Nathan Vasher and safety Mike Brown were both selected to the Pro Bowl. Fewell had previously served as secondary coach of the St. Louis Rams from 2003-04.

Fewell entered the NFL as the defensive backs coach for the Jacksonville Jaguars in 1998, a position he held through the 2002 season. Jacksonville's pass defense ranked third in the NFL during a 14-2 season in 1999.

Prior to entering the NFL, Fewell spent 13 years coach-

ing at the collegiate level. He began his coaching career as a graduate assistant at the University of North Carolina from 1985-86. He was the defensive backs coach at Army in 1987, and the following year, he began a four-year stint as the wide receivers coach at Kent State. In 1992, he returned to West Point, where he spent three seasons as the defensive line coach. Fewell's final college job was at Vanderbilt where he coached the secondary from 1995-97 and was also assistant head coach in his final season there.

Fewell lettered as a defensive back at Lenoir-Rhyne (N.C.) from 1980-83 and was part of the university's Hall of Fame class in 2011. A native of Gastonia, N.C., he was on the football and track teams at South Point H.S. in Belmont, N.C., and was inducted into the Belmont Sports Hall of Fame in 2001. He also earned induction into the Gaston County, N.C. Hall of Fame in June 2012.

Fewell and his wife, Kathleen, have two sons.



2003-06	Linebacker	Virginia Tech
2009-12	Offensive Quality Control	Arizona Cardinals
2013-14	Defensive Quality Control	San Diego Chargers
2015-Pres.	Defensive Quality Control	Washington Redskins

Chad Grimm enters his second season as a defensive quality control coach for the Redskins in 2016 after initially being named to the position on January 29, 2015.

Prior to joining the Redskins, Grimm spent two years in the same capacity with the San Diego Chargers. Grimm spent his first four NFL seasons with the Arizona Cardinals after entering the league in 2009 as an offensive quality control coach.

Grimm comes from a football pedigree. He is the son of Russ Grimm, a Pro Football Hall of Famer and three-time Super Bowl champion who stands as one of the most decorated players in Redskins history. Russ – a founding member of the franchise's famed "Hogs" – played 11 seasons in Washington from 1981-91 and served in various assistant roles for the team from 1992-2000. His brother, Cody, played at Virginia Tech, was a seventh-round draft pick by Tampa Bay in 2010 and played safety for the Buccaneers from 2010-12.

Grimm played collegiately as a linebacker and special teamer at Virginia Tech from 2003-06. The Fairfax native played both football and lacrosse at Oakton H.S. in Vienna, Va., helping the school reach the state finals in both sports for the first time in school history.



1994-96	Wide Receiver	Florida
1997-2004	Wide Receiver	New York Giants
2005-08	Wide Receiver	Tampa Bay Buccaneers
2009	Volunteer Coach	Florida Tuskers (UFL)
2010	Wide Receivers Coach	Florida Tuskers (UFL)
2011	Asst. Wide Receivers Coach	Miami Dolphins
2012	Wide Receivers Coach	Washington Redskins
2013	Wide Receivers Coach	Buffalo Bills
2014-Pres.	Wide Receivers Coach	Washington Redskins

Ike Hilliard returned for his second stint as the Redskins' wide receivers coach on January 20, 2014.

During the Redskins' NFC East championship season in 2015, Hilliard coached a group that prominently featured two prolific veterans (Pierre Garçon and DeSean Jackson) and two young players in their first or second NFL seasons (Jamison Crowder and Ryan Grant, respectively). Garçon posted 72 receptions, the second-highest total of his career, while Jackson recorded 528 receiving yards and four touchdowns despite being limited by injury to nine games. Hilliard's guidance also helped Crowder to a Redskins-rookie-record 59 receptions in 2015.

In his return to Washington in 2014, Hilliard oversaw the incorporation of Jackson into the team's offense after joining the team as a free agent. Jackson led the Redskins with 1,169 receiving yards on 56 receptions, becoming the fifth member of the Redskins to post 1,000 receiving yards in his first season in Washington (Bobby Mitchell in 1962, Henry Ellard in 1994, Laveranues Coles in 2003 and Santana Moss in 2005). Jackson averaged an NFL-best 20.9 yards per reception and was the first member of the Redskins to finish a season as the NFL leader in yards per reception since Henry Ellard (19.5 in 1996).

Hilliard served as wide receivers coach for the Buffalo Bills in 2013, helping mold a young group that included rookie second-round pick Robert Woods (40 receptions for 587 yards with three touchdowns) and rookie third-round pick Marquise Goodwin (17 receptions for 283 yards with three touchdowns).

In his first stint with the Redskins in 2012, Hilliard guided the team's receivers to the franchise's first division title since 1999. He incorporated free agents Pierre Garçon and Joshua Morgan into the offense, helping Garçon lead the team in receiving yards (633 in only 10 games) and helping Morgan lead the Redskins in receptions (48). Hilliard also oversaw the resurgence of veteran slot receiver Santana Moss, who caught 41 passes for 573 yards and eight touchdowns, his most since recording nine receiving touchdowns in his first season in Washington in 2005. The group's toughness on the perimeter also helped the offense rush for a league-best 2,709 yards, a franchise record.

In 2011, Hilliard served as the assistant wide receivers coach for the Miami Dolphins. He helped in the development of wide receiver Brandon Marshall, who was selected for his third Pro Bowl and first as a member of the Dolphins. Additionally, Marshall finished third in the AFC in receiving yards with 1,214 and recorded his fifth-consecutive 1,000-plus yard season.

Prior to joining the Dolphins, Hilliard spent two seasons coaching for the Florida Tuskers of the United Football League. Hilliard worked as a volunteer coach with the Tusk-

ers in 2009 and was elevated to the position of Receivers Coach for 2010 under current Redskins Head Coach Jay Gruden.

As a player, Hilliard was a first-round selection in the 1997 NFL Draft (No. 7 overall). He played 12 seasons, eight with the New York Giants (1997-2004) and four with the Tampa Bay Buccaneers (2005-08). In 161 career games (106 starts), Hilliard caught 546 passes for 6,397 yards and 35 touchdowns.

Hilliard played collegiately at the University of Florida from 1994-96, catching 126 passes for 2,214 yards and 26 touchdowns. He earned first-team All-SEC and All-American honors as a junior and, in the final game of the season, finished with seven catches for 150 yards and three touchdowns in leading the Gators to a 52-20 Sugar Bowl win to secure the school's first national championship.

Hilliard is a native of Patterson, La.



1989-92	Running Back	North Carolina
1993	Running Back	Los Angeles Raiders
1995-97	Running Back	Jacksonville Jaguars
1998-2002	Running Back	Oakland Raiders
2003	Special Teams Assistant	Oakland Raiders
2004-07	Running Backs Coach	Nebraska
2008-11	Running Backs Coach	Texas A&M
2012-13	Running Backs Coach	North Carolina
2014-Pres.	Running Backs Coach	Washington Redskins

Randy Jordan enters his third season as the Redskins' running back coach in 2016 after initially being named to the position on January 26, 2014.

Jordan is a veteran of nine NFL seasons as a player from 1993-2002, appearing in 122 career games with the Raiders and Jaguars. He was the recipient of the NFL Unsung Hero Award and the Ed Block Courage Award in 2001 and served as special teams captain for the Raiders' AFC Championship team in 2002.

In 2015, Jordan oversaw a rotating stable of backs that included workhorse Alfred Morris (202 carries for 751 yards with one touchdown), third-round pick Matt Jones (144 carries for 490 yards with three touchdowns) and third-down back Chris Thompson (gained 6.2 yards per carry on 35 attempts). The group also contributed heavily in pass protection, helping the Redskins decrease their sack total from 58 in 2014 to 27 in 2015.

In his first season in Washington in 2014, Jordan helped Morris earn his second consecutive Pro Bowl berth, making Morris the first Redskins running back selected to consecutive Pro Bowls since Stephen Davis in 1999-2000. Morris joined Davis as the only backs in team history to record three consecutive 1,000-yard rushing seasons. Jordan's work was also evident in the play of fullback Darrel Young, who matched his career highs in rushing touchdowns (three) and receiving touchdowns (two) en route to a career-high five total touchdowns in 2014.

Before joining the Redskins, Jordan spent two years as the running backs coach at the University of North Carolina. In his first season with UNC in 2012, Jordan's Tar Heels averaged 193.8 rushing yards per game, third-most in the Atlantic Coast Conference and the program's highest average since 1994. That season, he tutored tailback Giovani Bernard - who played for current Redskins Head Coach Jay Gruden in Cincinnati in 2013 - to one of the best seasons in UNC history, helping Bernard average 122.8 rushing yards per game, most in the ACC and 11th in the nation.

Jordan was part of an offensive staff that helped Carolina set more than 35 school records, including total points, points per game and total offense.

Jordan coached running backs at Texas A&M for four seasons from 2008-11. In 2011, the Aggies averaged 199.1 rushing yards per game, fourth-most in the Big 12 Conference, and had two different backs – Cyrus Gray and Christine Michael – finish among the top five in the conference in rushing yards per game. Under Jordan's tutelage, Gray was a three-time All-Big 12 performer and exited ranked third in conference history in all-purpose yards.

Jordan left for Aggieland from the University of Nebraska where he served as the running backs coach for the Cornhuskers from 2004-07. Jordan helped shape the I-back position, coaching two 1,000-yard rushers in Cody Ross in 2004 and Marlon Lucky in 2007. He oversaw a committee of backs in 2006 that produced nearly 2,400 rushing yards and 26 rushing touchdowns, as an improved effort on the ground helped NU move from 107th in 2005 to 23rd nationally in rushing offense in 2006.

Jordan began his coaching career with the Oakland Raiders as a special teams assistant midway through the 2003 season. He played nine years in the NFL as a running back, playing in 122 career games from 1993 through 2002. He began his career with the Los Angeles Raiders before joining the expansion Jacksonville Jaguars in 1995 and playing three seasons. Jordan holds the distinction of scoring the very first touchdown for the Jacksonville club, a 71-yard reception against Cincinnati in 1995.

After the 1997 season, Jordan rejoined the Raiders' organization where he played five more seasons. In 1998, Jordan rushed for 159 yards for the Raiders. He had a career-high 213 yards rushing and three touchdowns in helping the Raiders reach the AFC Championship Game in 2000. He also caught 27 passes for 299 yards and a touchdown that same season.

Jordan finished his career with 574 yards rushing and seven touchdowns, while making 58 catches for 596 yards and two touchdowns. Jordan was also a standout special teams player. He finished his career with 801 yards on 38 career kick returns, including a season best of 553 yards on 26 returns for Jacksonville in 1996. He also recorded 64 career tackles on special teams.

Jordan played for the University of North Carolina under coach Mack Brown from 1989-92. He earned three letters for the Tar Heels rushing for 1,134 yards and nine touchdowns in his career, including 618 yards and seven touchdowns in 1991.

Jordan earned his bachelor's degree in speech communication from North Carolina in 1993. He was born in Manson, N.C. Jordan and his wife, Romonda, have a daughter, Raven, and two sons, Jalen and Justin.



Paul Kelly enters his 18th NFL season and his seventh as the Redskins' Director of Football Operations in 2016. Kelly, who was named to the post on February 16, 2010, works directly with Head Coach Jay Gruden and is responsible for

coordinating the team's daily operations, including all travel and accommodations for home and away games, managing all football department budgets, coordinating training camp logistics and managing the year-round football schedule.

Additionally, Kelly serves as the coaching staff's liaison on all matters relating to the athletic training, equipment, video and the public relations departments, serving as the point of communication in administering every Redskins practice and team function, including all mini-camps, OTA days and training camp.

Kelly previously spent five seasons with the Tampa Bay Buccaneers (2004-08) and six seasons with the Oakland Raiders (1998-2003). He spent the 2009 season assisting the broadcast team of ESPN's Monday Night Football.

In his five seasons with the Buccaneers, Kelly worked directly with Head Coach Jon Gruden in organizing football operations for the club and directed many of the day-today operations of the team. During Kelly's five seasons as a member of the Buccaneers' staff, the Buccaneers captured NFC South titles in 2005 and 2007.

Kelly spent six seasons (1998-2003) as an assistant on the Oakland Raiders coaching staff, which included three consecutive Division Championships (2000, 2001 & 2002). In 2002, he helped Head Coach Bill Callahan guide Oakland to its first Super Bowl appearance in 19 years as the Raiders represented the AFC in Super Bowl XXXVII.

Kelly graduated with a bachelor's degree in business administration with an emphasis in new ventures and small business management from California State University Hayward in 1990. Prior to joining the Raiders, he owned and managed his own San Francisco Bay Area-based businesses.

Kelly and his wife, Catherine, have three children. His oldest, Colin, is a student at William & Mary. His daughter, Lauren, is a student and women's soccer player at the University of Florida. His son, Hunter, is a high school student and is a batboy for the Washington Nationals.

Linebacker	Colgate
Linebacker	Washington Redskins
Linebacker	Minnesota Vikings
Linebacker	Kansas City Chiefs
Training Camp Coach	Tampa Bay Buccaneers
Linebackers Coach	Washington Redskins
Linebackers Coach	San Diego Chargers
Defensive Coordinator	San Francisco 49ers
Defensive Coordinator	San Diego Chargers
Defensive Coordinator	Indianapolis Colts
Outside LInebackers Coach	Washington Redskins
	Linebacker Linebacker Linebacker Training Camp Coach Linebackers Coach Linebackers Coach Defensive Coordinator Defensive Coordinator Defensive Coordinator

Greg Manusky returns to the Redskins in 2016 for his fifth season with the organization including his second as a coach after being hired as the team's outside linebackers coach on January 22, 2016.

Manusky returned to the Redskins with 27 previous combined seasons of NFL experience, including 15 as a coach and 12 as a player. He entered the coaching ranks full-time with the Redskins in 2001 as the team's linebackers coach. During his 15 previous seasons as an NFL coach entering 2016, 11 different players earned a total of 17 Pro Bowl selections under his tutelage. Prior to his second coaching stint in Washington, Manusky served nine seasons as a defensive coordinator with the Indianapolis Colts (2012-15), San Diego Chargers (2011) and San Francisco 49ers (2007-10). The Colts won at least eight games in all four of Manusky's seasons in Indianapolis, earning three postseason berths including an AFC Championship appearance in 2014. The Colts recorded 10 interception returns for touchdowns during Manusky's four-year tenure, tied for second-most in the AFC and tied for fifth-most in the NFL in that time frame.

In 2014, Manusky guided a defense that helped record the team's third straight 11-5 regular season record and second consecutive AFC South Division Championship. From Weeks 4 through 7, the Colts only allowed one third down conversion in four straight games, marking the longest such streak by an NFL team since 1970. Safety Mike Adams, cornerback Vontae Davis and inside linebacker D'Qwell Jackson comprised the three defensive players to earn their first career Pro Bowl selection during the year.

Manusky spent the 2011 campaign as the defensive coordinator of the San Diego Chargers. Under his direction, the defense allowed an average of 224.4 net passing yards per game, and safety Eric Weddle tied for the NFL lead with seven interceptions and earned a trip to the 2012 Pro Bowl. Prior to joining the Chargers, Manusky spent four seasons (2007-10) as defensive coordinator of the San Francisco 49ers. His 2009 unit did not allow a touchdown in five separate games while forcing an NFL-best 21 fumbles, allowing just 3.6 yards per rush and recording 44.0 sacks.

Manusky's first tenure with the Chargers lasted four seasons (2002-06), during which time he served as the linebackers coach. In the 2006 campaign, San Diego linebackers accounted for 42.5 of the team's 61.0 regular season sacks. That season, linebacker Shawne Merriman tied the Chargers' franchise record with 17.0 sacks, becoming the first Charger to lead the league in sacks.

Manusky started his coaching career in 2000, working as a volunteer linebackers and special teams coach with the Tampa Bay Buccaneers during training camp. He then joined the Redskins staff in 2001 as the team's linebackers coach, helping guide LaVar Arrington to his first career Pro Bowl selection.

Throughout his career, Manusky has coached an impressive list of Pro Bowl players, including D'Owell Jackson, Vontae Davis, Mike Adams and Robert Mathis with the Colts; Eric Weddle, Shawne Merriman, Junior Seau and Donnie Edwards with the Chargers; Justin Smith and Patrick Willis with the 49ers and LaVar Arrington with the Redskins.

Manusky was a linebacker and special teams standout during his 12-year NFL playing career in Washington, Minnesota and Kansas City, recording a stretch in which he participated in 113 consecutive games. Manusky earned All-Madden Team honors in 1991 and retired from the NFL in 2000.

A native of Wyoming, Pa., Manusky attended Dallas (Pa.) H.S. before moving on to Colgate University, where he was a four-year letterman and an All-Colonial League selection. As a senior in 1987, Manusky was named the Colonial League's Defensive Player of the Year. He graduated with degrees in education and geology.

Manusky and his wife, Laurie, have two sons, Colton and Jake, and two daughters, Logan and Chandler.



BRET MUNSEY ASST. SPECIAL TEAMS/ SPECIAL PROJECTS

4TH NFL SEASON 3RD WITH REDSKINS

1991-95	Receiver/Defensive Back	Orlando Predators (AFL)
2000	Defensive Coordinator	Augusta Stallions (af2)
2001	Head Coach	Tenn. Valley Vipers (af2)
2002	Defensive Coordinator	Carolina Cobras (AFL)
2003-05	Personnel Dir./Secondary	Orlando Predators (AFL)
2006-08	Head Coach	Philadelphia Soul (AFL)
2009-10	Director of Personnel	Florida Tuskers (UFL)
2011-12	Director of Personnel	Virginia Destroyers (UFL)
2012	Head Coach	Orlando Predators (AFL)
2013	National Scout	Philadelphia Eagles
2013	National Scout	Philadelphia Eagles
2014-Pres.	Asst. ST/Special Projects	Washington Redskins

Bret Munsey enters his third season overseeing special projects and serving as a special teams assistant in 2016 after initially joining the team during the 2014 offseason.

Along with Special Teams Coordinator Ben Kotwica and Assistant Special Teams Coach Bradford Banta, Munsey contributed to the Redskins' special teams success in 2015 despite the unit having to use 60 different players (tied for seventh-most in the NFL) during its NFC East championship season. The unit posted a Top 5 ranking in kickoff coverage (20.1 yards allowed per return) and contributed three special teams touchdowns, including a team-record-tying two kickoff returns for touchdowns and a blocked punt recovery for a touchdown.

Prior to joining the Redskins, Munsey served as a national scout for the Philadelphia Eagles during the 2013 season. He spent the 2012 season as the head coach of the Orlando Predators of the Arena Football League. Prior to his stint in Orlando, he served two seasons as the director of player personnel for the Florida Tuskers of the UFL (2009-10), working with current Redskins head coach Jay Gruden. In 2011, the team moved to Virginia Beach, and as Director of Personnel, Munsey helped guide the Virginia Destroyers to the 2011 UFL Championship.

From 2006-08, Munsey served as head coach of the AFL's Philadelphia Soul. Munsey finished with a 35-20 overall record, including a 16-3 record and Arena Bowl title in 2008. In his first season with the Soul, Munsey led the team to their first postseason appearance in franchise history, finishing with a 9-7 record.

From 2003-05, Munsey served as the the secondary coach and director of player personnel for the Predators in his first stint in Orlando, working alongside Gruden, who was the team's head coach at the time. In 2002, Munsey was the head coach of the Tennessee Valley Vipers in the af2 league, where he was named the league's coach of the year. He spent one season with the Carolina Cobras of the AFL in 2001, after beginning his coaching career in 2000 as the defensive coordinator of the Augusta Stallions of af2.

A native of Winter Park, Fla., Munsey was a three-sport star at Winter Park H.S. He played collegiately at Concord University (W.Va.) and played professionally for the Predators from 1991-95.



KIRK OLIVADOTTI INSIDE LINEBACKERS

14TH NFL SEASON 14TH WITH REDSKINS

1993-96 1997 1998-99 2000-03 2004-05 2006 2007-09 2010 2011-13	Wide Receiver WR/TE Coach Assistant Coach Def. Quality Control/DB Asst. Def. Quality Control/ST Asst. Def. Line Assistant/ST Asst. Linebackers Coach Defensive Assistant Inside Linebackers Coach	Purdue Maine Maritime Indiana State Washington Redskins Washington Redskins Washington Redskins Washington Redskins Georgia
2011-13	Inside Linebackers Coach	Georgia
2014-Pres.	Inside Linebackers Coach	Washington Redskins

Kirk Olivadotti enters his 14th NFL season – all with the Redskins – in 2016 after returning for his second stint with the team on January 16, 2014.

Olivadotti returned to the Redskins – with whom he spent 11 NFL seasons in various capacities from 2000-10 – in 2014 after three years coaching inside linebackers at the University of Georgia from 2011-13. Olivadotti is one of 11 members of the Redskins' assistant coach honor roll, which recognizes coaches with at least 10 seasons of service as an assistant in Washington.

In 2015, Olivadotti successfully coached a unit that helped guide the Redskins to a 9-7 record and an NFC East championship despite featuring a rotating cast of players as the result of injuries. The Redskins began the year with Keenan Robinson and Perry Riley, Jr. patrolling the inside linebacker positions, with the duo recording an interception off of former Super Bowl MVPs Tom Brady and Eli Manning, respectively. Olivadotti groomed and developed former 2013 college free agent Will Compton into a reliable starter during the team's season-ending four-game winning streak and effectively integrated midseason acquisition Mason Foster into the spot opposite Compton.

In his first season back in Washington in 2014, Olivadotti's tutelage helped Robinson blossom in his first season as a starter. Despite missing three games, Robinson led the Redskins with 108 total tackles (according to STATS, LLC), including a 14-tackle performance in a win vs. Tennessee in which Robinson earned NFC Defensive Player of the Week honors.

At Georgia, Olivadotti coached a linebacker corps that produced NFL draft picks Jarvis Jones and Alec Ogletree. The Bulldogs averaged 10 wins a season in Olivadotti's three years, including ending the 2012 season with a 12-2 record and a No. 5 national ranking.

During Olivadotti's initial 11-season stint with the Redskins, Washington finished in the top 10 in the NFL in overall defense on eight occasions. The Redskins allowed an average of 313.1 yards per game in Olivadotti's 11 years on staff, fourth-fewest in the NFC and seventh-fewest in the NFL in that time frame.

In 2009, he tutored a pair of linebackers to their first Pro Bowl in London Fletcher, who earned his initial trip in his 12th season, and Brian Orakpo, who was one of four NFL rookies selected. Fletcher led the Redskins in tackles with 172 and added two sacks, one interception and 10 passes defensed. He eclipsed the 100-tackle mark for the 11th consecutive season.

Orakpo became the first Redskins defensive rookie to make the Pro Bowl since the 1970 merger. He is only the second Redskins rookie to be chosen, joining kick returner Tony

STAFF BIOS

Green (1978). Orakpo finished with 60 tackles, including three for loss, 11 sacks for 76 yards lost, one forced fumble and two passes defensed. He led all rookies in sacks and tied for most among NFC linebackers with Dallas' DeMarcus Ware. Orakpo's 11 sacks finished tied for seventh in the NFL and fourth in the NFC, and set the franchise rookie record, surpassing the previous mark of six by Dean Hamel (1985) and Andre Collins (1990).

In 2008, Olivadotti's linebackers played a pivotal role in Washington ranking fourth overall in yards allowed per game (288.8), sixth in points allowed per game (18.5) and eighth in rushing yards allowed per game (95.4 yards).

The previous year, in Olivadotti's first season as linebackers coach, Washington finished eighth in the NFL in overall defense (305.3 yards per game) and fourth in the league in rush defense (91.3 yards per game). The tandem of Fletcher (156 tackles) and Rocky McIntosh (105 tackles) finished as the team's top tacklers.

Throughout his NFL coaching career, Olivadotti has worked with some of the best defensive minds in the NFL, including Ray Rhodes, Marvin Lewis, Gregg Williams, Greg Blache and Jim Haslett. Olivadotti began his NFL coaching career with the Redskins in 2000 as a defensive quality control coach. He served in that role for four seasons and also helped coach the defensive backs.

He continued as quality control coach in 2004, but also took on a role assisting the Redskins' special teams units. In 2006, Olivadotti's role expanded to working with the Redskins' defensive line.

Olivadotti began his coaching career on the college level, working with wide receivers and tight ends at Maine Maritime for one season (1997). He moved to Indiana State as an assistant coach for two years (1998-99) before making the transition to Washington and the NFL.

Olivadotti was a four-year letter winner as a wide receiver at Purdue from 1993-96. He earned his bachelor's degree in education and his master's degree in education administration, both from Purdue. He is the son of Tom Olivadotti, a long-time defensive coach in the NFL with the Browns, Dolphins, Vikings, Giants and Texans. Kirk and his wife, Keely, have a daughter, Kasyn, and a son, Kruz.



1997-2001	Quarterback	UTEP
2002-03	Quarterback	San Diego Riptide (af2)
2003	Student Assistant	UTEP
2004-05	Quarterbacks Coach	West Texas A&M
2006	Quarterbacks Coach	Baylor
2007-10	Quality Control/Off. Asst.	Dallas Cowboys
2011-12	Asst. Offensive Line Coach	Dallas Cowboys
2013	Tight Ends Coach	Dallas Cowboys
2014-Pres.	Tight Ends Coach	Washington Redskins

Wes Phillips enters his third season as the Redskins' tight ends coach after initially being named to the position on January 17, 2014.

In 2015, Phillips presided over arguably the most prolific season by a tight end in Redskins history, as third-year pro Jordan Reed shattered team records for receptions (87) and receiving yards (952) by a tight end. Including a 24-yard touchdown reception in the NFC Wild Card Round vs. Green Bay, Reed tied a team record for combined regular season and postseason receiving touchdowns (12) in a single year. Reed's breakout campaign was supplemented by a rotating cast of tight ends, as Phillips effectively integrated preseason trade acquisition Derek Carrier, midseason signings Anthony McCoy and Alex Smith, waiver addition Marcel Jensen, first-year player Je'Ron Hamm and eligible-tackle Tom Compton after the unit lost two presumptive contributors (Niles Paul and Logan Paulsen) to injury in the preseason.

In his first season in Washington in 2014, Phillips guided Paul to a breakout campaign, as the special teams standout shattered career highs in receptions (39) and receiving yards (507) after entering the season with 14 career catches and 228 career receiving yards to his credit in his first three years in the league. Phillips also oversaw the development of Reed, who finished third on the team with a then-career-high 50 receptions in his sophomore campaign.

Prior to joining the Redskins, Phillips spent seven seasons in various capacities with the Dallas Cowboys. He joined Dallas in 2007 as the club's quality control/offensive assistant coach before relinquishing his role as a quality control coach in 2011 to become the club's assistant offensive line coach in addition to continuing to assist special teams. In 2013, Phillips was named the tight ends coach, helping Jason Witten post the second-most touchdowns in a season in his career (eight).

In 2012, Phillips assisted with an offensive line that helped the Cowboys finish with 5,994 net yards, the thirdmost in a season in franchise history, and set a single- season club record with 4,729 passing yards despite having Phil Costa, the team's starting center, for only three games. In 2011, the unit integrated new starters at four of the five positions, helping Tony Romo post his third career 4,000-yard season while rookie running back DeMarco Murray established a single-game team rushing record with a 253-yard performance against St. Louis.

In Phillips' four seasons as Dallas' quality control/offensive assistant coach from 2007-10, the Cowboys' offense posted total yardage numbers ranking in the Top 10 in team history three times, including setting single-season club records in 2010 that included 6,390 yards of total offense – marking the first time a Cowboys team topped 6,000 yards in a season in team history – and 4,287 passing yards. The offense as a whole finished second in the league in total offense, averaging 399.4 yards per game.

Before landing in Dallas, Phillips coached quarterbacks at Baylor in 2006. His work with quarterback Shawn Bell paid dividends as Bell established school single-season records despite missing the final three games with a knee injury.

Prior to his one-year stint at Baylor, Phillips spent two seasons as the quarterbacks coach at West Texas A&M University. The Buffaloes celebrated their most successful season in almost 55 years in 2005, finishing 10-2 to post their first winning season since 1998 and the program's first 10-win season since 1950.

WTAMU won the Lone Star Conference with an 8-1 record, its first league title since 1986 and advanced to the quarterfinals of the NCAA D-II Playoffs for the first time in school history. The school led the 2005 Division II ranks in passing offense, racking up 363.8 yards per game. He tutored quarterback Dalton Bell, a finalist for the Harlon Hill Trophy, which goes to the top Division II player.

Prior to joining the WTAMU staff, Phillips spent one season as a student assistant coach at his alma mater, UTEP, and played two seasons at quarterback for the San Diego Riptide of the af2.

A three-year letter winner at UTEP (1999-2001), Phillips was a member of the 2000 Miners team that shared the WAC title, posted the school's highest win total in more than a decade and played in the Humanitarian Bowl. Phillips left the collegiate ranks among the school's single-season leaders in both pass efficiency (ninth – 120.0 in 2001) and completion percentage (eighth – 55.6 in 2001).

STAFF BIOS

Phillips received his bachelor's degree in philosophy from UTEP in 2001. Phillips and his wife, Anna, were married in 2009 and have one daughter, Ivy, and a son, Mac.



2003-08	Salety	WISCUNSIN
2010	Defensive Backs Coach	Grand Blanc H.S. (Mich.)
2011-12	Defensive Assistant	Michigan
2013	Offensive Assistant	Washington Redskins
2014-15	Defensive Quality Control	Washington Redskins
2016-Pres.	Asst. Defensive Backs	Washington Redskins

Aubrey Pleasant is entering his fourth season with the Redskins in 2016. He served as an offensive assistant in his first season in Washington in 2013 before transitioning to the defensive side of the ball prior to the 2014 season and working extensively with the team's defensive backs.

In 2015, Pleasant played a pivotal role in assisting Defensive Backs Coach Perry Fewell with a secondary that was besieged by injuries throughout the season. Pleasant aided in the transition of Quinton Dunbar, who joined the Redskins as a college free agent wide receiver before switching to cornerback in the middle of training camp. Dunbar played in 11 games, making one start and intercepting Giants quarterback Eli Manning in a crucial Week 12 victory during the Redskins' NFC East championship season. Pleasant also assisted in the midseason transition of 12-year NFL veteran DeAngelo Hall from cornerback to safety and the rapid development of sixth-round pick Kyshoen Jarrett, a safety who also contributed significantly at nickel after volunteering for the role in camp.

Pleasant transitioned to the defensive side of the ball in 2014 after spending his first season with the Redskins as an offensive assistant. In 2014, he assisted Defensive Backs Coach Raheem Morris and played a significant role in the development of fourth-round pick Bashaud Breeland. With Pleasant's guidance, Breeland started 15 games – thirdmost by a rookie cornerback in Redskins history behind only Champ Bailey (16 in 1999) and Pro Football Hall of Famer Darrell Green (16 in 1983) – and tied for the NFL rookie lead in passes defensed (14).

Pleasant was an offensive staff/head coach intern for the Cleveland Browns before joining the Redskins. Prior to his time in Cleveland, he spent two years with the University of Michigan as a defensive graduate assistant, helping the team appear in back-to-back bowl games. With Pleasant working specifically with the defensive backs in 2011, Michigan allowed 190.5 yards passing per game and 17.4 points per game, ranking No. 16 and sixth in the nation, respectively. Michigan's total defense improved to No. 17 in the nation (322.2 ypg.) after ranking No. 110 (450.8 ypg.) in the year prior to Pleasant's arrival. Michigan's defense allowed only 12 touchdown passes, led the Big Ten with 29 takeaways and tied for first in Football Bowl Subdivision (FBS) with 20 fumble recoveries.

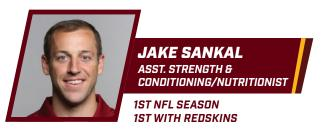
In 2012, Pleasant was promoted to Assistant Defensive Backs Coach, helping Michigan's total defense (320.0 ypg.) and passing yards allowed (169.5 ypg.) improve to No. 13 and No. 5 in the country, respectively. Following Michigan's 2012 season, Pleasant was one of 30 coaches nationwide invited to the NCAA Future Football Coaches Academy in San An-

tonio.

Pleasant coached defensive backs at Grand Blanc (Mich.) H.S. in 2010 and was a behavioral specialist/special needs teacher in the Flint (Mich.) Community School District. His duties included working directly with cognitively-impaired and academically-neglected adult students to help educate them within the Flint school district.

Pleasant was a three-year letterman at Wisconsin from 2005-08, appearing in 41 career games with 14 starts at safety. He finished his collegiate career with 80 tackles, 4.5 tackles for loss, two sacks, one forced fumble and appeared in four consecutive bowl games: Capital One (2005 and 2006), Outback (2007) and Champs Sports (2008). Pleasant received a master's degree in education while coaching at Michigan and earned his bachelor's degree in sociology from Wisconsin in 2009.

Pleasant is a native of Flint, Mich., where he graduated from the city's Montrose H.S., receiving Class B all-state honorable mention honor at safety his senior year. He attended Flint Northern H.S. and earned all-city running back honors as a sophomore.



Jake Sankal is entering his first NFL season with the Redskins after joining the team as an assistant strength and conditioning coach and team nutritionist during the 2016 offseason.

Prior to joining the Redskins, Sankal worked as a strength and conditioning coach in the Cleveland Indians organization. His tenure with the organization from 2010-15 included stints with the Mahoning Valley Scrappers (A), Kinston Indians (A), Carolina Mudcats (A) and three seasons with the Akron RubberDucks (AA).

Sankal is a Registered Dietitian with the Academy of Nutrition and Dietetics and holds certifications with USA Weightlifting and the National Strength and Conditioning Association as a Registered Strength and Conditioning Coach (RSCC) and Certified Strength and Conditioning Specialist (CSCS).

Sankal initially earned his bachelor's degree in history from the College of Wooster, where he played baseball and helped guide the program to the NCAA Division III Tournament in all four seasons of his collegiate career. In addition, he holds a bachelor's degree in dietetics from the University of Northern Colorado and a Master's degree in exercise science from Cleveland State University.

He is the son of Jill and Spark Sankal, the latter of whom is a 2009 Ohio High School Baseball Coaches Association Hall of Fame inductee.

STAFF BIOS



SHANE WALDRON OFFENSIVE QUALITY CONTROL

6TH NFL SEASON 1ST WITH REDSKINS

Shane Waldron is entering his sixth NFL season and his first with the Redskins after being named the team's offensive quality control coach on February 17, 2016.

Prior to joining the Redskins, Waldron had most recently spent four seasons at UMass, serving as the Minutemen's Recruiting Coordinator/Tight Ends Coach from 2012-13 and Offensive Line Coach from 2014-15. Waldron helped guide tight end Rob Branchflower to a seventh-round selection by the Pittsburgh Steelers in the 2014 NFL Draft after Branchflower set the school record for most career receiving yards by a tight end.

In 2011, Waldron served as the offensive coordinator at the Buckingham Browne & Nichols H.S. (Mass.) and also as a Northeast Sports Consultant. A year earlier, he served as Wide Receivers Coach for the Hartford Colonials of the United Football League.

Before his stint in the UFL, Waldron worked with the New England Patriots in various capacities across two different stints with the franchise. Beginning in 2002, Waldron served as an operations intern for two seasons before being promoted to the title of an operations assistant in 2004, when he handled special teams quality control duties in addition to overseeing the completion of weekly game plans. After three years coaching at Notre Dame, Waldron returned to New England in 2008 to serve as an offensive quality control coach and later served as the tight ends coach in 2009.

Waldron spent the 2005-07 seasons as an offensive graduate assistant at Notre Dame. With the Irish, he helped guide two of the most explosive offenses in school history, as both the 2005 and 2006 units averaged at least 31 points per game.

A native of Portland, Ore., Waldron is a 2002 graduate of Tufts University, where he was a three-year letterman as a tight end and long snapper.

COACHING LINEAGE

Head coaches under whom Redskins coaches served prior to their current tenure

Jay Gruden: Eddie Khayat (Nashville Kats), Jon Gruden (Buccaneers), Jim Haslett (Florida Tuskers), Marvin Lewis (Bengals)

Joe Barry: John Robinson (USC), Steve Axman (Northern Arizona), John Robinson (UNLV), Steve Mariucci (49ers), Tony Dungy (Buccaneers), Jon Gruden (Buccaneers), Rod Marinelli (Lions), Raheem Morris (Buccaneers), Lane Kiffin (USC), Norv Turner (Chargers), Mike McCoy (Chargers)

Ben Kotwica: Eric Mangini (Jets), Rex Ryan (Jets)

Sean McVay: Raheem Morris (Buccaneers), Jim Haslett (Florida Tuskers), Mike Shanahan (Redskins)

Robb Akey: Mike Price (Weber State), Dave Arslanian (Weber State), Steve Axman (Northern Arizona), Steve Axman (Northern Arizona), Mike Price (Washington State), Bill Doba (Washington State), Mike Zimmer (Vikings)

Bradford Banta: Rodney Allison (Tennessee-Chattanooga), Rod Marinelli (Lions), Jim Schwartz (Lions)

Bill Callahan: Mike White (Illinois), Larry Kentera (Northern Arizona), Bob Smith (Southern Illinois), Barry Alvarez (Wisconsin), Ray Rhodes (Eagles), Jon Gruden (Raiders), Eric Mangini (Jets), Rex Ryan (Jets), Jason Garrett (Cowboys)

Kevin Carberry: Mike Mangino (Kansas), Turner Gill (Kansas), J.C. Harper (Stephen F. Austin), Jason Garrett (Cowboys)

Matt Cavanaugh: Johnny Majors (Pittsburgh), Buddy Ryan (Cardinals), George Seifert (49ers), Dave Wannstedt (Bears), Brian Billick (Ravens), Dave Wannstedt (Pittsburgh), Rex Ryan (Jets), Marc Trestman (Bears)

Perry Fewell: Dick Crum (North Carolina), Jim Young (U.S. Military Academy), Dick Crum (Kent State), Pete Cordelli (Kent State), Bob Sutton (U.S. Military Academy), Ron Dowhower (Vanderbilt), Woody Widenhofer (Vanderbilt), Tom Coughlin (Jaguars), Mike Martz (Rams), Lovie Smith (Bears), Dick Jauron (Bills), Tom Coughlin (Giants)

Chad Grimm: Ken Whisenhunt (Cardinals), Mike McCoy (Chargers)

Ike Hilliard: Jim Haslett (Florida Tuskers), Jay Gruden (Florida Tuskers), Tony Sparano (Dolphins), Mike Shanahan (Redskins), Doug Marrone (Bills)

Randy Jordan: Bill Callahan (Raiders), Bill Callahan (Nebraska), Mike Sherman (Texas A&M), Larry Fedora (North Carolina)

Greg Manusky: Tony Dungy (Buccaneers), Marty Schottenheimer (Redskins), Marty Schottenheimer (Chargers), Mike Nolan (49ers), Mike Singletary (49ers), Norv Turner (Chargers), Chuck Pagano (Colts)

Bret Munsey: Mike Neu (Augusta Stallions), Mike Neu (Carolina Cobras), Fran Papasedero (Drlando Predators), Jay Gruden (Drlando Predators), Jim Haslett (Florida Tuskers), Jay Gruden (Florida Tuskers), Marty Schottenheimer (Virginia Destroyers), Kurt Schottenheimer (Virginia Destroyers), Chip Kelly (Eagles)

Kirk Olivadotti: Mike Hodgson (Maine Maritime), Tim McGuire (Indiana State), Terry Robiskie (Redskins), Marty Schottenheimer (Redskins), Steve Spurrier (Redskins), Joe Gibbs (Redskins), Jim Zorn (Redskins), Mike Shanahan (Redskins), Mark Richt (Georgia)

Wes Phillips: Gary Nord (UTEP), Ronnie Jones (West Texas A&M), Don Carthel (West Texas A&M), Guy Morriss (Baylor), Wade Phillips (Cowboys), Jason Garrett (Cowboys)

Aubrey Pleasant: Brady Hoke (Michigan), Mike Shanahan (Redskins)

Shane Waldron: Bill Belichick (Patriots), Charlie Weis (Notre Dame), Chris Palmer (Hartford Colonials), Charley Molnar (Massachusetts), Mark Whipple (Massachusetts)







CHRIS BAKER

6-2 // 320 5th NFL Season // Hampton

DOB: Oct. 8, 1987 // Windsor (Conn.) H.S.

MILESTONES

NFL debut: 11/9/09 (vs. PIT)... First NFL start: 12/15/13 (at ATL)... Redskins debut: 9/23/12 (vs. CIN)... First sack: 10/20/13 (vs. CHI, Jay Cutler)

TRANSACTIONS

Originally entered the NFL with the Denver Broncos as a college free agent on April 27, 2009... Waived by the Broncos on Sept. 3, 2010... Signed by the Miami Dolphins to the practice squad on Oct. 7, 2010... Signed to the Dolphins active roster on Nov. 26, 2010... Waived by the Dolphins on July 31, 2011... Signed by the Washington Redskins to the practice squad on Sept. 5, 2011... Signed to Redskins active roster on Dec. 6, 2011.

PRO

Enters 2016 credited by STATS, LLC with 134 tackles [74 solo], eight sacks, three forced fumbles, two fumble recoveries and two passes defensed in 62 career games played with 26 starts... Appeared in one game each for Denver [2009] and Miami [2010] before playing in 14 games with Washington in 2012... Led all Redskins defensive linemen with a career-high six sacks in 2015.

YEAR-BY-YEAR

2016 (REDSKINS)

Registered three tackles (one solo) vs. PIT (9/12)... Recorded five tackles (one solo) vs. DAL (9/18)... Posted three solo tackles including a sack-fumble in a win at NYG (9/25)... Made four tackles (two solo) in a win vs. CLE (10/2)... Defensed a pass in a win at BAL (10/9)... Made two tackles (one solo) in a win vs. PHI (10/16)... Tallied three tackles (two solo) at DET (10/23).

2015 (REDSKINS)

Was one of the breakout stars of the Redskins' NFC East title-winning campaign, appearing in 16 games (11 starts) and posting career highs in total tackles (53), solo tackles (26), tackles for loss (10), sacks (six), forced fumbles (three) and fumbles recovered (two). Also started the team's postseason contest... Led all Redskins defensive linemen with six sacks... Recorded three assisted tackles and half a sack vs. MIA (9/13)... Registered an assisted tackle and created pressure on a game-sealing fourth down stop vs. STL (9/20)... Posted six tackles (five solo, one for loss) at NYG (9/24)... Recorded first career multi-sack game vs. PHI (10/4), registering two sacks among three his tackles (two solo)... Became the first member of the Redskins since Ryan Kerrigan in 2011 to record two forced fumbles at ATL (10/11). Also recorded two solo tackles and a sack... Made five tackles (two solo, two for loss) at NYJ (10/18)... Registered six tackles (one solo) and recorded his first career fumble recovery to seal the largest comeback in team history (24 points) vs. TB (10/25)... Tied career high with seven tackles (five solo) at NE (11/8)... Notched four assisted tackles including a half-sack in a win vs. NO (11/15)... Recorded six tackles (one solo) at CAR (11/22)... Recorded a sack in a win vs. NYG (11/29)... Posted four solo tackles (two for loss) and a forced fumble vs. DAL (12/7)... Made two solo tackles in a win at CHI (12/13)... Assisted on two tackles in a win vs. BUF (12/20)... Posted a solo tackle and a pass defensed in a di-

vision-clinching win at PHI (12/26)... Posted his career-high sixth sack and second fumble recovery of the season in regular season finale at DAL (1/3)... Tallied three solo tackles in his first career postseason start in the NFC Wild Card Round vs. GB (1/10).

2014 (REDSKINS)

Started a career-high 12 games among his career-high-tying 15 games played. Posted career highs in total tackles (39). solo tackles (24) and added one sack... Started at left defensive end at HOU (9/7), contributing three tackles (two solo)... Started at nose tackle vs. JAX (9/14), making three solo tackles... Started at nose tackle and recorded two tackles (one solo) at PHI (9/21)... Made three tackles (one solo) vs. NYG (9/25)... Started at nose tackle and contributed three tackles (one solo) vs. SEA (10/6)... Added three solo tackles in a start at nose tackle at ARI (10/12)... Recorded a solo tackle vs. TEN (10/19)... Started in an overtime win at DAL (10/27), making two tackles (one solo)... Started and recorded three tackles (one solo) at MIN (11/2)... Started on defense vs. TB (10/16)... Inactive at SF (11/23)... Recorded three tackles (two solo) at IND (11/30)... Started at nose tackle and recorded five tackles (four solo, two for loss) and his first sack of the season vs. STL (12/7)... Started and made five tackles (two solo) at NYG (12/14)... Started at nose tackle and contributed two tackles (one solo) vs. PHI (12/20)... Started and contributed two solo tackles vs. DAL (12/28).

2013 (REDSKINS)

Played in a career-high 15 games and made three starts... Had an assisted tackle in reserve action vs. PHI (9/9)... Saw action as a reserve at GB (9/15)... Inactive vs. DET (9/22)... Had three assisted tackles in reserve at OAK (9/29)... Had a solo tackle in reserve at DAL (10/13)... Registered three tackles (two solo), including his first career sack vs. CHI (10/20)... Had a solo tackle in reserve at DEN (10/27)... Contributed on defense and special teams vs. SD (11/3)... Had an assisted tackle at MIN (11/7)... Posted two tackles at PHI (11/17)... Had a career-high three solo tackles vs. SF (11/25)... Saw action in reserve vs. NYG (12/1)... Had an assisted tackle vs. KC (12/8)... Made his first NFL start at ATL (12/15), collecting four tackles (three solo) and a pass defensed... Started and made an assisted tackle vs. DAL (12/22)... Started at NYG (12/29), recording a career-high seven tackles (six solo), including three for loss.

2012 (REDSKINS)

Appeared in 14 regular season games, registering 26 tackles (14 solo), four quarterback pressures and a pass defensed, all as credited by the coaching staff... Was inactive for the team's season-opening win at NO (9/9) and at STL (9/16)... Made his Redskins debut vs. CIN (9/23), making one solo tackle... Saw action on the defensive line in win at TB (9/30) and vs. ATL (10/7)... Had one solo tackle vs. MIN (10/14)... Had two tackles in reserve at NYG (10/21)... Had a solo tackle in reserve at PIT (10/28)... Had two tackles in reserve vs. CAR (11/4)... Had a pass defensed in a win vs. PHI (11/18)... Saw action in reserve in a Thanksgiving Day win at DAL (11/22)... In a win vs. NYG (12/3) on Monday Night Football, registered three tackles (one solo) in reserve action... Had three tackles (one solo) in a win vs. BAL (12/9)... Had a solo tackle in a win at CLE (12/16)... Saw action on defense and special teams in a win at PHI (12/23)... Had an assisted tackle in a division-clinching win vs. DAL (12/30)... Had an assisted tackle in the NFC Wild Card Round vs. SEA (1/6).



2011 (REDSKINS)

Added to the Redskins' practice squad on Sept. 5... Promoted to the active roster on Dec. 6, but was placed on the Reserve/Injured list a week later with a quadriceps injury.

2010 (BRONCOS/DOLPHINS)

Joined the Dolphins' practice squad on Oct. 7... Saw action at OAK (11/28).

2009 (BRONCOS/DOLPHINS)

Entered the NFL as a college free agent with the Broncos... Appeared in one game vs. PIT (11/9).

COLLEGE

Posted 69 tackles (32 solo), 8.5 sacks (60 yds.) and one blocked kick in 11 games, with eight starts in one season at Hampton University in 2008 after transferring... In 2006-07, played for Penn State University and registered 43 tackles (21 solo) and 4.5 sacks (37 yds.) in 20 games (8 starts) in two seasons... Helped the Nittany Lions rank seventh in the nation against the run (87.9 ypg) in 2007... Led the defensive line with 37 tackles while posting 4.5 sacks in 2007... Saw action in eight games for Penn State as a redshirt freshman in 2006.

PERSONAL

Played two seasons of football at Windsor H.S. in Windsor, Conn... Voted senior class president in high school... Full name: Christopher Isaiah Baker... Married his wife, Jamila, in the 2015 offseason and the couple welcomed their first child, daughter Aria, in 2016... Born Oct. 8, 1987, in Windsor, Conn... Nicknamed "Swaggy."

COMMUNITY

In 2015, promoted healthy lifestyle habits at the 136th annual White House Easter Egg Roll, greeted fans at the Draft Day Party, played alongside fans at the Inaugural Redskins Golf Classic and participated in the WOW Wives Runway Show and the All-Star Survivors Celebration. Also hosted his own football camp for middle school boys at Sage Park Middle School in Connecticut.... In 2014, attended Power Up to Read Celebrations at Oaklands Elementary School in Laurel, Md. and Winterpock Elementary in Chesterfield, Va. Also raised money for afterschool exercise and wellness programs with actor Matthew McConaughey and teammate Alfred Morris at the Movies with Morris event, and provided instruction for prospective student-athletes at the DBOA Football Camp... In 2013, helped the Washington Redskins Charitable Foundation and Macy's send 200 children back to school in style at the Macy's Back to School Shopping Spree. Also made a Play 60 Super School visit to Glebe Elementary School... In 2012, frequently participated in the team's 80th Anniversary Thank You Tour throughout Virginia, Maryland and Washington, D.C... Volunteered at the annual Redskins All-Star Survivors Celebration, an event that provides an afternoon of pampering for area women battling breast cancer... Was a featured panelist at the WRCF and Coca-Cola "4th & Life" program, an event for high school athletes that focuses on being successful on the field and in the classroom... Spoke to students about the importance of living a healthy lifestyle and led fitness stations at the WRCF and NFL's Play 60 Super School visit... Led exercise station at the WRCF Play 60 Mini-Combine.

YEAR-BY-YEAR STATS

DEFENSE

UEFER	15E									
Year	Team	G	GS	Tack	Solo	Sack	PD	FF	FR	
2009	Den	1	0	Ο	0	0	0	0	0	
2010	Mia	1	0	D	0	0	0	0	0	
2012	Was	14	0	15	8	0	1	0	0	
2013	Was	15	З	27	16	1	1	0	0	
2014	Was	15	12	39	24	1	0	0	0	
2015	Was	16	11	53	26	6	1	З	2	
2016	Was	7	7	20	10	1	1	1	0	
Career		69	33	154	84	9	4	4	2	
					_					

*Tackle stats according to STATS, LLC

POSTSEASON

		-							
Year	Team	G	GS	Tack	Solo	Sack	PD	FF	FR
2012	Was	1	Ο	1	0	Ο	0	0	Ο
2015	Was	1	1	З	З	Ο	0	0	Ο
Career		2	1	4	3	0	0	0	0

CAREER HIGHS

SINGLE-GAME

Total Tackles:	7, twice, last at New England (11/8/15)
Solo Tackles:	6, at New York Giants (12/29/13)
Sacks:	2, vs. Philadephia (10/4/15)
Forced Fumbles:	2, at Atlanta (10/11/15)
Fumble Recoveries:	1, twice, last at Dallas (1/3/15)



HOUSTON BATES

6-3 // 252 2nd NFL Season // Louisiana Tech

DOB: Dec. 20, 1991 // St. Paul's H.S. (Covington, La.)

MILESTONES

NFL debut: 9/13/15 (vs. MIA)

TRANSACTIONS

Originally entered the NFL with the Washington Redskins as a college free agent on May 18, 2015... Waived on September 5, 2015... Signed to the Redskins' practice squad on September 6, 2015... Signed to the Redskins' active roster from the practice squad on September 12, 2015... Waived on September 14, 2015... Signed to the Redskins' practice squad on September 15, 2015... Signed to Redskins' active roster from the practice squad on November 7, 2015.

PRO

Made NFL debut in 2015 after earning his way onto the team during a tryout in rookie minicamp... Enters 2016 credited by STATS, LLC with four career tackles (all solo) in 10 games.

YEAR-BY-YEAR

2016 (REDSKINS)

Contributed on defense and special teams in Weeks 1-3... Posted an assisted tackle in a win vs. CLE (10/2)... Played on special teams in wins at BAL (10/9) and vs. PHI (10/16)... Contributed on special teams at DET (10/23).

2015 (REDSKINS)

Rookie minicamp tryout signing who appeared in 10 regular season games and one postseason game as a rookie, making four tackles... Signed to active roster from practice squad one day prior to season opener... Made NFL debut in Week 1 vs. MIA (9/13)... Spent Weeks 2-8 on the team's practice squad... Contributed on special teams at NE (11/8)... Played on defense and special teams in a win vs. NO (11/15)... Recorded a solo tackle and was credited with an intentional safety by the Panthers at CAR (11/22)... Contributed on special teams in a win vs. NYG (11/29)... Posted a solo tackle for loss vs. DAL (12/7)... Played on special teams in a win at CHI (12/13)... Contributed on defense and special teams in a win vs. BUF (12/20) and the division-clinching win at PHI (12/26)... Made a solo tackle in regular season finale at DAL (1/3)... Played on special teams in NFC Wild Card Round vs. GB (1/10).

COLLEGE

Played collegiately at Illinois from 2010-13 before transferring to Louisiana Tech for the 2014 season... Started all 14 games as a defensive end at Louisiana Tech in 2014, finishing with 42 tackles (16 for loss) with 10 sacks, 13 hurries, two pass deflections, one forced fumble, one fumble recovery and one interception. Named Most Valuable Player in the Zaxby's Heart of Dallas Bowl after collecting 4.5 sacks and 5.5 tackles for loss against his former Illinois team... Was an Honorable Mention All-Big Ten selection at Illinois in 2013 after starting all 12 games and collecting 40 tackles (12 for loss) with 3.5 sacks, five hurries, two pass breakups, two forced fumbles, two fumble recoveries and a safety... Played in 10 games with two starts for Illinois in 2012, collecting 18 tackles, one forced fumble and one fumble recovery... Played in 13 games with two starts as a redshirt freshman in 2011. Collected 23 tackles (two for a loss) with a sack...

Redshirted at Illinois in 2010.

PERSONAL

Attended St. Paul's H.S. in Covington, La., where he was named LHSAA 5A Defensive Player of the Year, All-State and New Orleans All-Metro in 2009... Led team to 10-2 record and a district title that season, racking up 12 sacks and 16 tackles for loss as a senior defensive end... Was rated a three-star prospect by both Rivals.com and Scout.com, and an All-region selection by Rivals.com... Also played baseball and ran track in high school... Received bachelor's degree in community health from Illinois before transferring to Louisiana Tech... Earned master's degree in Psychology from Louisiana Tech... Was a two-time Academic All-Big Ten Selection... Full name: William Houston Bates... Son of John and Fran Heaton... Born Dec. 20, 1991.

COMMUNITY

Quickly became active in the D.C. area as a rookie in 2015... Paid tribute to active duty members as well as veterans of the armed forces while touring Quantico Marine Base in Prince William County, Va... Played alongside fans at the Inaugural Redskins Golf Classic... Visited active-duty service members and Wounded Warriors at the USO Warrior and Family Center in Bethesda, Md., for the second annual Military Appreciation BBQ... Assembled care packages for domestic violence victims at the Fear 2 Freedom event at Redskins Park... Waited tables to raise money for Ryan Kerrigan's Blitz for the Better foundation... Presented the Play 60 Hometown Grant to Francis Key Scott Middle School in Springfield, Va... Participated in the All-Star Survivors Celebration with 31 breast cancer survivors in October... Gave advice to high school football players at the 4th & Life forum... Distributed hats and coats as part of the Share the Warmth event presented by Macy's... Welcomed 1,100 children into the Redskins locker room at FedExField to meet Santa and take home toys for Christmas at Skins Santa Shoppe.

YEAR-BY-YEAR STATS

DEFENSE

Year	Team	G	GS	Tack	Solo	Sack	INT	PD	
2015	Was	10	Ο	4	4	0	0	Ο	
2016	Was	7	Ο	1	0	0	0	Ο	
Career		17	0	5	4	0	0	0	
ADDI	e stats act FIONAL es: 1 in 20	2	to STA	NTS, LLC	2				
POST	SEASON								
Year	Team	G	GS	Tack	Solo	Sack	PD	FF	FR
2015	Was	1	0	Ο	0	0	0	0	0
Career		1	0	0	0	0	0	0	0

WILL BLACKMON

6-0 // 212 <u>10th NFL</u> Season // Boston College

DOB: Oct. 27, 1984 // Bishop Hendricken H.S. (Warwick, R.I.)

MILESTONES

NFL debut: 10/22/06 (at MIA)... Redskins debut: 9/20/15 (vs. STL)... First INT: 9/29/13 (vs. IND, Andrew Luck)... First FF: 9/21/08 (vs. DAL, Marion Barber)... First FR: 12/9/07 (vs. DAK, Tim Dwight)... First FR TD: 12/9/07 (vs. OAK, recovered Tim Dwight fumble in end zone)... First KR: 12/23/07 (at CHI, 3 yards)... First PR: 12/9/07 (vs. OAK, 7 yards)... First PR TD: 12/9/07 (vs. OAK, 57 yards)

TRANSACTIONS

Originally selected by the Green Bay Packers in the fourth round (115th overall) of the 2006 NFL Draft... Re-signed with the Packers on March 17, 2010... Released by the Packers on September 5, 2010... Signed with the New York Giants on October 28, 2010... Released by the Giants on January 1, 2011... Signed with the Giants on November 23, 2011... Signed with the Seattle Seahawks on February 13, 2013... Released by the Seahawks on August 27, 2013... Signed with the Jacksonville Jaguars on August 28, 2013... Re-signed with the Jaguars on March 11, 2014... Released by the Seahawks on February 26, 2015... Signed with the Seattle Seahawks on March 9, 2015... Released by the Seahawks on September 5, 2015... Signed with the Washington Redskins on September 15, 2015... Re-signed with the Redskins on March 15, 2016.

PRO

Joined the Redskins in Week 2 of the 2015 season... Enters 2016 having previously appeared in 81 regular season games with 24 starts, compiling 139 career tackles (110 solo), 20 passes defensed, eight fumble recoveries, eight forced fumbles, 3.0 sacks and three interceptions... Posted 72 punt returns for 636 yards (8.8 avg.) with three touchdowns and 81 kickoff returns for 1,674 yards (20.7 avg.) from 2006-14... Helped the Giants to a Super Bowl victory in Super Bowl XLVI in 2011... Two-time NFC Special Teams Player of the Week (Week 14 of 2007, Week 1 of 2008).

YEAR-BY-YEAR

2016 (REDSKINS)

Transitioned from cornerback to safety during the offseason... Recorded a 29-yard kickoff return vs. PIT (9/12), his first kickoff return since Dec. 11, 2011, with the Giants... Made an assisted tackle vs. DAL (9/18)... Recorded two tackles (one solo) and a forced fumble in a win at NYG (9/25)... Started in a win vs. CLE (10/2), making seven tackles (four solo)... Posted two solo tackles and tied a career long with a 45-yard kickoff return in a win at BAL (10/9)... Recorded a team-high six tackles (two solo) including a half-sack in a win vs. PHI (10/16)... Tallied four tackles (three solo) and two passes defensed at DET (10/23).

2015 (SEAHAWKS/REDSKINS)

Signed with the Seahawks for his second tenure in Seattle on March 9, but was released during final cuts... Joined the Redskins in Week 2... Played in 15 regular season games with 10 starts for Washington and started one postseason contest. Posted career highs in tackles (46), solo tackles (37), forced fumbles (three) and interceptions (two) during the season... Made Redskins debut vs. STL (9/20)... Recorded three solo tackles at NYG (9/24)... Made a solo tackle vs. PHI (1D/4)... Made his first start as a member of the Redskins at

ATL (10/11), posting seven tackles (six solo), a pass defensed and a forced fumble... Started at NYJ (10/18), adding a solo tackle... Started and contributed two solo tackles and a pass defensed in a the largest comeback win (24 points) in team history vs. TB (10/25)... Recorded eight tackles (three solo), one forced fumble and one fumble recovery in a start at NE (11/8)... Contributed two tackles (one solo) in reserve in a win vs. NO (11/15)... Registered a solo tackle and a pass defensed at CAR (11/22)... Recorded three tackles (one solo) and his first interception as a member of the Redskins in a win vs. NYG (11/29)... Posted two solo tackles and his second fumble recovery of the season vs. DAL (12/7)... Made two solo tackles in a win at CHI (12/13)... Recorded four solo tackles and a sack in a win vs. BUF (12/20)... Registered three solo tackles in a division-clinching win at PHI (12/26)... Led team with seven tackles (all solo) and posted his career-high second interception of the season and his career-high third forced fumble in regular season finale at DAL (1/3)... Made his first career postseason start and recorded career-high eight tackles (six solo) in NFC Wild Card Round vs. GB (1/10).

2014 (JAGUARS)

Appeared in eight games, making four starts. Accrued 28 tackles [21 solo] with one sack and one forced fumble... Saw extensive action at nickel and led secondary with four solo tackles at PHI [9/7]... Collected four tackles (two solo) at WAS [9/14]... Made three solo tackles vs. IND [9/21]... Started at SD [9/28] and posted season-high five tackles (one for loss)... Started vs. PIT [10/5] and produced five tackles (three solo]... Registered second career sack at TEN [10/12], forcing a Charlie Whitehurst fumble in the process... Finished with two solo tackles vs. CLE [10/19]... Started vs. MIA [10/26] and produced three tackles [two solo]... Inactive (finger) at CIN [11/2]... Placed on Reserve/Injured list on Nov. 4.

2013 (SEAHAWKS/JAGUARS)

Spent the offseason with the Seahawks... Signed with the Jaguars on Aug. 28, a day after being released by Seattle... Played in career-best 15 games for Jacksonville with eight starts, finishing with 41 tackles (31 solo), 10 passes defensed, three tackles for loss, two forced fumbles, one fumble recovery and one interception... Produced three tackles (one solo stop) at OAK (9/15)... Registered a season-high seven tackles (four solo) along with one tackle for loss and one pass defensed at SEA (9/22)... Posted three tackles, his first career INT and a career-high four passes defensed vs. IND (9/29). Intercepted Andrew Luck on a tipped ball on the first drive of the game but an offsides penalty nullified the play. Intercepted Luck on the Colts' next series for his first career pick... Made six tackles (four solo) and forced a fumble at DEN (10/13)... Sealed a win vs. TEN (11/10) with a sack/forced fumble/fumble recovery of QB Ryan Fitzpatrick, returning it 21 yards for a touchdown... Inactive (shoulder) at HOU (11/24)... Finished with five solo tackles including one stop for loss vs. TEN (12/22)... Totaled five tackles (four solo) and one pass defensed at IND (12/29).

2012 (GIANTS/AFL)

Released by the Giants on March 13, 2012... Signed with the Arizona Rattlers of the Arena Football League but did not appear in game action for the team.

2011 (GIANTS)

Appeared in six games, recording two solo tackles... Registered two solo tackles vs. GB (12/4)... Made one special



teams tackle at DAL (12/11) and at NYJ (12/24) and made two special teams tackles vs. DAL (1/1)... Played in all four postseason games, helping the Giants to a title in Super Bowl XLVI.

2010 (PACKERS/GIANTS)

Released by the Packers during final cuts... Signed with the Giants on Oct. 28... Contributed one solo tackle and one special teams tackle in five games for New York.

2009 (PACKERS)

Appeared in three games: vs. CIN (9/20), at STL (9/27) and at MIN (10/5).

2008 (PACKERS)

Played in all 16 games and made one start... Posted career highs in punt returns (36), punt return yards (398) and punt return touchdowns (two)... Became only the fourth player in Packers history to return multiple punts for TDs in the same season... Registered 19 tackles (16 solo) on the season and posted two forced fumbles and four fumbles recovered... Made four tackles (three solo) at DET (9/14)... Registered three special teams tackles vs. DAL (9/21)... Started and recorded four solo tackles vs. IND (10/19)... Recorded a season-high four special teams tackles at CHI (12/22).

2007 (PACKERS)

Appeared in nine games with one start... Scored his first two NFL touchdowns in the same game in 2007, returning a punt 57 yards and recovering a fumble on a punt return vs. OAK (12/9)... Recorded one pass defense at STL (12/16)... Started at cornerback and recorded one tackle and one special teams tackle vs. DET (12/30).

2006 (PACKERS)

Active for four games... Made NFL debut at MIA (10/22)... Also earned playing time vs. ARI (10/29), at BUF (11/5) and at MIN (11/12).

COLLEGE

Played collegiately in 48 games, including 34 starts, at Boston College... Was a three-year starter from 2003-05, spending his first three years at cornerback (22 starts) before switching to wide receiver as a senior and leading team in catches and receiving yards... Earned all-conference distinction final three seasons... Finished career with 141 tackles, eight interceptions, 22 passes broken up, three forced fumbles, and two fumble recoveries... Recorded 3,995 all-purpose yards and six touchdowns as a WR and return specialist. Fell just 222 yards shy of the NCAA Division I-A kickoff return yardage record... Established school records in career kickoff-return yardage (2,700), career kickoff returns (110), single-season kickoff-return yardage (922) and single-season kickoff returns (36)... Started all 12 games at wide receiver as a senior but saw action on both sides of the ball. Earned All-ACC second-team honors at WR and led team in receptions (51) and receiving yards (763) with four touchdowns. Returned 22 kickoffs for 489 yards (22.2-yard average) and 15 punts for 132 yards (8.8-yard average)... Played in all 12 games as a junior, starting nine at cornerback, and becoming first player in school history to return both a punt and kickoff for a TD in the same season. Was a second-team All-Big East selection... Started all 13 games at cornerback as a sophomore and earned second-team All-Big East honors... Saw action in 11 games as a freshman, posting 29 tackles (22 solo), one interception among two passes broken up, one forced fumble and a fumble recovery.

PERSONAL

Attended Bishop Hendricken H.S. in Warwick, R.I., where his No. 27 jersey was retired in 2008... Earned 2001 All-America first-team honors from USA Today, ESPN.com, SuperPrep and PrepStar as a senior... Three-year letterman... Selected to participate in the 2002 U.S. Army All-American Game... Named Gatorade Rhode Island Player of the Year after his senior season, in which he rushed for 1,618 yards and 24 TDs. Also had 100 tackles and three INTs... Chosen as the top player in New England by SuperPrep and PrepStar... Two-time all-state and three-time all-city honoree... Lettered in track three years, winning the 100-meter dash in the Rhode Island state meet [10.87]... Majored in English... Son of Wayne Blackmon... Married to his wife, Shauna, and has two children, a son, Ryder, and a daughter, Jade... Born Oct. 27, 1984.

41 WILL BLACKMON

YEAR-BY-YEAR STATS

DEFEI	VSE							
Year	Team	G	GS	Tack	Solo	Sack	INT	PD
2006	GB	4	0	Ο	0	Ο	Ο	0
2007	GB	9	1	2	2	Ο	0	1
2008	GB	16	1	19	16	Ο	Ο	0
2009	GB	З	0	Ο	0	Ο	0	0
2010	NYG	5	0	1	1	Ο	0	0
2011	NYG	6	0	2	2	Ο	Ο	0
2013	Jax	15	8	41	31	1	1	11
2014	Jax	8	4	28	21	1	0	0
2015	Was	15	10	46	37	1	2	8
2016	Was	7	4	22	11	0.5	0	2
Career		88	28	161	121	3.5	3	22

*Tackle stats according to STATS, LLC

KICK RETURN

Year	Team	KR	Yds	Avg	Lg	TD
2007	GB	1	З	З	З	0
2008	GB	55	1157	21	45	0
2009	GB	10	233	23.3	28	0
2010	NYG	13	238	18.3	42	0
2011	NYG	2	43	21.5	32	0
2013	Jax	0	0	-	-	0
2016	Was	З	92	30.7	45	0
Career		84	1766	21	45	0

PUNT RETURN

Year	Team	PR	Yds	Avg	Lg	TD
2007	GB	8	106	13.3	57t	1
2008	GB	36	398	11.1	76t	2
2009	GB	З	11	3.7	6	Ο
2010	NYG	14	94	6.7	22	Ο
2011	NYG	6	25	4.2	16	Ο
2013	Jax	5	2	0.4	5	Ο
2016	Was	1	16	16	16	Ο
Career		73	652	8.9	76t	3

ADDITIONAL

FF-FR: 0-1 in 2007, 2-4 in 2008, 2-1 in 2013, 1-0 in 2014, 3-2 in 2015, 1-0 in 2016

FR TD: 1 in 2007, 1 in 2013

POSTSEASON

		-							
Year	Team	G	GS	Tack	Solo	Sack	INT	PD	
2011	NYG	4	Ο	0	0	Ο	0	0	
2015	Was	1	1	8	6	Ο	0	0	
Career		5	1	8	6	0	0	0	

CAREER HIGHS

SINGLE-GAME

Total Tackles:	8, vs. Green Bay (1/10/16)
Solo Tackles:	7, at Dallas (1/3/16)
Interceptions:	1, three times, last at Dallas (1/3/16)
Passes Defensed:	4, vs. Indianapolis (9/29/13)
Sacks:	1, four times, last vs. Philadephia (10/16/16)
Forced Fumbles:	1, nine times, last at NY Giants (9/25/16)
Fumble Recoveries:	1, eight times, last vs. Dallas (12/7/15)
Punt Return Yards:	78. vs. Minnesota (9/8/08)
Punt Return Average:	37.5, at Minnesota (11/9/08)
Punt Return TD:	1, three times, last at MIN (11/9/08)
Kick Return Yards:	159, at New Orleans (11/24/08)
Kick Return Average:	32.0, twice, last vs. GB (12/4/11)



5-11 // 200 3rd NFL Season // Clemson

DOB: Jan. 30, 1992 // Allendale-Fairfax H.S. (Allendale, S.C)

HONOR ROLL

NFL.com All-Rookie Team (2014)

MILESTONES

NFL debut: 9/7/14 (at HOU)... First NFL start: 9/7/14 (at HOU)... First INT: 10/19/14 (vs. TEN, Charlie Whitehurst)... First FF: 9/21/14 (at PHI, Darren Sproles)... First FR: 10/18/15 (at NYJ, Brandon Marshall)

TRANSACTIONS

Originally selected by the Washington Redskins in the fourth round (102nd overall) of the 2014 NFL Draft.

PRO

Enters 2016 credited by STATS, LLC with 143 career tackles (112 solo), 30 passes defensed, five forced fumbles, two fumble recoveries and four interceptions in 31 games with 29 starts... Played in all 16 games as a rookie in 2014, making 15 starts. His 15 starts were the third-most by a rookie cornerback in Redskins history, trailing only Champ Bailey (16 in 1999) and Pro Football Hall of Famer Darrell Green (16 in 1983)... Named to Gil Brandt's 2014 All-Rookie Team.

YEAR-BY-YEAR

2016 (REDSKINS)

Made nine tackles (six solo) and recorded the fifth interception of his career vs. PIT (9/12)... Tied for a team-high with 10 tackles (nine solo) and added two passes defensed vs. DAL (9/18)... Exited at NYG (9/25) with an ankle injury... Inactive vs. CLE (10/2) and at BAL (10/9)... Returned to action in a win vs. PHI (10/16), recording four tackles (two solo)... Tallied three solo tackles and a pass defensed at DET (10/23).

2015 (REDSKINS)

Appeared in 15 games with 14 starts, compiling career highs in tackles (81), solo tackles (59), passes defensed (16), forced fumbles (three) and fumble recoveries (two). Matched his career high with two interceptions... Also started his first career postseason contest... Missed Week 1 vs. MIA (9/13) while serving a suspension... Started and contributed a solo tackle in win vs. STL (9/20)... Added three tackles (two solo) and a pass defensed in a start at NYG (9/24)... Recorded five tackles (four solo) and a pass defensed vs. PHI (10/4)... Tied career high with four passes defensed at ATL (10/11), adding eight tackles (six solo) and the third interception of his career... Had a career day in a start at NYJ (10/18), recording two fumble recoveries, a forced fumble and an interception in addition to four tackles (three solo). Became the second NFL player this season to record two fumble recoveries and an interception in a single game (Darrelle Revis). Became the first member of the Redskins to recover two opponent fumbles in a single game since LaVar Arrington on Dec. 29, 2002 vs. Dallas. Was also the first member of the Redskins to record interceptions in consecutive games since London Fletcher in three straight games across Weeks 14-16 of the 2012 season... Posted a career-high 13 tackles (eight solo) in a start vs. TB (10/25). His touchdown-saving tackle of Doug Martin helped force a field goal that allowed Washington to complete the largest comeback win (24 points) in team history vs. TB... Made one tackle at NE (11/8)... Started and recorded a team-high nine tackles (six solo) and a forced fumble in a win vs. NO (11/15)... Registered 11 tackles (eight solo) at CAR (11/22)... Notched five tackles (four solo) and tied his career high with four passes defensed in a win vs. NYG (11/29)... Posted five tackles (four solo) and a pass defensed vs. DAL (12/7)... Made five tackles (four solo) and recorded a crucial pass defensed late in a win at CHI (12/13)... Recorded five tackles (four solo) in a win vs. BUF (12/20)... Notched three solo tackles, his career-high 15th pass defensed of the season and his career-high third forced fumble of the season in a division-clinching win at PHI (12/26)... Posted four tackles (three solo) and a pass defensed in regular season finale at DAL (1/3)... Compiled seven tackles (five solo), a forced fumble and a fumble recovery in first career postseason game in NFC Wild Card Round vs. GB (1/10).

2014 (REDSKINS)

Started 15 of the 16 games in which he appeared as a rookie, posting 62 total tackles (53 solo), 14 passes defensed, two forced fumbles and two interceptions. Became the first Redskins rookie to finish a season with sole possession for the team lead in interceptions since Fred Smoot in 2001... Made his NFL debut at HOU (9/7), starting as a third cornerback and registering a solo tackle... Started as a third cornerback vs. JAX (9/14)... Recorded three solo tackles and the first forced fumble of his career at PHI (9/21)... Started and made three solo tackles vs. NYG (9/25)... Registered three tackles (one solo) in a start vs. SEA (10/6)... Started and made five solo tackles at ARI (10/12)... Started and recorded his first career interception and a then-career-high five solo tackles vs. TEN (10/19)... Started and had a career day in an overtime win at DAL (10/27), recording career highs in tackles (six, all solo), passes defensed (four) and matching a career high in forced fumbles (one). Had two red zone passes defensed against Dez Bryant and secured the win by knocking down a Tony Romo pass on the final play of overtime... Started and notched five tackles (four solo) and two passes defensed at MIN (11/2)... Started and made three tackles (two solo) vs. TB (11/16)... Started and contributed five tackles (four solo) and a pass defensed at SF (11/23)... Started at IND (11/30) and notched four tackles (three solo)... Started and recorded two solo tackles and a pass defensed vs. STL (12/7)... Started and notched five solo tackles and a team-high three passes defensed at NYG (12/14)... Started and recorded four tackles (two solo) and a crucial late-game interception to set up the team's game-winning field goal drive vs. PHI (12/20)... Started and tied for the team lead with 10 tackles (eight solo) vs. DAL (12/28).

COLLEGE

Played at Clemson from 2010-13, compiling 159 tackles (8.5 for loss), three sacks, six interceptions, 20 pass breakups and two forced fumbles across in 37 career games with 24 starts... Earned second-team All-ACC honors from the media as a junior in 2013, playing 13 games (with 12 starts) and adding 74 tackles, four picks, two sacks, a team-high 13 pass breakups 13 games (12 starts). Tied for fifth in the ACC in interceptions... Appeared in 10 games with 32 tackles, a sack and three pass breakups... Had 53 tackles, two interceptions (returned for 93 yards) and four pass breakups during a redshirt freshman campaign that saw him start seven of the 14 games in which he appeared in 2011. Recorded first career interception at Maryland, a one-handed pick with Clemson down 35-17 that sparked the Tigers' rally to a

26 BASHAUD BREELAND

56-45 victory... Redshirted in 2009.

PERSONAL

Attended Allendale-Fairfax H.S. in Allendale, S.C., where he led his team to a 10-2 record as a senior. Rushed for 1,270 yards and 15 touchdowns that season and was an all-state selection by The State... Ranked as the No. 55 athlete in the nation and the No. 15 player in South Carolina by Rivals. com... Was also a starter on the basketball team and was one of the top track performers in South Carolina. Won a state title in the 400m hurdles as a sophomore and junior and helped his team to the state title in track as a junior... Majored in community recreation, sport, & camp management... Contributed to the Washington Redskins Charitable Foundation in 2014, stressing the importance of staying on the right path on a panel at the Fairfax Juvenile Detention Center, raising money for Redskins Read book drive and visiting hematology patients at a Washington, D.C. Ronald Mc-Donald House... Participated in the inaugural Redskins Golf Classic in 2015... Has a daughter, Jaelle Nicole Breeland... Born Jan. 30, 1992.

YEAR-BY-YEAR STATS

DEFENSE

Year	Team	G	GS	Tack	Solo	Sack	INT	PD	
2014	Was	16	15	62	53	Ο	2	14	
2015	Was	15	14	81	59	Ο	2	16	
2016	Was	5	5	26	20	0	1	4	
Career		36	34	169	132	0	5	34	

*Tackle stats according to STATS, LLC

ADDITIONAL

FF-FR: 2-0 in 2014, 3-2 in 2015

POSTSEASON

	-							
Team	G	GS	Tack	Solo	Sack	INT	PD	
Was	1	1	7	5	0	0	0	
	1	1	7	5	0	0	0	
	Was	Was 1	Was 1 1	Was 1 1 7	Was 1 1 7 5	Was 1 1 7 5 0	Was 1 1 7 5 0 0	Team G GS Tack Solo Sack INT PD Was 1 1 7 5 0 0 0 1 1 7 5 0 0 0

ADDITIONAL POSTSEASON

FF-FR: 1-1 in 2015

CAREER HIGHS

SINGLE-GAME

Total Tackles: Solo Tackles: Interceptions: Passes Defensed: Forced Fumbles:

Fumble Recoveries:

13, vs. Tampa Bay (10/25/15) 9, vs. Dallas (9/18/16) 1, five times, last vs. Pittsburgh (9/12/16) 4, three times, last vs. NYG (11/29/15) 1, five times*, last at PHI (12/26/15) * Regular season 2, at NY Jets (10/18/15)

2016 REDSKINS BIOS



WILL COMPTON

6-1 // 238 3rd NFL Season // Nebraska

DOB: Sept. 19, 1989 // North County H.S. (Bonne Terre, Mo.)

MILESTONES

2016 Defensive Captain

MILESTONES

NFL debut: 12/29/13 (at NYG)... First NFL start: 10/12/14 (at ARI)... First FF: 10/2/16 (vs. CLE, Malcolm Johnson)... First FR: 10/11/15 (at ATL, Matt Ryan)... First sack: 12/26/15 (at PHI, Sam Bradford)... First INT: 1/3/16 (at DAL, Kellen Moore)

TRANSACTIONS

Originally entered the NFL with the Washington Redskins as a college free agent on May 2, 2013... Waived on August 31, 2013... Signed to the Redskins' practice squad on September 1, 2013... Signed to the Redskins' active roster on December 24, 2013... Re-signed with the Redskins on April 18, 2016.

PRO

Former college free agent who made his NFL debut in Week 17 of the 2013 season, provided valuable depth in all 16 games in 2014 and blossomed into a productive starter in 2015... Enters 2016 credited by STATS, LLC with 145 tackles (86 solo), one sack, one interception and a fumble recovery in 33 career regular season games with 15 starts.

YEAR-BY-YEAR

2016 (REDSKINS)

Voted as a defensive captain prior to the season... Recorded 13 tackles (five solo) in a start vs. PIT (9/12)... Tied for team lead with 10 tackles (four solo) in addition to registering a pass defensed vs. DAL (9/18)... Made two tackles (one solo) and added a pass defensed in a win at NYG (9/25)... Led team with 11 tackles (five solo), a forced fumble and a fumble recovery in a win vs. CLE (10/2)... Tied for team lead with nine tackles (eight solo) and made the hit on the game-clinching fourth down incompletion in a win at BAL (10/9)... Tallied five tackles (three solo) and a pass defensed in a win vs. PHI (10/16)... Made seven tackles (five solo) and a pass defensed at DET (10/23).

2015 (REDSKINS)

Played in all 16 regular season games, making 10 starts, and also started one postseason contest. Compiled 93 tackles (51 solo), one sack, one interception and a fumble recovery during the regular season... Made season debut vs. MIA (9/13)... Posted two tackles (one solo) in relief duty vs. STL (9/20)... Started in place of Perry Riley, Jr. at NYG (9/24), recording 11 tackles (eight solo)... Posted a team-high seven tackles (five solo) in a start vs. PHI (10/4)... Made two solo tackles and recorded his first career fumble recovery at ATL (10/11)... Registered an assisted tackle at NYJ (10/18)... Posted four tackles (two solo) in the largest comeback win (24 points) in team history vs. TB (10/25)... Led team with 10 tackles (four solo) at NE (11/8)... Started and contributed eight tackles (two solo) and a pass defensed in a win vs. NO (11/15)... Started and recorded nine tackles (two solo) and a pass defensed at CAR (11/22)... Led team with eight tackles (four solo) in a win vs. NYG (11/29)... Tied for team lead with seven tackles (four solo) vs. DAL (12/7)... Recorded four solo tackles in a win at CHI (12/13)... Posted five tackles (one solo) in a win vs. BUF (12/20)... Registered nine tackles

(eight solo) and his first career sack in a division-clinching win at PHI (12/26)... Recorded five solo tackles and his first career interception in regular season finale at DAL (1/3)... Led Redskins with 12 tackles (five solo) in postseason debut in NFC Wild Card Round vs. GB (1/10).

2014 (REDSKINS)

Appeared in all 16 games, making five starts. Compiled 52 tackles (35 solo) on the year... Played on special teams at HOU (9/7)... Recorded a solo tackle vs. JAX (9/14)... Made a key special teams tackle at PHI (9/21)... Contributed two tackles (one solo) vs. NYG (9/25)... Made two solo tackles vs. SEA (10/6)... Made first career start at ARI (10/12), recording two tackles (both solo)... Started vs. TEN (10/19) and registered six tackles (four solo)... Contributed on defense and special teams in an overtime win at DAL (10/27), adding an assisted tackle... Played on defense and special teams at MIN (11/2)... Contributed an assisted tackle vs. TB (11/16)... Played on special teams at SF (11/23)... Contributed on defense and special teams at IND (11/30)... Earned third start of the season and posted a then-career-high 14 tackles (nine solo) vs. STL (12/7)... Started at NYG (12/14), finishing second on the team with nine tackles (five solo)... Recorded a career-high 15 tackles (11 solo) in a start vs. PHI (12/20)... Played on defense and special teams vs. DAL (12/28).

2013 (REDSKINS)

Spent the first 16 weeks of the season on the team's practice squad... Signed to the team's active roster in Week 17... Made NFL debut on special teams at NYG (12/29).

COLLEGE

Appeared in 50 games with 37 starts as a linebacker at Nebraska... Finished career with 247 tackles, ranking 12th at Nebraska all-time in that category... Two-time All-Big Ten selection... Finished career with four fumble recoveries, one interception returned for a touchdown, 5.0 sacks and 14.5 tackles for a loss... In 2012, named to the All-Big Ten team after recording a team-high three fumble recoveries and 110 tackles as a senior... Returned an interception 24 yards for a touchdown and had 3.0 sacks... In 2011, recorded 82 tackles and seven tackles for a loss, earning an All-Big Ten selection... In 2010, had 15 tackles and one sack in nine games... As a redshirt freshman in 2009, won the starting linebacker job and earned freshman All-Big 12 honors... Helped Nebraska lead the nation in scoring defense with 40 tackles and half a sack... Redshirted in 2008.

51 WILL COMPTON

PERSONAL

Attended North County H.S. in Bonne Terre, Mo... Was a four-star recruit and ranked the No. 3 player in the state of Missouri by Rivals.com... Ranked the No. 13 middle linebacker in the nation by Scout.com... As a senior, registered 107 tackles, 4.0 sacks, two interceptions, one forced fumble and one recovered fumble... On offense, had 500 rushing yards, 1,000 all-purpose yard and 14 touchdowns... Received first-team all-state honors from Missouri Sportswriters and Broadcasters Association... As a junior, recorded 71 tackles and an interception, earning all-district and all-conference honors... Finishing with 455 rushing yards and 855 receiving yards, earning first-team all-state honors as a receiver... In 2015, participated in the Draft Day Party and the All-Star Survivors Celebration... In 2014, participated in the Get the Ball Rolling Flag Football Experience with 120 middle school students at Redskins Park and played video games with active military members stationed overseas during a Redskins Salute: Pros vs. GI Joes event... Was a business administration major... Born Sept. 19, 1989.

YEAR-BY-YEAR STATS

DEFENSE

Year	Team	G	GS	Tack	Solo	Sack	INT	PD	
2013	Was	1	Ο	0	0	Ο	0	0	
2014	Was	16	5	52	35	Ο	0	0	
2015	Was	16	10	93	51	1	1	З	
2016	Was	7	7	58	31	Ο	0	4	
Career		40	22	203	117	1	1	7	

*Tackle stats according to STATS, LLC

ADDITIONAL

FF-FR: 0-1 in 2015, 1-1 in 2016

POSTSEASON

Year	Team	G	GS	Tack	Solo	Sack	INT	PD	
2015	Was	1	1	12	5	0	0	0	
Career		1	1	12	5	0	0	0	

CAREER HIGHS

SINGLE-GAME

Total Tackles:
Solo Tackles:
Sacks:
Interceptions:
Fumble Recoveries:

15, vs. Philadelphia (12/20/14) 11, vs. Philadelphia (12/20/14) 1, at Philadelphia (12/26/15) 1, at Dallas (1/3/16) 1, at Atlanta (10/11/15)



6-3 // 210 5th NFL Season // Michigan State

DOB: Aug. 19, 1988 // Holland (Mich.) Christian H.S.

HONOR ROLL

2016 Offensive Captain 2015 PFWA Co-Most Improved Player NFL Top 100 Players (No. 85 in 2015)

MILESTONES

NFL debut: 10/7/12 (vs. ATL)... First start: 12/16/12 (at CLE)... First win as starter: 12/16/12: (at CLE, 38-21)... First fourth-quarter comeback win: 12/9/12 (vs. BAL, 31-28 in OT)... First completion: 10/7/12 (vs. ATL, 4 yards to Joshua Morgan)... First passing TD: 10/7/12 (vs. ATL, 77 yards to Santana Moss)... First multi-passing TD game: 12/16/12 (at CLE, 2)... First 300-yard passing game: 12/16/12 (at CLE, 329 yards)... First 400-yard passing game: 9/21/14 (at PHI, 427 yards).

TRANSACTIONS

Originally selected by the Washington Redskins in the fourth round (102nd overall) of the 2012 NFL Draft... Signed franchise tender on March 3, 2016.

PRO

Enters 2016 having appeared in 30 regular season games (25 starts) and two postseason games (one start)... Breakout star of 2015 NFC East title-winning season who earned 2015 PFWA Co-Most Improved Player honors after setting single-season team records for attempts (543), completions (379), passing yards (4,166) and 300-yard passing games (seven)... Was part of quarterback duo in 2012 that made the Redskins the first team since the 1970 AFL-NFL merger to have two different rookie quarterbacks (Cousins and Robert Griffin III) lead fourth-quarter comeback wins in the same season and the first team in history with two rookie quarterbacks with 300-yard passing games in a single season.

YEAR-BY-YEAR

2016 (REDSKINS)

Voted as an offensive captain prior to the season... Completed 30-of-43 passes for 328 yards with two interceptions vs. PIT (9/12). With an interception on his 21st pass attempt of the game, snapped a streak of 252 consecutive regular season pass attempts at FedExField without an interception, dating back to Week 1 of the 2015 season. The streak – which extended to 298 consecutive attempts when including postseason play - was the longest streak of consecutive home pass attempts without an interception in team history. Ended streak of consecutive games with a touchdown pass at 17, including postseason play, the second-longest in team history (23, Sonny Jurgensen)... Completed 28-of-46 passes for 364 yards with one touchdown and one interception vs. DAL (9/18). Snapped streak of nine consecutive regular season games with a completion percentage of 65.0 or better, dating back to 2015, tied for the second-longest in the NFL since 1960, trailing only Joe Montana (10 in 1989)... Completed 21-of-35 passes for 296 yards with two touchdowns and no interceptions in a win at NYG (9/25). Was the fourth come-from-behind victory in the fourth quarter in his career. Became the eighth player in team history to record 50 career touchdown passes... Completed 21-of-27 passes for 183

yards with three touchdowns in a win vs. CLE (10/2)... Completed 29-of-41 passes for 260 yards with one touchdown in a win at BAL (10/9)... Completed 18-of-34 passes for 263 yards with two touchdowns and one interception in a win vs. PHI (10/16). Passed Jason Campbell (55) for seventh-most career passing touchdowns in team history... Completed 30of-39 passes for 301 yards with one passing touchdown at DET (10/23). Also added three rushing attempts for 19 yards, including a career-long 19-yard touchdown run in the fourth quarter. Recorded his 15th career 300-yard passing game, including postseason play, to move past Joe Theismann (14) for sole possession of second-most in team history.

2015 (REDSKINS)

Started all 16 games and one postseason game after being named the starter in late August. Completed 379-of-543 passes (69.8 percent) for 4.166 vards with 29 touchdowns and 11 interceptions for a passer rating of 101.6 in the 2015 regular season and set single-season team records for attempts (543), completions (379), passing yards (4,166) and 300-yard passing games (seven)... Shared PFWA Co-Most Improved Player honors with Panthers CB Josh Norman. Twice earned NFC Offensive Player of the Week honors (Weeks 7 and 10) and was named NFC Offensive Player of the Month in December... His 29 passing touchdowns tied Joe Theismann (29 in 1983) for the second-most in a season in team history. Became the first player in team history to throw a touchdown in all 16 games in a season since the adoption of the 16-game schedule in 1978 and was one of only two NFL quarterbacks to throw a touchdown pass in all 16 regular season games in 2015 (Russell Wilson)... Became the first Redskins quarterback to lead the NFL in completion percentage since Sonny Jurgensen in 1970. Also completed 74.7 percent of his pass attempts in home games, the highest home completion percentage in a season in NFL history, surpassing Jim Harbaugh's 74.3 percent with the Indianapolis Colts in 1997... 117.0 passer rating in home games was the best by a Redskins guarterback since at least 1950, surpassing the 111.8 mark set by Jurgensen in 1970... Became the 12th Redskins quarterback (and the first since 2009) to start all 16 games in a season since the NFL adopted the 16-game schedule in 1978... Started vs. MIA (9/13) and completed 21-of-31 passes for 196 vards with one touchdown... Started vs. STL (9/20), completing 23-of-27 passes for 203 yards and a touchdown in a Week 2 win... Started at NYG (9/24), completing 30-of-49 attempts for 316 yards with one touchdown... Recorded 31 completions on 46 attempts for 290 yards with one touchdown and no interceptions vs. PHI (10/4) in addition to scoring his first career rushing touchdown. Engineered a 15-play, 90-yard drive culminating with a four-yard touchdown pass to Pierre Garcon to complete his first fourth-quarter come-from-behind victory as a starter... Completed 21-of-32 passes for 219 yards with a touchdown and two interceptions at ATL (10/11), forcing overtime with a four-play, 46-yard drive in 24 seconds to set up a Dustin Hopkins game-tying field goal... Completed 25of-43 passes for 196 yards with one touchdown and two interceptions at NYJ (10/18)... Completed 33-of-40 passes for 317 vards with three touchdowns and no interceptions, and also rushed three times for 15 yards with a rushing touchdown in the largest comeback win (24 points) in team history vs. TB (10/25). Earned NFC Offensive Player of the Week honors for the performance, as his career-high 33 completions tied Jason Campbell's franchise record (Nov. 18, 2007 against Dallas). Became the first Redskins quarterback to record at least three passing touchdowns and at least one

rushing touchdown in a single game since Trent Green on Nov. 22, 1998. Also became the first Redskins guarterback since 1960 to record three 30-completion games in a single season. According to the Elias Sports Bureau, became the first player to throw game-winning passes in the final 30 seconds of the fourth quarter twice in the same calendar month since Drew Bledsoe in December 2005... Completed 22-of-40 passes for 217 yards with one touchdown at NE (11/8)... Completed 20-of-25 passes for 324 yards with a career-high four touchdowns and no interceptions for a passer rating of 158.3 in a 47-14 rout vs. NO (11/15). Earned NFC Offensive Player of the Weeks honors, as his perfect passer rating was the Redskins' first among quarterbacks with at least 20 attempts in records available dating back to 1950. Became the first Redskins quarterback to pass for at least 300 yards and post a rating of at least 150.0 in a game since Pro Football Hall of Famer Sammy Baugh on Oct. 31, 1948... Completed 22-of-30 passes (73.3 percent) for 207 yards with one touchdown and one interception at CAR (11/22)... Completed 20-of-29 passes for 302 yards with one touchdown and no interceptions for a passer rating of 114.4 in a win vs. NYG (11/29). Also added a rushing touchdown... Completed 22-of-31 passes for 219 yards with one touchdown and no interceptions for a passer rating of 101.4 vs. DAL (12/7)... Completed 24-of-31 passes for 300 yards with one passing touchdown, one rushing touchdown and one interception with a passer rating of 104.2 in a win at CHI (12/13)... Completed 22-of-28 passes for 319 yards and tied his career high with four passing touchdowns and added a 13-yard rushing touchdown in a win vs. BUF (12/20). His sixth 300yard passing game of the season broke team record (Sonny Jurgensen in 1967, Jay Schroeder in 1986 and Mark Rypien in 1989 all had five). With his 14th completion of the day broke the Redskins' franchise record for pass completions in a single season (327, Jason Campbell in 2009). Became only the fourth Redskins quarterback since 1950 to record at least four passing touchdowns and a rushing touchdown in a single game, joining Trent Green (Nov. 22, 1998 vs. Arizona), Rypien (Nov. 10, 1991 vs. Atlanta) and Norm Snead (Oct. 28, 1962 at the New York Giants). Finished regular season home slate having thrown 232 consecutive pass attempts at home without an interception dating back to Week 1. the longest such home streak in team history according to the Elias Sports Bureau... Completed 31-of-46 passes for 365 yards with four touchdowns and zero interceptions with a passer rating of 120.3 in a division-clinching win at PHI (12/26). Added to his single-season team records in 300-yard passing games (seven). Was his third four-touchdown game of the season, tying Jurgensen (three in 1964 and 1967) for the most in a single season by a Redskins guarterback since 1960. Tied Robert Griffin III for the longest streak of 100.0-plus passer rating games (five in 2012) by a Redskins quarterback since 1960... Completed 12-of-15 passes for 176 yards with three touchdowns and no interceptions for a passer rating of 155.1 in regular season finale at DAL (1/3) before exiting in the second quarter. Became the first player in team history to throw three touchdowns in the first quarter of a game. Broke Jay Schroeder's team record for passing yards in a single season (4,109 in 1986) on a 28-yard pass to wide receiver Jamison Crowder. Extended his streak of games with a touchdown pass to 16, passing Joe Theismann (15 in 1982-83) for sole possession of the second-longest streak in team history and becoming the first player in team history to throw a touchdown in all 16 games in a season since the adoption of the 16-game schedule in 1978. Was his sixth consecutive game with a passer rating of 100.0 or better, the longest streak by a Redskins quarterback in records available back to 1960. Earned NFC Offensive Player of the Month for December... Completed 29-of-46 passes for 329 yards with one passing touchdown and one rushing touchdown in his first postseason start in NFC Wild Card Round vs. GB (1/10). Became the first Redskins quarterback to throw for a touchdown and run for a touchdown in a single postseason game. Also tied Todd Collins' franchise record for completions in a postseason game (29, NFC Wild Card Round at Seattle on Jan. 5, 2008).

2014 (REDSKINS)

Set career highs in games played (six), games started (five), pass attempts (204), completions (126), passing yards (1,710), passing touchdowns (10) and rushing attempts (seven) in 2014... Active but did not play at HOU (9/7)... Entered in relief vs. JAX (9/14) and completed 22-of-33 passes of 250 yards with two touchdowns and a 109.4 passer rating en route to a 41-10 win. Completed his first 12 passes, the longest consecutive completion streak of his career, exceeding his 10 consecutive completions vs. DAL in 2013... Started at PHI (9/21) and completed 30-of-48 passes for 427 yards with three touchdowns and a passer rating of 103.4. Recorded career highs in completions (30), passing yards (427) and passing touchdowns (three). Was the first 400-yard passing day of his career and the first by a Redskins quarterback since Donovan McNabb vs. Houston on Sept. 19, 2010 (426). Earned FedEx Air Player of the Week honors for his performance... Completed 19-of-33 passes for 257 yards with one touchdown and four interceptions in a start vs. NYG (9/25)... Started vs. SEA (10/6) and completed 21-of-36 passes for 283 yards with two touchdowns and no interceptions with a passer rating of 102.0... Started and completed 24-of-38 passes for 354 yards with two touchdowns at ARI (10/12)... Started vs. TEN (10/19) and completed 10-of-16 passes for 139 yards in one half of action... Active but did not play at DAL (10/27)... Inactive at MIN (11/2), vs. TB (11/16), at SF (11/23), at IND (11/30), vs. STL (12/7) and at NYG (12/14)... Active but did not play vs. PHI (12/20) and vs. DAL (12/28).

2013 (REDSKINS)

Appeared in five games, starting the final three of the season... Active but did not play vs. PHI (9/9), at GB (9/15), vs. DET (9/22), at OAK (9/29), at DAL (10/13) and vs. CHI (10/20)... Completed 5-of-9 passes for 48 yards with two interceptions in reserve at DEN (10/27)... Active but did not play vs. SD (11/3), at MIN (11/7), at PHI (11/17), vs. SF (11/25) and vs. NYG (12/1)... Completed 7-of-16 passes for 59 yards in reserve vs. KC (12/8)... Started at ATL (12/15), completing 29-of-45 passes for 381 yards and three touchdowns, all career highs. Became the first Redskins quarterback in the Super Bowl era to throw for 300 yards in each of his first two career starts, according to the Elias Sports Bureau. Threw for 248 yards in the first half, the most in a first half by a Redskins guarterback since Mark Rypien threw for 259 yards in the first two quarters vs. Atlanta on Nov. 10, 1991... Started and completed 21-of-36 passes for 197 yards with one touchdown and one interception vs. DAL (12/22). Also posted two rushing attempts for 10 yards... Started and completed 19-of-49 passes for 169 yards at NYG (12/29).

2012 (REDSKINS)

Played in three regular season games with one start and saw his first postseason action... Was active but did not play as the second quarterback in a season-opening win at ND (9/9), at STL (9/16), vs. CIN (9/23) and at TB (9/30)... Saw his first action vs. ATL (10/7), entering in relief of the injured Robert Griffin III in the third quarter and completing 5-of-9 passes for 111 yards with a touchdown and two interceptions. His first career pass attempt was a four-yard completion to wide receiver Joshua Morgan. In the fourth quarter, he threw the first touchdown pass of his career, finding Santana Moss for a 77-yard touchdown. With the pass, the Redskins became the first team since the 1941 Chicago Cardinals to have two rookie quarterbacks each throw a touchdown pass of 75+ yards in the same season... Active but did not play vs.

MIN (10/14), at NYG (10/21), at PIT (10/28), vs. CAR (11/4), vs. PHI (11/18), at DAL (11/22) and vs. NYG (12/3)... Led the first fourth-quarter comeback of his career, replacing Griffin III in the final two minutes of a win vs. BAL (12/9). Led an eight-point fourth-quarter comeback, making the Redskins the first team since the 1970 AFL-NFL merger to have two different rookie quarterbacks lead fourth-quarter comeback wins in the same season. Hit Pierre Garcon for an 11-yard touchdown and then converted the game-tying two-point conversion on a quarterback draw, marking the first time in team history that the Redskins had scored a two-point conversion to send a game to overtime. The comeback was named the NFL GMC Never Say Never Moment of the Week... Made his first career start in a win at CLE (12/16), completing 26-of-37 passes for 329 yards with two touchdowns, all career highs. He and Griffin III became the first duo to each have started a game for the Redskins as rookies in the same season since Heath Shuler and Gus Frerotte in 1994. With Cousins' victory in Week 15 and Griffin III's win in Week 1, the Redskins became the first team in a non-strike season to have two different rookie quarterbacks win their first career starts in the same season since rookies John Elway and Gary Kubiak won their starting debuts with the Denver Broncos in 1983. The game was Cousins' first 300-yard passing performance, as the Redskins became the first team in NFL history to have two different rookie quarterbacks post 300yard passing games in the same season. Won Pepsi NFL Rookie of the Week and GMC Never Say Never Moment of the Week for his efforts... Active but did not play at PHI (12/23) and vs. DAL (12/30)... Completed three-of-10 passes for 31 vards in relief of an injured Griffin III in the NFC Wild Card Round vs. SEA (1/6).

COLLEGE

Appeared in 45 games, starting 39 of his last 40 contests, completing 723-of-1,128 passes (64.1 percent) for 9,131 yards, 66 touchdowns and 30 interceptions... Gained 9,004 yards on 1,239 plays, an average of 7.3 yards per snap and 200.1 yards per game... Graduated as the school record-holder with 66 career touchdown passes, topping the previous mark of 61 by Jeff Smoker (2000-03)... Exited Michigan State ranking tenth on the Big Ten Conference all-time touchdown passes list (66)... His 25 touchdown passes in 2011 broke the old school season record of 22 by Drew Stanton in 2005... Threw for at least two touchdowns in 19 starts... Set school record for career pass completions (723)... His 34 completions vs. Notre Dame in 2011 were one shy of Smoker's school single-game record (35 vs. Ohio State in 2003)... One of seven players in school history to complete at least 60 percent of his passes for MSU, as his pass completion percentage of 64.1 was second in school history and tied for seventh in Big Ten Conference history... Established a Michigan State career-record with a 146.1 pass efficiency rating, topping the old mark of 142.3 by Gene Glick (1946-49)... Broke school record with 9,004 yards in total offense for his career... Was only the second player in Spartan history to be named team captain as a sophomore and the first since 1949... Set the school career record with 26 games throwing for at least 200 yards... As of 2011, was one of only 16 players in the history of the university to earn Academic All-Big Ten Conference honors all four seasons.


COMMUNITY

Has used his platform to improve the lives of people in the D.C. area and worldwide... Worked closely with International Justice Mission in 2015, selling "You Llke That!" T-shirts to benefit the human rights organization that rescues victims of violence, sexual exploitation, slavery and human trafficking. Proceeds from shirt sales resulted in more than

\$40,000 for the organization... Distributed hats and coats as part of the Share the Warmth event presented by Macy's and acted as a celebrity waiter at a special dinner event to raise money for Ryan Kerrigan's Blitz for the Better foundation in 2015. Also played alongside fans at the inaugural Redskins Golf Classic... In 2014, volunteered at Tyler's Kids Outreach Football Camp and Extreme Recess events at Redskins Park... Waited tables at Ryan Kerrigan's 2014 Blitz for the Better Foundation fundraising events. Also helped raise funds for breast cancer research and services for the American Cancer Society at the SACK Cancer Gala in 2014... Frequently serves as a guest speaker at churches around the country... Has fosterered dogs from the "Doodle Rescue" and "Friends of Homeless Animals" organizations, giving homeless dogs a home until they find permanent families... Annually holds a summer youth football camp in his hometown (more information at KirkCousins.org).

PERSONAL

In the 2013 offseason, published his first book, "Game Changer: Faith, Football, & Finding Your Way"... Attended Holland (Mich.) Christian H.S., where he lettered in football, baseball and basketball... Earned All-Ottawa-Kent Conference honors as a quarterback for the football team, as a pitcher for the baseball squad and as a shooting guard for basketball... Was a three-star prospect by Rivals.com, which rated him Michigan's 27th-best overall prospect... Finished prep career completing



198-of-366 passes for 3,204 yards, 40 touchdowns and 18 interceptions in 16 games, with at least three touchdown passes in nine of those contests... In 2006, was an all-state and academic all-state honorable mention choice by the Michigan High School Football Coaches Association, as he went on to set 35 school game-, season- and career-records en route to garnering Area Player of the Year accolades... That season, he completed 130-of-231 throws (.563) for 2,088 yards, 28 touchdowns and 10 interceptions as a senior, leading the Maroons to a program-best 7-3 record while qualifying for the playoffs for the first time in school history... Graduated from Michigan State in December 2011 with a 3.68 grade point average, majoring in Kinesiology... Participated in the Spartan Buddies program, volunteering in the pediatric ward at Sparrow Hospital in Lansing and in the Athletes in Action sports ministry... Served as the color analyst on the Big Ten Network broadcast of Michigan State's Green-White Spring Game from 2013-15... Son of MaryAnn and Don Cousins... Father is a minister and mother is a flight attendant... Brother, Kyle, lettered four times as a pitcher at Calvin College (Grand Rapids, Mich.)... Married his wife, Julie, in the 2014 offseason... Born Aug. 19, 1988.

YEAR-BY-YEAR STATS

PASSI	NG											
Year	Team	G	GS	Att	Comp	Pct	Yds	Yd/A	TD	Int	Lg	Rate
2012	Was	З	1	48	33	68.8	466	9.7	4	З	77t	101.6
2013	Was	5	З	155	81	52.3	854	5.5	4	7	32	58.4
2014	Was	6	5	204	126	61.8	1710	8.4	10	9	81t	86.4
2015	Was	16	16	543	379	69.8	4166	7.7	29	11	78t	101.6
2016	Was	7	7	265	177	66.8	1996	7.5	10	6	57	92.3
Career		37	32	1215	796	65.5	9192	7.6	57	36	81t	91.5
RUSHI	NG											
Year	Team	Att	Yds	Avg	Lg	TD						
	14/22	~										
2012	Was	3	22	7.3	17	0						
2012 2013	Was	3 4	22 14	7.3 3.5	17 6	0 0						
2013	Was	4	14	3.5	6	D						
2013 2014	Was Was	4 7	14 20	3.5 2.9	6 12	0						

ADDITIONAL

Record as Starter: 15-17 (0.469) career; 15-17 (0.469) with Redskins Fumbles-Lost: 1-0 in 2012, 3-2 in 2013, 2-2 in 2014, 9-3 in 2015, 5-1 in 2016 300-Yard Passing Games: 14 (1 in 2012, 1 in 2013, 2 in 2014, team-record 7 in 2015, 3 in 2016)

Fourth Quarter Comeback Wins: 5 (12/9/12 vs. BAL; 10/4/15 vs. PHI; 10/25/15 vs. TB; 9/25/16 at NYG; 10/2/16 vs. CLE)

Overtime Wins: 1 (12/9/12 vs. BAL)

Fumbles-Lost: 1-0 in 2012, 3-1 in 2015 300-Yard Passing Games: 1 (1 in 2015)

POSTSEASON STATS

PASSIN	IG											
Year	Team	G	GS	Att	Comp	Pct	Yds	Yd/A	то	Int	Lg	Rate
2012	Was	1	0	10	З	30.0	31	3.1	0	0	15	40.0
2015	Was	1	1	46	29	63.0	329	7.2	1	0	38	91.7
Career		2	1	56	32	57.1	360	6.4	1	0	38	82.4
RUSHII	NG											
Year	Team	Att	Yds	Avg	Lg	TD						
2012	Was	1	0	0.0	Ū	0						
2015	Was	2	2	1.0	Зt	1						
		3	2	0.7	Зt	1						

CAREER HIGHS

SINGLE-GAME	
Pass Attempts:	49, twice, last at NY Giants (9/24/15)
Pass Completions:	33, vs. Tampa Bay (10/25/15)
Yards Passing:	427, at Philadelphia (9/21/14)
Long (Passing):	81t, at Philadelphia (9/21/14)
Passing TD:	4, three times, last at PHI (12/26/15)
Passer Rating:	158.3, vs. New Orleans (11/15/15)
Carries:	4, at Chicago (12/13/15)
Rushing Yards:	22, at Cleveland (12/16/12)
Long (Rushing):	19t, at Detroit (10/23/16)
Rushing Touchdowns:	1, six times*, last at Detroit (10/23/16)
	*Regular season

SU'A CRAVENS



DOB: July 7, 1995 // Vista Murrieta H.S. (Murrieta, Calif.)

MILESTONES

NFL debut: 9/12/16 (vs. PIT)... First INT: 9/25/16 (at NYG, Eli Manning)

TRANSACTIONS

Originally selected by the Washington Redskins in the second round (53rd overall) of the 2016 NFL Draft.

YEAR-BY-YEAR

2016 (REDSKINS)

Made NFL debut vs. PIT (9/12), contributing four tackles (three solo)... Recorded three tackles (two solo) vs. DAL (9/18)... Notched three tackles (one solo), two passes defensed and the game-clinching interception in a win at NYG (9/25), earning NFL Castro Edge Clutch Performer honors for the week. At 21 years and 80 days old, became the youngest member of the Redskins to record an interception since Tom Carter on Nov. 14, 1993 (21 years, 70 days), according to Pro Football Reference... Made first career start as a linebacker/safety hybrid in a win vs. CLE (10/2). Recorded three tackles (two solo) and a pass defensed prior to exiting the game with a concussion... Inactive at BAL (10/9) and vs. PHI (10/16)... Recorded a solo tackle at DET (10/23).

COLLEGE

Played collegiately at USC from from 2013-15, appearing in 40 games for the Trojans. Recorded 206 tackles (133 solo, 33.5 for loss), 16 pass breakups, 10.0 sacks, nine interceptions (one returned for a touchdown) and three forced fumbles during his collegiate career... Earned first-team All-Pac-12 honors at two different positions, being selected at defensive back as a sophomore in 2014 and as a linebacker in 2015... Transitioned to linebacker in 2015 and was a semifinalist for the Bednarik and Butkus awards after starting all 14 games as a 20-year-old team captain. Posted 86 tackles (46 solo, 15.0 for loss), six pass breakups, five sacks, two interceptions and two forced fumbles... Had 68 tackles (17 for loss), five sacks and a team-best three interceptions (with one touchdown) as a sophomore, earning third-team AP All-American honors... Started 13 games as a consensus Freshman All-American in 2013, posting 52 tackles, four interceptions, one forced fumble and one fumble recovery.

PERSON<u>AL</u>

Attended Vista Murrieta H.S. in Murrieta. Calif., where he was one of the most decorated high school athletes in the country as a linebacker, running back and wide receiver...Small sample of honors included USA Today All-USA Defensive Player of the Year, Parade All-American, ESPN 150, Rivals 100, Scout 100, Gatorade California Player of the Year, All-CIF Inland Division Defensive MVP and Los Angeles Times all-area team, among numerous others... Posted 97 tackles, eight sacks, three interceptions, two fumble recoveries, four forced fumbles and three blocked punts on defense as a senior and also caught 21 passes for 342 yards with eight touchdowns and ran for 200 yards on 17 carries with six touchdowns on offense, helping team to 13-1 record... Comes from an athletic family that includes his brother Siaki (former Hawaii defensive lineman), sister Malia (former women's basketball player at Hawaii and USC), cousin Jordan Cameron (NFL tight end), cousin Brynn Cameron (former women's basketball player at USC), cousin Colby Cameron (former Louisiana Tech quarterback), grandfather Jack Cameron (former basketball and baseball player at BYU) and distant cousin Manti Te'o (NFL linebacker)... Majored in policy, planning and development major at USC... Son of Kevin and Yolanda Cravens... Born July 7, 1995.

YEAR-BY-YEAR STATS

DEFE	NSE								
Year	Team	G	GS	Tack	Solo	Sack	INT	PD	
2016	Was	4	1	13	8	0	1	З	
Career		4	1	13	8	0	1	3	
*Tackle	e stats acc	cording	to STA	ATS, LLC	5				



JAMISON CROWDER

R 5-8 // 182 2nd NFL Season // Duke

DOB: June 17, 1993 // Monroe (N.C.) H.S.

MILESTONES

NFL debut: 9/13/15 (vs. MIA)... First reception: 9/13/15 (vs. MIA, caught for no gain from Kirk Cousins)... First rush: 9/13/15 (vs. MIA, 2 yards)... First receiving TD: 11/15/15 (vs. ND, 11 yards from Kirk Cousins)... First 100-yard receiving game: 1/3/16 (at DAL, 109 yards)... First PR TD: 10/9/16 (at BAL, 85 yards)

TRANSACTIONS

Originally selected by the Washington Redskins in the fourth round (105th overall) of the 2015 NFL Draft.

PRO

Enters 2016 having previously appeared in 16 games with six starts as a rookie in 2015, as he recorded 59 receptions for 604 yards with two receiving touchdowns in his first NFL season... Franchise record holder for receptions by a rookie (59 in 2015).

YEAR-BY-YEAR

2016 (REDSKINS)

Caught six passes for 58 yards vs. PIT (9/12)... Caught a team-high six passes for 39 yards with a touchdown and also recorded a career-long 21-yard punt return vs. DAL (9/18)... Gained 78 yards on four receptions in a win at NYG (9/25), including a career-long 55-yard touchdown reception to give him touchdowns in consecutive games for the first time in his career. Also recorded a career-long 50-yard punt return, the longest punt return by a member of the Redskins since Richard Crawford's 64-yard return on Dec. 9, 2012... Caught two passes for 21 yards in a win vs. CLE (10/2)... Gained 35 yards on three receptions and returned two punts for 89 yards, including a career-long 85-yard return for touchdown in a win at BAL (10/9). Earned NFC Special Teams Player of the Week for his performance, as his punt return for touchdown was the Redskins' first since Oct. 26, 2008 (Santana Moss, 80 yards at Detroit). Snapped a streak of 124 regular season games without a punt return for touchdown for the Redskins, which had been the longest active streak in the NFL. At 23 years and 114 days old, became the youngest member of the Redskins to return a punt for a touchdown since Brian Mitchell (23 years, 35 days) at Cincinnati on Sept. 22, 1991... Caught three passes for 52 yards and recorded his career-high third touchdown reception of the season in a win vs. PHI (10/16)... Recorded season highs with seven receptions for 108 yards at DET (10/23).

2015 (REDSKINS)

Played in all 16 games as a rookie, making six starts. Set Redskins rookie record with 59 receptions on the season, gaining 604 yards with two receiving touchdowns... Also gained 158 yards on 30 punt returns during the year... Made NFL debut vs. MIA (9/13), returning two punts for 23 yards (11.5 avg.), rushing once for two yards and catching a pass for no gain... Caught one pass for seven yards vs. STL (9/20)... Recorded then-career highs in receptions (six) and receiving yards (45) at NYG (9/24)... Posted then-career highs in receptions (seven) and receiving yards (65) vs. PHI (10/4), becoming the first Redskins rookie to lead the team in receiving yards in a game since tight end Jordan Reed in Week 8 of the 2013 season... Earned first career start at

ATL (10/11), notching career highs in receptions (eight) and receiving yards (87) for a third straight week... Caught four passes for 40 yards at NYJ (10/18)... Started and gained 48 yards on five receptions in the largest comeback win (24 points) in team history vs. TB (10/25)... Gained 50 yards on a team-high six receptions at NE (11/8)... Recorded his first career touchdown on an 11-yard pass from Kirk Cousins in win vs. NO (11/15). Finished the game with 60 yards on four receptions... Caught one pass for five vards at CAR (11/22)... Caught two passes for 12 yards and also recorded a career-long 16-yard punt return in a win vs. NYG (11/29)... Gained 29 yards on three receptions vs. DAL (12/7)... Caught one pass for 13 yards in a win at CHI (12/13)... Gained 21 yards on three receptions in a win vs. BUF (12/20)... Caught two passes for 13 yards in a division-clinching win at PHI (12/26). Also recorded his second two-point conversion of the season, tving Darnerien McCants (two in 2003) for the most in a single season in team history... Caught five passes for a career-high 109 receiving yards, his first career 100yard receiving game, in regular season finale at DAL (1/3). Finished season with 59 receptions, passing Art Monk (58 in 1980) for the most by a rookie in team history and the second-most by a member of the Redskins in his first NFL season, trailing Gary Clark (72 in 1985). Recorded his second receiving touchdown of the season in the first quarter, becoming the first Redskins rookie wide receiver with multiple receiving touchdowns in a season since Rod Gardner in 2001... Caught three passes for 15 yards in NFC Wild Card Round vs. GB (1/10).

COLLEGE

Played collegiately at Duke from 2011-14, catching 283 passes for 3,641 receiving yards and 23 receiving touchdowns in 52 games with 40 starts. Also rushed 21 times for 135 yards and one touchdown, returned 44 kickoffs for 930 yards and returned 65 punts for 869 yards and four punt return touchdowns... Amassed 5,575 career all-purpose yards and scored 168 points on 28 touchdowns... Earned firstteam All-ACC honors at both receiver and return specialist in 2013 and 2014... Was a six-time ACC Player of the Week selection... Finished career ranking second in Duke history in receiving yards, all-purpose yards, punt return yards, and third in touchdown receptions... Served as team captain as a senior in 2014, starting all 13 games and catching 85 passes for 1,044 yards with six receiving touchdowns and returning 22 punts for 280 yards with two punt return touchdowns... Set an ACC record with 108 receptions in 2013.

PERSONAL

Attended Monroe (N.C.) H.S., where he helped Monroe to a three-year record of 29-10 with three state playoff berths... Rushed for 641 yards and 11 touchdowns as a senior, also catching 41 passes for 790 yards and nine touchdowns in addition to posting four returns for scores... Was a 2010 first-team all-state (1A) choice by NCPreps.com and the Rocky River Conference Offensive Player of the Year... Participated in the 74th annual Shrine Bowl of the Carolinas played in December 2010... Also participated in basketball and track and field. Helped Monroe to a 32-1 record and the 2010 1A state basketball championship.... Graduated from Duke in December, 2014 with a degree in in sociology while minoring in African and African American studies... Son of Brenda and James Crowder... Born June 17, 1993.

80 JAMISON CROWDER

COMMUNITY

In 2015, visited active-duty service members and Wounded Warriors at the USO Warrior and Family Center in Bethesda, Md., for the second annual Military Appreciation BBQ... Assembled care packages for domestic violence victims at the Fear 2 Freedom event at Redskins Park... Played alongside fans at the inaugural Redskins Golf Classic... Welcomed 1,100 children into the Redskins locker room at FedExField to meet Santa and take home toys for Christmas at Skins Santa Shoppe... Played interactive games and had lunch with 500 children and teens at the TAPS Good Grief Camp over 2015 Memorial Day weekend.

YEAR-BY-YEAR STATS

RECEIVING

RELEI	VING								
Year	Team	GP	GS	Rec	Yds	Avg	Lg	TD	
2015	Was	16	6	59	604	10.2	44	2	
2016	Was	7	4	31	391	12.6	55t	3	
Career		23	10	90	995	11.1	55t	5	
RUSH	ING								
Year	Team	GP	GS	Att	Yds	Avg	Lg	TD	
2015	Was	16	6	2	2	1	2	0	
2016	Was	7	4	1	-9	-9	-9	0	
Career		23	10	3	-7	-2.3	2	0	
PUNT	RETURN	V							
Year	Team	PR	Yds	Avg	Lg	TD			
2015	Was	30	158	5.3	16	Ο			
2016	Was	10	207	20.7	85t	1			
Career		40	365	9.1	85t	1			
KICK I	RETURN								
Year	Team	KR	Yds	Avq	Lg	TD			
2015	Was	1	13	13	13	0			
Career		1	13	13	13	0			
Garoor				.0	10				

ADDITIONAL

Fumbles-Lost: 3-1 in 2015, 1-0 in 2016 Passing: O-for-1 in 2015

POSTSEASON STATS

RECE	IVING								
Year	Team	GP	GS	Rec	Yds	Avg	Lg	TD	
2015	Was	1	1	З	15	5.0	6	Ο	
Career	r	1	1	3	15	5.0	6	0	
PUNT	RETUR	N							
Year	Team	PR	Yds	Avg	Lg	TD			
2015	Was	1	5	5.0	5	0			
Career	r	1	5	5.0	5	0			

CAREER HIGHS

SINGLE-GAME

Receptions: Receiving Yards:	8, at Atlanta (10/11/15) 109, at Dallas (1/3/16)
Receiving TD:	1, five times, last vs. Philadelphia (10/16/16)
Punt Returns:	5, vs. St. Louis (9/20/15)
Punt Return Yards:	89, at Baltimore (10/9/16)
Punt Return TD:	1, at Baltimore (10/9/16)



VERNON DAVIS

6-3 // 248 11th NFL Season // Maryland

DOB: Jan. 31, 1984 // Dunbar H.S. (Washington, D.C.)

HONOR ROLL

Two-time Pro Bowl selection (2009, 2013 seasons) Second-team All-Pro (2013) NFL Top 100 Players

>> No. 88 in 2010, 43 in 2011, 38 in 2012, 51 in 2013

MILESTONES

NFL debut: 9/10/06 (at ARI)... First NFL start: 9/10/06 (at ARI)... Redskins debut: 9/12/16 (vs. PIT)... 100th career game: 12/2/12 (at STL)... 100th career start: 12/16/12 (at NE)... First reception: 9/10/06 (at ARI, 31-yard TD from Alex Smith)... First receiving TD: 9/10/06 (at ARI, 31 yards from Alex Smith)... First 100-yard receiving game: 11/8/09 (vs. TEN, 102 yards)... First multi-TD game: 9/27/09 (at MIN, two)... First postseason TD: 1/14/12 (vs. N0, 49 yards from Alex Smith)... First 100-yard postseason game: 1/14/12 (vs. ND)... 50th career receiving TD: 12/1/13 (vs. STL, 17 yards from Colin Kaepernick)

TRANSACTIONS

Originally selected by the San Francisco 49ers in the first round (sixth overall) of the 2006 NFL Draft... Re-signed with the 49ers on September 11, 2010... Traded to the Denver Broncos on November 2, 2015... Signed with the Washington Redskins as an unrestricted free agent on March 31, 2016.

PRO

Enters 2016 having previously appeared in 148 regular season games with 140 starts from 2006-15... Recorded 461 receptions for 5,841 yards (12.7 avg.) with 55 receiving touchdowns with the 49ers and Broncos during his first 10 NFL seasons... Joined the Redskins in 2016 offseason with 11 playoff appearances to his credit with nine starts, recording 27 receptions for 600 yards (22.2 avg.) with seven receiving touchdowns in those contests... Enters 2016 ranked seventh all-time among NFL tight ends with 55 career touchdowns. Is also the only tight end in NFL history as of 2015 to post 13 or more receiving touchdowns in multiple seasons.... Departed San Francisco as the franchise's all-time tight end leader in receptions (441), receiving yards (5,640) and touchdowns (55).

YEAR-BY-YEAR

2016 (REDSKINS)

Made Redskins debut vs. PIT (9/12), catching one pass for 20 yards... Gained 51 yards on five receptions vs. DAL (9/18) in his 150th career regular season games... Contributed on offense in a win at NYG (9/25)... Gained eight yards on one reception in a win vs. CLE (10/2). .. Caught three passes for 15 yards in a win at BAL (10/9)... Caught two passes for 50 yards in a win vs. PHI (10/16), including a 13-yard touchdown reception and a 37-yard gain. The touchdown was his first with Washington and his first since Week 1 of the 2014 season... Set season highs with six catches for 79 yards at DET (10/23). Became the 13th tight end in NFL history to record 6,000 career receiving yards.

2015 (49ERS/BRONCOS)

Recorded 38 catches for 395 yards (10.4 avg.) in 15 games with nine starts with Denver and San Francisco... Caught 18

passes for 194 yards (10.8 avg.) in his first eight games of the season with the 49ers before being traded to Denver on Nov. 2... Made his Broncos debut at IND (11/8)... Started his first game with the Broncos and led with the team with 68 receiving yards on six catches (11.3 avg.) at CHI (11/22)... Tallied seven catches for 74 yards (10.6 avg.) vs. OAK (12/13)... Played in Denver's AFC Divisional Playoff Game vs. PIT (1/17) and AFC Championship Game vs. NE (1/24)... Started for the Broncos in Super Bowl 50 victory vs. CAR (2/7).

2014 (49ERS)

Started all 14 games in which he played, tallying 26 catches for 245 yards (9.4 avg.) with two touchdowns... Posted season highs in receptions (four), receiving yards (44) and receiving touchdowns (two) in Week 1 win vs. DAL (9/7)... Passed Brent Jones for the most receptions by a tight end in 49ers' franchise history vs. WAS (11/23).

2013 (49ERS)

Selected to second career Pro Bowl after starting all 15 games in which he played plus three postseason contests... Ended the regular season with 52 receptions for 850 yards (16.3 avg.) with 13 touchdowns... Became the only tight end in NFL history to post multiple seasons with 13-plus touchdowns... Named second-team All-Pro... Delivered a career-best receiving game with eight receptions for 180 yards with two touchdowns vs. ARI (10/13)... Posted a touchdown of 60-plus yards in consecutive games in Weeks 5-6 vs. HOU (10/6) and vs. ARI (10/13)... Recorded a career-long streak of consecutive games with a touchdown reception (five) in Weeks 11-15... Held without a touchdown in only four regular season games... Recorded five receptions for 54 yards (10.8 avg.) with two touchdowns in three playoff games, helping the 49ers return to the NFC Championship game for a third straight season.

2012 (49ERS)

Played a key role in helping San Francisco to berth in Super Bowl XLVII... Finished the regular season with 41 catches for 548 yards (13.4 avg.) with five touchdowns in 16 starts... Caught four of his five touchdowns in the first three weeks of the season, including a two-touchdown performance vs. DET (9/16)... Tallied his 10th career 100-yard outing with five receptions for 106 yards vs. BUF (10/7)... Registered 12 receptions for 254 yards (21.2 avg.) with one touchdown in three postseason games... Posted six receptions for 104 yards (17.3 avg.) in Super Bowl vs. BAL.

2011 (49ERS)

Finished the regular season with 67 catches for 792 yards (11.8 avg.) with six touchdowns in 16 starts... Started two postseason games as the 49ers made an NFC Championship game berth... Notched three consecutive 100-yard receiving games in Week 17 and the first two rounds of the playoffs. Stretch included eight catches for 118 yards at STL (1/1), seven catches for 180 yards and two touchdowns in NFC Divisional Round vs. NO (1/14), and three receptions for 112 yards with two touchdowns in NFC Championship vs. NYG (1/22)... Posted 10 receptions for 292 yards (29.2) with four touchdowns in two postseason games — a receiving yardage total that was the most by a tight end in their first two postseason games in NFL history according to the Elias Stats Bureau.

2010 (49ERS)

Led San Francisco in receptions (56), receiving yards (914),

VERNON DAVIS

receiving average (16.3) and touchdowns (seven) during his 16 starts... Recorded season-high eight receptions at SEA (9/12)... Registered a touchdown reception in four straight games across Weeks 4-7... Posted a pair of 100-yard outings vs. PHI (10/10) and at GB (12/5)... Registered 25th career touchdown vs. OAK (10/17).

2009 (49ERS)

Selected to his first career Pro Bowl after posting career bests in receptions, yards and touchdowns... Ranked fifth amongst NFL tight ends with 78 receptions for 965 yards (12.4 avg.) with 13 touchdowns... His 13 receiving touchdowns led all tight ends and tied Larry Fitzgerald and Randy Moss for the most in the NFL that season... Opened all 16 games for a second consecutive season... Notched three 100-yard receiving games and finished with 78 total points... Logged a career-best three touchdowns on seven receptions for 93 yards at HOU (10/25)... Had a touchdown in four straight games in Weeks 11-14... Tied the then-NFL single-season record for touchdown receptions by a tight end at STL (1/3).

2008 (49ERS)

Started all 16 games for the first time in his career and recorded 31 catches for 358 yards (11.5 avg.) with two touchdowns.

2007 (49ERS)

Davis started all 14 games in which he played and finished the season with 52 receptions for 509 yards (9.8 avg.) with four touchdowns.

2006 (49ERS)

Started 8-of-10 games played in his rookie season, missing six games with a knee injury... Finished his rookie campaign with 20 receptions for 265 yards (13.3 avg.) with three touchdowns... Made his first career start and recorded his first career touchdown on his first NFL touch (31-yard reception) at ARI (9/10).

COLLEGE

Started 17-of-35 games at Maryland, totaling 83 receptions for 1,371 yards (16.5 avg.) with nine touchdowns... Chosen as a finalist for the Mackey Award (nation's top tight end) and named a consensus All-American and All-Atlantic Coast Conference selection following his junior campaign. Recorded 51 catches for 871 yards (17.1 avg.) with six touchdowns that season.

PERSONAL

Attended Dunbar H.S. in Washington, D.C., where he started at tight end and safety and led his team to a 31-5 record... Chosen as a second-team All-USA selection by USA Today after catching 21 passes for 511 yards (24.3 avg.) with five touchdowns as a senior... Competed in the high jump... Opened an art gallery "Gallery 85" in 2012 and owns a Jamba Juice in Santa Clara... Named an honorary captain of the USA Curling Team at the 2010 Winter Olympics in Vancouver, B.C., attending the matches and serving as a team ambassador to help gain support for the sport.... Voted by teammates as the recipient of the Len Eshmont Award in 2009, the 49ers most prestigious annual honor, given to the player who best exemplifies the "inspirational and courageous play"... Younger brother, Vontae, is an NFL cornerback... Born Jan. 31, 1984, in Washington, D.C.

COMMUNITY

During 2014 holiday season, teamed up with Capes4Heroes, a non-profit organization that designs capes for children with life threatening illnesses, at El Camino Hospital in Mountain View, Calif... Traveled to Afghanistan and Oatar with five fellow NFL players as part of the NFL-USO tour. Stopped at Al Udeid Air Force Base, 40 miles outside of Doha, Qatar, then traveled on to Bagram Air Force Base in Afghanistan... In March 2010, joined his younger brother, Vontae, and six other NFL players on a humanitarian trip to Uganda and Rwanda to distribute 22,000 hearing aids throughout African regions as part of the Pros for Africa organization... Hosted a football and mentoring clinic at Howard University with his brother in 2010... Founded the Vernon Davis Foundation for the Arts to promote art education and art appreciation among youth from disadvantaged backgrounds. The organization provides scholarships to dedicated art students and grants to deserving nonprofit programs.

YEAR-BY-YEAR STATS

RECEI	VING								
Year 2006 2007 2008 2009 2010 2011 2012 2013 2014 2015 2016 Career	Team SF SF SF SF SF SF SF SF/Den Was	GP 10 14 16 16 16 15 14 15 7 5 7	GS 8 14 16 16 16 16 15 14 9 5 145	Rec 20 52 31 78 56 67 41 52 26 38 18 479	Yds 265 509 358 965 914 792 548 850 245 395 223 6064	12.4 16.3 11.8 13.4 16.3 9.4 10.4 12.4	Lg 52t 31 57 73t 66t 44 53 64t 29t 43 37 73t	TD 3 4 2 13 7 6 5 13 2 0 1 56	
RUSH		100	140	470	0004	12.7	,	00	
Year 2006 2007 2008 2010 2011 2012 2013 2014 2015 2016 Career	Team SF SF SF SF SF SF SF SF SF/Den Was	GP 10 14 16 16 16 15 14 15 7 7 55	GS 8 14 16 16 16 15 14 9 5 145	Att 2 0 1 0 2 0 0 1 0 0 1 0 5	Yds 5 0 11 0 -5 0 4 0 15	Avg 2.5 0 11 0 -2.5 0 4 0 4 0 2.5	Lg 9 11 0 -2 0 4 0 11	TD 0 0 0 0 0 0 0 0 0 0 0 0	
Fumble 2013	'IONAL es-Lost: 1-		,		,		I, 3-1 in	2011, 1 [.]	-1 in
	0-1 in 200)6, 0-1	in 200	17, O-1 i	n 2008	}			
POSTS Year 2011 2012 2013 2015 Career	SEASON Team SF SF SF Den	GP 2 3 3 3 11	GS 2 3 1 9	Rec 10 12 5 0 27	Yds 292 254 54 0 600	Avg 29.2 21.2 10.8 0 22.2	Lg 73t 44 28t 0 73t	TD 4 1 2 0 7	

CAREER HIGHS

SINGLE-GAME **Receptions: Receiving Yards:** Long (Receiving): **Receiving TD:**

10, vs. Tennessee (11/8/09) 180, vs. Arizona (10/13/13) 73t, at St. Louis (1/3/10) 3. at Houston (10/15/09) All listed career highs for regular season only



UINTON DUNBAR

6-2 // 203 2nd NFL Season // Florida

DOB: July 22, 1992 // Booker T. Washington H.S. (Miami, Fla.)

MILESTONES

NFL debut: 10/4/15 (vs. PHI)... First INT: 11/29/15 (vs. NYG, Eli Manning)... First FF: 10/2/16 (vs. CLE, Malcolm Johnson)

TRANSACTIONS

Originally entered the NFL with the Washington Redskins as a college free agent on May 11, 2015... Waived on September 5, 2015... Signed to the Redskins' practice squad on September 6, 2015... Signed to the Redskins' active roster on September 29, 2015.

YEAR-BY-YEAR

2016 (REDSKINS)

Contributed on special teams vs. PIT (9/12) and vs. DAL (9/18)... Recorded three solo tackles and an interception in a win at NYG (9/25). Also caught a 31-yard pass from punter Tress Way on a fake punt, the Redskins' first successful fake kick of any kind since Week 10 of the 2009 season. Became the first member of the Redskins to record a reception and an interception in the same game since Champ Bailey on Dec. 24, 2000... Started in a win vs. CLE (10/2), adding three tackles (two solo) and his first career fumble recovery... Tallied five solo tackles in a start in a win at BAL (10/9)... Added a solo tackle in a win vs. PHI (10/16)... Tallied three tackles (two solo) at DET (10/23).

2015 (REDSKINS)

Transitioned from wide receiver to cornerback in training camp, impressing coaches with his length and physicality... Appeared in 11 games with one start, recording 12 tackles (11 solo), five passes defensed and an interception. Also made his postseason debut... Spent first three weeks of the season on the practice squad... Signed to active roster in Week 4 and made his NFL debut on special teams vs. PHI (10/4)... Contributed on special teams at ATL (10/11)... Made defensive debut at NYJ (10/18), recording a pass defensed, in addition to contributing on special teams... Contributed on defense and special teams vs. TB (10/25)... Played on special teams vs. NE (11/8)... Inactive vs. NO (11/15)... Contributed on defense and special teams at CAR (11/22)... Recorded two solo tackles and the first interception of his career among his career-high two passes defensed in a win vs. NYG (11/29)... Posted two solo tackles vs. DAL (12/7) and in a win at CHI (12/13)... Registered a career-high four tackles (three solo) and a pass defensed in a win vs. BUF (12/20)... Notched two solo tackles and a pass defensed in a division-clinching win at PHI (12/26)... Inactive with quad injury at DAL (1/3)... Compiled a career-high five solo tackles and defensed two passes in NFC Wild Card Round vs. GB (1/10).

COLLEGE

Played wide receiver collegiately at Florida from 2010-14, playing in 49 games with 33 starts and recording 111 career receptions for 1,500 yards with eight touchdowns... As a senior in 2014, started eight of the 11 games in which he appeared, finishing second on the team with 21 receptions for 353 yards with two touchdowns... Started all 12 games as a junior in 2013, ranking second on the team with 40 catches for 548 yards... Played in 13 games, starting eight, as a sophomore in 2012, catching 36 passes for 383 yards and a team-high four touchdown receptions... As a freshman in

2011. started five of the 12 games in which he played, recording 14 receptions for 216 yards with two touchdowns... Made collegiate debut vs. Miami University in 2010 before redshirting.

PERSONAL

Attended Booker T. Washington H.S. in Miami, where he was rated a four-star prospect and the No. 24 wide receiver in the country by Rivals.com... Recorded more than 500 receiving yards as a senior a year after catching 39 passes for 703 yards and seven touchdowns during his junior season... Named All-Dade First Team wide receiver in 2008... Received FSWA 4A All-State Honorable Mention in 2008... Son of Twanette Dunbar... Born July 22, 1992.

COMMUNITY

Paid tribute to active duty members as well as veterans of the armed forces while touring Quantico Marine Base in Prince William County, Va. Visited active-duty service members and Wounded Warriors at the USO Warrior and Family Center in Bethesda, Md., for the second annual Military Appreciation BBO... Assembled care packages for domestic violence victims at the Fear 2 Freedom event at Redskins Park... Played alongside fans at the inaugural Redskins Golf Classic.

YEAR-BY-YEAR STATS

DEEENOE

UEFEI	NSE								
Year	Team	G	GS	Tack	Solo	Sack	INT	PD	
2015	Was	11	1	12	11	Ο	1	5	
2016	Was	7	2	15	13	0	1	1	
Career		18	3	27	24	0	2	6	

*Tackle stats according to STATS, LLC

ADDITIONAL

FF-FR: 0-1 in 2016 REC: 1 rec. for 31 yards (9/25/16 at NYG)

ΟΠΩΤΩΕΛΩΠΝ

		•							
Year	Team	G	GS	Tack	Solo	Sack	INT	PD	
2015	Was	1	0	5	5	0	0	2	
Career		1	0	5	5	0	0	2	

CAREER HIGHS

SINGLE-GAME

Total Tackles:	5, vs. Green Bay (1/10/16)
Solo Tackles:	5, vs. Green Bay (1/10/16)
Interceptions:	1, twice, last at NY Giants (9/25/16)
Passes Defensed:	2, twice, last vs. Green Bay (1/10/16)



6-0 // 210 4th NFL Season // Florida

DOB: June 5, 1991 // Irvington (N.J.) H.S.

MILESTONES

NFL debut: 9/8/13 (vs. KC)... Redskins debut: 10/9/16 (at BAL)... First NFL start: 9/29/13 (vs. IND)... First FF: 10/4/15 (at IND, Frank Gore)... First FR: 11/9/14 (vs. DAL, Cole Beasley)

TRANSACTIONS

Originally selected by the Jacksonville Jaguars in the sixth round (169th overall) of the 2013 NFL Draft... Waived by the Jaguars on September 3, 2016... Signed with the Washington Redskins on October 5, 2016.

YEAR-BY-YEAR

2016 (JAGUARS/REDSKINS)

Waived by the Jaguars during final cuts... Signed with the Redskins in Week 5... Made Redskins debut on special teams in a win at BAL (10/9)... Contributed on special teams in a win vs. PHI (10/16)... Inactive at DET (10/23).

2015 (JAGUARS)

Saw action in 16 games with 12 starts... Totaled 52 tackles (36 solo), including two tackles for loss, two passes defensed, one forced fumble and one fumble recovery... Started at strong safety and recorded six tackles (five solo) at NE (9/27) before exiting the game with a knee injury... Made five tackles (two solo) and recorded his first career forced fumble at IND (10/4)... Started at free safety vs. HOU (10/18), making eight tackles (seven solo)... Started vs. BUF (10/25), making five tackles (five solo), and recording one fumble recovery in the fourth quarter and one pass defensed... Started vs. IND (12/13) and made four tackles (four solo), including a tackle for loss and one pass defensed... Started at HOU (1/3) and made seven tackles (four solo).

2014 (JAGUARS)

Played in all 16 games for the first time in his career and made 14 starts... Ranked third on the team with 90 tackles (62 solo) and tied for the team lead with two fumble recoveries... Started for Johnathan Cyprien (inactive/concussion) at WAS (9/14) and posted a career-high 14 tackles (eight solo) and one pass defensed... Ranked second on the club with seven tackles (six solo) at TEN (10/12)... Posted five tackles and his first career fumble recovery vs. DAL (11/9). Recovered a Cole Beasley fumble in the second quarter... Posted eight tackles and recovered a fumble in the second quarter at BAL (12/14).

2013 (JAGUARS)

Played in 15 games as a rookie with 11 starts... Tallied 54 tackles (43 solo) and one pass defensed... Made NFL debut and a team-high three special teams tackles vs. KC (9/8)... Made first career start vs. IND (9/29) and totaled five solo tackles and one pass defensed... Totaled a then-career-high nine tackles (eight solo) and did not miss a snap vs. SD (10/20).

COLLEGE

Appeared in 47 games at Florida, making 24 starts at free safety... Totaled 154 tackles (101 solo), seven tackles for loss, five interceptions, four passes defensed, 3.5 sacks and one fumble recovery during his career as a Gator... Started all 13 games at free safety as a senior, leading the team in tackles with 79 and adding 2.5 sacks... Saw action in all 13 games as a junior in 2011, making eight starts and finishing the season with 51 tackles, fifth-most on the team... Appeared in all 13 games in 2010, starting the first three games of his career... Totaled six tackles, including four solo, as a true freshman in 2009... Also competed with the UF track team during the spring indoor season in 2010.

PERSONAL

Attended Irvington (N.J.) H.S., where he primarily played quarterback and free safety... Also lettered in track. Helped lead team to the Group III Track co-state championship title while competing in hurdles, relay and high jump... Brother, James, played football and was a freshman All-American at the University at Buffalo... Majored in sociology... Born June 5, 1991.

YEAR-BY-YEAR STATS

NSF							
Team	G	GS	Tack	Solo	Sack	INT	PD
Jax	15	11	54	43	0	0	1
Jax	16	14	90	62	0	0	2
Jax	16	12	52	36	0	0	2
Was	2	0	D	0	O	0	Ο
	49	37	196	141	0	0	5
	Jax Jax Jax Was	Team G Jax 15 Jax 16 Jax 16 Was 2	Team G GS Jax 15 11 Jax 16 14 Jax 16 12 Was 2 0	TeamGGSTackJax151154Jax161490Jax161252Was200	Team G Sac Tack Solo Jax 15 11 54 43 Jax 16 14 90 62 Jax 16 12 52 36 Was 2 0 0 0	Team G Tack Solo Sack Jax 15 11 54 43 0 Jax 16 14 90 62 0 Jax 16 12 52 36 0 Was 2 0 0 0 0	Team G Sack Sack INT Jax 15 11 54 43 0 0 Jax 16 14 90 62 0 0 Jax 16 12 52 36 0 0 Mas 2 0 0 0 0 0

*Tackle stats according to STATS, LLC

ADDITIONAL

FF-FR: 0-2 in 2014, 1-1 in 2015



DESHAZOR EVERETT

6-0 // 198 2nd NFL Season // Texas A&M

DOB: Feb. 22, 1992 // DeRidder (La.) H.S.

MILESTONES

NFL debut: 10/4/15 (vs. PHI)

TRANSACTIONS

Originally entered the NFL with the Tampa Bay Buccaneers as a college free agent on May 4, 2015... Waived by the Buccaneers on July 29, 2015... Signed with the Washington Redskins on August 1, 2015... Waived by the Redskins on September 7. 2015... Signed to the Redskins' practice squad on September 8, 2015... Signed to Redskins' active roster on October 3, 2015.

YEAR-BY-YEAR

2016 (REDSKINS)

Transitioned from cornerback to safety in the offseason... Played on special teams in Weeks 1-7.

2015 (BUCCANEERS/REDSKINS)

Signed with the Buccaneers as a college free agent but was waived on July 29... Signed with the Redskins during training camp... Appeared in 11 regular season games and one postseason game at cornerback in his rookie season, recording five tackles (three solo)... Made the Redskins' 53-man roster after final cuts but was waived a day later and signed to the practice squad... Signed to the Redskins' active roster in Week 4 and made his NFL debut on special teams vs. PHI (10/4)... Contributed on special teams at ATL (10/11), at NYJ (10/18) and vs. TB (10/25)... Played on defense and special teams at NE (11/8). Recorded three tackles (two solo) in a win vs. NO (11/15)... Contributed on defense and special teams at CAR (11/22)... Inactive with a hamstring injury vs. NYG (11/29) and vs. DAL (12/7)... Returned to action on special teams in a win at CHI (12/13)... Contributed on special teams in a win vs. BUF (12/20)... Made two special teams tackles in a division-clinching win at PHI (12/26)... Posted two tackles (one solo) in regular season finale at DAL (1/3)... Contributed on special teams in NFC Wild Card Round vs. GB (1/10).

COLLEGE

Played collegiately at Texas A&M from 2011-14, appearing in 50 career games. Recorded 218 total tackles (123 solo), 26 passes defensed, five interceptions and a fumble recovery during his career with the Aggies... As a senior in 2014, ranked second on the team with 73 stops including a teamhigh 45 solo tackles while starting every game at cornerback... Started nine games as a junior in 2013, recording defensive touchdowns in back-to-back games with a 12-yard fumble recovery against SMU and a career-long 34-yard pick-six at Arkansas... As a sophomore in 2012, started in 12 of 13 games, seeing action at cornerback and safety but missing one game due to injury. Intercepted OB A.J. McCarron at the goal line to stop a late Tide rally in the Aggies' 29-24 upset win at No. 1 Alabama... Was a reserve and special teamer as a true freshman in 2011.. Majored in agricultural leadership and development.

PERSONAL

Attended DeRidder [La.] H.S., where he was a two-time All-Louisiana selection... Posted 130 tackles (10 for loss), three sacks and an interception as a senior. Also amassed 618 rushing yards and seven touchdowns on 72 carries on offense... Named PrepStar All-region... Ranked No. 27 in Louisiana by SuperPrep and was a three-star recruit by Rivals.com... Full name: Deshazor Dontee' Everett... Guardians are Monica and Joseph Bolden... Born Feb. 22, 1992.

YEAR-BY-YEAR STATS

DEFENSE											
Year	Team	G	GS	Tack	Solo	Sack	INT	PD			
2015	Was	11	0	5	З	Ο	0	Ο			
2016	Was	7	0	Ο	0	Ο	0	Ο			
Career		18	0	5	3	0	0	0			

*Tackle stats according to STATS, LLC

POSTSEASON

Year	Team	G	GS	Tack	Solo	Sack	INT	PD
2015	Was	1	0	Ο	0	Ο	0	0
Career		1	0	0	0	0	0	0



MASON FOSTER

6-1 // 250

6th NFL Season // Washington

DOB: March 1, 1989 // Seaside (Calif.) H.S.

MILESTONES

NFL debut: 9/11/11 (vs. DET)... First NFL start: 9/18/11 (at MIN)... Redskins debut: 10/4/15 (vs. PHI)... First sack: 9/18/11 (at MIN, Donovan McNabb)... First FF: 9/18/11 (at MIN, Adrian Peterson)... First INT: 12/11/11 (at JAX, Blaine Gabbert)... First INT TD: 9/15/13 (vs. NO, Drew Brees, 85 yards)

TRANSACTIONS

Originally selected by the Tampa Bay Buccaneers in the third round (84th overall) of the 2011 NFL Draft... Signed with the Chicago Bears as an unrestricted free agent on March 25, 2015... Released by the Bears on September 5, 2015... Signed with the Washington Redskins on September 29, 2015... Resigned with the Redskins on March 9, 2016.

PRO

Initially joined the Redskins in Week 4 of the 2015 season... Enters 2016 previously appeared in 70 games with 59 starts... Compiled 375 tackles (264 solo), 12 passes defensed, six sacks, five interceptions (two returned for touchdowns), three forced fumbles and three fumble recoveries in his first five NFL seasons with Tampa Bay (2011-14) and Washington (2015).

YEAR-BY-YEAR

2016 (REDSKINS)

Recorded a career-high and team-high 14 tackles (nine solo, two for loss) in a start vs. PIT (9/12)... Tied for team-high with 10 tackles (four solo) vs. DAL (9/18)... Posted five solo tackles in a win at NYG (9/25)... Notched five tackles (three solo) in a win vs. CLE (10/2)... Recorded seven solo tackles in a win at BAL (10/9)... Tallied five tackles (three solo) in a win vs. PHI (10/16)... Posted five tackles (two solo) and a pass defensed at DET (10/23).

2015 (BEARS/REDSKINS)

Spent the offseason with the Bears after signing with Chicago as an unrestricted free agent on March 25... Released by the Bears during final cuts... Signed with the Redskins in Week 4 and played in 13 regular season games (with five starts), posting 34 tackles (24 solo), a forced fumble and a fumble recovery. Also started one postseason contest... Made Redskins debut vs. PHI (10/4)... Contributed on special teams at ATL (10/11) and at NYJ (10/18)... Played on defense and special teams vs. TB (10/25) and at NE (11/8)... Registered an assisted tackle vs. NO (11/15) and at CAR (11/22)... Contributed on special teams vs. NYG (11/29)... Made first start as a member of the Redskins vs. DAL (12/7), tying for the team lead with seven tackles (four solo) and recording a forced fumble and a fumble recovery... Tied for team lead with six solo tackles in a win at CHI (12/13)... Made six tackles (three solo) in a win vs. BUF (12/20)... Recorded seven tackles (six solo) in a division-clinching win at PHI (12/26)... Posted five tackles (four solo) in regular season finale at DAL (1/3)... Compiled eight tackles (five solo, two for loss) in postseason debut in NFC Wild Card Round vs. GB (1/10).

2014 (BUCCANEERS)

Started all 10 games in which he appeared, recording 62 tackles (40 solo) and two passes defensed... Opened season with nine tackles (five solo) vs. CAR (9/7)... Added two solo

tackles vs. STL (9/14)... Missed Weeks 3-5 before recording eight tackles (five solo, one for loss) in his return vs. BAL (10/12)... Posted seven tackles (three solo) at CLE... Matched season high with nine tackles (six solo) vs. ATL (11/9)... Had five tackles (three solo) and a pass defensed vs. WAS (11/16)... Recorded eight tackles (seven solo) at CHI (11/23)... Made six tackles (four solo) vs. CIN (11/30)... Did not play in Weeks 14-15 or Week 17... Had a solo tackle and an assisted tackle vs. GB (12/21).

2013 (BUCCANEERS)

Was one of 10 NFL players to have 90+ tackles, 2+ sacks and 3+ interceptions, and was one of two players in that group with two touchdowns... Tied for the NFL lead in interception return touchdowns (two). His 122 interception return yards were the sixth-most in the NFL and the second-most in a season by a Buccaneers linebacker, trailing only Derrick Brooks' 218 in 2002... Started at NYJ (9/8), recording eight tackles, including one for loss, a career-high two sacks and one forced fumble... Against NO (9/15), posted seven tackles, two passes defensed and an interception of Drew Brees, which he returned 85 yards for his first career touchdown... Recorded eight tackles at NE (9/22)... Posted five tackles, including one for loss, and a pass defensed vs. ARI (9/29)... Registered five tackles and a pass defensed vs. PHI (10/13)... Notched four tackles at ATL (10/20)... Recorded five tackles vs. CAR (10/24)... Registered four tackles at SEA (11/3)... Collected six tackles (two for loss) vs. MIA (11/11)... Intercepted Matt Ryan and returned it 37 yards for a touchdown vs. ATL (11/17)... Missed first game of his career at DET (11/24)... Returned to action at CAR (12/1) and notched nine tackles... Led team with nine tackles and recorded one interception vs. BUF (12/8)... Collected seven tackles vs. SF (12/15)... Notched seven tackles, including two for loss, at STL (12/22)... Tallied three tackles and a pass defensed at NO (12/29).

2012 (BUCCANEERS)

Started all 16 contests, ranking second on the team with a career-high 104 tackles... Added one interception, one pass defensed, a career-high 13 tackles for loss and a fumble recovery... Recorded his first sack and fumble recovery of the season at MIN (10/25)... Registered another sack vs. SD [11/11].

2011 (BUCCANEERS)

Played in all 16 contests with 15 starts during rookie season, collecting 83 tackles, two sacks, one interception, five tackles for loss, two passes defensed, one forced fumble and one fumble recovery... Made NFL debut vs. DET (9/11)... Recorded first career start a week later at MIN (9/18), posting his first career 10-tackle game including his first career sack and first career forced fumble. Finalist for Pepsi Rookie of the Week... Recorded a seven-yard sack among five tackles vs. ATL (9/25)... Recovered a fumble at SF (10/9)... Notched first career INT at JAX (12/11), picking off Blaine Gabbert.

COLLEGE

Started 41-of-50 games at Washington from 2007-10, totaling 378 career tackles, including 241 solo tackles, 38.5 TFL, 10.5 sacks, 15 passes defensed, eight forced fumbles, four fumble recoveries, one blocked kick, and four interceptions, including one for a touchdown... Served as a team captain in 2010, starting all 13 games. His 163 tackles in 2010 ranked first in the Pac-10 and second in the nation, and his career 378 tackles ranked eighth in school history... Named Defen-

54 MASON FOSTER

sive MVP of the 2010 Holiday Bowl win over Nebraska with 12 total tackles, including 3.0 tackles for loss and 2.0 sacks... Named first-team All-America by Scout.com and Rivals.com, in addition to being named first-team All-Pac-10 and Associated Press third-team honors his senior season... Set a school record and led the Pac-10 with six forced fumbles in 2009, the third-most in the nation... Named Huskies' Defensive MVP as a sophomore, after leading the Pac-10 in tackles per game (8.75) and earning Washington defensive player of the week honors four times... One of seven true freshmen to see action in 2007, playing in all 13 games and starting four... Invited to play in the 2011 Senior Bowl.

PERSONAL

Attended Seaside (Calif.) H.S., where he played linebacker and quarterback and was named the Monterey County Player of the Year by the Monterey Herald... Named an All-Central Coast Section first-team linebacker by the San Jose Mercury News and was also an all-league first-teamer as a junior... Led Seaside to a 12-1 overall record, a 5-0 league record, a Monterey Bay league title and the CIF Central Coast Section small school championship in 2006... Was a first-team allstate honoree at linebacker... Completed 68-of-105 passes for 951 yards and 12 touchdowns, carried the ball 105 times for 657 yards and 11 touchdowns, notched one receiving touchdown and had 158 total tackles, eight sacks and five interceptions, two of which he returned for touchdowns that season. Also scored on kickoff returns of 95 and 97 yards... Ranked the No. 68 linebacker recruit in the country by Rivals... Majored in American ethnic studies... Son of William and Margarette Foster... Born March 1, 1989.

COMMUNITY

In June 2013, participated in Tampa Bay's "Cut for a Cure" charity challenge, having his head shaved by pediatric cancer patients to support the Pediatric Cancer Foundation... Led students through football drills and promoted the importance of health and fitness for the opening of the BUCS CARE School Fitness Zone at Sulphur Springs Elementary in December 2012... Signed autographs and interacted with fans during the team's annual Kickoff Party, presented by Miller Lite, in September 2011... Joined Buccaneers teammates and more than 100 UnitedHealthcare employees to pack food boxes at Feeding America Tampa Bay in September 2011 and December 2012... Helped teach football drills and spoke on the importance of living a healthy lifestyle to South London school students in October 2011... Greeted fans at the International Series Fan Rally event at Trafalgar Square, London in October 2011... Distributed candy, signed autographs and played games with over 700 underprivileged children at Lowry Park Zoo for the Buccaneers' annual Halloween Celebration in October 2011... Visited patients at All Children's Hospital and sang Christmas carols to residents of Westminster Palms Retirement Home in December 2011.

YEAR-BY-YEAR STATS

DEFENSE

Year	Team	G	GS	Tack	Solo	Sack	INT	PD	
2011	ΤB	16	15	83	57	2	1	2	
2012	TB	16	16	104	80	2	1	1	
2013	ΤB	15	13	92	63	2	З	7	
2014	ΤB	10	10	62	40	0	0	2	
2015	Was	13	5	34	24	0	Ο	0	
2016	Was	7	6	51	33	0	0	1	
Career		77	65	426	297	6	5	13	

*Tackle stats accordina to STATS. LLC

ADDITIONAL

FF-FR: 1-1 in 2011, 0-1 in 2012, 1-0 in 2013, 1-1 in 2015 INT TD: 2 in 2013

POSTSEASON

Year	Team	G	GS	Tack	Solo	Sack	INT	PD	
2015	Was	1	1	8	5	0	0	D	
Career		1	1	8	5	0	0	0	

CAREER HIGHS

SINGLE-GAME	
Total Tackles:	14, vs. Pittsburgh (9/12/16)
Solo Tackles:	12, at NY Giants (9/16/12)
Interceptions:	1, five times, last vs. Buffalo (12/8/13)
Interception TD:	1, twice, last vs. Atlanta (11/17/13)
Passes Defensed:	2, vs. New Orleans (9/15/13)
Forced Fumbles:	1, three times, last vs. Dallas (12/7/15)
Fumble Recoveries:	1, three times, last vs. Dallas (12/7/15)



KENDALL FULLER

5-11 // 196 Rookie // Virginia Tech

DOB: Feb. 13, 1995 // Our Lady of Good Counsel H.S. (Olney, Md.)

MILESTONES

NFL debut: 10/2/16 (vs. CLE)... First NFL start: 10/2/16 (vs. CLE)

TRANSACTIONS

Originally selected by the Washington Redskins in the third round (84th overall) of the 2016 NFL Draft.

YEAR-BY-YEAR

2016 (REDSKINS)

Inactive in Weeks 1-3... Made NFL debut in a win vs. CLE (10/2), adding eight tackles (seven solo). Became the fourth brother in his family (Vincent, Corey and Kyle) to appear in the NFL, helping the Fullers join the Browners – Ross, Jim, Joey and Keith – as only the second set of four brothers to all play in the NFL... Recorded three solo tackles and a pass defensed in a win at BAL (10/9)... Posted three tackles (one solo) in a win vs. PHI (10/16)... Contributed on defense and special teams at DET (10/23).

COLLEGE

Played collegiately at Virginia Tech from 2013-15, starting 28 of the 29 games in which he appeared. Compiled 119 career tackles (73 solo, 8.0 for loss), 27 pass breakups, eight interceptions (one returned for a touchdown), two forced fumbles and two fumbles recovered... Limited by a knee injury to three games as a junior in 2015, posting seven tackles with one sack... Earned second-team All-American honors from the Football Writers Association of America and USA Today, among others, as a sophomore in 2014. Posted 54 tackles (32 solo, 4.5 for loss), two sacks and two interceptions in 13 games (all starts) and was a first-team All-ACC selection... Was named the ACC Defensive Rookie of the Year as a freshman in 2013 after posting 58 tackles (38 solo, 2.5 for loss), six interceptions, a forced fumble and one fumble recovery. Earned first-team freshman All-American selections from the FWAA, Sporting News, 247Sports and College Football News

PERSONAL

Attended Our Lady of Good Counsel in Olney, Md., where he was a Parade All-American and earned Gatorade Player of the Year honors for the state of Maryland... Selected to the U.S. Army All-American Game and was the U.S. Army All-American Defensive Player of the Year... Graduated high school as the No. 9 overall prospect in the country, the No. 2 cornerback in the nation and the No. 1 prospect in Maryland by Rivals.com... Named All-Met Offensive Player of the Year by the Washington Post, posting 44 receptions for 695 yards and seven touchdowns on offense, including three in the WCAC championship game against rival DeMatha. Posted three interceptions, eight pass breakups and 28 tackles, including a sack, on defense and was selected first-team All-WCAC... Was an All-Met selection at defensive back as a junior... Majored in finance... Son of Vincent Fuller and Nina Dorsey-Fuller... Has three older brothers, all of whom played — Vincent, Corey and Kyle — all of whom have played in the NFL. With Kendall's debut, the Fuller family joined the Browners - Ross, Jim, Joey and Keith - as the only set of four brothers to all play in the NFL... Born Feb. 13, 1995, in Baltimore, Md.

YEAR-BY-YEAR STATS

DEFE	NSE Team Was							
Year	Team	G	GS	Tack	Solo	Sack	INT	PD
2016	Was	4	З	14	11	0	Ο	1
Caree	r	4	3	14	11	0	0	1
Gareer	ſ	4	3	14		U	U	'

*Tackle stats according to STATS, LLC



PIERRE GARÇON

R 6-0 // 211 8th NFL Season // Mount Union

DOB: Aug. 8, 1986 // John I. Leonard H.S. (Greenacres, Fla.)

HONOR ROLL

USA Today All-Joe Team (2013) NFL Top 100 Players (No. 80 in 2013)

MILESTONES

NFL debut: 9/14/08 (at MIN)... Redskins debut: 9/9/12 (at NO)... First reception: 11/9/08 (at PIT, 2 yards from Peyton Manning)... 500th career reception: 10/2/16 (vs. CLE, Kirk Cousins)... First receiving TD: 9/21/09 (at MIA, 48 yards from Peyton Manning)... First multi-TD game: 12/9/10 (at TEN, 2)... First 100-yard receiving game: 11/22/09 (at BAL, 108 yards)... First 150-yard receiving game: 12/4/11 (at NE, 150 yards)... First Super Bowl TD: 2/7/10 (SB XLIV, vs. NO, 19 yards from Peyton Manning)... First 150-yard receiving postseason game: 1/24/10 (vs. NYJ, 151 yards)... First FR TD: 9/30/12 (at TB)

TRANSACTIONS

Originally selected by the Indianapolis Colts in the sixth round (No. 205 overall) of the 2008 NFL Draft... Signed with the Washington Redskins as an unrestricted free agent on March 13, 2012.

PRO

Enters 2016 having played in 116 regular season games with 99 starts... Amassed 485 career receptions for 6,027 yards and 34 touchdowns through the conclusion of the 2015 season... Tenacious perimeter blocker who contributed to the Redskins' 6,564 rushing yards across the 2012-14 seasons, third-most in the NFL... In 2013, caught 113 passes to break Art Monk's team record for receptions in a season... Became one of the offense's key components in 2012, leading Washington with 633 receiving yards in only 10 games and going 9-1 in games in which he played... Has appeared in six postseason games, starting all six... Has 35 career postseason receptions for 483 yards with three touchdowns.

YEAR-BY-YEAR

2016 (REDSKINS)

Made 100th career regular season start vs. PIT (9/12), catching six passes for 51 yards... Caught two passes for 25 yards vs. DAL (9/18)... Gained 59 yards on a team-high-tying five receptions in a win at NYG (9/25)... Gained 39 yards on four receptions in a win vs. CLE (10/2). Reached 500 career receptions with his second catch of the game, joining Andre Johnson, Larry Fitzgerald, Jason Witten, Anquan Boldin, Steve Smith Sr., Brandon Marshall, Antonio Gates, Greg Olsen, Antonio Brown and Vincent Jackson as the only active players with 500 career receptions... Caught five passes for 56 yards, including a 21-yard touchdown, in a win at BAL (10/9)... Gained a season-high 77 yards on a team-high six receptions in a win vs. PHI (10/16)... Caught two passes for 22 yards at DET (10/23).

2015 (REDSKINS)

Appeared in all 16 games for a third consecutive season, starting all 16 regular season games and a postseason contest. Finished the year with 72 receptions for 777 yards and tied his career high with six receiving touchdowns... Opened the season with a team-high six receptions for 74 yards (12.0

avg.) vs. MIA (9/13)... Caught six passes for 23 vards and recorded his first receiving touchdown of the year vs. STL (9/20)... Caught five passes for 64 yards at NYG (9/24)... Caught seven passes for 55 yards including a game-winning four-yard touchdown reception from Kirk Cousins with 26 seconds remaining vs. PHI (10/4). The touchdown was the 30th of his career... Gained 51 yards on three receptions at ATL (10/11)... Caught five passes for 28 yards including a two-vard touchdown at NYJ (10/18)... Gained 55 vards on five receptions in the largest comeback win (24 points) in team history vs. TB (10/25)... Caught four passes for 70 yards at NE (11/8) and passed Roy Jefferson for 13th-most receiving yards in team history... Caught two passes for 10 yards in a win vs. NO (11/15)... Gained 43 yards on three receptions at CAR (11/22)... Caught three passes for 35 yards in a win vs. NYG (11/29). Moved past Hugh Taylor (272) into the Top 10 in career receptions in team history... Gained 54 yards on five receptions vs. DAL (12/7), moving past Michael Westbrook (277) for ninth-most receptions in team history during the game... Caught five passes for 52 yards in a win at CHI (12/13)... Gained 34 yards on three receptions including an 18-yard catch on third-and-16 to extend a drive he later finished with a five-yard touchdown catch in a win vs. BUF (12/20)... Caught seven passes for a season-high 80 yards with a touchdown in a division-clinching win at PHI (12/26), recording touchdowns in consecutive games for the first time since Weeks 6-7 of the 2014 season... Recorded three receptions for 49 yards with a touchdown in regular season finale at DAL (1/3). Recorded a 39-yard touchdown reception, his sixth of the season, tying his career high set in 2010 and 2011. Recorded a receiving touchdown in three consecutive games for the first time since Weeks 12-14 of the 2012 season... Caught five passes for 70 yards in NFC Wild Card Round vs. GB (1/10).

2014 (REDSKINS)

Played in all 16 games with 14 starts, compiling 752 receiving yards and three touchdowns on a team-high 68 receptions... Started at HOU (9/7) and posted 77 receiving yards while leading the team in receptions (10). Tied Alvin Garrett (9/5/83) and Joe Washington (9/6/81) for the most by a member of the Redskins in a season opener in records dating back to 1960... Started and caught one pass for 12 yards vs. JAX (9/14), concluding a franchise-record streak of 17 consecutive games with 5+ receptions... Started at PHI (9/21) and caught 11 passes for 138 yards and a touchdown to record the 14th 100-yard game of his career and his eighth with the Redskins. Matched career-high with 11 receptions. Combined with DeSean Jackson to become the first two Redskins receivers to accumulate 100 receiving yards in the same dame for the first time since Laveranues Coles (180) and Rod Gardner (118) accomplished the feat at Atlanta on Sept. 13, 2003... Caught two passes for 28 yards vs. NYG (9/25)... Started and caught two passes for 23 yards vs. SEA (10/6)... Gained 31 yards on four receptions with a touchdown in a start at ARI (10/12)... Started vs. TEN (10/19) and recorded five receptions for 87 yards including a 70-yard touchdown from Colt McCoy. The 70-yard reception was his longest since an 88-vard touchdown reception in Week 1 of the 2012 season (at NO)... Caught four passes for 47 yards (11.8 avg.) in an overtime win at DAL (10/27)... Caught three passes for 15 yards in a start at MIN (11/2)... Started vs. TB (11/16), catching one pass for six yards... Started and caught three passes for 34 yards (11.3 avg.) at SF (11/23)... Started and recorded three receptions for nine yards at IND (11/30)... Started and caught nine passes for 95 yards (10.6 avg.) vs.

88 PIERRE GARÇON

STL (12/7), surpassing 400 career receptions with the performance... Caught four passes for 36 yards in a start at NYG (12/14)... Started and caught four passes for 61 yards including a 23-yarder on the team's late game-winning drive vs. PHI (12/20)... Played in his 100th career regular season game and gained 53 yards on two receptions in a start vs. DAL (12/28).

2013 (REDSKINS)

Started at wide receiver vs. PHI (9/9) and caught a teamhigh seven passes for 64 yards (9.1 avg.)... Started and posted his ninth career 100-yard receiving game at GB (9/15), catching eight passes for 143 yards (17.9) and a touchdown... Started vs. DET (9/22) and caught a team-high eight passes for 73 yards (9.1 avg.) and also added a 10-yard rush in the first quarter... Started and posted a team-high six receptions for 59 yards (9.8 avg.) and a touchdown at OAK (9/29)... Started at DAL (10/13) and had game highs in receptions (six) and receiving yards (69)... Started and caught five passes for 58 yards (11.6 avg.) vs. CHI (10/20)... Started and registered seven receptions for 46 yards (6.6 avg.) at DEN (10/27)... Started vs. SD (11/3), recording a career-high 172 yards on seven receptions... Started at MIN (11/7) and recorded seven receptions for 119 yards and a touchdown. Surpassed 100 receiving yards in consecutive games for the first time since Weeks 4-5 of the 2011 season as a member of the Indianapolis Colts... Started and caught six passes for 68 yards at PHI (11/17)... Started and caught a game-high eight passes for 48 yards (6.0 avg.) vs. SF (11/25)... Started and tied his career high with nine receptions vs. NYG (12/1), gaining 61 yards and setting a new career high for receiving yards in a season... Started and gained 37 yards on five receptions (7.4 avg.) vs. KC (12/8)... Started vs. ATL (12/15), catching seven passes for 129 yards including a 53-yard touchdown from Kirk Cousins... Started and caught a career-high 11 receptions, recording 144 receiving yards and a receiving touchdown vs. DAL (12/22). Broke Pro Football Hall of Famer Art Monk's team record for receptions in a single season (106 in 1984) and joined Monk as the only players in team history to record triple-digit catches in a season... Started and caught six passes for 56 yards (9.3 avg.) at NYG (12/29), becoming the third player in NFL history to record at least five receptions in every game of a season since the adoption of the 16-game schedule in 1978 (Jimmy Smith in 2001, Antonio Brown in 2013).

2012 (REDSKINS)

Fought through injury the entire season, starting all 10 regular season games in which he played and leading the Redskins with 633 receiving yards... Finished the year with 44 receptions (14.4 avg.) and four receiving touchdowns... Made his Redskins debut at NO (9/9), and caught four passes for 109 yards (the seventh 100-yard game of his career) and a touchdown before leaving the game in the first half with an foot injury. Caught the first pass attempt (for no gain) and first touchdown (88 yards) in the career of Robert Griffin III. His 88-yard reception was the longest pass play by the Redskins since Ed Rubbert's 88-yard touchdown pass to Anthony Allen in a strike game vs. the St. Louis Cardinals on Oct. 4, 1987, a span of 397 regular season games... Inactive (foot) at STL (9/16) and vs. CIN (9/23)... Returned to action at TB (9/30), starting at wide receiver, catching one pass for 20 yards, and recovering a Robert Griffin III fumble in the end zone for a touchdown... Started and caught three passes for 24 yards (8.0 avg.) vs. ATL (10/7)... Inactive (foot) vs. MIN (10/14), at NYG (10/21), at PIT (10/28) and vs. CAR (11/4)... Returned to action as a starter in a win vs. PHI (11/18), catching three passes for five yards (1.7 avg.)... Started in a Thanksgiving Day win at DAL (11/22), catching four passes for 86 yards (21.5 avg.) and scoring on a 59-yard catch and run in the second quarter. He was originally credited with five

catches before a scoring change credited him with one run for seven yards... Started in a win vs. NYG on Monday Night Football (12/3), finishing with a season-high eight receptions for 106 receiving yards with one touchdown. Marked the first time he had receiving touchdowns in consecutive games for the first time since Weeks 4-5 of the 2011 season as a member of the Colts... Started in a win vs. BAL (12/9) and had five receptions for 87 yards (17.4 avg.) including an 11-yard touchdown from Kirk Cousins in the final minute to help force overtime. The touchdown reception was the 20th of his career... Started and had a team-high six receptions for 65 yards (10.8 avg.) in a win at CLE (12/16)... Started and posted team highs in receptions (seven) and receiving yards (87) in a win at PHI (12/23)... Started and had team highs in receptions (three) and receiving yards (46) for a 15.3 average in a division-clinching win vs. DAL (12/30)... Started and led the Redskins in receptions (four) and receiving yards (50) in the NFC Wild Card Round vs. SEA (1/6).

2011 (COLTS)

Played in 16 games, starting all 16... Caught a career-high 70 passes for a career-best 947 yards and tied a career high in touchdowns with six... Had three games of 100+ receiving yards (at TB, vs. KC and at NE). In each of those games, he also had two touchdown receptions... Caught a then-career-long 87-yard touchdown pass at TB (10/3).

2010 (COLTS)

Started 14 games at wide receiver... Was inactive at DEN (9/26) and at JAX (10/3)... Set career-highs with 60 receptions for 784 yards and six touchdowns... Caught four passes for 103 yards and a score at WAS (10/17)...Caught seven passes for 78 yards vs. HOU (11/1)... Caught five passes for 62 yards at NE (11/21) and five passes for 72 yards vs. SD (11/28)... Caught eight passes for 56 yards and a touchdown and added an 11-yard rush vs. DAL (12/5)... Caught six passes for 93 yards and registered his first multi-touchdown game with two touchdowns at TEN (12/9)... Caught five passes for 34 yards vs. JAX (12/19) and three passes for 35 yards and a touchdown at touchdown vs. TEN (1/2)... Started in Wild Card Playoffs vs. NYJ (1/8), recording five receptions for 112 yards and a 57-yard touchdown.

2009 (COLTS)

Started 13 of 14 games at wide receiver, opening games 2-14... Inactive vs. NYJ (12/27) and was active but did not play at BUF (1/3)... Finished season with 47 receptions for 765 yards and four receiving touchdowns... Gained 24 yards on three receptions in reserve role vs. JAX (9/13)... Caught game-winning 48-yard touchdown pass vs. MIA (9/21) in first career start... Gained 64 yards on three receptions, including a 53-yard touchdown at ARI (9/27). Also added a 17-yard rush... Caught three passes for 50 yards and a touchdown vs. NE (11/15)... Had a 66-yard reception among his six catches for 108 yards at BAL (11/22), his first career 100-yard game... Caught five passes for 63 yards and a touchdown at HOU (11/29)... Recorded six receptions for 136 yards vs. TEN (12/6)... Started three postseason games at wide receiver, compiling 21 receptions for 251 yards with two touchdowns... Caught five passes for 34 yards vs. BAL (1/16) in Divisional Playoffs and also forced a fumble after chasing down a defender on an interception return... Recorded 151 yards and a touchdown on 11 receptions vs. NYJ (1/24) in AFC Championship Game, posting the fourth 10-plus-reception game in franchise history (Raymond Berry, Joseph Addai, Reggie Wayne). Was the third-most receiving yards in team postseason history (221, Wayne; 178, Berry)... Caught five passes for 66 yards and a 19-yard touchdown vs. NO (2/7) in Super Bowl XLIV.

B8 | PIERRE GARÇON

2008 (COLTS)

Appeared in 14 games... Inactive vs. CHI (9/7) and vs. DET (12/14)... Caught four passes for 23 yards on the season, also contributing 21.6 yards per return on 22 kickoff returns... Also ranked third on team with 15 special teams tackles (12 solo)... Had season-high three special teams tackles in first NFL appearance at MIN (9/14)... Returned six kickoffs and average of 25.0 yards at TEN (10/27)... Recorded his first career reception for two yards at PIT (11/9)... Recorded two special teams tackles and posted a 32-yard kickoff return at JAX (12/18)... Caught three passes for 21 yards, returned a kickoff 22 yards and had one special teams tackle vs. TEN (12/28)... Inactive in Wild Card Playoffs at SD (1/3).

COLLEGE

Four-year player who saw action in 51 games at Norwich (Vt.) and Mount Union... Played one year at Norwich before transferring to Mount Union as sophomore... Was combined 246-4,380, 60 TDs receiving and 19-176, 4 TDs rushing... Also was 20-24.6, 1 TD KOR and 10-10.0 PR... 60 TD receptions rank 2nd in NCAA Division III history... Also became sixth player in Division III history to surpass 4,000+ yards receiving... Started 39 of 41 games in three seasons with Mount Union and led team to two national titles... Set school records with 202 receptions and 47 TD receptions... Ranked 2nd in school history with 3,363 receiving yards... Saw action in 14 games as senior... Was 67-955, 14 TDs receiving and 19-176, 4 TDs rushing... Was First-Team All-Ohio Athletic Conference choice and Ed Sherman Award winner as league's most outstanding receiver for second consecutive year... Was 7-119, 1 TD vs. Marietta and had two three-touchdown games... Appeared in 15 games as junior... was 67-1,212, 17 TDs receiving and 7-106, 2 TDs rushing... Also had 18-yard touchdown pass... Saw action in 12 games as sophomore... was 68-1,196, 16 TDs receiving and 10-24.1, 1 TD KOR... Was Second-Team All-OAC choice... Appeared in 10 games and was 44-1,017, 13 TDs as freshman at Norwich... Holds degree in communications.

PERSONAL

Attended John I. Leonard (Greenacres, Fla.) H.S.... Earned two letters in football, while also competing in track and soccer... In 2014, invested and became a partner for Ashburn's SpinFire Pizza, which offers made-to-order individual pizzas and salads... Full name is Pierre Andre Garçon... Born in Carmel, N.Y... Is the son of two Haitian emigrants and identifies himself as Haitian-American... Born Aug. 8, 1986.

COMMUNITY

Founded the Pierre Garcon Helping Hands Foundation to provide resources for Haitians affected by the January 2010 earthquake. Flew to Haiti on mission trips and worked with three other charitable organizations to assist the region... In Spring 2016, awarded \$10,000 in scholarships to students at his alma mater, John I. Leonard H.S. in Florida... Since 2013, has annually hosted charity events that have raised a combined total of more than \$300,000 for the Boys & Girls Clubs of Greater Washington... In 2014, participated in the 136th annual White House Easter Egg Roll, attended the Power Up to Read Celebration at Oaklands Elementary School in Laurel, Md and was a presenter at the Cinderella Ball for D.C.-area students with life-threatening illnesses or disabilities... Helped with the Smashing Walnuts Foundation fundraiser honoring the memory of Gabriella Miller in 2013... Helped Russell Athletic donate new football jerseys to Theodore Roosevelt H.S. in Washington, D.C., Thomas Jefferson H.S. in Virginia and Springbrook H.S. in Maryland.

YEAR-BY-YEAR STATS

RECEIVING

ALULI	VIIIU							
Year 2008 2009 2010 2011 2012 2013 2014 2015 2016	Team Ind Ind Ind Was Was Was Was Was	GP 14 14 16 10 16 16 16 7	GS 0 13 14 16 10 16 14 16 7	Rec 4 47 67 70 44 113 68 72 30	Yds 23 765 784 947 633 1346 752 777 329	Avg 5.8 16.3 11.7 13.5 14.4 11.9 11.1 10.8 11	Lg 12 66 57t 87t 88t 53t 70t 39t 23	TD 4 6 4 5 3 6 1
Career		123	106	515	6356	12.3	88t	35
RUSH Year 2008 2009 2010 2011 2012 2013 2014 2015 2016 Career	Team Ind Ind Ind Was Was Was Was Was Was	GP 14 14 16 10 16 16 7 123	GS 0 13 14 16 10 16 14 16 7 106	Att 2 2 4 2 0 0 0 1 12	Yds 0 10 6 28 9 19 0 0 72	Avg - 5 3 7 4.5 9.5 0 0 0 0	Lg - 17 11 18 7 10 0 0 0 18	TD 0 0 0 0 0 0 0 0
Garcer		120	100		/ -		10	
PUNT	RETUR	N						
Year 2008 2011 Career		PR 1 16 17	Yds 5 44 49	Avg 5 2.8 2.9	Lg 5 20 20	TD 0 0 0		
KILKI	RETURM	V						

KICK RETURN Year Team KR Yds Avg Lg TD 2008 Ind 22 475 0 21.6 39 2011 Ind Ο Ο Ο Career 22 475 21.6 39 Π

ADDITIONAL

Fumbles-Lost: 1-0 in 2009, 2-2 in 2011, 1-1 in 2013 FR TD: 1 in 2012 (09/30/12 at TB)

POSTSEASON STATS

RECEIVING									
Year	Team	GP	GS	Rec	Yds	Avg	Lg	TD	
2009	Ind	З	З	21	251	12.0	36t	2	
2010	Ind	1	1	5	112	22.4	57t	1	
2012	Was	1	1	4	50	12.5	30	0	
2015	Was	1	1	5	70	14.0	21	0	
Career		6	6	35	483	13.8	57t	3	

CAREER HIGHS

SINGLE-GAME

Receptions: Receiving Yards: Long (Receiving): Receiving TD: Carries: Rushing Yards: Long (Rushing): 11, twice, last at Philadelphia (9/21/14) 172, vs. San Diego (11/3/13) 88t, at New Orleans (9/9/12) 2, four times, last at TEN (12/9/10) 2, vs. Carolina (11/27/11) 18, at Jacksonville (11/13/11) 18, at Jacksonville (11/13/11)



TERENCE GARVIN

6-3 // 235 4th NFL Season // West Virginia

DOB: Jan. 1, 1991 // Loyola Blakefield H.S. (Baltimore, Md.)

MILESTONES

NFL debut: 9/8/13 (vs. TEN)... First NFL start: 12/22/13 (at GB)... Redskins debut: 9/12/16 (vs. PIT)

TRANSACTIONS

Originally entered the NFL with the Pittsburgh Steelers as a college free agent on May 6, 2013... Waived by the Steelers on August 31, 2013... Signed to the Steelers' practice squad on September 1, 2013... Signed to the Steelers' active roster on September 3, 2013... Re-signed with the Steelers on January 9, 2015... Signed with the Washington Redskins on March 18, 2016.

PRO

Joined the Redskins in free agency during the 2016 offseason... Enters 2016 having previously appeared in 43 regular season games with one start for the Steelers from 2013-15.

YEAR-BY-YEAR

2016 (REDSKINS)

Made Redskins debut on special teams vs. PIT (9/12)... Played on defense and special teams vs. DAL (9/18)... Contributed on special teams in a win at NYG (9/25)... Played on defense and special teams in a win vs. CLE (10/2)... Posted two tackles (one solo) and the first half-sack of his career in a win at BAL (10/9)... Added a tackle in a win vs. PHI (10/16)... Contributed on defense and special teams at DET (10/23).

2015 (STEELERS)

Appeared in 12 regular season games and two postseason contests... Inactive in Weeks 7-10 with a knee injury.

2014 (STEELERS)

Saw action on special teams in all 16 regular season games... Made postseason debut in the AFC Wild Card Game vs. BAL (1/3).

2013 (STEELERS)

Appeared in 15 games with one start as a rookie... Made first career start at GB (12/22)... Inactive with a knee injury vs. CLE (12/29).

COLLEGE

Played in 47 games for the Mountaineers, making 37 starts and seeing action at both safety and outside linebacker... Finished career with 235 tackles, 10.5 sacks, 11 passes defensed, three forced fumbles and four fumbles recovered...As a senior in 2012, started all 13 games and led team with six sacks. His 77 total tackles placed him third on the squad... Started 11 games in 2011, missing one game with a head injury and one game with a knee injury. Registered 72 tackles and finished fourth on the team with 3.5 sacks and tied for second on the squad with a pair of interceptions... In 2012, started all 13 games and was named a third-team All-Big East selection by Phil Steele. Finished the season with 76 tackles, and one sack. Also posted a forced fumble, a pair of fumble recoveries and four passes defensed... Saw action in ten games as a freshman in 2009, tallying 10 tackles.

PERSONAL

Attended Loyola Blakefield H.S. in Baltimore, where he was an all-state selection at defensive back... Selected to play in the Maryland Crab Bowl, the state's all-star game, after finishing his senior season with 32 tackles and two interceptions... Majored in interdisciplinary studies... Son of Terry and Pat Garvin... Full name: Terence Damian Garvin... Born Jan. 1, 1991.

YEAR-BY-YEAR STATS

DEFE	DEFENSE									
Year	Team	G	GS	Tack	Solo	Sack	INT	PD		
2013	Pit	15	1	2	2	0	0	0		
2014	Pit	16	0	Ο	Ο	0	Ο	0		
2015	Pit	12	0	Ο	0	0	0	0		
2016	Was	7	0	З	1	0.5	0	0		
Career	r	50	1	5	3	0.5	0	0		

*Tackle stats according to STATS, LLC

POSTSEASON

Year	Team	G	GS	Tack	Solo	Sack	INT	PD		
2014	Pit	1	Ο	Ο	0	Ο	0	Ο		
2015	Pit	2	Ο	0	0	0	0	0		
Career		3	0	0	0	0	0	0		



RYAN GRANT

DOB: Dec. 19, 1990 // West Brook H.S. (Beaumont, Texas)

MILESTONES

NFL debut: 9/7/14 (at HOU)... First NFL start: 10/27/14 (at DAL)... First reception: 9/14/14 (vs. JAX, 3 yards from Kirk Cousins)... First receiving TD: 10/25/15 (vs. TB, 3 yards from Kirk Cousins)

TRANSACTIONS

Originally selected by the Washington Redskins in the fifth round (142nd overall) of the 2014 NFL Draft.

PRO

Enters his third NFL season in 2016 having previously recorded 30 receptions for 336 yards with two receiving touchdowns in 32 games across the 2014-15 seasons.

YEAR-BY-YEAR

2016 (REDSKINS)

Contributed on offense and special teams vs. PIT (9/12)... Caught a five-yard pass vs. DAL (9/18)... Played on offense and special teams in wins at NYG (9/25), vs. CLE (10/2), at BAL (10/9) and vs. PHI (10/16)... Caught one pass for five yards at DET (10/23).

2015 (REDSKINS)

Posted career highs with 23 receptions for 268 yards with two touchdowns while appearing in all 16 regular season games (with a career-high five starts) and one postseason contest... Caught one pass for 15 yards in season opener vs. MIA (9/13)... Recorded three receptions for 45 yards in a start vs. STL (9/20), including a career-long 35-yarder... Gained nine yards on two receptions at NYG (9/24)... Posted five receptions for 45 yards in a start vs. PHI (10/4)... Caught one pass for four yards at ATL (10/11)... Gained 22 yards on two receptions at NYJ (10/18)... Caught three passes for 54 yards including the first touchdown of his career in the largest comeback win (24 points) in team history vs. TB (10/25)... Played on offense and special teams at NE (11/8), vs. NO (11/15) and at CAR (11/22)... Recorded a 19-yard reception in a win vs. NYG (11/29)... Played on offense and special teams vs. DAL (12/7) and at CHI (12/13)... Added a 13-yard catch in a win vs. BUF (12/20)... Recorded a 24-yard reception in a division-clinching win at PHI (12/26)... Caught three passes for 18 yards with a touchdown in regular season finale at DAL (1/3)... Contributed on offense and special teams in NFC Wild Card Round vs. GB (1/10).

2014 (REDSKINS)

Played in all 16 games as a rookie with two starts, catching seven passes for 68 yards on the year... Made NFL debut on offense and special teams at HOU (9/7)... Caught five passes for 57 yards vs. JAX (9/14)... Contributed on offense and special teams at PHI (9/21), vs. NYG (9/25), vs. SEA (10/6) and at ARI (10/12)... Saw action on offense vs. TEN (10/19)... Made first NFL start at DAL (10/27)... Played on offense and special teams at MIN (11/2) and vs. TB (11/16)... Started in a four-receiver set at SF (11/23)... Played on offense and special teams at IND (11/30)... Caught one pass for four yards vs. STL (12/7)... Contributed on offense and special teams at NYG (12/14) and vs. PHI (12/20)... Caught one pass for seven yards vs. DAL (12/28).

COLLEGE

Played at Tulane from 2009-13, starting 31 of the 47 games in which he appeared and finishing his career with 196 receptions for 2,769 yards and 21 touchdowns. His receptions and yardage figures finished fifth in school history... As a senior in 2013, led the Green Wave for the second consecutive year with 77 receptions for 1,039 yards and nine touchdowns in 13 games with 12 starts... Earned All-Conference USA honors from the league's coaches as a junior in 2012, starting all 12 games and recording 76 passes for 1,149 yards and six touchdowns. Led C-USA in receiving yards per game [95.8] that season... Redshirted in 2011 with a sports hernia... Started six of 12 games played in 2010, compiling 515 receiving yards with four touchdowns on 33 receptions... Played in nine games as a true freshman in 2009 and caught nine passes for 39 yards.

PERSONAL

Attended West Brook H.S. in Beaumont, Texas, where he lettered three times and helped the Bruins to a combined 27-8 record during his career... Won a District 21-5A title as a senior and advanced to the state playoffs all three seasons... Named first-team all-district as a senior after catching 42 passes for 717 yards and seven touchdowns... Named a twostar recruit by Rivals.com and Scout.com... Majored in business management and minored in marketing... Distributed hats and coats as part of the Share the Warmth event presented by Macy's and distributed sporting goods and toys to youth at D.C.'s Johnson Middle School in 2015... Visited hematology patients at a Washington, D.C. Ronald McDonald House and also stressed the importance of staying on the right path on a panel at the Fairfax Juvenile Detention Center in 2014... Son of Greta Roberts and Reginald Grant... Full name: Ryan Joseph Grant... Born Dec. 19, 1990 in Beaumont, Texas.

YEAR-BY-YEAR STATS

RECEIVING										
Year	Team	GP	GS	Rec	Yds	Avg	Lg	TD		
2014	Was	16	2	7	68	9.7	21	Ο		
2015	Was	16	5	23	268	11.7	35	2		
2016	Was	7	0	2	10	5	5	Ο		
Career		39	7	32	346	10.8	35	2		
POST	POSTSEASON									
Year	Team	GP	GS	Rec	Yds	Avq	Lq	TD		
2015	Was	1	0	O	0	ົ	Ō	O		
Career		1	0	0	0	0	0	0		

CAREER HIGHS

SINGLE-GAME

Receptions: Receiving Yards: Long (Receiving): Receiving TD: 5, twice, last vs. Philadelphia (10/4/15) 57, vs. Jacksonville (9/14/14) 35, vs. St. Louis (9/20/15) 1, twice, last at Dallas (1/3/15)



MAURICE HARRIS

R 6-3 // 200 Rookie // California

DOB: Nov. 11, 1992 // Northern Guilford H.S. (Greensboro, N.C.)

MILESTONES

NFL debut: 10/23/16 (at DET)

TRANSACTIONS

Originally entered the NFL with the Washington Redskins as a college free agent on May 6, 2016... Waived on September 3, 2016... Signed to the Redskins' practice squad on September 4, 2016... Signed to Redskins' active roster on October 21, 2016.

YEAR-BY-YEAR

2016 (REDSKINS)

Spent the first six weeks on the team's practice squad... Signed to active roster in Week 7... Made NFL debut at DET (10/23).

COLLEGE

Played collegiately at Cal from 2012-15, appearing in 46 career games with 14 starts and catching 81 career passes for 1,009 yards with 10 touchdowns... Posted career highs of 40 receptions, 558 receiving yards and six touchdown catches as a senior, playing in all 13 games with seven starts in 2015... Played in 12 games with six starts as a junior in 2014, totaling 25 receptions, 252 receiving yards and two touchdown receptions... Appeared in 10 games including his first career start at UCLA in 2013, and finished the season with seven receptions and 100 receiving yards... Played in seven games as a redshirt freshman in 2012... Redshirted in 2011.

PERSONAL

Attended Northern Guilford H.S. in Greensboro, N.C., where he played wide receiver and cornerback during an all-state and SuperPrep all-regional campaign as a senior... Led the 3-A Mid-State League in receiving (54 receptions for 1,104 yards receiving with 12 touchdowns) and interceptions (10) to earn Prepstar and SuperPrep all-region honors... Was a A four-star recruit according to ESPN while garnering three stars from both Rivals and Scout... Majored in African American studies... Son of Lynell Harris and Carmen Maynard. Cousin of NFL receiver Keenan Allen... Born Nov. 11, 1992.

YEAR-BY-YEAR STATS

					/////		<u> </u>		
RECE	IVING								
Year	Team	GP	GS	Rec	Yds	Avg	Lg	то	
2016	Was	1	0	Ο	0	-	-	0	
Career	•	1	0	0	0	-	-	0	

ZIGGY HOOD

6-3 // 305 8th NFL Season // Missouri

DOB: Feb. 16, 1987 // Palo Duro H.S. (Amarillo, Texas)

MILESTONES

NFL debut: 9/10/09 (vs. TEN)... First NFL start: 10/31/10 (at NO)... Redskins debut: 9/12/16 (vs. PIT)... First sack: 12/27/09 (vs. BAL, Joe Flacco)... First FF: 10/2/16 (vs. CLE, Duke Johnson Jr.)... First FR: 12/27/09 (vs. BAL, Joe Flacco)... First postseason sack: 1/15/11 (vs. BAL, Joe Flacco)... First Super Bowl sack: 2/6/11 (vs. GB, Aaron Rodgers)

TRANSACTIONS

Originally selected by the Pittsburgh Steelers in the first round (32nd overall) of the 2009 NFL Draft... Signed with the Jacksonville Jaguars as an unrestricted free agent on March 13, 2014... Released by the Jaguars on October 20, 2015... Signed with the Chicago Bears on October 22, 2015... Waived by the Bears on December 15, 2015... Signed with the Washington Redskins on February 3, 2016.

PRO

Joined the Redskins in the 2016 offseason having previously appeared in 98 career regular season games with 46 starts across the 2009-15 seasons... Enters 2016 having previously been credited by STATS, LLC with 164 tackles (107 solo), 12.5 sacks, seven passes defensed and five fumble recoveries... Started all 16 regular season games on Pittsburgh's AFC title-winning team in 2010, earning a berth in Super Bowl XLV.

YEAR-BY-YEAR

2016 (REDSKINS)

Made two tackles (one solo) in his Redskins debut vs. PIT (9/12)... Recorded a solo tackle vs. DAL (9/18) in his 100th career regular season game... Added two assisted tackles in a win at NYG (9/25)... Posted a solo tackle and his first career forced fumble in a win vs. CLE (10/2)... Made two tackles (one solo) including his first sack as a member of the Redskins in a win at BAL (10/9)... Added a tackle and a pass defensed in a win vs. PHI (10/16)... Tallied two tackles (one solo) at DET (10/23).

2015 (JAGUARS/BEARS)

Spent the offseason with the Jaguars and was placed on Reserve/Injured on Sept. 5... Passed physical and was released off of Reserve/Injured on Oct. 20... Joined the Bears prior to Week 7... Active but did not play vs. MIN (11/1)... Inactive at SD (11/9), at STL (11/15) and vs. DEN (11/22)... Made Bears debut vs. GB (11/26) and played vs. SF (12/6)... Inactive vs. WAS (12/13).

2014 (JAGUARS)

Played in all 16 games, contributing 24 tackles (17 solo, two for loss) and a sack... Also recovered a Nick Foles fumble in his Jaguars debut at PHI (9/7)... Recorded a sack of Titans quarterback Charlie Whitehurst at TEN (10/12)... Posted season highs with three tackles at IND (11/23), vs. HOU (12/7) and at HOU (12/28).

2013 (STEELERS)

Played in all 16 games with seven starts... Totaled 40 tackles (27 solo), 3.0 sacks, one pass defensed and one fumble recovery... Made six tackles vs. TEN (9/8)... Contributed four tackles at CIN (9/16)... Registered first sack of the season at NYJ (10/13) when he took down Geno Smith for a two-yard loss... Started at defensive end vs. DET (11/17) and sacked Matthew Stafford for a seven-yard loss... Started at defensive end vs. CIN (12/15) and posted his third sack of the season on an eight-yard takedown of Andy Dalton.

2012 (STEELERS)

Started at defensive end in all 16 games... Matched career high with three sacks and 40 tackles. Tied for the team lead with two fumble recoveries... Had a career-high two passes defensed at CIN (10/21)... Blocked a PAT vs. WAS (10/28)... Sacked Joe Flacco at BAL (12/2)... Had a career-high nine tackles, including a sack of Philip Rivers vs. SD (12/9).

2011 (STEELERS)

Played in all 16 regular season games, starting 14 at defensive end... Totaled 36 tackles, 1.5 sacks, 20 quarterback pressures and one pass defensed... Started the lone postseason contest and added two tackles and one quarterback pressure... Registered three tackles and one pressure at CIN (11/13)... Posted a season-high five tackles vs. CIN (12/4)... Tied season-high with five tackles at SF (12/19)... Started at defensive end and had two tackles and in AFC Wild Card game at DEN (1/8).

2010 (STEELERS)

Played in all 16 regular season games with nine starts... Totaled 20 tackles, three sacks, 18 guarterback pressures and two passes defensed... Started all three postseason contests, including Super Bowl XLV... Made his first career start at defensive end and the first of nine consecutive starts in place of injured Aaron Smith at NO (10/31), recording two tackles... Posted a six-yard sack on the Ravens' first drive of the game at BAL (12/5), his first of the season and second of his career... Recorded a seven-yard sack in the fourth quarter vs. CAR (12/23), his second sack of the season... Played in his first postseason contest in AFC Divisional Round vs. BAL (1/15), starting at defensive end and recording five tackles including his first postseason sack ... Started at defensive end and notched four tackles in AFC Championship vs. NYJ (1/23)... Saw significant action but did not start in Super Bowl XLV vs. GB (2/6) as the Steelers opened the game in nickel. Recorded a four-yard sack of Aaron Rodgers.

2009 (STEELERS)

Played in all 16 games as a reserve defensive end and saw action on special teams as a rookie... Totaled seven tackles, including one sack, and added one fumble recovery... Made his NFL debut vs. TEN (9/10)... Made his first career tackle vs. CIN (11/15)... Registered a season-high three tackles (two solo) vs. OAK (12/6)... Posted the first sack of his career and recovered a fumble vs. BAL (12/27).

90 ZIGGY HOOD

COLLEGE

Played collegiately at Missouri, where he started 35 (including the final 31) of the 50 games in which he played... Finished career with 170 tackles (98 solos), 15.5 sacks, 22.5 tackles for loss and 22 guarterback pressures. Also forced five fumbles and had three fumble recoveries... Was named team captain en route to a first-team All-Big 12 selection in 2008. Eamed Mizzou Defensive Lineman of the Year honors after starting all 14 games and posting a career-high 62 tackles (31 solo) while finishing second on the team with five sacks... Was an honorable mention All-Big 12 selection in 2007 after totaling 49 tackles, 5.0 sacks, eight tackles for loss and forcing three fumbles... Played in 10 games as a sophomore in 2006, making seven starts after missing action due to a broken foot... Saw action in all 12 games in 2005 and totaled 23 tackles, including 1.5 sacks and 2.5 tackles for loss.

PERSONAL

Attended Palo Duro H.S. in Amarillo, Texas, where he was named 3-4A Defensive Player of the Year after making 93 tackles, including 13.0 sacks, and scoring three defensive touchdowns as a senior... Earned All-District honors his junior and senior seasons... As a junior, made 76 tackles, including 5.0 sacks and returned an interception for a touchdown... Also threw the shot put and discus for the school's track team... Majored in biology... Son of Mary Payne and Charles Hood... Legal first name is Evander. Received the nickname "Ziggy" from his grandmother when he was a child... Born Feb. 16, 1987.

YEAR-BY-YEAR STATS

DEFENSE

UEFER	15E								
Year	Team	G	GS	Tack	Solo	Sack	PD	FF	FR
2009	Pit	16	0	8	5	1	2	0	1
2010	Pit	16	9	20	15	З	1	0	Ο
2011	Pit	16	14	31	19	1.5	1	0	Ο
2012	Pit	16	16	42	25	З	З	0	2
2013	Pit	16	7	39	26	З	0	0	1
2014	Jax	16	0	24	17	1	0	0	1
2015	Chi	2	0	Ο	0	Ο	0	0	0
2016	Was	7	5	11	5	1	1	1	0
Career		105	51	175	112	13.5	8	1	5

*Tackle stats according to STATS, LLC

POSTSEASON

	-								
Year Team	G	GS	Tack	Solo	Sack	PD	FF	FR	
2010 Pit	З	2	10	8	2	0	0	0	
2011 Pit	1	1	4	4	0	0	0	0	
Career	4	3	14	12	2	0	0	0	

CAREER HIGHS

SINGLE-GAME

Total Tackles:	8, last vs. San Diego (12/9/12)
Solo Tackles:	5, twice, last vs. San Diego (12/9/12)
Sacks:	1, many times, last at Baltimore (10/9/16)
Forced Fumbles:	1, vs. Cleveland (10/2/16)
Fumbles Recovered:	1, five times, last at Philadelphia (9/7/14)





DOB: Oct. 1, 1990 // Clear Lake H.S. (Houston, Texas)

MILESTONES

NFL debut: 9/20/15 (vs. STL)... Redskins debut: 9/20/15 (vs. STL)... First FG: 9/20/15 (vs. STL, 46 yards).

TRANSACTIONS

Originally selected by the Buffalo Bills in the sixth round (177th overall) of the 2013 NFL Draft... Waived by the Bills on August 25, 2014... Signed to the New Orleans Saints' practice squad on December 17, 2014... Waived by the Saints on September 5, 2015... Signed with the Washington Redskins on September 14, 2015.

YEAR-BY-YEAR

2016 (REDSKINS)

Named the NFC's Special Teams Player of the Month for September after opening the season 11-for-11 on field goal attempts, becoming the first Redskins kicker to earn the honor. His 11 field goals were the most through three games in team history... Converted 3-of-3 field goal attempts and his lone PAT vs. PIT (9/12)... Added another 3-for-3 performance on field goals vs. DAL (9/18)... Tied a team record by converting a career-high five field goals on five attempts in a win at NYG (9/25), earning his first career NFC Special Teams Player of the Week honor... Made a 49-yard field goal and four PATs in a win vs. CLE (10/2). Extended career-long streak of consecutive regular season field goals to 16, dating back to 2015... Had his streak of consecutive field goal attempts end at 16 in a win at BAL (10/9) when his 56-yard attempt into 30 mph wind gusts fell short... Went 2-for-2 on field goal attempts including a 50-yarder in a win vs. PHI (10/16)... Went 1-for-2 on field goals at DET (10/23).

2015 (SAINTS/REDSKINS)

Completed first season 25-of-28 on field goal attempts for Washington. His 89.3 field goal percentage in 2015 marked the third-best single-season percentage in Redskins history... Spent the offseason with the Saints before being waived during final cuts... Signed with the Redskins in Week 2... Made NFL debut in win vs. STL (9/20), converting a 46-yard field goal and three PATs... Went 2-for-2 on field goal attempts at NYG (9/24)... Made a career-high three field goals in a 3-for-3 performance vs. PHI (10/4), also converting on two PATs... Went 2-for-3 on field goals at ATL (10/11), including a then-career-long 52-yarder with no time remaining to force overtime. Became the first Redskins kicker to force overtime with a game-tying field goal in the final minute of regulation since John Hall vs. the New York Giants on Sept. 21, 2003... Recorded a career-long 54-yard field goal at NYJ (10/18), the longest Redskins field goal since Graham Gano's team-record 59-yard field goal on Nov. 6, 2011. Became the first Redskins kicker to record a field goal of 50 yards or more in consecutive games since John Hall in Weeks 5-6 of the 2003 season... Converted a 35-yard field goal and also kicked the NFL's first successful onside kick of the season in the largest comeback win (24 points) in team history vs. TB (10/25)... Hit a 23-yard field goal at NE (11/8)... Converted a career-high four field goals on four attempts against his former team vs. NO (11/15), pushing his career-best streak of consecutive made field goals to 10... Was 2-for-2 on PATs at CAR (11/22)... Went 2-for-3 on field goals and 2-for-2 on PATs in a win vs. NYG (11/29)... Converted three-of-four field goal attempts vs. DAL (12/7)... Converted his only field goal attempt — a 47-yarder into the wind at Solider Field — early in the fourth quarter in a three-point win at CHI (12/13)... Went 5-for-5 on PATs in a win vs. BUF (12/20)... Converted a 28-yard field goal and went 4-for-5 on PATs in a division-clinching win at PHI (12/26). Exceeded the 100-point mark for the season during the game, posting the 25th 100-point season in team history... Converted two field goal attempts in regular season finale at DAL (1/3)... Hit a 25-yard field goal in NFC Wild Card Round vs. GB (1/10).

2014 (BILLS/SAINTS)

Signed to the Saints' practice squad on Dec. 17 after spending the offseason with the Bills.

2013 (BILLS)

Inactive for each of the first five games with a groin injury before being placed on Injured Reserve on Oct. 7.

COLLEGE

Played collegiately at Florida State, setting a new NCAA career scoring record for kickers (466 points) during a storied four-year career... Also established new NCAA, ACC and Florida State records with 88 career field goals... His 88th career field goal in the Orange Bowl over Northern Illinois pushed him past Georgia's Billy Bennett (87, 2000-03)... Kicked at least one field goal in 46 career games to set the all-time NCAA record... AP All-American (Second Team) as a senior when he posted 140 points to set a new conference all-time single season scoring mark, as he made 25-of-30 field goal attempts... As a junior in 2011, converted 22-of-27 field goal attempts and was a first-team All-ACC selection.

PERSONAL

Attended Clear Lake H.S. in Houston, where he was a twotime Texas 5A all-state selection and USA Today first-team All-American as a senior... Participated in the Under Armour All-America game... Also started in the secondary for Clear Lake... Boasted better than a 4.0 weighted GPA... Son of Jim and Karen Hopkins... Born Oct. 1, 1990.

COMMUNITY

Immediately made his presence felt in the D.C. area upon his arrival in September 2015... Spoke to the male population about life goals during Males Make a Difference Day at Capital Heights Elementary School... Played in a flag football tournament with 120 middle school students at the team's indoor training facility... Served as a celebrity waiter to raise money for Ryan Kerrigan's Blitz for the Better foundation... Welcomed 1,100 children into the Redskins locker room at FedExField to meet Santa and take home toys for Christmas at Skins Santa Shoppe... Distributed hats and coats as part of the Share the Warmth event presented by Macy's.

3 DUSTIN HOPKINS

YEAR-BY-YEAR STATS

KICKI	NG							
Year	Team	G	FG	Pct.	Lg	PAT	Pct.	Pts.
2015	Was	15	25/28	89.3	54	39/40	97.5	114
2016	Was	7	16/18	88.9	50	15/16	93.8	63
Career		22	41/46	89.1	54	54/56	96.4	177
KICKC	IFFS							
Year	Team	KD	ТВ	Pct	Y	ds Av	g	
2015	Was	76	52	68.4	48	891 64	.4	
2016	Was	38	30	78.9	24	62 64	.8	
Career		114	82	71.9	73	53 64	.5	
ΔΠΠΙ	ΓΙΠΝΔΙ							

ADDITIONAL Game-Winning FGs: 1 (9/25/16 at NYG) Career-Best Streak: 16* (Wk. 14 2015-Wk. 4 2016) *Regular season only

POSTSEASON

2015: 1-of-1 on FG, 1-for-2 on PAT

DUKE IHENACHO

6-1 // 208 4th NFL Season // San Jose State

DOB: June 16, 1989 // Serra H.S. (Gardena, Calif.)

MILESTONES

NFL debut: 9/30/12 (vs. DAK)... First NFL start: 9/5/13 (vs. BAL)... Redskins debut: 9/7/14 (at HOU)... First FF: 10/13/13 (vs. JAX, Justin Forsett)... First FR: 10/6/13 (at DAL, Dez Bryant)... First Super Bowl start: 2/2/14 (Super Bowl XLVIII vs. Seattle)

TRANSACTIONS

Originally signed by the Denver Broncos as a college free agent on May 3, 2012... Waived by the Broncos on August 31, 2013... Signed to the Broncos' practice squad on September 1, 2012... Signed to the Broncos' active roster on September 29, 2012... Waived by the Broncos on October 11, 2012... Signed to the Broncos' practice squad on October 13, 2012... Signed to the Broncos' active roster on October 30, 2012... Waived by the Broncos on November 13, 2012... Signed to the Broncos on November 13, 2012... Signed futures contract with the Broncos on January 15, 2013... Resigned with the Broncos on April 21, 2014... Waived by the Broncos on August 30, 2014... Claimed off waivers by the Washington Redskins on August 31, 2014... Re-signed with the Redskins as an exclusive rights free agent on March 4, 2015... Re-signed with the Redskins on March 9, 2016.

PRO

Joined the Redskins via waiver claim after final cuts prior to the 2014 season... Spent the first two years of his career with the Denver Broncos, appearing in 17 regular season games with 14 starts and amassing 72 tackles (55 solo), six passes defensed, three forced fumbles and two fumbles recovered in his time there... Started all three postseason games for the Broncos following the 2013 season, including a start in Super Bowl XLVIII.

YEAR-BY-YEAR

2016 (REDSKINS)

Inactive vs. PIT (9/12)... Contributed on special teams vs. DAL (9/18)... Recorded three solo tackles in a win at NYG (9/25)... Added two solo tackles in a win vs. CLE (10/2)... Tied for team lead with nine tackles (eight solo) and a pass defensed in a win at BAL (10/9)... Tallied four tackles (three solo) in a win vs. PHI (10/16)... Posted a solo tackle at DET (10/23).

2015 (REDSKINS)

Made three tackles (one solo) vs. MIA (9/13) before leaving the game with a wrist injury... Placed on Reserve/Injured list on Sept. 15.

2014 (REDSKINS)

Claimed by the Redskins on waivers following final cuts... Played on special teams in Redskins debut at HOU (9/7)... Contributed an assisted tackle vs. JAX (9/14)... Played on special teams at PHI (9/21) before exiting the game with a foot injury.

2013 (BRONCOS)

Started 14 of the 15 regular season games in which he played, ranking third on the team and second among defensive backs with 72 tackles. while adding six passes defensed... Tied for the team lead with three forced fumbles

and recovered a team-best two fumbles... Started all three postseason games and finished with 15 tackles... Made his first career start and led the team with 12 tackles (11 solo), including one for a loss and added his first three career pass breakups vs. BAL (9/5)... Recovered his first career fumble and broke up a pair of passes at DAL (10/6)... Ranked second on the team with five tackles in Denver's AFC Championship Game vs. NE (1/19).

2012 (BRONCOS)

Spent four weeks on the Broncos' active roster as a rookie, seeing action in two games and recording one special teams tackle... Saw action vs. OAK (9/30) and at CIN (11/4)... Spent the remainder of the 2012 campaign on the club's practice squad.

COLLEGE

Played collegiately at San Jose State from 2007-11, totaling 268 tackles (142 solo), seven interceptions, 23 passes defensed, three forced fumbles and four fumble recoveries in his 47 games... Scored three defensive touchdowns, two off interceptions and one resulting from a fumble recovery... Became the first Spartan to earn first-team All-Western Athletic Conference honors three times... Recorded 73 tackles his senior year to rank third on the team... Named to the preseason Jim Thorpe Award Watch List in 2009 and went on to return an interception for a touchdown in back-to-back games as one of only two players in the country to accomplish that feat... Tallied the Spartans' only blocked punt as a freshman as the youngest player on the squad.

PERSONAL

Attended Serra H.S. in Gardena, Calif., where he played just two seasons of prep football... Made 73 tackles on defense along with 17 receptions for 335 yards (19.7 avg.) and a touchdown on offense as a senior... Majored in business marketing at San Jose State... Participated in the Draft Day Party at FedExField and the inaugural Redskins Golf Classic in 2015... In 2014, distributed winter coats and Redskins knit hats and scarves to over 300 children from the Maryland, D.C. and Virginia areas at the team's annual Covered for the Holidays event. Also welcomed and distributed toys for 1,100 children at the team's annual Skins Santa Shoppe... His older brother, Carl, played at San Jose State from 2006-10, and appeared in three games for the Oakland Raiders in 2012... Majored in communications at San Jose State... Last name is pronounced "EE-ah-NAH-cho"... Born June 16, 1989, in Torrance. Calif.

29 DUKE IHENACHO

YEAR-BY-YEAR STATS

DEFENSE

Year	Team	G	GS	Tack	Solo	Sack	INT	PD	
2012	Den	2	0	Ο	0	Ο	0	0	
2013	Den	15	14	72	55	Ο	0	6	
2014	Was	З	0	1	Ο	Ο	Ο	Ο	
2015	Was	1	1	З	1	Ο	0	0	
2016	Was	6	2	18	16	Ο	0	1	
Career		27	17	94	72	0	0	7	

*Tackle stats according to STATS, LLC

ADDITIONAL

FF-FR: 3-2 in 2013

POSTSEASON

Year	Team	G	GS	Tack	Solo	Sack	INT	PD	
2012	SF	З	З	15	10	Ο	0	0	
Career		3	3	15	10	0	0	0	

CAREER HIGHS

SINGLE-GAME

Total Tackles:	12, vs. Bal
Solo Tackles:	11, vs. Balt
Passes Defensed:	2, at Dalla
Forced Fumbles:	1, three tir
Fumble Recoveries:	1, twice, la

altimore (9/5/13) Itimore (9/5/13) as (10/6/13) mes, last at NE (11/24/13) ast at Indianapolis (10/20/13)



MATT IDANNIDIS

6-3 // 308 Rookie // Temple

DOB: Jan. 11, 1994 // Hunterdon Central Regional H.S. (Flemington, N.J.)

NFL debut: 9/25/16 (at NYG)

TRANSACTIONS

MILESTONES

Originally selected by the Washington Redskins in the fifth round (152nd overall) of the 2016 NFL Draft... Waived on September 3, 2016... Signed to the Redskins' practice squad on September 4, 2016... Signed to the Redskins' active roster on September 19, 2016.

YEAR-BY-YEAR

2016 (REDSKINS)

Waived during final cuts but signed to the practice squad a day later... Promoted to the Redskins' active roster in Week 3... Made NFL debut in his home state of New Jersey, appearing on special teams in a win at NYG (9/25)... Played on defense and special teams in a win vs. CLE (10/2)... Added two tackles (one solo) in a win at BAL (10/9)... Posted a solo tackle in a win vs. PHI (10/16)... Made a solo tackle at DET (10/23).

COLLEGE

Played collegiately at Temple from 2012-15, appearing in 43 career games for the Owls... Posted 118 career tackles (77 solo, 30.0 for loss), 10.0 sacks, eight pass breakups and a forced fumble... Two-time team captain... Started every game in 2015, earning first-team All-AAC honors and being named a third-team All-American by Phil Steele... Led all Temple defensive linemen with 47 tackles and led the entire defense with 11.0 tackles for loss. Named second-team All-AAC... Changed his number from No. 95 to No. 9 in keeping with school tradition that dictates single-digit numbers be given to the toughest players on the team... Played in every game as a sphomore in 2013, tying for the Owls lead with 3.0 sacks and finishing as the defensive line's leading tackler (26)... Played in six games as a true freshman in 2012.

PERSONAL

Attended Hunterdon Central Regional H.S. in Flemington, N.J., where he was a team captain and three-year letterwinner... Was a 2011 Newark Star-Ledger second-team all-state selection, a first-team all-state Group 4 honoree, and all-West Jersey honoree... Helped the Red Devils to three consecutive Mid-State 39 Delaware Division Conference championships from 2009-11... As a senior, posted 101 tackles (65 solo, 14 for loss), 8.0 sacks, three fumble recoveries, a blocked punt and a touchdown... Majored in communication studies... Son of Betsy Ioannidis. Has two brothers, Andrew and Kevin... Last name pronounced "eye-an-NYE-dis"... Born Jan. 11, 1994 in Marlton, N.J.

YEAR-BY-YEAR STATS

DEFENSE											
Year	Team	G	GS	Tack	Solo	Sack	PD	FF	FR		
2016	Was	5	Ο	4	2	D	D	D	0		
Career		5	0	4	2	0	0	0	0		

*Tackle stats according to STATS, LLC



R 5-10 // 175 9th NFL Season // California

DOB: December 1, 1986 // Long Beach (Calif.) Polytechnic H.S.

MILESTONES

Three-time Pro Bowler (2009, 2010, 2013 seasons) The Sporting News All-Pro First Team (2009) Associated Press All-Pro Second Team (2009) NFL Top 100 Players >> No. 29 in 2010, 71 in 2011, 63 in 2013, 50 in 2014

MILESTONES

NFL debut: 9/7/08 (vs. STL)... First NFL start: 9/7/08 (vs. STL)... Redskins debut: 9/7/14 (at HOU)... 100th NFL game: 12/14/14 (at NYG)... First reception: 9/7/08 (vs. STL, 47 yards from Donovan McNabb)... First receiving TD: 9/28/08 (at CHI, 22 yards from Donovan McNabb)... First multi-receiving TD game: 10/13/13 (at TB, 2)... First 100-yard receiving game: 19/7/08 (vs. STL, 106 yards)... First 150-yard receiving game: 12/13/09 (at NYG, 178 yards)... First 200-yard receiving game: 12/13/09 (at NYG, 178 yards)... First 200-yard receiving game: 12/12/10 (at DAL, 210 yards)... First rushing attempt: 9/21/08 (vs. PIT, one yard)... First PR TD: 10/5/08 (68 yards)... First KR: 9/21/08 (vs. PIT, 12 yards)

TRANSACTIONS

Originally selected by the Philadelphia Eagles in the second round (49th overall) of the 2008 NFL Draft... Designated Eagles' franchise player on March 1, 2012... Re-signed with the Eagles on March 14, 2012... Released by the Eagles on March 28, 2014... Signed with the Washington Redskins on April 2, 2014.

PRO

One of the league's most explosive playmakers... Three-time Pro Bowler in 2009, 2010 and 2013 who became the first player in NFL history to earn a Pro Bowl berth at two positions in 2009... In his first season in Washington in 2014, averaged 20.9 yards per reception on 56 catches, becoming the first member of the Redskins to finish a season as the NFL leader in yards per reception since Henry Ellard in 1996... Joined the Redskins as a free agent in the 2014 offseason after having previously appeared in 87 regular season games with 86 starts... In his first six seasons with Philadephia, amassed 356 receptions for 6,117 yards (17.2 avg.) with 32 receiving touchdowns and 57 rushing attempts for 373 yards (6.5 avg.) and three rushing touchdowns. Also returned 131 punts for 1,294 yards (9.9 avg.) with four touchdowns and added 29 yards on four kick returns in that span... Became one of only two players in NFL history to have recorded a rushing touchdown, receiving touchdown and punt return touchdown in each of his first three seasons, joining Dick Todd, who accomplished the feat with the Redskins from 1939-41.

YEAR-BY-YEAR

2016 (REDSKINS)

Recorded six receptions for a team-high 102 yards vs. PIT (9/12), his eighth 100-yard game as a member of the Redskins... Gained 40 yards on three receptions vs. DAL (9/18)... Led the Redskins with 96 receiving yards on a teamhigh-tying five receptions with one touchdown in a win at NYG (9/25). Scored on a 44-yard reception. On the play, surpassed 8,000 career receiving yards in regular season play, becoming the ninth active player to reach the mark, joining Andre Johnson, Steve Smith Sr., Larry Fitzgerald, Anquan Boldin, Brandon Marshall, Jason Witten, Antonio Gates and Vincent Jackson... Caught one pass for five yards but drew two pass interference penalties covering 71 yards in a win vs. CLE (10/2)... Gained 35 yards on three receptions in a win at BAL (10/9)... Caught four passes for 55 yards in a win vs. PHI (10/16)... Gained 35 yards on five receptions at DET (10/23).

2015 (REDSKINS)

Started all nine regular season games in which he played and one postseason game. Recorded 30 regular season receptions for 528 yards with four receiving touchdowns despite missing the majority of the first eight weeks of the season... Made 100th career start in season opener vs. MIA (9/13) but exited game early with a hamstring injury... Inactive in Weeks 2-7... Returned in Week 9 at NE (11/8), catching three passes for 15 yards... Caught two passes for 44 yards vs. NO (11/15)... Gained 87 yards on five receptions including a 56-yard touchdown at CAR (11/22)... Caught two receptions for 66 yards including a 63-yard touchdown in a win vs. NYG (11/29). Moved past Joey Galloway (22) into sole possession of fifth-most total touchdowns of 50 yards or more since the 1970 merger. Also tied Lance Alworth for fourth-most total touchdowns of 60 yards or more all-time... Gained 80 yards on six receptions vs. DAL (12/7), including a 28-yard touchdown in the final minute... Gained 43 yards on two receptions in a win at CHI (12/13)... Gained a season-high 153 receiving yards on six receptions including a 77-yard touchdown in a win vs. BUF (12/20). The touchdown was his 20th career total touchdown of 60 yards or longer, tying Pro Football Hall of Famer Bobby Mitchell for thirdmost in NFL history... Caught four passes for 40 yards in a division-clinching win at PHI (12/26)... Active but did not play at DAL (1/3)... Caught two passes for 17 yards in NFC Wild Card Round vs. GB (1/10).

2014 (REDSKINS)

Played in 15 games with 13 starts, leading the Redskins with 1,169 receiving yards on 56 receptions and a team-high six receiving touchdowns... Led NFL with 20.9 yards per catch, becoming the fourth player in team history to accomplish the feat (Henry Ellard in 1996, Jim Podoley in 1957 and Hugh Taylor in 1950)... Posted the ninth season in team history with at least 20.0 yards per reception, joining Hugh Taylor (1950, 1952, 1953), Charlie Brown (1982), Bill Anderson (1959), Bobby Mitchell (1963), Jim Podoley (1957) and Clint Didier (1986)... Became the fifth member of the Redskins to post 1.000 receiving vards in his first season in Washington (Bobby Mitchell in 1962, Henry Ellard in 1994, Laveranues Coles in 2003 and Santana Moss in 2005)... Became the first player in team history to post 1,100 receiving yards on fewer than 60 receptions and was the first NFL player to accomplish the feat since Vincent Jackson in 2011... Started in his Redskins debut at HOU (9/7), catching eight passes for 62 yards (7.8 avg.)... Started and caught one pass for 19 yards vs. JAX (9/14) before exiting with an injury... Started in his return to PHI (9/21) and posted a then-season-high 117 receiving yards on four receptions including an 81-yard bomb for a touchdown. The 100-yard receiving game was the 21st of his career and his first with the Redskins. Combined with Pierre Garçon to become the first two Redskins receivers to accumulate 100 receiving yards in the same game for the first time since Laveranues Coles (180) and Rod Gardner

(118) accomplished the feat at Atlanta on Sept. 13, 2003... Caught one pass for nine yards vs. NYG (9/25)... Posted a season-high 157 receiving yards on five receptions with a 60-yard touchdown vs. SEA (10/6)... Started and caught three passes for 115 yards including a 64-yard touchdown at ARI (10/12). Was his 20th career total touchdown of 50 yards or more, passing teammate Santana Moss for sole possession of the 10th-most total touchdowns of 50-plus yards in the NFL since the 1970 merger, joining Jerry Rice, Randy Moss, Terrell Owens, Steve Smith, Joey Galloway, Ken Burrough, Devin Hester, Mel Gray and Stanley Morgan as the only players to score 20 total touchdowns of 50 yards or more since the merger. Became the first member of the Redskins to record three 50-plus-yard total touchdowns in a season since Santana Moss in 2008... Started vs. TEN (10/19), catching three passes for 49 yards (16.3 avg.) and drawing a fourth quarter pass interference call to set up Kai Forbath's game-winning 22-yard field goal... Caught six passes for a game-high 136 yards in an overtime win vs. DAL (10/27)... Started and recorded a game-high 120 receiving yards on four receptions and caught one receiving touchdown at MIN (11/2). Became the first member of the Redskins to record five 100-yard receiving games in the first nine games of a season since Pro Football Hall of Famer Bobby Mitchell in 1962. Recorded four 100-yard games in a five-game span for the first time in his career... Started and caught four passes for 35 yards and added a two-yard rush vs. TB (11/16)... Caught two passes for 39 yards at SF (11/23)... Started and recorded 84 yards and a touchdown on five receptions (16.8 avg.) at IND (11/30)... Inactive vs. STL [12/7]... Started and caught three passes for 15 yards and added a nine-yard rush at NYG (12/14)... Recorded four receptions for 126 yards (31.5 avg.) in a win vs. his former team vs. PHI (12/20). Broke 1,000 yards on the season, becoming the fifth member of the Redskins to post 1,000 receiving yards in his first season in Washington (Bobby Mitchell in 1962, Henry Ellard in 1994, Laveranues Coles in 2003 and Santana Moss in 2005). Registered his sixth 100-yard receiving game, the fourth time a Redskins receiver has done so since 1960 (Bobby Mitchell, 7 in 1962 and 6 in 1963; Art Monk, 6 in 1985)... Caught two passes for 86 yards with a touchdown in a start vs. DAL (12/28) and became the first player in team history to post 1,100 receiving yards on fewer than 60 receptions in a single season. Scored on a 69-yard touchdown reception from Robert Griffin III, his fourth of the season of 50 yards or more, the most by a member since Santana Moss in 2005.

2013 (EAGLES)

Earned Pro Bowl honors for the third time in his career after logging career highs in receptions (82), yards (1,332), touchdowns (9) and 100-yard games (five). Played in all 16 games, starting all 16 for the first time in his career... Ranked ninth in the NFL in both yardage and yards per catch (16.2)... Marked his third 1,000-yard season... His 82 catches were fourth-most in team history... Grabbed seven passes for 104 yards, including a 25-yard TD pass from Vick at WAS (9/9)... Snagged nine passes vs. SD (9/15) for 193 yards and a touchdown, tying Tommy McDonald (five) for the most 150+ yard receiving games in team history... Earned NFC Offensive Player of the Week honors with a seven-catch, 132-yard and one-touchdown performance at NYG (10/6)... Posted a career-high two TD receptions at TB (10/13), both from Nick Foles... Led team with 150 yards on five catches at OAK (11/3), including a 46-yard touchdown from Foles and a 59-yard grab to set up another touchdown... Grabbed a 55yard touchdown pass from Foles at GB (11/10) after the ball deflected off the hands of two Packers defensive backs... Recorded a 19-yard touchdown reception from Foles vs. DET (12/8)... Recorded a career-high 10 catches for 195 yards and a touchdown at MIN (12/15).

2012 (EAGLES)

Played in 11 games, starting all 11... Caught 45 passes for 700 yards with two touchdowns... Recorded seven receptions for 114 yards, including a 49-yarder vs. BAL (9/16)... Hauled in six passes for 99 yds. vs. NYG (9/30), including a 19-yard touchdown... Snared a 77-yard touchdown pass from Michael Vick at NO (11/5) as part of a 100-yard night.

2011 (EAGLES)

Played in 15 games, starting all 15... Led the Eagles with 961 receiving yards and teamed with Jeremy Maclin and Brent Celek to become the first trio of Eagles to each post 800+ yards in team history... Posted 102 receiving yards on six catches at STL (9/11), including a six-yard touchdown from Vick... Racked up a season-high 171 yards on six catches vs. SF (10/2), including grabs of 61 and 45 yards from Vick... At NYG (11/20), set up a FG with a 32-yard catch from Vince Young, set up a touchdown with a 51-yard punt return, and set up the game-winning touchdown with a 10-yard catch and run from Young on 3rd-and-4... Hauled in a 34-yard touchdown from Michael Vick vs. WAS (1/1) was his longest of the season, as he totaled four catches for 86 yards in the game.

2010 (EAGLES)

Started all 14 games in which he appeared... Led the Eagles with 1,056 receiving yards and led the NFL with a 22.5 yards per catch average... Grabbed a 45-yard touchdown pass from Vick at DET (9/19) as part of a 135-yard receiving day. Also caught a 53-yard bomb from Vick to set up another touchdown... Racked up 153 receiving yards (five catches) at JAX (9/26), including a 61-yard catch and run for a touchdown from Vick... Scored on a 31-yard rush and a 34-yard reception in the first quarter vs. ATL (10/17). Became the first WR to post a rushing and receiving touchdown in each of his first three NFL seasons since Jerry Rice (1985-87)... Piled up 109 receiving yards (seven catches) vs. IND (11/7), including a nine-yard touchdown and a 58-yard grab from Vick... Snagged an 88-yard touchdown from Vick on first play at WAS (11/15), the longest opening play from scrimmage in team history... Broke a fourth quarter tie in consecutive games at DAL (12/12) and at NYG (12/19).

2009 (EAGLES)

Played in 15 games, starting all 15... Averaged 52.8 yards per score in 2009, the highest in NFL history among players with at least 10 touchdowns in a season, breaking a record set by Chicago's Harlon Hill (50.6 in 1956)... Led the NFL with a 15.2 punt return average, the fourth-highest single-season average in team history. Also returned two punts for touchdowns, tying Brian Westbrook for the most by an Eagle in a season... His 18.6 yards per catch average finished second in the NFL among players with 30+ receptions... Posted a then-career high in receiving yards (1,156), fourth-most in the NFC... His nine touchdowns and 1,156 receiving yards were the highest totals by an Eagle since Terrell Owens' 14 touchdowns and 1,200 yards in 2004... Garnered five NFC honors in the reqular season: NFC Special Teams Player of the Week at CAR (9/13) and at NYG (12/13), NFC Offensive Player of the Week at WAS (10/26) and NFC Special Teams Player of the Month in September and December... Had five 100-yard games in 2009... Garnered NFC Special Teams Player of the Month honors in December with a 14.4-yard punt return average and a 72-yard punt return for a touchdown at NYG (12/13)... Notched NFC Special Teams Player of the Month honors in Sept. with a 22.2 punt return average and an 85-yard punt return for a touchdown vs. CAR (9/13)... Earned NFC Special Teams Player of the Week honors at NYG (12/13) when he had a 72-yard punt return for a touchdown, his second of the season and the third of his career to set a new team record. Also had a 60-yard touchdown reception and posted

a career-high 178 yards... Earned NFC Offensive Player of the Week honors at WAS (10/26) with a career-long 67-yard rushing touchdown on the game's opening drive. Also caught a 57-yard touchdown pass from Donovan McNabb, becoming the second player in team history to have a rushing and receiving touchdown of 50+ yards in the same game (Bosh Pritchard vs. WAS on 10/23/49)... Earned NFC Special Teams Player of the Week honors for his performance at CAR (9/13) when he broke an 85-yard punt return for a touchdown, the second of his career and the second-longest in team history (Vai Sikahema, 87 yards on 11/22/92 at NYG). His 106 punt return yards that day was the 3rd-highest total in franchise history behind Vai Sikahema (111) and Reno Mahe (108).

2008 (EAGLES)

Played in all 16 games, starting 15... Led the team and finished second among all NFL rookie receivers in receptions (62) and receiving yards (912) in 2008... Scored touchdowns via rushing, receiving and punt return in 2008, becoming the 12th player in Eagles history to achieve that feat and the first since RB Brian Westbrook in 2003... Started in his NFL debut vs. STL (9/7) and recorded six catches for 106 yards - the second-highest total in team history for a rookie... Eclipsed the 100-yard receiving mark in each of his first two games (9/7 vs. STL., 9/15 at DAL), making him only the second player in NFL history to start a career with two consecutive 100yard games (Eagles WR Don Looney, 1940)... Snagged his first-career touchdown, a 22-yarder from Donovan McNabb, to go along with five receptions for 71 yards at CHI (9/28)... Scored his first-career punt return touchdown on a 68vard return in the first guarter vs. WAS (10/5)... Scored his first-career rushing touchdown on a nine-yard direct snap vs. NYG (11/9)... Recorded a 21.8-yard average on five punt returns, including returns of 62 and 30 yards in a playoff win in the NFC Wild Card Round at MIN (1/4). His 109 punt return yards were the most ever in an Eagles postseason game and his 62-yard return was the second-longest in Eagles postseason history... Scored his first-career postseason touchdown on a 62-yard pass from Donovan McNabb in the NFC Championship game at ARI (1/18).

COLLEGE

Played collegiately at California from 2005-07, appearing in 36 games with 34 starts... Recorded 162 career receptions for 2,423 yards (15.0 avg.) with 22 receiving touchdowns and added 24 rushing attempts for 199 yards (8.3 avg.) and one rushing touchdown. Also returned 38 career punts for 633 yards (16.7 avg.) with six touchdowns... As a junior in 2007, caught 65 passes for 762 yards (11.7 avg) and six touchdowns en route to first-team AFCA All-American honors. Added All-Pac-10 Conference second-team honors as a receiver and punt returner... Captured the inaugural Randy Moss Award as the top return man in the nation and earned consensus All-American honors as a returner in 2006, leading the NCAA with an 18.2-yard average and school and league season-records with four touchdowns on 25 punt returns for a school-record 455 yards... Was named firstteam All-Pac 10 Conference as a receiver and punt returner after starting all 13 games at receiver, hauling in 59 passes for a career-high 1,060 yards (18.0 avg) and nine touchdowns... As a true freshman in 2005, started 10 of 11 games at receiver, finishing with 38 catches for 601 yards (15.8 avg) and seven touchdowns.

PERSONAL

Attended Long Beach (Calif.) Polytechnic H.S, where he received the 2004 Glenn Davis Award from the Los Angeles Times as Southern California's Player of the Year... Registered 60 receptions for 1,075 yards and scored 15 total touchdowns as a senior in leading his team to a CIF Southern Section championship. Also played emergency defensive back in section title game against Los Alamitos H.S. and recorded two interceptions, including one he returned 68 yards for a touchdown... Earned U.S. Army All-American Bowl Most Valuable Player honors in San Antonio after he caught seven passes for 141 yards and passed for a 45-yard touchdown... Created The DeSean Jackson Foundation for Pancreatic Cancer in honor of his father, Bill, who passed away from pancreatic cancer in 2009. The foundation raises money and awareness and also works to improve the quality of life for patients and their immediate family members... In his first season in Washington in 2014, he hosted 50 children from Horton's Kids youth organization for Shop with a Jock event, spoke to Dogwood Elementary students about the importance of preventing bullying and participated in teammate Robert Griffin III's Friday Night Lights camp for 300 boys and girls at Anacostia (D.C.) High School... In 2011, when then-13-year-old Nadin Khoury made a brave appearance on "The View" to tell his story of being beaten by six older students to a national TV audience, Jackson made it a point to visit him on set and lift his spirits. Jackson regularly speaks with Nadin and took him to the ESPYs as a special guest... Graced the cover of EA Sports NCAA Football 2009... In 2011, took part in a Nike and Foot Locker TV ad along with NBA stars Amar'e Stoudemire and Chris Bosh. Also appeared with Ray Lewis, Shawne Merriman and Tony Gonzalez on a Funny or Die web show entitled "Field of Dreams2: NFL Lockout with Taylor Lautner"... In 2010, was joined by Dwight Howard, Chris Johnson, Tyson Gay, Maurice Greene and Shaquille O'Neal in a relay race on an episode of ABC's "Shaq Vs."... Majored in social welfare... Is the founder and CEO of Jaccpot Records and has five artists in that record label company as of the 2014 offseason... Has four older brothers who all played football in college - Byron (San Jose St.), Derrick (Idaho St.), Travis (Utah St.) and Jay (Santa Monica Junior College). Also has an older sister, Adreea... Born Dec. 1.1986.

YEAR-BY-YEAR STATS

RECEI	VING							
Year 2008 2009 2010 2011 2012 2013 2014 2015 2016 Career	Team Phi Phi Phi Phi Phi Was Was Was	GP 16 15 14 15 11 16 15 9 7 7 118	GS 15 14 15 14 15 11 16 13 9 7 115	Rec 62 62 47 58 45 82 56 30 27 469	Yds 912 1156 1056 961 700 1332 1169 528 368 8182	Avg 14.7 18.6 22.5 16.6 15.6 16.2 20.9 17.6 13.6 17.4	Lg 60 71t 91t 62t 77t 61t 81t 77t 44t 91t	TD 2 9 6 4 2 9 6 4 1 43
RUSH	ING							
Year 2008 2009 2010 2011 2012 2013 2014 2015 2016 Career	Team Phi Phi Phi Phi Was Was Was	GP 16 15 14 15 11 16 15 9 7 118	GS 15 14 15 14 15 11 16 13 9 7 115	Att 17 11 16 7 3 3 4 0 0 61	Yds 96 137 104 41 -7 2 7 0 0 380	Avg 5.6 12.5 6.5 5.9 -2.3 0.7 1.8 0 0 6.2	Lg 21 67t 31t 18 5 8 9 0 0 0 67t	TD 1 1 1 0 0 0 0 3
PUNT	RETUR							
Year 2008 2009 2010 2011 2012 2013 2014 2015 Career	Team Phi Phi Phi Phi Phi Was Was	PR 50 29 17 14 1 2 134	Yds 440 441 231 114 -3 71 0 -5 1289	Avg 8.8 15.2 11.6 6.7 -3 5.1 0 -2.5 9.6	Lg 68t 65t 51 -3 32 0 2 85t	TD 1 2 1 0 0 0 0 4		
Garoor								
	RETURI	v						
KICK I Year 2008 2009 2011 2013 2015 Career	Team Phi Phi Phi Phi Was	V KR 1 1 1 1 1 5	Yds 12 0 7 10 8 37	Avg 12 0 7 10 8.0 7.4	Lg 12 7 10 8 12	TD 0 0 0 0 0 0		

Fumbles-Lost: 4-2 in 2008, 3-1 in 2009, 4-1 in 2010, 1-1 in 2011, 1-0 in 2012, 1-0 in 2013, 1-1 in 2015

POSTSEASON STATS

RECEIVING

Year 2008 2009 2010 2013 2015	Team Phi Phi Phi Phi Was	GP 3 1 1 1	GS 3 1 1 1	Rec 11 3 2 3 2	Yds 207 14 47 53 17	Avg 18.8 4.7 23.5 17.7 8.5	Lg 62t 28 40 14	TD 1 0 0	
2015 Career		7	7	2 21	338	16.1	62t	2	
Year	Team	PR	Yds	Avg	Lg	TD			
2008	Phi	7	122	17.4	62	0			
2009	Phi	2	9	4.5	8	Ο			
2010	Phi	1	14	14	14	Ο			
2013	Phi	1	29	29	29	Ο			
Career		11	174	15.8	62	0			

ADDITIONAL

Fumbles-Lost: 1-1 in 2008 Rushing: 1 rush for 2 yards (2.0 avg.) in 2008

CAREER HIGHS

SINGLE-GAME

Receptions:	1
Receiving Yards:	2
Long (Receiving):	g
Receiving TD:	2
Carries:	3
Rushing Yards:	E
Long (Rushing):	B
Rushing TD:	1
Punt Returns:	8
Punt Return Yards:	1
Long (Punt Return):	8
Punt Return TD:	1

10, at Minnesota (12/15/13) 210, at Dallas (12/12/10) 91t, at Dallas (12/12/10) 2, at Tampa Bay (10/13/13) 3, three times, last vs. IND (11/7/10) 67, at Washington (10/26/09) 67t, at Washington (10/26/09) 1, three times, last vs. Atlanta (10/17/10) 8, vs. St. Louis (9/7/08) 106, at Carolina (9/13/09) 85t, at Carolina (9/13/09) 1, four times, last at NY Giants (12/19/10)

RICKY JEAN FRANCOIS

6-3 // 313 8th NFL Season // LSU

DOB: Nov. 23, 1986 // Carol City H.S. (Miami Gardens, Fla.)

MILESTONES

NFL debut: 12/20/09 (at PHI)... Redskins debut: 9/13/15 (vs. MIA)... First NFL start: 10/9/11 (vs. TB)... First sack: 10/17/10 (vs. OAK, Jason Campbell)... First multi-sack game: 11/24/13 (at ARI, 2)... First FF: 10/17/10 (vs. OAK, Jason Campbell)... First FR: 9/28/14 (vs. TEN, Kendall Wright)... First postseason sack: 1/4/14 (vs. KC, Alex Smith)

TRANSACTIONS

Originally selected by the San Francisco 49ers in the seventh round (224th overall) of the 2009 NFL Draft... Signed with the Indianapolis Colts as an unresricted free agent on March 14, 2013... Released by the Colts on February 23, 2015... Signed with the Washington Redskins on February 27, 2015.

PRO

Leader and locker room presence who joined the Redskins as a free agent in the 2015 offseason... Enters 2016 having previously appeared in 93 career regular season games with 29 starts, compiling 120 tackles (73 solo), 10.5 sacks, 10 passes defensed, one forced fumble and one fumble recovery across the 2009-15 seasons... Brought track record of team success to Washington, having played for five consecutive division winners (2011-12 49ers, 2013-14 Colts, 2015 Redskins) in the last five years... Played in 11 postseason games with two starts from 2011-15, including an appearance in Super Bowl XLVII... Was drafted in San Francisco by current Redskins General Manager Scot McCloughan.

YEAR-BY-YEAR

2016 (REDSKINS)

Contributed on defense and special teams vs. PIT (9/12)... Amassed five tackles (one solo) and a half-sack vs. DAL (9/18)... Added two tackles (one solo) in a win at NYG (9/25)... Recorded a solo tackle in wins vs. CLE (10/2) and at BAL (10/9)... Tallied three tackles (two solo) including a sack on the Eagles' final possession in a win vs. PHI (10/16)... Played in his 100th career regular season game at DET (10/23).

2015 (REDSKINS)

Played in all 16 regular season games (with one start) and one postseason game in his debut season in Washington, adding 25 tackles (nine solo) and two sacks... Made Redskins debut vs. MIA (9/13)... Added a solo tackle in win vs. STL (9/20)... Notched four tackles (one solo) at NYG (9/24)... Contributed an assisted tackle vs. PHI (10/4)... Made two tackles (one solo, including one for loss) at ATL (10/11)... Posted two tackles (one solo) at NYJ (10/18)... Assisted on two tackles in the largest comeback win (24 points) in team history vs. TB (10/25)... Contributed four tackles (one solo) at NE (11/8)... Added two tackles (one solo) in a win vs. NO (11/15)... Recorded two assisted tackles at CAR (11/22)... Added two assisted tackles in a win vs. NYG (11/29)... Posted an assisted tackle and a pass defensed vs. DAL (12/7)... Played on defense and special teams in a win at CHI (12/13)... Recorded two tackles (one solo) including his first sack as a member of the Redskins in a win vs. BUF (12/20)... Recorded two solo tackles (both for loss) including a sack in a division-clinching win at PHI (12/26). Marked back-to-back contests with a full sack for the first time since Weeks 6-7 of the 2014

season... Started regular season finale at DAL (1/3)... Made a solo tackle in NFC Wild Card Round vs. GB (1/10).

2014 (COLTS)

Appeared in all 16 games, posting career highs in starts (13), tackles (28), tackles for loss (seven), passes defensed (four), sacks (3.0) and fumble recoveries (one)... Started at defensive tackle vs. PHI (9/15), tallying three tackles (one for loss) and one pass defensed... Started in a Week 4 victory vs. TEN (9/28) and finished the contest with one tackle and one fumble recovery, the first of his career... At HOU (10/9), started and collected five solo tackles, one pass defensed and tallied his first sack of the season when he brought down Texans quarterback Ryan Fitzpatrick in the second quarter... Compiled three tackles and a sack in a Week 7 start vs. CIN (10/19)... Recovered a blocked punt at PIT (10/26)... Notched two tackles and a sack in a Week 15 victory vs. HOU (12/14). Set a new single-season career-high with 3.0 sacks, surpassing his previous best of 2.5 sacks set in 2013... Compiled one tackle and half of a sack in the team's AFC Wild Card Playoff win against CIN (1/4)... In the team's AFC Divisional Playoff victory at DEN (1/11), finished with one tackle and was part of a defensive unit that held the Broncos to 288 net yards... Added two tackles in the AFC Championship Game at NE (1/18).

2013 (COLTS)

Started all 10 games in which he participated and finished the season with 19 tackles (13 solo), 2.5 sacks and two passes defensed... Started his first game in a Colts uniform in regular season opener vs. OAK (9/8). Contributed with four solo tackles in the victory... Notched three tackles and split a sack — his first as a member of the Colts — vs. DEN (10/20)... Posted with his first career multiple-sack game when he brought down Cardinals guarterback Carson Palmer vs. ARI (11/24). Also added five solo tackles and one pass defensed... Started his first career postseason game at defensive tackle during the team's Wild Card Playoff win vs. KC (1/4). Compiled three tackles and recorded his first career postseason sack when he brought down Chiefs guarterback Alex Smith in the third quarter... Started at defensive tackle in the Divisional Playoff at NE (1/11) and finished with two tackles (one for loss).

2012 (49ERS)

Played in all 16 games for the third consecutive season, making three starts and totaling a then-career-high in tackles (51, according to the coaching staff) while adding 2.0 sacks... Capped the regular season registering 21 tackles (13 solo) and 2.0 sacks in the final three games... Added five tackles (three solo) in three postseason games... Posted seven tackles (four solo) at MIN (9/23)... In his first start of the season, was part of defense that held NYJ (9/30) to 145 total yards on offense in 34-0 road win... Notched his second career sack at NE (12/16)... Registered a career-high 10 tackles (six solo) at SEA (12/23)... Notched his second sack of the season vs. ARI (12/30).... Competed in NFC Divisional Playoff game vs. GB (1/12) and the NFC Championship game at ATL (1/20)... Totaled two tackles in a Super Bowl XLVII loss vs. BAL (2/3).

2011 (49ERS)

Appeared in all 16 games for a second consecutive season, making two starts and totaling 32 tackles (14 solo) according to the coaching staff and two passes defensed... Made two tackles (one solo) and one pass defensed in two postseason

99 RICKY JEAN FRANCOIS

games... Made his first NFL career start vs. TB (10/9) and posted six tackles... Helped limit the Rams to just 31 yards rushing without allowing a rushing first down vs. STL (12/4). The game marked the first time the 49ers defense did not allow a rushing first down since Nov. 29, 2010 at ARI... Set a then-career-high with eight tackles and one pass defensed in the regular season finale at STL (1/1)... Posted two tackles (one solo) and a pass defensed in NFC Divisional Playoff game vs. NO (1/14).

2010 (49ERS)

Played in all 16 games and posted 23 tackles (13 solo) according to the coaching staff, one sack and a forced fumble... Recorded four tackles (three solo) at KC (9/26)... Registered his first career sack and forced fumble on quarterback Jason Campbell vs. OAK (10/17)... Saw extended action at GB (12/5) and tallied four tackles... Made four tackles (one solo) vs. ARI (1/2).

2009 (49ERS)

Appeared in three games late in his rookie season... Made his NFL debut at PHI (12/20) on special teams... Saw his first action on defense vs. DET (12/27).

COLLEGE

Played at LSU from 2005-08, appearing in 25 games with nine starts and posting 56 tackles, 5.5 sacks, three passes defensed, three fumble recoveries and a forced fumble during his career... As a junior in 2008, played in 11 games with six starts at defensive tackle, recording 20 tackles, 2.0 sacks, two passes defensed and a fumble recovery... As a sophomore in 2007, started two games and was named Defensive Most Outstanding Player in the BCS National Championship Game, registering six tackles, a half of a sack and a blocked field goal, in LSU's win over Ohio State... As a redshirt freshman in 2006, played in 12 games (one start) and tallied 27 tackles, 5.5 tackles for loss, 3.0 sacks, one pass defensed, one forced fumble, and one fumble recovery... Redshirted in 2005.

PERSONAL

Attended Carol City H.S. in Miami Gardens, Fla., where he was rated the No.1 defensive line prospect in Florida by Rivals.com... Named the Dade (Fla.) County Male Athlete of the Year in both 2004 and 2005, becoming the first two-time winner of the award in its 49-year history... Named to the prep All-America team by both Riddell and Tom Lemming... Member of the Orlando Sentinel Top 100 for Florida... As a senior, named first-team all-state with 93 tackles, 15.0 sacks, six forced fumbles, three fumble recoveries and three interceptions, while setting the Florida state record for sacks in a game (6.5).... Won state championships in the shot put and discus as both a junior and senior. Recorded the nation's third-best toss in the shot put with a throw of 65-5 in 2005... Majored in general studies with an emphasis in communication studies and sports studies.... Full name: Ricky Barkley Jean Francois... Son of Zora Jones... Last name pronounced "zhan fran-SWAH"... Born in Carol City, Fla on Nov. 23, 1986.

COMMUNITY

Assisted his family and fellow countrymen following the earthquake that left nearly one million people homeless in Haiti. He first worked to obtain donations, getting GMC to donate 50 brand new 2010 trucks... In October 2016, traveled to Haiti with Pierre Garçon on owner Dan Snyder's plane to deliver medical supplies to areas ravaged by Hurricane Matthew... Became a fan favorite during Training Camp in Richmond in 2015. On the final day of camp, provided all children in attendance with free shaved ice snow cones from Kona Ice... Participated in the inaugural WOW Wives Runway Show to benefit the Washington Redskins Charitable Foundation... Distributed hats and coats as part of the Share the Warmth event presented by Macy's.

YEAR-BY-YEAR STATS

DEFENSE												
Year	Team	G	GS	Tack	Solo	Sack	PD	FF	FR			
2009	SF	З	0	0	0	0	0	0	0			
2010	SF	16	0	11	9	1	0	1	D			
2011	SF	16	2	15	12	0	2	0	D			
2012	SF	16	З	22	12	2	0	0	0			
2013	Ind	10	10	19	13	2.5	2	0	0			
2014	Ind	16	13	28	18	З	4	0	1			
2015	Was	16	1	25	9	2	1	0	0			
2016	Was	7	1	12	6	1.5	0	0	0			
Career		100	30	132	79	12	10	1	1			

*Tackle stats according to STATS, LLC

POSTSEASON Year Team G GS Tack Solo Sack 2011 SF 2 0 0 0 0

Career		11	2	5	5	1.5	1	0	0	
2015	Was	1	0	1	1	Ο	0	0	Ο	
2014	Ind	З	0	0	0	0.5	0	Ο	D	
2013	Ind	2	2	З	З	1	0	Ο	D	
2012	SF	З	0	1	1	Ο	0	Ο	Ο	
2011	SF	2	U	U	U	U	1	U	U	

CAREER HIGHS

SINGLE-GAME

Total Tackles: Solo Tackles: Sacks: Passes Defensed: Forced Fumbles: Fumble Recoveries: 6, twice, last vs. Arizona (12/30/12) 5, at Arizona (11/24/13) 2, at Arizona (11/24/13) 1, several times, last vs. Dallas (12/7/15) 1, vs. Dakland (10/17/10) 1, vs. Tennessee (9/28/14)

PD

FF

FR

CULLEN JENKINS

6-13

6-2 // 305 13th NFL Season // Central Michigan

DOB: Jan. 20, 1981 // Belleville (Mich.) H.S.

MILESTONES

NFL debut: 9/13/04 (at CAR)... First NFL start: 9/26/04 (at IND)... Redskins debut: 9/18/16 (vs. DAL)... First full sack: 10/31/04 (at WAS, Mark Brunell)... First INT: 10/18/09 (vs. DET, Daunte Culpepper)... First FF: 12/5/04 (at PHI, Donovan McNabb)... First FR: 12/5/04 (at PHI, Donovan McNabb)... First Super Bowl appearance: 2/6/11 (vs. PIT, Super Bowl XLV)

TRANSACTIONS

Originally entered the NFL with the Green Bay Packers as a college free agent on May 2, 2003... Waived by the Packers on August 26, 2003... Re-signed with the Packers on January 16, 2004... Re-signed with the Packers on March 29, 2005... Re-signed with the Packers on February 26, 2007... Signed with the Philadelphia Eagles as an unrestricted free agent on July 30, 2011... Released by the Eagles on February 25, 2013... Signed with the New York Giants on March 11, 2013... Signed with the Washington Redskins on August 29, 2016... Released by the Redskins on September 3, 2016... Signed with the Redskins on September 14, 2016.

PRO

Joined the Redskins in the 2016 preseason having previously appeared in 169 career regular season games with 137 starts... Compiled 332 tackles (232 solo), 47.5 sacks, 20 passes defensed, nine fumbles recovered, eight forced fumbles and an interception with the Packers, Eagles and Giants from 2004-15... Veteran of eight career postseason contests (three starts) including his contribution in Green Bay's Super Bowl XLV victory against Pittsburgh.

YEAR-BY-YEAR

2016 (REDSKINS)

Signed with the Redskins on Aug. 29 but was released during final cuts... Signed with the team again in Week 2 and made a solo tackle in his Redskins debut vs. DAL (9/18)... Recorded two solo tackles including one for loss in a win at NYG (9/25)... Added a solo tackle in a win vs. CLE (10/2)... Contributed on defense and special teams in a win at BAL (10/9)... Made two tackles (one solo) in a win vs. PHI (10/16)... Played in his 175th career regular season game at DET (10/23), making two tackles (one solo).

2015 (GIANTS)

Played in all 16 games, recording 13 starts. Compiled 26 tackles (15 solo, three for loss), 3.0 sacks and two passes defensed... Posted a six-yard sack of Matt Ryan vs. ATL (9/20)... Sacked Tyrod Taylor in win at BUF (10/4)... Sacked Ryan Fitzpatrick for a loss of eight yards vs. NYJ (12/6).

2014 (GIANTS)

Played in 12 games with 11 starts, the first seven at tackle and the final four games at end... Missed four games with a calf injury... Did not start at SEA (11/9)... Finished with 15 tackles (seven solo), one sack, a fumble recovery and a pass defensed... Had two solo tackles in season opener at DET (9/8)... Twice had a season-high four tackles – vs. HOU (9/21) and vs. ATL (10/5)... Recovered fumble at WAS (9/25)... Sacked Robert Griffin III for an 8-yard loss vs. WAS (12/14).

2013 (GIANTS)

Appeared in all 16 games for a third consecutive season, the fourth time in five years... Started 15 games at defensive tackle... Finished with 49 tackles (33 solo), 5.0 sacks, 21 quarterback hurries, 12 quarterback hits, a pass defensed, two forced fumbles and two fumble recoveries... Played his first game for the Giants at DAL (9/8), recording four tackles (three solo)... Forced a fumble and had two tackles vs. DEN (9/15)... Did not start vs. PHI (10/6) because of knee and Achilles injuries but contributed three solo tackles and a half-sack... Posted five tackles (four solo) and recovered a fumble vs. OAK (11/10)... Finished with four solo tackles including 2.0 sacks vs. DAL (11/24)... Made a season-high five solo stops, including a sack, at WAS (12/1)... Had two tackles and a fumble recovery at SD (12/8)... Recorded four tackles (three solo) and a half-sack vs. SEA (12/15) and five tackles (four solo), a full sack and a forced fumble vs. WAS (12/29).

2012 (EAGLES)

Started all 16 games at defensive tackle for Philadelphia... Finished season with 51 tackles (28 solo), 4.0 sacks, a forced fumble and a fumble recovery... Recovered a fumble vs. BAL (9/16), which led to an Eagles touchdown... Tied a career high with seven tackles vs. NYG (9/30)... Sacked Matt Ryan vs. ATL (10/28) and Tony Romo vs. DAL (11/11)... Had a sack in back-to-back games in December, dropping Josh Freeman at TB (12/9) and Andy Dalton vs. CIN (12/13).

2011 (EAGLES)

Started all 16 games and finished with a career-high 61 tackles (40 solo), 5.5 sacks, a team-high seven tackles for loss and a fumble recovery... Registered a sack of A.J. Feeley at STL (9/11)... Twice sacked Matt Ryan at ATL (9/18), his fifth career multi-sack game... Sacked Eli Manning vs. NYG (9/25), becoming just the second Eagles defensive tackle to open a season with a sack in his first three games (Jerome Brown, 1991)... Had a half-sack and added six hurries at NYG (11/20).

2010 (PACKERS)

Played in 11 regular season games with eight starts and in all four postseason games for the Super Bowl-champion Packers... Ranked second on the team with a career-high 7.0 sacks. Tallied 29 tackles (20 solo), three for loss... After breaking his left hand in the second quarter of the season opener at PHI (9/12), returned with it casted and wrapped and posted a sack of Michael Vick... Sacked Trent Edwards vs. BUF (9/19) and Jay Cutler at CHI (9/27)... Sacked Shaun Hill vs. DET (10/3), marking the first time he recorded a sack in four straight games... Sacked Matt Ryan for a nine-yard loss at ATL (11/28)... Posted two sacks of Troy Smith vs. SF (12/5)... Had a half-sack of Jay Cutler in the NFC Championship game at CHI (1/23).

2009 (PACKERS)

Started all 16 regular season games for the first time and the Packers' NFC Wild Card Game at Arizona... Finished with 50 tackles (33 solo), 4.5 sacks, a career-high three forced fumbles and his first career interception... Helped Green Bay finish first in the NFL in rushing defense, holding opponents to a franchise-record 83.3 yards per game on the ground... Sacked Jay Cutler and matched a career high with seven tackles vs. CHI (9/13)... Sacked Carson Palmer and forced a fumble by tight end Daniel Coats vs. CIN (9/20)... Forced a fumble by Steven Jackson at STL (9/27)... Picked off Daunte Culpepper for his first interception, which he returned four

CULLEN JENKINS

yards vs. DET (10/18)... Registered a sack and forced fumble by Derek Anderson at CLE (10/25)... Sacked Alex Smith vs. SF (11/22).

2008 (PACKERS)

Started all four games in which he played before suffering a season-ending pectoral injury at TB (9/28)... Posted 18 tackles (13 solo), 2.5 sacks and a forced fumble... Sacked Jon Kitna at DET (9/14)... Recorded 1.5 sacks and a forced fumble of Tony Romo and tied a career high with seven tackles vs. DAL (9/21).

2007 (PACKERS)

Played in 16 regular season games with 15 starts and started two postseason games, including the NFC Championship vs. NYG (1/20)... Finished with 49 tackles (31 solo), 1.0 sacks and nine passes defensed, the most by a Green Bay defensive lineman since the team began recording the statistic in 1980... Added 10 tackles and 1.5 sacks in the postseason... Sacked Jason Campbell vs. WAS (10/14)... Had 1.5 sacks of Matt Hasselbeck in the NFC Divisional Playoff Game vs. SEA [1/12].

2006 (PACKERS)

Played in 14 games with five starts and had 48 tackles (28 solo) and 6.5 sacks... Sacked Donovan McNabb at PHI (10/2)... Notched a half-sack at MIN (11/12) and at SF (12/10)... Recorded career-high totals of seven tackles and three sacks of Kitna vs. DET (12/17).

2005 (PACKERS)

Played in all 16 regular season games with 12 starts and registered 49 tackles (28 solo), 3.0 sacks and one fumble recovery... Also led the NFL with three blocked kicks, joining Chicago's Alfonso Boone (two) as one of just two players with multiple blocks that year... Blocked a Phil Dawson PAT vs. CLE (9/18)... Blocked a PAT attempt by John Kasay and recovered a fumble at CAR (10/3)... Blocked a 51-yard field goal attempt by Jeff Reed in the fourth guarter vs. PIT (11/6).

2004 (PACKERS)

In his debut season, played in all 16 regular season games with six starts and played in the team's postseason game ... Contributed 28 tackles (18 solo), 4.5 sacks, a forced fumble and a fumble recovery... Recorded a sack of McNabb, a forced fumble and a recovery on the Eagles' first drive at PHI (12/5).

2003 (PACKERS)

Spent the offseason with the team but was waived prior to the start of the regular season.

COLLEGE

Played collegiately at Central Michigan from (1999-2002), where he started his final three seasons... Finished career with 137 tackles. 11.5 sacks and 17 tackles for a loss... As a senior, recorded 40 tackles (20 solo), seven tackles for losses and 4.5 sacks... As a junior, had 48 tackles (28 solo), 10 stops for losses and 5.0 sacks.

PERSONAL

Attended Belleville (Mich.) H.S., where he earned all-conference honors in football on top of all-conference accolades in track... Competed in the 100-meter dash and 300-meter hurdles and also earned two letters in basketball... Married to his high school sweetheart, Pashun, with whom he has two children, Jasmin and Ashanti... Younger brother of former All-Pro DT Kris Jenkins... Majored in elementary education... Son of Darome Jenkins, a middle school teacher who played college football at Eastern Michigan... Is an active supporter of "Reaching the Stars," which raises money for cystic fibrosis... Born Jan. 21, 1981.

YEAR-BY-YEAR STATS

DEFEI	VSE								
Year	Team	G	GS	Tack	Solo	Sack	PD	FF	FR
2004	GB	16	6	18	12	4.5	1	1	1
2005	GB	16	12	37	23	З	5	0	1
2006	GB	14	5	32	23	6.5	1	0	2
2007	GB	16	15	44	26	1	6	0	0
2008	GB	4	4	13	10	2.5	1	1	0
2009	GB	16	16	32	23	4.5	1	З	0
2010	GB	11	8	18	13	7	1	0	0
2011	Phi	16	16	40	33	5.5	Ο	0	1
2012	Phi	16	16	26	22	4	1	1	1
2013	NYG	16	15	31	25	5	0	2	2
2014	NYG	12	11	15	7	1	1	0	1
2015	NYG	16	13	26	15	З	2	0	0
2016	Was	6	0	8	6	0	Ο	0	0
Career		175	137	340	238	47.5	20	8	9

*Tackle stats according to STATS, LLC

ADDITIONAL

INT: 1-0 in 2009

POSTSEASON

Year	Team	G	GS	Tack	Solo	Sack	PD	FF	FR	
2004	GB	1	0	2	0	Ο	0	Ο	Ο	
2007	GB	2	2	8	6	1.5	1	Ο	Ο	
2009	GB	1	1	З	З	0	0	Ο	Ο	
2010	GB	4	0	4	4	0.5	0	Ο	Ο	
Career		8	3	17	13	2	1	0	0	

CAREER HIGHS

SINGLE-GAME	
Total Tackles:	6, three times, last time at BUF (10/09/11)
Solo Tackles:	4, many times, last time vs. OAK (11/10/13)
Sacks:	3, vs. Detroit (12/17/06)
Interceptions:	1, vs. Detroit (10/18/09)
Forced Fumbles:	1, many times, last time vs. WAS (12/29/13)
Fumble Recoveries:	1, nine times, last time at WAS (09/25/14)



6-2 // 232 2nd NFL Season // Florida

DOB: March 7, 1993 // Armwood H.S. (Seffner, Fla.)

MILESTONES

NFL debut: 9/13/15 (vs. MIA)... First rushing attempt: 9/13/15 (vs. MIA, no gain)... First rushing TD: 9/20/15 (vs. STL, 39 yards)... First 100-yard rushing game: 9/20/15 (vs. STL)... First multi-TD game: 9/20/15 (vs. STL)... First receiving TD: 11/15/15 (vs. NO, 78 yards from Kirk Cousins)

TRANSACTIONS

Originally selected by the Washington Redskins in the third round (95th overall) of the 2015 NFL Draft.

YEAR-BY-YEAR

2016 (REDSKINS)

Rushed seven times for 24 yards and caught a nine-yard pass in a start vs. PIT (9/12)... Gained 61 yards on 13 carries with a touchdown vs. DAL (9/18). Also added a four-yard reception... Gained 65 yards on 17 carries and caught two passes for 14 yards in a win at NYG (9/25)... Gained 117 yards on 22 carries with a touchdown in a win vs. CLE (10/2), his second career 100-yard rushing game... Gained 31 yards on 14 carries and caught two passes for 25 yards in a win at BAL (10/9)... Recorded a career-high 135 yards on 16 carries with one touchdown in a win vs. PHI (10/16), including a career-long 57-yard run to seal the victory. His 135 rushing yards were the most by a member of the Redskins since Alfred Morris posted 139 yards at Minnesota on Nov. 7, 2013... Rushed 10 times for 27 yards at DET (10/23).

2015 (REDSKINS)

Played in 13 games as a rookie, finishing the year with 490 rushing yards on 144 carries with three rushing touchdowns and 304 receiving yards on 19 receptions with one receiving touchdown... Gained 28 yards on six carries (4.7 avg.) in NFL debut vs. MIA (9/13)... Recorded then-career highs in rushing attempts (19), rushing yards (123) and rushing touchdowns (two) in win vs. STL (9/20), earning FedEx Ground Player of the Week honors. The 100-yard rushing game was the first by a Redskins rookie since Alfred Morris on Dec. 30, 2012. Scored a 39-yard touchdown on his first carry, the Redskins' longest rush since Morris' 45-yard touchdown run at Dallas in Week 6 of the 2013 season, a span of 30 games... Gained 38 yards on a team-high 11 carries at NYG (9/24)... Carried seven times for 11 yards vs. PHI (10/4)... Led team with 11 carries for 20 yards at ATL (10/11), including a two-yard rushing touchdown. Also caught one pass for 17 yards... Inactive with a toe injury at NYJ (10/18)... Gained 29 yards on nine carries and caught three passes for 22 yards in the largest comeback win (24 points) in team history vs. TB (10/25)... Rushed 11 times for 27 yards and caught two passes for 17 yards at NE (11/8)... Rushed 11 times for 56 yards and caught three passes for 151 yards with a touchdown in a win vs. NO (11/15). His 78-yard touchdown reception marked the longest by a Redskins running back since Larry Brown on Nov 5, 1972 (89 yards). His 131 receiving yards were the most by a Redskins running back since Dec. 16, 1962 (Dick James, 140 yards)... Gained 12 yards on two receptions and carried the ball five times at CAR (11/22)... Rushed eight times for 19 yards and added a 45-yard reception in a win vs. NYG (11/29). Became the first Redskins running back since at least 1994 to record a reception of 45 yards or more in multiple games in a single season... Rushed 18 times for 49 yards and added a five-yard reception vs. DAL (12/7)... Gained 62 yards on 18

carries and added two receptions for 24 yards, including a crucial 18-yard catch on a deflected ball on the team's penultimate drive at CHI (12/13)... Rushed 10 times for 28 yards and caught an eight-yard pass vs. BUF (12/20)... Inactive with a hip injury at PHI (12/26) and at DAL (1/3)... Inactive for NFC Wild Card Round vs. GB (1/10).

COLLEGE

Played collegiately at Florida from 2012-14, starting 15 of the 28 games in which he played, recording 297 career carries for 1,431 yards (4.8 avg.) with 11 rushing touchdowns and 19 receptions for 100 yards with one receiving touchdown... Started 10 of the 11 games in which he played in 2014, finishing with a team-high 817 rushing yards on 166 carries (4.9 avg.) with seven total touchdowns (six rushing). Had a career-high 192 vards and two touchdowns in upset win against Georgia... Suffered a season-ending knee injury in 2013 after compiling 339 rushing yards on 79 carries (4.3 avg.) and two touchdowns through five games. Had 176 yards rushing at Kentucky, the most by a Gator running back since Ciatrick Fason had 210 vs. Kentucky in 2004.. Played in 12 games in 2012, recording 52 carries for 275 yards and three touchdowns in addition to three receptions for 10 yards.

PERSONAL

Attended Armwood H.S. in Seffner, Fla., where he helped lead his team to a 15-0 record and the FHSAA Class 6A Championship his senior year... Rushed for 896 yards and 10 touchdowns as a senior despite missing four games... Earned honorable mention all-state honors... Rated a fourstar prospect by ESPN, Scout.com and Rivals.com... Visited active-duty service members and Wounded Warriors at the USO Warrior and Family Center in Bethesda, Md., for the second annual Military Appreciation BBQ in 2015. Also assembled care packages for domestic violence victims at the Fear 2 Freedom event at Redskins Park that season. Native of Tampa, Fla... Son of Barbara Singleton... Born March 7, 1993.

31 MATTJONES

YEAR-BY-YEAR STATS

RUSH Year 2015 2016	ING Team Was Was	GP 13 7	GS 0 7	Att 144 99	Yds 490 460	Avg 3.4 4.6	Lg 39t 57	TD 3 3
Career		20	7	243	950	3.9	57	6
RECEI Year	Team	GP	GS	Rec	Yds	Avg	Lg	TD
2015 2016 Career	Was Was	13 7 20	0 7 7	19 8 27	304 73 377	16 9.1 14	78t 16 78t	1 0 1
	rional es-Lost: :	5-4 in 2	2015, 3	3-2 in 2	016			

CAREER HIGHS

SINGLE-GAME

Carries:	
Rushing Yards:	
.ong (Rushing):	
Rushing TD:	
Receptions:	
Receiving Yards:	
Long (Receiving):	
Receiving TD:	

22, vs. Cleveland (10/2/16) 135, vs. Philadelphia (10/16/16) 57, vs. Philadelphia (10/16/16) 2, vs. St. Louis (9/20/15) 3, three times, last vs. N0 (11/15/15) 131, vs. New Orleans (11/15/15) 78t, vs. New Orleans (11/15/15) 1, vs. New Orleans (11/15/15)



ROBERT KELLEY

6-0 // 228 Rookie // Tulane

DOB: Oct. 3, 1992 // O. Perry Walker H.S. (New Orleans, La.)

NFL debut: 9/18/16 (vs. DAL)

TRANSACTIONS

MILESTONES

Originally entered the NFL with the Washington Redskins as a college free agent on May 6, 2016.

YEAR-BY-YEAR

2016 (REDSKINS)

Made the active roster as an undrafted free agent... Active but did not play vs. PIT (9/12)... Made NFL debut on special teams vs. DAL (9/18)... Rushed four times for seven yards in a win at NYG (9/25)... Gained four yards on one carry in a win vs. CLE (10/2)... Rushed three time for 18 yards in a win at BAL (10/9)... Gained 59 yards on five carries in a win vs. PHI (10/16). His 45-yard run in the game was the longest by a Redskins rookie since Robert Griffin III's 46-yard run against the New York Giants on Dec. 3, 2012... Rushed four times for 15 yards and caught a one-yard touchdown pass at DET (10/23). Became the first Redskins rookie back to score his first career touchdown via reception since fullback Darrel Young vs. Philadelphia on Nov. 15, 2010.

COLLEGE

Played collegiately at Tulane from 2011-15, appearing in 50 career games with 12 starts... Recorded 318 career rushing attempts for 1,295 yards with six rushing touchdowns in addition to catching 86 career passes for 727 yards with six receiving touchdowns... As a senior in 2015, rushed 65 times for 252 yards and one touchdown in 12 games with six starts. Also gained 33 yards on six receptions with a receiving touchdown... Redshirted in 2014... Played in all 13 games with two starts as a junior in 2013, finishing second on the team in rushing attempts (98), rushing yards (420) and rushing touchdowns (three). Added 18 receptions for 176 yards with one receiving touchdown... Saw action in all 12 games with four starts as a sophomore, gaining 286 yards on 81 carries and catching 46 passes for 340 yards with four receiving touchdowns... Played in all 13 games as a true freshman, setting Tulane single-season records in kick returns (64) and kick return yardage (1,305). Also gained 332 rushing yards on 74 carries with two rushing touchdowns and added 16 receptions for 178 receiving yards.

PERSONAL

Attended O. Perry Walker H.S. in New Orleans, where he ran 404 times for 2,347 yards with 25 touchdowns and recorded 28 receptions for 242 yards with three receiving touchdowns during his prep career... Named first-team All-District 10-4A as a junior and senior... As a senior, named honorable-mention all-state and first-team all-metro after running for 947 yards and 10 touchdowns despite being plagued by a back injury... Ran for 1,400 yards and 15 touchdowns while catching 18 passes for 156 yards and a score as a junior en route to earning first-team all-state honors... Majored in homeland security... Son of Robert Thompson and Darriel Kelley. Has one brother, Fred, and four sisters: Johnqul, Kevijon, Yonnie and Nigal... Full name: Robert John Kelley... Born Oct. 3, 1992, in New Orleans.

YEAR-BY-YEAR STATS

RUSH	ING								
Year	Team	GP	GS	Att	Yds	Avg	Lg	TD	
2016	Was	6	0	17	103	6.1	45	0	
Career		6	0	17	103	6.1	45	0	
RECE	VING								
Year	Team	GP	GS	Rec	Yds	Avg	Lg	TD	
2016	Was	6	0	1	1	1	1t	1	
Career	•	6	0	1	1	1	1t	1	



RYAN KERRIGAN

6-4 // 265 6th NFL Season // Purdue

DOB: Aug. 16, 1988 // Muncie (Ind.) Central H.S.

HONOR ROLL

Pro Bowl selection (2012 season) PFW/PFWA All-Rookie Team (2011) NFLPA Community MVP (Week 3, 2014) Media Good Guy Award (2014) Redskins Walter Payton Man of the Year (2015) NFL Top 100 Players [No. 70 in 2014]

MILESTONES

NFL debut: 9/11/11 (vs. NYG)... First sack: 9/18/11 (vs. ARI, Kevin Kolb)... First multi-sack game: 11/13/11 (at MIA, 2)... First INT: 9/11/11 (vs. NYG, Eli Manning)... First TD: 9/11/11 (vs. NYG, 9 yard INT return, Eli Manning)... First FF: 9/26/11 (at DAL, Laurent Robinson)... First FR: 11/18/12 (vs. PHI, Le-Sean McCoy)

TRANSACTIONS

Originally selected by the Washington Redskins in the first round (16th overall) of the 2011 NFL Draft... Signed multiyear contract extension on July 29, 2015.

PRO

Enters 2016 having started all 80 regular season games in which he has appeared... Credited by STATS, LLC with 290 tackles (215 solo), 47.5 sacks, two interceptions (both returned for touchdowns), 17 forced fumbles and two fumbles recovered through the 2015 season... Ranked third on the Redskins' all-time sack list (47.5) after his first five seasons... Became only the third member of the Redskins to start all 16 games in a season in each of his first five NFL seasons, joining Champ Bailey (1999-2003) and Jon Jansen (1999-2003)... Named to the Pro Bowl following the 2012 season and to the 2011 PFW/PFWA All-Rookie Team... Was the only NFL player to accumulate 10 sacks and two interception return touchdowns from 2011-12... Scored a touchdown in his NFL debut, intercepting a pass from Eli Manning and returning it nine yards... Set a Redskins' rookie franchise record with four forced fumbles in 2011.

YEAR-BY-YEAR

2016 (REDSKINS)

Recorded two solo tackles including a sack-fumble of QB Ben Roethlisberger vs. PIT (9/12)... Made three solo tackles including a half-sack vs. DAL (9/18)... Recorded four solo tackles, including two for loss, in a win at NYG (9/25)... Started vs. CLE (10/2) but exited the game early with an elbow injury... In a win at BAL (10/9), became the third Redskins player to record 50 career sacks since the NFL adopted sacks as an official statistic in 1982, joining Dexter Manley and Charles Mann... Posted four tackles (three solo) including 2.5 first-quarter sacks in a win vs. PHI (10/16), his ninth career multi-sack game... Recorded a sack at DET (10/23).

2015 (REDSKINS)

Named the team's 2015 Walter Payton Man of the Year for his play on the field and work in the Washington, D.C. metro area community... Started all 16 regular season games for a fifth straight season and started his second career postseason contest... Became only the third member of the Redskins to start all 16 games in a season in each of his first five NFL seasons since the NFL adopted the 16-dame format in 1978, joining Champ Bailey (1999-2003) and Jon Jansen (1999-2003)... Accrued 42 tackles (33 solo), 9.5 sacks, three passes defensed and two forced fumbles during the year... Recorded two tackles (one solo), a pass defensed and a half-sack vs. MIA (9/13)... Made four tackles (two solo) and was credited with a forced fumble in a win vs. STL (9/20)... Registered a solo tackle at NYG (9/24)... Recorded four solo tackles (two for loss) including a sack vs. PHI (10/4)... Posted two sacks among his three solo tackles, passing Brian Orakpo (40.0) for fifth on the Redskins all-time sack list. The multi-sack game was his first since Week 14 of 2014... Added an assisted tackle at NYJ (10/18)... Made one solo tackle vs. TB (10/25) prior to exiting the game with a hand injury... Contributed two tackles (one solo) in contests at NE (11/8) and vs. NO (11/15)... Recorded three tackles (two solo) including a sack at CAR (11/22), moving into sole possession of fourth place in career sacks in team history... Registered three solo tackles, two sacks and a pass defensed in a win vs. NYG (11/29). Moved past Monte Coleman (43.5) for third-most sacks in franchise history since 1982... Posted two solo tackles (one for loss) and a pass defensed vs. DAL (12/7)... Recorded five tackles (four solo) including an eightvard sack in a win at CHI (12/13). Became only the fifth NFL player since 1982 to record 7.5 sacks in each of his first five seasons (Jared Allen, Derrick Thomas, DeMarcus Ware and Requie White)... Recorded three solo tackles and a sack in a win vs. BUF (12/20). On the sack, he forced the 17th fumble of his career... Made three solo tackles in a division-clinching win at PHI (12/26)... Recorded two tackles (one solo) including a sack in regular season finale at DAL (1/3)... Posted two tackles (one solo) and a pass defensed in NFC Wild Card Round vs. GB (1/10).

2014 (REDSKINS)

Started all 16 games for the fourth consecutive season and posted a career-high 13.5 sacks... Tied for the league lead in forced fumbles (five), becoming the first member of the Redskins to finish atop league rankings in that category since LaVar Arrington in 2003 (six)... Started at HOU (9/7), recording three tackles (two solo) and the 11th forced fumble of his career... Started vs. JAX (9/14), tying a team record with four sacks among the Redskins' team-record-tving 10 sacks on the day. Tied Phillip Daniels (12/18/05), Ken Harvey (11/23/97), Dexter Manley (10/2/88) and Brian Orakpo (12/13/2009). Pushed past Darryl Grant (27.0) for ninth on the Redskins' all-time sack list... Started and added a solo tackle at PHI (9/21)... Started and recorded a sack among his three solo tackles vs. NYG (9/25) to move past Bruce Smith (28.5) for eighth in sacks in franchise history... Started and registered five tackles (two solo) including a sack vs. SEA (10/6)... Recorded a career-high nine tackles (seven solo) with a half-sack and a forced fumble in a start at ARI (10/12)... Made four tackles (two solo) in a start vs. TEN (10/19)... Started and recorded six tackles (five solo) with a sack in an overtime win at DAL (10/27)... Started and made three solo tackles at MIN (11/2)... Started and made three tackles (two solo, two for loss) vs. TB (11/16)... Started and recorded three tackles (two solo) including a sack to tie his single-season career high (8.5) at SF (11/23)... Started at IND (11/30) and recorded a sack-fumble on the game's first offensive play to establish a new career high in sacks (9.5) and tie Ken Harvey for the most forced fumbles by a member of the Redskins since 1994 (13). Led the team with five tackles (all solo)... Started vs. STL (12/7) and improved upon his single-season career high in sacks, collecting two

91 RYAN KERRIGAN

sacks to push his season total to 11.5 and to pass Andre Carter (34.0) and Dave Butz (35.5) on the team's all-time sack list. The multi-sack game was the sixth of his career. Also forced the 14th fumble of his career, passing Ken Harvey (13) for most by a member of the Redskins since 1994... Started and recorded two solo tackles including a sack at NYG (12/14). Pushed career-high sack total to 12.5 and tied Marco Coleman (12.5 in 2000) for the sixth-most sacks in a single season in team history... Started and posted six solo tackles, a sack, a forced fumble and a fumble recovery in a win vs. PHI (12/20). Pushed career-high sack total to 13.5, tying Ken Harvey (1994) and Dexter Manley (1984) for fourth in team history, tying Harvey for the most sacks by a Redskins linebacker in a single season. Notched a full sack in five consecutive games for the first time in his career, becoming the first member of the Redskins to accomplish the feat since Fred Stokes in Weeks 1-5 of the 1991 season... Recorded two tackles (one solo) in a start vs. DAL (12/28).

2013 (REDSKINS)

Started vs. PHI (9/9) and had a career-high eight tackles (seven solo), one sack and was credited with a forced fumble on a Michael Vick lateral that DeAngelo Hall returned 75 yards for a touchdown... Started at GB (9/15), collecting five tackles (all solo) and matching his then-career high with two sacks... Started vs. DET (9/22) and posted seven tackles (three solo) and a pass defensed... Started at OAK (9/29), and added four tackles (two solo), including a career-high-matching two sacks and a forced fumble. The multi-sack game was the fourth of his career... Started and registered two solo tackles at DAL (10/13)... Started and posted two tackles (one solo) vs. CHI (10/20)... Started at DEN (10/27), registering two solo tackles, a sack and a forced fumble... Started and added three tackles (two solo) vs. SD [11/3]... Started and contributed four tackles (three solo) and a pass defensed at MIN (11/7)... Started and had two solo tackles at PHI (11/17)... Started and added three tackles (two solo) including two for loss vs. SF (11/25)... Started and recorded four solo tackles vs. NYG [12/1]... Started and had a team-high eight tackles (seven solo), including three for loss, vs. KC (12/8)... Started and registered four tackles (one solo) including a 10-vard sack of Matt Rvan at ATL (12/15)... Started and notched five tackles (two solo), including a sack... Started and made three tackles (one solo) vs. NYG (12/29).

2012 (REDSKINS)

Started all 16 regular season games for the second straight year... Credited by the coaching staff with 62 tackles (32 solo), 25 quarterback pressures and 11 passes defensed... Added a career-high 8.5 sacks and had his second career interception return touchdown... Started and played every snap in the team's season-opening win at NO (9/9), registering two tackles (both solo), two quarterback hurries and a sack... Started at STL (9/16) and finished with two tackles... Started vs. CIN (9/23), registering a four tackles, three quarterback hits, two passes defensed and a half-sack. Also hit Bengals QB Andy Dalton on the pass interecpted by Rob Jackson for a touchdown... Started at TB (9/30) and registered three tackles, including two tackles for loss, a sack and a pass defensed... Started vs. ATL (10/7) and scored the second touchdown of his career, intercepting a Matt Ryan pass and returning it 28 yards for a touchdown in the second quarter. He became the first Redskin since the 1970 AFL-NFL merger to have an interception return for touchdown in each of his first two NFL seasons... Started and had two tackles vs. MIN (10/14)... Started and had one tackle at NYG (10/21)... Started and registered a sack, a pass defensed and four tackles (all solo) at PIT (10/28)... Started and had one tackle vs, CAR (11/4)... Started in a win vs. PHI (11/18) and had three tackles, one sack, one forced fumble and a fumble recovery. Had his consecutive snaps played streak to start his career end at 1,751 via coaches' decision in the fourth quarter... Started and had four tackles (all solo), one pass defensed and one sack in a Thanksgiving Day win at DAL (11/22)... In a win vs. NYG (12/3) on Monday Night Football, started at outside linebacker and registered four tackles (two solo)... Started and had four solo tackles in a win vs. BAL (12/9)... Started and had three solo tackles and two passes defensed in a win at CLE (12/16)... Started and had five solo tackles, two sacks and a forced fumble in a win at PHI (12/23)... Started and had six tackles (three solo) in a division-clinching win vs. DAL (12/30)... Started and had four tackles in the NFC Wild Card Round vs. SEA (1/6).

2011 (REDSKINS)

Started in all 16 games and played every defensive snap despite not having the luxury of a traditional offseason program... Finished with 70 tackles, nine tackles for loss, 7.5 sacks, and team-highs in forced fumbles (four) and quarterback pressures (42)... Four forced fumbles were a Redskins rookie record... Started vs. NYG (9/11) in his first career game and recorded six tackles (one solo) and returned his first career interception nine yards for a touchdown... Started vs. ARI (9/18) and finished with three tackles (two solo), his first career sack and two passes defensed... Started at DAL (9/26) and recorded four tackles (four solo), one sack and one forced fumble... Named NFL Defensive Rookie of the Month for September... Started at STL (10/2) and recorded six tackles (five solo), one sack and a forced fumble... Started vs. PHI (10/16) and recorded six tackles (two solo), and one pass defensed... Started at CAR (10/23) and recorded three tackles (two solo)... Started at BUF (10/30) and recorded five solo tackles... Started vs. SF (11/6) and recorded six tackles (four solo) and one sack... Started at MIA (11/13) and recorded six tackles (five solo), two sacks and two forced fumbles... Started vs. DAL (11/20) and recorded four tackles (one solo), one sack and one pass defensed... Started at SEA (11/27) and recorded five tackles (two solo)... Started vs. NYJ (12/4) and recorded seven tackles (four solo) and one pass defensed... Started vs. NE (12/11) and recorded one solo tackle... Started at NYG (12/18) and recorded three tackles (two solo) and one sack... Started vs. MIN (12/24) and recorded three tackles (two solo)... Started at PHI (1/1/12) and recorded two solo tackles.

COLLEGE

Played collegiately at Purdue from 2007-10 and finished career tied for the all-time Football Bowl Subdivision record with 14 fumbles forced (Big Ten record), tied for second all-time at Purdue with 33.5 sacks and fifth in Purdue history in tackles for loss with 57.0... As a senior, was a team co-captain and received team's Most Valuable Player Award for defense... Was the first unanimous All-American at Purdue since 1980 and merely the seventh in school history... Named first team All-America by the American Football Coaches Association, The Walter Camp Football Foundation, the Football Writers Association of America, the Associated Press and The Sporting News... Also earned SI.com first team All-American, Rivals.com first team All-American, Big Ten Defensive Player of the Year (coaches and media votes), Big Ten Defensive Lineman of the Year (coaches), first team All-Big Ten (coaches and media), Academic All-Big Ten... Runner up for the Ted Hendricks Award (nation's outstanding defensive end), semifinalist for Chuck Bednarik Award, Rotary Lombardi Award and Ronnie Lott IMPACT Trophy... Led the Football Bowl Subdivision in tackles for loss in the regular season (26.0), tied for second in fumbles forced (5), third in the FBS in sacks (12.5) and led the Big Ten in all three categories... Started all 12 games and totaled 70 tackles (50 solo), 26 tackles for a loss, 12.5 sacks, five forced fumbles

RYAN KERRIGAN

and two fumble recoveries... As a junior, was named to Ted Hendricks Award watch list (nation's outstanding defensive end)... Earned second team All-American by Rivals.com, honorable mention All-American by College Football Insiders and SI.com, first team All-Big Ten by media and second team by coaches, second team Academic All-American, Academic All-District V and Academic All-Big Ten... Received team's Most Valuable Player Award for defense... Started all 12 games and led nation with school-record-tying seven forced fumbles, which were second-most in Big Ten history... Topped Big Ten and ranked third nationally with 13.0 sacks... Ranked fourth in Big Ten with 18.5 tackles for loss, fourth on team with 66 tackles (41 solo, 25 assists), and had two pass breakups and one fumble recovery... As a sophomore, named honorable mention All-Big Ten by media and Academic All-Big Ten honors... Appeared in all 12 games, including 11 starts and ranked seventh in Big Ten in sacks (7.0) and 10th in tackles for loss (11.5)... Totaled 56 tackles (31 solo), four passes defensed, one interception and two forced fumbles... As a freshman, appeared in 12 games and totaled 18 tackles (12 solo) and one sack.

PERSONAL

Attended Muncie (Ind.) Central H.S. and lettered four times in football and baseball, starting in each of his last three seasons on the gridiron... Also lettered twice in basketball (freshman and junior years)... Received a threestar prospect rating and was rated the 88th-best player in the nation by Scout.com... Lined up at defensive end and tight end, earning Defensive Lineman of the Year in Mr. Football voting, adding All-State, All-Division 4A and All-North Central League honors in 2006... Recorded 90 tackles and led the state with 19.0 quarterback sacks as a senior... On offense. he pulled down 40 passes for 789 yards (19.73 avg.) and six touchdowns, as the team compiled a 7-6 record... On the basketball court, he was a reserve on the Muncie Central team that lost to future NBA draft picks Greg Oden and Mike Conley at Lawrence North in the 2006 Class 4A title game... Threw out a first pitch with former MLB player Javy Lopez at opening night of the AA Richmond Flying Squirrels of the Eastern League in 2013... Born Patrick Rvan Kerrigan... Father, Brendan, played football at Ball State... Brother, Kyle, was a member of the DePauw swim team.

COMMUNITY

In 2013, launched Ryan Kerrigan's Blitz for the Better Foundation, which provides opportunities, support and resources to children and families in need in the Greater Washington, D.C. area. Served as a waiter with several teammates at Ruth's Chris Steak House at the organization's launch fundraiser, raising more \$100,000 for seriously



ill, special needs and physically challenged children in each of the last three years... Has dedicated multiple "Kerrigan's Korner" hubs at local children's hospitals to provide children who are battling various serious illnesses with an electronic center full of games and movies to keep their minds stimulated during recovery... Named the Redskins Walter Payton Man of the Year in 2015 for his efforts in the community... Attended the Smashing Walnuts Foundation Gala to help raise awareness for childhood brain cancer, promoted the importance of eating breakfast to Guilford Elementary students in Sterling, Va., participated in the 136th annual White House Easter Egg Roll, walked in the inaugural WOW Wives Runway Show to benefit the Washington Redskins Charitable Foundation, welcomed 1,100 children into the Redskins

locker room at FedExField to meet Santa and take home toys for Christmas at Skings San Shoppe, met and congratulated children who won their Redskins Read Across Richmond summer challenge and brought 25 children from INOVA Children's Hospital to the Redskins cafeteria to eat, play games and create their own Build-A-Bear in 2015... In 2014, raised money for after-school exercise and wellness programs with actor Matthew McConaughey and teammate Alfred Morris at the Movies with Morris event and raised money for pediatric cancer research at the Make-A-Wish Foundation Evening of Wishes Gala in 2014... Participated in the Smashing Walnuts Foundation fundraiser in honor of Gabriella Miller in 2013 among his other charitable endeavors... In 2012, participated in the team's 80th Anniversary Thank You Tour throughout Virginia, Maryland and Washington, D.C... Brought smiles to hospital patients by dressing up in costume and visiting with children at the WRCF Pediatric Halloween Party... In 2011, helped the Washington Redskins Charitable Foundation and the U.S. Marine Corps provide 1,100 youth in need with a toy during the holiday season at the annual Skins Santa Shoppe... Participated in the 4th & Life program, a program for high school athletes focusing on what it takes to be successful on the field, in the classroom, and in the workplace... Led kids in fitness activities as part of NFL's PLAY 60 campaign, helping kids get 60 minutes of exercise a day.

YEAR-BY-YEAR STATS

DEFEI	NSE								
Year	Team	G	GS	Tack	Solo	Sack	INT	PD	
2011	Was	16	16	64	42	7.5	1	4	
2012	Was	16	16	54	42	8.5	1	8	
2013	Was	16	16	66	47	8.5	Ο	З	
2014	Was	16	16	64	51	13.5	0	1	
2015	Was	16	16	42	33	9.5	Ο	З	
2016	Was	7	7	15	14	6	0	0	
Career		87	87	305	229	53.5	2	19	

*Tackle stats according to STATS, LLC

ADDITIONAL

FF-FR: 4-0 in 2011, 2-1 in 2012, 4-0 in 2013, 5-1 in 2014, 2-0 in 2015, 1-0 in 2016

INT TD: 1 in 2011, 1 in 2012

POSTS	EASON							
Year	Team	G	GS	Tack	Solo	Sack	INT	PD
2012	Was	1	1	4	2	Ο	0	0
2015	Was	1	1	2	1	Ο	0	1
Career		2	2	6	3	0	0	1

CAREER HIGHS

SINGLE-GAME

Total Tackles: Solo Tackles	9, at Arizona (10/12/14) 7, last at Arizona (10/12/14)
Interceptions:	1, twice, last vs. Atlanta (10/7/12)
Sacks:	4, vs. Jacksonville (9/14/14)
Passes Defensed:	2, three times, last at CLE (12/16/12)
Forced Fumbles:	2, at Miami (11/13/11)
Fumbles Recovered:	1, twice, last vs. Philadelphia (12/20/14)



6-5 // 325 2nd NFL Season // Alabama

DOB: April 23, 1992 // DeMatha Catholic H.S. (Hyattsville, Md.)

MILESTONES

NFL debut: 10/4/15 (vs. PHI)... First NFL start: 10/2/16 (vs. CLE)

TRANSACTIONS

Originally selected by the Washington Redskins in the fourth round (112th overall) of the 2015 NFL Draft.

YEAR-BY-YEAR

2016 (REDSKINS)

Inactive in Weeks 1-3... Made first career start at left guard in a win vs. CLE (10/2)... Active but did not play at BAL (10/9) and vs. PHI (10/16)... Played on offense and special teams at DET (10/23).

2015 (REDSKINS)

Appeared in three games as a rookie... Inactive vs. MIA (9/13), vs. STL (9/20) and at NYG (9/24)... Made NFL debut on special teams vs. PHI (10/4)... Inactive at ATL (10/11)... Active but did not play at NYJ (10/18)... Contributed on special teams vs. TB (10/25)... Played on offense and special teams at NE (11/8)... Inactive vs. NO (11/15), at CAR (11/22), vs. NYG (11/29), vs. DAL (12/7), at CHI (12/13), vs. BUF (12/20) and at PHI (12/26)... Active but did not play at DAL (1/3)... Inactive for NFC Wild Card Round vs. GB (1/10).

COLLEGE

Played collegiately at Alabama from 2010-14, appearing in 40 games with 27 starts and helping the Crimson Tide to two SEC championship titles and two BCS National Championships... Started all 14 games as a senior in 2014, earning first-team All-SEC and second-team All-American honors from the Associated Press. Also earned first-team All-SEC honors from the league's coaches... As a junior in 2013, started all 13 games at left guard, blocking for an offense that produced Alabama's second-highest total yardage figure in a single season in school history... Appeared in 11 games as a sophomore in the 2012... Played in two games prior to injury as a redshirt freshman in 2011... Redshirted in 2010.

PERSONAL

Attended DeMatha Catholic H.S. in Hyattsville, Md., less than 10 miles from FedExField... Was a U.S. Army All-American in high school, ranking as the No. 13 offensive tackle in the nation by Rivals.com and 117th overall prospect as a fourstar recruit in the Rivals250... Ranked second in the Rivals. com Maryland Postseason Top 20... Brother, Cyrus, played at Alabama from 2011-13 and was drafted by the Buffalo Bills in the 2014 NFL Draft... Son of Jean-Claude and Georgette Kouandjio... Emigrated from Cameroon in 1999... Name pronounced "R-ree" "KWAN-joe"... Born April 23, 1992.

COMMUNITY

D.C.-area native immediately started giving back to the community upon being drafted by the team in 2015... Paid tribute to active duty members as well as veterans of the armed forces while touring Quantico Marine Base in Prince William County, Va... Visited active-duty service members and Wounded Warriors at the USO Warrior and Family Center in Bethesda, Md., for the second annual Military Appreciation BBQ... Assembled care packages for domestic violence victims at the Fear 2 Freedom event at Redskins Park... Distributed hats and coats as part of the Share the Warmth event presented by Macy's... Welcomed 1,100 children into the Redskins locker room at FedExField to meet Santa and take home toys for Christmas at Skins Santa Shoppe... Spoke with students about leading active lives and making healthy choices at Roosevelt High School in northwest Washington, D.C... Visited his former elementary school in Beltsville, Md., to promote reading among fourth and fifth grade students.

YEAR-BY-YEAR STATS

GAMES/STARTS

UANLU,	JIANIJ		
Year	Team	G	GS
2015	Was	З	0
2016	Was	2	1
Career		5	1



ANTHONY LANIER II

6-6 // 282 Rookie // Alabama A&M

DOB: May 8, 1993 // H.V. Jenkins H.S. (Savannah, Ga.)

TRANSACTIONS

Originally entered the NFL with the Washington Redskins as a college free agent on May 6, 2016.

YEAR-BY-YEAR

2016 (REDSKINS)

Made the active roster as an undrafted free agent... Inactive in Weeks 1-7.

COLLEGE

Played collegiately at Alabama A&M from 2011-15, appearing in 46 career games and being credited by the school with 164 career tackles (79 solo, 43.5 for loss), 12.0 sacks and three forced fumbles... As a senior in 2015, recorded 39 tackles (22 solo) and a career-high 4.5 sacks in 11 games. Named the team's Most Valuable Player... Played in 12 games in 2014, posting career highs in tackles (54), solo tackles (37), tackles for loss (18.0), passes broken up (four) and forced fumbles (two) in addition to posting 4.0 sacks. Earned second-team All-SWAC honors... Played in 12 games in 2013, adding 51 tackles (12 solo)... Contributed in 11 games as a redshirt freshman in 2012... Redshirted in 2011... Played both football and basketball until focusing solely on football in his junior season.

PERSONAL

Attended H.V. Jenkins H.S. in Savannah, Ga., where he was a first-team all-region selection in basketball and a second-team all-region selection in football... Earned second-team all-state honors in basketball and also played tennis... Majored in sports management... Son of Anthony and Yolanda Lanier... Born May 8, 1993.



SHAWN LAUVAO



DOB: Oct. 26, 1987 // Farrington H.S. (Honolulu, Hawaii)

MILESTONES

NFL debut: 10/24/10 (at NO)... First NFL start: 11/21/10 (at JAX)... Redskins debut: 9/7/14 (at HOU)

TRANSACTIONS

Originally selected by the Cleveland Browns in the third round (92nd overall) of the 2010 NFL Draft... Signed with the Washington Redskins as an unrestricted free agent on March 12, 2014.

PRO

Agreed to terms with the Redskins on the first day of free agency in 2014... Enters the 2016 season having previously appeared in 71 games with 62 starts.

YEAR-BY-YEAR

2016 (REDSKINS)

Started at left guard vs. PIT (9/12) and helped the Redskins hold the Steelers without a sack on 43 team pass attempts... Started at left guard vs. DAL (9/18), helping the offense post 432 yards of offense... Started at left guard in a win at NYG (9/25), contributing to a 403-yard effort before exiting the game with an ankle injury... Inactive vs. CLE (10/2)... Returned to action in a win at BAL (10/9), starting at left guard... Started at left guard in a win vs. PHI (10/16), guiding the offense to 230 rushing yards, its highest total since 2012... Started at left guard in a 417-yard offensive performance at DET (10/23).

2015 (REDSKINS)

Started three games before having his season prematurely ended by injury... Started at left guard and helped the Redskins rush for 161 yards vs. MIA (9/13)... Helped the Redskins post 182 rushing yards in a start at left guard vs. STL (9/20)... Started at left guard at NYG (9/24)... Placed on Reserve/Injured list on Sept. 29.

2014 (REDSKINS)

Started all 15 games in which he appeared in his debut season in Washington... Made his Redskins debut at HOU (9/7), starting at left guard... Started at left guard vs. JAX (9/14)... Started at left guard and blocked for Kirk Cousins' 427-yard passing day at PHI (9/21)... Inactive with a knee injury vs. NYG (9/25)... Returned and started at left quard vs. SEA (10/6)... Started at left guard at ARI (10/12)... Started at left guard in a comeback win vs. TEN (10/19)... Started at left quard in an overtime win at DAL (10/27), helping Colt McCoy and the Redskins to 409 total yards... Started at left guard at MIN (11/2) and vs. TB (11/16)... Started at left guard and helped Alfred Morris post 125 rushing yards at SF (11/23)... Started at left guard and helped protect for Colt McCoy's career-high 392 passing yards at IND (11/30)... Started at left quard vs. STL (12/7), at NYG (12/14), vs. PHI (12/20) and vs. DAL (12/28).

2013 (BROWNS)

Started 11 games at right guard, logging 741 offensive snaps... Inactive first four games after sustaining ankle injury at practice Aug. 5 and inactive Week 17 with a thigh injury... Missed his first NFL games since Oct. 24, 2010, snapping streaks of 42 consecutive games played and 32 consecutive starts... Made season debut vs. BUF (10/3) in 37-24 prime time win.

2012 (BROWNS)

Started all 16 games at right guard and did not miss an offensive snap... Part of a line that helped pave the way for Trent Richardson to rush for 950 yards, 11 touchdowns and 1,317 total yards from scrimmage – all of which were Browns rookie records.

2011 (BROWNS)

Started all 16 games at right guard... Part of an offensive line that led the way for 100-yard rushing performances by Chris Ogbonnaya (115 yards vs. JAX 11/20) and Peyton Hillis (112 yards at BAL 12/24).

2010 (BROWNS)

Appeared in 10 games with one start at right guard... Inactive for the first six contests with an ankle injury... Made NFL debut playing in a reserve role on offense at NO (10/24)... Made first NFL start at JAX (11/21).

COLLEGE

Appeared in 42 games at Arizona State from 2006-09, finishing his career with 33 consecutive starts... Saw action at both guard and tackle with 17 starts at left guard, 12 at left tackle and four at right tackle... Started all 12 games at left tackle as a senior and earned second-team All-Pac-10 honors... Served as a team captain and helped the Sun Devils reduce their number of sacks allowed from 34 in 2008 to 27 in 2009... Started the first eight games at left guard and the last four at right tackle en route to an honorable mention All-Pac-10 selection in 2008... Played in all 13 games, with nine starts as a sophomore... Appeared in five games as a redshirt freshman... Graduated with a degree in interdisciplinary studies.

PERSONAL

Attended Farrington H.S. in Honolulu, Hawaii, where he was a two-time Scholar-Athlete of the Year... As a senior, earned first-team all-state honors... Was a two-time team captain... Selected to play in the Hawaii Classic All-Star football game and served as captain of the East team... Cousin, Saute Sapolu, played defensive end at ASU from 1985-88... Placed second in the Hawaii Strong Man Competition when he was 16 (16-18-year-old age bracket) and won the 2005 Hawaii Strongest Teen competition... Full name: Shawn Sisifo Lauvao (pronounced luh-VOW)... Born Oct. 26, 1987 in Honolulu, Hawaii.

77 SHAWN LAUVAO

COMMUNITY

Was extremely active with the Washington Redskins Chartiable Foundation and his teammates' initiatives in his first season in Washington in 2014... Participated in Robert Griffin III's Friday Night Lights camp for 300 boys and girls at Anacostia (D.C.) High School... Served as a celebrity waiter at Ruth's Chris Steak House to benefit teammate Ryan Kerrigan's Blitz for the Better foundation... Taught children the importance of exercising for 60 minutes a day at Andrews Air Force Base for the Redskins Salute to Play 60 event... Encouraged students at Dumfries (Va.) Elementary to exercise for 60 minutes and read for 20 minutes every day... Helped bring joy to 31 women battling breast cancer at the team's annual All-Star Survivors Celebration... Reminded high school football players of the importance of pursing an education and staying out of trouble at the Redskins 4th and Life forum... Coached women through football drills at Redskins Park on WOW Ladies Night Out... Participated in the Get the Ball Rolling Flag Football Experience with 120 middle school students at Redskins Park... Visited pediatric patients at Georgetown Hospital in a full Rick James costume with teammates Alfred Morris and Darrel Young... Helped raise \$10,000 and donated holiday food baskets for servicemen and women at the USO Turkeys for Troops event... Distributed Thanksgiving food to 3,000 Prince George's County residents in need at the team's annual Harvest Feast... Helped renovate Leckie Elementary School's library in Washington, D.C.... Distributed winter coats and Redskins knit hats and scarves to over 300 children from the Maryland, D.C. and Virginia areas at the Covered for the Holidays event... In 2015, visited Redskins Read Challenge winners from Roscoe R. Nix elementary school and also interacted with nearly 400 children who competed in drills and activities at the Play 60 Military Challenge at Fort Belvoir, Va.

YEAR-BY-YEAR STATS

GAMES/STARTS

UANIEU/	UIANIU		
Year	Team	G	GS
2010	Cle	10	1
2011	Cle	16	16
2012	Cle	16	16
2013	Cle	11	11
2014	Was	15	15
2015	Was	3	З
2016	Was	6	6
Career		77	68



SPENCER LONG

6-5 // 324 3rd NFL Season // Nebraska

DOB: Nov. 8, 1990 // Elkhorn (Neb.) H.S.

MILESTONES

NFL debut: 9/21/14 (at PHI)... First NFL start: 10/4/15 (vs. PHI)

TRANSACTIONS

Originally selected by the Washington Redskins in the third round (78th overall) of the 2014 NFL Draft.

PRO

Enters 2016 having previously appeared in 18 regular season games with 13 starts in his first two seasons from 2014-15.

YEAR-BY-YEAR

2016 (REDSKINS)

Played on special teams vs. PIT (9/12) and vs. DAL (9/18)... Contributed extensively at center following an injury to Kory Lichtensteiger in a win at NYG (9/25)... After starting 13 games at guard in 2015, made his first start at center in a win vs. CLE (10/2)... Started at center in a win at BAL (10/9)... Started at center in a win vs. PHI (10/16), guiding the offense to 230 rushing yards, its highest total since 2012... Started at center in a 417-yard offensive performance at DET (10/23).

2015 (REDSKINS)

Started all 13 regular season games in which he appeared and started his first career postseason contest... Inactive vs. MIA (9/13), vs. STL (9/20) and at NYG (9/24)... Made first NFL start at left guard vs. PHI (10/4), helping the offense go 90 yards on its final drive for a come-from-behind victory... Started at left guard at ATL (10/11) and at NYJ (10/18)... Started at left guard in the largest comeback win (24 points) in team history vs. TB (10/25)... Started at left guard at NE (11/8)... Started at left guard vs. NO (11/15), blocking for the Redskins' first combined 300-yard passing game/200-yard rushing game since Super Bowl XXII... Started at left guard at CAR (11/22)... Started at left guard and helped Kirk Cousins throw for his fourth 300-yard game of the season in a win vs. NYG (11/29)... Started at left guard vs. DAL (12/7)... Started at left guard in a win at CHI (12/13)... Started at left guard for Cousins' team-record-setting sixth 300-yard passing game of the season in a win vs. BUF (12/20)... Started at left guard in a division-clinching win at PHI (12/26)... Started at left guard in regular season finale at DAL (1/3)... Started at left guard in NFC Wild Card Round vs. GB (1/10).

2014 (REDSKINS)

Played in five games as a rookie... Inactive at HOU (9/7) and vs. JAX (9/14)... Made NFL debut on special teams at PHI (9/21)... Played on offense and special teams vs. NYG (9/25)... Inactive vs. SEA (10/6), at ARI (10/12), vs. TEN (10/19), at DAL (10/27), at MIN (11/2) and vs. TB (11/16)... Active but did not play at SF (11/23)... Inactive at IND (11/30)... Active but did not play vs. STL (12/7)... Appeared on special teams at NYG (12/14)... Contributed on offense and special teams vs. PHI (12/20) and vs. DAL (12/28).

COLLEGE

Played at Nebraska from 2009-13. blossoming from a walkon into starting all 33 career games in which he played for the Huskers... As a senior in 2013, started the first six games at right guard before suffering a knee injury at Purdue... In 2012, was a consensus first-team All-Big Ten honoree after starting every game at right guard for a second straight season and helping the Nebraska offense lead the Big Ten in both rushing offense and total offense. Earned second-team All-American honors from the Associated Press and Walter Camp... Started every game in 2011, helping the Huskers top 200 rushing yards seven times, including a trio of 300-yard rushing games (Washington, Wyoming and a season-high 346 yards at Minnesota). Earned second-team All-Big Ten honors from the media... Redshirted as a walk-on in 2009 and did not appear in game action in 2010... One of 16 football student-athletes to earn prestigious National Football Foundation Scholar-Athlete Awards, which carries an \$18,000 postgraduate scholarship, which he intends to put toward medical school.

PERSONAL

Attended Elkhorn (Neb.) H.S., where he helped the Antlers to a 7-3 record in their first season of Class A participation in 2008... Was an honorable-mention all-area selection... Was also a member of the Antlers' 2008 state championship baseball team. Thrice named an Academic All-Big Ten selection and was a Capital One/CoSIDA First-Team Academic All-American in 2013... Son of Doug and Ann Long. Brother, Jake, was his teammate at Nebraska... Born Nov. 8, 1990.

COMMUNITY

Quickly became involved in the community as a rookie in 2014... Raised money for Redskins Read book drive to help promote literacy... Assisted teammate Tyler Polumbus at Tyler's Kids Outreach Extreme Recess, a football camp for children with physical and developmental disabilities... Stressed the importance of staying on the right path on a panel at the Fairfax Juvenile Detention Center... Visited hematology patients at a Washington, D.C. Ronald McDonald House... Welcomed Richmond children to training camp at the Bon Secours training camp facility in Richmond... Greeted fans before a cooking demonstration and Q&A about healthy eating habits at Fit Fest in Richmond... Participated in the Draft Day Party and inaugural Redskins Golf Classic in 2015.

YEAR-BY-YEAR STATS

GAMES/	/STARTS		
Year	Team	G	GS
2014	Was	5	0
2015	Was	13	13
2016	Was	7	4
Career		25	17
POSTSE	ASON		
Year	Team	G	GS
2015	Was	1	1
Career		1	1

COLT McCOY

6-1 // 215 7th NFL Season // Texas

DOB: Sept. 5, 1986 // Jim Ned H.S. (Tuscola, Texas)

MILESTONES

NFL debut: 10/17/10 (at PIT)... First NFL start: 10/17/10 (at PIT)... Redskins debut: 10/19/14 (vs. TEN)... First win as starter: 10/24/10 (at NO, 30-17)... First fourth-quarter comeback win: 9/25/11 (at MIA, 17-16)... First completion: 10/17/10 (at PIT, 8 yards to Brian Robiskie)... First passing TD: 10/17/10 (at PIT, 12 yards to Benjamin Watson)... First multi-passing TD game: 12/19/10 (at CIN, 2)... First 300 yard passing game: 10/2/11 (vs. TEN, 350)... First rushing touchdown: 11/7/10 (vs. NE, 16 yards)

TRANSACTIONS

Originally selected by the Cleveland Browns in the third round (85th overall) of the 2010 NFL Draft... Traded to the San Francisco 49ers on April 1, 2013... Signed with the Washington Redskins as an unrestricted free agent on April 3, 2014... Re-signed with the Redskins on March 19, 2015... Re-signed with the Redskins on March 9, 2016.

PRO

Enters 2016 having previously appeared in 35 regular season games with 25 starts, completing 508-of-842 passes (60.3 percent) for 5,586 yards with 26 touchdowns as of the conclusion of the 2015 season.

YEAR-BY-YEAR

2016 (REDSKINS) Active but did not play in Weeks 1-7.

2015 (REDSKINS)

Appeared in two regular season games in reserve, completing 7-of-11 passes for 128 yards and a touchdown... Active but did not play in Weeks 1-9... Saw action in reserve vs. ND (11/15)... Active but did not play in Weeks 11-16... Completed 7-of-11 passes for 128 yards with a touchdown in a little more than two quarters of play at DAL (1/3). Completed a 71-yard touchdown pass to Rashad Ross, the longest completion of his career... Active but did not play in NFC Wild Card Round vs. GB (1/10).

2014 (REDSKINS)

Appeared in five games with four starts, completing 91-of-128 passes (71.7 percent) for 1,057 yards with four touchdowns and a team-high passer rating of 96.4... Inactive at HOU (9/7), vs. JAX (9/14). Active but did not play at PHI (9/21), vs. NYG (9/25), vs. SEA (10/6) and at ARI (10/12)... Entered in relief vs. TEN (10/19) and completed 11-of-12 passes for 128 yards with one touchdown and a passer rating of 138.9. Engineered the second fourth-quarter comeback win of his career and his first since Sept. 25, 2011 vs. Miami as a member of the Cleveland Browns. With a 70-yard touchdown pass to Pierre Garcon on his first attempt, became the first Redskins player to throw a touchdown pass on his first pass attempt with the team since wide receiver Brandon Banks (Dec. 11, 2011 vs. NE)... Made his first start as a member of the Redskins in overtime win at DAL (10/27), his first NFL start since Dec. 8, 2011 as a member of the Cleveland Browns. Completed 25-of-30 passes for 299 yards and a passer rating of 94.3. Completion percentage of 83.3 was the highest of his career among games he has started and was the fourth-highest completion percentage

by a Redskins quarterback with at least 20 attempts since the 1970 AFL-NFL merger. Scored on a seven-yard run in the third quarter, the second rushing touchdown of his career and his first since Nov. 7, 2010 as a member of the Browns. Earned GMC Never Say Never Moment of the Week for his performance... Active but did not play at MIN (11/2), vs. TB (11/16) and at SF (11/23)... Started at IND (11/30) and completed 31-of-47 passes with a passer rating of 113.1 and set career highs in passing vards (392) and passing touchdowns (three). The 300-yard passing effort was the second of his career and his first since Oct. 2, 2011... Started and completed 20-of-32 passes for 199 yards with two interceptions vs. STL (12/7)... Started and completed four-of-seven passes for 39 yards at NYG (12/14) before exiting the game with a neck injury. Also recorded a 19-yard run, his longest rush since posting a career-long 20-yarder as a member of the Cleveland Browns on Nov. 27. 2011.

2013 (49ERS)

Appeared in relief in four games, throwing one pass — a 13yard completion to Bruce Miller at JAX (10/27).

2012 (BROWNS)

Saw action in three games... Completed 9-of-17 attempts for 79 yards and one touchdown in an appearance at DEN [12/23].

2011 (BROWNS)

Started all 13 games in which he appeared... Completed 265-of-463 passes for 2,733 yards with 14 touchdowns and 11 interceptions... Threw a touchdown pass in each of the Browns' first five games, the first Brown to do so since Derek Anderson in 2007... Completed 19-of-39 passes for 210 yards and two touchdowns vs. MIA (9/25), as he completed a 14-yard touchdown pass to WR Mohamed Massaquoi with :43 remaining in regulation to lift the Browns to a 17-16 victory. Connected on 9-of-13 passes for 75 yards on the game-winning drive... Set Browns single-game records with 40 completions and 61 attempts for a career-high 350 yards vs. TEN (10/2). His 350 yards passing were the most by a Brown since Derek Anderson threw for 364 yards in November 2007... Tied his career-high for touchdown passes in a game with two in four contests.

2010 (BROWNS)

Played in eight games, starting all eight... Completed 135of-222 passes for 1,576 yards and six touchdowns, setting a Browns rookie record with a 60.8 completion percentage and 74.5 passer rating. Led all NFL rookies in completion percentage... Made NFL debut at PIT (10/17), completing 23of-33 passes for 281 vards and one touchdown. Also added 22 yards rushing on four carries... Earned his first win as an NFL starter at NO (10/24), as he completed 9-of-16 passes for 74 yards in a 30-17 victory. Also caught his first career pass for a 13-yard gain from RB Peyton Hillis... Recorded a 101.6 QB rating vs. NE (11/7), completing 14-of-19 passes for 174 yards while adding his first career rushing touchdown, a 16-yard scamper, to help beat the Patriots... Threw for 241 yards on 17-of-28 passing with a touchdown and carried four times for a career-high 39 yards at JAX (11/21)... Completed 19-of-25 passes for 243 yards with two touchdowns, resulting in a career-high passer rating of 132.6 at CIN (12/19).

16 COLT McCOY

COLLEGE

Starred at Texas from 2006-09, earning 45 victories in 53 career starts to finish as the winningest guarterback in NCAA history at the time... Completed 1,157-of-1,645 passes for 13,253 yards with 112 touchdowns and 45 interceptions, while adding 447 rushes for 1,571 yards and 20 touchdowns... At the time, was the only quarterback in college annals to win at least 10 or more games in each of his four seasons... Finished his collegiate career owning 47 school records... Career pass completion percentage of 70.33 ranked second in NCAA history behind Colt Brennan (70.39)... His 13,253 passing yards ranked sixth in college football annals and his 112 passing touchdowns ranked seventh all-time in NCAA history... As a senior in 2009, received the Maxwell Award, Davey O'Brien Award and Johnny Unitas Golden Arm Award. Also was named the Big-12 Player of the Year... Completed 332-of-470 passes for 3,521 yards, 27 touchdowns and 12 interceptions in 2009... In 2008, completed a school-record 332 completions on 433 attempts, setting an NCAA season-record with his completion percentage of 76.67 and threw for a career-high 3,859 yards and 34 touchdowns... Completed 276-of-424 passes for 3,303 yards, 22 touchdowns and a passer rating of 139.16 in 2007... Named Big 12 Offensive Freshman of the Year and All Big-12 Second Team, completing 217-of-318 passes for 2,570 yards and 29 touchdowns in 2006.

PERSONAL

Attended Jim Ned H.S. in Tuscola, Texas, where his father, Brad, served as head coach of the football team. Was a twotime Associated Press 2A Offensive MVP and first-team allstate pick... Finished his prep career as the all-time leading passer in Texas 2A history and sixth overall across all size classifications in Texas history, completing 536-of-849 pass attempts for 9,344 yards. and 116 touchdowns... Was also a four-year starter in basketball and was an all-state selection as a junior... Was a three-time regional qualifier in track, including the mile relay and 110M hurdles. His wife, Rachel, was a middle-distance track and field athlete for Baylor University... Grandfather, Burl McCoy, is a member of the Abilene Christian University Sports Hall of Fame for his exploits both as an athlete and as the former women's basketball coach... Brother, Case, played quarterback at Texas as well... Graduated with a degree in sports management... Born Daniel Colt McCoy on Sept. 5, 1986 in Hobbs, N.M.

COMMUNITY

Participated in the inaugural WOW Wives Runway Show to benefit the Washington Redskins Charitable Foundation... Engaged with the Redskins community to celebrate the organization at the Burgundy & Gold Banquet... Played alongside fans at the inaugural Redskins Golf Classic... Met with a select group of high school football players in the Washington, D.C., area to watch the movie 'My All American'... Ate dinner with 31 women battling breast cancer during the All-Star Survivors Celebration... In 2014, participated in Robert Griffin III's Friday Night Lights camp for 300 boys and girls at Anacostia (D.C.) High School, volunteered at the Redskins' annual All-Star Survivors Celebration, participated in the Get the Ball Rolling Flag Football Experience with 120 middle school students at Redskins Park and distributed Thanksgiving food to 3,000 Prince George's County residents in need at the team's annual Harvest Feast.

CAREER HIGHS

SINGLE-GAME

Pass Attempts: Pass Completions: Yards Passing: Long (Passing): Passing TD: Passer Rating: Carries: Rushing Yards: Long (Rushing): Rushing TD: 61, vs. Tennessee [10/2/11] 40, vs. Tennessee [10/2/11] 392, at Indianapolis [11/30/12] 71t, at Dallas [1/3/16] 3, at Indianapolis [11/30/12] 138.9, vs. Tennessee [12 att., 10/19/14] 9, vs. Seattle [10/23/11] 39, at Jacksonville [11/21/10] 20, at Cincinnati [11/27/11] 1, twice, last at Dallas [10/27/14]

YEAR-BY-YEAR STATS

PASSIN		_			-							— .
Year	Team	G	GS	Att	Comp	Pct	Yds	Yd/A	TD	Int	Lg	Rate
2010	Cle	8	8	222	135	60.8	1576	7.1	6	9	47	74.5
2011	Cle	13	13	463	265	57.2	2733	5.9	14	11	56	74.6
2012	Cle	3	0	17	9	52.9	79	4.6	1	0	21	85.2
2013	SF	4	0	1	1	100.0	13	13	0	0	13	118.8
2014	Was	5	4	128	91	71.1	1057	8.3	4	З	70t	96.4
2015	Was	2	0	11	7	63.6	128	11.6	1	0	71t	133.9
Career		35	25	842	508	60.3	5586	6.6	26	23	71t	78.9
RUSHII	NG											
Year	Team	Att	Yds	Avg	Lg	TD						
2010	Cle	28	136	4.9	18	1						
2011	Cle	61	212	3.5	20	0						
2012	Cle	4	15	3.8	15	0						
2013	SF	6	-6	-1	-1	0						
2014	Was	16	66	4.1	20	1						
	Was	З	-3	-1	-1	0						
2015		118	420	3.6	20	2						

Fourth Quarter Comeback Wins: 2 (9/25/11 vs. MIA, 10/19/14 vs. TEN)

300-Yard Passing Games: 2 (1 in 2011, 1 in 2014)



MORGAN MOSES

6-6 // 335 3rd NFL Season // Virginia

DOB: March 3, 1991 // Meadowbrook H.S. (Richmond, Va.)

HONOR ROLL

Redskins Ed Block Courage Award (2015)

MILESTONES

NFL debut: 9/14/14 (vs. JAX)... First NFL start: 11/24/14 (at SF)

TRANSACTIONS

Originally selected by the Washington Redskins in the third round (66th overall) of the 2014 NFL Draft.

PRO

Enters 2016 having previously appeared in 24 regular season games with 17 starts across his first two seasons from 2014-15.

YEAR-BY-YEAR

2016 (REDSKINS)

Started at right tackle vs. PIT (9/12) and helped the Redskins hold the Steelers without a sack on 43 team pass attempts... Started at right tackle vs. DAL (9/18), helping the offense post 432 yards of offense... Started at right tackle in a win at NYG (9/25), contributing to a 403-yard effort... Started at right tackle in wins vs. CLE (10/2) and at BAL (10/9)... Started at right tackle in a win vs. PHI (10/16), guiding the offense to 230 rushing yards, its highest total since 2012... Started at right tackle in a 417-yard offensive performance at DET (10/23).

2015 (REDSKINS)

Earned the Redskins' 2015 Ed Block Courage Award, earning the starting right tackle role a year after a Lisfranc injury prematurely ended his rookie season... Started all 16 regular season games and one postseason game at right tackle... Rapid recovery and progression in training camp allowed the team to move No. 5 overall pick Brandon Scherff to right guard and create a young, promising right side of the offensive line... Started at right tackle and helped the Redskins rush for 161 yards vs. MIA (9/13)... Helped the Redskins post 182 rushing yards in a start at right tackle vs. STL (9/20)... Started at right tackle vs. NYG (9/24)... Started at right tackle vs. PHI (10/4), helping the offense go 90 yards on its final drive for a come-from-behind victory... Started at right tackle at ATL (10/11) and at NYJ (10/18)... Started at right tackle in the largest comeback win (24 points) in team history vs. TB (10/25)... Started at right tackle at NE (11/8)... Started at right tackle vs. NO (11/15), blocking for the Redskins' first combined 300-yard passing game/200-yard rushing game since Super Bowl XXII... Started at right tackle at CAR (11/22)... Started at right tackle and helped Kirk Cousins throw for his fourth 300-yard game of the season in a win vs. NYG (11/29)... Started at right tackle vs. DAL (12/7)... Started at right tackle in a win at CHI (12/13)... Started at right tackle for Cousins' team-record-setting sixth 300yard passing game of the season in a win vs. BUF (12/20)... Started at right tackle and fought through an ankle injury in a division-clinching win at PHI (12/26)... Started at right tackle in regular season finale at DAL (1/3)... Started at right tackle in NFC Wild Card Round vs. GB (1/10).

2014 (REDSKINS)

Played in eight games and made one start as a rookie... Inactive at HOU (9/7)... Made NFL debut vs. JAX (9/14)... Inactive at PHI (9/21)... Contributed on special teams vs. NYG (9/25)... Saw action on offense and special teams vs. SEA (10/6)... Inactive at ARI (10/12) and vs. TEN (10/19)... Played on special teams at DAL (10/27) and at MIN (11/2)... Saw significant action in relief of an injured Trent Williams vs. TB (11/16)... Made first career NFL start at left tackle and helped Alfred Morris post 125 rushing yards at SF (11/23)... Contributed on special teams at IND (11/30)... Active but did not play vs. STL (12/7)... Placed on Reserve/Injured list on Dec. 11.

COLLEGE

Played at Virginia from 2010-13, starting 43 of the 48 career games in which he played — 30 at right tackle and 12 at left tackle... Received All-ACC third-team honors as a senior in 2013 while helping Kevin Parks become the Cavaliers' first 1,000-yard rusher in a season since 2004... Was a Coaches All-ACC honorable mention selection as a junior in 2012, starting 11 of 12 games and helping UVA amass more than 500 yards of total offense multiple times in a season for the first time since 2004... Was one of 13 players to start all 13 games for the Cavaliers in 2011... Appeared in 11 of Virginia's 12 games as a freshman, making his collegiate debut against Richmond. Made first collegiate start against UNC, becoming the seventh true freshman nationally to start at offensive tackle in 2010 when he started at right tackle against the Tar Heels.

PERSONAL

Attended Meadowbrook H.S. in Richmond, Va., and also played prep football at Fork Union Military Academy in 2009... Two-time all-state, all-region and all-district selection... Multiple-time Richmond Times-Dispatch first-team All-Met selection... Was a Parade and SuperPrep All-American who was rated as a four-star prospect by Rivals.com and Scout.com... Listed as the No. 2 player in Virginia for the class of 2009 by Rivals.com... Visited hematology patients at a Washington, D.C. Ronald McDonald House and also stressed the importance of staying on the right path on a panel at the Fairfax Juvenile Detention Center in 2014... Son of Marion and Morris Moses... Has three children, Isaiah Moses, Jerimah Moses and Natalia Carter... Born March 3, 1991.

YEAR-BY-YEAR STATS

GAMES	/STARTS		
DAMES,	JIAKIJ		
Year	Team	G	GS
2014	Was	8	1
2015	Was	16	16
2016	Was	7	7
Career		31	24
Garcer		01	L-7
POSTSE	ASON		
Year	Team	G	GS
2015	Was	1	1
Career		1	1
Laiter		1	1







6-5 // 290 3rd NFL Season // Stanford

DOB: Dec. 22, 1990 // Brophy College Prep (Phoenix, Ariz.)

MILESTONES

NFL debut: 9/7/14 (at HOU)... First NFL start: 10/27/14 (at DAL)... First sack: 11/2/14 (at MIN, Teddy Bridgewater)

TRANSACTIONS

Originally selected by the Washington Redskins in the second round (47th overall) of the 2014 NFL Draft.

PRO

Enters 2016 having appeared in 31 regular season games with 23 starts from 2014-15, being credited by STATS, LLC with 64 tackles (34 solo), 6.0 sacks, three forced fumbles and three fumble recoveries in his first two seasons.

YEAR-BY-YEAR

2016 (REDSKINS)

Contributed on defense and special teams vs. PIT [9/12]... Recorded six tackles (three solo) including a career-high 2.0 sacks and a forced fumble vs. DAL (9/18)... Posted four tackles (one solo) and notched a sack-fumble in a second straight game in a win at NYG (9/25)... Recorded five solo tackles and posted a sack for a third consecutive game for the first time in his career in a win vs. CLE (10/2)... Registered three tackles (two solo) including a half-sack in a win at BAL (10/9)... Made two tackles including a half-sack in a win vs. PHI (10/16)... Recorded two solo tackles including a sack-fumble at DET (10/23).

2015 (REDSKINS)

Recorded career highs in games played [16], starts [15], sacks (3.5) and fumble recoveries (two). Also started his first career playoff game... Contributed three assisted tackles in a start vs. MIA (9/13)... Recorded two tackles (one solo) in a win vs. STL (9/20)... Added three assisted tackles at NYG (9/24)... Notched two tackles (one solo) vs. PHI (10/4), also adding a sack and a fumble recovery on a last-ditch crossfield lateral to end the game... Posted four tackles (two solo) at ATL (10/11)... Added an assisted tackle at NYJ (10/18) and vs. TB (10/25)... Recorded three tackles at NE (11/8)... Registered five tackles (one solo) and a half-sack in a win vs. NO (11/15)... Recorded three tackles (two solo) at CAR (11/22)... Contributed on defense and special teams in a win vs. NYG (11/29)... Posted two solo tackles and a sack vs. DAL (12/7)... Set a new single-season career high by pushing his sack total to 3.5 with a 10-yard sack in a win at CHI (12/13). Forced and recovered a fumble on the play... Posted a solo tackle in a win vs. BUF (12/20)... Contributed on defense and special teams in a division-clinching win at PHI (12/26)... Recorded a solo tackle for loss at DAL (1/3)... Made a solo stop in NFC Wild Card Round vs. GB (1/10).

2014 (REDSKINS)

Played in 15 games with eight starts as a rookie, compiling 32 tackles (22 solo), 2.5 sacks, two forced fumbles and a fumble recovery as a rookie... Contributed on defense and special teams in NFL debut at HOU (9/7) and vs. JAX (9/14)... Made one solo tackle at PHI (9/21)... Recorded a career-high four tackles (one solo) vs. NYG (9/25)... Added a solo tackle vs. SEA (10/6)... Contributed on defense at ARI (10/12)... Made three tackles (one solo) vs. TEN (10/19)... Made first career start in an overtime win at DAL (10/27), adding a solo tackle and the first fumble recovery and pass defensed of his career... Started and contributed four tackles (three solo) including his first NFL sack at MIN (11/2)... Started and recorded a sack for a second consecutive game among his two tackles vs. TB (11/16)... Started and registered five tackles (four solo) and a forced fumble at SF (11/23)... Started and made three solo tackles at IND (11/30)... Started and added three tackles (two solo) including a split-sack with Jason Hatcher... Started and posted six tackles (four solo) at NYG (12/14)... Started and exited the game with an injury vs. PHI (12/20)... Made three assisted tackles at NE (11/8).

COLLEGE

Played at Stanford from 2009-13, starting 42 of the 44 career games in which he appeared... Finished career with 32.5 career sacks (third in Stanford history) and 52.5 career tackles for loss (fifth)... Was a consensus All-American as a redshirt senior in 2013, earning first-team honors from Walter Camp, AFCA, FWAA, SI.com, ESPN.com, Phil Steele and The Sporting News, as well as second-team honors from the Associated Press, USA Today, Athlon Sports and CBSSports. com after leading the nation with 15.0 sacks. Team captain recorded 62 tackles (37 solo), two forced fumbles, six pass breakups and one blocked kick in addition to adding a 30yard interception return for touchdown against Washington State... Was an All-Pac-12 performer at defensive end in 2012, starting all 14 games and leading the Cardinal with 10.0 sacks, the program's most since 2004. Notched his first career interception at Washington and returned it 40 yards for a touchdown... Started all 13 games and posted 40 tackles and 6.5 sacks in 2011... Limited by injury to two games in 2010 after not appearing in game action in 2009... Also participated in track and field in spring 2011, throwing a 158-5 in discus at the Payton Jordan Invitational.

PERSONAL

Attended Brophy College Preparatory in Phoenix, where he was the Arizona Republic All-State Defensive Player of the Year in 2008... Posted 59 tackles, 9.5 sacks, three fumble recoveries and two blocked field goals as a team captain as a senior... Helped team to runner-up Arizona Division 5A1 finish as a senior one year after winning a state title as a junior... Also lettered in basketball and track. Was a state champion in discus after throwing 193, a school record... Rated as the nation's 41st-best strong side defensive end and 19th-best recruit in Arizona by Rivals.com... Majored in science, technology and society and minored in political science... Full name: Trenton Allen Murphy... Son of Jerry and Laurie Murphy... Has five sisters and one brother. Older sister, Kayli, played basketball at Arizona State and played professionally in Germany. His younger brother, Connor, is committed to play football at USC... Born Dec. 22, 1990.

93 TRENT MURPHY

COMMUNITY

In 2015, met with and congratulated winners of the Redskins Read School Challenge, welcomed 1,100 children into the Redskins locker room at FedExField to meet Santa and take home toys for Christmas at Skins Santa Shoppe, played alongside fans at the inaugural Redskins Golf Classic and interacted with children during training camp at the Redskins All-Star Experience... Was active with the Washington Redskins Charitable Foundation as a rookie in 2014... Raised money for Redskins Read book drive to help promote literacy... Stressed the importance of staying on the right path on a panel at the Fairfax Juvenile Detention Center... Visited hematology patients at a Washington, D.C. Ronald McDonald House... Greeted fans before a cooking demonstration and Q&A about healthy eating habits at Fit Fest in Richmond... Welcomed Richmond children to training camp at the Bon Secours training camp facility in Richmond... Helped provide school supplies and clothes to hundreds of kids in Richmond for the Back to School Shopping Spree presented by Macy's... Taught children the importance of exercising for 60 minutes a day at Andrews Air Force Base for the Redskins Salute to Play 60 event... Coached women through football drills at Redskins Park on WOW Ladies Night Out... Welcomed and distributed toys for 1,100 children in the Redskins' locker room at FedExField at the team's annual Skins Santa Shoppe.

YEAR-BY-YEAR STATS

DEFENSE

Year	Team	G	GS	Tack	Solo	Sack	INT	PD	
2014	Was	15	8	32	22	2.5	0	1	
2015	Was	16	15	32	12	3.5	0	0	
2016	Was	7	Ο	22	13	6	0	0	
Career		38	23	86	47	12	0	1	

*Tackle stats according to STATS, LLC

ADDITIONAL

FF-FR: 2-1 in 2014, 1-2 in 2015, 3-0 in 2016

POSTSEASON

Year	Team	G	GS	Tack	Solo	Sack	INT	PD	
2015	Was	1	1	1	1	Ο	0	0	
Career		1	1	1	1	0	0	0	

CAREER HIGHS

SINGLE-GAME

Total Tackles: Solo Tackles: Sacks: Forced Fumbles: Fumble Recoveries: 6, twice, last vs. Dallas (9/18/16) 4, twice, last at NY Giants (12/14/14) 2, vs. Dallas (9/18/16) 1, six times, last at Detroit (10/23/16) 1, three times, last at Chicago (12/13/15)



6-0 // 200 5th NFL Season // Coastal Carolina

DOB: Dec. 15, 1987 // Greenwood (S.C.) H.S.

HONOR ROLL

Pro Bowl selection (2015 season) First-team Associated Press All-Pro (2015) PFWA All-NFL and All-NFC Team (2015) 2015 PFWA Co-Most Improved Player NFL Top 100 Players [No. 11 in 2015]

MILESTONES

NFL debut: 9/9/12 (at TB)... First NFL start: 9/9/12 (at TB)... Redskins debut: 9/12/16 (vs. PIT)... First INT: 10/28/12 (at CHI, Jay Cutler)... First INT TD: 9/13/15 (at JAX, Blake Bortles)... First FF: 12/7/14 (at NO, Mark Ingram)

TRANSACTIONS

Originally selected by the Carolina Panthers in the fifth round (143rd overall) of the 2012 NFL Draft... Received franchise tag from Panthers on March 1, 2016... Became unrestricted free agent after rescission of the franchise tag by the Panthers on April 20, 2016... Signed with the Washington Redskins as an unrestricted free agent on April 22, 2016.

PRO

Joined the Redskins during the 2016 offseason having previously appeared in 53 regular season games with 38 starts from 2012-15... Recorded 178 tackles (136 solo), 36 passes defensed, seven interceptions (two returned for touchdowns), four forced fumbles and three fumbles recovered in four seasons with Carolina... Signed with Washington having also started all five previous career postseason contests in which he has appeared, including Super Bowl 50.

YEAR-BY-YEAR

2016 (REDSKINS)

Made Redskins debut vs. PIT (9/12), posting six tackles (three solo) and two passes defensed... Posted five tackles, a forced fumble and a career-high-tying three passes defensed vs. DAL (9/18)... Recorded six tackles (five solo) and two passes defensed in a win at NYG (9/25)... Notched six tackles (four solo) and his first interception as a member of the Redskins in a win vs. CLE (10/2)... Recorded one solo tackle while fighting through a wrist injury in a win at BAL (10/9)... Added two tackles in a win vs. PHI (10/16)... Made one solo tackle prior to exiting with a concussion at DET (10/23).

2015 (PANTHERS)

Started 16 games at cornerback, earning first-team AP and PFWA All-Pro honors and sharing Co-Most Improved Player honors with Redskins QB Kirk Cousins... Established career highs with four interceptions, including two returned for touchdowns (tied for NFL lead), 16 passes defensed, three forced fumbles and two fumble recoveries. Added 55 tack-les... Key member of unit that finished in the top 10 in the NFL in total defense for the fourth consecutive year. Helped Carolina lead the NFL in interceptions (24), takeaways (39), points off turnovers (148) and turnover differential (+20) and opponent passer rating (73.5)... Named NFC Defensive Player of the Month for September, tying for the NFL lead with two interceptions and posting 15 tackles, three passes defensed, one forced fumble and one fumble recovery as the

Panthers finished the month 3-0. Became the first defensive back in team history to be named Defensive Player of the Month... Scored first career touchdown at JAX (9/13) when he intercepted a pass by Jaquars quarterback Blake Bortles and returned it 30 yards for the score. Also forced and recovered a fumble by Jaguars wide receiver Allen Hurns, becoming only player in the 25 seasons to have an interception return touchdown, forced fumble and fumble recovery on Kickoff Weekend... Intercepted a pass by Saints quarterback Luke McCown vs. NO (9/27) in the end zone with 1:09 left in the game to seal the victory... Earned first career NFC Defensive Player of the Week honor after intercepting Buccaneers quarterback Jameis Winston twice at TB (10/4). Returned first interception 46 yards for a touchdown and established a career high with three passes defensed... Became the first player in franchise history to record four interceptions in first four games of a season and first NFL cornerback with two interception return touchdowns in the first four games of a season since Charles Woodson in 2008... Matched career high with three passes defensed vs. IND (11/2)... Forced a fumble vs. WAS (11/22)... Forced a fumble by Giants wide receiver Odell Beckham, Jr. at NYG (12/20)... Recovered a fumbled snap by Falcons quarterback Matt Ryan at ATL (12/27)... Started at cornerback in NFC Divisional Playoff vs. SEA (1/17), NFC Championship vs. ARI (1/24) and Super Bowl 50 vs. DEN (2/7), recording 10 tackles, one sack and four passes defensed in the postseason... Sacked Seahawks quarterback Russell Wilson for a 14-yard loss in NFC Divisional Round vs. SEA (1/10).

2014 (PANTHERS)

Played in 14 games with 10 starts and was inactive for two games for Carolina... Tied for second on the team with two interceptions and finished second with 11 passes defensed... Posted 38 tackles and one forced fumble... Started vs. CHI (10/5) before being inactive with a concussion at CIN (10/12) and at GB (10/19)... Started the final nine games of the regular season... Thwarted Seahawks scoring threat with interception of quarterback Russell Wilson in the end zone vs. SEA (10/26)... Punched the ball away from Saints running back Mark Ingram at NO (12/7)... Intercepted a pass by Browns quarterback Brian Hoyer vs. CLE (12/21)... Started NFC Wild Card game vs. ARI (1/3) and NFC Divisional Playoff at SEA (1/10)... Recorded five tackles and one pass defensed in the postseason... Part of defense that set an NFL record for the fewest yards allowed in a postseason game with 78 vs. ARI.

2013 (PANTHERS)

Played in seven games and was inactive for nine games... Recorded five tackles... Inactive for NFC Divisional game vs. SF (1/12).

2012 (PANTHERS)

Played in 16 games with starts in the first 12 as a rookie... Posted 74 tackles, one interception and a team-leading eight passes defensed... Joined fellow rookies Luke Kuechly and Amini Silatolu as opening day starters at TB (9/9)... Compiled a single-game career-high 11 tackles vs. NO (9/16)... Notched first career interception, picking off Bears quarterback Jay Cutler at CHI (10/28). Leaped in front of Bears wide receiver Brandon Marshall to snag the ball at the Panthers' three-yard line.

24 JOSH NORMAN

COLLEGE

Played in 46 games with 39 starts at Coastal Carolina, earning a scholarship after his sophomore season after joining the program as a walk-on... Was a two-time All-American and three-time All-Big South Conference honoree... Finished career first in conference and school history with 48 passes defensed and second with 13 interceptions. Also totaled 196 tackles and four forced fumbles and tied school record with four blocked kicks... As a senior in 2011, earned first-team All-American and first-team All-Big South Conference honors and became the first player from Coastal Carolina and only the second from the Big South Conference to play in the Senior Bowl. Played in 11 games with 10 starts, leading the team with 62 tackles and 14 passes defensed and tying for first with two interceptions... Was a first-team All-Big South Conference choice in 2010, posting 56 tackles, one forced fumble, one interception and a team-high 10 passes defensed in 12 games with 11 starts... As a sophomore in 2009, was a third-team All-American and first-team All-Big South Conference selection, setting conference and school records with eight interceptions in 11 starts. Paced the conference with 15 passes defensed... Played in 12 games with seven starts as a freshman in 2008. Collected 35 tackles, two interceptions and nine passes defensed.

PERSONAL

Attended Greenwood (S.C.) H.S., where he earned All-State honors on defense... Was also to named All-Lakeland Region 4A team on offense... Selected to play in the North-South All-Star Game... Was a member of the basketball, baseball and track teams throughout high school... Founded Starz 24, a non-profit committed to enriching the lives of the youth in Greenwood and other cities facing financial hardships and educational and community deficits... Majored in general studies... Son of Roy and Sandra Norman... Born Dec. 15, 1987.

YEAR-BY-YEAR STATS

DEFENSE

Year	Team	G	GS	Tack	Solo	Sack	INT	PD	
2012	Car	16	12	71	50	Ο	1	7	
2013	Car	7	0	4	З	0	Ο	Ο	
2014	Car	14	10	47	35	Ο	2	11	
2015	Car	16	16	56	48	Ο	4	18	
2016	Was	7	7	27	18	0	1	8	
Career		60	45	205	154	0	8	44	

*Tackle stats according to STATS, LLC

ADDITIONAL

FF-FR: 1-1 in 2014, 3-2 in 2015, 1-0 in 2016 **INT TD:** 2 in 2015

POSTSEASON

Year	Team	G	GS	Tack	Solo	Sack	INT	PD	
2014	Car	2	2	6	4	Ο	0	0	
2015	Car	З	З	9	6	1	0	4	
Career		5	5	15	10	1	0	4	

CAREER HIGHS

SINGLE-GAME

Total Tackles:	11, vs. NY Glants (9/20/12)
Solo Tackles:	8, vs. NY Glants (9/20/12)
Interceptions:	2, at Tampa Bay (10/4/15)
Passes Defensed:	3, twice, last vs. Dallas (9/18/16)
Forced Fumbles:	1, five times, last vs. Dallas (9/18/16)
Fumbles Recovered:	1, three times, last at Atlanta (12/27/15)



6-8 // 335 2nd NFL Season // Texas State

DOB: Oct. 27, 1985 // Bowie H.S. (Arlington, Texas)

MILESTONES

NFL debut: 9/16/12 (vs. WAS)... First NFL start: 10/18/15 (at NYJ)... Redskins debut: 9/13/15 (vs. MIA)

TRANSACTIONS

Originally entered the NFL with the Indianapolis Colts as a free agent on August 1, 2012... Waived by the Colts on September 1, 2012... Claimed off waivers by the St. Louis Rams on September 2, 2012... Waived by the Rams on September 27, 2012... Signed to the Rams' practice squad on September 30, 2012... Waived by the Rams on September 3, 2013... Signed with the New Orleans Saints on January 6, 2014... Waived by the Saints on September 9, 2014... Signed with the Washington Redskins on February 10, 2015... Waived by the Redskins on May 4, 2015... Signed with the Redskins on May 11, 2015.

YEAR-BY-YEAR

2016 (REDSKINS)

Contributed on special teams vs. PIT (9/12) and vs. DAL (9/18)... Played extensively at left tackle in a win at NYG (9/25) following a rash of injuries that forced Trent Williams to left guard... Contributed on offense and special teams in wins vs. CLE (10/2) and at BAL (10/9)... Had a key block as a sixth lineman on the Redskins' game-clinching 57-yard run vs. PHI (10/16)... Played on offense and special teams at DET (10/23).

2015 (REDSKINS)

Played in a career-high 13 regular season games with two starts and also made his postseason debut... Contributed in reserve vs. MIA (9/13)... Active but did not play vs. STL (9/20)... Played on special teams at NYG (9/24)... Active but did not play vs. PHI (10/4) and at ATL (10/11)... Made first NFL start at NYJ (10/18), opening the game at left tackle in place of an injured Trent Williams... Played on offense and special teams in the largest comeback win (24 points) in team history vs. TB (10/25)... Contributed on special teams at NE (11/8)... Played on offense and special teams in a win vs. NO (11/15)... Played on offense and special teams at CAR (11/22), vs. NYG (11/29), vs. DAL (12/7)... Saw extended action following various injuries to Morgan Moses in wins at CHI (12/13) and vs. BUF (12/20)... Contributed on offense and special teams in a division-clinching win at PHI (12/26)... Started at left tackle in place of Williams in regular season finale at DAL (1/3)... Contributed on special teams in NFC Wild Card Round vs. GB (1/10).

2014 (CFL/SAINTS)

Joined the Saints on Reserve/Future contract before eventually being waived after Week 1... Also spent part of the 2014 season on the practice roster of the CFL's Montreal Alouettes.

2013 (RAMS)

Spent the offseason with the team but was waived on Sept. 3.

2012 (AFL/COLTS/RAMS)

Signed with the San Antonio Talons of the AFL on April 26... Recorded one tackle and five receptions for 32 yards in 11 games with 10 for San Antonio... Entered the NFL as a free agent with the Colts on Aug. 1... Waived by Indianapolis on Sept. 1 but claimed a day later by St. Louis... Appeared in two games for St. Louis, making his NFL debut vs. WAS (9/16)... Waived by the Rams on Sept. 27 but signed to the team's practice squad on Sept. 30.

COLLEGE

Played at Texas State and Tarleton State during his collegiate career spanning 2003-06.

PERSONAL

Attended Bowie H.S. in Arlington, Texas, where he earned first-team all-area honors in 2002 and 2003... Last name pronounced "en-SECK-he"... Son of Diane Nsekhe... Born Oct. 27, 1985.

YEAR-BY-YEAR STATS

GAMES/START	5		
Year Tean	n G	GS	
2012 Stl	2	0	
2015 Was	13	2	
2016 Was	7	0	
Career	22	2	
POSTSEASON			
Year Tean	n G	GS	
2015 Was	1	D	
Career	1	0	



VINSTON PAINTER

6-4 // 322 2nd NFL Season // Virginia Tech

End Ni E Seuson // Virginia le

DOB: Oct. 11, 1989 // Maury H.S. (Norfolk, Va.)

NFL debut: 10/12/14 (vs. PIT)

TRANSACTIONS

MILESTONES

Originally selected by the Denver Broncos in the sixth round (173rd overall) of the 2013 NFL Draft... Waived by the Broncos on August 31, 2013... Signed to the Broncos' practice squad on September 1, 2013... Signed to the Broncos' active roster on January 14, 2014... Waived by the Broncos on August 30, 2014... Signed to the Broncos' practice squad on August 31, 2014... Signed to the Cleveland Browns' active roster on September 2, 2014... Waived by the Cleveland Browns on September 5, 2015... Signed to the New York Giants' practice squad on September 16, 2015... Released from the Giants' practice squad on September 29, 2015... Signed to the Miami Dolphins' practice squad on October 6, 2015... Waived by the Miami Dolphins on August 27, 2016... Claimed off waivers by the Washington Redskins on August 29, 2016... Waived on September 3, 2016... Signed to the Redskins' practice squad on September 4, 2016... Signed to the Redskins' active roster from the practice squad on September 27, 2016.

YEAR-BY-YEAR

2016 (DOLPHINS/REDSKINS)

Spent the offseason with the Dolphins before being claimed by the Redskins off waivers in the final week of the preseason... Signed to active roster on Sept. 27... Inactive in Weeks 4-7.

2015 (GIANTS/DOLPHINS)

Spent two weeks on the Giants' practice squad in September before joining the Dolphins' practice squad in October.

2014 (BRONCOS/BROWNS)

Played in three games in a reserve role for Cleveland... Made NFL debut vs. PIT (10/12)... Also appeared at JAX (10/19) and at BAL (12/28)... Spent training camp with Denver.

2013 (BRONCOS)

Spent the majority of the season on Denver's practice squad... Elevated to the active roster for the final two games, but did not play.

COLLEGE

Played collegiately at Virginia Tech from 2008-12, appearing in 32 career games with 13 starts... Started all 13 games as a senior in 2012. Earned honorable mention All-Atlantic Coast Conference by the league's coaches... Played in 11 contests as a junior in 2011... Played in four games as a sophomore in 2010... Played in three games at right guard during his redshirt freshman season in 2009... Practiced at defensive tackle during his redshirt season in 2008.

PERSONAL

Attended Maury H.S. in Norfolk, Va., where he was named first-team Group AAA all-state at offensive tackle by the Associated Press... Also received second-team all-district honors at defensive tackle... Earned first-team All-Tidewater and first-team All-Eastern District honors on the offensive line as both a junior and senior... Ranked the No. 14 offensive tackle in the country and the No. 5 player in the state of Virginia by Rivals.com... Graduated with a degree in apparel, housing and resource management (residential property management)... Son of Inez Painter... Born Oct. 11, 1989.

YEAR-BY-YEAR STATS

GAMES/STARTS

0/11/20/	01/11/10		
Year	Team	G	GS
2014	Cle	З	D
Career		3	0



NILES PAUL

6-1 // 242 6th NFL Season // Nebraska

008: Aug. 9, 1989 // Omaha (Neb.) North H.S.

HONOR ROLL

2016 Special Teams Captain

MILESTONES

NFL debut: 9/11/11 (vs. NYG)... First reception: 10/23/11 (at CAR, 14 yards from John Beck)... First receiving TD: 11/22/12 (at DAL, 29 yards from Robert Griffin III)

TRANSACTIONS

Originally selected by the Washington Redskins in the fifth round (155th overall) of the 2011 NFL Draft... Re-signed with the Redskins on March 6, 2015.

PRO

Former wide receiver who made the transition to tight end in 2012 and is one of the league's premier gunners in punt coverage... Handled kick return duties down the stretch run of Washington's 2012 NFC East championship season... One of the league's most lethal punt coverage gunners... Enters 2016 having previously appeared in 60 games with 17 starts... Recorded 53 receptions for 735 yards (13.0 avg.) and two touchdowns through 2015.

YEAR-BY-YEAR

2016 (REDSKINS)

Voted as the team's Special Teams Captain prior to the season... Contributed on offense and special teams vs. PIT (9/12)... Recorded a 16-yard catch vs. DAL (9/18), his first reception since Week 17 of 2014... Played on offense and special teams in wins at NYG (9/25), vs. CLE (10/2), at BAL (10/9) and vs. PHI (10/16)... Caught an 11-yard pass at DET (10/23).

2015 (REDSKINS)

Suffered a severe ankle injury in the preseason opener and spent the season on the team's Reserve/Injured list.

2014 (REDSKINS)

Started seven of the 16 games in which he played, setting career highs in receptions (39) and receiving yards (507), smashing his previous highs of eight receptions and 152 receiving yards set in 2012... Registered career highs at HOU (9/7) with four receptions for 86 yards and a career-long 48-yard reception... Caught a two-yard touchdown pass in the midst of recording career highs in receptions (eight) and receiving yards (99) vs. JAX (9/14)... Caught six passes for 68 yards (11.3 avg.) at PHI (9/21)... Recorded three receptions for 60 yards before exiting the game with an injury vs. NYG (9/25). Became the first Redskins tight end to record at least 60 receiving yards in four consecutive games since Chris Cooley in Weeks 11-14 of the 2007 season... Started and caught one pass for six yards vs. SEA (10/6)... Started and caught one pass for seven yards at ARI (10/12)... Caught a career-long 50-yard reception among his two catches for 58 yards and also added a fumble recovery on special teams vs. TEN (10/19)... Started in an overtime win at DAL (10/27) and gained 27 yards on three receptions (9.0 avg.)... Caught two passes for 18 yards at MIN (11/2)... Gained 17 yards on three receptions in a start vs. TB (11/16)... Caught one pass for 11 yards at SF (11/23)... Gained seven yards on one reception at IND (11/30)... Started and caught one pass for seven yards vs. STL (12/7)... Started and caught a 17-yard pass at NYG (12/14)... Played on offense and special teams vs. PHI (12/20)... Caught two passes for 19 yards vs. DAL (12/28).

2013 (REDSKINS)

Played in 15 games, making four starts... Caught four passes for 51 yards (12.8 avg.) and contributed significantly on special teams... Saw action in a reserve role and on special teams vs. PHI (9/9), at GB (9/15) and vs. DET (9/22)... Caught two passes for 20 yards (10.0 avg.) at OAK (9/29)... Had a nineyard kick return at DAL (10/13)... Contributed on offense and special teams vs. CHI (10/20) and at DEN (10/27)... Started in a three-tight-end set vs. SD (11/3), catching one pass for six yards and adding a 24-yard kickoff return... Returned three kickoffs for 74 yards (24.7 avg.) at MIN (11/7)... Returned one kickoff for 23 vards at PHI (11/17)... Returned six kickoffs for 102 yards (17.0 avg.), both career highs, vs. SF (11/25)... Inactive with an illness vs. NYG (12/1)... Started at fullback and caught one pass for 25 yards vs. KC (12/8). Also returned eight kickoffs for 179 yards (22.4 avg.) including a season-long 39-yard return... Saw action at ATL (12/15), vs. DAL (12/22) and at NYG (12/29).

2012 (REDSKINS)

Played in 16 regular season games with four starts, posting career highs in receptions (eight), receiving yards (152) and receiving touchdowns (one)... Saw action on special teams and at tight end in a season-opening win at NO (9/9)... Started at tight end — his first career start at that position — and had three receptions for 13 yards (4.3 avg.)... Saw action at tight end and on special teams vs. CIN (9/23)... Played at tight end and on special teams, catching one pass for 30 yards on a flea flicker at TB (9/30)... Started at tight end and played special teams vs. ATL (10/7)... Played tight end and special teams and had a highlight-reel hit on punt returner Marcus Sherels vs. MIN (10/14)... Saw action at tight end at NYG (10/21) and had his first career rushing attemp for -1 yard... Saw action as a reserve at PIT (10/28), catching one pass for a career-long 37 yards... Had one catch for 22 yards vs. CAR (11/4)... Started at tight end and played on special teams in a win vs. PHI (11/18)... Had one catch in a Thanksgiving Day win at DAL (11/22), hauling in a 29-vard pass from Robert Griffin III for the first touchdown of his career... Started and had one reception for no gain in a win vs. NYG on Monday Night Football (12/3). Also returned a kickoff 39 yards in the second quarter, a career long... Had two kick returns for 37 yards (18.5) in a win vs. BAL (12/9)... Saw action at tight end and on special teams in a win at CLE (12/16)... Had one catch for 21 yards and three kick returns for 56 yards (18.7 avg.) in a win at PHI (12/23)... Had three kick returns for 98 yards (30.7 avg.) with a long of 48 in a division-clinching win vs. DAL (12/30). The 48-yard return was the longest by an NFL player listed as a tight end since 1981 (56, Chicago's Emery Moorehead)... Had five kickoff returns for 97 yards (19.4 avg.) in NFC Wild Card Round vs. SEA (1/6).

2011 (REDSKINS)

Saw action on special teams in his first career game and fielded one punt for zero yards vs. NYG (9/11)... Saw action on special teams vs. ARI (9/18) and recorded one tackle... Saw action on special teams at DAL (9/26)... Saw action at wide receiver and on special teams (10/2) and recorded three special teams tackles (two solo)... Saw action on special teams vs. PHI (10/16)... Started at wide receiver at CAR (10/23) and caught two passes for 25 yards (12.5 avg.)...



Saw action at wide receiver and on special teams at BUF (10/30)... Saw action at wide receiver and on special teams vs. SF (11/6) and had one kick return for 15 yards... Was inactive at MIA (11/13), vs. DAL (11/20) and at SEA (11/27) with an injury... Saw action at wide receiver and on special teams vs. NYJ (12/4)... Saw action at wide receiver and on special teams vs. NK (12/11)... Saw action at wide receiver and on special teams vs. NE (12/11)... Saw action at wide receiver and on special teams at NYG (12/18). Had the first rushing attempt of his career, gaining seven yards... Started at wide receiver vs. MIN (12/24) and was held without a catch... Saw action at wide receiver and on special teams at PHI (1/1/12).

COLLEGE

In four seasons at Nebraska, played in 46 games, with 29 starts and totaled 103 receptions for 1,532 yards (14.9 avg.) and five touchdowns... Ranked sixth in school history in receptions (103) and fifth in receiving yards (1,532)... Also had 77 kickoff returns for 1,887 yards (24.5 avg.) and two touchdowns and 60 punt returns for 647 yards (10.8 avg.) and one touchdown... Ranked fifth in school history with 4,122 all-purpose yards... As a senior, earned All-Big 12 Conference second team by the league's coaches. Started 12 games a wide receiver and finished second on the team with 39 receptions for 516 yards (13.2 avg.) and one touchdown... Gained 160 yards on 14 punt returns (11.4 avg.) and 464 kickoff return yards and one touchdown on 19 attempts (24.4 avg.)... His 100-yard kickoff return for a touchdown vs. Oklahoma State tied for the second-longest run back in school history... As a junior, earned second-team All-Big 12 accolades from the Kansas City Star, Fort Worth Star-Telegram, San Antonio News-Express and Dallas Morning News... Totaled 40 receptions for 796 yards (19.9 avg.), which was the fifth-best vardage total in school history... Returned 28 punts for 407 yards (10.7 avg.) and one touchdown... Also returned 16 kickoffs for 446 yards (27.9 avg.)... Totaled 1,697 all-purpose yards, the eighth-best season total in school history... Played in all 13 games, with four starts as a sophomore... Finished with 23 receptions for 214 yards (9.3 avg.)... Registered 969 kickoff return yards, which ranked third in school history and 10th in conference history... Played in seven games as a freshman, catching one pass for six yards. Also had an eight-yard kickoff return.

PERSONAL

Attended Omaha North (Neb.) H.S.... As a senior, caught 46 passes for 814 yards and 13 touchdowns, while also averaging more than 18 yards per punt return... Named a firstteam All-Nebraska and first-team All-Metro selection by the Omaha World-Herald and a first-team Super-State pick by the Lincoln Journal Star... One of 58 players selected as a Parade All-American... As a junior, earned All-State honors from the Lincoln Journal Star and All-Metro accolades from the World-Herald... Rated as one of the top 20 receiving prospects in the nation by both Rivals.com and Scout.com... Led the West team in receiving in the U.S. Army All-American Game in San Antonio... In track, won the 110-meter dash as a senior... Led the Vikings to the Class A state track title in 2006 by winning four gold medals... Captured the Class A titles in the 110- and 300-meter hurdles and was part of all-class gold medal teams in the 4x100 and 4x400-meter relays... Majored in communication studies and sociology, earning second-team Academic All-Big 12 in 2008 and was also on the Big 12 Commissioner's Spring Academic Honor Roll... Is the nephew of former Green Bay Packers running back Ahman Green... Cousin is Minnesota Vikings CB Shaun Prater.

COMMUNITY

Has annually been one of the Washington Redskins Charitable Foundation's most active contributors since arriving in Washington in 2011... Was frequently contributing in the community in 2015 despite missing the season with a severe ankle injury. During the year, he visited an elementary school in Beltsville, Md., to promote reading among fourth and fifth grade students, attended the Draft Day Party, assembled care packages for domestic violence victims at the Fear 2 Freedom event at Redskins Park, interacted with children during training camp at the Redskins All-Star Experience, visited Redskins Read Challenge winners from Roscoe R. Nix elementary school, interacted with nearly 400 children who competed in drills and activities at the Play 60 Military Challenge at Fort Belvoir, Va., spoke with active duty members and veterans of the military during Military Day at FedExField, was an honorary team captain in a local breast cancer awareness high school game, played in a flag football tournament with 50 Special Olympics participants, and spoke to area youth about making positive choices at 4th & Life... In 2014, participated in Fuel Up to Play 60 Mini-Combines, a KaBOOM! playground build, Recess with the Redskins, the Power Up to Read Celebration at Oaklands Elementary School in Laurel, Md., Movies with Morris, Redskins Burgundy & Gold Game to benefit Global Down Syndrome Foundation, Robert Griffin III's Friday Night Lights camp, Fit Fest in Richmond, Ryan Kerrigan's Blitz for the Better Ruth's Chris celebrity waiter night, Back to School Shopping Spree. Redskins Salute to Play 60 event at Joint Base Andrews, All-Star Survivors Celebration, Get the Ball Rolling Flag Football Experience, Friday Night Lights Breast Cancer Awareness game at Langley (Va.) High School, USO Turkeys for Troops, Leckie (D.C.) Elementary School library renovation, Covered for the Holidays, WOW Ladies Night Out and Skins Santa Shoppe... In 2013, participated in the Fuel Up To Play 60 Football Clinic and volunteered in the Macy's Back to School Shopping Spree... In 2012, joined fans at the annual Draft Day Party at FedExField as well as the team's 80th Anniversary Thank You Tour... Coached students at the WRCF and Coca-Cola "Play 60 Flag Football Clinic" as part of the Live Positively: Get the Ball Rolling initiative... Dressed up in costume and visited with children at the WRCF "Pediatric Halloween Party"... Joined WRCF and local Marines to distribute more than 1,000 "Touchdown for Tots" toys to underserved area youth at the annual "Skins Santa Shoppe"... In 2011, helped distribute 3,500 whole turkeys and Thanksgiving food baskets at FedExField to Prince George's County residents in need during the team's annual Harvest Feast... Helped the Washington Redskins Charitable Foundation collect new children's books for distribution to underprivileged children in the Washington, D.C. area.

84 NILES PAUL

YEAR-BY-YEAR STATS

Year Team GP GS Rec Yds Avg Lg TD 2011 Was 16 4 8 152 19 37 1 2012 Was 16 4 8 152 19 37 1 2013 Was 15 4 4 51 12.8 25 0 2013 Was 16 7 39 507 13 50 1 2015 Was 7 1 2 27 13.5 16 0 Career 67 18 55 762 13.9 50 2 Store Team 67 18 2 1 7 7 0 0 2011 Was 16 7 0 0 0 0 0 2013 Was 16 7 0 0 0 0 0 2014 <t< th=""><th>RECEI</th><th>VING</th><th></th><th></th><th></th><th></th><th></th><th></th><th></th><th></th></t<>	RECEI	VING								
2012 Was 16 4 8 152 19 37 1 2013 Was 15 4 4 51 12.8 25 0 2014 Was 16 7 39 507 13 50 1 2015 Was 7 1 2 27 13.5 16 0 2016 Was 7 1 2 27 13.5 16 0 Career 67 18 55 762 13.9 50 2 RUSHIVE Vas 13 2 1 7 7 7 0 2011 Was 16 4 1 -1 -1 0 0 0 2014 Was 16 7 0 0 0 0 0 2014 Was 7 1 0 0 0 0 0 2012							_			
2013 Was 15 4 4 51 12.8 25 0 2014 Was 16 7 39 507 13 50 1 2015 Was 7 1 2 27 13.5 16 0 2016 Was 7 1 2 27 13.5 16 0 Career 67 18 55 762 13.9 50 2 Pear Team GP GS Att Yds Avg Lg TD 2011 Was 13 2 1 7 7 7 0 2012 Was 16 7 0 0 0 0 0 2014 Was 16 7 0 0 0 0 0 2015 Was 7 1 0 0 0 0 0 2013 Was									-	
2014 Was 16 7 39 507 13 50 1 2015 Was 7 1 2 27 13.5 16 0 2016 Was 7 1 2 27 13.5 16 0 2016 Was 7 1 2 27 13.5 16 0 Career 67 18 55 762 13.9 50 2 RUSHING									-	
2015 Was 7 1 2 27 13.5 16 0 Career 67 18 55 762 13.9 50 2 RUSHIVE 13 2 1 7 1 7 15 16 0 Ruser Team GP GS Att Yas Avg Lg T0 2011 Was 13 2 1 7 7 7 0 2012 Was 16 4 1 -1 -1 0 0 0 2013 Was 16 7 0 0 0 0 0 2013 Was 16 7 0 0 0 0 0 2013 Was 16 7 1 0 0 0 0 0 2016 Was 7 1 0 0 1 1 0 0 0 2011 Was 1 15 15.0 15 0 0			. –						-	
Career 67 18 55 762 13.9 50 2 RUSHIVE Year Team GP GS Att Yds Avg Lg TD 2011 Was 13 2 1 7 7 7 0 2012 Was 16 4 1 -1 -1 0 <			10	,				00		
RUSHING See Ne Ne See Ne Ne See Ne See Ne See Ne See See<		Was	7	1				16	0	
Year Team GP GS Att Yds Avg Lg TD 2011 Was 13 2 1 7 7 7 0 2012 Was 16 4 1 -1 -1 0 0 2013 Was 15 4 0 0 0 0 0 2014 Was 16 7 0 0 0 0 0 2015 Was 16 7 0 0 0 0 0 2016 Was 7 1 0 0 0 0 0 2016 Was 7 1 0 0 0 0 0 Career 67 18 2 6 3 7 0 2011 Was 1 15 15.0 15 0 0 0 0 0 0 2013	Career		67	18	55	762	13.9	50	2	
2011 Was 13 2 1 7 7 7 0 2012 Was 16 4 1 -1 -1 -1 0 2013 Was 15 4 0 0 0 0 0 2014 Was 16 7 0 0 0 0 0 2015 Was 16 7 0 0 0 0 0 2016 Was 7 1 0 0 0 0 0 2016 Was 7 1 0 0 0 0 0 2016 Was 7 18 2 6 3 7 0 Career 67 18 2 15 0 0 0 0 2011 Was 1 15 15.0 15 0 0 0 0 0 2013 Was 20 411 20.6 39 0 0 0 0 0	RUSH	ING								
2011 Was 13 2 1 7 7 7 0 2012 Was 16 4 1 -1 -1 -1 0 2013 Was 15 4 0 0 0 0 0 2014 Was 16 7 0 0 0 0 0 2014 Was 16 7 0 0 0 0 0 2015 Was 7 1 0 0 0 0 0 2016 Was 7 1 0 0 0 0 0 2016 Was 7 18 2 6 3 7 0 2011 Was 1 15 15.0 15 0 2012 Was 1 15 15.0 15 0 2013 Was 20 411 20.6 39 0 2014 Was 2 36 18.0 20 0 2015 Was 0 2015			GP	GS	Att	Yds	Ava	La	то	
2013 Was 15 4 0 0 0 0 0 2014 Was 16 7 0 0 0 0 0 2015 Was 7 1 0 0 0 0 0 2016 Was 7 1 0 0 0 0 0 2016 Was 7 18 2 6 3 7 0 Career 67 18 2 6 3 7 0 Var Team KR Yds Avg Lg TD 1 1 1 1 1 0	2011	Was	13	2	1	7	_		0	
2014 Was 16 7 0 0 0 0 0 0 2015 Was 7 1 0 0 0 0 0 2016 Was 7 1 0 0 0 0 0 2016 Was 7 18 2 6 3 7 0 Career 67 18 2 6 3 7 0 KICK FURN Year Team KR Yds Avg Lg TD 1	2012	Was	16	4		-1	-1	-1	Ο	
2015 Was 7 1 0 0 0 0 0 2016 Was 7 1 0 0 0 0 0 0 Career 67 18 2 6 3 7 0 KICK RETURN Year Team KR Yds Avg Lg TD 2011 Was 1 15 15.0 15 0 2012 Was 13 283 21.8 48 0 2013 Was 20 411 20.6 39 0 2014 Was 2 36 18.0 20 0 2015 Was 1 14 14.0 14 0 2016 Was 1 14 14.0 14 0 Career 37 759 20.5 48 0 Punt Returns: 1 for 0 yds. in 2011 Fumbles-Lost: 1-0 in 2012, 1-1 in 2014 FF-FR: 0-1 in 2014 Feam										

CAREER HIGHS

SINGLE-GAME

Receptions:	i
Receiving Yards:	1
Long (Receiving):	
Receiving TD:	
Carries:	
Rushing Yards:	
Kick Returns:	- 1
Kick Return Yards:	
Long (Kick Return):	

8, vs. Jacksonville (9/14/14) 99, vs. Jacksonville (9/14/14) 48, at Houston (9/7/14) 1, twice, last vs. Jacksonville (9/14/14) 1, at NY Giants (10/21/12) -1, at NY Giants (10/21/12) 6, vs. San Francisco (11/25/13) 102, vs. San Francisco (11/25/13) 48, vs. Dallas (12/30/12)



DASHAUN PHILLIPS

5-11 // 190 2nd NFL Season // Tarleton State

DOB: Jan. 3, 1991 // Duncanville (Texas) H.S.

MILESTONES

NFL debut: 11/29/15 (vs. NYG)

TRANSACTIONS

Originally entered the NFL with the Dallas Cowboys as a college free agent on May 12, 2014... Waived by the Cowboys on August 28, 2014... Signed to the New York Jets' practice squad on October 7, 2014... Waived by the Jets on September 5, 2015... Signed to the Washington Redskins' practice squad on September 15, 2015... Signed to the Redskins' active roster on November 27, 2015.

YEAR-BY-YEAR

2016 (REDSKINS)

Recorded two tackles (one solo) in a start at nickel corner vs. PIT (9/12)... Posted a career-high four tackles (three solo) and registered his first career fumble recovery vs. DAL (9/18)... Contributed on defense and special teams in a win at NYG (9/25)... Inactive in Weeks 4-7.

2015 (JETS/REDSKINS)

Appeared in six regular season games and one postseason game, all with Washington... Spent the offseason with the Jets before being waived on Sept. 5... Signed to the Redskins' practice squad in Week 2... Signed to the Redskins' active roster in Week 12 and made his NFL debut on special teams in a win vs. NYG (11/29)... Made a special teams tackle vs. DAL (12/7)... Contributed on special teams at CHI (12/13), vs. BUF (12/20) and at PHI (12/26)... Made a solo tackle at DAL (1/3) prior to exiting the game with a neck injury... Played on special teams in NFC Wild Card Round vs. GB (1/10).

2014 (COWBOYS/JETS)

Joined the Cowboys as a college free agent... Waived Aug. 28... Signed to the Jets' practice squad in October.

COLLEGE

Played collegiately at Division II Tarleton State from 2010-13, compiling 175 career tackles (110 solo), 12 interceptions (including one returned for touchdown) and three forced fumbles... Earned First-Team All-Lone Star Conference honors as a senior, posting 50 tackles and seven pass breakups... Was a Don Hansen First Team All-Super Region Four selection... Recorded 32 tackles and an interception as a junior in 2012... Led the conference and team with seven interceptions and 15 passes defensed during his redshirt sophomore season in 2011... Registered three interceptions, including one he returned for a touchdown, as a redshirt freshman in 2010.

PERSONAL

Attended Duncanville (Texas) H.S., where he was named the school's Most Valuable Player as a defensive back... Led team in interceptions as a junior with six... Named academic all-district... Named first team all-district as a junior and senior... Tabbed as Defensive Back of the Year in District 8-5A in 2008... Member of District Championship team in 2008... Lettered three years in both football and track... Named team captain as a senior... Son of Cassandra Phillips... Has four siblings, Zion, Asia, Tara, and Jack... Majored in kinesiology... Born Jan. 3, 1991.

YEAR-BY-YEAR STATS

DEFENSE

Year	Team	G	GS	Tack	Solo	Sack	INT	PD	
2015	Was	6	0	1	1	0	0	Ο	
2016	Was	З	2	6	4	Ο	0	Ο	
Career		9	2	7	5	0	0	0	

*Tackle stats according to STATS, LLC

ADDITIONAL

FF-FR: 0-1 in 2016

POSTSEASON									
Year	Team	G	GS	Tack	Solo	Sack	INT	PD	
2015	Was	1	Ο	Ο	0	Ο	0	0	
Career		1	0	0	0	0	0	0	



JORDAN REED

6-2 // 246 4th NFL Season // Florida

DOB: July 3, 1990 // New London H.S. (New London, Conn.)

HONOR ROLL

PFWA All-Rookie Team (2013) NFL Top 100 Players [No. 77 in 2015]

MILESTONES

NFL debut: 9/9/13 (vs. PHI)... First NFL start: 10/27/13 (at DEN)... First reception: 9/9/13 (vs. PHI, 11 yards from Robert Griffin III)... First rec. TD: 9/15/13 (at GB, 3 yards from Robert Griffin III)... First 100-yard receiving game: 10/20/13 (vs. CHI)... First multi-TD game: 10/25/15 (vs. TB)

TRANSACTIONS

Originally selected by the Washington Redskins in the third round (85th overall) of the 2013 NFL Draft... Signed multiyear contract extension on May 5, 2016.

PRO

Enters 2016 having appeared in 34 regular season games with 14 starts in his first three NFL seasons, gaining 1,916 yards on 182 receptions with 14 receiving touchdowns from 2013-15... Was the fastest tight end in NFL history to reach 20D career receptions, reaching the mark in 38 games and surpassing the mark set by Pro Football Hall of Famer Kellen Winslow (39 games)... One of the league's top emerging tight ends who set Redskins records in receptions (87) and receiving yards (952) by a tight end in 2015... Named to PFWA All-Rookie Team in 2013 after setting team records in receptions (45) and receiving yards (499) by a rookie tight end.

YEAR-BY-YEAR

2016 (REDSKINS)

Caught seven passes for 64 yards vs. PIT (9/12)... Gained 70 yards on five receptions vs. DAL (9/18). Became the sixth tight end in Redskins history to surpass 2,000 career receiving yards with the team, joining Jerry Smith, Chris Cooley, Bill Anderson, Don Warren and Fred Davis... Caught four passes for 56 yards in a win at NYG (9/25)... Gained 73 yards on nine receptions with two first-quarter touchdown receptions in a win vs. CLE (10/2). Recorded his 200th career regular season reception on his second catch of the game, an eight-yard touchdown pass. Became the fastest tight end in NFL history to reach 200 career receptions, reaching the milestone in 38 career games and surpassing the mark set by Pro Football Hall of Famer Kellen Winslow (39 games)... Posted a team-high eight receptions for 53 yards in a win at BAL (10/9)... Inactive with a concussion in Weeks 6-7.

2015 (REDSKINS)

Appeared in 14 regular season games with eight starts and started the team's postseason contest. Recorded 87 receptions for 952 yards (both team records for a tight end) with 11 receiving touchdowns. Led all Redskins players in receptions, receiving yards and receiving touchdowns this season, becoming the first Redskins tight end to lead the team in all three categories since Jean Fugett in 1977... Finished second among NFL tight ends in receptions, tied for second in touchdowns and fifth in receiving yards... Posted a team-high seven receptions for 63 yards (9.0 avg.) with a four-yard touchdown in season opener vs. MIA (9/13)...

Gained a team-high 82 receiving vards on six receptions in a win vs. STL (9/20)... Led team with 96 receiving yards on six receptions at NYG (9/24). Led team in receiving yards in back-to-back weeks for the first time since Weeks 7-8 of his rookie season in 2013... Caught five passes for 37 yards vs. PHI (10/4)... Inactive with a concussion at ATL (10/11) and at NYJ (10/18)... Recorded career highs in receptions (11) and receiving touchdowns (two), gaining 72 receiving yards and scoring with 24 seconds remaining to seal the largest comeback win (24 points) in team history vs. TB (10/25). His 11-catch performance was the 22nd by a member of the Redskins since 1950. Became the first member of the Redskins to record multiple receiving touchdowns in a game since Leonard Hankerson in Week 1 of the 2013 season and the first Redskins tight end to do so since Fred Davis on Dec. 13, 2009 at Oakland... Caught three passes for 18 yards with a touchdown at NE (11/8)... Notched his second career multi-touchdown game in a win vs. NO (11/15), scoring twice and gaining 29 yards on three receptions. Became the first Redskins tight end to post multiple two-touchdown games in a single season since Jerry Smith in 1970. Became the first member of the Redskins to record a touchdown reception in three straight games since Pierre Garçon in Weeks 12-14 of the 2012 season and was the first Redskins tight end to do so since Fred Davis in Weeks 12-15 of the 2009 season... Gained 46 yards on a team-high six receptions at CAR (11/22)... Broke career highs for receptions and receiving yards in a single season after compiling team highs in receptions (eight) and receiving yards (98) in a win vs. NYG (11/29)... Caught three passes for 33 yards vs. DAL (12/7)... Led the Redskins with nine receptions for 120 yards with a touchdown in a win at CHI (12/13). Registered his first 100yard game of the season, the third of his career... Posted a team-high seven receptions, gaining 84 yards with two receiving touchdowns in a win vs. BUF (12/20)... Caught a team-high nine passes for a season-high 129 yards with two receiving touchdowns in a division-clinching win at PHI (12/26). Broke the Redskins' single-season tight end receiving yardage record of 849 (Chris Cooley in 2008 and 2010, Jerry Smith in 1967) with the performance and tied the single-season receptions mark by a tight end (Chris Cooley, 83 in 2010). Tied Pro Football Hall of Famer Bobby Mitchell (11 in 1962) for the fifth-most receiving touchdowns in a single season in team history. Marked only eighth time a member of the Redskins has recorded 10 receiving touchdowns in a season in team history, joining Smith (12 in 1967) as the only Redskins tight ends to accomplish the feat. Tied Smith for the most multiple-touchdown games in a single season by a Redskins tight end in team history (four). Became the third Redskins player since 1960 to record multiple receiving touchdowns in consecutive games (Smith in 1967, Mitchell in 1962). Became the first member of the Redskins to record 10 receiving touchdowns in a single season since Gary Clark in 1991... Caught four passes for 45 yards at DAL (1/3), finishing the season with 87 receptions for 952 yards (both team records for a tight end) with 11 receiving touchdowns... In NFC Wild Card Round vs. GB (1/10), caught nine passes for 120 yards, including a 24-yard touchdown reception. Set single-game franchise postseason record for receptions by a tight end and receiving yards by a tight end. Became the first Redskins tight end to record a 100-yard receiving game in postseason play, the first by a member of the Redskins at any position in a postseason contest since WR Santana Moss (103 receiving yards, NFC Divisional Round at SEA on Jan. 14, 2006).

86 JORDAN REED

2014 (REDSKINS)

Played in 11 games with two starts, recording a career-high 50 receptions for 465 yards... Caught one pass for four yards at HOU (9/7) before exiting with an injury... Inactive vs. JAX (9/14), at PHI (9/21), vs. NYG (9/25) and vs. SEA (10/6)... Returned at ARI (10/12), catching eight passes for 92 yards... Tied for the team lead with five receptions vs. TEN (10/19), gaining 54 yards... Caught a game-high seven passes for 40 yards in an overtime win at DAL (10/27)... Made one reception for 17 yards at MIN (11/2)... Started and caught two receptions for 22 yards vs. TB (11/16)... Inactive at SF (11/23)... Tied a then-career high in receptions (nine) and gained 123 vards at IND (11/30)... Started and caught three passes for 25 yards vs. STL (12/7)... Recorded three receptions for 13 yards at NYG (12/14)... Caught two passes for five yards vs. PHI (12/20)... Tied season high with nine receptions for 70 yards vs. DAL (12/28).

2013 (REDSKINS)

Appeared in nine games with four starts before an injury ended his season prematurely... Registered 45 receptions for 499 yards, both franchise records by a rookie tight end... Made his NFL debut vs. PHI (9/9), catching five passes for 38 yards (7.6 avg.)... Caught three passes for 18 yards (6.0 avg.) at GB (9/15), recording his first career touchdown on a three-yard pass from Robert Griffin III in the fourth quarter... Caught five passes for a career-high 50 yards (10.0 avg.) vs. DET (9/22) before leaving the game with a quad contusion... Inactive at OAK (9/29)... Compiled four receptions for a thencareer-high 58 yards at DAL (10/13), including a career-long 29-yard reception in the second quarter... Set career highs in receptions (nine) and receiving yards (134) and had a touchdown reception vs. CHI (10/20), setting the Redskins' mark for receiving yards in a game by a rookie tight end. The record was previously held by Jerry Smith, who registered 78 receiving yards on six catches vs. Dallas on Nov. 28, 1965. Was targeted nine times and caught all nine passes, becoming the first Redskin to be targeted at least nine times and catch every pass in records available dating back to 1991... Made his first NFL start at DEN (10/27), catching eight passes for 90 yards (11.3 avg.). His 90 yards pushed his season total past Stephen Alexander (383 in 1998) for the most yards by a rookie tight end in team history... Started in a three-tight-end set vs. SD (11/3), catching four passes for 37 yards. With his fourth reception, broke Alexander and Chris Cooley's team season record for receptions by a rookie tight end (37 in 1998 and 2004, respectively). Also added his first career NFL rushing attempt, gaining 18 yards... Started and caught six passes for 62 yards (10.3 avg.) and a touchdown at MIN (11/7)... Started and had one catch for 12 yards at PHI (11/17) before exiting the game with an injury... Inactive vs. SF (11/25), vs. NYG (12/1), vs. KC (12/8) and at ATL (12/15)... Placed on the Reserve/Injured list on Dec. 20.

COLLEGE

Started 26-of-36 games played at Florida – 25 as a tight end and one at quarterback... Caught 79 passes for 945 yards (12.0 avg.) with six receiving touchdowns in his career and also gained 328 yards with five rushing touchdowns on 77 carries... Amassed 35 yards on a kickoff return and completed 26-of-47 passes for 252 yards, three touchdowns and one interception... Dressed as a quarterback for nine games... In 2012, was named All-SEC first-team by the Associated Press and second-team by the league's coaches after leading the team with a career-high 45 receptions for 559 yards with three touchdowns... His 45 receptions were the most by a Florida tight end since Aaron Hernandez set the school position season-record with 68 catches in 2009... Twenty-three of his grabs resulted in first downs, and 23 of his catches were for at least 10 yards, including 11 for 20 yards or longer... In 2011, appeared in 11 games, finishing second on the team with 28 receptions for 307 yards and a pair of touchdowns... Caught his first receiving touchdown of the season when he nabbed a 31-yard catch from John Brantley on fourth-and-19 vs. the Bulldogs... Played in 12 games in 2010, including starting at quarterback against Penn State in the Outback Bowl... Recorded six catches for 79 yards with one touchdown, gained 335 rushing yards on 77 attempts [4.3 avg.] with five touchdowns, and completed 26-of-46 passes [56.3 percent] for 252 yards, three touchdowns and one interception... Saw action for the first time as a Gator and had a two-yard touchdown reception for his first career catch vs. South Florida... Rushed for a team-high 68 yards on 24 carries and completed eight-of-13 passes for 60 yards in the Gators' win over Penn State in the Outback Bowl.

PERSONAL

Attended New London (Conn.) H.S., where he was a threeyear starter at quarterback for the Whalers and led the team to an undefeated regular season record in 2007... Completed 122-of-222 passes for 1,706 yards and 28 touchdowns while throwing just two interceptions as a junior... Also rushed for 370 yards and eight touchdowns on 53 carries... Was a finalist for the 2008 Joe Montana High School Quarterback of the Year Award... Rated the nation's 10th-best dual-threat quarterback and the second-best prospect from the state of Connecticut by Rivals.com... Member of the ESPNU Top 150 squad in 2008... Participated in several community service events at Florida through the Goodwill Gators program, including twice assembling and distributing food during Thanksgiving and a video game challenge with a local youth club... Was a religion major at Florida... Born July 3, 1990 in New London, Conn.

YEAR-BY-YEAR STATS

RECEIVING

2015

Career

RELE	VING								
Year	Team	GP	GS	Rec	Yds	Avg	Lg	TD	
2013	Was	9	4	45	499	11.1	38	З	
2014	Was	11	2	50	465	9.3	30	0	
2015	Was	14	8	87	952	10.9	32	11	
2016	Was	5	4	33	316	9.6	26	2	
Career		39	18	215	2232	10.4	38	16	
ADDITIONAL Fumbles-Lost: 2-2 in 2013, 1-1 in 2014 Rushing: 1-1 in 2014, 3-2 in 2015									
	SEASON				V.I.		1		
Year	Team	GP	GS	Rec	Yds	Ava	La	TD	

CAREER HIGHS

9

9

120

120

13.3

13.3

24t

24t

1

1

SINGLE-GAME

Was

1

1

1

1

Receptions: Receiving Yards: Long (Receiving): Receiving TD: Rushing Yards: 11, vs. Tampa Bay (10/25/15) 134, vs. Chicago (10/20/13) 38, vs. Chicago (10/20/13) 2, five times, last vs. CLE (10/2/16) 18, vs. San Diego (11/3/13)



RASHAD ROSS

DOB: Feb. 2, 1990 // Vallejo (Calif.) H.S.

MILESTONES

NFL debut: 9/22/14 (at NYJ)... Redskins debut: 9/20/15 (vs. STL)... First reception: 9/24/15 (at NYG, 7 yards from Kirk Cousins)... First KR TD: 9/24/15 (at NYG, 101 yards)

TRANSACTIONS

Originally entered the NFL with the Tennessee Titans as a college free agent on May 9, 2013... Waived by the Titans on August 31, 2013... Signed to the Titans' practice squad on September 1, 2013... Waived by the Titans on October 29, 2013... Signed to the Kansas City Chiefs' practice squad on November 12, 2013... Waived by the Chiefs on May 12, 2014... Signed by the Washington Redskins on May 23, 2014... Waived by the Redskins on August 26, 2014... Signed to the Chicago Bears' practice squad on September 1, 2014... Signed to the Bears' active roster on September 16, 2014... Waived by the Bears on September 30, 2014... Signed to the Bears' practice squad on October 2, 2014... Released from the Bears' practice squad on October 7, 2014... Signed to the Redskins' practice squad on October 14, 2014... Released from the Redskins' practice squad On November 17, 2014... Signed to the Redskins' practice squad on December 8, 2014.

PRO

Enters 2016 having previously appeared in 15 regular season games from 2014-15, posting eight catches for 184 yards with a receiving touchdown and recording 790 yards and a touchdown on 33 kickoff returns in his first two seasons.

YEAR-BY-YEAR

2016 (REDSKINS)

Inactive in Weeks 1-2... Made season debut on offense in a win at NYG (9/25)... Played an offensive snap in a win vs. CLE (10/2)... Caught an eight-yard pass in a win at BAL (10/9)... Contributed on offense in a win vs. PHI (10/16)... Inactive in Week 7.

2015 (REDSKINS)

Appeared in 13 regular season games and one postseason contest... Gained 184 yards on eight receptions with a receiving touchdown, and also added 684 yards on 28 kickoff returns, including a 101-yard kickoff return for touchdown. Also scored on a blocked punt recovery... Inactive vs. MIA (9/13)... Recorded a 23-yard kickoff return in Redskins debut vs. STL (9/20)... Scored his first career kickoff return touchdown at NYG (9/24) on a 101-yard return in the fourth quarter. The kickoff return touchdown was the Redskins' first since Oct. 31. 2010 (Brandon Banks. 96 vards at DET). and the return tied Brian Mitchell for the second-longest in team history (vs. SD on Dec. 6, 1998). Also recorded first career NFL reception, gaining seven yards on a pass from Kirk Cousins in the fourth quarter and adding another reception for 20 yards later in the game... Caught a career-long 43-yard pass vs. PHI (10/4)... Returned two kickoffs an average of 26.5 yards and drew a 42-yard pass interference penalty on offense at ATL (10/11)... Returned five kickoffs for 96 yards (19.2 avg.), caught one pass for 16 yards and recovered a blocked punt in the end zone at NYJ (10/18) for his second touchdown of the year. The blocked punt returned for touchdown was the Redskins' first since Nov. 7, 2004 vs. Detroit (Walt Harris)... Averaged 24.0 yards on two kickoff returns vs. TB (10/25)... Inactive at NE (11/8)... Gained 29 yards on two kickoff returns vs. NO (11/15)... Inactive at CAR (11/22)... Returned a kickoff 25 yards vs. NYG (11/29)... Gained 117 yards on four kickoff returns including a 41-yarder to set up a game-tying score late in the fourth quarter vs. DAL (12/7)... Caught two passes for 47 yards and averaged 22 yards on two kickoff returns in a win at CHI (12/13)... Averaged 16.7 yards on three kickoff returns in a win vs. BUF (12/20)... Returned a kickoff 19 yards in a division-clinching win at PHI (12/26)... Caught two passes for 71 yards including his first career receiving touchdown on a 71-yard pass from Colt McCoy at DAL (1/3)... Averaged 19.2 yards on five kickoff returns and caught a two-yard pass in NFC Wild Card Round vs. GB (1/10).

2014 (BEARS/REDSKINS)

Spent the offseason with the Redskins before being waived on Aug. 26... Signed to the Chicago Bears' practice squad and signed to the active roster in Week 3... Made his NFL debut in Week 3 at NYJ and also saw playing time a week later vs. GB... Re-signed with the Redskins on Oct. 14, joining the team's practice squad before being released on Nov. 17... Re-joined the Redskins' practice squad on Dec. 8.

2013 (TITANS/CHIEFS)

Signed with the Titans as a college free agent on May 9... Released during preseason roster cuts but signed to Titans' practice squad a day later... Spent the first eight weeks of the season with Titans before being released on Oct. 29... Signed to the Chiefs' practice squad in Week 10.

COLLEGE

Appeared in 26 career games with 14 starts at Arizona State from 2011-12 and caught 55 receptions for 864 yards and seven touchdowns over two seasons... Also added 28 kickoff returns for 779 yards and two touchdowns, including a 100-yarder against Colorado and a 98-yarder against Boise State in the MAACO Las Vegas Bowl... As a senior in 2012, played in 13 games and hauled in 37 receptions for 610 yards with six touchdowns and returned 15 kickoffs for 384 yards with a touchdown... As a junior in 2011, saw action in 13 contests and collected 254 receiving yards and a touchdown on 18 catches... Attended Butte College as a sophomore in 2010, totaling 368 receiving yards on 17 receptions with three touchdowns and added 180 rushing yards, 498 kickoff return yards and 195 punt return yards... As a freshman at Butte, caught 11 passes for 246 yards (22.4 avg.) and two touchdowns... As a member of the Arizona State outdoor and indoor track teams, set a career best in the 200m (21.01 seconds) at the Pac-12 Championships. Was a member of the Pac-12 Championship first place 4x100m relay and 200m indoor teams... Earned a degree in criminal justice.

PERSONAL

Attended Vallejo (Calif.) H.S.... Caught 21 passes for 323 yards with a touchdown and rushed 48 times for 268 yards with two touchdowns as senior in 2008... Added 30 tackles, five interceptions, three pass deflections, one forced fumble and one fumble recovery on defense... Participated in the DeSean Jackson Golf Tournament to benefit the Sol Goldman Pancreatic Cancer Center at Johns Hopkins and anti-bullying initiatives around the Washington, D.C., area in 2015... Born Feb. 2, 1990.

19 RASHAD ROSS

YEAR-BY-YEAR STATS

RECEIVING

Career

Year	Team	GP	GS	Rec	Yds	Avg	Lg	TD	
2014	Was	16	4	36	453	12.6	61	2	
2015	Was	9	0	11	135	12.3	38	0	
2016	Was	4	0	1	8	8	8	0	
Career		19	0	9	192	21.3	71t	1	
KICK	RETURN	1							
Year	Team	KR	Yds	Avq	Lq	TD			
2014	Was	30	710	23.7	45	Ο			
2015	Was	7	231	33	99t	1			
Career		37	941	25.4	99t	1			
	TIONAL ed Punt R	ecover	y TD: 1	in 2015	(at NY	′J, 10/1	8/15)		
POST	SEASON								
Year	Team	GP	GS	Rec	Yds	Avg	Lg	TD	
Year 2015	Team Was	GP 1	GS 0	Rec 1	Yds 2	Avg 2.0	Lg 2	TD 0	
	Was					-	-		
2015	Was	1	0	1	2	2.0	2	0	
2015 Career	Was	1 1	0	1 1	2	2.0	2	0	
2015 Career	Was	1 1	0	1 1	2 2	2.0	2	0	

5 96 19.2 26

0

CAREER HIGHS

SINGLE-GAME

Receptions:	- 1
Receiving Yards:	-
Receiving TD:	-
Kick Returns:	
Kick Return Yards:	-
Kick Return TD:	

2, three times, last at Dallas (1/3/16) 71, at Dallas (1/3/16) 1, last at Dallas (1/3/16) 5 (reg. season), at NY Jets (10/18/15) 158, at NY Giants (9/24/15) 1, at NY Giants (9/24/15)



BRANDON SCHERFF

6-5 // 323 2nd NFL Season // Iowa

DOB: Dec. 26, 1991 // Denison (Iowa) H.S.

HONOR ROLL

2015 PFWA All-Rookie Team

MILESTONES

NFL debut: 9/13/15 (vs. MIA)

TRANSACTIONS

Originally selected by the Washington Redskins in the first round (fifth overall) of the 2015 NFL Draft.

PRO

Enters 2016 having previously started 16 regular season and one postseason game as a PFWA All-Rookie performer in 2015.

YEAR-BY-YEAR

2016 (REDSKINS)

Started at right guard vs. PIT (9/12) and helped the Redskins hold the Steelers without a sack on 43 team pass attempts... Started at right guard vs. DAL (9/18), helping the offense post 432 yards of offense... Started at right guard in a win at NYG (9/25), contributing to a 403-yard effort... Started at right guard in wins vs. CLE (10/2) and at BAL (10/9)... Started at right guard in a win vs. PHI (10/16), guiding the offense to 230 rushing yards, its highest total since 2012... Started at right guard in a 417-yard offensive performance at DET (10/23).

2015 (REDSKINS)

Started all 16 regular season games and one postseason game played by the organization, earning PFWA All-Rookie honors. Missed only one offensive snap on the year, exiting the field momentarily after losing his shoe... Became only the third rookie offensive lineman to start 16 games for Washington (Jon Jansen in 1999 and Chris Samuels in 2000)... Started at right guard in NFL debut and helped the Redskins rush for 161 yards vs. MIA (9/13)... Helped the Redskins post 182 rushing yards in a start at right guard vs. STL (9/20)... Started at right guard at NYG (9/24)... Started at right quard vs. PHI (10/4), helping the offense go 90 yards on its final drive for a come-from-behind victory... Started at right guard at ATL (10/11) and at NYJ (10/18)... Started at right guard in the largest comeback win (24 points) in team history vs. TB (10/25)... Started at right guard at NE (11/8)... Started at right guard vs. NO (11/15), blocking for the Redskins' first combined 300-yard passing game/200-yard rushing game since Super Bowl XXII... Started at right guard at CAR (11/22)... Started at right guard and helped Kirk Cousins throw for his fourth 300-yard game of the season in a win vs. NYG (11/29)... Started at right guard vs. DAL (12/7)... Started at right guard in a win at CHI (12/13)... Started at right guard for Cousins' team-record-setting sixth 300-yard passing game of the season in a win vs. BUF (12/20)... Started at right guard in a division-clinching win at PHI (12/26)... Started at right guard in regular season finale at DAL (1/3)... Started at right guard in NFC Wild Card Round vs. GB (1/10).

COLLEGE

Played collegiately at Iowa from 2011-14, appearing in 43 games with 36 starts after a redshirt year in 2010... Returned for his senior season in 2014 and started all 13 games, receiving the Outland Trophy, which is awarded annually to the nation's most outstanding interior lineman. Earned unanimous consensus All-American honors and was named first-team All-Big Ten for the second consecutive season. Also won the Rimington-Pace Offensive Lineman of the Year award in the Big Ten Conference... Started in all 13 games in which he appeared as a junior in 2013, earning second-team All-American honors from the Football Writers Association of America and earned first-team All-Big Ten honors from league coaches, Sporting News, Phil Steele and others... As a sophomore in 2012, started in all seven games in which he appeared and played every offensive snap in six games... Started in three of the 10 games in which he appeared as a freshman in 2011... Redshirted in 2010.

PERSONAL

Attended Denison (Iowa) H.S., where he was a five-sport athlete who competed in football, basketball, baseball, tennis and track and field... Played offensive and defensive lineman in his final two seasons after playing guarterback as a sophomore... Earned first team all-state honors on offense as a senior and was second team all-state on defense as a junior... Collected 31 solo tackles and 51 assists with 16 tackles for loss as a team captain as a senior. Recorded 200 receiving yards and five touchdown receptions at tight end as a junior a year after passing for 1,200 yards as a sophomore... Earned first team all-district, all-conference and all-state honors in baseball... Holds school shot put record and won state title in the event as a sophomore, while placing third as a freshman and second as a junior... Is an avid fisherman and hunter... Earned degree in Sports Studies and intends to be a coach following his playing career... Son of Cindy and Bob Scherff... Born Dec. 26, 1991.

COMMUNITY

Active in the D.C. area as a rookie in 2015... Attended Youth For Tomorrow's Burgundy & Golf Banquet to support local teenage boys and girls experiencing traumatic circumstances with their families... Led elementary students through drills to promote physical fitness, healthy lifestyle habits and proper nutrition at the Fuel Up to Play 60 Mini-Combine... Participated in a Marine Corps Quantico tour to experience Marine life while stationed on base... Participated in the inaugural Redskins Charity Golf Classic to benefit children in the community... Attended the Rookie Community Club's Military Appreciation BBO to honor active duty service members and their families, as well as Wounded Warriors... Assembled care packages for victims of domestic violence in collaboration with the Fear 2 Freedom and Rookie Community Club... Ate dinner with 31 women battling breast cancer at the All-Star Survivors Celebration.

75 BRANDON SCHERFF

YEAR-BY-YEAR STATS

GAMES	/STARTS			
Year 2015	Team Was	G 16	GS 16	
2016 Career	Was	7 23	7 23	
POSTSI	EASON			
Year	Team	G	GS	
2015 Career	Was	1 1	1 1	



PRESTON SMITH

6-5 // 268

2nd NFL Season // Mississippi State

DOB: Nov. 17, 1992 // Stephenson H.S. (Stone Mountain, Ga.)

MILESTONES

NFL debut: 9/13/15 (vs. MIA)... First sack: 9/13/15 (vs. MIA, Ryan Tannehill)... First FF: 9/13/15 (vs. MIA, Ryan Tannehill)... First FR: 9/13/15 (vs. MIA, Ryan Tannehill)

TRANSACTIONS

Originally selected by the Washington Redskins in the second round (38th overall) of the 2015 NFL Draft.

PRO

Enters 2016 having appeared in all 16 regular season games and one postseason game for the Redskins in 2015, compiling 30 regular season tackles (20 solo), 8.0 sacks, four passes defensed, three forced fumbles and a fumble recovery as a rookie... Scored the first points of his career in the 2015 postseason, sacking Aaron Rodgers for a safety in the NFC Wild Card Round.

YEAR-BY-YEAR

2016 (REDSKINS)

Recorded three assisted tackles vs. PIT (9/12)... Made an assisted tackle vs. DAL (9/18)... Contributed five tackles (four solo) and a pass defensed in a win at NYG (9/25)... Recorded four tackles (three solo, two for loss) in a win vs. CLE (10/2)... Made one solo tackle in a win at BAL (10/9)... Posted two tackles (one solo) including a half-sack in a win vs. PHI (10/16)... Recorded two solo tackles including a sack at DET (10/23).

2015 (REDSKINS)

Played in all 16 regular season games and one postseason game for the Redskins, earning a number of platitutdes for his play in his rookie season including inclusion on Gil Brandt's NFL.com All-Rookie squad. Posted 30 tackles (20 solo), 8.0 sacks, four passes defensed, three forced fumbles and a fumble recovery in the regular season... Led all NFL rookies in sacks, becoming the first member of the Redskins to do so since Brian Orakpo in 2009... Made NFL debut vs. MIA (9/13), recording his first career sack, forced fumble and fumble recovery on a single play when he jarred the ball loose from Dolphins quarterback Ryan Tannehill and recovered the ball 25 yards downfield. Also forced a fumble on special teams... Registered a pass defensed in a win vs. STL (9/20)... Played on defense and special teams at NYG (9/24)... Recorded three solo tackles including a sack vs. PHI (10/4)... Made two solo tackles at ATL (10/11)... Added an assisted tackle at NYJ (10/18)... Recorded four tackles (two solo) in the largest comeback win (24 points) in team history vs. TB (10/25)... Registered a solo tackle at NE (11/8)... Added an assisted tackle in a win vs. NO (11/15)... Made three tackles (two solo) including a sack at CAR (11/22)... Recorded three tackles (one solo) and a pass defensed in a win vs. NYG (11/29)... Posted a solo tackle vs. DAL (12/7)... Made a solo tackle in a win at CHI (12/13)... Recorded four tackles (two solo) including a five-yard sack in a win vs. BUF (12/20)... Posted four tackles (three solo), three sacks and a forced fumble in a division-clinching win at PHI (12/26), the first multi-sack game of his career. His three sacks were the most in a game by a Redskins rookie since Dec. 13, 2013 (Brian Orakpo, four at Oakland)... Recorded a sack at DAL (1/3) to push his season sack total to 8.0, the second-most by a

Redskins rookie since sacks became an official statistic in 1982 (11.0, Orakpo in 2009). Became the first member of the Redskins to lead all NFL rookies in sacks in a season since Orakpo in 2009. Posted a sack in three consecutive games for the first time in his career... In NFC Wild Card Round vs. GB (1/10), tallied three tackles (two solo) including a fiveyard sack of Aaron Rodgers for a safety. The safety was the Redskins' first in the postseason since recording a team safety in the NFC Divisional Round vs. the Chicago Bears on Dec. 30, 1984.

COLLEGE

Played collegiately at Mississippi State from 2011-14, playing in 47 games with 24 starts... Recorded 134 career tackles (27 for loss), 16 sacks, five forced fumbles and two interceptions.... As a senior in 2014, started all 13 games and became the first player in SEC history to be named SEC Defensive Lineman of the Week for three consecutive weeks. Recorded nine sacks and posted at least one tackle for loss in 12 of the team's 13 games en route to first-team All-SEC honors as selected by the league's coaches... Started 11 of the 12 games in which he played as a junior in 2013, compiling 44 tackles (29 solo, 6.5 for loss) with 2.5 sacks. Named Most Outstanding Defensive Player of the Liberty Bowl... As as sophomore in 2012, played in all 13 games and led team with 4.5 sacks... Played in the final eight games of the season as a freshman in 2011.

PERSONAL

Attended Stephenson H.S. in Stone Mountain, Ga., where he was credited with 68 total tackles including nine sacks as a senior for the 9-2 Jaguars... As a junior, played on an 11-1 squad that won the Region 2 crown... Rated a three-star prospect by Rivals.com... Played for Stephenson team that had 29 of 32 senior players sign a college scholarship... Participated in the 2015 Senior Bowl... Majored in interdisciplinary studies... Born Nov. 17, 1992.

COMMUNITY

Active in the D.C. area as a rookie in 2015... Attended Youth For Tomorrow's Burgundy & Golf Banquet to support local teenage boys and girls experiencing traumatic circumstances with their families... Led elementary students through drills to promote physical fitness, healthy lifestyle habits and proper nutrition at the Fuel Up to Play 60 Mini-Combine... Participated in a Marine Corps Quantico tour to experience Marine life while stationed on base... Participated in the inaugural Redskins Charity Golf Classic to benefit children in the community... Attended the Rookie Community Club's Military Appreciation BBQ to honor active duty service members and their families, as well as Wounded Warriors... Assembled care packages for victims of domestic violence in collaboration with the Fear 2 Freedom and Rookie Community Club.



YEAR-BY-YEAR STATS

DEFENSE

Year	Team	G	GS	Tack	Solo	Sack	INT	PD	
2015	Was	16	1	30	20	8	0	4	
2016	Was	7	7	18	11	1.5	0	1	
Career		23	8	48	31	9.5	0	5	
*Tackle	stats acc	cording	to STA	ATS, LLC	;				

ADDITIONAL

FF-FR: 3-1 in 2015 Safeties: 1 (2015 Postseason)

POSTSEASON

		-							
Year	Team	G	GS	Tack	Solo	Sack	INT	PD	
2015	Was	1	0	З	2	1	0	0	
Career		1	0	3	2	1	0	0	

CAREER HIGHS

SINGLE-GAME

Total Tackles:	5, at
Solo Tackles:	4, at
Sacks:	З, а
Forced Fumbles:	2, vs
Fumble Recoveries:	1, vs
Safeties:	1, vs

5, at NY Giants (9/25/16) 4, at NY Giants (9/25/16) 3, at Philadelphia (12/26/15) 2, vs. Miami (9/13/15) 1, vs. Miami (9/13/15) 1, vs. Green Bay (1/10/16)



MARTRELL SPAIGHT

6-0 // 238 2nd NFL Season // Arkansas

DOB: Aug. 5, 1993 // North Little Rock (Ark.) H.S.

MILESTONES

NFL debut: 9/13/15 (vs. MIA)

TRANSACTIONS

Originally selected by the Washington Redskins in the fifth round (141st overall) of the 2015 NFL Draft.

YEAR-BY-YEAR

2016 (REDSKINS)

Contributed on special teams vs. PIT (9/12)... Inactive as the result of concussion symptoms vs. DAL (9/18) and at NYG (9/25)... Played on defense and special teams in a win vs. CLE (10/2)... Contributed on special teams in a win at BAL (10/9)... Played on defense and special teams in a win vs. PHI (10/16)... Contributed on special teams at DET (10/23).

2015 (REDSKINS)

Made NFL debut vs. MIA (9/13)... Inactive vs. STL (9/20)... Placed on Reserve/Injured list on Sept. 22.

COLLEGE

Played collegiately at Arkansas from 2013-14 after spending two seasons at Coffeyville (Kan.) Community College from 2011-12... Played in 21 career games at Arkansas with 15 starts... As a senior in 2014, started all 13 games and recorded an SEC-leading 128 tackles en route to becoming a consensus first-team All-SEC selection. Also recorded 10.5 tackles for loss, two forced fumbles, one fumble recovery and an interception he returned for 30 yards... Played in nine games for the Razorbacks in 2013, starting twice. Recorded 22 tackles with a sack... Was a two-time junior college All-American at Coffeyville, being named a first-team NJ-CAA All-American and the Jayhawk Community College Conference's Defensive Player of the Year as a sophomore in 2012... Recorded 130 tackles as a sophomore and 101 tackles as a freshman.

PERSONAL

Attended North Little Rock (Ark.) H.S., where he was a 7A Central all-state selection as a senior... Participated in the 2015 Senior Bowl... Son of Mark and Tela Spaight... Last name pronounced "SPAYT"... Born Aug. 5, 1993.

COMMUNITY

Active in the community as a rookie in 2015... Led elementary students through drills to promote physical fitness, healthy lifestyle habits and proper nutrition at the Fuel Up to Play 60 Mini-Combine... Participated in the Yellow Ribbons United Playfield in the Park event to support children and teens who have lost or are missing a family member in the military... Participated in a Marine Corps Quantico tour to experience Marine life while stationed on base... Participated in the inaugural Redskins Charity Golf Classic to benefit children in the community. Attended the Rookie Community Club's Military Appreciation BBQ to honor active duty service members and their families, as well as Wounded Warriors... Assembled care packages for victims of domestic violence in collaboration with the Fear 2 Freedom and Rookie Community Club... Waited tables to raise money for Ryan Kerrigan's Blitz for the Better Foundation.

YEAR-BY-YEAR STATS

DEFENSE Year Tack Solo Sack INT PN Team G GS 2015 Was Ο Π Ο Π 0 Π 1 0 2016 Was 5 Ο Ο Ο Ο Ο Career 6 0 0 0 0 0 0 *Tackle stats according to STATS, LLC

2016 REDSKINS BIOS



NATE SUDFELD

6-6 // 235 Rookie // Indiana

DOB: Oct. 7, 1993 // Modesto (Calif.) Christian High School

TRANSACTIONS

Originally selected by the Washington Redskins in the sixth round (187th overall) of the 2016 NFL Draft.

YEAR-BY-YEAR

2016 (REDSKINS)

Inactive in Weeks 1-7.

COLLEGE

Played collegiately at Indiana from 2012-15, appearing in 37 games with 26 starts.... Exited Indiana ranked first in passing touchdowns (61), passing yards (7,879), 350-yard games (6), 300-yard games (11), four-touchdown games (5) and three-touchdown games (10), tied for first in 400-yard games (1), second in completion percentage (60.3) and completions (593), third in total offense (8,011) and fourth in attempts (983) on the school's career lists... Was a third-team All-Big Ten selection as a senior in addition to being a finalist for the Wuerffel Trophy and Senior CLASS Award, both of which recognize student-athletes for their commitment to their communities... Led the Big Ten in passing yards per game (297.8), passing yards (3,573), touchdowns (27) and passing efficiency (151.0) and TD-INT ratio as a senior. Led the Hoosiers to the Pinstripe Bowl, the program's first bowl berth in seven years and only its second in a 22-year span... Passed for 1,151 yards on 101-of-167 (60.5 percent) with six touchdowns, three interceptions and a 126.6 pass efficiency rating in six starts as a junior in 2014... Completed 194-of-322 (60.2 percent) for 2,523 yards with 21 touchdowns in 12 games with eight starts as a sophomore in 2013... Threw for 632 yards, completed 51-of-82 (62.2 percent) and tossed seven touchdowns with just one interception in seven games as a freshman in 2011, becoming only the third true freshman to play quarterback in school history.

PERSONAL

Attended Modesto (Calif.) Christian High School, where he was named the team's most valuable player and also earned Trans Valley League Offensive MVP, second team all-state and first team all-district honors as a senior... Threw for 2,332 yards with 31 total touchdowns (two rushing) and six interceptions. Set school single-season records in passing yards, passing touchdowns and passing yards per game (233.2)... Rated the No. 14 guarterback nationally and the No. 23 prospect in California by ESPN... Was a two-year football letterwinner also played basketball... Was a liberal studies major at Indiana... Gave keynote speech at 2015 BIG Kickoff Luncheon and said he studied Kirk Cousins' 2011 keynote speech "probably 100 times" during his preparation... Has completed multiple mission trips in Uganda with Assist International, an aid organization started by his maternal grandfather, Bob Pagett... Son of Ralph and Michelle Sudfeld. His brothers, twins Matthew and Zach, played college football, as Matthew was a wide receiver at Brown (2007-11) and Zach was a tight end at Nevada (2007-12) and is currently a tight end with the New York Jets... Full name: Nathan Michael Sudfeld... Born Oct. 7, 1993.





6-4 // 310 9th NFL Season // Notre Dame

DOB: Aug. 8, 1985 // Greenwich (Conn.) H.S.

HONOR ROLL

2013 Vikings Walter Payton Man of the Year PFWA First-Team All-Pro (2012)

MILESTONES

NFL debut: 9/8/08 (at GB)... First NFL start: 9/13/09 (at CLE)... Redskins debut: 10/2/16 (vs. CLE)

TRANSACTIONS

Originally selected by the Minnesota Vikings in the sixth round (187th overall) of the 2008 NFL Draft... Signed contract extension with the Vikings on December 17, 2011... Signed contract extension with the Vikings on April 7, 2015... Released by the Vikings on August 30, 2016... Signed with the Washington Redskins on September 27, 2016.

YEAR-BY-YEAR

2016 (VIKINGS/REDSKINS)

Spent the offseason with the Vikings but was released on Aug. 30... Signed with the Redskins in Week 4 and made his Redskins debut on special teams in a win vs. CLE (10/2)... Played on special teams in a wins at BAL (10/9) and vs. PHI (10/16)... Contributed on special teams at DET (10/23).

2015 (VIKINGS)

Missed entire season with back injury suffered in preseason... Placed on Reserve/Injured list on Sept. 14.

2014 (VIKINGS)

Started all 16 games for the third consecutive season, joining Matt Kalil as the only Vikings to start all 16 games each season from 2012-14... Anchored offensive line that allowed RB Matt Asiata to score a career-high nine rushing touchdowns, tied for third-most in the NFL... Aided WR Cordarrelle Patterson in Week 1 at STL (9/7) where he rushed for 102 yards, the most rushing yards by a WR in team history... Protected rookie QB Teddy Bridgewater in his first NFL start vs. ATL (9/28)... Helped rookie Jerick McKinnon to career-day vs. ATL (9/28) with 135 rushing yards on 18 carries... Helped Vikings have three different leading rushers in their first four games (Patterson, Asiata, McKinnon).

2013 (VIKINGS)

Helped Adrian Peterson rush for 1,266 yards and 10 touchdowns, his sixth career 1,000-yard campaign... Snapped to three different starting quarterbacks during season... Helped backup Matt Asiata tie Vikings record with three rushing touchdowns in a game vs. PHI (12/15) when Peterson and Toby Gerhart were inactive for the game with injuries... Blocked for 100-yard game by Peterson at CHI (9/15)... Helped Vikings rush for 232 yards at GB (11/24), paving way for Peterson to post 146.

2012 (VIKINGS)

Earned postseason honors from Pro Football Weekly as an All-Pro choice... Garnered votes in Associated Press All-Pro balloting... Opened all 16 games and Wild Card playoff matchup... Helped Peterson run for 2,097 yards, the second-best total in NFL history en route to Peterson earning NFL MVP honors and Offensive Player of the Year... Part of offensive line that earned the Madden Most Valuable Protectors Award for three games during the season- vs. DET (11/11), vs. CHI (12/9) and vs. GB (12/30)... Helped Peterson tie his own team record with 10 games with 100+ rushing yards and set team record with two games of 200+... Peterson was named NFC Offensive Player of the Week vs. ARI (10/21), vs. CHI (12/9) and NFC Offensive Player of the Month for December when he set an NFL record for most rushing yards in a month... Helped team rush for 2,634 yards on the season to tie franchise record.

2011 (VIKINGS)

Started the 15 games in which he played... Helped Adrian Peterson break the 100-yard mark twice during the season, Toby Gerhart record his first career 100-yard rushing game and QB Joe Webb rush for 100+ yards... Paved way for Vikings rushing offense to rank No. 4 in the NFL, averaging 144.9 yards per game... Helped Peterson break Vikings' career rushing touchdowns record.

2010 (VIKINGS)

Battled back from injuries to start 14 games... Snapped to three different starting quarterbacks during the season — Brett Favre, Tarvaris Jackson and Joe Webb... Missed game at NYJ (10/11) and vs. DAL (10/17)... Fought through calf injury during preseason and early season, but rebounded to start final 12 games of season... Helped Peterson rush for 1,298 yards.

2009 (VIKINGS)

Started every game during the regular season and playoffs... Helped Vikings offense rank fifth in the NFL and rank eighth in passing offense, a 17-position jump from the previous season... Paved the way for Adrian Peterson to rush for 1,383 yards and set a Vikings record with 18 rushing touchdowns... Protected Brett Favre, who joined the team following training camp, to post his best statistical season.

2008 (VIKINGS)

Played in all 16 regular season games and the Wild Card Playoff contest vs. PHI (1/4/09)... Saw time on special teams as part of kickoff return unit.

COLLEGE

Played collegiately at Notre Dame, appearing in 47 games with 43 starts for the Irish... Starter in BCS bowl games as a sophomore and junior, opening the Sugar Bowl vs. LSU as a junior and Fiesta Bowl vs. Ohio State as a sophomore... Helped Irish to 10-3 mark in 2006 and 9-3 record in 2005... Served as one of five Irish captains as a senior...Started all 12 games as a sophomore.

56 JOHN SULLIVAN

PERSONAL

Attended Greenwich (Conn.) H.S., where he earned Gatorade's Connecticut Player of the Year honors as a senior... Named All-American by SuperPrep and Parade while earning second-team notice by USA Today and ESPN.com... Selected to U.S. Army All-America Bowl... Helped team to 12-1-1 mark as a senior and a berth in the state title game... Excelled in wrestling, winning heavyweight state titles as a sophomore, junior and senior and placed seventh in national meet. Posted 138-6 record in wrestling, winning three state titles... Named 2013 Vikings Man of the Year for his community works... Donated generously for a new playground in spring 2013 and was consistently active in the Twin Cities community with visits to the University of Minnesota Masonic Children's Hospital during his time as a Viking. His Sully's Playground at the hospital had ribbon-cutting in June 2013... Graduated with degree in marketing in spring 2007 and played his senior season at Notre Dame in graduate studies... Born Aug. 8, 1985.

YEAR-BY-YEAR STATS

AMES/STARTS

GAMES/	STARTS			
Year	Team	G	GS	
2008	Min	16	Ο	
2009	Min	16	16	
2010	Min	14	14	
2011	Min	15	15	
2012	Min	16	16	
2013	Min	16	16	
2014	Min	16	16	
2016	Was	4	0	
Career		113	93	
POSTSEA	ASON			
Year	Team	G	GS	
2008	Min	1	D	
2009	Min	2	2	
2012	Min	1	1	
Career		4	3	



NICK SUNDBERG

6-0 // 245 7th NFL Season // California

DOB: July 29, 1987 // North Canyon H.S. (Phoenix, Ariz.)

MILESTONES

NFL debut: 9/12/10 (vs. DAL)

TRANSACTIONS

Originally entered the NFL with the Carolina Panthers as a college free agent on May 1, 2009... Waived by the Panthers on August 7, 2009... Signed to the Baltimore Ravens' practice squad on December 23, 2009... Signed with the Washington Redskins as a free agent on January 28, 2010... Re-signed with the Redskins as a restricted free agent on March 11, 2013.

PRO

Enters 2016 having appeared in 77 career regular season games, all with Washington... Became a cult hero in 2012 after snapping an entire half with a broken arm during the team's season-opening win at NO... Had an 8-0 record in regular season games in which he played in 2012.

YEAR-BY-YEAR

2016 (REDSKINS)

Snapped for Dustin Hopkins' 3-for-3 games on field goal attempts both vs. PIT (9/12) and vs. DAL (9/18)... Snapped for Hopkins' team-record-tying five field goals in a win at NYG (9/25). Was integral to Hopkins' selection as NFC Special Teams Player of the Month for October... Snapped in wins vs. CLE (10/2), at BAL (10/9) and vs. PHI (10/16)... Snapped at DET (10/23).

2015 (REDSKINS)

Played in all 16 regular season games and one postseason contest... Snapped in season opener vs. MIA (9/13)... Snapped for Dustin Hopkins' NFL debut vs. STL (9/20)... Snapped at NYG (9/24)... Snapped for Hopkins' career-high three field goals vs. PHI (10/4)... Snapped for Hopkins' then-career-long 52-yard game-tying field goal with no time remaining in regulation at ATL (10/11)... Snapped for Hopkins' second consecutive game with a field goal of 50+ vards at NYJ (10/18)... Snapped in the largest comeback win (24 points) in team history vs. TB (10/25)... Snapped at NE (11/8)... Snapped for Hopkins' career-high four field goals in a win vs. NO (11/15)... Snapped at CAR (11/22)... Snapped in a win vs. NYG (11/29)... Snapped for Hopkins' three field goals vs. DAL (12/7)... Snapped in a win at CHI (12/13), including Hopkins' eventual 47-yard game-winner early in the fourth quarter... Played in his 75th career game while snapping for Hopkins' five PATs in a win vs. BUF (12/20)... Snapped in a division-clinching win at PHI (12/26)... Snapped in regular season finale at DAL (1/3)... Snapped in the NFC Wild Card Round vs. GB (1/10).

2014 (REDSKINS)

Played in all 16 games... Handled long-snapping duties at HOU (9/7) and vs. JAX (9/14)... Snapped for kicks and punts at PHI (9/21) and helped kicker Kai Forbath push his career-long streak to 18 consecutive field goal attempts... Handled long snapping duties vs. NYG (9/25)... Snapped vs. SEA (10/6), including for punter Tress Way's eight punts for 399 yards.... Handled long snapping duties at ARI (10/12)... Snapped for Kai Forbath's career-high four field goals including a game-winning 22-yarder at the end of regulation vs. TEN (10/19)... Snapped for Kai Forbath's two field goals including a 40-yard game-winner in an overtime win at DAL (10/27)... Handled long snapping duties at MIN (11/2) and vs. TB (11/16)... Snapped for eight Tress Way punts and three successful kicks (two field goals, one PAT) for Kai Forbath at SF (11/23)... Snapped for six Tress Way punts and five successful Kai Forbath kicks (two field goals, three PATs) at IND (11/30)... Snapped vs. STL (12/7) and at NYG (12/14)... Snapped vs. PHI (12/20), including on the 26-yard game-winning field goal by Kai Forbath with five seconds remaining... Snapped vs. DAL (12/28).

2013 (REDSKINS)

Played in five games before suffering a season-ending injury... Snapped for all kicks and punts vs. PHI (9/9)... Snapped for all kicks and punts at GB (9/15), including the first point of kicker John Potter's career on a third-quarter PAT... Snapped for all kicks and punts, including Potter's first career made field goal vs. DET (9/22)... Snapped for all kicks and punts at OAK (9/29)... Snapped at DAL (10/13) before leaving the game with a knee injury... Placed on the Reserve/ Injured list on Oct. 15.

2012 (REDSKINS)

Appeared in eight regular season games, with the Redskins finishing the regular season 8-0 in games in which he served as long snapper... Was the long snapper during the Redskins' 40-32 win at NO (9/9), snapping for all 16 points scored by kicker Billy Cundiff (4/4 FG, 4/4 PAT) despite playing with a broken arm for the entire second half... Placed on Reserve/ Injured list following the game but was designated for return... Returned to action in Week 11 in a win vs. PHI (11/18)... Snapped in a Thanksgiving Day win at DAL (11/22), including snapping on Kai Forbath's fourth-quarter field goal that pushed Forbath to 10-for-10 in his career... Snapped in a win vs. NYG (12/3) on Monday Night Football... Snapped in a win vs. BAL (12/9)... Snapped in a win at CLE (12/16)... Snapped in a win at PHI (12/23), including for the 17th consecutive made field goal to open kick Kai Forbath's career, setting an NFL record... Snapped in a division-clinching win vs. DAL (12/30)... Made his postseason debut in the NFC Wild Card Round vs. SEA (1/6).

2011 (REDSKINS)

Appeared in all 16 games at long snapper... Snapped for kicker Graham Gano's 4-for-4 performance on PATs vs. NYG (9/11)... Snapped for Gano's 3-for-4 field goal attempts and 1-for-1 PATs vs. ARI (9/18)... Snapped for Gano's 3-for-4 field goal attempts and 1-for-1 PATs at DAL (9/26)... Snapped for Gano's 1-for-1 on field goal attempts and 2-for-2 PATs at STL (10/2)... Snapped for Gano's 2-for-2 on field goal attempts and 1-for-1 PATs vs. PHI (10/16)... Snapped for Gano's 2-for-2 on field goal attempts and 2-for-2 PATs at CAR (10/23)... Snapped for Gano's O-for-1 field goal attempts at BUF (10/30)... Snapped for Gano's 1-for-1 field goal attempts vs. SF (11/6)... Snapped for Gano's 3-for-5 field goal attempts at MIA (11/13)... Snapped for Gano's 1-for-2 field goal attempts at SEA (11/27)... Snapped for Gano's 4-for-4 field goal attempts vs. NYJ (12/4)... Snapped for Gano's 2-for-2 field goal attempts vs. NE (12/11)... Snapped for Gano's 3-for-3 field goal attempts at NYG (12/18)... Snapped for Gano's 4-for-4 field goal attempts vs. MIN (12/24)... Snapped for Gano's 1-for-2 field goal attempts at PHI (1/1/12)... Also spent the season snapping for punter Sav Rocca, who had the third-best net punting season in team history (39.0 net yards per punt).

57 NICK SUNDBERG

2010 (REDSKINS)

Appeared in all 16 regular season games... Made his NFL debut vs. DAL (9/12) while handling all long snapping duties. ... Handled all long snapping duties vs. HOU (9/19), at STL (9/26) and at PHI (10/3). ... Handled long snapping duties vs. GB (10/10). Snapped for kicker Graham Gano's game-tying and game-winning field goals. ... Handled all long snapping duties vs. IND (10/17), at CHI (10/24), at DET (10/31), vs. PHI (11/15), at TEN (11/21), vs. MIN (11/28), at NYG (12/5), vs. TB (12/12), at DAL (12/19) and at JAX (12/26)... Handled long snapping duties vs. NYG (1/2) and had one special teams tackle.

2009 (RAVENS)

Spent the final two weeks of the regular season and two playoff games as a member of the Baltimore Ravens' practice squad.

COLLEGE

Played in 52 consecutive games as the long snapper at California... Started at long snapper all four years at California.

PERSONAL

Attended North Canyon H.S. in Phoenix, serving as a team captain and earning all-region honorable mention his senior season. Also participated in track and wrestling... Majored in legal studies at California.

COMMUNITY

Has been active with the Washington Redskins Charitable Foundation throughout his tenure with the Redskins... In 2015, delivered a charity prize pack to a Hamilton Elementary School student who used football to overcome early learning disabilities, attended IIIB's Pink Tie Gala to support breast cancer survivors, attended the 136th annual Easter Egg Roll on the White House South Lawn, played video games online with active serving military members stationed overseas as a part of the Salute: Pros vs GI Joes, led students through exercise stations and Redskins Play 60 activities to promote a healthy lifestyle at the Recess with the Redskins Powered by United Way event, attended the Draft Day Party and Redskins Golf Classic, treated Steuart Weller Elementary to a Play 60 celebration, assembled care packages for victims of domestic violence in collaboration with the Fear 2 Freedom and Rookie Community Club, interacted with children during training camp at Redskins All-Star Experience, participated in the WOW Wives Fashion Show, met with 31 women battling breast cancer at the All-Star Survivors Celebration, played in a flag football tournament with 120 middle school students, hosted seven TAPS families for a military appreciation event at Top Golf in Ashburn, Va., attended Capitol File's 10th Anniversary Celebration at the House of Sweden and welcomed 1,100 children into the Redskins locker room at FedExField to meet Santa and take home toys for Christmas at Skins Santa Shoppe... In 2014, led elementary students through drills to promote physical fitness, healthy lifestyle habits and proper nutrition at the Fuel Up to Play 60 Mini-Combine, greeted fans at the team's annual Draft Day Party, assisted teammate Tyler Polumbus at Tyler's Kids Outreach Extreme Recess for children with physical and developmental disabilities, raised money for afterschool exercise and wellness programs with actor Matthew McConaughey and teammate Alfred Morris at the Movies with Morris event, welcomed Richmond children to training camp at the Bon Secours training camp facility in Richmond, encouraged students at Dumfries Elementary to exercise for 60 minutes and read for 20 minutes every day, helped provide school supplies and clothes to hundreds of

kids in Richmond for the Back to School Shopping Spree presented by Macy's, brought joy to 31 women battling breast cancer at the team's annual All-Star Survivors Celebration, helped raise funds for breast cancer research and services for the American Cancer Society at the SACK Cancer Gala, coached women through football drills at Redskins Park on WOW Ladies Night Out and played video games online with active serving military members stationed overseas during a Redskins Salute: Pros vs. Gl Joes event... In 2013, helped with the Recess at Guilford Elementary School event, attended the annual Harvest Feast event and volunteered at the Adopt a Child Shopping Spree... In 2012, volunteered at the annual Redskins All-Star Survivors Celebration, an event that provides an afternoon of pampering for area women battling breast cancer... In 2011, worked with the Washington Redskins Charitable Foundation and the U.S. Marine Corps to provide 1,100 youth in need with a toy during the holiday season at the annual Skins Santa Shoppe... Helped distribute 3,500 whole turkeys and Thanksgiving food baskets at FedExField to Prince George's County residents in need at the team's annual Harvest Feast... Participated in Pros vs. GI Joes video game competition between Redskins players and troops stationed in Kandahar, Afghanistan... Was active with the Washington Redskins Charitable Foundation in 2010, participating in the PLAY 60 Challenge Mini-Combine, Hometown Huddle, Rehabbing with the Troops, Harvest Feast, Renaldo Wynn's Adopt a Child for the Holidays and Skins Santa Shoppe.

YEAR-BY-YEAR STATS

GAMES,	/STARTS			
Year	Team	G	GS	
2010	Was	16	0	
2011	Was	16	0	
2012	Was	8	0	
2013	Was	5	0	
2014	Was	16	0	
2015	Was	16	O	
2016	Was	7	0	
Career		84	0	
POSTSE	ASON			
Year	Team	G	GS	
2012	Was	1	0	
2015	Was	1	0	
Career		2	0	



CHRIS THOMPSON

RB

5-8 // 195 3rd NFL Season // Florida State

DOB: Oct. 20, 1990 // Madison County H.S. (Madison, Fla.)

MILESTONES

NFL debut: 9/9/13 (vs. PHI)... First PR: 9/9/13 (vs. PHI, 5 yards)... First KR: 9/9/13 (vs. PHI, 14 yards)... First receiving TD: 12/14/14 (at NYG, 9 yards from Robert Griffin III)

TRANSACTIONS

Originally selected by the Washington Redskins in the fifth round (154th overall) of the 2013 NFL Draft... Waived by the Redskins on August 30, 2014... Signed to the Redskins' practice squad on August 31, 2014... Signed to the Redskins' active roster on December 11, 2014... Re-signed with the Redskins on March 17, 2016.

PRO

Third down back who enters 2016 having previously appeared in 19 career regular season games... In first three seasons (2013-15), rushed 38 times for 228 yards and caught 41 passes for 267 yards with three rushing touch-downs.

YEAR-BY-YEAR

2016 (REDSKINS)

Caught two passes for 16 yards and added four carries for 23 yards, including his first career rushing touchdown, vs. PIT [9/12]... Caught three passes for 57 yards and gained one yard on two carries vs. DAL [9/18]... Gained 23 yards on six carries and added a 25-yard kick return in a win at NYG [9/25]... Rushed three times for 24 yards, caught two passes for 16 yards and had a 26-yard kick return in a win vs. CLE (1D/2], catching a go-ahead five-yard touchdown pass in the fourth quarter... Gained 12 yards on two carries and caught four passes for 33 yards in a win at BAL (1D/9]... Gained 37 yards on nine carries and added 29 receiving yards on three catches in a win vs. PHI (1D/16)... Led Redskins with 73 yards on 12 carries and added seven catches for 40 yards at DET (1D/23).

2015 (REDSKINS)

Played in a career-high 13 games, rushing 35 times for 216 yards (6.2 avg.) and recording 35 receptions for 240 yards (6.9 avg.) with two receiving touchdowns, all career highs. Also played in one postseason contest... Recorded a career-long 36-yard kick return and added 11 rushing yards on three carries. vs. MIA (9/13)... Converted a crucial third down in the fourth of a win vs. STL (9/20), recording his only catch of the day for 10 yards... Caught team-high eight passes for 57 yards with a touchdown and rushed twice for 29 yards at NYG (9/24). Marked first time since Week 11 of 2014 that a running back led the team in receptions in a game (Roy Helu, Jr.). Became the first member of the Redskins to record a receiving touchdown in consecutive road games against the Giants since Santana Moss across the 2011-12 seasons... Recorded career high in rushing attempts (six) and a then-career-high in rushing yards (53) vs. PHI (10/4). Recorded a career-long 42-yard run on third-and-19 in the first quarter... Rushed three times for 15 yards and caught six passes for 33 yards at ATL (10/11)... Rushed five times for 12 yards and led the team in receptions with six for 26 yards at NYJ (10/18)... Inactive with a back injury vs. TB (10/25)... Caught two passes for 21 yards and recorded an 18-yard kickoff return at NE (11/8)... Rushed twice for a career-high 54 yards and caught one pass for 23 yards vs. NO (11/15)... Gained 10 yards on four carries and caught three passes for seven yards at CAR (11/22)... Rushed twice for seven yards, caught a nine-yard pass and returned a kickoff nine yards in a win vs. NYG (11/29)... Caught four passes for 18 yards and added a six-yard carry vs. DAL (12/7)... Inactive with a shoulder injury at CHI (12/13) and vs. BUF (12/20)... Recorded a 12-yard touchdown reception in a division-clinching win at PHI (12/26)... Rushed seven times for 19 yards in regular season finale at DAL (1/3)... Recorded eight receptions for 89 receiving yards in NFC Wild Card Round vs. GB (1/10). His eight receptions were the most by a running back in a postseason game in team history. Also gained 25 yards on his first career postseason carry.

2014 (REDSKINS)

Spent the first 14 weeks of the season on the team's practice squad before being promoted to the active roster on Dec. 11... Made season debut at NYG (12/14), recorded three rushes for 12 yards and three receptions for 22 yards and a touchdown. Scored a touchdown on the first reception of his career on a nine-yard pass from Griffin III, becoming the first member of the Redskins to score a touchdown on his first career reception since Darrel Young vs. Philadelphia on Nov. 15, 2010... Caught three passes for five yards vs. PHI (12/20)... Inactive vs. DAL (12/28).

2013 (REDSKINS)

Appeared in four games as a rookie as a kick and punt returner. Returned eight kickoffs for 160 yards (20.0 avg.) and seven punts for 36 yards (5.1 avg.)... Made his NFL debut vs. PHI (9/9), returning three kickoffs for 56 yards (18.7 avg.) and one punt for five yards... Returned three kicks for 59 yards (19.7 avg.) and two punts for nine yards (4.5 avg.) at GB (9/15)... Vs. DET (9/22), had two punt returns for 11 yards (5.5 avg.) and recorded two kickoff returns for 45 yards (22.5 avg.)... Had two punt returns for 11 yards at DAK (9/29)... Inactive at DAL (10/13), vs. CHI (10/20), at DEN (10/27), vs. SD (11/3) and at MIN (11/7)... Placed on the Reserve/Injured list on Nov. 12.

COLLEGE

Appeared in 38 games with eight starts at Florida State, rushing 277 times for 1,735 yards with 14 rushing touchdowns as well as compiling 45 receptions for 430 yards with one receiving touchdown... As a senior in 2012, carried 91 times for 687 yards and five touchdowns in only eight games before suffering a season-ending knee injury. Before injury, was on pace to become FSU's first 1,000-yard back since Warrick Dunn in 1996... Was a co-winner of the ACC's Brian Piccolo Award as the Most Courageous player in 2012 after returning from two broken vertebrae in his back suffered at Wake Forest in early October of 2011... Earned All-ACC second team honors from the media and coaches... Turned in three 100-yard rushing performances in 2012, highlighted by his career-best 197 yards against Wake Forest, which included TD runs of 74 and 80 yards... Was given the Leadership Award on offense at the team's annual banquet... Played in the first five games and started twice in 2011... Was fourth on the team in carries (29) and yards (83)... In 2010, led the Seminoles in rushing with 845 yards on 134 carries, including six rushing touchdowns...Appeared in 14 games with six starts that season and was a home run threat, scoring on runs of 90, 83 and 70 yards. Named Chick-fil-A Bowl Offensive MVP after logging 147 yards on a

25 CHRIS THOMPSON

career-high 25 carries against South Carolina.

PERSONAL

Ranked as the nation's second best all-purpose player coming out of Madison County (Fla.) H.S... Was a four-star prospect who earned PrepStar and Under Armour All-American honors... Battled ankle injuries throughout his senior season... Rushed for 2,300 yards and 33 TDs in leading his team to the state championship... Ran for 203 yards and two TDs in the 2007 state championship game... Born on Oct. 20, 1990.

YEAR-BY-YEAR STATS

RUSH	ING								
Year	Team	GP	GS	Att	Yds	Avg	Lg	TD	
2013	Was	4	0	0	0	0	0	0	
2014	Was	2	0	З	12	4	7	0	
2015	Was	13	Ο	35	216	6.2	42	0	
2016	Was	7	Ο	38	193	5.1	20	1	
Caree		26	0	76	421	5.5	42	1	
RECE	VING								
Year	Team	GP	GS	Rec	Yds	Avg	Lg	то	
2013	Was	4	0	0	0	0	0	0	
2014	Was	2	0	6	27	4.5	9t	1	
2015	Was	13	Ο	35	240	6.9	23	2	
2016	Was	7	0	22	184	8.4	38	1	
Caree		26	0	63	451	7.2	38	4	
КІСК	RETURN	1							
Year	Team	KR	Yds	Avg	Lg	TD			
2013	Was	8	160	20	28	Ο			
2015	Was	З	63	21	36	Ο			
2016	Was	З	79	26.3	28	D			
Caree		14	302	21.6	36	0			
PIINT	RETUR	N							
Year	Team	KR	Yds	Avg	Lq	то			
2013	Was	7	36	5.1	11	0			
Caree		7	36	5.1	11	0			
	FIONAL es-Lost: 1	2-0 in 2	2015						

Fumbles-Lost: 2-0 in 2015

CAREER HIGHS

SINGLE-GAME

Carries:
Rushing Yards:
Long (Rushing):
Receptions:
Receiving Yards:
Receiving TD:
Kick Returns:
Kick Return Yards:
Punt Returns:
Punt Return Yards:

12, at Detroit (10/23/16) 73, at Detroit (10/23/16) 42, vs. Philadelphia (10/4/15) 8, twice, last vs. Green Bay (1/10/16) 89, vs. Green Bay (1/10/16) 1, five times, last vs. CLE (10/2/16) 3, twice, last at Green Bay (9/15/13) 59, at Green Bay (9/15/13) 2, twice, last at Oakland (9/29/13) 11, twice, last at Oakland (9/29/13)

POSTSEASON STATS

RUSH	ING							
Year	Team	GP	GS	Att	Yds	Avg	Lg	TD
2015	Was	1	Ο	1	25	25.0	25	0
Career		1	0	1	25	25.0	25	0
RECEI	VING							
Year	Team	GP	GS	Rec	Yds	Avg	Lg	TD
2015	Was	1	0	8	89	11.1	38	0
Career		1	0	8	89	11.1	38	0



6-0 // 180 8th NFL Season // Saint Paul's

DOB: Jan. 2, 1985 // Northwestern H.S. (Hyattsville, Md.)

MILESTONES

NFL debut: 9/20/09 (at JAX)... First NFL start: 9/12/10 (at STL)... Redskins debut: 9/12/16 (vs. PIT)... First INT: 12/27/09 (vs. STL, Keith Null)... First sack: 10/3/10 (at SD, Philip Rivers)... First INT TD: 12/25/10 (vs. DAL, Jon Kitna)... First FF: 9/12/10 (at STL, Billy Bajema)... First FR: 9/19/10 (at ATL, Matt Ryan)

TRANSACTIONS

Originally selected by the Arizona Cardinals in the fourth round (131st overall) of the 2009 NFL Draft... Re-signed with the Cardinals on April 16, 2012... Signed with the Indianapolis Colts as an unrestricted free agent on March 12, 2013... Signed with the Washington Redskins as an unrestricted free agent on April 13, 2016.

PRO

Joined the Redskins in the 2016 offseason having previously appeared in 72 regular season games with 47 starts, amassing 251 tackles (221 solo), 47 passes defensed, eight interceptions, four forced fumbles, two sacks and one fumble recovery with the Cardinals and Colts from 2009-15.

YEAR-BY-YEAR

2016 (REDSKINS)

Played on defense and special teams in Redskins debut vs. PIT (9/12) and vs. DAL (9/18)... Started as a third cornerback in a win at NYG (9/25), recording a solo tackle and a fumble recovery, his first recovery since Sept. 19, 2010, as a member of the Arizona Cardinals... Contributed on defense and special teams in a win vs. CLE (10/2)... Tallied four solo tackles in a win at BAL (10/9)... Played on special teams in a win vs. PHI (10/16)... Defensed a pass at DET (10/23).

2015 (COLTS)

Started all 10 games in which he participated at cornerback and totaled 47 tackles (40 solo), one forced fumble and 10 passes defensed... Started vs. NE (10/18) and finished with five tackles (three solo) and three passes defensed... Started vs. NO (10/25) and recorded seven tackles (five solo), one pass defensed and one forced fumble... Posted seven tackles (six solo) and one pass defensed at CAR (11/2)... Compiled nine tackles (seven solo) and one pass defensed at ATL (11/22).

2014 (COLTS)

Started all 15 games in which he played at cornerback and compiled 62 tackles (53 solo), two interceptions (one returned for a touchdown), 1.0 sack, one forced fumble and 10 passes defensed. Also started all three postseason games and totaled 18 tackles (16 solo) and four passes defensed... At DEN (9/7), totaled four solo tackles and led the team with three passes defensed... Started at cornerback and finished with one tackle, one interception and one pass defensed vs. PHI (9/15). Marked back-to-back home openers with a pick (Dakland, 2013)... Totaled five tackles, one tackle for loss, one interception and two passes defensed at JAX (9/21). Posted the team's fifth touchdown of the game when he returned an interception 47 yards for a score. The interception return for a touchdown was the third of his career and his first since Dec. 16, 2012 against Detroit... Compiled a season-high eight solo tackles at PIT (10/26)... Finished with eight tackles (six solo) vs. NE (11/16)... Contributed five tackles, 1.0 sack and one forced fumble vs. WAS (11/30)... In AFC Wild Card win vs. CIN (1/4), led team with three passes defensed... Recorded six tackles (five solo) and one pass defensed in AFC Divisional win at DEN (1/11)... Compiled 10 tackles (nine solo) in AFC Championship at New England (1/18).

2013 (COLTS)

Competed in nine games with seven starts, posting 24 tackles (17 solo), one interception and seven passes defensed... Made his first start as a member of the Colts at cornerback in the regular season opener vs. OAK (9/8). Intercepted his first pass of the season in the first quarter and added a team-leading two passes defensed and three solo tackles... Finished with five tackles (four solo) and a team-leading two passes defensed vs. MIA (9/15)... Ranked third on the team with seven tackles (two solo) while adding two passes defensed in the team's vs. SEA (10/6)... Started his first career postseason contest during AFC Wild Card victory vs. KC (1/4). Finished with two tackles prior to leaving the game with a groin injury... Placed on Reserve/Injured list on Jan. 6.

2012 (CARDINALS)

Played in 11 games with two starts, totaling 27 tackles [25 solo], nine passes defensed and two interceptions, including one returned for a touchdown... Notched seven solo tackles, two passes defensed and his first interception of the season vs. MIA (9/30)... Started at ATL (11/18) and posted four tackles and one pass defensed... Totaled two tackles and one pass defensed in back-to-back games at NYJ (12/2) and at SEA (12/9)... Intercepted a Matthew Stafford pass in the Arizona end zone vs. DET (12/16) and established a new franchise record when he returned it 102 yards for a touchdown. The return tied for the fourth-longest in NFL history and was the longest since safety Ed Reed returned an interception 107 yards for a touchdown on Nov. 23, 2008.

2011 (CARDINALS)

Suffered a left knee injury during a preseason contest vs. SD (8/27) and missed the entire season after being placed on the Reserve/Injured list on Aug. 29.

2010 (CARDINALS)

Started a career-best 13-of-14 games played, missing two games with a foot injury... Tallied 64 tackles (60 solo), nine passes defensed, two interceptions, including one returned for a touchdown, two forced fumbles, one fumble recovery and 1.0 sack... Made his first career start and registered a team-high 11 solo tackles and one forced fumble in season opener at STL (9/12)... Recorded a team-high two special teams tackles to go with six solo tackles and his first career fumble recovery at ATL (9/19)... Registered three tackles and two passes defensed vs. OAK (9/26)... Tallied his first career sack as well as seven tackles, a team-high two passes defensed and one forced fumble at SD (10/3). The fumble was returned 42 yards for a touchdown by safety Kerry Rhodes... Intercepted a Drew Brees pass at the Arizona 39-yard line vs. NO (10/10)... Recorded six tackles and his first career touchdown on a 66-yard interception return against DAL (12/25). The 66-yard interception return for a touchdown was Arizona's longest since Dominique Rodgers-Cromartie's 99-yard return on Dec. 7, 2008.

20 GREG TOLER

2009 (CARDINALS)

Saw action in 13 regular season games and was inactive for three contests... Totaled nine tackles (eight solo), two passes defensed and one interception in the regular season. Added nine tackles (five solo) and one pass defensed in two postseason games... Played in his first career game at JAX (9/20)... Registered his first special teams tackle of his career vs. IND (9/27)... Recorded two tackles and his first career interception vs. St. Louis (12/27)... Notched seven tackles and one pass defensed in the regular season finale vs. GB (1/3)... Played in his first career postseason game, but did not register any statistics in an NFC Wild Card contest vs. GB (1/10)... Led all Arizona defensive backs with nine tackles in NFC Divisional game at NO (1/16).

COLLEGE

Started 40 collegiate games and established school records with 16 interceptions and 38 passes defensed at St. Paul's... Was a three-time First Team All-CIAA selection, earning the award as a freshman, sophomore and senior... Established school and CIAA records with eight blocked kicks during his career, returning a blocked field goal 82 yards for a touchdown... Earned first-team HBCU All-America honors as a senior in 2008 after establishing career highs with 51 tackles, six interceptions and 13 passes defensed. Was named the Virginia Small School Defensive Player of the Year... As a senior, tied for ninth in the nation and second in the league with seven interceptions and set the school record with three blocked kicks, returning one blocked punt for a touchdown... Was the only player from the school ever taken in the NFL Draft prior to the discontinuation of the football program in July 2011.

PERSONAL

Attended Northwestern H.S. in Hyattsville, Md., where he was a two-time All-Metro choice while playing at cornerback, wide receiver and return specialist... After graduating from Northwestern, played semi-pro football for the D.C. Explosion before getting a chance to play at St. Paul's... Returned to St. Paul's in 2011 and graduated with a degree in criminal justice and a minor in sociology in May of 2012... Born Jan. 2, 1985 in Washington, D.C.

YEAR-BY-YEAR STATS

DEFENSE

	JL									
Year	Team	G	GS	Tack	Solo	Sack	INT	PD		
2009	Ari	13	0	7	7	Ο	1	2		
2010	Ari	14	13	87	79	1	2	9		
2011	Ari		Injured Reserve							
2012	Ari	11	2	26	25	Ο	2	9		
2013	Ind	9	7	23	17	0	1	7		
2014	Ind	15	15	57	49	1	2	10		
2015	Ind	10	10	51	44	Ο	0	10		
2016	Was	7	1	5	5	0	0	1		
Career		79	48	256	226	2	8	48		

*Tackle stats according to STATS, LLC

ADDITIONAL

FF-FR: 2-1 in 2010, 1-0 in 2014, 1-0 in 2015, 0-1 in 2016 **INT TD:** 1 in 2010, 1 in 2012, 1 in 2014

POSTSEASON

	-							
Team	G	GS	Tack	Solo	Sack	INT	PD	
Ari	2	0	6	5	0	0	1	
Ind	1	1	2	2	0	0	0	
Ind	З	З	18	16	0	0	4	
	6	4	26	23	0	0	5	
	Ari Ind Ind	Ari 2 Ind 1 Ind 3	Ari 2 0 Ind 1 1 Ind 3 3	Ari206Ind112Ind3318	Ari2065Ind1122Ind331816	Ari 2 0 6 5 0 Ind 1 1 2 2 0 Ind 3 3 18 16 0	Ari 2 0 6 5 0 0 Ind 1 1 2 2 0 0 Ind 3 3 18 16 0 0	Ari 2 0 6 5 0 0 1 Ind 1 1 2 2 0 0 0 Ind 3 3 18 16 0 0 4

CAREER HIGHS

SINGLE-GAME

Total Tackles:	13, a
Solo Tackles:	13, a
Passes Defensed:	3, fo
Sacks:	1, tw
Forced Fumbles:	1, fou
Fumble Recoveries:	1, tw

13, at St. Louis (9/12/10) 13, at St. Louis (9/12/10) 3, four times, last vs. NE (10/18/15) 1, twice, last vs. Washington (11/30/14) 1, four times, last vs. NO (10/25/15) 1, twice, last at NY Giants (9/25/16)



TRESS WAY

6-1 // 225 3rd NFL Season // Oklahoma

DOB: April 18, 1990 // Union H.S. (Tulsa, Okla.)

HONOR ROLL

Special Teams Captain (2015)

MILESTONES

NFL debut: 9/7/14 (at HOU)

TRANSACTIONS

Originally entered the NFL with the Chicago Bears as a college free agent on April 28, 2013... Waived by the Bears on August 25, 2013... Signed with the Bears on January 1, 2014... Waived by the Bears on August 18, 2014... Claimed on waivers by the Washington Redskins on August 20, 2014... Signed multi-year contract extension on March 12, 2016.

YEAR-BY-YEAR

2016 (REDSKINS)

Punted once vs. PIT (9/12), pinning the Steelers inside the 20-yard line with a 27-yard punt... Averaged 37.5 yards on two punts vs. DAL (9/18), downing one inside the 20... Punted twice with an average of 45.5 yards per punt in a win at NYG (9/25). Also completed his first career pass attempt, a 31-yard gain to Quinton Dunbar on a fake punt. The fake punt was the Redskins' first successful fake kick of any kind since Week 10 of the 2009 season vs. Denver, when punter Hunter Smith connected with fullback Mike Sellers for a 35-yard touchdown... Posted then-season highs in punts (three), punting average (48.7), punts downed inside the 20 (two) and longest punt (59) in a win vs. CLE (10/2)... Punted six times for an average of 42.2 yards with two downed inside the 20 in a win at BAL (10/9)... Averaged 52.8 yards on four punts in a win vs. PHI (10/16)... Punted twice for an average of 43.0 yards at DET (10/23).

2015 (REDSKINS)

Appeared in all 16 regular season games and one postseason contest. Punted 70 times in the regular season for an average of 46.1 yards per punt, the fifth-best average in a season in team history. Averaged 38.8 net yards per punt, the second-best single-season average in team records available back to 1976... Averaged 41.3 yards per punt on three punts vs. MIA (9/13)... Punted six times for 244 yards (40.7 avg.) with one downed inside the 20 vs. STL (9/20)... Punted once for 36 yards and had a 50-yard kickoff following a safety at NYG (9/24)... Punted five times for an average of 44.2 yards per punt vs. PHI (10/4). Recorded a then-season-long 63yard punt in the second quarter, his longest punt since registering a career-long 77-yarder in Week 4 in 2014... Averaged 50.3 yards per punt on four punts at ATL (10/11), his best since Sept. 25, 2014 (58.3 vs. NYG) ... Punted six times for 48.0 yards per punt with a long of 53 yards at NYJ (10/18)... Averaged 47.3 yards on four punts vs. TB (10/25)... Punted four times for an average of 47.0 yards with a long of 55 at NE (11/8)... Punted twice for an average of 43.5 yards in a win vs. NO (11/15)... Posted season highs in gross punting average (53.2) and net punting average (53.0) at CAR (11/22)... Punted six times for an average of 44.7 yards per punt, including three downed inside the 20 and a long of 60 in a win vs. NYG (11/29)... Punted six times for 253 yards (42.4 average) with one downed inside the 20 vs. DAL (12/7)... Averaged 43.0 yards per punt on four punts against his former team at CHI (12/13), including a season-long 64-yarder...

Punted three times for an average of 46.7 yards in a win vs. BUF (12/20)... Averaged 49.6 yards on a season-high seven punts in a division-clinching win at PHI (12/26)... Averaged 50.0 yards on four punts, including three downed inside the 20 in the regular season finale at DAL (1/3)... In NFC Wild Card Round vs. GB (1/10), averaged 50.6 yards per punt on five punts, the third-best single-game postseason average in team history. Recorded a 60-yard punt in the first quarter, the third-longest punt in franchise postseason history.

2014 (REDSKINS)

Joined the Redskins via waiver claim in the preseason and punted in all 16 games, averaging 47.5 yards on 77 punts (40.0 net) with 22 punts downed inside the 20... Became the first member of the Redskins to lead the NFL in punting for a season since Sam Baker in 1958... Finished with the fourth-best gross average in team history, trailing only Sammy Baugh's full-season NFL record (51.4 yards per punt in 1940) and Baugh's 1941 and 1942 campaigns (48.7 and 48.2)... 40.0-yard net punting average was the highest by a Redskins punter in records dating back to 1976, surpassing Matt Turk's mark of 39.2 net yards set in both 1996 and 1997... Made NFL debut at HOU (9/7), punting five times with an average of 49.2 yards with two downed inside the 20 and a long of 61... Punted four times for an average of 49.8 yards with a long of 61 vs. JAX (9/14)... Averaged 56.7 yards on three punts with a net of 41.0 yards per punt and a long of 65 at PHI (9/21)... Averaged a career-high 58.3 yards per punt on four punts vs. NYG (9/25), falling 1.1 yards shy of matching Pro Football Hall of Famer Sammy Baugh's team record for punting average in a single game (59.4 at Detroit on Oct. 27, 1940). Recorded a career-long 77-yard punt in the third quarter, tying Steve Cox for the third-longest punt in franchise history (Nov. 1, 1987 at Buffalo)... Punted eight times with an average of 49.9 yards per punt and a long of 59 vs. SEA (10/6)... Punted five times for an average of 47.4 yards with a long of 58 yards at ARI (10/12)... Punted three times with an average of 41.3 yards per punt vs. TEN (10/19)... Averaged 46.2 yards per punt on five punts and had three punts downed inside the 20 in an overtime win at DAL (10/27)... Punted three times at MIN (11/2), averaging 45.3 yards per punt with a long of 51... Punted four times with an average of 44.3 yards per punt and a long of 55 vs. TB (11/16)... Matched career highs in punts (eight) and punts downed inside the 20 (three) at SF (11/23), accumulating 373 yards for an average of 46.6 yards per punt... Averaged 46.5 yards on six punts at IND (11/30), placing three inside the 20... Averaged 45.8 yards on six punts and added a two-yard rushing attempt vs. STL (12/7)... Punted six times with an average of 45.2 yards per punt at NYG (12/14)... Punted three times with an average of 44.3 vards per punt vs. PHI (12/20). Placed all three punts inside the 20... Punted four times with an average of 44.0 yards per punt. Recorded a 60-yard punt in the third quarter, becoming the first Redskins punter to post a 60yard punt in five games in a single season since Matt Turk in 1998.

2013 (BEARS)

Spent the offseason with the Bears before being released on Aug. 25.

RESS WAY

COLLEGE

Appeared in 53 games at Oklahoma from 2008-12, punting 250 times for 10,988 yards (44.0 avg) with 36 touchbacks and 91 punts downed inside the 20... Had 71 punts of 50-plus yards during his career with a long of 85... Exited OU ranking No. 1 in school history with a 44.0 yards-per-punt average... Set Oklahoma career record with 71 punts of 50-plus yards... Named All-Big 12 Honorable Mention by coaches as a senior, placing 22 of his 53 punts inside the opponents' 20-yard line with just eight touchbacks... Named honorable mention All-Big 12 by AP and coaches as a junior after placing 34 of his 63 punts inside the opponents' 20-yard line with just six touchbacks... Was honorable mention All-American by Sports Illustrated, All-Big 12 second team by Phil Steele and All-Big 12 honorable mention by AP and the coaches as a sophomore. Rotated with kickoff duties as well and had nine touchbacks on 70 kickoffs while averaging 63.0 yards per kick... Named Sporting News third-team All-American and first-team All-Big 12 by the Waco Tribune Herald and second-team by AP, coaches, Dallas Morning News and Fort Worth Star-Telegram as a redshirt freshman. Led the Big 12 and ranked No. 3 nationally in punting average that season.

PERSONAL

Attended Union H.S. in Tulsa, Okla., where he was a member of all-state teams for both The Oklahoman and Tulsa World... Named district special teams player of the year as a senior... Handled kicking duties, converting all 42 extra point attempts and 14-of-19 field goal attempts... Selected to play in the 2008 Oil Bowl... Wife, Brianna Way (neé Turang), was an All-American and national champion softball player at Oklahoma... Son of Debra and Leo Way... Born on April 18, 1990.

COMMUNITY

Has been active in the D.C. area since joining the team in 2014... In 2015, attended the Draft Day Party and inaugural Redskins Golf Classic, treated Steuart Weller Elementary to a Play 60 celebration to reward them for winning the Draft Day Dash Challenge, assembled care packages for victims of domestic violence in collaboration with the Fear 2 Freedom and Rookie Community Club, interacted with children during training camp at the Redskins All-Star Experience, participated in the WOW Wives Fashion Show, provided Fuel Up to Play 60 Hometown Grant money to help school districts and/or individual schools facilitate sustainable physical activity and healthy eating improvements, gave advice to high school football players at the 4th & Life High School Football Forum, provided winter coats and hats to students from elementary schools in the surrounding metro area, hosted seven TAPS families for a military appreciation event at Top Golf in Ashburn, Va. and welcomed 1,100 children into the Redskins locker room at FedExField to meet Santa and take home toys for Christmas at Skins Santa Shoppe... In 2014, encouraged students at Dumfries Elementary to exercise for 60 minutes and read for 20 minutes every day, brought joy to 31 women battling breast cancer at the team's annual All-Star Survivors Celebration, led elementary students through drills at the Fuel Up to Play 60 Mini-Combine, distributed Thanksgiving food to 3,000 Prince George's County residents in need at the team's annual Harvest Feast, distributed winter coats and Redskins knit hats and scarves to over 300 children from the Maryland, D.C. and Virginia areas at the Covered for the Holidays event, coached women through football drills at Redskins Park on WOW Ladies Night Out, and played video games online with active serving military members stationed overseas during a Redskins Salute: Pros vs. GI Joes event... Involved in local Fellowship of Christian Athletes with his wife, Brianna.

YEAR-BY-YEAR STATS

PUNTI	NG									
Year	Team	No.	Yds	Avg.	Lg	In 20	тв	Net		
2014	Was	77	3659	47.5	77	22	7	40.0		
2015	Was	70	3224	46.1	64	21	7	39.8		
2016	Was	20	889	44.5	61	8	4	36.9		
Career		167	7772	46.5	77	51	18	39.6		
KICKO	FFS									
Year	Team	KO	ТВ	Pct	١	/ds	Avg			
2014	Was	18	9	50	1	174	65.2			
2015	Was	2	0	0	1	20 1	60.0			
Career		20	9	45	11	294	64.7			
ADDIT	IONAL									
Passing	;: 1-for-1, 3	31 yds.	(2016)							
Rushing	g: 1 att. fo	r 2 yds	. (2014)							
POSTS	POSTSEASON PUNTING									
Year		No.	Yds	A	1	1- 20	тв	Net		
2015	Team	NU.	rus	Avg.	Lg	ln 20	10	Net		

CAREER HIGHS

50.6

60

3

П

44.8

SINGI E-GAME

5

253

Career

Punts:	8, twice, last at San Francisco (11/23/14)
Punting Yards:	399, vs. Seattle (10/6/14)
Punting Average:	58.3, vs. NY Giants (9/25/14)
Punting Long:	77, vs. NY Giants (9/25/14)
Downed Inside 20:	3, many times, last vs. Green Bay (1/10/16)
Net Punting Average:	55.5, vs. NY Giants (9/25/14)



5-10 // 208 11th NFL Season // Ohio State

DOB: July 24, 1985 // Glenville H.S. (Cleveland, Ohio)

HONOR ROLL

Three-time Pro Bowl selection (2012-14 seasons) PFWA All-Rookie Team (2006)

MILESTONES

NFL debut: 9/10/06 (at NE)... First NFL start: 9/17/06 (at MIA)... Redskins debut: 10/9/16 (at BAL)... First INT: 9/10/06 (at NE, Tom Brady)... First FF: 11/18/07 (vs. NE, Kevin Faulk)... First FR: 10/10/10 (vs. JAX, David Garrard)... First sack: 9/28/08 (at STL, Trent Green)

TRANSACTIONS

Selected by the Buffalo Bills in the first round (eighth overall) of the 2006 NFL Draft... Signed with the San Francisco 49ers as an unrestricted free agent on August 4, 2011... Signed with the Cleveland Browns as an unrestricted free agent on March 12, 2014... Released by the Browns on April 2, 2016... Signed with the Washington Redskins on October 5, 2016.

PRO

Decorated veteran safety who joined the Redskins in Week 5 of the 2016 season... Entered 2016 having previously compiled 855 tackles (618 solo), 53 passes defensed, 11 interceptions (two returned for touchdowns), 11 forced fumbles, six fumble recoveries and 3.0 sacks in 146 career games with 143 starts in Buffalo (2006-10), San Francisco (2011-13) and Cleveland (2014-15)... Accounted for eight starts in eight career postseason games with San Francisco from 2011-13, adding 31 tackles (23 solo), three passes defensed, a forced fumble and an interception in those contests... Started at safety in Super Bowl XLVII.

YEAR-BY-YEAR

2016 (REDSKINS)

Released by the Browns in early April... Signed with the Redskins in Week 5... Made Redskins debut in a win at BAL (10/9)... Recorded four tackles (all solo) in a win vs. PHI (10/16)... Led Redskins with eight tackles (four solo) at DET (10/23).

2015 (BROWNS)

Contributed 81 tackles (58 solo), four passes defensed, 1.5 sacks and a forced fumble in 14 games (all starts)... Notched a half-sack of Marcus Mariota vs. TEN (9/20)... Added a full sack of Blaine Gabbert in a win against his former team vs. SF (12/13).

2014 (BROWNS)

Started all 16 games for a third consecutive season and was named to his third straight Pro Bowl... Recorded 106 tackles (69 solo), four passes defensed, two forced fumbles and one interception... Made 14 tackles (13 solo) in his Browns debut at PIT (9/7)... Returned an interception of Mike Glennon 54 yards vs. TB (11/2).

2013 (49ERS)

Selected to his second Pro Bowl... Started all 16 games for the third time in his career... Credited with 100-plus tackles for the fifth time in career... Registered a career-high 12 passes defensed... Registered three tackles, one interception and two passes defensed at STL (9/26)... Recorded his second interception of the season and 10th of his career at WAS (11/25)... Started all three postseason games and notched his first career postseason interception in the divisional round at CAR (1/12).

2012 (49ERS)

Selected to his first Pro Bowl, making the NFC roster as a starter... Started all 16 games and credited by the coaches with 119 tackles... Added two forced fumbles, one fumble recovery, one interception and five passes defensed... Returned an interception 42 yards for a touchdown at NO (11/25), marking his second career score... Recovered a fumble in his 100th NFL game vs. ARI (12/30)... Started all three postseason games, including starting at safety in Super Bowl XLVII vs. BAL (2/3). Posted eight tackles (seven solo) in his Super Bowl debut.

2011 (49ERS)

Started all 15 games played... Credited by the coaching staff with 91 tackles, two interceptions, three fumble recoveries and one forced fumble... Notched his first interception as a 49er vs. DAL (9/18)... Credited by the coaches with 14 tackles and one pass defensed vs. NYG (11/28)... Started both postseason games, contributing a forced fumble in dramatic divisional win vs. NO (1/14).

2010 (BILLS)

Started all 16 games... Credited by the coaching staff with a career-high 140 tackles... Added one interception, one forced fumble, one fumble recovery and seven passes defensed... Posted a career-high 18 tackles, according to the coaching staff, vs. PIT (11/28).

2009 (BILLS)

Started eight of the 10 games in which he played... Tallied 57 tackles, two interceptions, five passes defensed and his first defensive score... Returned an interception 76 yards for his first career touchdown vs. TB (9/20).

2008 (BILLS)

Started all 13 games in which he played... Credited by the coaches with 63 tackles, one sack and a forced fumble... Recorded first career sack at STL (9/28).

2007 (BILLS)

Credited by the coaching staff with 102 tackles, one interception and one forced fumble, starting all 15 games in which he appeared... Was the only Bills defender to take every snap (999) through the first 15 games... Streak came to an end in Week 17 due to illness.

2006 (BILLS)

Selected to the PFW/PFWA All-Rookie Team... Started 14 of 15 games played in his rookie campaign, finishing second on the team in tackles with 107 (according to the coaching staff), while posting five passes defensed and one interception... Named NFL Defensive Rookie of the Month for September... Recorded an interception in his first professional game at NE (9/10)... Made his first career start at safety at MIA (9/17).

DONTE WHITNER SR. 39

COLLEGE

Started 18 of 35 games for Ohio State, registering 164 tackles, five sacks, 13 tackles for loss, nine passes defensed, five interceptions, two forced fumbles and one blocked punt returned for a touchdown... Earned first-team All-Big Ten Conference honors as a senior in 2005 after starting every game at safety and totaling 73 tackles, four sacks, nine tackles for loss, six passes defensed, one forced fumble and two interceptions (one returned for touchdown)... Helped team rank fifth in the nation in total defense (281.33 ypg.)... Played in 10 games (six starts) as a junior, sitting out contests after undergoing arthroscopic knee surgery.

PERSONAL

Attended Glenville H.S. in Cleveland, where he played defensive back and wide receiver... Finished career with 13 touchdowns... Graduated early to attend Ohio State... Played in the U.S. Army All-America Bowl... Run over by a car at the age of six after darting into the middle of the street to chase a ball; after suffering multiple fractures to both legs, was forced to wear a body cast, with doctors cautioning his mother, Deborah, that he might never walk normally again... Full name: Donte Demetrius Whitner... Has two children, Donte Jr. and D'aira Denise... Born in Cleveland on July 24, 1985.

COMMUNITY

Heavily involved with United Way programs throughout his NFL career... Donated school supplies in West Africa through the teen movement initiative...Recognized "Do Right Dads" by hosting a special event for active single fathers in the Cleveland area... Also hosted events for single mothers in the Ohio and New York area providing winners with spa davs... The event honors both his mother and grandmother who both helped raised him.

YEAR-BY-YEAR STATS

DEFENCE

DEFER	NSE								
Year	Team	G	GS	Tack	Solo	Sack	INT	PD	
2006	Buf	15	14	106	68	Ο	1	5	
2007	Buf	15	15	89	68	Ο	1	1	
2008	Buf	13	13	61	50	1	0	1	
2009	Buf	10	8	57	42	D	2	5	
2010	Buf	16	16	138	95	0.5	1	7	
2011	SF	15	15	62	49	Ο	2	10	
2012	SF	16	16	82	61	0	1	4	
2013	SF	16	16	73	58	0	2	12	
2014	Cle	16	16	106	69	Ο	1	4	
2015	Cle	14	14	81	58	1.5	0	4	
2016	Was	З	1	12	8	Ο	0	0	
Career		149	144	867	626	3	11	53	

*Tackle stats according to STATS, LLC

ADDITIONAL

FF-FR: 1-0 in 2007. 1-0 in 2008. 1-1 in 2010. 1-3 in 2011. 2-1 in 2012. 2-1 in 2013, 2-0 in 2014, 1-0 in 2015 INT TD: 1 in 2009, 1 in 2012

POSTSEASON DEFENSE

Year	Team	G	GS	Tack	Solo	Sack	INT	PD
2011	SF	2	2	8	7	Ο	0	Ο
2012	SF	З	З	14	11	Ο	0	0
2013	SF	3	З	9	5	0	1	З
Career		8	8	31	23	0	1	3

ADDITIONAL POSTSEASON

FF-FR: 1-0 in 2011

CAREER HIGHS

SINGLE-GAME

Total Tackles:	18, vs. Pittsburgh (11/28/10)
Solo Tackles:	13, at Pittsburgh (9/7/14)
Interceptions:	1, many times, last vs. Tampa Bay (11/2/14)
Passes Defensed:	3, twice, last vs. Dallas (9/18/11)
Sacks:	1, twice, last vs. San Francisco (12/13/15)
Forced Fumbles:	1, many times, last at St. Louis (10/25/15)
Fumble Recoveries:	1, six times, last vs. Houston (10/6/13)



6-5 // 320 7th NFL Season // Oklahoma

DOB: July 19, 1988 // Longview (Texas) H.S.

HONOR ROLL

Offensive Captain (2011-16) Four-time Pro Bowl selection (2012-15 seasons) Second-team Associated Press All-Pro (2015) 2015 PFWA All-NFC Team NFL Top 100 Players >> No. 99 in 2012, 60 in 2013, 47 in 2014, 45 in 2015

MILESTONES

NFL debut: 9/12/10 (vs. DAL)

TRANSACTIONS

Originally selected by the Washington Redskins in the first round (fourth overall) of the 2010 NFL Draft... Signed multiyear contract extension on August 30, 2015.

PRO

One of the game's preeminent left tackles who enters 2016 having played in 85 career regular season games with 84 starts... Earned his first career Pro Bowl selection following the 2012 season and followed it up with berths in 2013, 2014 and 2015... With his fourth Pro Bowl selection in 2015, joined Chris Samuels and Joe Jacoby as the only Redskins tackles to make four consecutive trips to the Pro Bowl since the merger... Was the first offensive tackle selected by the Redskins in the first round of the NFL Draft since Samuels in 2000 (third overall).

YEAR-BY-YEAR

2016 (REDSKINS)

Started at left tackle vs. PIT (9/12) and helped the Redskins hold the Steelers without a sack on 43 team pass attempts... Started at left tackle vs. DAL (9/18), helping the offense post 432 yards of offense... Started at left tackle in a win at NYG (9/25), contributing to a 403-yard effort. Played extensively at left guard in the second half after the team lost center Kory Lichtensteiger and left guard Shawn Lauvao to injury. Took out two Giants defenders on a single block on receiver Jamison Crowder's 55-yard screen pass touchdown... Started at left tackle in wins vs. CLE (10/2) and at BAL (10/9)... Started at left tackle in a win vs. PHI (10/16), guiding the offense to 230 rushing yards, its highest total since 2012... Started at left tackle in a 417-yard offensive performance at DET (10/23).

2015 (REDSKINS)

Started all 14 regular season games in which he appeared and started one postseason contest... Earned his fourth consecutive Pro Bowl selection, joining Chris Samuels and Joe Jacoby as the only Redskins tackles to make four consecutive trips to the Pro Bowl since the merger... Earned second-team AP All-Pro honors and once again served as the team's offensive captain... Started at left tackle and helped the Redskins rush for 161 yards vs. MIA (9/13)... Helped the Redskins post 182 rushing yards in a start at left tackle vs. STL (9/20)... Started at left tackle at NYG (9/24)... Started at left tackle vs. PHI (10/4), helping the offense go 90 yards on its final drive for a come-from-behind victory... Started at left tackle at ATL (10/11)... Inactive with multiple injuries at NYJ (10/18)... Started at left tackle in the largest comeback win [24 points] in team history vs. TB (10/25)... Started at left tackle at NE (11/8)... Started at left tackle vs. NO (11/15), blocking for the Redskins' first combined 300-yard passing game/200-yard rushing game since Super Bowl XXII... Started at left tackle at CAR (11/22)... Started at left tackle and helped Kirk Cousins throw for his fourth 300-yard game of the season in a win vs. NYG (11/29)... Started at left tackle vs. DAL (12/7)... Started at left tackle in a win at CHI (12/13)... Started at left tackle for Cousins' team-record-setting sixth 300-yard passing game of the season in a win vs. BUF (12/20)... Started at left tackle in a division-clinching win at PHI (12/26)... Inactive at DAL (1/3)... Started at left tackle in NFC Wild Card Round vs. GB (1/10).

2014 (REDSKINS)

Named offensive captain by his teammates prior to the season... Started all 15 games in which he played and earned his third consecutive Pro Bowl selection... Started at left tackle at HOU (9/7)... Started at left tackle vs. JAX (9/14), helping the Redskins to 41 points and 449 net yards... Started at left tackle and blocked for Kirk Cousins' 427-yard passing day at PHI (9/21)... Started at left tackle vs. NYG (9/25), vs. SEA (10/6) and at ARI (10/12)... Started at left tackle in a comeback win vs. TEN (10/19)... Started at left tackle in an overtime win at DAL (10/27), helping Colt McCoy and the Redskins to 409 total yards... Started at left tackle at MIN (11/2)... Started but exited the game with an injury vs. TB (11/16)... Inactive with knee and ankle injuries at SF (11/23)... Started at left tackle and helped protect for Colt McCoy's career-high 392 passing yards at IND (11/30)... Started at left tackle vs. STL (12/7) and at NYG (12/14)... Started at left tackle and fought through injury in a win vs. PHI (12/20)... Started at left tackle vs. DAL (12/28).

2013 (REDSKINS)

Made his second consecutive Pro Bowl after starting all 16 games for the second straight seasons... Voted by his teammates as an offensive captain prior to the start of the season... Started at left tackle and helped guarterback Robert Griffin III pass for 329 yards vs. PHI (9/9)... Started at left tackle and helped the Redskins produce a 300-yard passer and 100-yard rusher at GB (9/15)... Started at left tackle vs. DET (9/22) and helped Griffin III throw for 300 vards for a third consecutive week... Started at left tackle at OAK (9/29) and helped the team to its first win of the season... Started at left tackle at DAL (10/13), helping Washington post more than 200 yards both rushing and passing... Started at left tackle vs. CHI (10/20), helping the Redskins post 499 yards and 45 points... Started at left tackle at DEN (10/27)... Started at left tackle vs. SD (11/3) as the Redskins posted 500 vards of offense... Started at left tackle and helped the Redskins to 191 rushing yards at MIN (11/7)... Started at left tackle in another 400-yard offensive performance at PHI (11/17)... Started at left tackle vs. SF (11/25), vs. NYG (12/1) and vs. KC (12/8)... Started at left tackle at ATL (12/15) and helped Kirk Cousins throw for 381 yards... Started at left tackle vs. DAL (12/22) and at NYG (12/29).

2012 (REDSKINS)

Started all 16 regular season games and earned his first career Pro Bowl nod for his performance at left tackle all season... Was named by his teammate as an offensive captain prior to the start of the season... Started at left tackle and helped Robert Griffin III throw for 320 yards in a season-opening win at NO (9/9)... Started at left tackle and helped the Redskins rush for 176 yards at STL (9/16)...

71 TRENT WILLIAMS

Started at left tackle at CIN (9/23) and eventually left the game with a bone bruise in his knee... Started at left tackle at TB (9/30) and was specifically praised by Mike Shanahan for his toughness and his play in playing the entire game despite missing most of the week of practice with a bone bruise in his knee... Started at left tackle and helped Alfred Morris to his second consecutive 100-yard rushing game vs. ATL (10/7)... Started and helped the Redskins rush for 183 yards vs. MIN (10/14)... Started at NYG (10/21), contributing to the team's 248 rushing yards and 480 yards of total offense... Started at PIT (10/28) and vs. CAR (11/4)... Started in a win vs. PHI (11/18) and helped Robert Griffin III post a perfect passer rating... Started at left tackle in a Thanksgiving Day win at DAL (11/22), helping Griffin III become the first player in team history to throw four touchdown passes in consecutive games... Despite playing with a thigh bruise that significantly limited him during the week, started at left tackle in a win vs. NYG (12/3) on Monday Night Football and helped the Morris rush for a career-high 124 yards while also anchoring a unit that did not allow a sack... Started at left tackle and helped the Redskins rush for 172 yards in a win vs. BAL (12/9)... Started and blocked for Kirk Cousins' 329-yard starting debut in a win at CLE (12/16)... Started in a win at PHI (12/23)... Started and helped Morris to the single-season team record for rushing yardage with a 200-yard effort in a division-clinching win vs. DAL (12/30)... Started his first career postseason game in the NFC Wild Card Round vs. SEA (1/6).

2011 (REDSKINS)

Started 10 games at left tackle... Started at left tackle in a season-opening win vs. NYG (9/11)... Started at left tackle vs. ARI (9/18) and helped pave the way for a running attack that totaled 35 carries for 172 yards (4.9 avg.)... Started at left tackle at DAL (9/26) and helped protect quarterback Rex Grossman, who passed for 250 yards... Started at left tackle at STL (10/2) and helped blocked for a rushing attack that totaled 196 yards, a season high... Started at left tackle vs. PHI (10/16) before exiting with a knee injury... Was inactive at CAR (10/23) and at BUF (10/30)... Started at left tackle vs. SF (11/6) and at MIA (11/13)... Started at left tackle vs. DAL (11/20) and protected quarterback Rex Grossman, who passed for 292 yards and two touchdowns for a quarterback rating of 95.5... Started at left tackle at SEA (11/27) in a comeback road win. Blocked for Grossman, who passed for a season-high 314 yards, as well as running back Roy Helu, who rushed for 108 yards and a touchdown... Started at left tackle vs. NYJ (12/4), blocking for Helu, who rushed for more than 100 yards for the second consecutive game... Placed on Reserve/Suspended by Commissioner List on Dec. 6...

2010 (REDSKINS)

Appeared in 14 games, making 13 starts... Made his NFL debut at left tackle vs. DAL (9/12) and helped hold the Dallas defense to only one sack... Opened the game at left tackle vs. HOU (9/19) and helped provide protection for Donovan McNabb to throw for 426 yards... Declared inactive at STL (9/26) and at PHI (10/3) with a knee/toe injury... Started at left tackle vs. GB (10/10) and provided protection for Donovan McNabb to throw for 357 yards and one touchdown... Started at left tackle vs. IND (10/17) and opened holes for Ryan Torain to gain the first 100-yard rushing game of his career. Held defensive end Dwight Freeney without a sack... Started at left tackle at CHI (10/24). Cleared the way for Ryan Torain to rush for 125 yards and average six yards per carry. Held Julius Peppers without a sack... Started at left tackle at DET (10/31)... Started at left tackle vs. PHI (11/15). Opened holes for running back Keiland Williams to set career highs with 16 rushes for 89 yards (5.6 avg.) and two touchdowns. Provided protection for Donovan McNabb to complete 17-of-31 passing attempts for 295 yards and a

season-high two touchdowns... Started at left tackle at TEN (11/21). Provided protection for quarterback Donovan Mc-Nabb to complete 30-of-50 passing attempts for 376 yards and one touchdown... Started at left tackle vs. MIN (11/28)... Played at left tackle at NYG (12/5) and provided protection for quarterback Donovan McNabb to complete 26-of-44 passing attempts for 296 yards and one touchdown. Was limited by a shoulder injury... Started at left tackle vs. TB (12/12). Opened holes for running back Ryan Torain to set a career high with 172 yards on 24 carries (7.2 avg.), including 158 yards in the first half and 121 in the first quarter. Provided protection for Donovan McNabb to complete 22-of-35 passing attempts for 228 yards, two touchdowns and have a 100.7 passer rating... Started at left tackle at DAL (12/19) and provided protection for quarterback Rex Grossman to complete 25-of-43 passing attempts for 322 yards and a career-high four touchdowns... Opened the game at left tackle at JAX (12/26)... Started at left tackle vs. NYG (1/2). Provided protection for quarterback Rex Grossman to complete 26-of-44 passing attempts for 336 yards and two touchdowns.

COLLEGE

Started 39-of-50 games during his Oklahoma career, including 12 at left tackle and 27 on the right side... Was named first-team All-American as a senior in 2009, a thirdteam All-American as a junior in 2008 and a second-team Freshman All-American in 2006... Also earned first-team All-America honors by The NFL Draft Report, American Football Coaches Association, Walter Camp Football Foundation, Associated Press, Dallas Morning News, Fort Worth Star-Telegram, Kansas City Star and Waco Herald Tribune as a senior... Earned consensus first-team All-Big 12 Conference honors after he shifted to left tackle in his final season and allowed just two quarterback sacks... Played in 11 games as a senior before sustaining a concussion. As the lone returning starter along the offensive line as a senior, the Sooners ranked 16th nationally in fewest sacks allowed per game (1.15)... As a junior, started all 14 games, the first contest at left tackle and the remaining 13 games at right tackle. Earned All-Big 12 first-team honors by the coaches. second-team honors from Dallas Morning News and San Antonio Express News and was an honorable mention selection by Associated Press as a junior. Allowed just a half-sack and two pressures in 517 pass plays while being penalized only twice. Instrumental member of an offensive line that helped Oklahoma finish third in the nation in passing (349.4 ypg), total offense (547.9 ypg) and fewest sacks allowed (0.93 spg), while leading the country in scoring (51.1 ppg)... As a sophomore, saw action in all 14 games and had seven starts at right tackle... Helped the Sooners rank fifth in the nation in scoring (42.3 ppg) and fewest sacks allowed (1.0 spg), while averaging 448.9 yards per game... As a freshman, played in 11 games at right tackle and moved into the starting lineup his final six contests... Part of the unit that led the Big 12 and finished 11th in the nation in fewest sacks allowed per game (1.2)... Paved the way for a Sooners rushing attack to average 177.1 yards per game, while the offense averaged 30.3 points, the 19th-best mark in the country.

71 TRENT WILLIAMS

PERSONAL

Honored in his hometown of Longview, Texas, with "Trent Williams Day" on May 12, 2010 to celebrate his selection in the NFL Draft... Ran a 4.88 40-yard dash at the NFL Combine and boasts a personal best time of 4.78 seconds. Attended Longview H.S., where he played with former Redskins Malcolm Kelly and Robert Henson... Was a unanimous first-team All-District selection as a senior... Earned first-team All-East Texas and second-team Texas all-state... Served as an ambassador for the American Diabetes Association in 2014 and 2015, helping raise awareness after losing his grandfather, John L. Hawkins, to type 2 diabetes as a child... Played in the Max Emfinger All-Star game... Was a second-team all-district 12-5A as a junior... Considered a three-star recruit by Rivals.com as he was rated the 28th-best offensive guard prospect in the nation and also placed 63rd on its Texas Top 100 squad... In 2014, participated in Robert Griffin III's Friday Night Lights camp for 300 boys and girls at Anacostia (D.C.) High School... Played video games online with active serving military members stationed overseas during a Redskins Salute: Pros vs. GI Joes event... Participated in Pros vs. GI Joes video game competition between Redskins players and troops stationed in Kandahar, Afghanistan in 2011... In his first season with the Redskins in 2010, participated in the Draft Day Fan Party and the Skins Santa Shoppe... Parents are Freddie and Veronica Williams... Born July 19, 1988 in Longview, Texas.

YEAR-BY-YEAR STATS

GAMES,	/STARTS		
Year	Team	G	GS
2010	Was	14	13
2011	Was	10	10
2012	Was	16	16
2013	Was	16	16
2014	Was	15	15
2015	Was	14	14
2016	Was	7	7
Career		92	91
POSTSE	ASON		
Year	Team	G	GS
2012	Was	1	1
2015	Was	1	1
Career		2	2





MACK BROWN

5-11 // 215 1st NFL Season // Florida

DOB: Sept. 24, 1991 // Martin Luther King, Jr. H.S. (Lithonia, Ga.)

TRANSACTIONS

Originally entered the NFL with the Houston Texans as a college free agent on May 11, 2015... Waived by the Texans on June 2, 2015... Signed with the Washington Redskins on July 27, 2015... Waived by the Redskins on September 5, 2015... Signed to the Redskins' practice squad on October 20, 2015... Released from the Redskins' practice squad on November 19, 2015... Signed to the Redskins' practice squad on December 10, 2015... Waived on September 3, 2016... Signed to the Redskins' practice squad on September 4, 2016.

YEAR-BY-YEAR

2015 (TEXANS/REDSKINS)

Joined the Redskins in training camp after entering the league as a college free agent with the Texans... Recorded two different stints on the Redskins' practice squad during the year.

COLLEGE

Played collegiately at Florida from 2010-14, where he appeared in 49 games with two starts... Gained 805 career yards on 210 rushing attempts with four rushing touch-downs and served as a key member of the Gators' special teams unit... Played in all 12 games as a senior in 2014, gaining 95 yards on 22 carries including a career-long 47-yarder against Eastern Michigan. Earned the Rex Farrior Most Team Spirited Award... Led the Gators with 543 rushing yards in 2013, posting team highs in rushing yards in three games (Toledo, Tennessee, LSU)... In 2012, redshirt sophomore season was highlighted by critical carries late against Texas A&M to help run out the clock and preserve a win... Saw action on special teams as well, recording two tackles... Contributed at running back and on special teams in 2010.

PERSONAL

Attended Martin Luther King, Jr. H.S. in Lithonia, Ga., where he rushed for more than 1,700 combined yards and 20 touchdowns across his junior and senior seasons... Named a four-star prospect by both Scout.com and Rivals.com... Ranked as the No. 12 running back in the country by Scout. com... Named to the Top 150 Dream Team by PrepStar Magazine... Participated in the 2010 Under Armour All-American Game... Born Sept. 24, 1991.



CARLOS FIELDS

2nd NFL Season // Winston-Salem State

DOB: Oct. 3, 1990 // North Vance H.S. (Henderson, N.C.)

MILESTONES

NFL debut: 12/7/15 (vs. DAL)

TRANSACTIONS

Originally entered the NFL with the Oakland Raiders as a college free agent on May 16, 2014... Waived by the Raiders on August 30, 2014... Signed to the Tampa Bay Buccaneers' practice squad on September 1, 2014... Released from the Buccaneers' practice squad on September 30, 2014... Signed to the New York Giants' practice squad on October 15, 2014... Released from the Giants' practice squad on October 28, 2014... Signed to the Indianapolis Colts' practice squad on October 30, 2014... Re-signed with the Colts on January 19, 2015... Waived by the Colts on September 5. 2015... Signed to the Washington Redskins' practice squad on November 9, 2015... Signed to the Redskins' active roster on December 5, 2015... Waived by the Redskins on September 3, 2016... Signed to the Buffalo Bills' practice squad on September 6, 2016... Released from the Bills' practice squad on September 27, 2016... Signed to the Redskins' practice squad on october 19, 2016.

YEAR-BY-YEAR

2016 (REDSKINS/BILLS/REDSKINS)

Waived by the Redskins during final cuts... Spent the first three weeks of the season on the Bills' practice squad... Signed to the Redskins' practice squad in Week 7.

2015 (COLTS/REDSKINS)

Spent the offseason with the Colts before being waived during final cuts... Signed to the Redskins' practice squad on Nov. 9 and was promoted to the active roster on Dec. 5... Appeared in five games, making one solo tackle... Made NFL debut on special teams vs. DAL (12/7)... Contributed on special teams in wins at CHI (12/13), vs. BUF (12/20) and the division-clinching win at PHI (12/26)... Made a solo tackle in regular season finale at DAL (1/3)... Played on special teams in NFC Wild Card Round vs. GB (1/10).

2014 (RAIDERS/BUCCANEERS/GIANTS/COLTS)

Signed with the Raiders as an undrafted free agent... Waived by the Raiders on Aug. 30... Spent time on the practice squads of the Buccaneers, Giants and Colts.

COLLEGE

Played collegiately in 47 games at Winston-Salem State, compiling 321 tackles (183 solo), 8.0 sacks, five interceptions and 34.5 tackles for loss... As a redshirt senior, earned First Team All-America honors by D2Football.com and was named the Central Intercollegiate Athletic Association Co-Defensive Player of the Year after recording 93 tackles (43 solo), two interceptions, 10 passes defensed and one forced fumble in 12 games... Earned First Team All-CIAA honors and was named the CIAA Defensive Player of the Year as a junior, finishing with 116 tackles (67 solo), 1.5 sacks, nine tackles for loss, two interceptions, seven passes defensed and one forced fumble in 15 games... Ranked second on the team with 81 tackles (51 solo) while totaling 12 tackles for loss. 4.5 sacks, two INTs, 11 passes defensed, two forced fumbles and three fumble recoveries in 11 games en route to Second Team All-CIAA honors as a sophomore... Played in nine games as a freshman and recorded 31 tackles (21 solo). five tackles for loss, 2.0 sacks and one pass defensed... Redshirted his true freshman season in 2009.

PERSONAL

Attended North Vance H.S. in Henderson, N.C., where he led North Vance to the Mid-State Conference Championship and was named the MSC Defensive Player of the Year as a senior... Posted over 100 tackles as a senior... Played in the North Carolina East vs. West All-Star Game... Was a two-sport standout that received all-conference honors in football and basketball... Son of Carlos Fields, Sr. and Shelia Seward... Born Oct. 3, 1990.

YEAR-BY-YEAR STATS

DEEENCE

DEFEI	NJE								
Year	Team	G	GS	Tack	Solo	Sack	INT	PD	
2015	Was	5	Ο	1	1	0	0	0	
Career		5	0	1	1	0	0	0	
*Tackle	e stats acc	ording	to STA	TS, LLC	;				
POST	SEASON								
Year	Team	G	GS	Tack	Solo	Sack	INT	PD	
0015	Maa	1	0	0	0	0	0	0	

2015 Was П Π П Π П П Career 1

A.J. FRANCIS

6-5 // 330 3rd NFL Season // Maryland

DOB: May 7, 1990 // Gonzaga College H.S. (Washington, D.C.)

MILESTONES

NFL debut: 9/27/15 (vs. BUF)

TRANSACTIONS

Originally entered the NFL with the Miami Dolphins as a college free agent on May 3, 2013... Waived by the Dolphins on August 31, 2013... Claimed off waivers by the New England Patriots on September 1, 2013... Waived by the Patriots on September 7, 2013... Signed to the Patriots' practice squad on September 10, 2013... Signed to the Dolphins' active roster from the Patriots' practice squad on November 26, 2013... Re-signed with the Dolphins on March 7, 2015... Waived by the Dolphins on November 14, 2015... Claimed off waivers by the Seattle Seahawks on November 16, 2015... Waived by the Seahawks on November 24, 2015... Signed to the Seahawks' practice squad on November 26, 2015... Signed to the Seahawks' active roster from the practice squad on November 30, 2015... Waived by the Seahawks on May 9, 2016... Signed with the Tampa Bay Buccaneers on May 17, 2016... Waived by the Buccaneers on September 3, 2016... Signed to the Washington Redskins' practice squad on October 12, 2016.

YEAR-BY-YEAR

2016 (BUCCANEERS/REDSKINS)

Signed with the Buccaneers in May after being waived by the Seahawks during the offseason program... Waived by the Buccaneers during final cuts... Signed to the Redskins' practice squad in Week 6.

2015 (DOLPHINS/SEAHAWKS)

Played in three games (one with Miami, two with Seattle), registering two tackles.... Recorded one tackle vs. BUF (9/27) while with the Dolphins... Played at MIN (12/6) and tallied one tackle at BAL (12/13), both as a member of the Seahawks.

2014 (DOLPHINS)

Spent the season on Miami's Reserve/Injured list.

2013 (DOLPHINS/PATRIOTS/DOLPHINS)

Waived by the Dolphins during final cuts and was claimed by the Patriots... Re-joined the Dolphins on Nov. 26, signing to Miami's active roster from New England's practice squad.

COLLEGE

Played at Maryland from 2009-12, starting 35-of-49 games played and recording 149 tackles (19.5 for loss), 9.5 sacks, seven passes defensed, four fumble recoveries, three blocked kicks and one forced fumble... Was a three-time Academic All-ACC selection.... Started all 12 games as a senior in 2012, totaling 42 tackles (8.5 for loss), five pass defensed, 3.5 sacks, one fumble recovery and a blocked kick... Played in all 12 games as a junior in 2011 with four starts, tallying 31 tackles (3.0 for loss), 2.0 sacks, one fumble recovery and one pass defensed... As a sophomore in 2010, started 9-of-13 games played, notching a career-high 44 tackles (7.0 for loss) and 2.5 sacks... Played in all 12 games as a redshirt freshman in 2009, starting 10, posting 31 tackles (1.5 for loss), 1.0 sack, one fumble recovery and one pass defensed earning him an honorable mention freshman All-America selection from College Football News... Redshirted in 2008.

PERSONAL

Attended Gonzaga College H.S. in Washington,D.C., where he was named to the All-Washington Catholic Athletic Conference, All-Met, and All-Pigskin Club first teams... Played in the 2007 U.S. Army All-American Bowl... Graduated with a bachelor's degree in government and politics. Earned a Master's degree in the 2016 offseason... Married to the former Tatiana Uruburo... Son of Michael and Carrie Francis.... Full name: Anthony Joseph Francis... Born May 7, 1990 in Washington, D.C.

YEAR-BY-YEAR STATS

DEFEN	ISE								
Year	Team	G	GS	Tack	Solo	Sack	PD	FF	FR
2015	Mia/Sea	З	Ο	З	2	0	0	Ο	0
Career		3	0	3	2	0	0	0	0
*Tackle	stats acc	ordin	g to S1	ATS, LL	С				



JOEY MBU

6-3 // 310 2nd NFL Season // Houston

DOB: March 28, 1993 // Foster H.S. (Richmond, Texas)

MILESTONES

NFL debut: 12/13/15 (at CAR)

TRANSACTIONS

Originally entered the NFL with the Atlanta Falcons as a college free agent on May 6, 2015... Waived by the Falcons on September 5, 2015... Signed to the Falcons' practice squad on September 8, 2015... Signed to the Falcons' active roster from their practice squad on December 11, 2015... Waived by the Falcons on September 3, 2016... Signed to the Falcons' practice squad on September 4, 2016... Released from the Falcons' practice squad on September 7, 2016... Signed to the Washington Redskins' practice squad on October 11, 2016.

YEAR-BY-YEAR

2016 (FALCONS/REDSKINS)

Waived during final cuts and re-signed to Falcons' practice squad a day later but was released from the Falcons' practice squad on Sept. 7... Signed to the Redskins' practice squad in Week 6.

2015 (FALCONS)

Spent the majority of the season on the team's practice squad after being waived during final cuts... Signed to Falcons' active roster on Dec. 11... Made NFL debut at CAR (12/13), contributing two tackles (one solo)... Also appeared in season finale vs. ND (1/3), adding two tackles.

COLLEGE

Played at Houston from 2011-14, appearing in 50 games for the Cougars with 34 starts... Posted 92 career tackles (38 solo), 10.5 tackles for loss, four sacks and two interceptions... First-team All-AAC selection as a team captain in 2014, starting all 13 games at defensive tackle and tallying 32 tackles, 4.5 for loss, 2.5 sacks and one interception... Started all 13 games in 2013, leading all defensive tackles for the second straight year with 29 stops and adding three pass breakups... Started eight games at defensive tackle while playing in all 12 in 2012, posting 27 tackles, a sack and an interception... Played in 12 games as a true freshman in 2011.

PERSONAL

Attended Foster H.S. in Richmond, Texas, where he received first-team all-area honors in both 2009 and 2010 and second-team accolades in 2008... Had 67 tackles, two sacks and two blocked field goals as a senior... Three-time All-District performer and three-year starter on both the offensive and defensive lines... Was also a member of the track team in discus and shot put, winning the discus district championship in 2010 and advancing to the regional championship... Majored in kinesiology... Son of Charles Nzams and Helen Nso... Father, Charles, is a FIFA soccer scout... Last name pronounced "Emm-Boo"... Born March 28, 1993.

YEAR-BY-YEAR STATS

DEFEN									
Year	Team	G	GS	Tack	Solo	Sack	PD	FF	FR
2015	Atl	2	Ο	4	1	0	0	0	0
Career		2	0	4	1	0	7	0	0

*Tackle stats according to STATS, LLC

RONALD PATRICK

6-1 // 310 1st NFL Season // South Carolina

DOB: Nov. 1, 1991 // Cocoa (Fla.) H.S.

TRANSACTIONS

Originally entered the NFL with the Dallas Cowboys as a college free agent on May, 12, 2014... Released by the Cowboys on August 30, 2014... Signed to the Cowboys practice squad on August 31, 2014... Released from the Cowboys' practice squad on September 30, 2014... Signed to the Pittsburgh Steelers' practice squad on December 17, 2014... Signed with the Carolina Panthers on May 11, 2015... Waived by the Panthers on June 17, 2015... Signed with the Cowboys on July 28, 2015... Waived by the Cowboys on September 5, 2015... Signed to the Cowboys' practice squad on September 16, 2015... Released from the Cowboys' practice squad on September 29, 2015... Signed to the Cleveland Browns' practice squad on October 3, 2015... Released from the Browns' practice squad on December 1, 2015... Signed to the Buffalo Bills' practice squad on December 9, 2015... Re-signed with the Bills on January 5, 2016... Waived by the Bills on May 2, 2016... Signed with the Tennessee Titans on July 29, 2016... Waived by the Titans on September 2, 2016... Signed to the Titans' practice squad on September 5, 2016... Released from the Titans' practice squad on September 13, 2016... Signed to the Washington Redskins' practice squad on September 21, 2016.

YEAR-BY-YEAR

2016 (BILLS/TITANS/REDSKINS)

Waived by the Bills in May... Signed with the Titans during training camp but was waived during final cuts... Spent a week on the Titans' practice squad... Signed to the Redskins' practice squad in Week 3.

2015 (PANTHERS/COWBOYS/BROWNS/BILLS)

Spent a month with the Panthers in the offseason... Joined the Cowboys early in training camp... Completed stints on the practice squads of the Cowboys, Browns and Bills during the season.

2014 (COWBOYS/STEELERS)

Waived by the Cowboys during final cuts... Spent a month on the Cowboys' practice squad early in the season... Signed to the Steelers' practice squad on Dec. 17.

COLLEGE

Played collegiately at South Carolina from 2010-13, appearing in 38 games with 25 starts... Was a second-year starter at right guard as a senior, starting all 12 games in which he played... Moved into the starting lineup for the first time in his career as a junior and started 13 games at right guard, joining senior center T.J. Johnson as the only two offensive lineman to start every game... As a sophomore, moved back to guard in the spring after spending the 2010 season as the backup center. Played in 10-of-13 games.... Saw limited action as a reserve offensive lineman as a freshman, playing in three contests.

PERSONAL

Attended Cocoa (Fla.) H.S., where he was a three-year starter at guard... Helped his team to a 14-0 record and the 3A title as a senior and earned All-Space Coast first-team honors and was named first-team all-state by SunStateFootball. com... As a junior, helped his team to the 3A state title and a 14-1 season and was named to the first-team All-Space Coast and was a third-team all-state selection... Rated as the nation's 136th-best offensive guard by Scout.com and as the nation's 136th-ranked offensive guard by ESPN.com... Was on the school's basketball squad that went 30-3 and claimed the 4A state title as a junior... Earned degree in criminal justice from South Carolina... Born Nov. 1, 1991.



WES SAXTON

6-4 // 235 1st NFL Sea<u>son // South Alabama</u>

DOB: Aug. 13, 1993 // Hueytown (Ala.) H.S.

MILESTONES

NFL debut: 10/4/15 (at MIA)

TRANSACTIONS

Originally entered the NFL with the New York Jets as a college free agent on May 8, 2015... Waived by the Jets on September 5, 2015... Signed to the Jets' practice squad on September 6, 2015... Signed to the Jets' active roster on October 2, 2015... Waived by the Jets on October 12, 2015... Signed to the Jets' practice squad on October 14, 2015... Waived by the Jets on September 3, 2016... Signed to the Washington Redskins' practice squad on September 5, 2016.

YEAR-BY-YEAR

2016 (JETS/REDSKINS)

Spent the offseason with the Jets but was waived during final cuts... Signed to the Redskins' practice squad prior to Week 1.

2015 (JETS)

Signed to the Jets' practice squad after final cuts... Signed to the active roster on Oct. 2 and made his NFL debut at MIA (10/4)... Waived on Oct. 12 and spent the rest of the season on the team's practice squad.

COLLEGE

Finished his collegiate career at South Alabama after playing at Itawamba (Miss.) Community College... Caught 2D passes for 155 yards in 12 games as a senior in 2014... Named firstteam All-Sun Belt Conference as a junior in 2013. Started all 12 games, tying for the team lead with 5D catches while recording 635 yards, both career highs... Played all 12 games with six starts as a sophomore in 2012. Led Jaguar tight ends with 26 receptions, ranking fifth on the team overall, and gained 336 receiving yards... In his only season at Itawamba, caught 10 passes for 137 yards and a touchdown to earn second-team Mississippi Association of Community and Junior Colleges (MACJC) all-state honors.

PERSONAL

Attended Hueytown (Ala.) H.S., where he helped the Golden Gophers to the quarterfinals of the state 5A playoffs en route to a 10-2 finish... Majored in interdisciplnary studies... Son of William Sr. and Aretha Saxton... Cousin of former Alabama running back Tony Nathan, who played with the Miami Dolphins from 1979-87... Born Aug. 13, 1993, in Birmingham, Ala.

YEAR-BY-YEAR STATS

RECE	VING							
Year	Team	GP	GS	Rec	Yds	Avg	Lg	TD
2015	LYN	1	0	0	0	-	-	0
Career		1	0	0	0	-	-	0



'YE SMITH

6-0 // 195 2nd NFL Season // Towson

DOB: May 3, 1993 // Wakefield H.S. (Raleigh, N.C.)

MILESTONES

NFL debut: 9/27/15 (vs. CHI)

TRANSACTIONS

Originally selected by the Seattle Seahawks in the fifth round (170th overall) of the 2015 NFL Draft... Waived by the Seahawks on September 3, 2016... Signed to the Seahawks' practice squad on September 8, 2016... Released from the Seahawks' practice squad on September 20, 2016... Signed to the Washington Redskins' practice squad on September 27, 2016.

YEAR-BY-YEAR

2016 (SEAHAWKS/REDSKINS)

Spent the offseason with the Seahawks but was waived during final cuts... Spent two weeks on the Seahawks' practice squad... Joined the Redskins' practice squad in Week 4.

2015 (SEAHAWKS)

Played in four games in his rookie season... Made NFL debut in Week 3 vs. CHI (9/27)... Also saw time vs. DET (10/5), vs. CLE (12/20) and vs. STL (12/27).

COLLEGE

Played collegiately at Towson from 2011-14, starting 42 of the 50 career games in which he played... Recorded 312 tackles, fifth most in school history. Also recorded five interceptions, including one returned for a touchdown, along with 28 pass break-ups, four sacks, five forced fumbles and two fumble recoveries... Started all 12 games as a senior, recording 85 tackles and earning first-team All-CAA and AP FCS All-American honors... Named second-team All-CAA as a junior, starting 15-of-16 games and recording 103 tackles, one sack, two interceptions, 12 pass breakups, two forced fumbles and one fumble recovery... Started all 11 games as a sophomore and was named third-team All-CAA with 75 tackles and an interception... Appeared in 11 games as a freshman and started in four games.

PERSONAL

Attended Wakefield H.S. in Raleigh, N.C., where he helped the Wolverines post a 10-3 record and reach the second round of the playoffs as a senior... Played wide receiver and cornerback and served as a kick returner, earning first-team All-Cap 8 honors... Made 88 tackles with four interceptions in 2010. Also broke up eight passes and made three tackles for loss... Caught 16 passes for 307 yards and three touchdowns. Accumulated 515 yards as kick and punt return specialist... Majored in sports management... Son of Willie Frederick and Keyya Frederick. Has one brother and two sisters... Born on May 3, 1993.

YEAR-BY-YEAR STATS

VSE								
Team	G	GS	Tack	Solo	Sack	INT	PD	
Sea	4	0	0	0	Ο	0	Ο	
	4	0	0	0	0	0	0	
	Team Sea	Team G Sea 4	TeamGGSSea40	TeamGGSTackSea400	TeamGGSTackSoloSea4000	TeamGGSTackSoloSackSea40000	TeamGGSTackSoloSackINTSea400000	TeamGGSTackSoloSackINTPDSea4000000

*Tackle stats according to STATS, LLC



KENDAL THOMPSON

WR 6-2 // 192 Rookie // Utah

DOB: May 14, 1992 // Southmoore H.S. (Oklahoma City, Okla.)

TRANSACTIONS

Originally entered the NFL with the Washington Redskins as a college free agent on July 27, 2016... Waived on September 3, 2016... Signed to the Redskins' practice squad on September 4, 2016.

COLLEGE

Played collegiately at Utah (2014-15) and Oklahoma (2011-13), appearing in 13 career games primarily as a quarterback at the two schools.. Played three games at quarterback and lined up at receiver in the Las Vegas Bowl as a senior at Utan in 2015. Went 28-of-36 passing for a 132.7 passing efficiency with one touchdown in addition to adding 19 rushes for 55 yards and two touchdowns... Played in seven games with two starts at Utah in 2014 before a season-ending injury. Completed 32-of-52 pass attempts for 324 yards and two touchdowns while also rushing 56 times for 192 yards and one touchdown... Spent first three seasons at Oklahoma. Played in two games for Oklahoma in 2013 after returning from a preseason foot injury, completing 4-of-13 passes for 64 yards and a touchdown... Did not play in 2012 and redshirted in 2011.

PERSONAL

Attended Southmoore H.S. in Oklahoma City, Okla., where he earned Under Armour All-American honors... Earned the 2011 Franklin D. Watkins Memorial Trophy Award, recognizing outstanding achievement in athletics, scholastics and community service by an African-American male high school senior... Limited by injury to three games as a senior... Threw for 2,793 yards (166-of-259) and 29 touchdowns as a junior in 2009. Also rushed for 466 yards and 10 touchdowns (134 carries) as a junior... Second-team all-state honoree by The Oklahoman... Rated the No. 3 player in Oklahoma by Rivals. com and the No. 21 quarterback in the country... Attended the Elite 11 Quarterback Camp and won the award for Best Attitude... Received bachelor's degree in communications from Oklahoma in 2014 and a second degree in educational psychology from Utah in December 2015... Son of Charles and Kori Thompson. Father played guarterback at Oklahoma from 1987-88... Member of the Kiowa Tribe of Oklahoma (mother, Kori, is half-Kiowa)... Born May 14, 1992.

ISAIAH WILLIAMS

6-3 // 295 Rookie // Akron



DOB: May 5, 1993 // John Adams H.S. (Cleveland, Ohio)

TRANSACTIONS

Originally entered the NFL with the Washington Redskins as a college free agent on August 3, 2016... Waived on September 3, 2016... Signed to the Redskins' practice squad on September 4, 2016.

COLLEGE

Played collegiately at Akron from 2011-15, appearing in 45 career games for the Zips... Appeared in 10 games on the offensive line as a senior in 2015, helping the offense average 164.2 rushing yards per game... Played in 12 contests on the offensive line as a junior in 2014... Played in one game in 2013 before taking a redshirt. Spent the year transitioning from the defensive line to the offensive line... Appeared in 11 games as a defensive lineman as a sophomore in 2012. Recorded 13 tackles... Played in 11 games on the defensive line as a freshman in 2011 and was credited with 13 tackles.

PERSONAL

Attended John Adams H.S. in Cleveland, where he was a three-year starter and an all-state team selection... As a senior, posted 30 tackles (18 solo), seven tackles for loss and five sacks... Named to the East-West All Star Game... Also participated in basketball and track... Son of Michael Williams and Peppi Johnson. Has two siblings, Aiesha and Rajah... Born May 5, 1993.

2016 GAME SUMMARIES

GAME 1

STEELERS 38, REDSKINS 16

LANDOVER, Md. – The Washington Redskins fell to the Pittsburgh Steelers, 38-16, in front of an announced crowd of 79,124 people at FedEx-Field in Week 1.

The Redskins opened the season on Monday Night Football for the 11th time since the introduction of the broadcast package in 1970. It was also the team's third straight opener against an AFC opponent, marking the first time the team opened with AFC opponents in three straight seasons since the formation of conferences following the 1970 AFL-NFL merger.

Washington ran out to an early 6-0 lead on two field goals by kicker Dustin Hopkins in the first quarter. Facing a fourth-and-1 at the Washington 29-yard line early in the second quarter, Steelers Head Coach Mike Tomlin opted to go for it, as quarterback Ben Roethlisberger connected with Antonio Brown for a 29-yard score to take the lead.

The Steelers added two more passing touchdowns and a field goal before the Redskins responded with 10 points on a Hopkins field goal and a one-yard Chris Thompson touchdown run in the second half to cut the Steelers' lead to eight points. However, the Steelers put the game away with two fourth quarter drives culminating in rushing touchdowns by running back DeAngelo Williams.

The game marked the end of a couple of noteworthy streaks for quarterback Kirk Cousins. With a third quarter interception on his 21st pass attempt of the game, Cousins snapped a streak of 252 consecutive regular season pass attempts at FedExField without an interception, dating back to Week 1 of the 2015 season. The streak – which extends to 298 consecutive attempts when including postseason play – was the longest streak of consecutive home pass attempts without an interception in team history.

The game was also Cousins' first without a passing touchdown since assuming the starting role prior to the 2015 season. His streak of consecutive games with a touchdown pass ended at 17, including postseason play, which ranked as the second-longest in team history (23, Sonny Jurgensen).

TEAM	QTR	TIME	SCORING PLAY	DRIVE	PIT	WAS
WAS	1	5:56	D. Hopkins 31 yd. Field Goal	9-54, 3:24	0	3
WAS	1	1:08	D. Hopkins 40 yd. Field Goal	5-14, 2:38	0	6
PIT	2	10:10	A. Brown 29 yd. pass from B. Roethlisberger (C. Boswell kick)	11-75, 5:58	7	6
PIT	2	0:27	E. Rogers 3 yd. pass from B. Roethlisberger (C. Boswell kick)	14-67, 5:52	14	6
PIT	3	11:18	C. Boswell 46 yd. Field Goal	8-47, 3:42	17	6
PIT	3	7:01	A. Brown 26 yd. pass from B. Roethlisberger (C. Boswell kick)	5-75, 2:04	24	6
WAS	3	2:01	D. Hopkins 34 yd. Field Goal	9-52, 5:00	24	9
WAS	4	13:01	C. Thompson 1 yd. run (D. Hopkins kick)	7-77, 2:18	24	16
PIT	4	5:48	D. Williams 15 yd. run (C. Boswell kick)	13-73, 7:13	31	16
PIT	4	1:54	D. Williams 6 yd. run (C. Boswell kick)	6-45, 2:23	38	16

PASSING

Sept. 12, 2016

WAS: K. Cousins 30-43 329, 1 INT PIT: B. Roethlisberger 27-37 300, 3 TD, 1 INT

RUSHING

WAS: M. Jones 7-24, C. Thompson 4-23, K. Cousins 1-8 PIT: D. Williams 26-143 2 TD, F. Toussaint 3-6, B. Roethlisberger 1--2

RECEIVING

WAS: J. Reed 7-64, D. Jackson 6-102, J. Crowder 6-58, P. Garçon 6-51, C. Thompson 2-16, V. Davis 1-20, M. Jones 1-9, J. Doctson 1-9 PIT: A. Brown 8-126, E. Rogers 6-59, D. Williams 6-28, J. James 5-31, S. Coates 2-56

PUNT RETURNS

WAS: J. Crowder 1-17 PIT: None

KICKOFF RETURNS

WAS: W. Blackmon 1-29 PIT: F. Toussaint 1-18

SACKS

WAS: R. Kerrigan 1-12 PIT: None

GAME 2

COWBOYS 27, REDSKINS 23

LANDOVER, Md. – The Washington Redskins fell to the Dallas Cowboys, 27-23, in front of an announced crowd of 80,612 people at FedEx-Field in Week 2.

After facing an early 10-0 deficit, the Redskins rallied back to take a 17-13 lead on the first drive of the third quarter when quarterback Kirk Cousins connected witih wide receiver Jamison Crowder for an 11-yard touchdown. Ths score was the first of four lead changes in the second half.

The Cowboys responded with a six-yard touchdown run by quarterback Dak Prescott to take a 20-17 lead, but kicker Dustin Hopkins responded with two field goals in the third quarter to give Washington a 23-20 lead entering the fourth quarter. However, the Cowboys retook the lead for good on an 11-play, 80-yard drive culminating in a touchdown by former Redskins running back Alfred Morris.

For the game, Cousins completed 28-of-46 passes for 364 yards with one touchdown and one interception. The 300-yard game was the 14th of Cousins' career, including postseason play, tying him with Joe Theismann (14) for second-most in team history. The game snapped Cousins' streak of nine consecutive regular season games with a completion percentage of 65.0 or better, dating back to 2015. The streak was tied for the second-longest in the NFL since 1960, trailing only Joe Montana (10 in 1989).

Running back Matt Jones recorded his first rushing touchdown of the season, the fourth of his career, on a 14-yard run in the second quarter. The rushing touchdown was his first since Week 5 of the 2015 season at Atlanta.

The contest was safety DeAngelo Hall's 100th career regular season game with the Redskins, joining Darrell Green (295), Brig Owens (158), Pat Fischer (126), Ken Houston (112), Mark Murphy (109), Reed Doughty (107), Fred Smoot (101) and Todd Bowles (100) as the only defensive backs to play 100 regular season games for the team.

TEAM	QTR	TIME	SCORING PLAY	DRIVE	DAL	WAS
DAL	1	9:25	D. Bailey 22 yd. Field Goal	13-76, 5:35	3	0
DAL	1	1:39	E. Elliott 1 yd. run (D. Bailey kick)	9-94, 5:13	10	0
WAS	2	13:08	M. Jones 14 yd. run (D. Hopkins kick)	8-75, 3:31	10	7
DAL	2	4:34	D. Bailey 31 yd. Field Goal	10-43, 4:31	13	7
WAS	2	0:26	D. Hopkins 36 yd. Field Goal	12-56, 4:08	13	10
WAS	3	11:16	J. Crowder 11 yd. pass from K. Cousins (D. Hopkins kick)	8-75, 3:44	13	17
DAL	3	5:41	D. Prescott 6 yd. run (D. Bailey kick)	10-75, 5:35	20	17
WAS	3	2:06	D. Hopkins 29 yd. Field Goal	7-27, 3:35	20	20
WAS	3	0:04	D. Hopkins 22 yd. Field Goal	5-30, 1:35	20	23
DAL	4	4:45	A. Morris 4 yd. run (D. Bailey kick)	11-80, 5:50	27	23

PASSING

Sept. 18, 2016

WAS: K. Cousins 28-46 364, 1 TD, 1 INT DAL: D. Prescott 22-30 292

RUSHING

WAS: M. Jones 13-61 1 TD, K. Cousins 2-20, C. Thompson 2-1 DAL: E. Elliott 21-83 1 TD, 1 FUM, A. Morris 5-7 1 TD, L. Dunbar 3-6, D. Prescott 1-6 1 TD

RECEIVING

WAS: J. Crowder 6-39 1 TD, J. Reed 5-70, V. Davis 5-51, C. Thompson 3-57, D. Jackson 3-40, P. Garçon 2-25, J. Doctson 1-57, N. Paul 1-16, R. Grant 1-5, M. Jones 1-4

DAL: D. Bryant 7-102, C. Beasley 5-75, J. Witten 3-51, G. Swaim 2-29, L. Dunbar 2-26, E. Elliott 2-4, K. Smith 1-5

PUNT RETURNS

WAS: J. Crowder 2-30 DAL: L. Whitehead 1-7

KICKOFF RETURNS

WAS: C. Thompson 1-28, N. Paul 1-14 DAL: L. Whitehead 1-33, R. Smith 1-19

SACKS

WAS: T. Murphy 1.5-7.5, P. Smith 0.5-2.5, R. Kerrigan 0.5-1, R. Jean Francois 0.5-1 DAL: T. Crawford 1-8, J. Crawford 1-6

MetLife Stadium (East Rutherford, N.J.)

GAME 3 REDSKINS 29, GIANTS 27

EAST RUTHERFORD, N.J. – The Washington Redskins earned their first victory of the 2016 season with a 29-27 win against the New York Giants in front of an announced crowd of 78,368 people at MetLife Stadium in Week 3.

The back-and-forth affair featured six lead changes, including five in the second half alone. The Giants stormed out to a 14-3 first quarter lead, but three Dustin Hopkins field goals and a 44-yard touchdown pass from Kirk Cousins to DeSean Jackson allowed the Redskins to cut the score to 21-16 at halftime. On his touchdown reception, Jackson surpassed 8,000 career receiving yards in regular season play, becoming the ninth active player to reach the mark.

The Redskins took their first lead of the game in the third quarter when wide receiver Jamison Crowder took a screen pass 55 yards for a touchdown on third-and-15. On the play, Pro Bowl left tackle Trent Williams — who spent the majority of the second half at left guard following a rash of injuries to the Redskins' offensive line — erased two Giants defenders with a single block. As the two teams traded field goals and exchanged the lead, the Redskins made a number of key momentum-shifting plays in the second half.

Punter Tress Way hit cornerback Quinton Dunbar for a 31-yard gain on a fake punt on fourth-and-12, leading to a Hopkins field goal. Early in the fourth quarter, Dunbar later came up with a highlight reel, one-handed interception in the red zone to deny the Giants points. In doing so, Dunbar became the first member of the Redskins to record a reception and an interception in the same game since cornerback Champ Bailey on Dec. 24, 2000, vs. Arizona.

Trailing by one in the fourth quarter, the Redskins engineered a 10-play, 56-yard scoring drive featuring eight runs and culminating in a 37-yard go-ahead field goal by Hopkins, his team-record-tying fifth of the day. On the Giants' final possession, Su'a Cravens picked off Eli Manning, securing the win for Washington.

TEAM	QTR	TIME	SCORING PLAY	DRIVE	WAS	NYG
NYG	1	12:18	S. Vereen 1 yd. run (J. Brown kick)	3-29, 1:05	0	7
WAS	1	9:35	D. Hopkins 49 yd. Field Goal	7-29, 2:43	3	7
NYG	1	6:10	S. Shepard 23 yd. pass from E. Manning (J. Brown kick)	8-75, 3:25	3	14
WAS	1	0:25	D. Hopkins 33 yd. Field Goal	11-60, 5:45	6	14
WAS	2	8:34	D. Hopkins 45 yd. Field Goal	7-9, 3:58	9	14
NYG	2	4:12	0. Darkwa 2 yd. run (J. Brown kick)	8-75, 4:22	9	21
WAS	2	3:40	D. Jackson 44 yd. pass from K. Cousins (D. Hopkins kick)	2-75, 0:32	16	21
WAS	3	9:45	J. Crowder 55 yd. pass from K. Cousins (D. Hopkins kick)	3-50, 1:17	23	21
NYG	3	6:29	J. Brown 29 yd. Field Goal	9-64, 3:16	23	24
WAS	4	14:57	D. Hopkins 25 yd. Field Goal	15-68, 6:32	26	24
NYG	4	7:53	J. Brown 30 yd. Field Goal	9-58, 3:07	26	27
WAS	4	1:51	D. Hopkins 37 yd. Field Goal	10-56, 6:02	29	27

PASSING

WAS: K. Cousins 21-35 296 2 TD, T. Way 1-1 31 NYG: E. Manning 25-38 350 1 TD, 2 INT

RUSHING

WAS: M. Jones 17-65, C. Thompson 6-23, R. Kelley 4-7, K. Cousins 3-(-5) NYG: S. Vereen 11-67 1 TD, 1 FUM, O. Darkwa 10-53 1 TD

RECEIVING

WAS: D. Jackson 5-96 1 TD, P. Garcon 5-59, J. Crowder 4-78 1 TD, J. Reed 4-56, M. Jones 2-14, Q. Dunbar 1-31, C. Thompson 1-(-7) NYG: O. Beckham Jr. 7-121, S. Shepard 5-73 1 TD, V. Cruz 3-70, W. Tye 3-14, L. Donnell 3-11, S. Vereen 2-28, B. Rainey 1-24, O. Darkwa 1-9

PUNT RETURNS

WAS: J. Crowder 2-58, Q. Dunbar 1-0 1 FUM NYG: D. Harris 1-14

KICKOFF RETURNS

WAS: C. Thompson 1-25 NYG: D. Harris 1-14

SACKS

WAS: C. Baker 1-12, T. Murphy 1-1 NYG: D. Vernon 1-8, J. Pierre-Paul 1-6

Sept. 25, 2016

GAME 4

REDSKINS 31, BROWNS 20

LANDOVER, Md. – The Washington Redskins defeated the Cleveland Browns, 31-20, and earned their first home win of the season in front of an announced crowd of 76,249 people at FedExField in Week 4.

The Redskins shot out to an early 14-0 lead, capping each of the team's first two offensive possessions with touchdown passes to tight end Jordan Reed. The first touchdown pass of the game, an eight-yard pass from quarterback Kirk Cousins to Reed, came on Reed's 200th career reception. With the catch, Reed became the fastest tight end in NFL history to reach 200 career receptions, reaching the milestone in 38 career games and surpassing the mark set by Pro Football Hall of Famer Kellen Winslow, who did so in 39 career games.

The Browns responded in the second quarter, tying the game at 14-14 with a rushing touchdown by running back Isaiah Crowell and a passing touchdown from quarterback Cody Kessler to wide receiver Terrelle Pryor Sr. Kickers Dustin Hopkins and Cody Parkey traded field goals at the end of the second quarter, evening the score at 17-17 at the half.

The Redskins defense responded in the second half with three takeaways, the franchise's first three-takeaway second half since forcing four turnovers at Denver on Oct. 27, 2013. The Redskins trailed 20-17 entering the fourth quarter, but running back Chris Thompson scored on a five-yard reception and running Matt Jones capped a 117-yard rushing day with a one-yard touchdown plunge.

With the comeback, the Redskins recorded come-from-behind victories in the fourth quarter in consecutive games for the first time since Weeks 13-14 of the 2012 season.

TEAM	QTR	TIME	SCORING PLAY	DRIVE	CLE	WAS
WAS	1	7:40	J. Reed 8 yd. pass from K. Cousins (D. Hopkins kick)	12-75, 7:20	0	7
WAS	1	0:27	J. Reed 9 yd. pass from K. Cousins (D. Hopkins kick)	8-80, 4:14	0	14
CLE	2	9:33	I. Crowell 2 yd. run (C. Parkey kick)	12-81, 5:54	7	14
CLE	2	7:55	T. Pryor 9 yd. pass from C. Kessler (C. Parkey kick)	3-12, 1:25	14	14
WAS	2	2:29	D. Hopkins 49 yd. Field Goal	10-32, 5:26	14	17
CLE	2	0:00	C. Parkey 51 yd. Field Goal	7-42, 2:29	17	17
CLE	3	9:25	C. Parkey 45 yd. Field Goal	11-48, 5:35	20	17
WAS	4	10:39	C. Thompson 5 yd. pass from K. Cousins (D. Hopkins kick)	10-91, 5:28	20	24
WAS	4	4:25	M. Jones 1 yd. run (D. Hopkins kick)	4-39, 2:03	20	31

PASSING

Oct. 2. 2016

WAS: K. Cousins 21-27 183, 3 TD, 1 INT CLE: C. Kessler 28-40 223, 1 TD, 1 INT

RUSHING

WAS: M. Jones 22-117 1 TD, C. Thompson 3-24, R. Kelley 1-4 CLE: I. Crowell 15-112 1 TD, D. Johnson 9-53 1 FUM, C. Kessler 2-2, M. Johnson 1-2 1 FUM, T. Pryor 1-(-6)

RECEIVING

WAS: J. Reed 9-73 2 TD, P. Garçon 4-39, J. Crowder 2-21, M. Jones 2-21, C. Thompson 2-16 1 TD, V. Davis 1-8, D. Jackson 1-5 CLE: G. Barnidge 7-57, D. Johnson 6-31, T. Pryor 5-46, R. Louis 3-28, A. Hawkins 3-28, I. Crowell 3-22, M. Johnson 1-11

PUNT RETURNS

WAS: None CLE: D. Johnson 1-18, J. Poyer 1-2

KICKOFF RETURNS

WAS: C. Thompson 1-26 CLE: G. Atkinson 1-17

SACKS

WAS: T. Murphy 1-6 CLE: C. Johnson 2-17, B. Boddy-Calhoun 1-10

GAME SUMMARIES

M&T Bank Stadium (Baltimore)

GAME 5 REDSKINS 16, RAVENS 10

BALTIMORE – The Washington Redskins defeated the Baltimore Ravens, 16-10, in front of an announced crowd of 71,318 people at M&T Bank Stadium in Week 5.

With the victory, the Redskins improved to 3-2 on the season and earned their first regular season win in the city of Baltimore since defeating the Baltimore Colts, 14-13, at Memorial Stadium on Oct. 23, 1955.

The Ravens opened the game with a nine-play, 75-yard touchdown drive to take a 7-0 lead less than five minutes into the contest. However, the Redskins' defense would stiffen the rest of way, holding the Ravens to 10 points during the contest, the Redskins' fewest points allowed since Week 2 of the 2015 season.

Wide receiver Jamison Crowder scored his first career punt return for touchdown on an 85-yard return in the first quarter. The punt return for touchdown was the Redskins' first since Oct. 26, 2008, when Santana Moss returned a punt 80 yards for a touchdown at Detroit. Crowder's touchdown snapped a streak of 124 regular season games without a punt return for touchdown for the Redskins, which had been the longest active streak in the NFL. However, swirling winds resulted in a missed PAT, leaving the score at 7-6 in favor of the Ravens.

After a 21-yard touchdown pass from Kirk Cousins to Pierre Garcon gave the Redskins the lead early in the second half, the game swung in later in the third quarter when Ravens linebacker C.J. Mosley intercepted a pass by quarterback Kirk Cousins and raced toward the end zone, only to fumble the ball for a touchback at the goal line. The Redskins responded with an 11-play field goal drive to pushed their lead to six.

The Ravens mounted a final drive that appeared to end with receiver Breshad Perriman hauling in a 23-yard touchdown pass with 30 seconds remaining. However, an official review revealed that Perriman's second foot landed out of bounds, erasing the score and allowing the Redskins to force a game-winning turnover on downs three plays later.

TEAM	QTR	TIME	SCORING PLAY	DRIVE	WAS	BAL
BAL	1	10:13	C. Gillmore 7 yd. pass from J. Flacco (J. Tucker kick)	9-75, 4:47	0	7
WAS	1	4:52	J. Crowder 85 yd. punt return (kick failed)	-	6	7
BAL	2	14:56	J. Tucker 31 yd. Field Goal	12-71, 4:56	6	10
WAS	3	8:28	P. Garçon 21 yd. pass from K. Cousins (D. Hopkins kick)	3-50, 1:33	13	10
WAS	З	0:14	D. Hopkins 37 yd. Field Goal	11-72, 5:55	16	10

PASSING

WAS: K. Cousins 29-41 260, 1 TD, 1 INT BAL: J. Flacco 30-46 210, 1 TD, J. Tucker 0-1

RUSHING

WAS: M. Jones 14-31, R. Kelley 3-18, C. Thompson 2-12 BAL: T. West 11-95, J. Allen 4-18, K. Dixon 1-6, J. Flacco 3-(-1)

RECEIVING

WAS: P. Garçon 5-56 1 TD, J. Reed 8-53, D. Jackson 3-35, J. Crowder 3-35, C. Thompson 4-33, M. Jones 2-25, V. Davis 3-15, R. Ross 1-8 BAL: M. Wallace 7-63, D. Pitta 7-59, S. Smith 3-29, C. Gillmore 4-28 1 TD, K.Juszczyk 3-20, B. Perriman 2-11, K. Dixon 1-6, J. Allen 1-0, T. West 2-(-6)

PUNT RETURNS

WAS: J. Crowder 2-89 1 TD BAL: D. Hester 1-0

KICKOFF RETURNS

WAS: W. Blackmon 1-45 BAL: D. Hester 1-19

SACKS

WAS: Z. Hood 1-8, R. Kerrigan 1-6, T. Garvin 0.5-4, T. Murphy 0.5-4 BAL: T. Suggs 1-10

Oct. 16, 2016

GAME 6

FedExField (Landover, Md.)

REDSKINS 27, EAGLES 20

LANDOVER, Md. – The Washington Redskins earned their fourth consecutive victory with a 27-20 win against the Philadelphia Eagles in front of an announced crowd of 78,934 people at FedExField in Week 6. With the victory, the Redskins improved to 4-2 through six games for the first time since 2008.

The Redskins dominated the Eagles in total yardage, 493-239. The Redskins took an early 14-0 lead on touchdown passes from Kirk Cousins to Jamison Crowder and Kirk Cousins. However, the Eagles tied the game at 14-14 without the benefit of an offensive play, scoring on an 86-yard kickoff return for touchdown by Wendell Smallwood and a 64-yard interception return for touchdown by Malcolm Jenkins.

The two Philadephia scores led to an odd stretch in which the Redskins ran 39 consecutive plays from scrimmage across the second and third quarters without Philadelphia running an offensive play (excluding a kneeldown to end the first half). According to the Elias Sports Bureau, it was the first such streak of 35-plus plays (excluding kneeldowns) in the last 25 years. One hour and 16 minutes of real time elapsed between offensive snaps for Philadelphia.

The Redskins asserted their will offensively throughout the contest. Washington gained a season-high 493 yards, the team's most since accruing 510 yards vs. New Orleans in Week 10 of the 2015 season. The team tallied 230 rushing yards, its largest rushing total since Week 17 of the 2012 season vs. Dallas (274). Running back Matt Jones recorded a career-high 135 yards on 16 carries with one touchdown, sealing the victory with a career-long 57-yard run on the game's final drive.

Washington got to Eagles rookie quarterback Carson Wentz early and often, sacking him on the game's first offensive play as part of the team's five sacks on the day. In total, the Redskins held the Eagles to 239 yards, the fewest allowed by the Redskins since holding St. Louis to 213 yards in Week 2 of the 2015 season. The Redskins also held the Eagles to 94 rushing yards, snapping a streak of five consecutive games allowing 100-plus rushing yards this season.

With the win, the Redskins earned a fourth consecutive victory against the Eagles, their first four-game winning streak in the series since the 1985-87 seasons. They also secured their first three-game home winning streak vs. Philadelphia since the 1997-99 seasons.

TEAM	QTR	TIME	SCORING PLAY	DRIVE	PHI	WAS
WAS	1	0:51	J. Crowder 16 yd. pass from K. Cousins (D. Hopkins kick)	3-71, 1:31	0	7
WAS	2	7:48	V. Davis 13 yd. pass from K. Cousins (D. Hopkins kick)	9-90, 5:31	0	14
PHI	2	7:37	W. Smallwood 86 yd. kickoff return (C. Sturgis kick)	-	7	14
PHI	2	3:55	M. Jenkins 64 yd. interception return (C. Sturgis kick)	-	14	14
WAS	2	0:06	M. Jones 1 yd. run (D. Hopkins kick)	13-75, 3:49	14	21
WAS	3	8:40	D. Hopkins 32 yd. Field Goal	12-65, 6:20	14	24
PHI	4	12:56	C. Sturgis 38 yd. Field Goal	9-70, 3:50	17	24
WAS	4	9:43	D. Hopkins 50 yd. Field Goal	7-58, 3:13	17	27
PHI	4	5:20	C. Sturgis 28 yd. Field Goal	8-69, 4:23	20	27

PASSING

WAS: K. Cousins 18-34 263, 2 TD, 1 INT PHI: C. Wentz 11-22 179

RUSHING

WAS: M. Jones 16-125 1 TD, R. Kelley 5-59, C. Thompson 9-37, K. Cousins 2-8, J. Crowder 1-[-9] PHI: R. Mathews 9-60, D. Sproles 4-20, W. Smallwood 4-6, K. Barner 2-6, C. Wentz 2-2

RECEIVING

WAS: P. Garçon 6-77, D. Jackson 4-55, J. Crowder 3-52 1 TD, C. Thompson 3-29, V. Davis 2-50 1 TD PHI: J. Matthews 3-75, N. Agholor 3-34, D. Green-Beckham 1-23, Z. Ertz 1-22, W. Smallwood 1-14, T. Burton 1-7, D. Sproles 1-4

PUNT RETURNS

WAS: J. Crowder 3-13 PHI: D. Sproles 3-31

KICKOFF RETURNS

WAS: C. Thompson 2-34, W. Blackmon 1-18 PHI: W. Smallwood 1-86 1 TD, J. Huff 1-25

SACKS

WAS: R. Kerrigan 2-12, R. Jean Francois 1-9, W. Blackmon 1-4, T. Murphy 0.5-4.5, P. Smith 0.5-4.5 PHI: None

GAME 7

LIONS 20, REDSKINS 17

DETROIT – The Washington Redskins lost to the Detroit Lions, 20-17, in front of an announced crowd of 60,461 people at Ford Field in Week 7.

The defeat snapped a four-game winning streak this season and also marked the team's first road loss since Week 11 of the 2015 season. The Redskins gained 417 yards of offense in the contest, exceeding 400 yards for a second straight game.

The teams entered halftime tied, 3-3. Halfway through the third quarter, the Lions scored the first touchdown of the game on a 1-yard touchdown run by running back Zach Zenner. The touchdown snapped the Redskins' streak of nine consecutive quarters without allowing an offensive touchdown. The Redskins went 152:53 between offensive touchdowns allowed (55:13 at Baltimore, 60:00 vs. Philadelphia and 37:40 at Detroit). The touchdown was also the first allowed by the Redskins in the second half of a game since Week 3 against the New York Giants.

After a Matt Prater field goal early in the fourth quarter pushed the Lions' lead to 10 points, the Redskins responded with running back Robert Kelley's first career touchdown on a 1-yard reception. Late in the quarter, quarterback Kirk Cousins kept the ball on a read option and scampered a career-long 19 yards for a go-ahead touchdown with 1:05 remaining. However, Lions quarterback Matthew Stafford engineered a six-play, 75-yard drive in the final minute, hitting wide receiver Anguan Boldin for an 18-yard touchdown with 0:16 to play.

Wide receiver Jamison Crowder recorded seven receptions for 108 yards, both season highs. The 100-yard receiving performance was the second of Crowder's career and his first since Week 17 of the 2015 season. Tight end Vernon Davis (6,064) became the 13th tight end in NFL history to record 6,000 career receiving yards on a 22-yard reception in the first quarter.

TEAM	QTR	TIME	SCORING PLAY	DRIVE	WAS	DET
DET	2	9:37	M. Prater 43 yd. Field Goal	10-55, 5:43	0	3
WAS	2	0:00	D. Hopkins 38 yd. Field Goal	10-51, 3:17	3	3
DET	3	7:20	Z. Zenner 1 yd. run (M. Prater kick)	7-86, 2:53	3	10
DET	4	13:10	M. Prater 27 yd. Field Goal	10-53, 5:12	3	13
WAS	4	8:20	R. Kelley 1 yd. pass from K. Cousins (D. Hopkins kick)	9-75, 4:50	10	13
WAS	4	1:05	K. Cousins 19 yd. run (D. Hopkins kick)	9-76, 4:15	17	13
DET	4	0:16	A. Boldin 18 yd. pass from M. Stafford (M. Prater kick)	6-75, 0:49	17	20

PASSING

Oct. 23. 2016

WAS: K. Cousins 30-39 301, 1 TD DET: M. Stafford 18-29 266, 1 TD

RUSHING

WAS: C. Thompson 12-73, M. Jones 10-27 1 FUM, K. Cousins 3-19 1 TD, 1 FUM, R. Kelley 4-15 DET: J. Forsett 8-33, M. Stafford 2-32, Z. Zenner 9-29 1 TD

RECEIVING

WAS: J. Crowder 7-108, C. Thompson 7-40, V. Davis 6-79, D. Jackson 5-35, P. Garçon 2-22, N. Paul 1-11, R. Grant 1-5, R. Kelley 1-1 1 TD DET: G. Tate 6-93, M. Jones 4-94, A. Boldin 3-28 1 TD, C. Harbor 2-16, J. Forsett 2-15, A. Roberts 1-20

PUNT RETURNS

WAS: W. Blackmon 1-16 DET: None

KICKOFF RETURNS

WAS: None DET: None

SACKS

WAS: R. Kerrigan 1-8, P. Smith 1-6, T. Murphy 1-2 DET: A. Bryant 1-9, R. Bush 1-9



REDSKINS RECORDS

*Asterisks indicate NFL records

CHAMPIONSHIPS

5......1972, 82-83, 87, 91

Division Championships

GAMES WON

11 11	
Most Consecutive Games Wit	hout Defeat 1942-43 (includes playoffs)
11 (all wins)	
Most Games Won, Season 14	
14	
Most Games Won, Season (In	
16 14	
Most Consecutive Games Wo	n, Season
9	
7 5	n, Start of Season
Most Consecutive Games Wo 9 9	
Most Consecutive Games Wit	
7 (6 wins, 1 tie)	
9 (all wins)	hout Defeat, End of Season 1983 1942 2012

Most Consecutive Home Games Won

11	939-40
11	990-91
10	

.

Most Consecutive Home Games Without Defeat

14 (won 2, tied 1, won	11)1938-40
11 (all wins)	
10 (all wins)	

Most Consecutive Road Games Won

9	
7	
7	
7	

Most Consecutive Road Games Without Defeat

9	(all wins)	
8	(7 wins, 1 tie)	
7.	Three times	(Last: 1991)

Most Shutout Games Won or Tied, Season

4 (all wins)	
3 Four times	íLast: 1991)

Most Consecutive Shutout Games Won or Tied

2 Multiple times (Last: 12/23/89 and 09/09/90)

Largest Margin of Victory

45 vs. Lions	
44 vs. Rams	
42 vs. Bears	
42 vs. Dodgers	

Overtime Games, Played, Season

4	
3 Two times	íLast: 1999)

Overtime Games, Won, Season

GAMES LOST

Most Consecutive Games Without Victory

23 (20 losses, 3 ties)	
9	
8 (all losses)	
8 (all losses)	

Most Games Lost, Season

13.	 2013
13.	 994

Most Consecutive Games Lost, Season

9.	
8.	
8.	
8.	

Most Consecutive Games Lost, Start of Season

9	
7	
5 Three times	(Last: 1981)

Most Consecutive Games Lost, End of Season

8	2013
8	
5 Three times	(Last: 1978)

Most Consecutive Games Without Victory, Season 13 [lost 9, tied 1, lost 3] 8 [all losses] 9 [all losses] 1950 8 8 [all losses]
Most Consecutive Games Without Victory, Start of Season13[lost 9, tied 1, lost 3]7[all losses]5Multiple times
Most Consecutive Games Without Victory, End of Season 8
Most Consecutive Home Games Lost 1960-61 9 1993-94 8 2011-12 8 1963-64
Most Consecutive Home Games Without Victory 11
Most Consecutive Road Games Lost 2014-15 9 2013-14 9 2008-09 9 1960-61
Most Consecutive Road Games Without Victory 18
Most Shutout Games Lost or Tied, Season 5
Most Consecutive Shutout Games Lost or Tied 2 Multiple times
Largest Margin of Defeat 73 vs. Bears
TIE GAMES
Most Tie Games, Season 3
Most Consecutive Tie Games 2 Multiple times[Last: 10/15/67 and 10/22/67]
SCORING
Seasons Leading League, Scoring 31940, 1983, 1991
Most Consecutive Seasons Leading League, Scoring 11940, 1983, 1991

POINTS

Most Points, Season	
541	
485	
443	1999
Fewest Points, Season	
55	1932
65	
103	
Most Points, Game	
72* vs. Giants	11/27/66
59 vs. Yanks	10/31/48
56 vs. Falcons	11/10/91
Most Points, Both Teams, Game	
113*	11/27/66
95	
87 Redskins (42) vs. Cards (45)	
87 Redskins (42) vs. Eagles (45)	09/28/47
Formert Delinte Deth Toomer Dome	
Fewest Points, Both Teams, Game O Four times [Last: vs. Giants	10/01/39)
	10/01/00]
Most Points, Shutout Victory, Game	
45 vs. Lions	
42 vs. Bears	
42 vs. Dodgers	11/12/39
Most Consecutive Games Scoring	
128	1961-70
117	
116	1980-86
Fewest Points, Shutout Victory, Game	
3 vs. Dodgers	10/05/41
6 vs. Eagles	10/21/34
7 Five times (Last: vs. 49ers)	
Most Points Overcome to Win Game 24 vs. Buccaneers (trailed 24-0, won 31-30)	10/25/15
21 vs. Panthers (trailed 0-21, won 38-36)	
21 vs. Lions (trailed 35-13, won 41-38 in OT)	
21 vs. Cowboys (trailed 0-21, won 34-31)	
Most Points Overcome to Tie Game	10/00/07
21vs. Eagles (trailed 14-35, tied 35-35)	. 12/03/6/
Most Points, One Half	
43 vs. Lions (2nd)	11/14/48
38 vs. Rams (1st)	01/01/84
38vs. Giants (2nd)	
38 vs. Cardinals (1st)	11/09/58
Most Points, Both Teams, One Half	
65 Redskins (38) vs. Giants (27), 2nd	11/27/66
55 Redskins (13) vs. Bears (42), 2nd	
52	10/27/13
52	
52	
oc Reuskins (14) vs. odi uliidis (30), 15(ייט/ בב/ טט
Most Points, One Quarter	
35 vs. Broncos (2nd)	01/31/88
28 Multiple times(Last: vs. Cowboys	, 11/22/12]

Most Points, Each Quarter

	(Last: at Cowboys, 01/03/16)
Q2: 35 vs. Broncos	01/31/88
Q3: 28 at Eagles	
Q4: 27 vs. Lions	

Most Points, Both Teams, Each Quarter

, 11/22/15]
11/27/83
10/01/55
11/27/66

Most Points, Both Teams, One Quarter

- 42..... Redskins (21) vs. Eagles (21), 2nd.......11/27/83
- 42......Redskins (28) vs. Eagles (14), 3rd10/01/55
- 38..... Redskins (17) vs. Falcons (21), 2nd.....09/14/03

TOUCHDOWNS

Seasons Leading League, Touchdowns	
2	3

Most Touchdowns. Season

. 104011401110, 0040011	
63	
56	
54	
52	

Fewest Touchdowns, Season

8	332
9	335
14	333

Most Touchdowns, Game

N

10* vs. Giants	11/27/66
8 vs. Falcons	11/10/91
8 vs. Yanks	.10/31/48

Most Touchdowns, Both Teams, Game

16*	Redskins (1	0) vs. Gia	nts (6)	11/27/66
12	Redskins (4	4) vs. Eagl	es (8)	11/15/10
12	Redskins (B	3) vs. Eagl	es (6)	

Most Consecutive Games Scoring Touchdowns

POINTS AFTER TOUCHDOWNS

Most (One-Point) PATs, Season	
62	
56	
50	

Fewest (One-Point) PATs, Season	
8	
12	
13	

Most (One-Point) PATs, Game	
9 vs. Giants	
8 vs. Falcons	
8 vs. Yanks	

Most (One-Point) PATs, Both Teams, Game	
14 Redskins (9) vs. Giants (5)	11/27/66

Most Two-Point Conversions, Season

3	
2	Seven times (Last: 2015)

Most Two-Point Conversions, Game

2 vs. Philadelphia	
2 vs. Dallas	
2 vs. San Francisco	

Most Two-Point Conversions, Both Teams, Game

2 Multiple times .. (Last: vs. Philadelphia, 11/17/13)

FIELD GOALS

Seasons Leading League, Field Goals 8.....Last: 1992 Most Consecutive Seasons Leading League, Field Goals 2......1976-77

Most Field Goals Attempted, Season

49*	
47	
43	

Fewest Field Goals Attempted, Season

5	
7	
7	
7	

Most Field Goals Attempted, Game

31	i iciu obalo Allempicu, bame	
	7 vs. Oilers	
	6 Multiple times	

Most Field Goal Attempts, Both Teams, Game

11* Redskins (6) vs. Giants (5)	11/14/76
11* Redskins (6) vs. Bears (5)	11/14/71
10 Redskins (7) vs. Oilers (3)	

Most Field Goals, Season

33	
31	
31	

Fewest Field Goals, Season

0	1935
0	1932

Most Field Goals, Game

5 Multiple times (Last: at Giants, 09/25/16)

Most Field Goals, Both Teams, Game

9 Redskins (3) vs. Cowboys (6)	09/26/11
8 Redskins (3) vs. Bills (5)	
8 Redskins (5) vs. Bears (3)	11/14/71

Most Consecutive Games, Scoring Field Goals

1000

SAFETIES

/ost	Safeties,	Season
	~	

ت	
2 Multiple times	(Last: 2007)

Most Safeties, Game

1..... Multiple times (Last: vs. Panthers, 11/22/15)

Most Safeties Allowed, Game

FIRST DOWNS	Mc
Seasons Leading League, First Downs	
1	
Most First Downs, Season	Fe
353	
341	
000	
Fewest First Downs, Season	Mo
95	
133	
Most First Downs, Game	Fe
39* vs. Lions (14 rush/25 pass)	
33 vs. Packers (12 rush/21 pass)	
33 vs. Browns (9 rush/22 pass/2 pen) 11/26/67	Mo
Fewest First Downs, Game	
4 vs. Browns (2 rush/1 pass/1 pen)	
Mart Signt Dawns, Bath Tarway, Dawns	
Most First Downs, Both Teams, Game 57	Fe
56	(si
56 Redskins (33) vs. Packers (23)	
55 Redskins (25) vs. Cowboys (30)09/12/99	
Fewest First Downs, Both Teams, Game	
10 Redskins (6) vs. Giants (4)12/11/60	Mc
Most First Downs, Rushing, Season	
165	
1541984	F
147 1985	Fe
Fewest First Downs, Rushing, Season	
55	
55	Mo
59	
Most First Downs, Rushing, Game 17vs. Cowboys12/30/12	Fe
17	
15 vs. Texans	
15 vs. Colts	Mc
Fewest First Downs, Rushing, Game	
0at Bills	_
0 vs. Giants	Fe
0 vs. Cowboys	
0 vs. Saints	
1Multiple times(Last: at Panthers, 11/22/15)	
Most First Downs, Rushing, Both Teams, Game	Se
36*	
31 Redskins (13) vs. Lions (18)	Mc
Fewest First Downs, Rushing, Both Teams, Game	
(since 1991)	
4	Fe
4	r.6.
5	
5	

Most First Downs, Passing, Season	
217	
204	
204	
Fewest First Downs, Passing, Season	
49	
62 64	
0	
Most First Downs, Passing, Game	
25 vs. Lions1	
23 vs. Titans 22 vs. Bears	
22 vs. Browns	
Fewest First Downs, Passing, Game	רכ/ חר/ חר
2 vs. Cardinals (19/19//1
Most First Downs, Passing, Both Teams, Game	
40 Redskins (17) vs. Texans (23)	
39 Redskins (21) vs. Lions (18)	
38 Redskins (21) vs. Eagles (17)	
JU Reuskins (21) vs. Fackers (17)	10/1//03
Fewest First Downs, Passing, Both Teams, Game (since 1991)	
8 Redskins (3) vs. Cowboys (5)1	
9	
10 Three times (Last: vs. Bears, 1)	U/I//U4J
Most First Downs, Penalty, Season	
44	2014
34	
31	2002
Fewest First Downs, Penalty, Season	
Fewest First Downs, Penalty, Season 4	1944
4 6	1945
4	1945
4 6 7	1945
46 6	1945 1964 10/25/15
4 6 7 Most First Downs, Penalty, Game	1945 1964 10/25/15
46 67 7	1945 1964 10/25/15
4 6 7 Most First Downs, Penalty, Game 7 vs. Buccaneers	1945 1964 10/25/15 2/20/14]
4 6 7 Most First Downs, Penalty, Game 7	1945 1964 10/25/15 2/20/14]
46 67 Most First Downs, Penalty, Game 7	1945 1964 10/25/15 2/20/14] 1/03/16]
46 67 Most First Downs, Penalty, Game 7	1945 1964 10/25/15 2/20/14] 1/03/16] 2/26/93
46 67 Most First Downs, Penalty, Game 7	1945 1964 10/25/15 2/20/14] 1/03/16] 2/26/93
46	1945 1964 2/20/14] 1/03/16] 2/26/93 0/20/02
46	1945 1964 2/20/14] 1/03/16] 2/26/93 0/20/02
46	1945 1964 2/20/14] 1/03/16] 2/26/93 0/20/02 1/25/13]
 4	1945 1964 2/20/14] 1/03/16] 2/26/93 0/20/02 1/25/13]
46	1945 1964 10/25/15 2/20/14] 1/03/16] 2/26/93 0/20/02 1/25/13] SING
 4	1945 1964 10/25/15 2/20/14] 1/03/16] 2/26/93 0/20/02 1/25/13] SING
 4	1945 1964 10/25/15 2/20/14] 1/03/16] 2/26/93 0/20/02 1/25/13] SING
 4	1945 1964 10/25/15 2/20/14] 1/03/16] 2/26/93 0/20/02 1/25/13] SING 1945 1989
 4	1945 1964 10/25/15 2/20/14] 1/03/16] 2/26/93 0/20/02 1/25/13] SING 1945 1989 1989
 4	1945 1964 10/25/15 2/20/14] 1/03/16] 2/26/93 0/20/02 1/25/13] SING 1945 1989 1989
 46	1945 1964 10/25/15 2/20/14] 1/03/16] 2/26/93 0/20/02 1/25/13] SING 1945 1989 1989
 46	
 4	

Most Yards Gained, Game	Most Yards Gaine
676 vs. Lions	420 vs.
625 vs. Yanks	352 vs.
602 vs. Broncos01/31/88	307 vs.
Fewest Yards Gained, Game	Fewest Yards Ga
64vs. Browns	5 vs.
82 vs. Giants	10 vs.
85 vs. Steelers	14 2 0
Most Yards Gained, Both Teams, Game	Most Yards Gaine
1,045 Redskins (504) vs. Cowboys (541)09/12/99	558 Re
1,031 Redskins (416) vs. Cardinals (615) 11/10/96	531 Re
1,027 Redskins (676) vs. Lions (351)11/04/90	
	Fewest Yards Ga
Fewest Yards Gained, Both Teams, Game	(since 1950)
154	64Re
104 Nedakina (100) va. olanta (01)12/11/00	65 Re
Most Consegutive Comes, 400 or Mars Varde Cained	76 Re
Most Consecutive Games, 400 or More Yards Gained (since 1940)	/ 0 Re
3	RU
3	
3	Highest Average
3	5.2
3	4.8
	4.8
Most Consecutive Games, 300 or More Yards Gained	
(since 1950)	Lowest Average
17	2.6
	2.7
	2.8
RUSHING - ATTEMPTS	2.0
Seasons Leading League, Rushing Attempts	
4 1951, 58, 83, 91	RU
	Seasons Leading
	ocusons couunty
Most Rushing Attempts Season	
Most Rushing Attempts, Season	4
629	4
629	4 Most Touchdown
629	4 Most Touchdown 30
629	4 Most Touchdown 30 27
629	4 Most Touchdown 30 27 23
629	4 Most Touchdown 30 27
629	4 Most Touchdown 30 27 23 23
629	4 Most Touchdown 30 27 23 23 Fewest Touchdow
629	4 Most Touchdown 30 27 23 23 Fewest Touchdow 4
629	4 Most Touchdown 30 27 23 23 Fewest Touchdow 4 4
629	4 Most Touchdown 30 27 23 23 Fewest Touchdow 4
629	4 Most Touchdown 30 27 23 23 Fewest Touchdow 4 5
629 1983 609 1979 588 1984 Fewest Rushing Attempts, Season 304 1932 315 1982 320 1943 Most Rushing Attempts, Game 64vs. Rams 64vs. Packers 10/24/48	4 Most Touchdown 30 27 23 23 Fewest Touchdow 4 4
629 1983 609 1979 588 1984 Fewest Rushing Attempts, Season 304 1932 315 1982 320 1943 Most Rushing Attempts, Game 64	4 Most Touchdown 30 27 23 23 Fewest Touchdow 4 5
629 1983 609 1979 588 1984 Fewest Rushing Attempts, Season 304 1932 315 1982 320 1943 Most Rushing Attempts, Game 64vs. Rams 64vs. Packers 10/24/48	4 Most Touchdown 30 27 23 23 Fewest Touchdow 4 5
629 1983 609 1979 588 1984 Fewest Rushing Attempts, Season 304 1932 315 1982 320 1943 Most Rushing Attempts, Game 64	4 Most Touchdown 30 27 23 Fewest Touchdow 4 5
629 1983 609 1979 588 1984 Fewest Rushing Attempts, Season 304 1932 315 1982 320 1943 Most Rushing Attempts, Game 64 64 vs. Rams 12/25/51 62 vs. Packers 10/24/48 Most Rushing Attempts, Both Teams, Game 99 99 Redskins (62) vs. Packers (37) 10/24/48	4 Most Touchdown 30 27 23 Fewest Touchdow 4 5
629 1983 609 1979 588 1984 Fewest Rushing Attempts, Season 304 1932 315 1982 320 1943 Most Rushing Attempts, Game 64 64 12/25/51 62 vs. Rams 10/24/48 Most Rushing Attempts, Both Teams, Game 99 Redskins (62) vs. Packers (37) 10/24/48 Fewest Rushing Attempts, Both Teams, Game 99 10/24/48	4 Most Touchdown 30 27 23 Fewest Touchdow 4 5
629 1983 609 1979 588 1984 Fewest Rushing Attempts, Season 304 1932 315 1982 320 1943 Most Rushing Attempts, Game 64 64 vs. Rams 12/25/51 62 vs. Packers 10/24/48 Most Rushing Attempts, Both Teams, Game 99 99 Redskins (62) vs. Packers (37) 10/24/48	4 Most Touchdown 30 27 23 Fewest Touchdow 4 5
629 1983 609 1979 588 1984 Fewest Rushing Attempts, Season 304 1932 315 1982 320 1943 Most Rushing Attempts, Game 64	4 Most Touchdown 30 27 23 Fewest Touchdow 4 5
629 1983 609 1979 588 1984 Fewest Rushing Attempts, Season 304 1932 315 1982 320 1943 Most Rushing Attempts, Game 64 64 12/25/51 62 vs. Rams 10/24/48 Most Rushing Attempts, Both Teams, Game 99 Redskins (62) vs. Packers (37) 10/24/48 Fewest Rushing Attempts, Both Teams, Game 99 10/24/48	4 Most Touchdown 30 27 23 Fewest Touchdow 4 5
629 1983 609 1979 588 1984 Fewest Rushing Attempts, Season 304 1932 315 1982 320 1943 Most Rushing Attempts, Game 64 64 vs. Rams 12/25/51 62 vs. Packers 10/24/48 Most Rushing Attempts, Both Teams, Game 99 99 Redskins (62) vs. Packers (37) 10/24/48 Fewest Rushing Attempts, Both Teams, Game 99 Redskins (62) vs. Packers (37) 10/24/48 Fewest Rushing Attempts, Both Teams, Game 36 Redskins (21) vs. Lions (15) 12/05/99 RUSHING - YARDS GAINED	4 Most Touchdown 30 27 23 Fewest Touchdow 4 5
629 1983 609 1979 588 1984 Fewest Rushing Attempts, Season 304 1932 315 1982 320 1943 Most Rushing Attempts, Game 64 64 vs. Rams 12/25/51 62 vs. Packers 10/24/48 Most Rushing Attempts, Both Teams, Game 99 99 Redskins (62) vs. Packers (37) 10/24/48 Fewest Rushing Attempts, Both Teams, Game 99 Redskins (62) vs. Packers (37) 10/24/48 Fewest Rushing Attempts, Both Teams, Game 36 Redskins (21) vs. Lions (15) 12/05/99 RUSHING - YARDS GAINED Seasons Leading League, Yards Gained, Rushing	4 Most Touchdown 30 27 23 Fewest Touchdow 4 5Mu Most Touchdown 6vs. 5vs. Most Touchdown 7Re 7Re
629 1983 609 1979 588 1984 Fewest Rushing Attempts, Season 304 1932 315 1982 320 1943 Most Rushing Attempts, Game 64 64 vs. Rams 12/25/51 62 vs. Packers 10/24/48 Most Rushing Attempts, Both Teams, Game 99 99 Redskins (62) vs. Packers (37) 10/24/48 Fewest Rushing Attempts, Both Teams, Game 99 Redskins (62) vs. Packers (37) 10/24/48 Fewest Rushing Attempts, Both Teams, Game 36 Redskins (21) vs. Lions (15) 12/05/99 RUSHING - YARDS GAINED	4 Most Touchdown 3027232323 Fewest Touchdow 4
629 1983 609 1979 588 1984 Fewest Rushing Attempts, Season 304 1932 315 1982 320 1943 Most Rushing Attempts, Game 12/25/51 62 vs. Rams 12/25/51 62 vs. Packers 10/24/48 Most Rushing Attempts, Both Teams, Game 10/24/48 Sewest Rushing Attempts, Both Teams, Game 10/24/48 Fewest Rushing Attempts, Both Teams, Game 10/24/48 Fewest Rushing Attempts, Both Teams, Game 36	4 Most Touchdown 30 27 23 Fewest Touchdow 4 5Mu Most Touchdown 6vs. 5vs. Most Touchdown 7Re 7Re
629 1983 609 1979 588 1984 Fewest Rushing Attempts, Season 304 1932 315 1982 320 1943 Most Rushing Attempts, Game 64 64 vs. Rams 12/25/51 62 vs. Packers 10/24/48 Most Rushing Attempts, Both Teams, Game 10/24/48 99 Redskins (62) vs. Packers (37) 10/24/48 Fewest Rushing Attempts, Both Teams, Game 36	4 Most Touchdown 27 23 Fewest Touchdown 4 5
629 1983 609 1979 588 1984 Fewest Rushing Attempts, Season 304 1932 315 1982 320 1943 Most Rushing Attempts, Game 64 64 vs. Rams 12/25/51 62 vs. Packers 10/24/48 Most Rushing Attempts, Both Teams, Game 10/24/48 Sewest Rushing Attempts, Both Teams, Game 10/24/48 Fewest Rushing Attempts, Both Teams, Game 10/24/48 Fewest Rushing Attempts, Both Teams, Game 12/05/99 RUSHING - YARDS GAINED 12/05/99 RUSHING - YARDS GAINED 12/05/99 RUSHING - YARDS GAINED 1933, 2012 Most Yards Gained Rushing, Season 2,709 2,709 2012	4 Most Touchdown 27 23 Fewest Touchdown 4 5
629 1983 609 1979 588 1984 Fewest Rushing Attempts, Season 304 1932 315 1982 320 1943 Most Rushing Attempts, Game 64 64 vs. Rams 12/25/51 62 vs. Packers 10/24/48 Most Rushing Attempts, Both Teams, Game 10/24/48 Sewest Rushing Attempts, Both Teams, Game 10/24/48 Fewest Rushing Attempts, Both Teams, Game 10/24/48 Fewest Rushing Attempts, Both Teams, Game 12/05/99 RUSHING - YARDS GAINED 12/05/99 RUSHING - YARDS GAINED 1933, 2012 Most Yards Gained Rushing, Season 2,709 2,709 2012 2,625 2,625 1983	4 Most Touchdown 27 23 Fewest Touchdown 4 5
629 1983 609 1979 588 1984 Fewest Rushing Attempts, Season 304 1932 315 1982 320 1943 Most Rushing Attempts, Game 64 64 vs. Rams 12/25/51 62 vs. Packers 10/24/48 Most Rushing Attempts, Both Teams, Game 10/24/48 Sewest Rushing Attempts, Both Teams, Game 10/24/48 Fewest Rushing Attempts, Both Teams, Game 10/24/48 Fewest Rushing Attempts, Both Teams, Game 12/05/99 RUSHING - YARDS GAINED 12/05/99 RUSHING - YARDS GAINED 12/05/99 RUSHING - YARDS GAINED 1933, 2012 Most Yards Gained Rushing, Season 2,709 2,709 2012	4 Most Touchdown 27 23 Fewest Touchdown 4 5
629 1983 609 1979 588 1984 Fewest Rushing Attempts, Season 304 1932 315 1982 320 1943 Most Rushing Attempts, Game 64	4
629 1983 609 1979 588 1984 Fewest Rushing Attempts, Season 304 1932 315 1982 320 1943 Most Rushing Attempts, Game 64 64 vs. Rams 12/25/51 62 vs. Packers 10/24/48 Most Rushing Attempts, Both Teams, Game 10/24/48 Sewest Rushing Attempts, Both Teams, Game 10/24/48 Fewest Rushing Attempts, Both Teams, Game 10/24/48 Fewest Rushing Attempts, Both Teams, Game 12/05/99 RUSHING - YARDS GAINED 12/05/99 RUSHING - YARDS GAINED 1933, 2012 Most Yards Gained Rushing, Season 2,709 2,709 2012 2,625 2,625 1983	4 Most Touchdown 27 23 Fewest Touchdown 4 5
629 1983 609 1979 588 1984 Fewest Rushing Attempts, Season 304 1932 315 1982 320 1943 Most Rushing Attempts, Game 64	4
629 1983 609 1979 588 1984 Fewest Rushing Attempts, Season 304 1932 315 1982 320 1943 Most Rushing Attempts, Game 64 64 vs. Rams 12/25/51 62 vs. Packers 10/24/48 Most Rushing Attempts, Both Teams, Game 10/24/48 99 Redskins (62) vs. Packers (37) 10/24/48 Fewest Rushing Attempts, Both Teams, Game 99 Redskins (62) vs. Packers (37) 10/24/48 Fewest Rushing Attempts, Both Teams, Game 36 Redskins (21) vs. Lions (15) 12/05/99 RUSHING - YARDS GAINED Seasons Leading League, Yards Gained, Rushing 2 2,625 1933, 2012 Most Yards Gained Rushing, Season 2,709 2012 2,625 1983 2,523 1985 1985 Fewest Yards Gained Rushing, Season	4
629 1983 609 1979 588 1984 Fewest Rushing Attempts, Season 304 1932 315 1982 320 1943 Most Rushing Attempts, Game 64 64 vs. Rams 12/25/51 62 vs. Packers 10/24/48 Most Rushing Attempts, Both Teams, Game 99 99 Redskins (62) vs. Packers (37) 10/24/48 Fewest Rushing Attempts, Both Teams, Game 99 Redskins (62) vs. Packers (37) 10/24/48 Fewest Rushing Attempts, Both Teams, Game 36	4 Most Touchdown 30

ed Rushing, Game

rarao bamba Kabining, bamb	
420 vs. Giants	
352 vs. Rams	
307 vs. Falcons	

ained Rushing, Game

5 vs. Bears	
10 vs. Buccaneers .	
	(Last: at Panthers, 11/22/15)

ed Rushing, Both Teams, Game

558	Redskins	(420) vs.	Giants (138)	10/08/33
531	Redskins	(255) vs.	Browns	(276)	11/15/59

ained Rushing, Both Teams, Game

64	Redskins	(48) vs	. Bears (16).	
65	Redskins	(77) vs	. Eagles	(-12)
76	Redskins	(18) vs.	Texans	[58])

ISHING - AVERAGE GAIN

e Gain, Rushing, Season

5.2	
4.8	
4.8	

Gain, Rushing, Season

2.6	
2.7	
2.8	

USHING - TOUCHDOWNS

Seasons Leading League, Touchdowns, Rushing
4 1983, 91, 96, 99
Most Touchdowns, Rushing, Season 1983 30
Fewest Touchdowns, Rushing, Season 1977 4
Most Touchdowns, Rushing, Game 6 vs. Steelers
Most Touchdowns, Rushing, Both Teams, Game 7Redskins (2) at Bills (5)11/03/96 7Redskins (4) vs. Giants (3)11/27/66

PASSING - ATTEMPTS

Seasons Leading League, Passing Attempts
61937-38, 43-44, 47, 67
Consecutive Seasons Leading League, Passing Attempts 2

tempted, Season

611	
605	
592	

Fewest Passes Attempted Season

Fewest Passes Attempted, Season 92	Most
106	
Most Passes Attempted, Game 63vs. Lions (43 comp.)11/04/90	Fewe
63 vs. Raiders (32)	
60 vs. Giants (28) 11/23/97	
Fewest Passes Attempted, Game	Most
7 Three times	
Most Pass Attempts, Both Teams, Game 100	Fewe
95	1.0.00
95	
94 Redskins (63) vs. Raiders (31)10/29/89	
Most Consecutive Passes Attempted, No Interceptions (reg.	Most
season) 379	
PASSING - COMPLETION PCT.	Fewe
Seasons Leading League, Passing Completions 9	(sinc
Consecutive Seasons Leading League, Passing Completions 3	
,	
Most Passes Completed, Season 386	Seas
364	(sinc
3552013	_
Fewest Passes Completed, Season	Most
33	
441934	
Most Passes Completed, Game	
43 vs. Lions	Fewe
37	rewe
Fewest Passes Completed, Game	
0	
	Most
Most Passes Completed, Both Teams, Game 68	
66	
65 Redskins (30) vs. Saints (35)12/06/09	
Fewest Passes Completed, Both Teams, Game (since 1950)	Most
6	
8 Redskins (5) at Steelers (3) 11/18/51	
11 Redskins (3) vs. Steelers (8)10/18/59	
PASSING - YARDS GAINED	Coop.
Seasons Leading League, Passing Yardage	Seas
8	Cons
Most Consecutive Seasons Leading League,	age
Passing Yardage	
2	High
	mgm

Most Net Yards Gained, Passing, Season

4,349	1989
4,136	1988
4,095	2015
,	

Fewest Net Yards Gained, Passing, Season

216	1932
459	1934
514	1933

Most Net Yards Gained, Passing, Game

501 vs. Yanks	10/31/48
482 vs. Lions	11/04/90
454 vs. 49ers	

Fewest Yards Gained, Passing, Game

-32 vs. Steelers	11/27/55
-28 vs. Steelers	
-13 vs. Steelers	

Most Yards Gained, Passing, Both Teams, Game

871	Redskins	(403)	vs. Texans	(468)	.09/19/10
849	Redskins	(378)	vs. Vikings	[471]	.11/02/86
821	Redskins	(316)	vs. Giants (505)	10/28/62

Fewest Yards Gained, Passing, Both Teams, Game

(since 1950)

52 Redskins (0) vs. Giants (52)	12/11/60
95 Redskins (50) at Steelers (45)	11/18/51
100 Redskins (23) vs. Steelers (77)	10/18/59

PASSING - TIMES SACKED

sons Leading League, Fewest Times Sacked

since 1982)

1

Most Times Sacked, Season

61	
58	
52	
52	

Fewest Times Sacked, Season

9	
11	
17	

Most Times Sacked, Game	
10 at Bills	
9vs. Cardinals	
9 vs. Cardinals	10/04/64

Most Times Sacked, Both Teams, Game

13 Redskins (10) vs. Jaguars (3)	09/14/14
13 Redskins (4) at Cardinals (9)	
13 Redskins (8) vs. Chiefs (5)	09/18/83

PASSING - COMPLETIONS

Seasons l	Leading League, Completion Percentage
11	

Consecutive Seasons Leading League, Completion Percent-

age 4......1942-45

ighest Completion Percentage. Season

gnoot oomplotion i oroontago, ooaoon	
69.5 (555 atts/386 comp)	2015
66.5 (547 atts/364 comp)	
65.8 (442 atts/291 comp)	

Lowest Completion Percentage, Season	
18.5 (92 att./17 comp.)	
25.4 (138 att./35 comp.)	
27.4 (175 att./48 comp.)	

PASSING - TOUCHDOWNS

Most Touchdowns, Passing, Season	
33	
31	
30	
30	

Fewest Touchdows, Passing, Season	
1	3
1	2

Most Touchdowns, Passing, Game

Mos

6 vs. Falcons	
6 vs. Cardinals	
6 vs. Brooklyn	

Most Touchdowns Passes, Both Teams, Game

11 Redskins (4) vs. Giants (7)	10/28/62
9 Redskins (5) vs. Bears (4)	11/09/58
9 Redskins (3) vs. Rams (6)	12/11/49

PASSING - HAD INTERCEPTED

st Passes Had Intercepted, Seaso	n
35	
34	
32	

Fewest Passes Had Intercepted, Season

620	08
8	112
9	82

Most Passes Had Intercepted, Game

8 vs. Bears	
7 vs. Eagles	
7 vs. Giants	
7 vs. Steelers	12/03/50

Most Passes Had Intercepted, Both Teams, Game

11 Redskins (7) vs. Giants (4)	12/08/63
11 Redskins (6) vs. Pirates (5)	12/01/35
11 Eagles (7) vs. Redskins (4)	11/03/35

PUNTING

Seasons Leading League (Average Distance) 7(Last: 2014)
Most Consecutive Seasons Leading League (Average Distance)
41940-43
Most Punts, Season 1131934 1121935 1032004 1031978
Fewest Punts, Season (since 1940)
33
45
48

Most Punts, Game

14 vs. Eagles	
13 vs. Giants	
12 vs. Eagles	

Fewest Punts, Game

0 Many times (Last: vs. Cardinals, 11/05/00)

Most Punts, Both Teams, Game

28...... Redskins (14) vs. Eagles (14)...... 11/05/39

Fewest Punts, Both Teams, Game

2 Redskins (1) vs. Saints (1)	11/18/90
2 Redskins (1) vs. Packers (1)	10/17/83
2 Redskins (1) vs. Eagles (1)	09/17/67

PUNTING - AVERAGE DISTANCE

Highest Average Distance, Punting, Season (since 1939)	
46.9	
45.9	
45.5	

Lowest Average Distance, Punting, Season (since 1939)

34.5	
37.3	
37.5	

PUNT RETURNS

61	19/5
57	
56	

Fewest Punt Returns, Season

15	
22	
23	

Most Punt Returns, Game

11vs. Buccaneer	s10/09/77
10 vs. Saints	

Most Punt Returns, Both Teams, Game

PUNT RETURNS - FAIR CATCHES

Fewest Fair Catches, Season 2......1984

2	
4	
4	

Most Fair Catches, Season

28	
27	
24	

Most Fair Catches, Game

5at Cardinals	10/12/14
5 vs. Steelers	
5 vs. Cardinals	

PUNT RETURNS - YARDS GAINED

Most Yards, Punt Returns, Season	
688	
615	
Fewest Yards. Punt Returns. Season	M
45	
651960 119	Μ
Most Yards, Punt Returns, Game	
155	
146 vs. Steelers	
	Μ
Fewest Yards, Punt Returns, Game	
-28* vs. Cowboys	
-9 vs. Eagles	
	F
Most Yards, Punt Returns, Both Teams, Game	
177	
1/7	
Fewest Yards, Punt Returns, Both Teams, Game (since 1941)	Μ
-9	
-8 Redskins (-2) at Eagles (-6)10/05/80	
-8 Redskins (-8) vs. Giants (0) 10/13/46	м
PUNT RETURNS - AVERAGE YARDS	1.
Highest Average, Punt Returns, Season (since 1941)	
15.0	
14.1	
13.3 1991	Н
Lowest Average, Punt Returns, Season (since 1941)	
1.7	
4.0	
4.3	L
PUNT RETURNS - TOUCHDOWNS	
Most Touchdowns, Punt Returns, Season	
3 1941	
Most Touchdowns, Punt Returns, Game	M
1Multiple times	IA
Most Touchdowns, Punt Returns, Both Teams, Game	Μ
2* Redskins (1) vs. Eagles (1) 11/09/52	
KICKOFF RETURNS	Μ
KICKOFF RETURNS Seasons Leading League (Average Return)	M

Most Consecutive Seasons Leading League (Average Return) 2......1962-63, 73-74

Most Kickoff Returns, Sea	ason
78	
74	
73	
73	
71	

Fewest Kickoff Returns, Season

23	
26	
29	
29	

Most Kickoff Returns, Game

y	. vs. Packers			10/1//83
8	. Multiple times	íLast: vs.	Chiefs.	12/08/131

Most Kickoff Returns, Both Teams, Game

19*	Redskins (7) vs	. Giants (12)	11/27/66
17	Redskins (9) vs	. Packers (8)10/17/83

KICK RETURNS - YARDS GAINED

Most Yards, Kickoff Returns, Season

1,720	1962
1,718	1963
1,685	1004

Fewest Yards, Kickoff Returns, Season (since 1941)

580	
616	
628	

Most Yards, Kickoff Returns, Game

239 vs. Giants	
236 vs. Browns	
236 vs. Eagles	

Most Yards, Kickoff Returns, Both Teams, Game

453....... Redskins (236) vs. Eagles (217)....... 09/28/47 401....... Redskins (193) vs. Packers (208)......10/17/83

KICK RETURNS - AVERAGE YARDS

Highest Average, Kickoff Returns, Season (since 1941)

-	28.2	(61 returns/1720 yds.)	1962
	27.8	(23 returns/640 yds.)	1942
		(64 returns/1718 yds.)	

Lowest Average, Kickoff Returns, Season (since 1941)

18.0 (62 returns/1113 yds.)	
18.3 (74 returns/1355 yds.)	
18.4 (37 returns/682 yds.)	

KICK RETURNS - TOUCHDOWNS

Most Touchdowns, Kickoff Returns, Season

Most Touchdowns, Kickoff Returns, Game 1......Multiple times(Last: at Panthers, 11/22/15)

FUMBLES

Fewest Fumbles, Season

13	
14	
15	

Most Fumbles, Season

36	
35	
35	

Most Fumbles, Game

8vs. Raiders	10vs. Giants 10vs. Giants
7	9vs. Bears
Most Fumbles, Both Teams, Game 13Redskins (4) vs. Cardinals (9)10/25/76	Fewest Turnovers, Game
13 Redskins (6) vs. Giants (7)11/05/50	0 Multiple tim
13 Redskins (8) vs. Pirates (5) 11/14/37	Most Turnovers, Both Tea 15 Redskins (10
FUMBLES LOST	Highest Turnover/Takeaw
Most Fumbles Lost, Season 23	+43 +22
21	+22
Fewest Fumbles Lost, Season	Lowest Turnover/Takeawa
6	-24
7 Multiple times	-19
Most Fumbles Lost, Game	PE
5	Seasons Leading League,
5 vs. Oilers	4
FUMBLES RECOVERED	Most Consecutive Season
Most Fumbles Recovered, Season, Own and Opponents'	alties
40 (own 18, opponents 22)	2
	Seasons Leading League,
Fewest Fumbles Recovered, Season, Own and Opponents' 12 (6 own, 6 opp)1994	2
Most Fumbles Recovered, Game, Own and Opponents'	Fewest Penalties, Season 40
10* vs. Cardinals (2 own, 8 opp)	21
Fewest Own Fumbles Recovered, Season	Most Penalties, Season
2 1958	124 122
Most Own Fumbles Recovered, Season	120
26	
Fewest Opponents' Fumbles Recovered, Season (since 1945)	Fewest Penalties, Game O Multiple tim
5	Most Penalties, Game
Most Opponents' Fumbles Recovered, Season	17vs. Giants
26	17 vs. Steelers
	16 vs. Giants
FUMBLES - RECOVERED FOR TOUCHDOWN	16 vs. Eagles 16 vs. Yanks
Most Touchdowns, Fumbles Recovered, Season, Own and Opponents'	Fewest Penalties, Both Te
3Five times (Last: 2012)	0 Redskins (0 2 Redskins (0
Most Touchdowns, Fumbles Recovered, Game, Own and	
Opponents' 211/29/84	Most Penalties, Both Tean 32 Redskins (1)
2	
TURNOVERS	YARD
Most Turnovers, Season	Seasons Leading League, 9
46	
46	Most Consecutive Season

Fewest Turnovers, Season

O..... Multiple times (Last: at Cowboys, 01/03/16) Most Turnovers, Both Teams, Game lighest Turnover/Takeaway Ratio, Season owest Turnover/Takeaway Ratio, Season PENALTIES easons Leading League, Fewest Penalties Most Consecutive Seasons Leading League, Fewest Pen-Ities easons Leading League. Most Penalties ewest Penalties, Season Most Penalties. Season ewest Penalties, Game 0..... Multiple times(last vs. Panthers, 11/16/03) Most Penalties. Game 17.....vs. Steelers10/10/48 16..... vs. Yanks...... 11/11/45 ewest Penalties, Both Teams, Game 2 Redskins (0) vs. Vikings (2) 12/22/73 Most Penalties. Both Teams. Game YARDS PENALIZED easons Leading League, Fewest Yards Penalized

Most Turnovers, Game

10.....vs. Giants......12/04/38 9.....vs. Bears......12/08/40

10/00/00

Most Consecutive Seasons Leading League, Fewest Yards Penalized З

Fewest Yards Penalized, Season

166		
275		
321		
Most Yards Penalized, Season		

1,130	
1,110	
1,047	

Fewest Yards Penalized, Game

O..... Multiple times (Last: vs. Panthers, 11/16/03)

Most Yards Penalized, Game

178 vs. Giants	
160 vs. Steelers	
142 vs. Giants	02/21/03

Most Yards Penalized, Both Teams, Game

DEFENSIVE RECORDS

SCORING

Most Seasons Leading League, Fewest Points Allowed 21943, 82		
Fewest Points Allowed, Season 1932 79		
Fewest Points Allowed, Game D Multiple times		
Most Points Allowed, Season 2013 478 2014 438 2014 432 1954		
Most Points Allowed, Game 12/08/40 73vs. Bears 11/07/54 62vs. Browns 11/07/54 59vs. Eagles 11/15/10		
Most Points Allowed, One Half 45		
Most Points Allowed, One Quarter 31vs. Broncos (4th)10/27/13 31vs. Bears (2nd) 28vs. Eagles (1st) 28vs. Chiefs (2nd) 28vs. Cardinals (2nd)		
Fewest Touchdowns Allowed, Season 10		
Fewest Touchdowns Allowed, Game O Multiple times (Last: vs. Eagles, 11/18/12)		

Most Touchdowns Allowed, Season

59	
57	
53	

POINTS AFTER TOUCHDOWN

Fewest PATs Allowed, Season	
12	
14	
16	

Most PATs Allowed, Season

59	
54	
50	

Most PATs Allowed, Game

8 Multiple times (Last: vs. Eagles, 11/15/10)

FIELD GOALS

Fewest Field Goals Allowed, Seaso	n
1	
2	
3	
3	

Most Field Goals Allowed, Season

34	
31 Two times	(Last: 2009)

Most Field Goals Allowed, Game

FIRST DOWNS

Fewest First Downs Allowed, Season 79 82	
Most First Downs Allowed, Season 358 340	
Most First Downs Allowed, Game 34vs. Patriots 33vs. Browns	
Fewest First Downs Allowed, Rushing, Season 47 52	
Most First Downs Allowed, Rushing, Season 149 146	
Most First Downs Allowed, Rushing, Game 25vs. Eagles 21vs. Bills	
Fewest First Downs Allowed, Passing, Season 34 39	
Most First Downs Allowed, Passing, Season	

24 vs. Saints
Fewest First Downs Allowed, Penalty, Season 31957
Most First Downs Allowed, Penalty, Season 36
Most First Downs Allowed, Penalty, Game 7vs. Cowboys
NET YEARS GAINED RUSHING & PASSING
Most Seasons Leading League, Fewest Yards Allowed 51935-37, 39, 46
Most Consecutive Seasons Leading League, Fewest Yards Allowed 3*1935-37
Fewest Yards Allowed, Season 1,950
Fewest Yards Allowed, Game 51vs. Giants (-1 rush/52 pass)12/11/60 51vs. Giants (1 rush/50 pass)09/27/42
Most Yards Allowed, Season 6,2282010
Fewest Yards Allowed, Season 1,926
RUSHING
RUSHING Most Seasons Leading League, Fewest Yards Allowed 41935-36, 41, 83
Most Seasons Leading League, Fewest Yards Allowed 41935-36, 41, 83 Most Consecutive Seasons Leading League, Fewest Yards
Most Seasons Leading League, Fewest Yards Allowed 41935-36, 41, 83
Most Seasons Leading League, Fewest Yards Allowed 41935-36, 41, 83 Most Consecutive Seasons Leading League, Fewest Yards Allowed
Most Seasons Leading League, Fewest Yards Allowed 41935-36, 41, 83 Most Consecutive Seasons Leading League, Fewest Yards Allowed 21935-36 Fewest Yards Allowed, Rushing, Season 848
Most Seasons Leading League, Fewest Yards Allowed 41935-36, 41, 83 Most Consecutive Seasons Leading League, Fewest Yards Allowed 21935-36 Fewest Yards Allowed, Rushing, Season 848
Most Seasons Leading League, Fewest Yards Allowed 4
Most Seasons Leading League, Fewest Yards Allowed 4
Most Seasons Leading League, Fewest Yards Allowed 4

Most Rushing Attempts Allowed, Season 625
Most Rushing Attempts Allowed, Game 64 Three times (Last: 12/02/51)
Fewest Touchdowns Allowed, Rushing, Season 3
Most Touchdowns Allowed, Rushing, Season 26
Most Touchdowns Allowed, Rushing, Game 5
PASSING
Most Seasons Leading League, Fewest Yards Allowed 71939, 42, 45, 52-53, 80, 85
Most Consecutive Seasons Leading League, Fewest Yards Allowed
2
Fewest Yards Allowed, Passing, Season 682
928
Fewest Yards Allowed, Passing, Game -12 vs. Cardinals
Most Yards Allowed, Passing, Season 4,511
Most Yards Allowed, Passing, Game 507 vs. Cardinals
Fewest Touchdowns Allowed, Passing, Season 4
Most Touchdowns Allowed, Passing, Season 37
Most Touchdowns Allowed, Passing, Game 7vs. Giants10/28/62 7vs. Eaglesvs. 10/17/54
Fewest Pass Attempts Allowed, Season 159
Fewest Pass Attempts Allowed, Game 1
Most Pass Attempts Allowed, Season 636
602
Most Pass Attempts Allowed, Game 10/31/99 63vs. Bearsvs. Cowboys

Fewest Pass Completions Allowed, Season 45
62
Fewest Pass Completions Allowed, Game Ovs. Eagles10/18/36 1 Two times
Most Pass Completions Allowed, Season 3932012 3672010
Most Pass Completions Allowed, Game 38
SACKS
Most Sacks, Season 66
Fewest Sacks, Season 18
Most Sacks, Game 09/14/14 10
Most Opponents Yards Lost Attempting to Pass, Season 529
Most Opponents Yards Lost Attempting to Pass, Game 99 vs. Buccaneers
Fewest Opponents Yards Lost Attempting to Pass, Season 952006 1101956
INTERCEPTIONS BY
Most Seasons Leading League, Interceptions 31964, 71, 83
Most Passes Intercepted By, Season 34
Most Passes Intercepted By, Game 7vs. Eagles11/03/35 6vs. Chargers10/31/83
Fewest Passes Intercepted By, Season 2006 6 2014 7 2014 11 Three times
Most Consecutive Games, One or More Passes Intercepted By 361962-65
Most Yards Returning Interceptions, Season 598

Most Yards Returning Interceptions, Game 173 vs. Cardinals 11/29/92 Fewest Yards, Returning Interceptions, Season Most Yards Returning Interceptions, Both Teams, Game 206...... Redskins (23) vs. Cardinals (183)...... 11/08/42 Most Touchdowns, Returning Interceptions, Season Most Touchdowns, Returning Interceptions, Game 2 vs. Yanks 10/31/48 Most Touchdowns, Returning Interceptions, Both Teams, Game 3 Redskins (0) vs. Bears (3) 12/08/40 PUNT RETURNS Fewest Opponents Punt Returns, Season Most Opponents Punt Returns, Season

65	
52	

Fewest Yards Allowed,	Punt Returns, Season
34	

Highest Avg. Allowed, Punt Retu	ns, Season
16.8	
14.4	

Most Touchdowns Allowed, Punt Re	eturns, Season
3	
3	
2 Multiple times	

KICKOFF RETURNS

Fewest Opponents Kickoff Returns, Season (since 1940 26 28	.1944
Most Opponents Kickoff Returns, Season (since 1940)	
91	.1983
77	1999
Fewest Yards Allowed, Kickoff Returns, Season (since 19	14UJ
566	1944
582	
625	
020	1929

Most Yards Allowed, Kickoff Returns, Season (since 1940) 1,772
Lowest Average Allowed, Kickoff Returns, Season (since 1940) 16.3
Highest Average Allowed, Kickoff Returns, Season 28.2
Most Touchdowns Allowed, Kickoff Returns, Season 2 Three times
FUMBLES
Most Opponents' Fumbles, Season 46
Fewest Opponents' Fumbles, Season 9
Most Opponents' Fumbles, Game 9vs. Cardinals
Most Opponents' Fumbles Recovered, Season 271983
Most Opponents' Fumbles Recovered, Game 8vs. Cardinals
Fewest Opponents' Fumbles Recovered, Season 52008 6 Four times
Most Touchdown Returns, Fumbles Recovered, Game 2 Two times(Last: vs. Vikings, 11/29/84)
TURNOVERS
Fewest Opponents' Turnovers, Season 12
182008
Most Opponents' Turnovers, Season 61
Most Opponents' Turnovers, Game 10 vs. Cardinals (9 ints/1 fum) 10/25/76 8 vs. Chargers (6 ints/2 fum) 10/31/83

*Asterisks indicate NFL records

SERVICE
Most Seasons
20 Darrell Green
Most Games Played, Career 295 Darrell Green
Most Consecutive Games Played, Career 196 Len Hauss
Most Consecutive Games Started, Career 192 Len Hauss1964-77
SCORING
Most Seasons Leading League, Scoring
1 Chip Lohmiller
1 Mark Moseley
1 Andy Farkas
Most Seasons Leading Team (all consecutive) 12 Mark Moseley
7 Chip Lohmiller
5 Curt Knight
POINTS
Most Points, Career 1 206 Mark Moseley 1974-86
1,206 Mark Moseley
1,206 Mark Moseley
1,206 Mark Moseley
1,206 Mark Moseley
1,206 Mark Moseley 1974-86 787 Chip Lohmiller 1988-94 540 Charley Taylor 1964-77 Most Points, Season 161 1983 149 Chip Lohmiller 1983 144 John Riggins 1983 Most Points, No Touchdowns, Season 161 1983 161 Mark Moseley 1983 144 John Riggins 1983 145 Ohn Riggins 1983 144 John Riggins 1983 151 Chip Lohmiller 1983 162 Mark Moseley 1983 163 Mark Moseley 1983 149 Chip Lohmiller 1991 131 Chip Lohmiller 1990
1,206 Mark Moseley 1974-86 787 Chip Lohmiller 1988-94 540 Charley Taylor 1964-77 Most Points, Season 161 1983 149 Chip Lohmiller 1983 144 John Riggins 1983 Most Points, No Touchdowns, Season 161 1983 161 Mark Moseley 1983 144 John Riggins 1983 144 John Riggins 1983 144 John Riggins 1983 145 Chip Lohmiller 1983 149 Chip Lohmiller 1983
1,206 Mark Moseley 1974-86 787 Chip Lohmiller 1988-94 540 Charley Taylor 1964-77 Most Points, Season 191 1963 149 Chip Lohmiller 1983 144 John Riggins 1983 Most Points, No Touchdowns, Season 161 1983 149 Chip Lohmiller 1983 149 Chip Lohmiller 1983 149 Chip Lohmiller 1983 149 Chip Lohmiller 1991 131 Chip Lohmiller 1990 Most Seasons, 100 or More Points 1989-92 3 Mark Moseley 1989-92 3 Mark Moseley 1983-84
1,206 Mark Moseley 1974-86 787 Chip Lohmiller 1988-94 540 Charley Taylor 1964-77 Most Points, Season 191 1963 149 Chip Lohmiller 1983 144 John Riggins 1983 Most Points, No Touchdowns, Season 161 1983 149 Chip Lohmiller 1983 149 Chip Lohmiller 1983 149 Chip Lohmiller 1983 149 Chip Lohmiller 1991 131 Chip Lohmiller 1990 Most Seasons, 100 or More Points 4 1989-92 3 Mark Moseley 1979, 1983-84 2 Graham Gano 2010-11
1,206 Mark Moseley 1974-86 787 Chip Lohmiller 1988-94 540 Charley Taylor 1964-77 Most Points, Season 191 1964-77 161 Mark Moseley 1983 149 Chip Lohmiller 1983 144 John Riggins 1983 161 Mark Moseley 1983 144 John Riggins 1983 149 Chip Lohmiller 1983 149 Chip Lohmiller 1991 131 Chip Lohmiller 1990 Most Seasons, 100 or More Points 1989-92 3 Mark Moseley 1983-84 2 Graham Gano 2010-11 2 Shaun Suisham 2007-08
1,206 Mark Moseley 1974-86 787 Chip Lohmiller 1988-94 540 Charley Taylor 1964-77 Most Points, Season 191 1963 149 Chip Lohmiller 1983 144 John Riggins 1983 Most Points, No Touchdowns, Season 161 1983 149 Chip Lohmiller 1983 149 Chip Lohmiller 1983 149 Chip Lohmiller 1983 149 Chip Lohmiller 1991 131 Chip Lohmiller 1990 Most Seasons, 100 or More Points 4 1989-92 3 Mark Moseley 1979, 1983-84 2 Graham Gano 2010-11
1,206 Mark Moseley 1974-86 787 Chip Lohmiller 1988-94 540 Charley Taylor 1964-77 Most Points, Season 191 1983 149 Chip Lohmiller 1983 144 John Riggins 1983 Most Points, No Touchdowns, Season 161 1983 161 Mark Moseley 1983 149 Chip Lohmiller 1991 131 Chip Lohmiller 1990 Most Seasons, 100 or More Points 1989-92 3 Mark Moseley 1979, 1983-84 2 Graham Gano 2010-11 2 Shaun Suisham 2007-08 2 Brett Conway 1999, 2001
1,206 Mark Moseley 1974-86 787 Chip Lohmiller 1988-94 540 Charley Taylor 1964-77 Most Points, Season 191 193 149 Chip Lohmiller 1983 144 John Riggins 1983 Most Points, No Touchdowns, Season 1983 161 Mark Moseley 1983 144 John Riggins 1983 145 Chip Lohmiller 1983 146 Chip Lohmiller 1983 147 Graham Gano 1983 148 Chip Lohmiller 1991 131 Chip Lohmiller 1990 Most Seasons, 100 or More Points 4 1989-92 3 Mark Moseley 1979, 1983-84 2 Graham Gano 2010-11 2 Shaun Suisham 2007-08 2 Brett Conway 1999, 2001 2 Curt Knight 1971, 1973 Most Points, Rookie Season 118 1984
1,206 Mark Moseley 1974-86 787 Chip Lohmiller 1988-94 540 Charley Taylor 1964-77 Most Points, Season 191 1983 149 Chip Lohmiller 1983 144 John Riggins 1983 Most Points, No Touchdowns, Season 1983 161 Mark Moseley 1983 149 Chip Lohmiller 1993 149 Chip Lohmiller 1993 149 Chip Lohmiller 1993 131 Chip Lohmiller 1990 Most Seasons, 100 or More Points 1989-92 3 Mark Moseley 1979, 1983-84 2 Graham Gano 2010-11 2 Shaun Suisham 2007-08 2 Brett Conway 1999, 2001 2 Curt Knight 1971, 1973 Most Points, Rookie Season 118 Scott Blanton 1996 105 Charlie Gogolak 1966
1,206 Mark Moseley 1974-86 787 Chip Lohmiller 1988-94 540 Charley Taylor 1964-77 Most Points, Season 191 193 149 Chip Lohmiller 1983 144 John Riggins 1983 Most Points, No Touchdowns, Season 1983 161 Mark Moseley 1983 144 John Riggins 1983 145 Chip Lohmiller 1983 146 Chip Lohmiller 1983 147 Graham Gano 1983 148 Chip Lohmiller 1991 131 Chip Lohmiller 1990 Most Seasons, 100 or More Points 4 1989-92 3 Mark Moseley 1979, 1983-84 2 Graham Gano 2010-11 2 Shaun Suisham 2007-08 2 Brett Conway 1999, 2001 2 Curt Knight 1971, 1973 Most Points, Rookie Season 118 1984
1,206 Mark Moseley 1974-86 787 Chip Lohmiller 1988-94 540 Charley Taylor 1964-77 Most Points, Season 191 1983 149 Chip Lohmiller 1983 144 John Riggins 1983 Most Points, No Touchdowns, Season 161 1983 149 Chip Lohmiller 1990 Most Seasons, 100 or More Points 1989-92 3 Mark Moseley 1979, 1983-84 2 Graham Gano 2010-11 2 Shaun Suisham 2007-08 2 Brett Conway 1999, 2001 2 Brett Conway 1999, 2001 2 Curt Knight 1971, 1973 Most Points, Rookie Season 196 195 105 Charlie
1,206 Mark Moseley 1974-86 787 Chip Lohmiller 1988-94 540 Charley Taylor 1964-77 Most Points, Season 1983 149 161 Mark Moseley 1983 149 Chip Lohmiller 1991 144 John Riggins 1983 Most Points, No Touchdowns, Season 161 1983 161 Mark Moseley 1983 149 Chip Lohmiller 1993 149 Chip Lohmiller 1993 149 Chip Lohmiller 1993 131 Chip Lohmiller 1991 131 Chip Lohmiller 1990 Most Seasons, 100 or More Points 1989-92 3 Mark Moseley 1979, 1983-84 2 Graham Gano 2010-11 2 Shaun Suisham 2007-08 2 Brett Conway 1999, 2001 2 Curt Knight 1971, 1973 Most Points, Rookie Season 118 1966 105 Charlie Gogolak 1966 97 Chip Lohmill
1,206 Mark Moseley 1974-86 787 Chip Lohmiller 1988-94 540 Charley Taylor 1964-77 Most Points, Season 191 1983 149 Chip Lohmiller 1983 149 Chip Lohmiller 1983 144 John Riggins 1983 Most Points, No Touchdowns, Season 161 1983 149 Chip Lohmiller 1990 Most Seasons, 100 or More Points 1989-92 3 Mark Moseley 1989-92 3 Mark Moseley 1997 3 Mark Moseley 1990 3 Mark Moseley 1999 3 Mark Moseley 1999 4 Chip Lohmiller 1989 2 Graham Gano 2010-11 2 Shaun Suisham 2007-08

Most Consecutive Games Scoring

92 Chip Lohmiller	1988-93
91 Mark Moseley	1980-86
70 Mark Moseley	

TOUCHDOWNS

Most Seasons Leading League, Touchdowns	
1 Stephen Davis	
1 Terry Allen	
1 George Rogers	
1 John Riggins	
1 Larry Brown	1973
1 Richard Todd	
1 Cliff Battles	1937

Most Seasons Leading Team

5 Clinton Portis	2004-08
5 John Riggins	
5 Hugh Taylor	
4 Stephen Davis	
4 Gary Clark	1986-87, 89-90
4 Larry Brown	
4 Charley Taylor	
4 Bobby Mitchell	
4 Andy Farkas	1938-39, 1942-43

Most Consecutive Seasons Leading Team

5 Clinton Portis	2004-08
4 Stephen Davis	
4 Larry Brown	
4 Charley Taylor	
4 Bobby Mitchell	

Most Touchdowns, Career

90 Charley Taylor	
85 John Riggins	
65 Art Monk	

Most Touchdowns, Season

24 John Riggins	1983
21 Terry Allen	
18 George Rogers	1986

Most Touchdowns, Rookie, Season

13 Alfred Morris	
10 Charley Taylor	
8Skip Hicks	
8 Charlie Brown	1982

Most Touchdowns, Game

4 Larry Brown vs. Eagles	12/16/73
4Dick James vs. Cowboys	
3 Multiple times (Last: Darrel Young vs. S	

Most Consecutive Games Scoring Touchdowns

13 George Rogers	1985-86
13 John Riggins	1982-83

POINTS AFTER TOUCHDOWNS

Most Seasons Leading League, PATs

1 Chip Lohmiller	
1 Mark Moseley	
1 Riley Smith	1937

Most (Kicking) PATs Attempted, Career

442 Mark Moseley	1974-86
267 Chip Lohmiller	
176 Curt Knight	1969-73

Most (Kicking) PATs Attempted, Season 63...... Mark Moseley...... 1983 56..... Chip Lohmiller 1991 Most (Kicking) PATs Attempted, Game Most (One-Point) PATs, Career 417 Mark Moseley......1974-86 Most (One-Point) PATs, Season 62..... Mark Moseley..... 1983 Most (One-Point) PATs, Game 8 Dick Poillon vs. Yanks 10/31/48 Most Consecutive (Kicking) PATs 213 Chip Lohmiller 1988-94 Highest (Kicking) PAT Percentage, Career (min. 200 PATs) 98.1 Chip Lohmiller (262-267) 1988-94 Most (Kicking) PATs. No Misses. Season 56..... Chip Lohmiller 1991 Most (Kicking) PATs, No Misses, Game 7.....Nick Novak vs. 49ers......10/23/05 Most Two-Point Conversions, Career 2 Jamison Crowder...... 2015 Most Two-Point Conversions, Season 2 Jamison Crowder...... 2015 2 Darnierian McCants 2003

Most Two-Point Conversions, Game

1..... Multiple times.......(Last: Jamison Crowder vs. PHI, 12/26/15)

FIELD GOALS

Most Seasons Leading League 4 Mark Moseley	6-77, 79, 82
Most Consecutive Seasons Leading League 2 Chip Lohmiller 2 Mark Moseley	
Most Seasons Leading Team (all consecutive) 12 Mark Moseley 7 Chip Lohmiller 5 Curt Knight	1988-94
Most Field Goals Attempted, Career 397 Mark Moseley 245 Chip Lohmiller	

175 Curt Knight......1969-73

Meet Field Coole Attempted Cooper	1
Most Field Goals Attempted, Season 49* Curt Knight	1971
47 Our Knight 47 Mark Moseley	1983
43 Chip Lohmiller	1991
	1001
Most Field Goals Attempted, Game	
7 Curt Knight vs. Oilers	
6 Graham Gano vs. Titans	
6 Brett Conway vs. Giants	
6 Chip Lohmiller vs. Eagles	
6 Chip Lohmiller vs. Eagles	
6 Mark Moseley vs. Saints	10/26/80
6 Curt Knight vs. Bears	11/14//1
Most Field Goals, Career	
263 Mark Moseley	1974-86
175 Chip Lohmiller	1988-94
101 Curt Knight	
2	
Most Field Goals, Season	
33 Mark Moseley	
31 Graham Gano	
31 Chip Lohmiller	
Mast Field Casla Backie Casser	
Most Field Goals, Rookie, Season 26Scott Blanton	1006
22 Charlie Gogolak	
19Chip Lohmiller	1988
Most Field Goals, Game	
5 Dustin Hopkins vs. Giants	09/25/16
5 Shaun Suisham vs. Jets	11/04/07
5 Chip Lohmiller vs. Vikings	
5 Chip Lohmiller vs. Eagles	12/22/91
5 Chip Lohmiller vs. Bills	12/30/90
5 Mark Moseley vs. Saints	10/26/80
5 Curt Knight vs. Colts	
5Curt Knight vs. Bears	
5 Curt Knight vs. Oilers	10/10//1
Most Field Goals, One Quarter	
4* Curt Knight vs. Giants (2nd)	11/15/70
Most Consecutive Games Scoring Field Goals	
28 Chip Lohmiller	
15 Mark Moseley	
Most Consecutive Field Goals	
23 Mark Moseley	
18Kai Forbath 17Kai Forbath	
17 Kai Furbatri	
Most Consecutive Field Goals Made to Start a C	areer
17*	
Longest Field Goal	
59 Graham Gano vs. 49ers	
57 Steve Cox vs. Seahawks	
56 Chip Lohmiller vs. Colts	12/22/90
Underst Field Carl Deventered Devent	EC A J
Highest Field Goal Percentage, Career (min. 100	
80.2 Shaun Suisham (81/101) 71.4 Chip Lohmiller (175/245)	
66.2 Mark Moseley (263/397)	
ייייייייייייייייייייייייייייייייייייי	13/4-00
Highest Field Goal Percentage, Season (min. 20	FGA]
95.2 Mark Moseley (20/21)	
89.3 Dustin Hopkins (25/28)	
88.9 Kai Forbath (24/27)	

Most Field Goals, No Misses, Game

5 Dustin Hopkins vs. Giants	09/25/16
5 Shaun Suisham vs. Jets	
5 Chip Lohmiller vs. Vikings	
5 Chip Lohmiller vs. Bills	

Most Field Goals, 50 or More Yards, Career

12 Mark Moseley	
9 Chip Lohmiller	
5 Brett Conway	

Most Field Goals, 50 or More Yards, Season

4 Graham Gano	
4 Mark Moseley	
3 Brett Conway	
3 Chip Lohmiller	

Most Field Goals, 50 or More Yards, Game

2.....Four times.......(Last: Brett Conway, vs. Bears, 10/31/99)

SAFETIES

Most Safeties. Career

Most Safeties, Season

1...... Multiple players..... (Last: Houston Bates, 2015)

Most Safeties, Game

1...... Multiple players (Last: Houston Bates at CAR, 11/22/15)

RUSHING - ATTEMPTS

Most Seasons Leading Team, Attempts

6 Larry Brown	
5 Clinton Portis	
5 John Riggins	1978-79, 1982-84

Most Consecutive Seasons Leading Team, Attempts

6 Larry Brown	
4 Alfred Morris	
4 Stephen Davis	
4 Dan Bosseler	1957-60

Most Attempts, Career

1,988 John Riggins	
1,667 Clinton Portis	2004-10
1,530 Larry Brown	

Most Attempts, Season

375 John Riggins	1983
356 Stephen Davis	
352 Clinton Portis	

Most Attempts, Rookie, Season

335 Alfred Morris	
235 Mike Thomas	
233 Reggie Brooks	

Most Attempts, Game

45* Jamie Morris vs. Bengals	12/17/88
39 Earnest Byner vs. Patriots	
38 Stephen Davis vs. Cardinals	
38 Jamie Morris vs. Eagles	

RUSHING - YARDS GAINED

Most Seasons Leading League, Yards Gained, Rushing

1Larry Brown	
1Cliff Battles	
1Jim Musick	
1Cliff Battles	

Most Yards Gained, Rushing, Career

7,472 John Riggins	1976-79, 1981-85
6,824 Clinton Portis	
5,875 Larry Brown	

Most Seasons, 1,000 or More Yards Rushing

4 Clinton Portis	2004-05, 2007-08
4 John Riggins	
3 Alfred Morris	
3 Stephen Davis	

Most Consecutive Seasons, 1,000 or More Yards Rushing

3 Alfred Morris	
3 Stephen Davis	
2 Clinton Portis	2007-08
2 Clinton Portis	2004-05
2 Terry Allen	
2 Earnest Byner	
2 George Rogers	
2 John Riggins	
2 John Riggins	1978-79

Most Yards Gained, Rushing, Season

1,613 Alfred Morris	
1,516 Clinton Portis	
1,487 Clinton Portis	

Most Yards Gained, Rushing, Rookie, Season

1,613 Alfred Morris	2012
1,063 Reggie Brooks	1993
919 Mike Thomas	1975

Most Yards Gained, Rushing, Game

221 Gerald Riggs vs. Eagles	09/17/89
215 Cliff Battles vs. Giants	
206 George Rogers vs. Cardinals	12/21/85

Most Games, 200 or More Yards Rushing, Career

(Regular Season)

1 Alfred Morris	2012-15
1 Gerald Riggs	
1 George Rogers	
1Cliff Battles	

Most Games, 200 or More Yards Rushing, Season

1 Alfred Morris	
1 Gerald Riggs	
1 George Rogers	
1Cliff Battles	

Most Games, 100 or More Yards Rushing, Career (Regular Season)

26 Clinton Portis	
19 John Riggins	
19 Larry Brown	
18 Stephen Davis	

Most Games, 100 or More Yards Rushing, Season

9 Clinton Portis	2005
7 Alfred Morris	2012
7 Rob Goode	1951

Most Consecutive Games, 100 or More Yards Rushing

5 Clinton Portis	2008
5 Ladell Betts	
5 Clinton Portis	2005
5 Rob Goode	

Longest Run From Scrimmage

88 Billy Wells vs. Cardinals	11/21/54
85 Reggie Brooks vs. Eagles	09/19/93
80 Rob Goode vs. Packers	09/24/50

RUSHING - AVERAGE GAIN

Highest Average Gain, Rushing, Career (min. 750 att.)		
4.37 Alfred Morris (1,078-4,713)	2012-15	
4.19 Stephen Davis (1,383-5,790)		
4.18 Cliff Battles (839-3,511)		

Highest Average Gain, Rushing, Season (min. 100 att.)

	eann, naonning, eoaoon (
6.79 Ro	bert Griffin III (120-815)	
	ank Atkins (147-797)	
	n Bosseler (119-644)	

Highest Average Gain, Rushing, Game (min. 10 att.)

RUSHING - TOUCHDOWNS

Most Seasons Leading League, Touchdowns, Rushing

1999
1996
1986
1951
1937

Most Seasons Leading Team, Touchdowns, Rushing

7 John Riggins	1978-79, 81-85
5 Clinton Portis	
4 Stephen Davis	
4Larry Brown	

Most Consecutive Seasons Leading Team, Touchdowns, Rushing

5 Clinton Portis	2004-08
5 John Riggins	
4 Stephen Davis	
4 Larry Brown	

Most Touchdowns, Rushing, Career

79John Riggins	
46 Clinton Portis	
45 Stephen Davis	
37 Terry Allen	

Most Touchdowns, Rushing, Season

24 John Riggins	
21 Terry Allen	
18 George Rogers	1986

Most Touchdowns, Rushing, Rookie, Season

13 Alfred Morris	
8 Skip Hicks	
7 Don Bosseler	

Most Touchdowns, Rushing, Game

3 Darrel Young vs. Chargers	11/03/13
3 Roy Helu, Jr. vs. Bears	10/20/13

3 Alfred Morris vs. Cowboys	12/30/12
3 Clinton Portis vs. 49ers	10/23/05
3 Stephen Davis vs. Rams	
3 Stephen Davis vs. Jets	09/26/99
3 Stephen Davis vs. Giants	09/19/99
3 Skip Hicks vs. Eagles	
3 Terry Allen vs. Colts	10/27/96
3 Terry Allen vs. Giants	10/20/96
3 Gerald Riggs vs. Bengals	09/22/91
3 Earnest Byner vs. Dolphins	12/02/90
3 John Riggins vs. Lions	10/13/85
3 Otis Wonsley vs. Lions	
3 John Riggins vs. Rams	
3 Reggie Evans vs. Lions	
3 John Riggins vs. Cardinals	
3 Ray McDonald vs. Saints	
3 Dick James vs. Cowboys	
3 Don Bosseler vs. Eagles	
3 Andy Farkas vs. Bears	
3 Andy Farkas vs. Dodgers	
3 Andy Farkas vs. Rams	
3 Cliff Battles vs. Giants	10/17/37

Most Consecutive Games Rushing for Touchdowns

13 George Rogers	1985-86
13 John Riggins	1982-83
10 Terry Allen	1995-96

PASSING - PASSER RATING

Most Seasons Leading League, Passer Rating

6* Samn	ny Baugh	1937, 40, 4	3, 45, 47, 49
2 Sonn	/ Jurgensen		

Most Seasons Leading Team, Passer Rating

14 Sammy Baugh	
8 Joe Theismann	
8 Sonny Jurgensen	

Most Consecutive Seasons Leading Team, Passer Rating

8 Joe Theismann	1978-85
7 Sonny Jurgensen	1964-70
7 Sammy Baugh	
7 Sammy Baugh	1937-43

Highest Passer Rating, Career (min. 1500 att.)

85.0 Sonny Jurgensen	
82.3 Jason Campbell	
80.2 Mark Rypien	
77.4 Joe Theismann	

Highest Passer Rating, Season (min. 150 att.)

I

Highest Passer Rating, Rookie, Season (min. 150 att.)

102.4* Robert Griffin III	
76.5 Jason Campbell	
71.8 Patrick Ramsey	

PASSING - ATTEMPTS

Most Seasons Leading League, Attempts, Passing

4	Sammy Baugh	
9	Conny Jurgonoon	1000 07 00

Most Consecutive Seasons Leading League, Attempts, Passing

2 Sonny Jurgensen	1966-67
2 Sammy Baugh	1947-48

Most Passes Attempted, Career

3,602 Joe Theismann	1974-85
3,155 Sonny Jurgensen	1964-74
2,995 Sammy Baugh	1937-52

Most Passes Attempted, Season

543 Kirk Cousins	2015
541 Jay Schroeder	1986
519 Brad Johnson	

Most Passes Attempted, Rookie, Season

393 Robert Griffin III	
375 Norm Snead	
265 Heath Shuler	

Most Passes Attempted, Game

58 Jay Schroeder vs. 49ers	
54 Jason Campbell vs. Cowboys	
54 Trent Green vs. Cardinals	
54 Mark Rypien vs. Cowboys	

PASSING - COMPLETIONS

Most Seasons Leading League, Completions 7......Sammy Baugh......1940, 42-43, 45, 47-49

Most Consecutive Sea	sons Leading Lea	ague, Completions
2 Sonny J	urgensen	
2 Sammy	Baugh	

Most Seasons Leading Team, Completions

13 Sammy Baugh	
8 Joe Theismann	
7 Billy Kilmer	
7 Sonny Jurgensen	

Most Consecutive Seasons Leading Team, Completions

8 Joe Theismann	
7 Billy Kilmer	
7 Sonny Jurgensen	1964-70
7 Sammy Baugh	

Most Passes Completed, Career

2,044 Joe Theismann	.1974-85
1,831 Sonny Jurgensen	.1964-74
1,693 Sammy Baugh	.1937-52

Most Passes Completed, Season

379 Kirk Cousins	
327 Jason Campbell	
316 Brad Johnson	

Most Passes Completed, Rookie, Season

258 Robert Griffin III	2012
172 Norm Snead	1961
120 Heath Shuler	1994

Most Passes Completed, Game

33 Kirk Cousins vs. Buccaneers	10/25/15
33 Jason Campbell vs. Cowboys	11/18/07
32 4 Players (Last: Robert Griffin III vs. Lio	

Most Consecutive Passes Completed

PASSING - COMPLETION PCT.

Most Seasons Leading League 7...... Sammy Baugh...... 1940, 42-43, 45, 47-49

Most Consecutive Seasons Leading League 3 Sammy Baugh 1947-49
Highest Completion Percentage, Career (min. 1,500 att.) 61.2 Jason Campbell
58.2 Sonny Jurgensen
Highest Completion Percentage, Season (min. 150 att.) 70.33 Sammy Baugh (128-182)
69.80 Kirk Cousins (379-543)
Highest Completion Percentage, Rookie, Season 65.7 Robert Griffin III
53.1 Jason Campbell
Highest Completion Percentage, Game (min. 20 att.) 88.9 Mark Brunell vs. Texans (24-27)09/24/06
PASSING - YARDS GAINED
Most Seasons Leading League, Yards Gained, Passing 4
3 Sonny Jurgensen
Most Consecutive Seasons Leading League, Yards Gained, Passing
2 Sonny Jurgensen 1966-67 2 Sammy Baugh 1947-48
Most Seasons Leading Team, Yards Gained, Passing 13 Sammy Baugh1937-38, 40-43, 45-51
8 Joe Theismann
7 Billy Kilmer
Most Yards Gained, Passing, Career 25,206 Joe Theismann
22,585 Sonny Jurgensen
21,886 Sammy Baugh1937-52
Most Seasons, 3,000 or More Yards Passing 3
3 Joe Theismann
Most Yards Gained, Passing, Season 4,166 Kirk Cousins
4,109 Jay Schroeder
4,005 Brad Johnson1999
Most Yards Gained, Passing, Rookie, Season 3,200 Robert Griffin III
2,337 Norm Snead
1,658 Heath Shuler
Most Yards Gained, Passing, Game 471 Brad Johnson vs. 49ers12/26/99
446 Sammy Baugh vs. Yanks
Most Games, 400 or More Passing Yards, Career
2 Mark Rypien
Most Games, 400 or More Passing Yards, Season 1 Multiple times (Last: Kirk Cousins, 2014)

Most Games, 300 or More Yards Passing, Career

16	Sonny Jurgensen	.1964-74
	Kirk Cousins	
14	Joe Theismann	.1974-85

Most Games, 300 or More Yards Passing, Season

7 Kirk Cousins	
5 Mark Rypien	
5 Jay Schroeder	
5 Sonny Jurgensen	1967
· =	

Most Consecutive Games, 300 or More Yards Passing, Sea

3 Kirk Cousins	2015
3 Robert Griffin III	2013

Longest Pass Completion (all TDs)

99*...... Sonny Jurgensen (to Allen) vs. Bears....09/15/68 99*...... George Izo (to Mitchell) vs. Browns.....09/15/63 99*..... Frank Filchock (to Farkas) vs. Steelers... 10/15/39

PASSING - AVERAGE GAIN

Most Seasons Leading League, Average	Gain, Passing
3 Sammy Baugh	

Highest Average Gain, Career (1,500 att.)	
7.31 Sammy Baugh	1937-52
7.22 Mark Rypien	
7.16 Sonny Jurgensen	1964-74

Highest Average Gain, Season (150 att.)

_	9.17 Sammy Baugh	
	9.03 Eddie LeBaron	
	8.47 Mark Rypien	
High	est Average Gain, Rooki	e, Season

	ot Avoi a	90 0uiii, itookio, oodooli	
8	3.14	Robert Griffin III	2012
7	7.22	Al Dorow	1954

Highest Average Gain, Game (20 att.)

18.58*...... Sammy Baugh vs. Yanks (24 att-446 yds)... 10/31/48

PASSING - TOUCHDOWNS

Most Seasons Leading League, Touchdowns, Passing
2 Sammy Baugh
2 Frank Filchock
Most Seasons Leading Team
13 Sammy Baugh1937-38, 40-43, 45-51
8 Joe Theismann
8 Sonny Jurgensen
Most Consecutive Seasons Leading Team
8 Joe Theismann
7 Sonny Jurgensen
7 Sammy Baugh 1945-51
Meet Teuchdown Desses, Corner
Most Touchdown Passes, Career 187
179
160 Joe Theismann
Most Touchdown Passes, Season
31 Sonny Jurgensen
29 Kirk Cousins 2015
29 Joe Theismann
28 Mark Rypien

28...... Sonny Jurgensen...... 1966

Most Touchdown Passes, Rookie, Season
20 Robert Griffin III
14 Eddie LeBaron 1952
11 Norm Snead 1961
Most Touchdown Passes, Game
6 Mark Rypien vs. Falcons
6 Sammy Baugh vs. Carumais
0 3dilliny Edugit VS. Ebuger S 10/ 31/43
Most Games, Four or More Touchdown Passes, Career
9
5 Mark Rypien
Most Games, Four or More Touchdown Passes, Season
3 Kirk Cousins 2015
3 Sonny Jurgensen
Mark Development in Development
Most Consecutive Games, Touchdown Passes
23
15
PASSING - HAD INTERCEPTED
Most Consecutive Passes Attempted, No Interceptions
271 Jason Campbell
162 Joe Theismann
146 Brad Johnson1999
Meet Desses Hed Intercented Covery
Most Passes Had Intercepted, Career 203
138 Joe Theismann
116
Most Passes Had Intercepted, Season
Most Passes Had Intercepted, Season 27 Norm Snead
27
27
27
27
27
27Norm Snead
27Norm Snead
27Norm Snead
27 Norm Snead 1963 23 Sammy Baugh 1948 22 Jay Schroeder 1986 22 Norm Snead 1962 22 Norm Snead 1961 Most Passes Had Intercepted, Game 6 Jay Schroeder vs. Giants 12/07/86 6 Sammy Baugh vs. Giants 11/11/51 Most Attempts, No Interceptions, Game
27Norm Snead196323Sammy Baugh194822Jay Schroeder198622Norm Snead196222Norm Snead1961Most Passes Had Intercepted, Game6Jay Schroeder vs. Giants12/07/86Sammy Baugh vs. Giants11/11/51
27 Norm Snead 1963 23 Sammy Baugh 1948 22 Jay Schroeder 1986 22 Norm Snead 1962 22 Norm Snead 1961 Most Passes Had Intercepted, Game 6 12/07/86 6 Jay Schroeder vs. Giants 11/11/51 Most Attempts, No Interceptions, Game 50 09/05/88
27 Norm Snead 1963 23 Sammy Baugh 1948 22 Jay Schroeder 1986 22 Norm Snead 1962 22 Norm Snead 1961 Most Passes Had Intercepted, Game 6 12/07/86 6 Jay Schroeder vs. Giants 12/07/86 6 Sammy Baugh vs. Giants 11/11/51 Most Attempts, No Interceptions, Game 50 09/05/88 Most Seasons Leading League, Lowest Percentage, 109/05/88
27 Norm Snead 1963 23 Sammy Baugh 1948 22 Jay Schroeder 1986 22 Norm Snead 1962 22 Norm Snead 1961 Most Passes Had Intercepted, Game 6 12/07/86 6 Jay Schroeder vs. Giants 12/07/86 6 Sammy Baugh vs. Giants 11/11/51 Most Attempts, No Interceptions, Game 50 09/05/88 Most Seasons Leading League, Lowest Percentage, Passes Had Intercepted
27 Norm Snead 1963 23 Sammy Baugh 1948 22 Jay Schroeder 1986 22 Norm Snead 1962 22 Norm Snead 1961 Most Passes Had Intercepted, Game 6 12/07/86 6 Jay Schroeder vs. Giants 12/07/86 6 Sammy Baugh vs. Giants 11/11/51 Most Attempts, No Interceptions, Game 50 09/05/88 Most Seasons Leading League, Lowest Percentage, 109/05/88
 27Norm Snead
27 Norm Snead 1963 23 Sammy Baugh 1948 22 Jay Schroeder 1986 22 Norm Snead 1962 22 Norm Snead 1961 Most Passes Had Intercepted, Game 1961 6 Jay Schroeder vs. Giants 12/07/86 6 Sammy Baugh vs. Giants 11/11/51 Most Attempts, No Interceptions, Game 09/05/88 Most Seasons Leading League, Lowest Percentage, Passes Had Intercepted 5* Sammy Baugh 1940, 42, 44-45, 47 Lowest Percentage, Passes Had Intercepted, Career [min. 1,000 att.] 2.2 Robert Griffin III 2012-14 2.3 Jason Campbell 2005-09 3.4 Mark Rypien 1987-93
 27Norm Snead
27 Norm Snead 1963 23 Sammy Baugh 1948 22 Jay Schroeder 1986 22 Norm Snead 1962 22 Norm Snead 1961 Most Passes Had Intercepted, Game 6 1961 Most Passes Had Intercepted, Game 6 12/07/86 6 Jay Schroeder vs. Giants 12/07/86 6 Sammy Baugh vs. Giants 11/11/51 Most Attempts, No Interceptions, Game 50 09/05/88 Most Seasons Leading League, Lowest Percentage, Passes Had Intercepted 5* 5* Sammy Baugh 1940, 42, 44-45, 47 Lowest Percentage, Passes Had Intercepted, Career 2012-14 2.3 Jason Campbell 2005-09 3.4 Mark Rypien 1987-93 Lowest Percentage, Passes Had Intercepted, Season 2005-09 3.4 Mark Rypien 2005-09 3.4 Mark Rypien 20205-09 3.4 Mark Rypien 2008 1.27 Robert Griffin III (5-393) 2012 1.54 Mark Brunell (4-250) 2008
 27Norm Snead
 27Norm Snead
 27Norm Snead

PASSING - TIMES SACKED

FAJJINO - MMLJ JAUKLU
Most Times Sacked, Career 340 Joe Theismann
Most Times Sacked, Season49
Most Times Sacked, Game 10 John Beck at Bills
PASS RECEPTIONS
Most Seasons Leading League, Receptions 2 Charley Taylor
Most Seasons Leading Team, Receptions 8 1966-69, 72-75 6 Santana Moss 6 2005-10 6 Art Monk 1980, 82, 84-85, 89,91 6 1949-54
Most Consecutive Seasons Leading Team, Receptions62005-1061949-544Charley Taylor972-754Charley Taylor980-694Bobby Mitchell
Most Pass Receptions, Career 1980-93 888 Art Monk 1980-73 649 Charley Taylor 1964-77 581 Santana Moss 2005-14
Most Seasons, 50 or More Pass Receptions 9 1980-81, 84-86, 88-91 7 1980-81, 84-86, 88-91 7 1964, 66-67, 69, 73-75 6 Santana Moss 8 1962-67
Most Pass Receptions, Season 113 Pierre Garçon
Most Pass Receptions, Rookie, Season 59
Most Pass Receptions, Game 14Roy Helu, Jr. vs. 49ers (105 yds)11/06/11 13Art Monk vs. Lions (168 yds)11/04/90 13Kelvin Bryant vs. Giants (130 yds)12/07/86 13Art Monk vs. Bengals (230 yds)12/15/85
Most Consecutive Games, Pass Receptions 164 Art Monk

RECEIVING - YARDS GAINED

Most Seasons Leadi	ing League, Yards	Gained, Receiving
2 Bobby	/ Mitchell	

Most Consecutive Seasons Leading League, Yards Gained, Receiving Most Seasons Leading Team, Yards Gained, Receiving 8.....1966-69, 72-75 Most Consecutive Seasons Leading Team, Yards Gained, Receiving 6......Hugh Taylor......1949-54 4 Gary Clark...... 1989-92 4..... Bobby Mitchell 1962-65 Most Yards Gained, Pass Receiving, Career 12,026.... Art Monk......1980-93 Most Seasons, 1,000 or More Yards, Pass Receiving 5 Art Monk 1984-86, 89, 91 5 Gary Clark...... 1986-87, 89-91 3 Henry Ellard 1994-96 Most Yards Gained, Pass Receiving, Season 1,483 Santana Moss2005 1,397...... Henry Ellard......1994 Most Yards Gained, Pass Receiving, Rookie, Season 926 Gary Clark...... 1985 Most Yards Gained, Pass Receiving, Game 255 Anthony Allen vs. Cardinals (7 rec) 10/04/87 230 Art Monk vs. Bengals (13) 12/15/85 Most Games, 100 or More Yards Pass Receiving, Career Most Games, 100 or More Yards Pass Receiving, Season 7..... Bobby Mitchell 1962 6 DeSean Jackson 2014 6 Bobby Mitchell 1963 Most Consecutive Games, 100 or More Yards Pass Receiving 3 Art Monk (weeks 9-11) 1985 3 Art Monk (weeks 13-15) 1985 Longest Pass Reception (all TDs) 99*..... Gerry Allen (from Jurgensen) vs. Bears..... 09/15/68 99*Bobby Mitchell (from Izo) vs. Browns ... 09/15/63 99*..... Andy Farkas (from Filchock) vs. Steelers....10/15/39

RECEIVING - AVERAGE GAIN

Highest Average Gain, Career (min. 200 rec.)	
9.24 Hugh Taylor	1947-54
18.19 Henry Ellard	
16.52 Bobby Mitchell	1962-68
Highest Average Gain, Season (min. 24 rec.)	
23.44 Hugh Taylor	
21.56 Charlie Brown	
21.36 Hugh Taylor	
Highest Average Gain, Game (min. 3 rec.)	
50.75 Gary Clark vs. Falcons (4/208)	

RECEIVING - TOUCHDOWNS

Most Seasons Leading Team

7 Gary Clark	1985-87 89-92
7 Hugh Taylor	,
5 Santana Moss	
5 Charley Taylor	1969, /1-/4

49.33 Charley Taylor vs. Rams (3/148) 10/22/67

48.33 Andy Farkas vs. Cardinals (3/145) 11/19/39

Most Consecutive Seasons Leading Team

6 Hugh Taylor	1949-54
4 Gary Clark	
4 Charley Taylor	
4 Bobby Mitchell	

Most Touchdowns, Career

ot reachactino, caroor	
79 Charley Taylor	
65 Art Monk	
60 Jerry Smith	

Most Touchdowns, Season

12 Ricky Sanders	
12 Jerry Smith	
12 Charley Taylor	
12Hugh Taylor	

Most Touchdowns, Rookie, Season

8Charlie Brown	
6 Chris Cooley	
6 Hugh Taylor	

Most Touchdowns, Game

st iouciluowiis, oallie	
3 Santana Moss vs. Jaguars	10/01/06
3 Santana Moss vs. Giants	12/24/05
3 Chris Cooley vs. Cowboys	12/18/05
3 Albert Connell vs. Jaguars	10/22/00
3 Michael Westbrook vs. Cardinals	11/22/98
3 Gary Clark vs. Falcons	
3 Anthony Allen vs. Cardinals	10/04/87
3 Art Monk vs. Colts	10/07/84
3 Alvin Garrett vs. Lions	01/08/83
3 Jean Fugett vs. 49ers	
3 Larry Brown vs. Eagles	12/16/73
3 Jerry Smith vs. Cowboys	11/16/69
3 Pat Richter vs. Bears	09/15/68
3 Jerry Smith vs. Rams	10/22/67
3 Hugh Taylor vs. Cardinals	12/12/54
3 Hugh Taylor vs. Giants	12/07/52
3 Hugh Taylor vs. Cardinals	10/22/50
3 Hugh Taylor vs. Colts	09/17/50
3 Hal Crisler vs. Bulldogs	
3 Hugh Taylor vs. Eagles	09/28/47

Most Consecutive Games, Receiving Touchdown

6	Santana Moss	2007-08 (includes playoffs)	
6	Bobby Mitchell		
5	Charlie Brown		

YARDS FROM SCRIMMAGE

Most Scrimmage Yards, Career	
12,358 Art Monk	
10,628 Charley Taylor	
8,796 Gary Clark	

Most Scrimmage Yards, Season

1.732 Clinton Portis	
1,705 Clinton Portis	2008
1,690 Alfred Morris	

Most Scrimmage Yards, Rookie, Season

1,690 Alfred Morris	
1,569 Charley Taylor	
1,402 Mike Thomas	

Most Scrimmage Yards, Game

255 Larry Brown vs. Eagles...... 12/16/73

INTERCEPTIONS BY

Most Seasons Leading League, Interceptions By

1 Barry Wilburn	
1 Mark Murphy	
1 Paul Krause	
1 Dan Sandifer	
1 Sammy Baugh	

Most Seasons Leading Team, Interceptions By

4 Sammy Baugh	1941-43
3 Multiple players. (Last: DeAngelo H	all, 2009-11)

Most Consecutive Seasons Leading Team, Interceptions By

3	DeAngelo Hall	2009-11
3	Fred Smoot	.2001-03
3	Norb Hecker	. 1955-57
3	Sammy Baugh	1941-43

Most Seasons Leading Team

4 DeAngelo Hall	
3 Fred Smoot	2001-03
3 Darrell Green	1986, 91, 98
3 Tom Carter	
3 Vernon Dean	
3 Ken Houston	
3 Brig Owens	
3 Paul Krause	
3 Norb Hecker	1955-57
3 Sammy Baugh	1942-43, 45

Most Interceptions By, Career

54 Darrell Green	
36 Brig Owens	
31 Sammy Baugh	

Most Interceptions By, Season

13 Dan Sandifer	
12 Paul Krause	
11 Sammy Baugh	

Most Interceptions By, Rookie, Season

13 Dan Sandifer	
12 Paul Krause	
7 Brig Owens	
7 Jim Kerr	

Most Interceptions By, Game

4* DeAngelo Hall vs. Bears	
4* Dan Sandifer vs. Yanks	10/31/48
4* Sammy Baugh vs. Lions	11/14/43

Most Consecutive Games, Passes Intercepted By

7 Paul Krause	
6 Barry Wilburn	
6 Lemar Parrish	

INTERCEPTIONS - RETURN YARDS GAINED

Most Yards Gained, Career 686....... Brig Owens.....

eee mining errorien mining errorien e	
631 Darrell Green	
491 Sammy Baugh	

1966-72

Most Yards Gained, Season

258 Dan Sandifer	
168 George Cheverko	
165 Brig Owens	

Most Yards Gained, Rookie, Season

258 Dan Sandifer	
165 Brig Owens	
140 Paul Krause	

Most Yards Gained, Game

110 Jim Steffen vs. Cowboys	09/29/63
103 Brad Edwards vs. Cardinals	11/29/92
100 Barry Wilburn vs. Vikings	12/26/87

Longest Return (All TDs)

100 Barry Wilburn vs. Vikings	
93 Dick Poillon vs. Eagles	11/21/48
92 DeAngelo Hall vs. Bears	
92 Andre Collins vs. Buccaneers	12/04/94

INTERCEPTIONS - RETURN TOUCHDOWNS

Most Touchdowns, Career 1983-2002 6 Darrell Green 1983-2002 3 DeAngelo Hall 2008-15 3 Monte Coleman 1974-94 3 Andre Collins 1990-94 3 Brig Owens 1966-77 3 Mike Bass 1969-75

Most Touchdowns, Season					
2 DeAngelo Hall					
2 Andre Collins					
2 Vernon Dean					
2 Dale Hackbart					
2 Dan Sandifer					
2 Pug Rentner					

_

Most Touchdowns, Game

2^ Ua	n Sandifer	VS.	Yanks	10/31/48

PUNTING

Most Punts, Career	
896 Mike Bragg	
388 Matt Turk	1995-99
338 Pat Richter	
338 Sammy Baugh	1937-52

Most Punts, Season 103....... Tom Tupa2004

93 Matt Turk	
Most Punts, Rookie, Season	
76 Mike Bragg	
74 Matt Turk	1995
54 Doug Elmore	1962
Most Punts, Game	
14 Sammy Baugh vs. Eagles	11/05/39
Longest Punt	
85 Sammy Baugh vs. Eagles	12/01/40
81 Sammy Baugh vs. Lions	
77 Tress Ŵay vs. Giants	09/25/14

, ,	-,,
77 Steve Cox vs. Bills 1	11/01/87

PUNTING - AVERAGE YARDAGE

Highest Average, Punting, Career (min. 250 punts)	
45.10 Sammy Baugh	
43.77 Matt Turk	
41.96 Pat Richter	

Highest Average, Punting, Season (min. 30 punts)	
51.40* Sammy Baugh	
48.73 Sammy Baugh	
48.24 Sammy Baugh	

Highest Average, Punting, Rookie, Season

43.26 Mike Bragg	
42.43 Matt Turk	1995
42.16 Eddie LeBaron	1952

Highest Average, Punting, Game (min. 4 punts) 59.40 Sammy Baugh vs. Lions (5-297).......10/27/40

PUNTING - NET YARDAGE

Since 1976

Highest Net Average, Punting, Career (min. 250 att.) 38.3 Matt Turk
Highest Net Average, Punting, Season
40.0 Tress Way
39.8 Tress Way 2015
39.2 Matt Turk 1997
Hinhest Net Punting Average Rookie Season

JJ.J JCH Haycs
Highest Net Average, Punting, Game (min. 4 att.)
55.5 Tress Way vs. Giants

bolo may vo. blanco manual	
53.0 Tress Way at Panthers	11/22/15
49.8 Matt Turk vs. Broncos	09/27/98

PUNTING - HAD BLOCKED

Most Punts Had Blocked, Career	
8 Mike Bragg	1968-79
7 Sammy Baugh	1937-52
4 Kelly Goodburn	1990-93

Most Punts Had Blocked, Season

3 Kelly Goodburn 19	391
3 Sammy Baugh 19	43

PUNTING - INSIDE 20

Since 1976

Most Punts Inside the 20, Career

134 Matt Turk	1995-99
79Mike Bragg (stat not tracked until 1976)	1968-79
76 Sav Rocca	2011-13

Most Punts Inside the 20, Season

33 Matt Turk	
32 Matt Turk	1997
30 Tom Tupa	2004

Most Punts Inside the 20, Game

5 Multiple times (Last: Hunter Smith, 10/10/10)

PUNT RETURNS

Most Seasons Leading League, Punt Returns

Most Seasons Leading League, Punt Returns 1
1Larry Jones
, 1 Steve Bagarus
1 Andy Farkas 1943
Most Seasons Leading Team (all consecutive)
9 Brian Mitchell
Most Punt Returns, Career
317 Brian Mitchell
212 Mike Nelms
129 Antwaan Randle El
Most Punt Returns, Season
57 Eddie Brown
53 Larry Jones
49 Mike Nelms
Most Punt Returns, Rookie, Season
48 Mike Nelms
42 Tony Green 1978
38 Brandon Banks

Most Punt Returns, Game

loot i unt noturno, oumo	
11* Eddie Brown vs. Buccaneers	10/09/77
10 Mike Nelms vs. Saints	12/26/82
9 Mike Nelms vs. Cardinals	12/21/80

PUNT RETURNS - FAIR CATCHES

Most Fair Catches, Career

151 Bria	n Mitchell	1990-99

Most Fair Catches, Season

	eutonoo, eouoon	
25	Andre Roberts	
24	Brian Mitchell	
23	Brian Mitchell	

Most Fair Catches, Game

5 Andre Roberts at Cardinals	10/12/14
5 Antwaan Randle El vs. Steelers	11/03/08
5 Brian Mitchell vs. Cardinals	09/14/97

PUNT RETURNS - YARDS GAINED

Most Seasons Leading League, Yards Gaine	d, Punt Returns
1 Eddie Brown	
1Bert Zagers	
1 Andy Farkas	

Most Seasons Leading Team, Yards Gained, Punt	
9 Brian Mitchell	
5 Mike Nelms	
5 Rickie Harris	
5 Dick James	1959-63
Most Yards Gained, Punt Returns, Career	
3,476 Brian Mitchell	
1,948 Mike Nelms	
1,150 Eddie Brown	1975-77
Most Yards Gained, Punt Returns, Season	
646 Eddie Brown	
600 Brian Mitchell	
506 Brian Mitchell	
Most Yards Gained, Punt Returns, Rookie, Seasor	
487 Mike Nelms	
443 Tony Green	
431 Brandon Banks	2010
Most Yards Gained, Punt Returns, Game	<i></i>
146 Rickie Harris vs. Steelers	
142 Ted Wilson vs. Giants	
118 Derrick Shepard vs. Cardinals	10/04/87
Longest Punt Return (All TDs)	
96 Bill Dudley vs. Steelers	
90 Jacquez Green vs. Eagles	
89 Eric Metcalf vs. Giants	10/28/01
PUNT RETURNS - AVERAGE YARI	JAGE
Highest Average, Career (min. 40 returns)	
	1000 40
13.20 Dick Todd	
12.81 Johnny Williams	1952-53
	1952-53
12.81 Johnny Williams 12.11 Andy Farkas	1952-53
12.81 Johnny Williams 12.11 Andy Farkas Highest Average, Season (min. 20 returns)	1952-53 1938-44
12.81 Johnny Williams 12.11 Andy Farkas Highest Average, Season (min. 20 returns) 15.25 Johnny Williams	1952-53 1938-44 1952
12.81 Johnny Williams 12.11 Andy Farkas Highest Average, Season (min. 20 returns) 15.25 Johnny Williams 14.12 Brian Mitchell	1952-53 1938-44 1952 1994
12.81 Johnny Williams 12.11 Andy Farkas Highest Average, Season (min. 20 returns) 15.25 Johnny Williams	1952-53 1938-44 1952 1994
12.81 Johnny Williams 12.11 Andy Farkas Highest Average, Season (min. 20 returns) 15.25 Johnny Williams 14.12 Brian Mitchell 13.46 Eddie Brown	1952-53 1938-44 1952 1994
12.81 Johnny Williams 12.11 Andy Farkas Highest Average, Season (min. 20 returns) 15.25 Johnny Williams 14.12 Brian Mitchell 13.46 Eddie Brown Highest Average, Rookie, Season	1952-53 1938-44
12.81 Johnny Williams 12.11 Andy Farkas Highest Average, Season (min. 20 returns) 15.25 Johnny Williams 14.12 Brian Mitchell 13.46 Eddie Brown Highest Average, Rookie, Season 15.25 Johnny Williams	1952-53 1938-44
 12.81 Johnny Williams	1952-53
12.81 Johnny Williams 12.11 Andy Farkas Highest Average, Season (min. 20 returns) 15.25 Johnny Williams 14.12 Brian Mitchell 13.46 Eddie Brown Highest Average, Rookie, Season 15.25 Johnny Williams	1952-53
 12.81 Johnny Williams	1952-53
12.81 Johnny Williams 12.11 Andy Farkas Highest Average, Season (min. 20 returns) 15.25 Johnny Williams 14.12 Brian Mitchell 13.46 Eddie Brown Highest Average, Rookie, Season 15.25 Johnny Williams 12.16 Rickie Harris 11.95 Steve Bagarus Highest Average, Game	1952-53 1938-44 1952
 12.81 Johnny Williams	1952-53 1938-44
 12.81 Johnny Williams	1952-53 1938-44
 12.81 Johnny Williams	1952-53 1938-44
 12.81 Johnny Williams	1952-53 1938-44 1938-44
 12.81 Johnny Williams	1952-53 1938-44 1938-44
 12.81 Johnny Williams	
 12.81 Johnny Williams	1952-53
 12.81 Johnny Williams	
 12.81 Johnny Williams	
 12.81 Johnny Williams	
12.81Johnny Williams 12.11Andy Farkas Highest Average, Season (min. 20 returns) 15.25Johnny Williams 14.12Brian Mitchell 13.46Eddie Brown Highest Average, Rookie, Season 15.25Johnny Williams 12.16Rickie Harris 11.95Steve Bagarus Highest Average, Game 39.3Derrick Shepard vs. Cardinals 34.0Pervis Atkins vs. Eagles 33.3Brian Mitchell vs. Giants PUNT RETURNS - TOUCHDOWN Most Touchdowns, Punt Returns, Career 7Brian Mitchell 3Dick Touchdowns, Punt Returns, Season 2Brian Mitchell 2	

2 John Williams.	
1 Five players	(Last: Desmond Howard, 1992)

Most Touchdowns, Punt Returns, Game

1.....Multiple times.. (Last: Jamison Crowder at Ravens, 10/9/16)

	KICK RETURNS	
Most	t Seasons Leading League, Kick Returns	
	2 Eddie Saenz	
	2 Dan Sandifer	
	1Brandon Banks	
	1 Larry Jones	19/5
Most	t Consecutive Seasons Leading League, Kicl 2 Dan Sandifer	c Returns 1948-49
Most	t Seasons Leading Team	
141031	9Brian Mitchell	1991-99
	5 Mike Nelms	
	5 Dick James	
Most	t Kickoff Returns, Career	
141031	421 Brian Mitchell	1990-99
	222 Rock Cartwright	
	175 Mike Nelms	
Most	t Kickoff Returns, Season	
MUS	64 Rock Cartwright	2006
	59 Brian Mitchell	
	58 Brian Mitchell	
Maci	t Kickoff Returns, Rookie, Season	
141021	46 Brandon Banks	2010
	38 Mike Nelms	
	34 Tony Green	
Mos	t Kickoff Returns, Game 8 Terry Metcalf vs. Cardinals	09/20/81
Most	8 Terry Metcalf vs. Cardinals	09/20/81
Mos		
	8 Terry Metcalf vs. Cardinals	
	8 Terry Metcalf vs. Cardinals KICK RETURNS - YARDS GAIN t Yards Gained, Kickoff Returns, Career	ED
	8 Terry Metcalf vs. Cardinals	ED 1990-99
	8 Terry Metcalf vs. Cardinals KICK RETURNS - YARDS GAIN t Yards Gained, Kickoff Returns, Career 9,586 Brian Mitchell	ED 1990-99 2002-09
Most	8 Terry Metcalf vs. Cardinals KICK RETURNS - YARDS GAIN t Yards Gained, Kickoff Returns, Career 9,586 Brian Mitchell 5,332 Rock Cartwright 4,128 Mike Nelms	ED 1990-99 2002-09
Most	8 Terry Metcalf vs. Cardinals KICK RETURNS - YARDS GAIN t Yards Gained, Kickoff Returns, Career 9,586 Brian Mitchell 5,332 Rock Cartwright	ED 1990-99 2002-09 1980-84
Most	8 Terry Metcalf vs. Cardinals KICK RETURNS - YARDS GAIN t Yards Gained, Kickoff Returns, Career 9,586 Brian Mitchell 5,332 Rock Cartwright 4,128 Mike Nelms t Yards Gained, Kickoff Returns, Season 1,541 Rock Cartwright 1,478 Brian Mitchell	ED 1990-99 2002-09 1980-84
Most	8 Terry Metcalf vs. Cardinals KICK RETURNS - YARDS GAIN t Yards Gained, Kickoff Returns, Career 9,586 Brian Mitchell 5,332 Rock Cartwright 4,128 Mike Nelms t Yards Gained, Kickoff Returns, Season 1,541 Rock Cartwright	ED 1990-99 2002-09 1980-84
Most	8 Terry Metcalf vs. Cardinals KICK RETURNS - YARDS GAIN t Yards Gained, Kickoff Returns, Career 9,586 Brian Mitchell 5,332 Rock Cartwright 4,128 Mike Nelms t Yards Gained, Kickoff Returns, Season 1,541 Rock Cartwright 1,478 Brian Mitchell 1,408 Brian Mitchell	ED 1990-99 2002-09 1980-84 1980-84
Most	8 Terry Metcalf vs. Cardinals KICK RETURNS - YARDS GAIN t Yards Gained, Kickoff Returns, Career 9,586 Brian Mitchell 5,332 Rock Cartwright 4,128 Mike Nelms t Yards Gained, Kickoff Returns, Season 1,541 Rock Cartwright 1,478 Brian Mitchell 1,408 Brian Mitchell t Yards Gained, Kickoff Returns Rookie, Season	ED 1990-99 1980-84 1980-84
Most	8 Terry Metcalf vs. Cardinals KICK RETURNS - YARDS GAIN t Yards Gained, Kickoff Returns, Career 9,586 Brian Mitchell 5,332 Rock Cartwright 4,128 Mike Nelms t Yards Gained, Kickoff Returns, Season 1,541 Rock Cartwright 1,478 Brian Mitchell 1,408 Brian Mitchell 1,408 Brian Mitchell 1,155 Brandon Banks 870 Tony Green	ED
Most	8 Terry Metcalf vs. Cardinals KICK RETURNS - YARDS GAIN t Yards Gained, Kickoff Returns, Career 9,586 Brian Mitchell 5,332 Rock Cartwright 4,128 Mike Nelms t Yards Gained, Kickoff Returns, Season 1,541 Rock Cartwright 1,478 Brian Mitchell 1,408 Brian Mitchell t Yards Gained, Kickoff Returns Rookie, Seas 1,155 Brandon Banks	ED
Most Most	8 Terry Metcalf vs. Cardinals KICK RETURNS - YARDS GAIN t Yards Gained, Kickoff Returns, Career 9,586 Brian Mitchell 5,332 Rock Cartwright 4,128 Mike Nelms t Yards Gained, Kickoff Returns, Season 1,541 Rock Cartwright 1,478 Brian Mitchell 1,408 Brian Mitchell 1,408 Brian Mitchell 1,155 Brandon Banks 870 Tony Green	ED
Most Most	8 Terry Metcalf vs. Cardinals KICK RETURNS - YARDS GAIN t Yards Gained, Kickoff Returns, Career 9,586 Brian Mitchell 5,332 Rock Cartwright 4,128 Mike Nelms t Yards Gained, Kickoff Returns, Season 1,541 Rock Cartwright 1,478 Brian Mitchell 1,408 Brian Mitchell 1,408 Brian Mitchell 1,55 Brandon Banks 870 Tony Green 810 Mike Nelms 810 Mike Nelms 810 Mike Nelms 1,4785 Gained, Kickoff Returns, Game 225 Herb Mul-Key vs. Cardinals	ED 1990-99 2002-09 1980-84
Most Most	8 Terry Metcalf vs. Cardinals KICK RETURNS - YARDS GAIN t Yards Gained, Kickoff Returns, Career 9,586 Brian Mitchell 5,332 Rock Cartwright 4,128 Mike Nelms t Yards Gained, Kickoff Returns, Season 1,541 Rock Cartwright 1,478 Brian Mitchell 1,408 Brian Mitchell 1,408 Brian Mitchell 1,55 Brandon Banks 870 Tony Green 810 Mike Nelms 810 Mike Nelms 225 Herb Mul-Key vs. Cardinals 213 Brandon Banks vs. Lions	ED 1990-99 1980-84
Most Most	8 Terry Metcalf vs. Cardinals KICK RETURNS - YARDS GAIN t Yards Gained, Kickoff Returns, Career 9,586 Brian Mitchell 5,332 Rock Cartwright 4,128 Mike Nelms t Yards Gained, Kickoff Returns, Season 1,541 Rock Cartwright 1,478 Brian Mitchell 1,408 Brian Mitchell 1,408 Brian Mitchell 1,55 Brandon Banks 870 Tony Green 810 Mike Nelms 810 Mike Nelms 810 Mike Nelms 1,4785 Gained, Kickoff Returns, Game 225 Herb Mul-Key vs. Cardinals	ED 1990-99 1980-84
Most Most	8 Terry Metcalf vs. Cardinals KICK RETURNS - YARDS GAIN t Yards Gained, Kickoff Returns, Career 9,586 Brian Mitchell	ED 1990-99 1980-84
Most Most	8 Terry Metcalf vs. Cardinals KICK RETURNS - YARDS GAIN t Yards Gained, Kickoff Returns, Career 9,586 Brian Mitchell	ED 1990-99 2002-09 1980-84 1980-84
Most Most	8	ED 1990-99 2002-09 1980-84 1980-84
Most Most	8 Terry Metcalf vs. Cardinals KICK RETURNS - YARDS GAIN XICK RETURNS - YARDS GAIN X Yards Gained, Kickoff Returns, Career 9,586 Brian Mitchell 5,332 Rock Cartwright 4,128 Mike Nelms X Yards Gained, Kickoff Returns, Season 1,541 Rock Cartwright 1,478 Brian Mitchell 1,408 Brian Mitchell 1,55 Brandon Banks 870 Tony Green 810 Mike Nelms 810 Mike Nelms 213 Brandon Banks vs. Cardinals 213 Brian Mitchell vs. Chargers 189 Brian Mitchell vs. Chargers 189 Brian Mitchell vs. Chargers 192 Larry Jones vs. Eagles	ED 1990-99 2002-09 1980-84 1980-84

AGE YARDAGE

Most Seasons Leading League, Average Yardage, Kick Returns			
1 Mike Nelms			
1 Eddie Saenz			

Highest Average, Career (min. 40 returns)

28.50	Bobby M	itchell	 	1962-68

Highest Average, Season (min. 20 returns)

29.70 Mike Nelms	
29.38 Dick James	
29.22 Larry Jones	1974

Highest Average, Rookie, Season

29.22 Larry Jones	
25.96 Dale Atkeson	
25.59 Tony Green	1978

KICK RETURNS - TOUCHDOWNS

Most Touchdowns, Career

2	. Brian Mitchell	.1990-99
2	. Bobby Mitchell	. 1962-68
	. Eddie Saenz	
2	. Andy Farkas	.1938-44

Most Touchdowns, Season

2 Eddie Saenz 194	47
-------------------	----

Most Touchdowns, Rookie, Season

1..... Multiple times (Last: Brandon Banks, 2010)

Most Touchdowns, Game

1.......Many players (Last: Andre Roberts at CAR, 11/22/15)

COMBINED KICK/PUNT RETURNS

Most Combined Kick/Punt Returns, Career

738 Brian Mitchell	1990-99
386 Mike Nelms	1980-84
253 Dick James	1956-63

Most Combined Kick/Punt Returns, Season

103 Brian Mitchell	1998
100 Larry Jones	1975
91 Mike Nelms	1984
91 Eddie Brown	

Most Combined Kick/Punt Returns, Game

12Eddie Brown vs. Buccaneers (P-11/K-1) 10/09/77
12 Larry Jones vs. Cowboys (6/6) 12/13/75
11 Brandon Banks vs. Lions (5/6)10/31/10
11Larry Jones vs. Raiders (6/5) 11/23/75

COMBINED KICK RETURN YARDS

Most Yards Returned, Career

13,062 Brian Mitchell	1990-99
6,076 Mike Nelms	1980-84
4,743 Dick James	1956-63

Most Yards Returned, Season	
1,930 Brian Mitchell	
1,843 Brian Mitchell	
1,723 Brian Mitchell	

Most Yards Returned, Game

271 Brandon Banks vs. Lions	10/31/10
240 Brian Mitchell vs. Broncos	09/17/95
226 Brian Mitchell vs. Chargers	10/06/98

COMBINED KICK RETURN TOUCHDOWNS

Most Touchdowns, Career

9Brian Mitchell	
3 Rickie Harris	
3 Bert Zagers	1955-58
3 Dick Todd	
3 Andy Farkas	

Most Touchdowns, Season

2 Brian Mit	chell	1997
2 Brian Mit	chell	
2 Brian Mit	chell	1991
2 Mike Nelr	ms	
2 Tony Gree	en	1978
2 Bert Zage	ers	1957
2 Joe Scud	lero	1955
2 John Will	liams	1952
2 Eddie Sae	enz	1947

Most Touchdowns, Game

1..... Multiple times... (Last: Jamison Crowder at BAL, 10/09/16)

FUMBLES

Most Fumbles, Career	
47 Sammy Baugh	
42 Mark Rypien	
42 Joe Theismann	

Most Fumbles, Season

15Sammy Baugh	1947
14 Trent Green	
14 Mark Rypien	
13 Jason Campbell	2007

Most Fumbles, Game

5 Patrick Ramsey vs. Packers 10/20/02

FUMBLES RECOVERED

Most Fumbles Recovered, Career, Own and Opponents'		
21 Sammy Baugh	1937-52	
16 Brad Dusek		
15 Monte Coleman	1979-94	

Most Fumbles Recovered, Season, Own and Opponents'

8 Donovan McNabb	
7 Sammy Baugh	
6 Joe Theismann	

OWN FUMBLES RECOVERED

Most Own Fumbles Recovered, Career	
18 Sammy Baugh	1937-52
16 Charley Taylor	1964-77
14 Joe Theismann	

Most Own Fumbles Recovered, Season

8 Donovan McNabb	
7 Sammy Baugh	1947
6 Joe Theismann	

Most Own Fumbles Recovered, Game

2 Many players

OPPONENTS' FUMBLES RECOVERED

Most Opponents' Fumbles Recovered, Career

16 Brad Dusek	1974-81
16 Chris Hanburger	1965-78
14 Monte Coleman	1979-94
14 Chris Hanburger	1965-78
14 John Paluck	

Most Opponents' Fumbles Recovered, Season

5 Ken Houston	1973
5 Paul Krause	
5 Bob Toneff	

Most Opponents' Fumbles Recovered, Game

2	Bashaud Breeland	
2	LaVar Arrington	
	Shawn Barber	
2	Pat Eilers	
2	Danny Copeland	

YARDS RETURNING FUMBLES

Longest Fumble Return (all TDs)

78 Darrell Green vs. Colts	
76 John Paluck vs. Giants	
75 DeAngelo Hall vs. Eagles	

FUMBLE RETURN TOUCHDOWNS

Most Touchdowns, Career

3 DeÁngelo Hall	2008-15
3 Chris Hanburger	
3 Brad Dusek	

Most Touchdowns, Season

COMBINED NET YARDS GAINED

Rushing, Receiving, Returns

Most Seasons Leading League, Net Yards Gained 4Brian Mitchell		
Most Consecutive Seasons Leading League, Net Yards Gained		
3 Brian Mitchell		
Most Seasons Leading Team, Net Yards Gained 7		
Most Consecutive Seasons Leading Team		
7 Brian Mitchell		
COMBINED NET YARDS - ATTEMPTS		
Most Attempts, Career		

2,109 John Riggins	
1,834 Clinton Portis	
1,768 Larry Brown	
· · · ·	
-t Attaunuta Daaraa	

Most Attempts, Game

45Jamie Morris vs. Bengals	
41 Jamie Morris vs. Eagles	
39 Earnest Byner vs. Patriots	

COMBINED NET YARDS - YARDS

Most Yards Gained. Career

16,900 Brian Mitchell	1990-99
12,358 Art Monk	1980-93
10,803 Charley Taylor	1964-77

Most Yards Gained, Season

2,477 Brian Mitchell	
2,357 Brian Mitchell	
2.348 Brian Mitchell	

Most Yards Gained, Rookie, Season

1,690 Alfred Morris	
1,602 Brandon Banks	
1,589 Charley Taylor	

SACKS

Most Seasons Leading Team

2006-09
1987, 89, 91

Most Sacks, Career (Unofficial)

97.5 Dexter Manley	1981-89
82.0 Charles Mann	1982-93
59.5 Dave Butz	1975-88

Most Sacks, Career (Since 1982)

91.0 Dexter Manley	
82.0 Charles Mann	
53.5 Ryan Kerrigan	

Most Sacks, Season

18.5 Dexter Manl	ey
15.0 Coy Bacon	

Most Sacks, Rookie, Season

11.0 Brian Orakpo	
8.0 Preston Smith	
7.5 Ryan Kerrigan	

Most Sacks, Game

4.0 Ryan Kerrigan vs. Jaguars	09/14/14
4.0 Brian Orakpo vs. Raiders	
4.0 Phillip Daniels vs. Cowboys	
4.0 Ken Harvey vs. Giants	11/23/97
4.0 Dexter Manley vs. Giants	
4.0 Diron Talbert vs. Giants	

Most Seasons, 10 or More Sacks

5 Charles Mann	1985-87, 89, 91
4 Dexter Manley	
3 Coy Bacon	

Most Consecutive Seasons, 10 or More Sacks

4 Dexter Man	еу	.1983-86
--------------	----	----------

RECORD BOOK: OPPONENT

OPPONENT RECORDS

SCORING

SCURING
Most Points vs. Redskins, Career 242 Lou Groza
Most Points vs. Redskins, Game 25Bobby Joe Conrad, Cardinals09/27/59
Touchdowns vs. Redskins, Career 24 Emmitt Smith
Touchdowns vs. Redskins, Game4
Points After Touchdown vs. Redskins, Career 101 Lou Groza1950-67
Points After Touchdown vs. Redskins, Game 7
Field Goals vs. Redskins, Career 45 Lou Groza
Field Goals vs. Redskins, Game 6Dan Bailey, Cowboys09/26/11
Field Goals Attempted vs. Redskins, Game 6
Longest Field Goal vs. Redskins 58 Nick Lowery, Chiefs
RUSHING
Most Yards Gained vs. Redskins, Career 2,440 Emmitt Smith
Most Yards Gained vs. Redskins, Game 234 Tiki Barber, Giants
Most Rushing Attempts vs. Redskins, Game 40 Errict Rhett, Buccaneers12/04/94
Most Rushing Touchdowns vs. Redskins, Game 3 Multiple players(Last: Matt Asiata, Vikings, 11/02/14)
PASSING
Most Passing Yards Gained vs. Redskins, Career 5,433 Eli Manning
Most Passing Yards Gained vs. Redskins, Game 522 Boomer Esiason, Cardinals11/10/96
Most Passing Attempts vs. Redskins, Career 814 Eli Manning, Giants

	Most Passing Attempts vs. Redskins, Game 62 Tony Romo, Cowboys	11/22/12
	Most Completions vs. Redskins, Career 476 Eli Manning, Giants	2004-18
	Most Completions vs. Redskins, Game 38 Matt Schaub, Texans	09/19/10
	Most Passing Touchdowns vs. Redskins, Career 38 Charlie Conerly	1948-61
	Most Passing Touchdowns vs. Redskins, Game 7*	10/28/62 10/17/54
	Most Interceptions Thrown vs. Redskins, Career 43 Jim Hart	1967-82
	Most Interceptions Thrown vs. Redskins, Game 6	10/31/83
	Longest Pass Completion vs. Redskins 99 Jim Plunkett (to Branch), Raiders	10/02/83
	RECEIVING	
	Most Receiving Yards Gained vs. Redskins, Career 1,437 Roy Green	
	Most Receiving Yards Gained vs. Redskins, Game 269 Del Shofner, Giants (11 rec.)	
	Most Receptions vs. Redskins, Career	10/ 20/ 02
	116 Jason Witten	2003-16
	Most Receptions vs. Redskins, Game 15 Zach Ertz, Eagles 15 Danny Amendola, Rams	12/20/14 09/16/12
	Most Receiving Touchdowns vs. Redskins, Career 15 Pete Pihos	1947-55
1	Most Receiving Touchdowns vs. Redskins, Game 4 Terrell Owens, Cowboys 4 Bob Shaw, Rams	11/18/07 12/11/49
	Longest Reception 99t Cliff Branch (from Plunkett), Raiders	10/02/83
	INTERCEPTIONS	
	Most Interceptions vs. Redskins, Career	
	9 Terence Newman	
	9Everson Walls 9	1981-91 1969-77
	9 Mel Renfro	1964-77
	Most Interceptions vs. Redskins, Game	
1	4 Jerry Norton, Cardinals 4 Jack Butler, Steelers	
	Most Interception Yards Gained vs. Redskins, Car 157 Aeneas Williams	
	Most Interception Yards Gained vs. Redskins, Gan 121 Mike Gaechter, Cowboys	

Most Interception Return Touchdowns vs. Redskins, Career 3......1968-80 RECORD BOOK: OPPONENT

2Robert Massey, Cardinals10/04/92				
Longest Interception Return vs. Redskins 99t George Buksar, Colts, ran 18, lateralled to Ernie 				
KICKOFF RETURNS				
Most Kickoff Returns vs. Redskins, Career 36 Vai Sikahema				
Most Kickoff Returns vs. Redskins, Game 8				
Most Kickoff Return Yards Gained vs. Redskins, Career 795 Vai Sikahema				
Most Kickoff Return Yards Gained vs. Redskins, Game 222 Allen Rossum, Eagles				
Kickoff Return vs. Redskins 105t Ollie Matson, Cardinals10/14/56				
PUNT RETURNS				
PUNT RETURNS Most Punt Returns vs. Redskins, Career 29				
Most Punt Returns vs. Redskins, Career				
Most Punt Returns vs. Redskins, Career 29				
Most Punt Returns vs. Redskins, Career 29				
Most Punt Returns vs. Redskins, Career 29				
Most Punt Returns vs. Redskins, Career 29				

Most Interception Return Touchdowns vs. Redskins, Game

TEAM POSTSEASON RECORDS	14vs Bears (trailed 14-0, won 21-17) 01/10/8
CHAMPIONSHIPS	Most Points, One Half 38vs Rams (led 38-7 vs halftime)01/01/8
eague Championships 5	Most Points, One Quarter 35vs Broncos (second quarter)01/31/8
IFC Championships	
5	TOUCHDOWNS
ivision Championships	Most Touchdowns, Game 6vs Broncos01/31/8
151936-37, 40, 42-43, 45, 72, 82-84, 87, 91, 99, 2012, 15	6vs Rams01/01/8
GAMES, VICTORIES, DEFEATS	Most Touchdowns, Both Teams, Game 11Redskins (D) vs Bears (11)12/08/4
easons Participating in Postseason Games	Fewest Touchdowns, Both Teams, Game
24	1
lost Consecutive Seasons Participating in Postseason	POINTS AFTER TOUCHDOWNS
ames 41971-74	Most (One-Point) Points After Touchdown, Game
	6vs Broncos01/31/8 6vs Rams
ames Played 421936-2015	Mart (Due Deint) Deinte After Teuchdeum Deth Teores Den
12	Most (One-Point) Points After Touchdown, Both Teams, Gan 7Redskins (4) vs Bills (3)01/26/9
ames Won	7Redskins (6) vs Broncos (1) 01/31/8
231937-2005	7
lost Consecutive Games Won 61982-83	Fewest (One-Point) Points After Touchdown, Both Teams,
	Game
ames Lost 191936-2015	2Redskins (0) vs Giants (2)01/11/8 2Redskins (1) vs Rams (1)
lost Consecutive Games Lost 4	2Redskins (2) vs Bears (0)12/13/4 Most Two-Point Conversions. Game
2222112	None
SCORING	FIELD GOALS
10st Points, Game 51vs Rams	Most Field Goals, Game
42vs Broncos01/31/88	4
41vs Lions01/12/92	4vs Cowboys
lost Points, Both Teams, Game 73Redskins (0) vs Bears (73)12/08/40	Most Field Goals, Both Teams, Game
62	5vs Cowboys12/31/7
61Redskins (37) vs Bills (24)01/26/92	SAFETIES
ewest Points, Both Teams, Game	Most Safeties. Game
17Redskins (0) vs Giants (17)01/11/87 19Redskins (16) vs Packers (3)12/24/72	1*Two times(Last: vs Packers, 01/10/16
20	Most Safeties, Both Teams, Game
argest Margin of Victory Come	1*Two times Last: Redskins (1) vs Packers (0), 01/10/
argest Margin of Victory, Game 44vs Rams01/01/84	
32vs Broncos	FIRST DOWNS
31vs Lions01/12/92	Most First Downs, Game
argest Margin of Defeat, Game	25vs 49ers01/12/9 25vs Broncos
73*	
29vs Raiders	Fewest First Downs, Game
21UI/U5/U8	9
lost Points, Shutout Victory, Game	9vs Bears
28vs Giants	10V3 DUCCHIEEISUI/ 13/U

Most First Downs, Both Teams, Game 49Redskins (24) vs Bills (25)01/26/92	Fewest Yards Gained, Game 120vs Buccaneer 130vs Packers
Fewest First Downs, Both Teams, Game 19Redskins (9) vs Bears (10)12/13/42	166vs Bears
	Most Yards Gained, Both Te
RUSHING FIRST DOWNS	942 Redskins (44 870 Redskins (419
Most First Downs, Rushing, Game	822Redskins (60
14vs Dolphins	
13vs Broncos	Fewest Yards Gained, Both
12vs Vikings	358Redskins (167
12vs Vikings	362Redskins (214
	409Redskins (168
Fewest First Downs, Rushing, Game	
1vs Buccaneers01/15/00 2vs Giants	RUSHING
3Three times (Last: vs Seahawks, 01/14/06)	Most Attempts, Game

Most First Downs, Rushing, Both Teams, Game

21Redskins (14) vs Dolphins (7)	01/30/83
19Redskins (13) vs Broncos (6)	01/31/88
18Redskins (9) vs Rams (9)	12/28/86

Fewest First Downs, Rushing, Both Teams, Game

4Redskins (1) vs Buccaneer	s (3) 01/15/00
6Redskins (4) vs Packers (2	2]12/13/36
7Three times (Last: vs So	eahawks, 01/05/08)

PASSING FIRST DOWNS

Most First Downs, Passing, Game

18vs 49ers	01/12/91
16vs Seahawks	
15vs 49ers	01/09/93
15vs Vikings	

Fewest First Downs, Passing, Game

2vs Bears	12/13/42
3vs Packers	
4Four times (Last: vs Buccaneers	. 01/07/061

Most First Downs, Passing, Both Teams, Game

34	.Redskins (1	18) vs	49ers (16)		. 01/12/91
30	.Redskins (1	12) vs	Bills (18)		01/26/92
27	.Redskins (1	16) vs	Seahawks	[11]	01/05/08
27	.Redskins (1	15) vs	49ers (12)		01/09/93

Fewest First Downs, Passing, Both Teams, Game

7Redskins (2) vs Bears (5)	12/13/42
7Redskins (3) vs Packers (4)	12/13/36
8Redskins (4) vs Rams (4)	12/16/45

PENALTY FIRST DOWNS

Most First Downs, Penalty, Game

3.....Seven times(Last: vs Lions, 01/08/00)

Most First Downs, Penalty, Both Teams, Game

5Redskins	; [2] vs Bills (3)	01/26/32
4Four time	es(Last: vs	: Lions, 01/08/00)

NET YARDS GAINED RUSHING & PASSING

Most Yards Gained. Game

602vs Broncos	01/31/88
445vs Rams	01/01/84
441vs 49ers	01/12/91
441vs Bears	12/12/37

10

120vs Buccaneersvs	01/07/06
130vs Packers	12/13/36
166vs Bears	12/13/42

<u>Feams, Game</u>

942 Redskins (441) vs Bears (501)	2/12/37
870)1/15/83
822 Redskins (602) vs Broncos (220) C)1/31/88

h Teams, Game

67) vs Buccaneers (191) .. 01/15/00 4) vs Rams (148)12/16/45 6) vs Bears (243).....12/13/42

- ATTEMPTS

	vs Dolphins	
47	vs Vikings	

Fewest Attempts, Game

16vs Giants	01/11/87
18vs Vikings	
21vs 49ers	01/09/93

Most Attempts, Both Teams, Game

81Redskins (52) vs Dolphins (29)	01/30/83
78	12/26/71
78Redskins (34) vs Rams (44)	12/16/45

Fewest Attempts. Both Teams. Game

48	Redskins	(24) vs 49e	rs (24)	01/12/91
50	.Redskins	(18) vs Pack	ers (32)	01/10/16
50	.Redskins	(29) vs Seal	hawks (21)	01/05/08
50	.Redskins	(23) vs Buc	caneers (27)	. 01/15/00

RUSHING - YARDS GAINED

Most Yards Gained, Game

280vs Broncos	01/31/88
276vs Dolphins	01/30/83
223vs Lions	

Fewest Yards Gained, Game

22vs Bears	12/08/40
35vs Rams	12/16/45
39vs Packers	

Most Yards Gained, Both Teams, Game

404Redskins (22) vs Bears (382)	12/08/40
377	01/31/88
372	01/30/83

Fewest Yards Gained, Both Teams, Game

90Redskins	(46) vs Buccaneers (4	4)01/15/00
106Redskins	(39) vs Packers (67)	12/13/36
126Redskins	(80) vs 49ers (46)	01/12/91

RUSHING - AVERAGE GAIN

Highest Average Gain, Game

7.0vs Br	oncos	
	lphins	
4.9vs Vil	kings	01/15/83

Lowest Average Gain, Game

1.0vs Rams	12/16/45
1.2vs Packers	12/13/36
1.6vs Bears	12/08/40

RUSHING - TOUCHDOWNS

Most Touchdowns, Game

3vs Falcons	01/04/92
3vs Rams	01/01/84
3vs Giants	12/19/43

Most Touchdowns, Both Teams, Game

7Redskins (0) vs Bears (7)	12/08/40
4Redskins (3) vs Falcons (1)	01/04/92
3Six times(Last: vs Packe	ers, 01/10/16)

PASSING - ATTEMPTS

Most Attempts, Game

51vs Bears	
	01/11/87

Fewest Attempts, Game

13vs Bears	
14vs Packers	
16vs Buccaneers	01/07/06

Most Attempts, Both Teams, Game

90Redskins (33) vs Bills (59)	01/26/92
82Redskins (46) vs Packers (36)	01/10/16
82Redskins (50) vs Seahawks (32)	01/05/08

Fewest Attempts, Both Teams, Game

33	Redskins (13	l) vs Bears (20	נכ	.12/13/42
38	Redskins (14) vs Packers ([24]	12/24/72
39	Redskins (28	3) vs Dolphins	[11]	.01/14/73
39	Redskins (18	I) vs Cowboys	[21]	.12/31/72

PASSING - COMPLETIONS

Most Completions, Game

29vs. Packers	01/10/16
29vs Seahawks	
27vs 49ers	

Fewest Completions, Game

5vs Bears	
7vs Buccaneers	
7vs Packers	
7vs Packers	

Most Completions, Both Teams, Game

50Redskins (29) vs. Packers (21) 01/10/	16
50Redskins (27) vs 49ers (23) 01/12/	91
49Redskins (29) vs Seahawks (20) 01/05/0	J8

Fewest Completions, Both Teams, Game

15Redskins (5) vs Bears (10)	
16Redskins (7) vs Dolphins (9)	
19Redskins (15) vs Packers (4)	01/30/83
19Redskins (7) vs Dolphins (12)	12/24/72

PASSING - COMPLETION PCT.

Highest Completion Percentage, Game (min. 20 att.)

80.0vs Rams (25-20)	01/01/84
77.3vs Giants (22-17)	
73.9vs Vikings (23-17)01/15/83

Lowest Completion Percentage, Game (min. 20 att.)

26.9vs Packers (26-7)	
34.6vs Vikings (26-9)	01/17/88
39.2vs Bears (51-20)	12/08/40

PASSING - YARDS GAINED

Most Yards Gained, Game

371vs Bears	12/12/37
361vs 49ers	01/12/91
340vs Broncos	01/31/88

Fewest Yards Gained, Game

41vs Buccan	eers01/07/06
65vs Bears	
90vs Rams	

Most Yards Gained, Both Teams, Game

663	Redskins	(361) vs	49ers (302)		2/91
620	Redskins	(340) vs	Broncos (2)	30) 01/31	/88
612	Redskins	(265) vs	49ers (347))01/08	/94

Fewest Yards Gained, Both Teams, Game

192	01/14/73
195	12/13/42
226Redskins (90) vs Rams (136)	12/28/86

PASSING - TIMES SACKED

Most Times Sacked, Game

7vs Bears	
6vs Packers	
6vs Raiders	01/22/84

Most Times Sacked, Both Teams, Game

	dskins (7) vs Bears (5)	
8Re	dskins (0) vs Vikings (8)	01/17/88
8Re	dskins (6) vs Raiders (2)	01/22/84

PASSING - TOUCHDOWNS

Most Touchdowns, Game

4vs Broncos	01/31/88
3vs Lions	
3vs Bears	

Most Touchdowns, Both Teams, Game

7Redskins (2) vs Bears (5)	
5Redskins (4) vs Broncos (1)	01/31/88
5Redskins (2) vs Vikings (3)	12/18/76
5Redskins (3) vs Bears (2)	

PASSING - HAD INTERCEPTED

Most Passes Had Intercepted, Game

8vs Bears	
4vs Bears	12/26/43
3Four times	

PENALTIES

Most Penalties, Game

9vs Giants	
8vs Bears	
8vs Bears	

Most Yards Penalized, Game

83vs Giants	
82vs Bills	01/26/92
75vs Lions	

DEFENSIVE POSTSEASON RECORDS

TOTAL NET YARDS

Most Net Yards Allowed, Game	
425vs 49ers	01/08/84
401vs 49ers	01/09/93
385vs Raiders	01/22/84

Fewest Net Yards Allowed

148vs Vikings	01/02/93
169vs Cowboys	
176vs Dolphins	

FIRST DOWNS

Most First Downs Allowed	
25vs Bills	01/26/92
24vs Packers	01/10/16
22vs Seahawks	01/06/13
22vs 49ers	01/09/93

Fewest First Downs Allowed

7vs Packers	12/13/36
8vs Cowboys	12/31/72
8vs Giants	12/19/43

RUSHING

Most Yards Allowed Rushing	
382vs Bears	
231vs Raiders	01/22/84
224vs Seahawks	01/06/13

Fewest Yards Allowed Rushing

43vs Bills	01/26/92
43vs Falcons	
44vs Buccaneers	01/15/00

PASSING

Most Opponent Passes Attempted	
59vs Bills	01/26/92
48vs 49ers	01/08/84
46vs Lions	01/08/00

Fewest Opponent Passes Attempted

10vs	Bears	
11vs	Dolphins	01/14/73
	Giants	

Most Opponent Passes Completed

01/26/92
01/07/06
01/12/92

Fewest Opponent Passes Completed

4vs Dolphins	01/30/83
4vs Giants	12/19/43
6vs Vikings	01/02/93

Most Opponent Net Yards Passing

ost opponent Net Taras i assing	
347vs 49ers	01/08/84
292vs 49ers	
286vs Bears	

Fewest Opponent Net Passing Yards

57vs Giants	
69vs Dolphins	01/14/73
73vs Cowboys	

SCORING

Most Opponent Points Scored	
73vs Bears	
41vs Bears	
38vs Raiders	

Fewest Opponent Points Scored

0vs	Giants	12/19/43
3vs	Cowboys	12/31/72
	Packers	

Most Opponent Touchdowns Scored

11*vs Bears	
6vs Bears	
5vs Vikings	
5vs Raiders	

Most Opponent Field Goals Scored

SACKS

Most Sacks by Redskins, Game

7vs Bears	12/30/84
6vs Raiders	01/22/84
5vs 49ers	01/09/93

INTERCEPTIONS

Most Passes Intercepted by Redskins, Game

4vs Bills	01/26/92
4vs Falcons	
3vs Bears	

PENALTIES

Most Opponent Penalties

12vs Lions	01/08/00

Fewest Opponent Penalties

2vs Seahawks	01/14/06
2vs Buccaneersvs	01/15/00
2vs Vikings	
2vs Vikings	

INDIVIDUAL POSTSEASON RECORDS

Most Games, Career	
21Joe Jacoby 19Don Warren 18Darrell Green 18Jeff Bostic	
Most Games, Head Coach 24Joe Gibbs	1981-92, 2004-07
Most Championships Won, Head Coach 3Joe Gibbs	1981-92, 2004-07
Most Games Won, Head Coach 17Joe Gibbs	1981-92, 2004-07
Most Games Lost, Head Coach 7Joe Gibbs	1981-92, 2004-07
POINTS	
Most Points, Career	
72John Riggins	
63Mark Moseley	
·	
Most Points, Game 18John Riggins vs Rams	n1/n1/o <i>4</i>
18Alvin Garrett vs Lions	
18Andy Farkas vs Giants	
Most Points, Single Postseason 36Gerald Riggs 36John Riggins Most Points, No Touchdowns, Single Po	
30Chip Lohmiller	
TOUCHDOWNS	
Most Touchdowns Caroor	
Most Touchdowns, Career 12John Riggins	
12John Riggins 8Art Monk	
12John Riggins 8Art Monk 7Gary Clark	
12John Riggins 8Art Monk 7Gary Clark 7Gerald Riggs	
12John Riggins 8Art Monk 7Gary Clark 7Gerald Riggs 7Andy Farkas	
12John Riggins 8Art Monk 7Gary Clark 7Gerald Riggs 7Andy Farkas Most Touchdowns, Game	
12John Riggins 8Art Monk 7Gary Clark 7Gerald Riggs 7Andy Farkas	
12John Riggins 8Art Monk 7Gary Clark 7Gerald Riggs 7Andy Farkas Most Touchdowns, Game 3John Riggins vs Rams	
12John Riggins 8Art Monk 7Gary Clark 7Gerald Riggs 7Andy Farkas Most Touchdowns, Game 3John Riggins vs Rams 3Alvin Garrett vs Lions	
12John Riggins 8Art Monk 7Gary Clark 7Gerald Riggs 7Andy Farkas Most Touchdowns, Game 3John Riggins vs Rams 3Alvin Garrett vs Lions 3Andy Farkas vs Giants Consecutive Games Scoring Touchdowr	
12John Riggins	
12John Riggins	
12John Riggins 8Art Monk 7Gary Clark 7Gerald Riggs 7Andy Farkas Most Touchdowns, Game 3John Riggins vs Rams 3Alvin Garrett vs Lions 3Andy Farkas vs Giants Consecutive Games Scoring Touchdowr 7John Riggins POINTS AFTER TOUCH Most (Kicking) PATs, Career 27Mark Moseley 19Chip Lohmiller	
12John Riggins	

Most (Kicking)	PATs, No Misses,	, Career	
19	Chip Lohmiller		1990-92

Most Two-Point Conversions, Career

None
INUTIC

FIELD GOALS

Most Field Goals Attempted, Career 18Chip Lohmiller1990-92
Most Field Goals Attempted, Game 5Mark Moseley vs 49ers01/08/94
Most Field Goals, Career 12Chip Lohmiller1990-92 12Mark Moseley1976-84
Most Field Goals, Game 4Jess Atkinson vs Rams12/28/86 4Curt Knight vs Cowboys12/31/72
Longest Field Goal 52Curt Knight vs Vikings12/22/73 48Brett Conway vs Buccaneers01/15/00 47John Hall vs Buccaneers01/07/06 47Mark Moseley vs Vikings12/18/76
Highest Field Goal Percentage, Career (min. 10 FG) 73.3Curt Knight (11-15)
SAFETIES
Most Safeties, Game 1Preston Smith vs Packers2016
RUSHING - ATTEMPTS

Most Attempts, Career 151Larry Brown......1971-76

Most Attempts, Game

3
З
4
3

RUSHING - YARDS GAINED

Most Yards Gained, Career 996 1976-84 499 Larry Brown 1971-76 359 Earnest Byner 1990-92
Most Yards Gained, Game 204 Timmy Smith vs Broncos 01/31/88 185 John Riggins vs Vikings 01/15/83 166 John Riggins vs Dolphins 01/30/83
Most Games, 100 or More Yards Rushing, Career 6John Riggins
Most Consecutive Games, 100 or More Yards Rushing 6John Riggins
Longest Run From Scrimmage 58Stephen Davis vs Lions01/08/00

58t Timmy Smith vs Broncos 01/31/88

44.....Alvin Garrett vs Dolphins......01/30/83

RUSHING - AVERAGE GAIN

Highest Average Gain, Career (min. 100 att.)

4.0John Riggins	
3.5Earnest Byner	
3.3Larry Brown	1971-76

Highest Average Gain, Game (min. 10 att.)

9.3Timmy Smith vs Broncos	01/31/88
7.9Stephen Davis vs Lions	.01/08/00
6.8Brian Mitchell vs Vikings	. 01/02/93

RUSHING - TOUCHDOWNS

st Touc	chdowns, Career	
12	John Riggins	
6	Gerald Riggs	
5	Andv Farkas	

Most Touchdowns, Game

Mo

3John Riggins vs RamsJohn Riggins vs Rams	01/01/84
3Andy Farkas vs Giants	12/19/43

Most Consecutive Games Rushing for Touchdowns

PASSING - PASSER RATING

Highest Passer Rating, Career (min. 150 att.)

91.4Joe Theismann	1974-85
74.5 Mark Rypien	
68.6Billy Kilmer	

PASSING - ATTEMPTS

Most Passes Attempted, Career

222 Mark Rypien	1990-92
211Joe Theismann	
178Billy Kilmer	

Most Passes Attempted, Game

50Todd Collins vs Seahawks	01/05/08
50Jay Schroeder vs Giants	01/11/87
49Billy Kilmer vs Vikings	12/18/86

PASSING - COMPLETIONS

Most Passes Completed, Career

128Joe Theismann	1974-84
121Mark Rypien	1990-92
92Billy Kilmer	

Most Passes Completed, Game

29Kirk Cousins vs Packers	01/10/16
29Todd Collins vs Seahawks	01/05/08
27Mark Rypien vs 49ers	01/12/91

PASSING - COMPLETION PCT.

Highest Completion Percentage, Career (min. 150 att.)		
60.7Joe Theismann		
54.5 Mark Rypien		
51.7Billy Kilmer		

Highest Completion Percentage, Game (min. 15 comp.)

78.3Joe Theismann vs Rams	01/01/84
76.2Sammy Baugh vs Giants	12/19/43
73.9Joe Theismann vs Vikings	01/15/83

PASSING - YARDS GAINED

Most Yards Gained, Career

1,782Joe Theismann	1974-84
1,699 Mark Rypien	1990-92
1,060Billy Kilmer	1971-76

Most Yards Gained, Game

361Mark Rypien vs 49ers	01/12/91
340 Doug Williams vs Broncos	
335Sammy Baugh vs Bears	12/12/37

Most Games, 300 or More Yards Passing, Career

1Kirk Cousins	2016
1Mark Rypien	
1Doug Williams	
1Joe Theismann	1974-84
1Sammy Baugh	1937-45

Longest Pass Completion

80tDoug Williams vs Broncos	01/31/88
60Joe Theismann vs Raiders	
52Mark Brunell vs Seahawks	01/14/06

PASSING - AVERAGE GAIN

Highest Average Gain, Career (150 att.)

8.45Joe Theismann	
7.65 Mark Rypien	
5.96Billy Kilmer	

Highest Average Gain, Game (20 att.)

13.13Joe Theismann vs Rams	01/01/84
11.72Doug Williams vs Broncos	
10.15Sammy Baugh vs Bears	12/12/37

PASSING - TOUCHDOWNS

Most Touchdown Passes, Career

11Joe Theismann	1974-84
8Mark Rypien	
8Billy Kilmer	1971-76

Most Touchdown Passes, Game

4Doug Williams vs Broncos	01/31/88
3Joe Theismann vs Lions	
3Sammy Baugh vs Bears	12/12/37

PASSING - HAD INTERCEPTED

Lowest Percentage, Passes Had Intercepted, Career

(min. 150 att.)

3.3Joe Theismann	1974-84
3.9Billy Kilmer	
4.1Mark Rypien	1990-92

Most Attempts Without Interception, Game

46Kirk Cousins vs Packers	01/10/16
37Mark Brunell vs Seahawks	01/14/06
26Doug Williams vs Vikings	01/07/88

Most Passes Had Intercepted, Career

9Mark Rypien9

Most Passes Had Intercepted, Game

5Frankie	Filchock vs	Bears	12/08/40

RECEPTIONS

Most Pass Receptions, Career

69Art Monk	1983-92
56Gary Clark	1986-92
31Ricky Sanders	
31Charlie Brown	1982-83

Most Pass Receptions, Game

10Antwaan Randle El vs Seahawks	01/05/08
10Art Monk vs 49ers	01/12/91
10Art Monk vs Bears	12/30/84

RECEIVING - YARDS GAINED

Most Yards Gained, Career

1,062Art Monk	1983-92
785	1986-92
643 Charlie Brown	1982-93

Most Yards Gained, Game

193Ricky Sanders vs Broncos	01/31/88
171Charlie Brown vs Rams	01/01/84
163Art Monk vs 49ers	01/12/91

Most Games, 100 or More Yards Pass Receiving, Career

4Art Monk	
2Gary Clark	
2Charlie Brown	

Longest Pass Reception

80tRicky Sanders vs Broncos	01/31/88
60Charlie Brown vs Rams	01/22/84
52Chris Cooley vs Seahawks	01/14/06

RECEIVING - AVERAGE GAIN

Highest Average Gain, Career (min. 20 rec.)

20.7Charlie Brown	
16.7Ricky Sanders	
15.4Art Monk	

Highest Average Gain, Game (min. 3 rec.)

31.7Steve Bagarus vs Rams	12/16/45
31.0 Charlie Brown vs Raiders	. 01/22/84
28.5 Charlie Brown vs Rams	01/01/84

RECEIVING - TOUCHDOWNS

Most Touchdowns, Career

7Art Monk	
6Gary Clark	
5Alvin Garrett	

Most Touchdowns, Game

3*Alvin Garrett vs Lions	01/08/83
--------------------------	----------

INTERCEPTIONS BY

Most Interceptions By, Career	
6Darrell Green	1983-99
4Barry Wilburn	1986-87

Most Interceptions By, Game

2 Six players...... Last: LaRon Landry vs Seahawks, 01/05/08

INTERCEPTIONS - YARDS GAINED

Most Yards Gained, Career

133Darrell Green	
77Jeris White	
67Kurt Gouveia	

Most Yards Gained, Game

77Jeris White vs Lions	01/08/83
72Darrell Green vs Rams	01/01/84
56Brad Edwards vs Bills	01/26/92

INTERCEPTIONS - TOUCHDOWNS

Most Touchdowns, Career

2Darrell Green	
1Darryl Grant	
1Jeris White	

Most Touchdowns, Game

1...... Four times..... Last: Darrell Green vs Lions, 01/12/92

PUNTING

Most	t Punts, Career	
	37 Steve Cox	
	35Jeff Hayes	
	35Mike Bragg	

Most Punts, Game

10Riley Smith vs Packers	
9Kelly Goodburn vs Eagles	01/05/91
9Steve Cox vs Giants	01/11/87

Longest Punt

66Mike Bragg vs 49ers	12/26/71
61Roy Zimmerman vs Bears	12/08/40
60Tress Way vs Packers	01/10/16

PUNTING - AVERAGE YARDAGE

Highest Average, Punting, Career (min. 25 punts)		
39.5	Mike Bragg	
38.9	Steve Cox	
36.9	Kelly Goodburn	

Highest Average, Punting, Game (min. 4 punts)

noor Avorago, ranting, oanio (inni: 4 panto)		
52.5Sammy Baugh vs Bears		
50.6 Tress Way vs Packers		
48.3Sav Rocca vs Seahawks		
46.5 Mike Bragg vs Packers		

PUNT RETURNS

Most Punt Returns, Career

18Brian Mitchell	
15Mike Nelms	
11Eric Yarber	1986-87

Most Punt Returns, Game

6Mike Nelms vs Dolphins	01/30/83
6Eddie Brown vs Vikings	12/18/76
5Brian Mitchell vs Buccaneers	01/15/00

PUNT RETURNS, YARDS GAINED

Most Yards	s Gained, Career	
204	Brian Mitchell	
164	Mike Nelms	
102	Darrell Green	

Most Yards Gained, Game

70Brian Mitchell vs Vikings	01/02/93
60Mike Nelms vs Lions	
56Nick Giaquinto vs Rams	01/01/84

Longest Punt Return

34Darrell Green vs Raiders	01/22/84
15Brian Mitchell vs Buccaneers	01/15/00
13Antonio Brown vs Buccaneers	01/07/06

PUNT RETURNS - AVERAGE YARDAGE

Highest Average, Career (min. 10 returns)		
11.3Brian Mitchell		
10.3 Mike Nelms		

Highest Average, Game

23.3Brian Mitchell vs Vikings	01/02/93
20.0 Mike Nelms vs Lions	01/08/83
18.7Nick Giaquinto vs Rams	.01/01/84

PUNT RETURNS - TOUCHDOWNS

Most Touchdowns, Career	
1 Darrell Green	1983-99

Most Touchdowns, Game

1*Darrell Green vs Bears	01/10/88
--------------------------	----------

KICKOFF RETURNS

Most Kickoff Returns, Career

14Brian	,	
13Mike	Nelms	
9Alvin	Garrett	

Most Kickoff Returns, Game

6Rock Cartwright vs Seahawks	01/05/08
6Eddie Brown vs Vikings	
5Rashad Ross vs Packers	
5Alvin Garrett vs Raiders	01/22/84

KICK RETURNS - YARDS GAINED

Most Yards Gained, Career

353Brian Mitchell	1990-99
308 Mike Nelms	1982-84
178Alvin Garrett	

Most Yards Gained, Game

176Rock Cartwright vs Seahawks	01/05/08
170Speedy Duncan vs 49ers	.12/26/71
136Eddie Brown vs Vikings	.12/18/76

Longest Return

100t......Brian Mitchell vs Buccaneers......01/15/00

KICK RETURNS - AVERAGE GAIN

Highest	ave	age,	Career	(min. 10	returns)	

25.2Brian Mitchell	
23.7Mike Nelms	1982-84

Highest Average, Game (min. 3 returns)

56.7*Speedy Duncan vs 49ers	12/26/71
32.0 Mike Nelms vs Dallas	01/22/83
29.3 Rock Cartwright vs Seahawks	01/05/08

KICK RETURNS - TOUCHDOWNS

Most Touchdowns, Career	
1Brian Mitchell	1990-99

Most Touchdowns, Game

1*.....Brian Mitchell vs Buccaneers......01/15/00

FUMBLES

Most Fumbles, Career	
3Kirk Cousins	
2Stephen Davis	
2Brian Mitchell	

Most Fumbles, Game

3.....Kirk Cousins vs Packers......01/10/16

FUMBLES - YARDS GAINED

Longest Fumble Return

FUMBLES - RETURN TOUCHDOWNS

Most Touchdowns, Career	
3Brad Dusek	
3Chris Hanburger	

SACKS

Most Sacks, Career

10.0Charles Mann	
8.0Dexter Manley	
7.0Fred Stokes	

Most Sacks, Game

3.5Rich Milot vs Bears	12/30/84
3.0Fred Stokes vs Vikings	01/02/93
3.0Wilber Marshall vs Lions	
3.0Charles Mann vs Bears	01/10/88

TOP TENS: CAREER

GAMES PLAYED

	PLAYER	YEARS	GAMES
1	Darrell Green		
2	Monte Coleman		215
З	Art Monk		
4	Dave Butz		
5	Len Hauss		
6	Don Warren		
7	Chris Hanburger		
8	Jeff Bostic		
9	Mark Moseley		
10	Mike Bragg		

	SCORING						
	PLAYER	YEARS	PTS	TD	PAT	FGM	.2-PT.
1	Mark Moseley	1974-86	1,206	0	417	263	0
2	Chip Lohmiller	. 1988-94	787	0	262	175	0
З	Charley Taylor	1964-77	540	90	0	0	0
4	John Riggins	1976-85	510	85	0	0	0
5	Curt Knight	1969-73	475	0	172	101	0
6	Art Monk	. 1980-93	390	65	0	0	0
7	Jerry Smith	1965-77	360	60	0	0	0
8t	Gary Clark	. 1985-92	348	58	0	0	0
8t	Hugh Taylor	1947-54	348	58	0	0	0
10	Larry Brown	1969-76	330	55	0	0	0

TOTAL TOUCHDOWNS

	PLAYER	YEARS	TD
1	Charley Taylor		
2	John Riggins		
3	Art Monk		
4	Jerry Smith		60
5t	Gary Clark		
5t	Hugh Taylor		
7	Larry Brown		
8	Bobby Mitchell		
9	Clinton Portis		
10t	Stephen Davis		
10t			



RUSHING YARDS

	PLAYER	YEARS	YDS	ATT	AVG.	LGTD
1	John Riggins	1976-85.	7,472	. 1,988 .	3.8	66t79
2	Clinton Portis	2004-10.	. 6,824.	1,667	4.1	7846
З	Larry Brown	1969-76 .	5,875 .	1,530 .	3.8	75t35
4	Stephen Davis	1996-02.	5,790 .	1,383	4.2	76t45
5	Alfred Morris	2012-15	4,713	1,078	4.4	4829
6	Terry Allen	1995-98.	. 4,086.	1,043 .	3.9	49t37
7	Earnest Byner	1989-93.	. 3,950.	990	4.0	3225
8	Cliff Battles	1932-37 .	3,511	839	4.2	
9	Mike Thomas	1975-78	. 3,359.	878	3.8	34 15
10	Ladell Betts	2002-09.	3,176	776	4.1	27 13

RUSHING ATTEMPTS

	PLAYER	YEARS	ATT.
1	John Riggins		1,988
2	Clinton Portis		1,667
3	Larry Brown		
4	Stephen Davis		1,383
5	Alfred Morris		
6	Terry Allen		1,043
7	Earnest Byner		
8	Mike Thomas		
9	Cliff Battles		
10	Ladell Betts		776

RUSHING TOUCHDOWNS

	PLAYER	YEARS	TD
1	John Riggins		79
2	Clinton Portis		46
3	Stephen Davis		45
4	Terry Allen		
5	Larry Brown		35
6	George Rogers		
7	Alfred Morris		29
8	Earnest Byner		25
9	Cliff Battles		23
10	Don Bosseler		22

PASSING YARDS

	PLAYER	YEARS	YDS	ATT	.COMP.	PCT.
1	Joe Theismann	1974-85	25,206.	3,602.	. 2,044.	56.7
2	Sonny Jurgensen	1964-74	22,585.	3,155 .	1,831	58.0
3	Sammy Baugh	1937-52	21,886 .	2,995.	1,693	56.5
4	Mark Rypien	1988-93	15,928 .	2,207.	1,244	56.4
5	Billy Kilmer	1971-78	12,352 .	1,791	953	53.2
6	Jason Campbell	. 2006-09.	10,860 .	1,637 .	1,002	61.2
7	Gus Frerotte	1994-98	9,769	1,422 .	744	52.3
8	Kirk Cousins	2012-16	9,192	1,215	796	65.5
9	Norm Snead	1961-63	8,306	1,092 .	531	48.6
10	Robert Griffin III	2012-14	8,097	1,063 .	679	63.9

PASS ATTEMPTS

	PLAYER	YEARS	ATT.
1	Joe Theismann		
2	Sonny Jurgensen .		
3	Sammy Baugh		2,995
4	Mark Rypien		2,207
5	Billy Kilmer		1,791
6	Jason Campbell		1,637
7	Gus Frerotte		
8	Kirk Cousins		1,215
9	Eddie LeBaron		1,104
10	Norm Snead		

TOP TENS: CAREER

PASS COMPLETIONS

	PLAYER	YEARS	COMP.
1	Joe Theismann		2,044
2	Sonny Jurgensen		1,831
З	Sammy Baugh		
4	Mark Rypien		
5	Jason Campbell		
6	Billy Kilmer		
7	Kirk Cousins		796
8	Gus Frerotte		744
9	Robert Griffin III		679
10	Brad Johnson	1999-00	

PASSING TOUCHDOWNS

	PLAYER	YEARS	TD
1	Sammy Baugh		
2	Sonny Jurgensen		
З	Joe Theismann		
4	Billy Kilmer		
5	 Mark Rypien		101
6			
7	Kirk Cousins		
8	Jason Campbell		55
9			
10			

RECEIVING YARDS


	PLAYER	YEARS	YDS.
1	Art Monk		
2	Charley Taylor		
З	Gary Clark		
4	Santana Moss		
5	Bobby Mitchell		6,492
6	Ricky Sanders		5,854
7	Jerry Smith		5,496
8	Hugh Taylor		5,233
9	Chris Cooley		4,711
10	Michael Westbrook		4,280

RECEPTIONS

	PLAYER	YEARS	REC.	YDS	AVG.	LGTD
1	Art Monk	1980-93 .	888.	.12,026	13.5	79t65
2	Charley Taylor	1964-77	649.	9,110	14.0	. 88t79
З	Santana Moss	2005-14.	581	7,867.	13.5	78t47
4	Gary Clark	1985-92 .	549.	8,742.	15.9	. 84t58
5	Chris Cooley	2004-12.	429.	4,711	11.0	. 66t33
6	Jerry Smith	1965-77	421	5,496.	13.1	5660
7	Ricky Sanders	1986-93 .	414	5,854.	14.1	7136
8	Bobby Mitchell	1962-68 .	393 .	6,492.	16.5	. 99t49
9	Pierre Garçon	2012-16	327 .	3,837.	11.7	. 88t 19
10	Michael Westbrook	(1995-01	277	4.280.	15.5	76t24

RECEIVING TOUCHDOWNS

	PLAYER	YEARS	TD
1	Charley Taylor		79
2	Art Monk		65
З	Jerry Smith		60
4t	Gary Clark		58
4t	Hugh Taylor		58
6	Bobby Mitchell		49
7	Santana Moss		47
8	Ricky Sanders		
9	Chris Cooley		
10	Michael Westbrook		24



SACKS (SINCE 1982)

	PLAYER	YEARS	SACKS
1	Dexter Manley		*91
2	Charles Mann		
З	Ryan Kerrigan		
4			
5	Ken Harvey		41.5
6	Brian Orakpo		40
7	Dave Butz		*35.5
8	Andre Carter		
9	Bruce Smith		29
10	Darryl Grant		*27

* Incomplete Data (stat was not official until 1982)

INTERCEPTIONS

6						
	PLAYER	YEARS	INT	YDS	AVG	LGTD
1	Darrell Green	1983-02 .	54	621	11.5	.*83t 6
2	Brig Owens	1966-77	36	686	19.1	*60t 3
3	Sammy Baugh	1937-52	*31	*491	*15.8.	*74 0
4	Mike Bass	1969-75	30	478	15.9	. 68t 3
5	Joe Lavender	1976-82	*29	*338	*11.7 .	.*51t1
6	Paul Krause	1964-67	28	333	11.9	431
7t	Pat Fischer	1968-77	27	412	15.3	. *671
7t	Mark Murphy	1977-84	27	282	10.4	.*480
9	Ken Houston	1973-80	24	248	10.3	. *370
10	DeAngelo Hall	2008-13 .	23	369	16.0	. 92t 3

FIELD GOAL PCT. (MIN. 50 ATT.)

	PLAYER	YEARS	PCT.
1	Kai Forbath		87.0 (60-69)
2	Shaun Suisham		
З	John Hall		
4	Brett Conway		
5	Graham Gano		73.8 (36-59)
6	Scott Blanton		73.3 (44-60)
7	Chip Lohmiller		71.4 (175-245)
8	Mark Moseley		66.2 (263-397)
9	Curt Knight		57.7 (101-175)
10	Sam Baker		

TOP TENS: CAREER

FIELD GOALS MADE

	PLAYER	YEARS	FG
1	Mark Moseley		
2	Chip Lohmiller		
З	Curt Knight		101
4	Shaun Suisham		
5	Kai Forbath		60
6	Graham Gano		59
7t	Sam Baker		54
7t	John Hall		54
9	Brett Conway		52
10	Scott Blanton		44

PUNTING AVERAGE [MIN. 50 PUNTS]

	PLAYER	YEARS	AVG.
1	Tress Way		
2	Sammy Baugh		45.1
З	Reggie Roby		
4	Tom Tupa		
5	Matt Turk		43.8
6	Sam Baker		43.4
7	Sav Rocca		
8t	Steve Cox		
8t	Eagle Day		
8t			

PUNTING YARDS

	PLAYER	YEARS	YDS.
1	Mike Bragg		
2	Matt Turk		
З	Sammy Baugh		15,245
4	Pat Richter		
5	Sam Baker		
6	Derrick Frost		
7	Sav Rocca		
8	Bryan Barker		9,048
9	Steve Cox		8,238
10	Jeff Hayes		

		PUNTS	
	PLAYER	YEARS	PUNTS
1	Mike Bragg		
2	Matt Turk		
Зt	Sammy Baugh		
Зt	Pat Richter		
5	Derrick Frost		232
6	Sam Baker		
7	Bryan Barker		
8			
9	Jeff Hayes		211
10	Steve Cox		

KICKOFF RETURN YARDS

	PLAYER	YEARS	YDS	KR	AVG	LG TD
1	Brian Mitchell	. 1990-99	. 9,586	.421	.22.8	101t 2
2	Rock Cartwright	.2002-09	. 5,332	222	.24.4	100t1
3	Mike Nelms	. 1980-84	4,128	. 175	.23.6	. 84 0
4	Dick James	. 1956-63	. 3,949	.155	.25.5	720
5	Brandon Banks	2010-12	. 2,856	. 119	.24.0	.96t1
6	Rickie Harris	1965-70	. 2,326	.102	.22.8	. 54 0
7	Eddie Saenz	1946-51	2,191	93	.23.6	.94t2
8	Ladell Betts	.2002-09	. 2,062	86	.24.0	.94t1
9	James Thrash	below*	1,903	85	.22.5	.95t1
10	Larry Jones	1974-77	1,816	73	.24.9	102t1
*199	7-2000, 2004-09					

PUNT RETURN YARDS

	PLAYER	YEARS	YDS	PR A\	/G LGT	0
1	Brian Mitchell	. 1990-99.	3,476 .		.084t	7
2	Mike Nelms	.1980-84.	1,948		.275t	2
3	Eddie Brown	1975-77	1,150	111 10	I.4*71t	1
4	Rickie Harris	1965-70 .	1,005	119 8	.486t	3
5	Brandon Banks	2010-12	937	9	.455	D
6	Antwaan Randle El	.2006-09	907	7.	0 87t	1
7	Dick James	. 1956-63.	794		.1 39	D
8	Eddie Saenz	1946-51	643	59 10	1.9*321	D
9	Andy Farkas	.1938-44.	*630	*52 *1	2.1*59	1
10	Darrell Green	. 1983-02.	611	51 12	.0*37	D



TOP TENS: SINGLE-SEASON

SCORING

	PLAYER	YEAR	PTS	то	PAT	FGM .	2-PT.
1	Mark Moseley	1983	161	0	62	33	0
2	Chip Lohmiller	1991	149	0	56	31	0
З	John Riggins	1983	144	24	0	0	0
4	Chip Lohmiller	1990	131	0	41	30	0
5	Chip Lohmiller	1989	128	0	41	29	0
6	Terry Allen	1996	126	21	0	0	0
7t	Chip Lohmiller	1992	120	0	30	30	0
7t	Mark Moseley	1984	120	0	48	24	0
9t	Graham Gano	2011	118	0	25	31	0
9t	Scott Blanton (R).	1996		П	4Π		Π

TOTAL TOUCHDOWNS

	PLAYER	YEAR	TD
1	John Riggins		24
2	Terry Allen		21
З	George Rogers		
4	Stephen Davis		
5	Charley Taylor		15
6t	Larry Brown		14
6t	John Riggins		14
8t	John Riggins		
8t	Alfred Morris		
10t	Seven players tied		12

RUSHING YARDS

	PLAYER	YEAR	YDS	. ATT	AVG	LG TD
1	Alfred Morris	2012	1,613	335	4.8	39t 13
2	Clinton Portis	2005	1,516	352	4.3	47t11
З	Clinton Portis	2008	1,487	342	4.3	
4	Stephen Davis	2001	1,432	356	4.0	32 5
5	Stephen Davis	1999	1,405	290	4.8	76t 17
6	Terry Allen	1996	1,353	347	3.9	49t 21
7	John Riggins	1983	1,347	375	3.6	4424
8	Stephen Davis	2000	1,318	332	4.0	50t11
9	Clinton Portis	2004	1,315	343	3.8	64t 5
10	Terry Allen	1995	1,309	338	3.9	28 10

RUSHING ATTEMPTS

	PLAYER	YEAR	ATT.
1	John Riggins		
2	Stephen Davis		
З	Clinton Portis		
4	Terry Allen		
5	Clinton Portis		
6	Clinton Portis		
7	Terry Allen		
8	Alfred Morris (R)		
9	Stephen Davis		
10			

RUSHING TOUCHDOWNS

	PLAYER	YEAR	TD
1	John Riggins		24
2	Terry Allen		21
З	George Rogers		
4	Stephen Davis		
5			
6t	John Riggins		13
6t	Alfred Moris		13
8t	Stephen Davis		11
8t	Clinton Portis		11
8t	Clinton Portis		11
8t	Gerald Riggs		11

PASSING YARDS

	PLAYER	IT
1	Kirk Cosuins	1
2	Jay Schroeder	2
З	Brad Johnson	3
4	Mark Rypien	3
5	Sonny Jurgensen 19673,747 50828831 1	6
6	Joe Theismann 1983 3,714 459 276 29 1	1
7	Jason Campbell 2009 3,618 507 327 20 1	5
8	Joe Theismann	0
9	Mark Rypien	1
10	Gus Frerotte	1

PASS ATTEMPTS

	PLAYER	YEAR	ATT.
1	Kirk Cousins		
2	Jay Schroeder		
З	Brad Johnson		519
4	Trent Green		
5	Sonny Jurgensen		
6	Jason Campbell		
7	Jason Campbell		
8	Joe Theismann		
9	Mark Rypien		
10	Joe Theismann		

PASS COMPLETIONS

	PLAYER	YEARS	COMP.
1	Kirk Cousins		
2	Jason Campbell		
3	Brad Johnson		
4	Jason Campbell		
5	Joe Theismann		
6	Sonny Jurgensen		
7	Joe Theismann		
8	Mark Rypien		
9	Trent Green		
10t	Jay Schroeder		
10t	Joe Theismann		

PASSING TOUCHODWNS

	PLAYER	YEARS	TD
1	Sonny Jurgensen		
2t	Kirk Cousins		
2t	Joe Theismann		
4t	Sonny Jurgensen		
4t	Mark Rypien		
6			
7t			
7t	Sonny Jurgensen		24
7t	Joe Theismann		24
10t	Sammy Baugh		
10t	Mark Brunell		23
10t	Trent Green		
10t	Sonny Jurgensen		

TOP TENS: SINGLE-SEASON

PASSER RATING

	PLAYER	YEAR	RATING
1	Sammy Baugh		
2	Robert Griffin III (R)		
З	Kirk Cousins		
4	Mark Rypien		
5			
6	Sammy Baugh		
7	, 1		
8			
9	Brad Johnson		
10			

RECEIVING YARDS

	PLAYER	YEAR	YDS.
1	Santana Moss		1,483
2	Bobby Mitchell		
З	Henry Ellard		
4	Bobby Mitchell		
5	Art Monk		
6	Pierre Garcon		
7	Gary Clark		
8	, Gary Clark		
9			
10			

RECEPTIONS

	PLAYER	YEAR	REC.
1	Pierre Garçon		
2	Art Monk		106
З	Santana Moss		
4	Art Monk		
5	Laveranues Coles		90
6	Jordan Reed		
7	Art Monk		
8	Santana Moss		
9t	Jordan Reed		
9t	Chris Cooley		83

RECEIVING TOUCHDOWNS

	PLAYER	YEAR	TD
1t	Ricky Sanders		12
1t	Jerry Smith		12
1t	Charley Taylor		
1t	Hugh Taylor		
5t	Jordan Reed		11
5t	Bobby Mitchell		11
7t	Gary Clark		
7t	Bobby Mitchell		
9t	Gary Clark		9
9t	Bobby Mitchell		9
9t	Santana Moss		9
9t	Pat Richter		9
9t	Jerry Smith		9
9t	Jerry Smith		
9t	Charley Taylor		9
9t	Hugh Taylor		9
9t	Hugh Taylor		
9t	Michael Westbrook		9

SACKS (SINCE 1982)

PLA	YER	YEAR	SACKS
1	Dexter Manley		
2	Dexter Manley		
3	Charles Mann		
4t	Ryan Kerrigan		
4t	Ken Harvey		
4t	Dexter Manley		
7	Marco Coleman		
8t	Dave Butz		11.5
8t	Charles Mann		11.5
10t	Andre Carter		11.0
10t	Brian Orakpo (R)		11.0
10t	LaVar Arrington		
10t	Dexter Manley		

INTERCEPTIONS

	PLAYER	YEAR	INT
1	Dan Sandifer (R)		
2	Paul Krause (R)		
З	Sammy Baugh		11
4	Don Doll		
5t	Dick Alban		9
5t	Mark Murphy		9
5t	Lemar Parrish		9
5t	Barry Wilburn		9
9t	Mike Bass		8
9t	Norb Hecker		8
9t	Paul Krause		8
9t	Joe Lavender		8
9t	Brig Owens		8

FIELD GOAL PCT. (MIN. 1 FGA/G)

	PLAYER	YEAR	PCT.
1	Mark Moseley		
2	Kai Forbath		
З	Dustin Hokins		
4	Kai Forbath		
5	Shaun Suisham		
6	Shaun Suisham		
7	Kai Forbath		
8	Scott Blanton (R)		
9	Brett Conway		
10	Mark Moseley		

FIELD GOALS MADE

	PLAYER	YEAR	FG
1	Mark Moseley		
2t	Graham Gano		
2t	Chip Lohmiller		
4t	Chip Lohmiller	1990	
4t	Chip Lohmiller	1992	
6t	Curt Knight		
6t	Chip Lohmiller	1989	
6t	Shaun Suisham		
9	Eddie Murray	1995	27
10t	Scott Blanton (R)	1996	
10t	Brett Conway	2001	
10t	Shaun Suisham	2008	

TOP TENS: SINGLE-SEASON

PUNTING AVERAGE

	PLAYER	YEAR	AVG.
1	Sammy Baugh		
2	Sammy Baugh		48.7
З	Sammy Baugh		48.2
4	Tress Way		
5	Tress Way		
6	Sammy Baugh		45.9
7	Sam Baker		45.5
8	Sam Baker		45.4
9t	Matt Turk		45.1
9t	Matt Turk		45.1

NET PUNTING AVERAGE [SINCE 1976]

	PLAYER	YEAR	AVG.
1	Tress Way		40.0
2	Tress Way		
Зt	Matt Turk		
Зt	Matt Turk		
4t	Sav Rocca		
4t	Matt Turk		
7	Matt Turk		
8	Reggie Roby		
9	Sav Rocca		
10	Hunter Smith		

PUNTING YARDS

	PLAYER	YEAR	YDS.
1	Tom Tupa	2004	4,544
2	Matt Turk	1998	4,103
З	Mike Bragg	1978	4,056
4	Matt Turk	1997	3,788
5	Pat Richter	1964	3,749
6	Bryan Barker	2001	3,747
7	Tress Way	2014	3,659
8	Reggie Roby	1994	3,639
9	Sav Rocca	2013	3,526
10	Mike Bragg	1976	3,503

PUNTS

	PLAYER	YEAR	PUNTS
1t	Mike Bragg		103
1t	Tom Tupa		103
З	Matt Turk		
4t	Mike Bragg		
4t	Pat Richter		
6t	Bryan Barker		
6t	Mike Bragg		
8	Mike Connell		
9t	Bryan Barker		
9t	Sav Rocca		
9t	Matt Turk		

KICKOFF RETURN AVERAGE

	PLAYER	YEAR	AVG	ATT	YDSLGTD
1	Mike Nelms	1981	29.7	37	1,099 84 0
2	Dick James	1961	29.4	21	617 48 0
З	Larry Jones (R)	1974	29.2	23	672102t1
4	Herb Mul-Key	1973	28.1	36	1,01197t1
5	Joe Scudero	1955	28.0	25	699 94t1
6	Dick James	1962	27.8	32	889 72 0
7	Dick James	1963	27.7	30	830 48 0
8	Eddie Saenz	1947	27.5	29	797 94t 2
9	Speedy Duncan	1971	26.8	27	724 48 0
10	Dale Atkeson (R)	1954	26.0	24	623 99t1

KICKOFF RETURN YARDS

	PLAYER	YEAR	YARDS
1	Rock Cartwright		
2	Brian Mitchell		1,478
З	Brian Mitchell		
4	Rock Cartwright		
5	Brian Mitchell		
6	Rock Cartwright		
7			
8			,
9	Brandon Banks (R)		
10	Michael Bates		

PUNT RETURN AVERAGE

	PLAYER	YEAR	ATT	.YDS	AVG	LG	TD
1	Johnny Williams (R)	1952	24	366	15.3	74t	.2
2	Brian Mitchell	1994	32	452	14.1	78t	.2
З	Eddie Brown	1976	48	646	13.5	71t	1
4	Brian Mitchell	1991	45	600	13.3	. 69t	.2
5	Eddie Saenz	1947	24	308	12.8	30	. O
6	Brian Mitchell	1995	25	315	12.6	. 59t	1
7	Eric Metcalf	2001	33	412	12.5	. 89t	1
8	Rickie Harris (R)	1965	31	377	12.2	57t	1
9	Steve Bagarus (R)	1945	21	251	12.0	28	.0
10	Dan Sandifer (R)						

PUNT RETURN YARDS

	PLAYER	YEAR	YARDS
1	Eddie Brown		646
2	Brian Mitchell		600
З	Brian Mitchell		
4	Mike Nelms		
5	Mike Nelms		
6t	Eddie Brown		
6t	Brian Mitchell		
8	Tony Green (R)		
9	Brian Mitchell		
10	Brandon Banks (R)		431