

# WASHINGTON REDSKINS 2016 WEEKLY GUIDE

WASHINGTON REDSKINS vs CHICAGO BEARS WEEK 16 | DECEMBER 24



21300 Redskin Park Drive | Ashburn, VA 20147 | 703.726.7000 @Redskins | www.Redskins.com | media.Redskins.com



**REGULAR SEASON - WEEK 16** WASHINGTON REDSKINS [7-6-1] AT CHICAGO BEARS [3-11]

> Saturday, Dec. 24 | 1 p.m. ET Soldier Field (61.500) | Chicago



# **REDSKINS FACE BEARS IN** CHICAGO IN WEEK 16

The Redskins will play their final road game of the 2016 regular season on Saturday when the team travels to face the Chicago Bears in Week 16. Kickoff from Soldier Field is scheduled for 1 p.m. ET.

The Redskins' prolific offense (406.6 yards per game - third in the NFL) has benefited from spreading the ball around in the passing game this season. The Redskins feature three players with 60 or more receptions - Pierre Garcon (71), Jamison Crowder (64) and Jordan Reed (61). The 2016 season marks only the fourth time the Redskins have had three players with 60 or more catches (1967, 1989, 1999 and 2016).

Beyond that triumvirate, the Redskins have another three players with at least 40 receptions, including DeSean Jackson (49), Chris Thompson (42) and Vernon Davis (41), each representing a different position group. The Redskins are the only team in the NFL to feature six players with 40-plus receptions this season.

The game will mark the Redskins' first Saturday contest this season. Washington is seeking its third consecutive Saturday win, including Week 16 Saturday victories in each of the 2014 and 2015 seasons.

# MEDIA CENTER

#### REDSKINS PR: Tony Wyllie Ross Taylor

**Zena Lewis** 

Senior Vice President **Director of Communications** Media Services Coordinator Alexia Grevious Corporate Communications

wylliet@redskins.com taylorr@redskins.com lewisz@redskins.com greviousa@redskins.com

#### MEDIA INFORMATION:

Media Guide and Online Media Portal: redskins.1stroundmediagroup.com

### MEDIA AVAILABILITY:

Tuesday (12/20):	Bears Conference Calls:
	2:40 p.m. ET: Head Coach John Fox
	2:50 p.m. ET: Bears Player TBA
	3 p.m.: Head Coach Jay Gruden Conference Call
Wednesday (12/21)	: No availability
Thursday (12/22):	Time TBA: Practice
	Jay Gruden press conference following practice
	Kirk Cousins press conference following practice
	Coordinators available coming off the field
	Open Locker Room following practice
Friday (12/23):	No availability
Saturday (12/24):	1 p.m.: Washington Redskins at Chicago Bears
Sunday (12/25):	No availability



#### GAME CENTER SERIES HISTORY: Redskins lead all-time series, 25-23-1 Redskins lead regular season series, 21-20-1 Last meeting: Dec. 13, 2015 (24-21, WAS) **TELEVISION:** FOX Dick Stockton (play-by-play) David Diehl (color) Kristina Pink (sidelines) RADIO: Redskins Radio Network Larry Michael (play-by-play) Sonny Jurgensen (color) REDSKINS RADIO Chris Cooley (analysis) Rick "Doc" Walker (sidelines) Sports USA Media Eli Gold (play-by-play) Snorts IISA Hank Bauer (color)

# REDSKINS 2016 SCHEDULE/RESULTS

<u>PRESEASON</u> DATE	OPPONENT	тv	TIME/RESULT
Aug. 11 (Thu.)	at Atlanta Falcons	CSN/NBC4^	23-17 L
Aug. 19 (Fri.)	vs. NEW YORK JETS	CSN/NBC4^	22-18 W
Aug. 26 (Fri.)	vs. BUFFALO BILLS	CSN/NBC4	21-16 W
Aug. 31 (Wed.)	at Tampa Bay Buccaneers	CSN/NBC4	20-13 W
2 1 1	. ,		
<b>REGULAR SEAS</b>	ON		
DATE	OPPONENT	тν	TIME/RESULT
Sept. 12 (Mon.)	vs. PITTSBURGH STEELERS	# ESPN	38-16 L
Sept. 18	vs. DALLAS COWBOYS	FOX	27-23 L
Sept. 25	at New York Giants	FOX	29-27 W
Oct. 2	vs. CLEVELAND BROWNS	CBS	31-20 W
Oct. 9	at Baltimore Ravens	FOX	16-10 W
Oct. 16	vs. PHILADELPHIA EAGLES	FOX	27-20 W
Oct. 23	at Detroit Lions	FOX	20-17 L
Oct. 30	at Cincinnati Bengals (Londo	n)# FOX	27-27 T
Nov. 6	BYE		
Nov. 13	vs. MINNESOTA VIKINGS	FOX	26-20 W
Nov. 20	vs. GREEN BAY PACKERS #	NBC	42-24 W
Nov. 24 (Thu.)	at Dallas Cowboys #	FOX	31-26 L
Dec. 4	at Arizona Cardinals	FOX	31-23 L
Dec. 11	at Philadelphia Eagles	FOX	27-22 W
Dec. 19 (Mon.)	vs. CAROLINA PANTHERS #	ESPN	26-15 L
-Dec. 24 (Sat.)	at Chicago Bears	FOX	1:00 p.m.
Jan. 1	vs. NEW YORK GIANTS	FOX	1:00 p.m.*
All times Faster	n * Subject to	Elexible Scher	dulina

All times Eastern	* Subject to Flexible Scheduling
Home games <b>bolded</b>	# Nationally televised
<u>Alumni Homecoming Weekend</u>	^ Aired on NBC4 subcarrier Cozi TV 4.2

# ALUMNI CENTER

Formally organized in 1958, the Washington Redskins Alumni Association was the first organization of its kind in the country. The organization spearheaded the alumni movement among former professional football players and was the model for other alumni groups that later formed in all NFL cities. Now entering its 58th year, the Alumni Association continues to celebrate those who have contributed to more than eight decades of Redskins football dating back to the team's inception in 1932.

The primary objectives of the Redskins Alumni are promoting a continuing interest in current and past players of the Washington Redskins, as well as promoting and fostering interest and funding for charitable purposes. With respect to the latter, the alumni conduct fundraising events to raise money that can be donated to charitable organizations or used in other ways to help improve the quality of life for youth in the Greater Washington community.

Today, Redskins alumni continue to make their presence known throughout the community. As a very active chapter of the NFL Alumni Association, their motto is "Caring for Kids." In addition to the numerous events and appearances Redskins Alumni participate in throughout the year, they hold two major fundraising events of their own — the Redskins Alumni Charity Golf Classic, now in its 38th year, and the annual Washington Redskins Welcome Home Luncheon, now in its 55th year.

The alumni have an office at Redskins Park and can be reached at 703-726-7488. Since his arrival in Washington in December of 2009, President Bruce Allen has made it a priority to build a bridge to the franchise's historic past. During the Redskins' NFC East titlewinning season in 2012, that mission came to the forefront as the team celebrated its 80th anniversary.

"This year, the Washington Redskins will be celebrating our 80th anniversary season. I'm proud to be with the franchise in our nation's capital, one with such a rich tradition and gloried past on and off the field," Allen said in a July 2012 column filling in for Sports Illustrated's Peter King. "The current Redskins players, coaches, fans and staff owe a big debt of gratitude to the people who have made the Redskins one of the flagship franchises in sports."

Throughout the 2012 offseason, the Redskins traversed the Washington D.C./Maryland/Virginia area as part of the team's 'Thank You Tour,' which brought players, coaches, alumni, cheerleaders, team officials and more to fans throughout the entire region to help celebrate the team's historic heritage.

That heritage continues to be honored amongst the game's elite, as in August 2011, former Redskin great Chris Hanburger was enshrined in the Pro Football Hall of Fame in Canton, Ohio. He was presented by his son, Chris. Hanburger was voted into the Hall after being a nominee of the seniors committee. In all, he waited 28 years to be elected.

Hanburger joined Darrell Green (2008), Art Monk (2008) and Russ Grimm (2010) to make four players who spent the majority of their careers with the Redskins to earn the honor in a four-year span. In addition, former Redskins Bruce Smith (2009) and Deion Sanders (2011) have also been elected over that time. Hanburger said of his election to the Hall of Fame: "It's wonderful, I'm overwhelmed. It's just such a tremendous honor to even be nominated, let alone be voted in. You have to think about all of the men that played before I did, certainly the men that I played with and against, and then you look at the guys playing now. It's just a select few that make it in. I was fortunate to play with players on the Redskins defense that made it all work for me."

On Wednesday, Aug. 31, the Washington Redskins Charitable Foundation and Redskins Alumni Association hosted the 55th annual Welcome Home Luncheon at the Hilton McLean in Tyson's Corner. The annual event celebrates the burgundy and gold and kicks off each football season with Redskins players, coaches and alumni.

The Redskins Welcome Home Luncheon is typically the only annual event where fans and corporate partners have the chance to spend time with the entire Redskins team. Each table is usually guaranteed at least one player or coach seated with the attendees. Proceeds from the event benefit the youth programs of the Washington Redskins Charitable Foundation and Redskins Alumni Association. This year, the Redskins used the event to honor their players for contributions both on and off the field. Quarterback Kirk Cousins earned 2015 Bobby Mitchell Offensive Player of the Year presented by STS International, defensive end Chris Baker earned the 2015 Sam Huff Defensive Player of the Year presented by comScore and kicker Dustin Hopkins received the 2015 Mark Moseley Special Teams Player of the Year Award presented by MGM National Harbor. Other presented awards included the Redskins Salute Award presented by Lockheed Martin for efforts with the military and the Redskins Community Man of the Year presented by Washington-First Bank.

Also among the Redskins Alumni Association's premier events is the team's annual Alumni Homecoming celebration, which the Redskins hosted in Week 10 this season against the Minnesota Vikings. Not including staff and coaches, players in attendance during the weekend represented more than 650 combined seasons of Redskins service, 110 combined Super Bowl appearances, 69 combined Super Bowl titles, 34 members of the 80 Greatest Redskins, 23 Redskins Ring of Famers and nine Pro Football Hall of Famers.

This year, the Redskins used their 2016 Alumni Homecoming weekend to honor former General Manager Bobby Beathard with induction in the Ring of Fame. The honor was announced by President Bruce Allen during training camp at the Bon Secours Washington Redskins Training Center in Richmond.

Beathard's illustrious career as an NFL executive included 11 seasons as General Manager of the Redskins from 1978-88. After taking the job on Feb. 24, 1978, Beathard guided the organization to three Super Bowl appearances, including victories in Super Bowls XVII and XXII. Many of the players he acquired remained on the roster for the team's Super Bowl XXVI victory as well.

In Beathard's 11 seasons as General Manager, the Redskins averaged 9.5 wins a year. The team posted a regular season winning percentage of .625 (105-63) in that time frame, best in the NFC and second-best in the NFL. No team in that time frame posted a better postseason winning percentage than the Redskins, who went 11-3 in postseason play in his tenure for a winning percentage of .786.

"This is a wonderful occasion for us, and a real honor to be brought back here by Bruce and Dan," Beathard said in August. "Of all the years I was in the NFL, this organization has been the most supportive and the most fun. I've never been with an organization who has done this much for the people in it at present and the people who were in it in the past."

#### WORLD CHAMPIONSHIP LEGACY

The Washington Redskins' five World Championships are tied for fifth-most in NFL history.

Franchise	Total	SB	NFL/AFL
1. Green Bay Packers	13	4	9
2. Chicago Bears	9	1	8
3. New York Giants	8	4	4
4. Pittsburgh Steelers	6	6	0
5t. Washington Redskins	5	3	2
5t. Dallas Cowboys	5	5	0
5t. San Francisco 49ers	5	5	0
8t. Detroit Lions	4	0	4
8t. Baltimore/Indianapolis Colts	4	2	2
8t. Cleveland Browns	4	0	4
8t. New England Patriots	4	4	D

Combined NFL/AFL Championships (1920-65) and Super Bowls (since 1966)



# WHAT TO WATCH FOR THIS WEEK



» The Redskins entering the game with a 25-24 alltime record in Saturday games, including postseason play.

» The Redskins seeking a third consecutive Saturday victory (including wins in 2014 and 2015) for the first time since the 2004-05 seasons (Week 15 in 2004, Week 16 and NFC Wild Card Round in 2005).

» The Redskins riding an active six-game winning streak against the Bears. The six-game unbeaten streak is the Redskins' longest active streak against any opponent.

» The Redskins playing at Soldier Field in back-to-back years for the first time since 2003-04. The Redskins defeated the Bears, 24-21, at Soldier Field in 2015.

» The Redskins seeking their first four-game road winning streak in their series history against the Bears since the 1986-97 seasons.

» The Redskins improving upon their team-record three 500yard games this season.

» The Redskins recording their fourth 500-yard game this season to tie for the sixth-most in a season in NFL history.

» The 2016 Redskins adding to their current team record by exceeding 300 yards of offense in a 19th consecutive regular season game, dating back to last season.

» The 2016 Redskins (5,692) gaining 562 yards to break the franchise record for total net yards in a single season (6,253 in 1989).

» The Redskins (5,692) gaining 308 yards to reach 6,000 net yards in a season for the fourth time in team history (1983, 1989 and 2012).

» The 2016 Redskins (4,242) passing for 108 yards to break the team record for net passing yardage in a single season in team history (4,349 in 1989).

» The Redskins recording 15 passing first downs to break the team record for passing first downs in a single season (217 in 1989).

» The Redskins completing 20 passes to break the team record for completions in a single season (386 in 2015).

» The Redskins recording a sack in a 23rd consecutive regular season game, dating back to last season. Washington's active streak ranks first in the NFC and fourth in the NFL (Denver, 31; Oakland, 28; Cincinnati, 27).

» The Redskins pushing a regular season sack streak to 23 games for the first time since a 30-game span across the 2008-10 seasons.

» The Redskins (36) recording four sacks to record the team's first 40-sack season since 2011.

» Cornerback **Bashaud Breeland** (one) intercepting a pass to become the first member of the Redskins since Fred Smoot (2001-03) to open a career with multiple interceptions in three straight seasons.

» Quarterback **Kirk Cousins** adding to his team record 4,360 passing yards this season.

» **Cousins** setting a new team record with his eighth 300-yard passing game this season. Cousins holds the existing team record with seven 300-yard passing games in both 2015 and 2016.

» **Cousins** adding to his team records for career 300-yard passing games (19, including 18 in regular season play) and 400-yard passing games (three).

» **Cousins** recording back-to-back 300-yard passing games for the fourth time this season (Weeks 1-2, 7-8 and 11-12).

» **Cousins** (two) adding to his team record for 400-yard passing games in a single season.

» **Cousins** recording his third 400-yard passing game this season to tie Philip Rivers (2013), Tony Romo (2012), Eli Manning (2011) and Dan Marino (1986) for the third-most

400-yard games in a single season in NFL history. » **Cousins** throwing eight passes to become the seventh player to reach 1,500 career attempts with the Redskins.

» **Cousins** breaking his own single-season team record for passing attempts in a single season (543 in 2015) with his second pass on Saturday.

» **Cousins** recording 15 completions to become the sixth player in team history with 1,000 career completions.

» **Cousins** eclipsing his own team record for completions in a single season (379 in 2015) with 14 more completions.

» **Cousins** throwing a touchdown pass in an 18th consecutive road game to tie Joe Theismann for the longest streak of road games with a passing touchdown (18 from 1982-85).

» **Cousins** (23) throwing two touchdown passes to register the seventh 25-touchdown passing season in team history, joining Sonny Jurgensen (31 in 1967), himself (29 in 2015), Joe Theismann (29 in 1983), Jurgensen (28 in 1966), Mark Rypien (28 in 1991) and Sammy Baugh (25 in 1947).

» **Cousins** (seven) rushing for a touchdown to tie Robert Griffin III, Eddie LeBaron, Mark Rypien and Norm Snead (eight each) for the fourth-most career rushing touchdowns by a Redskins quarterback.

» Wide receiver **Jamison Crowder** (828) accruing 172 more receiving yards in 2016 to become the fourth member of the Redskins to post a 1,000-yard receiving season within the first two years of an NFL career (Gary Clark in 1986, Charlie Brown in 1983 and Rod Gardner in 2002).

» **Crowder** (seven in 2016) becoming the first Redskins wide receiver with eight touchdown receptions in a single season since Santana Moss in 2012. (Tight end Jordan Reed had 11 touchdown receptions in 2015.)

» **Crowder** (seven in 2016) catching two touchdowns to become the first member of the Redskins to record nine touchdown receptions in a single season within the first two years of an NFL career.

» **Crowder** (nine) recording his 10th career touchdown reception to become the fifth member of the Redskins to compile 10 touchdown receptions in the first two seasons of an NFL career (Charlie Brown, 16; Chris Cooley, 13; Gary Clark, 12; Rod Gardner, 12).

» **Crowder** tying a single-season team record with his second punt return touchdown of the season (Brian Mitchell in 1991 and 1994, Mike Nelms in 1981, Bert Zagers in 1957 and John Williams in 1952).

» Tight end **Vernon Davis** (502) chasing Dallas Clark and Frank Wycheck (505 each) for 10th on the NFL's list of career receptions by a tight end.

» **Davis** adding to his 57 career touchdown receptions, eighth most of any tight end in NFL history.

» **Davis** catching three touchdowns to tie former Redskins great Jerry Smith (60) for sixth-most touchdowns by a tight end in NFL history.

» Wide receiver **Pierre Garçon** extending his streak of consecutive regular season games played with a reception to 101, the fifthlongest active streak in the NFL (Larry Fitzgerald, 193; Brandon Marshall, 158; Steve Smith Sr., 141; Michael Crabtree, 109). Seventytwo of the games in Garçon's streak have come with Washington,the third-longest streak by a member of the Redskins since the 1970 merger.

» **Garçon** (851) gaining 149 receiving yards to post the 29th 1,000-yard receiving season in team history.

# WHAT TO WATCH FOR THIS WEEK (CONT.)

» **Garçon** posting his second 1,000-yard receiving season with the Redskins to join Gary Clark (five), Art Monk (five), Santana Moss (three), Henry Ellard (three), Ricky Sanders (two) and Bobby Mitchell (two) as the only players with multiple 1,000-yard receiving seasons in team history.

» **Garçon** (21) chasing No. 11 Rod Gardner (22) and No. 10 Michael Westbrook (24) on the team's career receiving touchdowns list.

» Kicker **Dustin Hopkins** adding to his existing single-season career highs in field goals (31) and points (123).

» **Hopkins** (31) making three field goals to break Mark Moseley's record (33 in 1983) for the most in a single season in team history.

» **Hopkins** (123) chasing No. 6 Terry Allen (126 in 1996), No. 5 Chip Lohmiller (128 in 1989), No. 4 Lohmiller (131 in 1990), No. 3 John Riggins (144 in 1983) and No. 2 Lohmiller (149) on the franchise's single-season scoring list.

» **Hopkins** (237) scoring 13 points to become the 18th player in Redskins history (including both kickers and position players) to record 250 career points.

» **Hopkins** (237) chasing No. 6. Sam Baker (253) on the franchise's list of career points by a kicker.

» **Hopkins** (56) chasing No. 6 Graham Gano (59) and No. 5 Kai Forbath (60) on the team's list for career field goals made.

» **Hopkins** kicking three or more field goals in a seventh game this season to tie Mark Moseley (seven in 1983) for the most three-field-goal games in a season in team history.

» **Hopkins** recording a third four-field-goal game this year to tie Mark Moseley (three in 1983) and Chip Lohmiller (three in 1990) for the most games with four field goals in a single season in team history.

» Wide receiver **DeSean Jackson** (491) catching nine passes to reach 500 career receptions.

» **Jackson** [46] scoring four receiving touchdowns to reach 50 career receiving touchdowns.

» **Jackson** (four) scoring his fifth career receiving touchdown of 80 yards or more to tie NFL records set by Derrick Alexander, Lance Alworth, Bob Hayes and Jerry Rice.

» **Jackson** (22) recording a 60-plus-yard touchdown (including returns) to tie Jerry Rice (23) for the most total touchdowns of 60 yards or more in NFL history.

» **Jackson** (26) recording a 50-plus-yard touchdown to tie Terrell Owens (27) for third in total touchdowns of 50 yards or more (including returns) in the NFL since the 1970 merger.

» **Jackson** (10) recording his 12th 100-yard receiving game with the Redskins to tie Michael Westbrook (12) for seventh-most in team history.

» **Jackson** tying the Redskins' team record by recording three consecutive 100-yard games for the first time in his career.

» Running back **Robert Kelley** recording a rushing touchdown in three consecutive games for the first time in his career.

» **Kelley** (six) chasing Nos. 3 Don Bosseler and Robert Griffin III (seven each) and No. 2 Skip Hicks (eight in 1998) on the team's list of rushing touchdowns by a rookie.

» Linebacker **Ryan Kerrigan** starting his 95th consecutive game, the second-longest active streak among active NFL linebackers. Kerrigan has not missed a start in his NFL career.

» Kerrigan (58.5) posting 1.5 sacks to become the third member of the Redskins to record 60.0 sacks since the NFL adopted sacks as an official statistic in 1982 (Dexter Manley and Charles Mann). » **Kerrigan** (11.0) recording 2.5 sacks to tie his single-season career high of 13.5 sacks, set in 2014.

» Kerrigan (11.0) chasing Nos. 8 Dave Butz (11.5 in 1983) and Charles Mann (11.5 in 1991) and No. 7 Marco Coleman (12.0 in 2000) on the team's list of sacks in single season since 1982.

» Linebacker **Trent Murphy** adding to his career-high 8.0 sacks this season after entering the year with 6.0 sacks in his first two NFL seasons from 2014-15.

» **Murphy** (8.0) recording two sacks to give the Redskins multiple players with 10.0 sacks in a single season for the first time since 2009 (Andre Carter and Brian Orakpo, 11.0 each).

» Cornerback **Josh Norman** (two) matching his single-season career high with his next forced fumble (three in 2015).

» Tight end **Jordan Reed** (243) catching two passes to move past Don Warren (244) in team history for third-most career receptions by a tight end and 12th most career receptions by any player.

» **Reed** (243) recording seven receptions to become the 12th player to catch 250 career passes as a member of the Redskins.

» **Reed** (19) catching a touchdown to become the 16th player in team history to record 20 touchdown receptions with the Redskins.

» **Reed** (19) catching a touchdown to surpass Clint Didier (19) for sole possession of fourth-most by a tight end in Redskins history.

» **Reed** (19) chasing Jean Fugett (21) for third-most receiving touchdowns by a tight end in Redskins history.

» **Reed** (six) scoring multiple receiving touchdowns to move past Santana Moss (six) for sole possession of the sixth-most games with multiple touchdown receptions by a member of the Redskins since 1960.

» Reed continuing his strong career performance against the Bears. In two career games vs. Chicago, Reed has recorded 18 receptions on 18 targets for 254 yards with two touchdowns.

#### A WIN WOULD

... improve the Redskins to 8-6-1 this season.

... push the Redskins to 4-3-1 on the road this season and give Washington four road wins in a season for the first time since 2012 (five).

... make the Redskins 26-23-1 against the Bears all-time, including postseason play.

... move the Redskins to 12-11 all-time against the Bears in games played in Chicago.

... add to the Redskins' current six-game winning streak against the Bears, Washington's longest against any opponent.

... give the Redskins wins in four straight games at Soldier Field for the first time since the 1986-97 seasons.

... represent back-to-back road wins for Washington for the second time this season (Weeks 3 and 5).

... mark Head Coach Jay Gruden's 21st victory with Washington, tying Bill McPeak for eighth in team history.

# HEAD COACH JAY GRUDEN

Jay Gruden is in his third season with the Washington Redskins in 2016 after being named the 29th head coach in franchise history on January 9, 2014.

Previously a decorated quarterback in the college and Arena Football League ranks and a successful NFL assistant, Gruden showcased his offensive acumen honed from his diverse football background in his first two years with the Redskins.

In 2015, Gruden led the Redskins to an NFC East Championship, posting a 9-7 record to complete the second "worst-to-first" turnaround in team history. Gruden became the sixth coach in team history to lead the Redskins to a playoff berth within the first two years at the helm, joining Ray Flaherty, Dutch Bergman, Dudley DeGroot, George Allen and Joe Gibbs.

Under Gruden's guidance, the 2015 Redskins featured one of the most prolific passing attacks in franchise history. Quarterback Kirk Cousins, named the starter in the middle of the preseason, set single-season team records for attempts (543), completions (379), passing yards (4,166) and 300-yard passing games (seven) while throwing 29 touchdown passes, including at least one in all 16 games. Cousins' success coincided with the emergence of thirdyear tight end Jordan Reed, who finished the season with 87 receptions for 952 yards (both team records for a tight end) with 11 receiving touchdowns.

Gruden assumed control of the Redskins in 2014 and guided the team through a campaign in which three different quarterbacks (Robert Griffin III, Kirk Cousins and Colt McCoy) recorded victories as starters. He installed an offensive system that produced two Pro Bowlers in his first season as tackle Trent Williams and running back Alfred Morris earned repeat berths.

Excluding interim coaches, Gruden, 46 at the time of his hiring, became the team's youngest head coaching hire since hiring eventual Pro Football Hall of Famer Joe Gibbs at 40 years of age in 1981. He became the first Redskins head coach hired directly from an offensive coordinator role on another team since Norv Turner in 1994.

Before joining the Redskins, Gruden spent his previous three seasons as offensive coordinator for the Cincinnati Bengals. In his tenure in Cincinnati, the Bengals averaged 10 wins a season, making three consecutive playoff appearances and earning an AFC North championship in 2013. Members of the Bengals' offense accounted for seven Pro Bowl selections in his three seasons in Cincinnati.

Gruden was tasked with the development of quarterback Andy Dalton, a 2011 second-round pick. In three seasons together, Gruden helped Dalton to a 30-18 regular season record as a starter (.625), as Dalton's 30 wins in that time frame ranked tied for fifth-most among NFL quarterbacks. Dalton's 80 passing touchdowns rank third-most in NFL history for a quarterback in his first three seasons, trailing only Dan Marino (98) and Peyton Manning (85).

Prior to joining the Bengals, Gruden served two years with the Florida Tuskers of the United Football League from 2009-10. In 2009, Gruden served as offensive coordinator as the Tuskers compiled a 6-0 regular season record and earned a UFL championship game berth. In 2010, he assumed the roles of head coach and general manager and led the Tuskers to their second consecutive championship game appearance.

Gruden coached for seven seasons (2002-08) with the Tampa Bay Buccaneers, earning a Super Bowl championship ring as an offensive assistant in 2002. There he worked under his brother, Jon (then the Bucs' head coach), and current Redskins President Bruce Allen (the Bucs' general manager from 2004-08). Gruden helped guide the Buccaneers to the team's first league championship, a 48-21 victory in Super Bowl XXXVII.

Gruden also ranks among the most outstanding players and coaches in the history of the Arena Football League, having won six combined league championships – four as a quarterback and two as a head coach. Gruden played quarterback (2002-03) and served as head coach (2004-08) of the AFL's Orlando Predators while simultaneously working as an offensive assistant with the Buccaneers. In all, Gruden served as head coach of the Predators for nine seasons (1998-2001 and 2004-08), leading the Predators to four championship game appearances and two league titles as



**GRUDEN FOOTBALL TIMELINE** 

1985-88 1989 1990 1990-91 1991-96 1997 1998-2001 2002-08* 2002-03* 2004-08* 2009 2010 2011-13 2015-Pres.	Quarterback Student Assistant Quarterback Quarterback Graduate Assistant Quarterback Offensive Coordinator Head Coach Offensive Assistant Quarterback Head Coach Offensive Coordinator Head Coach Offensive Coordinator Head Coach Offensive Coordinator Head Coach	University of Louisville University of Louisville Barcelona Dragons (WLAF) Sacramento Surge (WLAF) University of Louisville Tampa Bay Storm (AFL) Nashville Kats (AFL) Orlando Predators (AFL) Tampa Bay Buccaneers Orlando Predators Orlando Predators Florida Tuskers (UFL) Florida Tuskers Cincinnati Bengals Washington Redskins
*Held jobs co	ncurrently	

a coach. During a two-year hiatus from coaching the Predators in 2002-03, he returned to the playing field as Orlando's quarterback, leading the Predators to playoff appearances in both seasons.

In his eight seasons as a player in the AFL, Gruden completed 1,673-of-2,775 passes (60.3 percent) for 21,578 yards with 398 touchdowns and 99 interceptions. In addition to his time with Orlando, he spent six seasons (1991-96) at quarterback for the Tampa Bay Storm, winning four AFL titles and being named MVP of ArenaBowl VII in 1993. He was also named the 1992 AFL Most Valuable Player and was honored with induction into the AFL Hall of Fame in 1999.

Gruden played quarterback for four seasons for former Redskins draft pick Howard Schnellenberger at the University of Louisville (1985-88) and was a two-time team MVP.

Gruden was born March 4, 1967, in Tiffin, Ohio. He and his wife, Sherry, have three sons — J.J., Joey and Jack — and a grandson, Trey.

# LEAGUE LEADERS

#### **Redskins Offense**

» Ranks first in the NFC and NFL in receiving yards at catch (2763)
 » Ranks first in the NFC and NFL in pass completions of 25+ yards (39)

 » Ranks first in the NFC and NFL in average rushing yards on second-down (5.48)

» Ranks second in the NFC and NFL in percentage of 3-and-out drives (13.2%)

- » Ranks second in the NFC and NFL in plays of 20+ yards (68)
- » Ranks second in the NFC and NFL in total yards per play (6.39)
- » Ranks second in the NFC and NFL in receiving yards (4391)

» Ranks second in the NFC and NFL in passing yards per game (303.0)

» Ranks second in the NFC and NFL in receiving yards per game [313.6]

» Ranks second in the NFC and third in the NFL in receptions (367)

» Ranks second in the NFC and third in the NFL in receptions per game (26.2)

 Ranks second in the NFC and NFL in percentage of first-down passing plays gaining 4+ yards (60.7%)

 Ranks second in the NFC and third in the NFL in passing yards per attempt (8.09)

» Ranks second in the NFC and third in the NFL in passing yards per play (7.81)

» Ranks tied for second in the NFC and NFL in pass completions of 20+ yards (59)

» Ranks third in the NFC and NFL in total yards per game (406.6)

» Ranks third in the NFC and NFL in second-down conversion percentage (36.6%)

» Ranks third in the NFC and sixth in the NFL in average receiving yards (12.0)

» Ranks third in the NFC and sixth in the NFL in passing yards per completion (11.96)

» Ranks third in the NFC and fourth in the NFL in third-down conversion percentage (44.8%)

» Ranks third in the NFC and fourth in the NFL in average receiving yards at catch (7.5)

» Ranks third in the NFC and fifth in the NFL in pass attempts per game (38.8)

Ranks third in the NFC and fifth in the NFL in pass attempts (543)
 Ranks fourth in the NFC and tied for seventh in the NFL in third-

and-medium conversion percentage (51.1%)

» Ranks fourth in the NFC and NFL in passing first-downs (203)

» Ranks fourth in the NFC and fifth in the NFL in average yards gained on first-down (5.99)

» Ranks fourth in the NFC and tied for seventh in the NFL in thirdand-long conversion percentage (51.1%)

» Ranks fifth in the NFC and NFL in pass completion percentage [67.6%]

» Ranks fifth in the NFC and NFL in first-downs per game (22.0)

 $\,$   $\,$  Ranks fifth in the NFC and tied for fifth in the NFL in total first-downs made (308)

» Ranks fifth in the NFC and 10th in the NFL in points per game (24.6)

» Ranks fifth in the NFC and ninth in the NFL in offensive points scored (339)

» Ranks fifth in the NFC and seventh in the NFL in receiving targets [533]

 $\,$   $\,$   $\,$  Ranks fifth in the NFC and seventh in the NFL in targets per game [38.1]

 $\,$   $\,$  Ranks fifth in the NFC and NFL in percentage of passing first-downs [37.4%]

» Ranks fifth in the NFC and eighth in the NFL in average yards to go on second-down (7.83)

» Ranks fifth in the NFC and NFL in percentage of first-down plays gaining 4+ yards (51.7%)

» Ranks sixth in the NFC and ninth in the NFL in average rushing yards [4.41]

» Ranks sixth in the NFC and 10th in the NFL in percentage of rush attempts gaining 10+ yards (12.5%)

» Ranks tied for sixth in the NFC in rushing touchdowns (13)



» Ranks seventh in the NFC in passing touchdowns (23)

» Ranks tied for seventh in the NFC in rush attempts gaining 10+ yards (41)

» Ranks eighth in the NFC and 10th in the NFL in percentage of rushing first-downs (23.7%)

#### Redskins Defense

 $\,\,$   $\,$  Ranks tied for second in the NFC and tied for third in the NFL in fumbles forced (15)

» Ranks third in the NFC and NFL in tackles for loss (76)

» Ranks tied for third in the NFC and tied for fifth in the NFL in sacks [36]

» Ranks fourth in the NFC and NFL in total tackles (859)

 $\,$   $\,$  Ranks fourth in the NFC and ninth in the NFL in assisted tackles [258]

- » Ranks fifth in the NFC and sixth in the NFL in sack yards (239)
- » Ranks fifth in the NFC and seventh in the NFL in solo tackles (601)

 $\,$   $\,$  Ranks seventh in the NFC and ninth in the NFL in sacks per pass attempt (6.90%)

#### **Redskins Special Teams**

» Ranks first in the NFC and NFL in field goal attempts (38)

» Ranks tied for first in the NFC and NFL for longest punt return (85)

» Ranks second in the NFC and fourth in the NFL in field goals made [31]

» Ranks second in the NFC and fourth in the NFL in percentage of kickoffs for touchbacks (70.4%)

» Ranks second in the NFC and third in the NFL in kicking points (123)

» Ranks second in the NFC and third in the NFL in average punt return vards [12.7]

 Ranks second in the NFC and fifth in the NFL in total punt return yards (304)

» Ranks second in the NFC and third in the NFL in kickoffs for touchbacks (57)

» Ranks second in the NFC and third in the NFL in kickoffs (81)

Ranks third in the NFC and fifth in the NFL in kickoff yards (5056)
 Ranks eighth in the NFC in average starting line position after kick-

off (24.7)

» Ranks eighth in the NFC in average kickoff yards (62.4)

#### Continued on next page

# LEAGUE LEADERS (CONT.)

#### **Redskins Players**

» Will Compton ranks fourth in the NFC and tied for seventh in the NFL in assisted tackles (42)

» Kirk Cousins ranks first in the NFC and NFL in passing yards at catch (2733)

» Cousins ranks tied for first in the NFC and NFL in passing plays of 25+ yards (38)

» Cousins ranks second in the NFC and third in the NFL in pass completions per game (26.1)

» Cousins ranks second in the NFC and third in the NFL in pass completions (366)

» Cousins ranks second in the NFC and third in the NFL in passing yards per attempt (8.04)

» Cousins ranks second in the NFC and NFL in passing yards (4360)
 » Cousins ranks second in the NFC and NFL in passing yards per

game (311.4)

» Cousins ranks second in the NFC and fourth in the NFL in pass attempts (542)

» Cousins ranks third in the NFC and NFL in passing first-downs (202)

» Cousins ranks third in the NFC and fourth in the NFL in average passing yards at catch (7.5)

» Cousins ranks third in the NFC and fifth in the NFL in pass attempts per game (38.7)

 Cousins ranks fourth in the NFC and eighth in the NFL in passing yards per completion (11.91)

» Cousins ranks fifth in the NFC and NFL in pass completion percentage (67.5%)

» Cousins ranks sixth in the NFC and seventh in the NFL in percentage of pass completions resulting in a first-down (37.3%)

» Cousins ranks sixth in the NFC in passing touchdowns (23)

» Cousins ranks eighth in the NFC in yards after catch by a quarterback (1627)

» Jamison Crowder ranks first in the NFC and second in the NFL in average punt return yards (13.1)

» Crowder ranks tied for first in the NFC and NFL in longest punt return (85)

» Crowder ranks second in the NFC and third in the NFL in punt return yards (288)

» Crowder ranks fourth in the NFC and 10th in the NFL in punt returns [22]

» Vernon Davis ranks first in the NFC and fourth in the NFL in average yards after catch amongst tight ends (5.3)

» Davis ranks third in the NFC and eighth in the NFL in average receiving yards amongst tight ends (12.7)

» Davis ranks fifth in the NFC in receiving yards amongst tight ends (646)

» Davis ranks sixth in the NFC in average yards at catch amongst tight ends (7.4)

 Davis ranks eighth in the NFC in yards after catch amongst tight ends (216)

 $\,$  > Pierre Garcon ranks tied for eighth in the NFC in receiving first-downs (46)

 $\,$  > Dustin Hopkins ranks first in the NFC and NFL in field goals attempted [38]

» Hopkins ranks first in the NFC and second in the NFL in kickoffs for touchbacks (57)

» Hopkins ranks second in the NFC and fifth in the NFL in percentage of kickoffs for touchbacks (72.2%)

» Hopkins ranks second in the NFC and fourth in the NFL in field goals made (31)

» Hopkins ranks tied for second in the NFC and tied for fourth in the NFL in total kickoffs (79)

» Hopkins ranks third in the NFC and fifth in the NFL in total kickoff yards (5056)

» DeSean Jackson ranks first in the NFC and second in the NFL in average receiving yards at catch (13.3)

 Jackson ranks second in the NFC and fourth in the NFL in average receiving yards (17.5)

» Jackson ranks fourth in the NFC and sixth in the NFL in longest reception (80)

» Jackson ranks eighth in the NFC in receiving yards at catch (652)
 » Matt Jones ranks second in the NFC and fourth in the NFL in percentage of rushing first-downs (28.3%)

» Jones ranks third in the NFC and seventh in the NFL in percentage of rush attempts gaining 10+ yards [14.1%]

» Jones ranks fifth in the NFC and ninth in the NFL in average rushing yards (4.65)

» Rob Kelley ranks third in the NFC and NFL in rushing yards amongst rookies (595)

» Kelley ranks third in the NFC and NFL in rushing yards per game amongst rookies (45.8)

» Kelley ranks third in the NFC and fourth in the NFL in rush attempts amongst rookies (137)

» Kelley ranks third in the NFC and fourth in the NFL in rush attempts per game amongst rookies (10.5)

» Kelley ranks third in the NFC and fifth in the NFL in longest rush attempt amongst rookies (66)

» Kelley ranks sixth in the NFC in average rushing yards amongst rookies (4.3)

 $\,$  » Ryan Kerrigan ranks third in the NFC and tied for fifth in the NFL in sacks [11]

» Kerrigan ranks third in the NFC and NFL in sack yards (84)

» Kerrigan ranks fourth in the NFC and tied for fourth in NFL in tackles for loss (15)

» Trent Murphy ranks tied for seventh in the NFC in sacks (8)

» Jordan Reed ranks first in the NFC and NFL in receptions per game amongst tight ends (5.5)

» Reed ranks second in the NFC and third in the NFL in receiving yards per game amongst tight ends (58.7)

» Reed ranks third in the NFC and NFL in targets per game amongst tight ends (7.5)

» Reed ranks tied for third in the NFC and tied for fourth in the NFL in receiving first-downs amongst tight ends (39)

» Reed ranks fourth in the NFC and ninth in the NFL in percentage of receptions resulting in a first-down (63.9%)

» Reed ranks fifth in the NFC and seventh in the NFL in receptions amongst tight ends (61)

» Reed ranks fifth in the NFC and eighth in the NFL in receiving yards amongst tight ends (646)

» Reed ranks fifth in the NFC and seventh in the NFL in yards at catch amongst tight ends (416)

» Reed ranks sixth in the NFC and ninth in the NFL in targets amongst tight ends (83)

» Reed ranks seventh in the NFC in yards after catch amongst tight ends (230)

» Reed ranks seventh in the NFC in average receiving yards amongst tight ends (10.6)

» Reed ranks eighth in the NFC in average yards at catch amongst tight ends (6.8)



# NOTES FROM LAST GAME

» The Washington Redskins lost to the Carolina Panthers, 26-15, in front of an announced crowd of 76,689 people at FedExField on Monday.

» The Redskins gained 335 yards of offense, breaking a team record by exceeding 300 yards of offense in an 18th consecutive regular season game, dating back to last season. The stretch surpassed the 17-game mark set across 1987-88 seasons.

» The Redskins have now opened a season with 14 consecutive 300-yard games for the second time in team history (1987).

» The Redskins have now gained 5,692 total net yards this season, moving into eighth-most in a single season in team history.

» The Redskins broke 4,000 net passing yards during the contest and have now reached the 4,000-yard mark in three consecutive seasons for the first time in team history.

» Quarterback Kirk Cousins completed 32-of-47 passes for 315 yards.

» On a 17-yard third down conversion to wide receiver DeSean Jackson, Cousins broke his own team record for passing yards in a single season of 4,166, set in 2015. He now has 4,360 passing yards this season.

» Cousins tied his team record (seven in 2015) for 300-yard passing games in a single season.

» Cousins added to his existing team record for career 300yard passing games with his 19th career 300-yard game, including 18 in regular season play.

» Cousins was held without a touchdown pass, snapping a streak of 12 consecutive games with a touchdown pass, tied for the fifth-longest in team history. It was only the second time in Cousins' 30 regular season games since assuming the starting role in 2015 that he has been held without a touchdown pass in a game.

» Wide receiver DeSean Jackson led the Redskins with 111 yards on a season-high seven receptions.

» Jackson recorded his 11th 100-yard receiving game with the Redskins, tying Ricky Sanders for eighth-most in team history.

» Jackson has now recorded back-to-back 100-yard receiving games for the first time since Weeks 8-9 of the 2014 season.

» Wide receiver Pierre Garçon extended his streak of consecutive regular season games played with a reception to 100, the fifthlongest active streak in the NFL. Seventy-two of the games in Garçon's streak have come with Washington, the third-longest streak by a member of the Redskins since the 1970 merger.


» Garçon tied for the team lead with seven receptions, gaining 78 yards.

» With his first reception of the game, Garçon tied Art Monk (four, 1988-91) for the most consecutive 65-catch seasons in team history.

» Running back Robert Kelley recorded his sixth rushing touchdown of the season on a five-yard touchdown run in the second quarter, tying Andy Farkas (six in 1938) for fifth-most by a rookie in franchise history.

» The touchdown by Kelley was the culmination of a sevenplay, 89-yard drive. The Redskins now have six scoring drives of 89 yards or more in 2016.

» Kelley has now recorded a rushing touchdown in consecutive games for the first time in his career.



» Kelley recorded a then-career-long 17-yard reception in the second quarter and then set a new long with a 22-yard reception later on the drive.

» Kelley posted season highs in receptions (four) and receiving yards (47).

» Tight end Vernon Davis caught four passes for 23 yards.

» On his second reception of the game, an 11-yard gain, Davis became the 12th tight end in NFL history to record 500 career receptions.

» During the contest, Davis (502) passed Ben Coates and Todd Heap (499 each) for 12th on the NFL's list of career receptions by a tight end.

» Kicker Dustin Hopkins converted all three field goal attempts to add to his single-season career high for made field goals (31).

» With nine points, Hopkins entered the Top 10 in points in a single season in franchise history (including both kickers and position players). His 123 points this season rank seventh in a single season in team history.

» Hopkins tied John Hall (237) for seventh on the franchise's list of career points by a kicker.

» With his three field goals, Hopkins pushed his field goal total this season to 31, tying Graham Gano (31 in 2011) and Chip Lohmiller (31 in 1991) for second-most in team history. He is two field goals shy of tying Mark Moseley's team record of 33, set in 1983.

» On a 43-yard field goal in the first quarter, Hopkins broke his single-season career high for points (114 in 2015).

# NOTES FROM LAST GAME (CONT.)

» With a 26-yard field goal in the fourth quarter, Hopkins passed Sam Baker and John Hall (54 each) for seventh on the team's alltime made field goals list.

» Hopkins has now kicked three or more field goals in six games this season, tying Graham Gano (six in 2011) for second-most threefield-goal games in a season in team history.

» Punter Tress Way averaged 47.7 yards on a season-high-tying six punts.

» Cornerback Bashaud Breeland recorded three passes defensed, a season high.

» Linebacker Ryan Kerrigan started his 94th consecutive game, the second-longest active streak among active NFL linebackers. Kerrigan has not missed a start in his NFL career.

» Defensive end Chris Baker recorded the team's first sack, pushing his season total to 4.5.

» The Redskins recorded a sack in a 22nd consecutive regular season game, dating back to last season. Washington's active streak entered the week ranking first in the NFC and fourth in the NFL (Denver, 30; Dakland, 27; Cincinnati, 26).

» The Redskins pushed their regular season sack streak to 22 games for the first time since a 30-game span across the 2008-10 seasons.

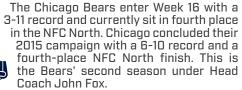
» Linebacker Martrell Spaight made his first career start.

» Head Coach Jay Gruden won a replay challenge on a pass to wide receiver DeSean Jackson in the third quarter. The Redskins have now won replay reviews in consecutive games for the first time this season.

# PANTHERS DEF. REDSKINS, 26-15

	Panthers	Redskins
TOTAL FIRST DOWNS	22	18
By Rushing	6	2
By Passing	15	14
By Penalty	1	2
THIRD DOWN EFFICIENCY	4-15-27%	2-12-17%
FOURTH DOWN EFFICIENCY	0-0-0%	1-1-100%
TOTAL NET YARDS	438	335
Total Offensive Plays (inc. times thrown passing)	] 72	61
Average gain per offensive play	6.1	5.5
NET YARDS RUSHING	148	29
Total Rushing Plays	33	13
Average gain per rushing play	4.5	2.2
Tackles for a loss-number and yards	3-8	2-3
NET YARDS PASSING	290	306
Times thrown - yards lost attempting to pass	2-10	1-9
Gross yards passing	300	315
PASS ATTEMPTS-COMPLETIONS-HAD INTERCEPTED	37-21-0	47-32-1
Avg gain per pass play (inc.# thrown passing)	7.4	6.4
KICKOFFS Number-In End Zone-Touchbacks	7-6-5	5-4-3
PUNTS Number and Average	6-34.7	6-47.7
Had Blocked	D	O
FGs - PATs Had Blocked	0-0	0-0
Net Punting Average	32.3	37.8
TOTAL RETURN YARDAGE (Not Including Kickoffs)	96	14
No. and Yards Punt Returns	5-59	3-14
No. and Yards Kickoff Returns	2-31	2-33
No. and Yards Interception Returns	1-37	0-0
PENALTIES Number and Yards	6-62	7-70
FUMBLES Number and Lost	1-0	2-2
TOUCHDOWNS	2	1
Rushing	0	1
Passing	2	0
EXTRA POINTS Made-Attempts	2-2	0-1
Kicking Made-Attempts	2-2	0-1
FIELD GOALS Made-Attempts	4-5	3-3
RED ZONE EFFICIENCY	1-4-25%	1-3-33%
GOAL TO GO EFFICIENCY	1-2-50%	1-3-33%
SAFETIES	0	D
FINAL SCORE	26	15
TIME OF POSSESSION	34:39	25:21

# THE OPPONENT



In his first season with the team, quarterback Matt Barkley has assumed the starting quarterback role. Barkley was drafted out of USC by the Philadelphia Eagles in the fourth round of the 2013 NFL Draft (No. 98 overall).

In five games this season, Barkley has completed 95-of-162 pass attempts (58.6 percent) for 1,163 yards with six touchdowns and seven interceptions.

Running back Jordan Howard leads the Bears in both rushing attempts and rushing yards. Howard has posted 211 rushing attempts for 1,059 yards and six touchdowns. Running back Jeremy Langford ranks second on the team with three rushing touchdowns on 45 carries.

Wide receiver Cameron Meredith leads Chicago's receiving corps in receptions (53) this season and has recorded 692 yards and three touchdowns catches. In his fifth season with the team, Alshon Jeffrey leads the team in receiving yards (719) on 46 receptions with two receiving touchdowns. Tight end Zach Miller leads the team with four touchdown receptions.

Linebacker Jerrell Freeman has recorded a team-high 91 (69 solo) tackles. Safety Harold Jones-Quartey trails Freeman with 61 total tackles on the season (50 solo). Linebacker Willie Young leads the Bears with 7.5 sacks this season, followed closely by defensive end Akiem Hicks and linebacker Leonard Floyd with 7.0 sacks apiece.

Kicker Connor Barth has made 17-of-21 field goal attempts (81.0 percent) this season, while punter Patrick O'Donnell has averaged 43.8 yards per punt on 64 punts in 2016.

On punt returns, Eddie Royal has returned 19 punts for 166 yards (8.7 avg.) and one touchdown. Kick returner Deonte Thompson has returned 30 kickoffs for 650 yards (21.7 avg.) this season.

### 2016 LEAGUE RANKINGS

<b>REDSKINS</b>	<b>DFFENSE</b>	BEARS
10	Pts/Game	29
2	Yds/Play	7
3	Yds/Game	15
18	Rush Yds/Game	22
2	Pass Yds/Game	14
4	3rd Down Pct.	23
21	Timo of Down	20
21	Time of Poss.	29
<b>REDSKINS</b>	DEFENSE	<b>EAGLES</b>
24	Pts/Game	16
23	Yds/Play	10
29	Yds/Game	9
22	Rush Yds/Game	23
26	Pass Yds/Game	6
30	3rd Down Pct.	14

### JOHN FOX

Head Coach John Fox is in his second season with the Chicago Bears and his 28th season in the NFL. Fox was named to the head coaching position prior to the 2015 season, becoming the 15th head coach in franchise history. In his first season with Chicago, the Bears concluded their 2015 campaign with a 6-10 record and fourth place finish in the NFC North.

Prior to joining the Bears, Fox served as head coach of the Denver Broncos for four seasons (2011-14). Under Fox's tutelage, Denver won four division titles. Fox led Denver to a 12-4 regular sea-



son record in 2014. They would finish in the top 5 in total offense (fourth) and defense (third), becoming the only team that season to do so. In 2013, the Broncos were the top ranked AFC team for the second season in a row finishing their campaign with a 13-3 regular season record. That same season, Denver would advance to their first Super Bowl appearance in 15 years.

In just his second season with the team, Fox and the Broncos finished their 2012 run with 11 consecutive wins by a margin of at least seven points. They became only the third team in NFL history to reach this mark. In his first season with the Broncos in 2011, the team secured the AFC West title and a playoff victory for the first time in six years. He became the third head coach in the NFL since the 1970 merger to take over a team with four or fewer wins the previous season and advance to win a division title and playoff game in their next season.

Fox became head coach of the Carolina Panthers in 2002 where he remained for nine seasons (2002-2010). The Panthers were 1-15 in the season prior to Fox and improved to 7-9 in Fox's first year with the team. In the 2003 season Fox led the Panthers to an 11-5 record, NFC Championship and a trip to Super Bowl XXXVIII. Fox became one of three coaches (Vince Lombardi and Bill Parcells) in NFL history to inherit a one-win team and advance to the postseason in two years.

Prior to joining Carolina, Fox spent the previous five seasons as the defensive coordinator for the New York Giants (1997-2001). They would make two playoff appearances during his period with the franchise including advancing to Super Bowl XXXV in the 2000 season.

In 1996, Fox served as a consultant for the St. Louis Rams following his time as defensive coordinator for the Oakland Raiders (1994-95). Before joining the Raiders, Fox was a secondary coach for two seasons with the San Diego Chargers (1992-93). In just his first season with the organization San Diego won the AFC West title posting an 11-5 regular season record. He spent three seasons prior to his time with the Raiders as a secondary coach for the Pittsburgh Steelers (1989-91).

Before becoming a coach in the NFL, Fox coached at the collegiate level for 10 years. In 1978, he got his start in coaching as a graduate assistant at his alma mater, San Diego State. He then worked as a defensive backs/secondary coach at U.S. International in 1979. For the next five seasons Fox coached at Boise State (1980), Long Beach State (1981), Utah (1982), Kansas (1983), and Iowa State (1984). In 1985, Fox joined the coaching staff of the Los Angeles Express, a team of the former USFL (United States Football League). Fox returned to collegiate coaching as a defensive coordinator/secondary coach at the University of Pittsburgh (1986-88)

Fox began his collegiate career at Southwestern Junior College for two seasons (1974-75) where he played at the defensive back position. He transferred to San Diego State after the 1975 season where he graduated with a bachelor's degree in physical education and a credential in teaching secondary education.

Native of Virginia Beach, Va., Fox and his wife, Robin, have three sons: Matthew, Mark, and Cody, and a daughter, Halle.

# NOTABLE REDSKINS/BEARS CONNECTIONS

#### \*\*Current practice squad and reserve lists not included\*\*

#### Former Bears on Redskins:

Quarterbacks Coach Matt Cavanaugh (1997-98, 13-14) Defensive Backs Coach Perry Fewell (2005) Head Strength and Conditioning Coach Mike Clark (2013-14) LB Mason Foster (2015 offseason) DL Ziggy Hood (2015) WR Rashad Ross (2014)

#### Former Redskins on Bears:

Quarterbacks Coach Dave Ragone (2015) Assistant Special Teams Coach Richard Hightower (2010-13) WR Joshua Bellamy (2013) TE Logan Paulsen (2010-15) CB Tracy Porter (2014)

#### Bears from the D.C./Maryland/Virginia area:

Head Coach John Fox (Virginia Beach, Va.) S Adrian Amos (Baltimore, Md.) K Connor Barth (Arlington, Va.) TE Daniel Brown (Windsor, Va.) NT Eddie Goldman (Washington, D.C.) S DeAndre Houston-Carson (Woodford, Va.) T Bobby Massie (Lynchburg, Va.) WR Eddie Royal (Alexandria, Va.)

#### **Redskins from Illinois:**

Special Teams Coordinator Ben Kotwica (Tinley Park) Offensive Line Coach Bill Callahan (Chicago) Assistant Offensive Line Coach Kevin Carberry (Chicago)

#### Bears who went to college in the D.C./Maryland/Virginia area:

TE Daniel Brown (James Madison) S DeAndre Houston-Carson (William & Mary) WR Eddie Royal (Virginia Tech)

#### Redskins who went to college in Illinois:

Offensive Line Coach Bill Callahan (Benedictine University) LB Houston Bates (Started career at Illinois)

#### Notable Pro Connections:

Head Coach Jay Gruden, Offensive Coordinator Sean McVay, Wide Receivers Coach Ike Hilliard, Assistant Special Teams/Special Projects Bret Munsey and Assistant Strength and Conditioning Coach Chad Englehart worked with Bears Assistant Offensive Line Coach Ben Wilkerson for the Florida Tuskers of the UFL in 2009.

Assistant Special Teams Coach Bradford Banta worked with Bears Defensive Coordinator Vic Fangio for the Indianapolis Colts in 1999.

Wide Receivers Coach Ike Hilliard worked with Bears Head Coach John Fox for the New York Giants from 1997-01. Hilliard played wide receiver while Fox served as the Defensive Coordinator.

Wide Receivers Coach Ike Hilliard played with Bears Assistant Defensive Backs Coach Sam Garnes for the New York Giants from 1997-01.

Defensive Quality Control Chad Grimm and CB Greg Toler worked with Bears LB Sam Acho (2011-12) and Bears RT Bobby Massie (2012) for the Arizona Cardinals.

S Duke Ihenacho played for Bears Head Coach John Fox, Bears Special Teams Coordinator Jeff Rodgers and Bears Assistant Defensive Backs Coach Sam Garnes for the Denver Broncos from 2012-14.

S Duke Ihenacho played with Bears CB Tracy Porter (2012), Bears K Connor Barth (2014) and Bears DL Mitch Unrein (2012-14) for the Denver Broncos.

WR Rashad Ross worked with Bears Offensive Coordinator Dowell Loggains for the Tennessee Titans in 2013.

WR Rashad Ross worked with Bears Quarterbacks Coach Dave Ragone for the Tennessee Titans in 2013.

T Ty Nsekhe worked with Bears Tight Ends Coach Frank Smith for the New Orleans Saints in 2014.

TE Derek Carrier (2013-14), TE Vernon Davis (2011-14), DE Ricky Jean Francois (2011-12), QB Colt McCoy (2013) and S Donte Whitner Sr. (2011-13) worked with Bears Defensive Coordinator Vic Fangio and Bears Defensive Backs Coach Ed Donatell for the San Francisco 49ers.

DL Cullen Jenkins worked with Bears Defensive Backs Coach Ed

Donatell for the Green Bay Packers in 2003.

Special Teams Coordinator Ben Kotwica worked with Bears Defensive Backs Coach Ed Donatell for the New York Jets in 2007.

Assistant Special Teams Coach Bradford Banta worked with Bears Linebackers Coach Glenn Pires for the Detroit Lions from 2001-02.

DE Chris Baker (2009) and S Duke Ihenacho (2012-14) worked with Bears Defensive Line Coach Jay Rodgers for the Denver Broncos.

LS Nick Sundberg worked with Bears Head Coach John Fox and Special Teams Coordinator Jeff Rodgers for the Carolina Panthers in 2009.

S Donte Whitner Sr. worked with Bears Assistant Special Teams Coach Richard Hightower for the Cleveland Browns in 2014.

TE Vernon Davis worked with Bears Assistant Special Teams Coach Richard Hightower for the San Francisco 49ers in 2015.

Defensive Coordinator Joe Barry (2009) and LB Mason Foster (2011-12) worked with Bears K Connor Barth for the Tampa Bay Buccaneers.

LB Mason Foster played with Bears CB Johnthan Banks for the Tampa Bay Buccaneers from 2013-14.

LB Mason Foster played with Bears OL Ted Larsen for the Tampa Bay Buccaneers from 2011-13.

WR DeSean Jackson played with Bears QB Matt Barkley for the Philadelphia Eagles in 2013.

K Dustin Hopkins and T Ty Nsekhe played with Bears DL Akiem Hicks for the New Orleans Saints in 2014.

WR Rashad Ross played with Bears OL Eric Kush for the Kansas City Chiefs in 2013.

S Will Blackmon (2013-14) and DL Ziggy Hood (2014) played with Bears DB Chris Prosinski for the Jacksonville Jaguars.

DE Chris Baker (2009) and C Kory Lichtensteiger (2008) played with Bears WR Eddie Royal for the Denver Broncos.

Defensive Coordinator Joe Barry (2012-14) and Defensive Quality Control Chad Grimm (2013-14) worked with Bears WR Eddie Royal for the San Diego Chargers.

#### Notable College Connections:

Offensive Coordinator Sean McVay worked with Bears Tight Ends Coach Frank Smith for Miami University from 2004-05.

Inside Linebackers Coach Kirk Olivadotti worked with Bears DL Cornelius Washington (2011-12) and Bears LB Leonard Floyd for Georgia in 2013.

RB Mack Brown and TE Jordan Reed worked with Bears Running Backs Coach Stan Drayton for Florida in 2010.

S Will Blackmon worked with Bears Offensive Line Coach Dave Magazu for Boston College in 2002.

WR Ryan Grant (2012-13) and RB Robert Kelley (2012-15) worked with Bears Wide Receivers Coach Curtis Johnson for Tulane.

LB Trent Murphy worked with Bears Defensive Coordinator Vic Fangio for Stanford in 2010.

QB Colt McCoy played with Bears LB Sam Acho for Texas from 2007-09. LB Preston Smith played with Bears CB Johnthan Banks for Mississippi State from 2011-12.

RB Mack Brown (2012-14), CB Quinton Dunbar (2012-14), RB Matt Jones (2012-14) and TE Jordan Reed (2012) played with Bears DE Jonathan Bullard for Florida.

RB Mack Brown (2010-11), CB Quinton Dunbar (2011) and TE Jordan Reed (2009-11) played with Bears WR Deonte Thompson for Florida.

K Dustin Hopkins and RB Chris Thompson played with Bears NT Eddie Goldman for Florida State in 2012.

QB Nate Sudfeld played with Bears RB Jordan Howard for Indiana in 2015.

P Tress Way (2009-12) and T Trent Williams (2009) played with Bears DB Demontre Hurst for Oklahoma.

K Dustin Hopkins and RB Chris Thompson played with LB Christian Jones for Florida State from 2010-12.

LB Terence Garvin played with Bears LB Nick Kwiatkoski for West Virginia in 2012.

QB Kirk Cousins played with Bears RB Jeremy Langford for Michigan State from 2010-11.

Defensive Coordinator Joe Barry (2010-11) and Public Relations Intern Kevin Brooks (2012) worked with Bears QB Matt Barkley for USC.

# SERIES HISTORY

Saturday's matchup between the Redskins and Bears will mark the 50th meeting between the two teams all-time, dating back to Oct. 30, 1932, when the Bears and Boston Braves played to a 7-7 tie.

The Redskins hold a 25-23-1 advantage in the all-time series, including a 21-20-1 mark in regular season play. The Redskins are currently riding a six-game winning streak against the Bears, the Redskins' longest active streak against any opponent.

The Redskins defeated the Bears, 24-21, at Soldier Field last season. The 2015-16 seasons will mark the first time the Redskins will play at Soldier Field in back-to-back years since 2003-04.

Included below are the 49 previous games contested between the Redskins and Bears:

Date	Game	Result
10/30/1932	vs. Chicago	7-7
10/1/1933	at Chicago	7-0 L
11/5/1933	vs. Chicago	10-0 W
11/11/1934	vs. Chicago	21-0 L
11/10/1935	vs. Chicago	30-14 L
11/15/1936	vs. Chicago	26-0 L
12/12/1937**	at Chicago	28-21 W
11/13/1938	at Chicago	31-7 L
11/17/1940	vs. Chicago	7-3 W
12/8/1940**	vs. Chicago	73-0 L
11/16/1941	at Chicago	35-21 L
12/13/1942**	vs. Chicago	14-6 W
11/21/1943	vs. Chicago	21-7 W
12/26/1943**	at Chicago	41-21 L
11/18/1945	vs. Chicago	28-21 W
11/17/1946	at Chicago	24-20 L
10/26/1947	vs. Chicago	56-20 L
11/28/1948	at Chicago	48-13 L
11/20/1949	vs. Chicago	31-21 L
11/4/1951	vs. Chicago	27-0 L
11/15/1953	vs. Chicago	27-24 L
12/1/1957	at Chicago	14-3 W
10/25/1964	vs. Chicago	27-20 W
9/15/1968	at Chicago	38-28 W
11/14/1971	at Chicago	16-15 L
12/15/1974	vs. Chicago	42-0 W
10/3/1976	at Chicago	33-7 L
12/16/1978	vs. Chicago	14-10 L
11/9/1980	at Chicago	35-21 L
10/11/1981	at Chicago	24-7 W
12/30/1984**	vs. Chicago	23-19 L
9/29/1985	at Chicago	45-10 L
1/3/1987**	at Chicago	27-13 W
1/10/1988**	at Chicago	21-17 W
11/13/1988	vs. Chicago	34-14 L
11/26/1989	vs. Chicago	38-14 W
12/9/1990	vs. Chicago	10-9 W
10/6/1991	at Chicago	20-7 W
9/8/1996	vs. Chicago	10-3 W
11/2/1997	at Chicago	31-8 W
10/31/1999	vs. Chicago	48-22 W
12/23/2001	vs. Chicago	20-15 L
12/21/2003	at Chicago	27-24 L
10/17/2004	at Chicago	13-10 W
9/11/2005	vs. Chicago	9-7 W
12/6/2007	vs. Chicago	24-16 W
10/24/2010	at Chicago	17-14 W
10/20/2013	vs. Chicago	45-41 W
12/13/2015	at Chicago	24-21 W
_,,,		

\*\* Playoff game

# COMMUNITY SPOTLIGHT

#### Washington Redskins Charitable Foundation Hosts Annual Skins Santa Shoppe

The Washington Redskins Charitable Foundation hosted its annual Skins Santa Shoppe for more than 200 local children that were treated to a special afternoon at FedExField.

#### By Perry Mattern, Redskins.com

Candy canes and Christmas trees transformed the club level of FedExField to a winter wonderland for the Washington Redskins Charitable Foundation's (WRCF) annual Skins Santa Shoppe event on Tuesday, Dec. 13.

With support from a variety of 'elves', including nine Redskins players, four cheerleaders, members of the U.S. Marine Corps, wives of Redskins players and coaches along with volunteers from Applebee's Bar & Grill and Amphora Bakery, more than 200 elementary school children from District of Columbia Public Schools, Fairfax County Public Schools and Prince George's County Public Schools were able to celebrate Christmas a few weeks early.

Among the players in attendance were offensive linemen Brandon Scherff, Arie Kouandjio and Isaiah Williams, kicker Dustin Hopkins, quarterback Colt McCoy, linebacker Houston Bates, wide receiver Ryan Grant and defensive backs Lee Hightower and Tye Smith. The players teamed up to first serve lunch provided by Applebee's and Potomac Family Dining Group, before leading students through four festive holiday stations.

From the beginning of the day, the excitement was obvious from the children, who shouted, "Hail to the Redskins," and cheered as the players and cheerleaders were introduced. There were multiple exclaims of, "This is the best day ever!" throughout the afternoon.

"It's been a blast seeing these kids just enjoy the day like this," Scherff said while his group decorated cupcakes.

Northpole Cupcake Decorating, presented by Amphora Bakery, was one of the three stations on the club level at FedExField. Students also decorated players and Marines as human Christmas trees complete with lights and garland, and visited the Candy Cane Forest where students dressed up with different masks and props for a holiday photo booth before making their own candy cane ornament to take home.

Most of the excitement came in the Redskins locker room, where Santa Claus was waiting to help students find their personalized gifts, tucked away in the Redskins' lockers. Marines and cheerleaders assisted in making sure each student found their locker before everyone opened presents simultaneously, setting off a series of cheers and squeals as Barbies, basketballs, board games and more were unwrapped.

"It's the holiday season and not everybody is as fortunate as others," Bates said. "Any time we can put a smile on their faces during the holiday season, it's very important. It's special to me. It's my favorite event – I came last year – it's really special to be helping the community."

The event hit especially close to home for Kouandijo, who grew up in Prince George's County, and is now able to give back to an area he knows so well.

"It's crazy, I'm meeting little kids from my backyard," Kouandjio said. "I don't live too far from here. I live 20 minutes from here and these kids all go to school a few minutes from here. I don't know really how to explain it."

The common theme among the players was the joy of being able to see the smiles that were on each child's face as they opened up presents or decorated cupcakes.

"It feels good," Scherif said of seeing the smiling faces. "If you can make one kid's day, you're having a pretty good day."

# SERIES SUPERLATIVES

#### **REDSKINS**

#### PASSING

Completions Attempts Yards TDs	30 47 401 4	Mark Rypien, 11/26/89 Mark Rypien, 11/26/89 Mark Rypien, 11/26/89 3 Times Last Time: Mark Rypien, 11/26/89

#### RUSHING

Attempts	36	Clinton Portis, 10/17/04
Yards	171	Clinton Portis, 10/17/04
TDs	3	Roy Helu Jr., 10/20/13

\_ \_

#### RECEIVING

Receptions	10	Art Monk, 12/30/84
Yards	152	Art Monk, 11/26/89
TDs	З	Pat Richter, 09/15/68

#### DEFENSE

Sacks3.5Rich Milot, 12/30/84Interceptions4DeAngelo Hall, 10/24/10

### **BEARS**

#### PASSING

Completions	33	Billy Wade, 10/25/64
Attempts	57	Billy Wade, 10/25/64
Yards	321	Billy Wade, 10/25/64
TDs	3	4 Times
		Last Time: Cade McNown, 10/31/99

#### RUSHING

Attempts32Anthony Thomas, 12/21/03Yards141Anthony Thomas, 12/21/03TDs3Matt Forte, 10/20/13

З

З

#### RECEIVING

Receptions	13	Mike Ditka, 10/25/64
Yards	168	Mike Ditka, 10/25/64
TDs	2	2 Times
		Last Time: Marcus Robinson, 10/31

#### DEFENSE

Sacks	
Interceptions	

Richard Dent, 12/30/84 Mark Carrier, 12/09/90

# CAREER STATS VS. BEARS

#### **Projected Offensive Starters**

**QB Kirk Cousins (one game):** 24-of-31, 300 yards, 1 TD 4 att., 13 yards, 1 TD

**RB Robert Kelley:** First game vs. Bears

WR DeSean Jackson (six games): 23 rec., 292 yards, 2 TD 7 att., 70 yards

WR Pierre Garçon (two games): 10 rec., 110 yards

WR Jamison Crowder (one game): 1 rec., 13 yards

**TE Jordan Reed (two games):** 18 rec., 254 yards, 2 TD

> Projected Defensive Starters (Stats according to STATS, INC.)

**DE Ricky Jean Francois (two games):** 2 tackles (2 solo)

DL Ziggy Hood (two games): 2 tackles (2 solo)

**DE Chris Baker (two games):** 4 tackles (4 solo), 1 sack

LB Preston Smith (one game): 1 tackles (1 solo)

LB Will Compton (one game): 4 tackles (4 solo)

LB Mason Foster (three games): 14 tackles (13 solo)

LB Ryan Kerrigan (two games): 7 tackles (5 solo), 1.5 sacks

CB Josh Norman (two games): 8 tackles (6 solo), 1 INT, 1 PD

/99

**CB Bashaud Breeland (one game):** 5 tackles (4 solo), 1 PD

S Will Blackmon (four games): 2 tackles (2 solo), 1 FR

**S Donte Whitner Sr. (three games):** 21 tackles (19 solo)

# TALE OF THE TAPE

# <u>OFFENSE</u>

#### **DEFENSE**

REDSKINS		BEARS	REDSKINS		BEARS
345	Points	248	343	Points	320
63	Points in 1st Quarter	42	65	Points in 1st Quarter	46
81	Points in 2nd Quarter	81	117	Points in 2nd Quarter	98
86	Points in 3rd Quarter	52	60	Points in 3rd Quarter	77
115	Points in 4th Quarter	73	101	Points in 4th Quarter	99
37	Offensive Touchdowns	25	37	Offensive Touchdowns	31
13	Rushing TDs	9	17	Rushing TDs	13
23	Passing TDs	16	20	Passing TDs	18
1	Return TDs	3	3	Return TDs	2
31	Field Goals	17	22	Field Goals	30
5692	Yards From Scrimmage	4923	5256	Yards From Scrimmage	4696
406.6	Yards Per Game	351.6	375.4	Yards Per Game	335.4
891	Total Plays	841	915	Total Plays	886
6.4	Avg. Per Play	5.9	5.7	Avg. Per Play	5.3
17/8	Fumbles/Lost	22/9	22/8	Fumbles/Lost	13/3
10	Had Intercepted	12	8	Had Intercepted	7
78/174	Third-down Conversions	61/166	84/181	Third-down Conversions	71/185
44.8	Third-down Percentage	36.7	46.4	Third-down Percentage	38.4
7/13	Fourth-down Conversions	2/11	8/14	Fourth-down Conversions	10/12
53.8	Fourth-down Percentages	18.2	57.1	Fourth-down Percentages	83.3
98/794	Penalties/Yards	100/866	91/929	Penalties/Yards	94/871
29:48	Time of Possession Avg.	28:03	30:12	Time of Possession Avg.	31:57
	PASSING			PASSING	
543	Pass Attempts	499	522	Pass Attempts	467
367	Pass Completions	310	346	Pass Completions	299
67.6	Completion Percentage	62.1	66.3	Completion Percentage	64.0
4391	Passing Yards	3667	3880	Passing Yards	3308
313.6	Avg. Yards/Game	261.9	277.1	Avg. Yards/Game	236.3
23	Passing Touchdowns	16	20	Passing Touchdowns	18
10	Interceptions	12	8	Interceptions	7
98.5	Rating	85.1	94.7	Rating	91.6
19	Times Sacked	25	36	Times Sacked	37
39	Completions of 25+ yards	23	28	Completions of 25+ yards	23
	RUSHING			RUSHING	
329	Rush Attempts	317	357	Rush Attempts	382
1450	Rush Yards	1412	1615	Rush Yards	1618
4.4	Yards Per Carry	4.5	4.5	Yards Per Carry	4.2
103.6	Yards Per Game	100.9	115.4	Yards Per Game	115.6
13	Touchdowns	9	17	Touchdowns	13
78	First Downs	73	94	First Downs	84
41	Rushes of 10+ yards	41	47	Rushes of 10+ yards	42
	RECEIVING			RECEIVING	
367	Receptions	310	346	Receptions	299
4391	Receiving yards	3667	3880	Receiving yards	3308
12.0	Yards Per Catch	11.8	11.2	Yards Per Catch	11.1
313.6	Yards Per Game	261.9	277.1	Yards Per Game	236.3
23	Touchdowns	16	20	Touchdowns	18
203	First Downs	185	197	First Downs	164
39	Receptions of 25+ yards	23	28	Receptions of 25+ yards	23

# LAST MEETING

#### Redskins 24, Bears 21

Associated Press Dec. 13, 2015

CHICAGO -- Kirk Cousins and the Washington Redskins figured they had to get a road win somewhere to have a chance of winning their division.

They found what they were looking for in Chicago. And they can thank another late field goal miss by Robbie Gould.

Cousins threw for 300 yards and a touchdown Sunday, and the Redskins hung on for a 24-21 victory over the Bears after Gould missed a 50-yard field goal.

Washington (6-7) remained tied with Philadelphia for the NFC East lead and moved a half-game ahead of the New York Giants, who play Miami on Monday.

The Redskins went ahead by three early in the fourth quarter on Dustin Hopkins' 47-yard field goal and stopped a nine-game road losing streak dating to last season.

"It feels good to win, especially on the road," Cousins said. "It's not an easy thing to do. It felt like it took the whole team. It took special team plays, defense plays, offensive plays, it took a lot of different guys making plays, contributing to finding a way."

It also took one big miss by a slumping kicker who for more than a decade has been as reliable as they come. But after making all 15 attempts in his first six games, Gould is 11 of 17, three of those misses coming the past two weeks.

The Bears (5-8) were in position to score after Jay Cutler hit Alshon Jeffery with a 50-yard pass to on the Washington 35. Gould, who missed the potential winner at the end of regulation in last week's overtime loss to San Francisco, got a chance to redeem himself. But his 50-yarder sailed wide right with 1:40 left, giving Chicago its second straight loss.

"The wind was at my back, the wind was blowing right to left," Gould said. "It was in perfect range. I could have probably kicked from 61 going that way, 60-ish maybe. They got in range. I've got to make it."

Cousins completed 24 of 31 passes on a soggy but unusually warm 62-degree afternoon. Jordan Reed had 120 yards receiving and a touchdown. Alfred Morris ran for a TD in the Redskins' first road win since they beat Dallas on Oct. 27, 2014.

Now that they finally came out on top away from home, the Redskins will try to do something else for the first time this season -win two in a row. They last did that when they took out Tennessee at home and won at Dallas last season.

"We have everything we want still in front of us," coach Jay Gruden said. "It keeps us alive, it keeps our heart beeping, heart pumping, guys should be excited to come back to work on Monday."

The Bears showed some spark after a sluggish start, but came up short once again in yet another home loss. After their playoff hopes were all but dashed against San Francisco, on Sunday they fell to 1-6 at Soldier Field.

Jay Cutler threw for 315 yards and two touchdowns after a gutwrenching week for his family.

A body believed to be that of his brother-in-law Michael Cavallari was discovered Thursday in southern Utah. Cutler is married to reality TV personality Kristin Cavallari.

Jeffery caught six passes for 107 yards and a touchdown. Zach Miller added 85 yards receiving and a TD. Matt Forte ran for the tying score in the third quarter, but for the fourth time this season, the Bears lost by three points or less. "It's Groundhog's Day," Cutler said. "I mean, we're right there. Sometimes we make a play, other times we're not making the play."

Washington grabbed a 21-7 lead early in the third quarter when Cousins fired a 5-yard strike to Reed, capping a 10-play drive. But in a flash, the Bears tied it.

They drove 80 yards for their first third-quarter touchdown of the season, with Cutler connecting with Miller from the 9.

Kyle Fuller stepped in front of what appeared to be an underthrown pass by Cousins at the Washington 30 and returned it to the 21. Forte then scored on a 7-yard run to tie it with 1:24 remaining, a scenario that seemed far-fetched after Washington scored touchdowns on its first two possessions.

Game notes: Coach Jay Gruden said WR DeSean Jackson was a bit sore after he hurt his knee making a catch as he dived out of bounds in the fourth quarter. ... Redskins TE Derek Carrier exited with a right knee injury in the first quarter and will have an MRI on Monday. ... Bears WR Eddie Royal had just one reception for 15 yards after missing five games with a knee injury.

#### **REDSKINS DEF. BEARS, 24-21**

Redskir	ns Bears
TOTAL FIRST DOWNS 24	20
By Rushing 10	4
By Passing 13	14
By Penalty 1	2
THIRD DOWN EFFICIENCY 7-12-58	3% 5-11-45%
FOURTH DOWN EFFICIENCY 0-0-05	% 0-0-0%
TOTAL NET YARDS 374	377
Total Offensive Plays (inc. times thrown passing) 67	56
Average gain per offensive play 5.6	6.7
NET YARDS RUSHING 99	87
Total Rushing Plays 33	22
Average gain per rushing play 3.0	4.0
Tackles for a loss-number and yards 4-8	2-2
NET YARDS PASSING 275	290
Times thrown - yards lost attempting to pass 3-25	3-25
Gross yards passing 300	315
PASS ATTEMPTS-COMPLETIONS-HAD INTERCEPTED 31-24-	1 31-19-0
Avg gain per pass play (inc.# thrown passing) 8.1	8.5
KICKOFFS Number-In End Zone-Touchbacks 5-4-3	4-4-2
PUNTS Number and Average 4-43.0	) 5-45.6
Had Blocked O	0
FGs - PATs Had Blocked 0-0	0-0
Net Punting Average 34.0	40.2
TOTAL RETURN YARDAGE (Not Including Kickoffs) 7	25
No. and Yards Punt Returns 2-7	1-16
No. and Yards Kickoff Returns 2-44	2-38
No. and Yards Interception Returns 0-0	1-9
PENALTIES Number and Yards 8-63	7-79
FUMBLES Number and Lost 1-0	1-1
TOUCHDOWNS 3	3
Rushing 2	1
Passing 1	2
EXTRA POINTS Made-Attempts 3-3	3-3
Kicking Made-Attempts 3-3	3-3
FIELD GDALS Made-Attempts 1-1	0-1
RED ZONE EFFICIENCY 3-3-100	
GOAL TO GO EFFICIENCY 3-3-100	
SAFETIES 0	0
FINAL SCORE 24	21
TIME OF POSSESSION 34:22	25:38

# NFL STANDINGS AND RANKINGS

#### NATIONAL FOOTBALL CONFERENCE

<b>East Division</b> <b>Team</b> Cowboys Giants <b>Redskins</b> Eagles	<b>W</b> 12 10 <b>7</b> 5	L 2 4 9	T 0 1 0	<b>Pct</b> .857 .714 <b>.536</b> .357	<b>Conf</b> 8-2-0 7-3-0 <b>5-5-0</b> 3-7-0	<b>Div</b> 3-2-0 3-1-0 <b>3-2-0</b> 0-4-0	<b>Streak</b> Won 1 Won 2 <b>Lost 1</b> Lost 5
<b>North Division</b> <b>Team</b> Lions Packers Vikings Bears	<b>W</b> 9 8 7 3	<b>L</b> 5 6 7 11	<b>T</b> 0 0 0	<b>Pct</b> .643 .571 .500 .214	<b>Conf</b> 7-3-0 6-4-0 4-6-0 3-7-0	<b>Div</b> 3-2-0 3-1-0 1-3-0 2-3-0	<b>Streak</b> Lost 1 Won 4 Lost 1 Lost 2
South Division Team Falcons Buccaneers Saints Panthers	<b>W</b> 9 8 6 6	<b>L</b> 5 8 8	<b>T</b> 0 0 0	<b>Pct</b> .643 .571 .429 .429	<b>Conf</b> 7-3-0 6-4-0 5-5-0 5-5-0	<b>Div</b> 3-1-0 3-1-0 1-3-0 1-3-0	<b>Streak</b> Won 2 Lost 1 Won 1 Won 2
<b>West Division</b> <b>Team</b> Seahawks Cardinals Rams 49ers	<b>W</b> 9 5 4 1	L 4 10 13	<b>T</b> 1 0	<b>Pct</b> .679 .393 .286 .071	<b>Conf</b> 5-4-1 4-5-1 3-7-0 1-9-0	<b>Div</b> 2-1-1 2-1-1 2-2-0 1-3-0	<b>Streak</b> Won 1 Lost 2 Lost 5 Lost 13

#### AMERICAN FOOTBALL CONFERENCE

<b>East Division</b> <b>Team</b> Patriots Dolphins Bills Jets	<b>W</b> 12 9 7 4	<b>L</b> 2 5 7 10	<b>T</b> 0 0 0	<b>Pct</b> .857 .643 .500 .286	<b>Conf</b> 9-1-0 6-4-0 4-6-0 3-7-0	<b>Div</b> 3-1-0 3-1-0 1-3-0 1-3-0	<b>Streak</b> Won 5 Won 2 Won 1 Lost 1
<b>North Division</b> <b>Team</b> Steelers Ravens Bengals Browns	<b>W</b> 9 8 5 0	<b>L</b> 5 6 8 14	<b>T</b> 0 1 0	<b>Pct</b> .643 .571 .393 .000	<b>Conf</b> 7-3-0 7-3-0 4-6-0 0-10-0	<b>Div</b> 3-1-0 4-0-0 2-3-0 0-5-0	<b>Streak</b> Won 5 Won 1 Lost 1 Lost 14
<b>South Division</b> <b>Team</b> Texans Titans Colts Jaguars	<b>W</b> 8 7 2	<b>L</b> 6 7 12	<b>T</b> 0 0 0	<b>Pct</b> .571 .571 .500 .143	<b>Conf</b> 6-4-0 5-5-0 4-6-0 1-9-0	<b>Div</b> 5-0-0 1-3-0 2-3-0 1-3-0	<b>Streak</b> Won 2 Won 3 Won 1 Lost 9
<b>West Division</b> <b>Team</b> Raiders Chiefs Broncos Chargers	<b>W</b> 11 10 8 5	<b>L</b> 3 4 9	<b>T</b> 0 0 0	<b>Pct</b> .786 .714 .571 .357	<b>Conf</b> 8-2-0 7-3-0 5-5-0 4-6-0	<b>Div</b> 3-2-0 4-0-0 1-3-0 1-4-0	<b>Streak</b> Won 1 Lost 1 Lost 2 Lost 3

# **REDSKINS SEASON RANKINGS**

OFFENSE	No.	Rank (NFL/NFC)
Yards / Game Yards / Play	406.6 6.39	3/3 2/2
Rushing Yards / Game	103.6	18/9
Rushing Yards / Play	4.41	9/6
Passing Yards / Game	303	2/2
Passing Yards / Play	7.81	3/2
Interception Rate	1.84%	12/6
Sacks / Pass Attempt	3.50% 22	3/1
First Downs / Game 3rd Down Pct	22 44.83%	5t/5 4/3
4th Down Pct	44.03% 53.85%	12/6
Red Zone Pct	44.23%	28/15
Goal to Go%	53.57%	30/16
Avg Time of Possession	29:48:00	21/11
Points / Game	24.6	10/5
DEFENSE	No.	Rank (NFL/NFC)
Yards / Game	375.4	29/15
Yards / Play	5.74	23/10
Rushing Yards / Game	115.4 4.52	22/13 28/15
Rushing Yards / Play Passing Yards / Game	4.52 260.1	28/15 26/12
Passing Yards / Play	6.98	20/9
Interception Rate	1.53%	26/12
Sacks / Pass Attempt	6.90%	9/7
First Downs / Game	22.9	30/15
3rd Down Pct	46.41%	30/15
4th Down Pct Red Zone Pct	57.14% 60.42%	20t/8 25/10
Goal to Go%	84.00%	27/12
Points / Game	24.5	24/12
Point Differential / Game	0.1	20/11
Yard Differential / Game	31.1	9/6
SPECIAL TEAMS	No.	Rank (NFL/NFC)
Field Goals Made	81.58%	23/12
Punt Return Avg	12.7	3/2
Kickoff Return Avg	21.2	18/9
Punt Coverage Avg Kickoff Coverage Avg	8.7 21.3	14/8 15/7
Nickoff Coverage Avg	21.3	1.7/

# ALL-TIME WINS

The Redskins have the fifth-most victories in NFL history, including both regular season and postseason play.

Franchise (Founded)	Total Wins			
1. Chicago Bears (1920)	761			
2. Green Bay Packers (1921)	760			
3. New York Giants (1925)	707			
4. Pittsburgh Steelers (1933)*	633			
5. Washington Redskins (1932)	607			
* Does not include victories by 1943 combined "Phil-Pitt Steagles" team				

# SKINFORMATION

# **PRONUNCIATION GUIDE**

#### **ACTIVE ROSTER PRONUNCIATION GUIDE**

Bashaud Breeland	BUSH-aud
Su'a Cravens	SOO-uh
Deshazor Everett	de-SHAY-zor
Pierre Garçon	gar-SDAN
Duke Ihenacho	EE-ah-NAH-cho
Matt Ioannidis	eye-an-NYE-dis
Ricky Jean Francois	zhon fran-SWAH
Arie Kouandjio	R-ree / KWON-joe
Shawn Lauvao	lah-VOW
Kory Lichtensteiger	LICK-ten-STY-grr
Ty Nsekhe	en-SECK-he
Brandon Scherff	SCHER-eff
Martrell Spaight	SPAYT

#### PRACTICE SQUAD & RESERVE LIST PRONUNCIATION GUIDE

Josh Doctson Junior Galette Kedric Golston Joey Mbu DOCK-sun guh-LET KEH-drick / GOAL-stun Emm-Boo

#### **COACHING STAFF PRONUNCIATION GUIDE**

Robb Akey Ben Kotwica Greg Manusky A-key cot-WEE-kuh man-US-key

# ROSTER SUPERLATIVES

As of Dec. 20:

Tallest Player	Ty Nsekhe (6'8")
Shortest Player	J. Crowder and C. Thompson (5'8")
Average Height	6' 1.9"
Heaviest Player	M. Moses and T. Nsekhe (335 lbs.)
Lightest Player	DeSean Jackson (175 lbs.)
Average Weight	
Oldest Player	Cullen Jenkins (35)
Youngest Player	Su'a Cravens (21)
Average Age	

# A NOTE ON NAMES

Please include suffixes for the names of defensive end Anthony Lanier II and safety Donte Whitner Sr. in first references when possible.


In addition, for all text media, please include the cedilla on the "c" in the name of wide receiver Pierre Garçon. On a full keyboard, the ç character can be inserted by holding ALT while typing "0231" on the numpad.

# COACH MEDIA AVAILABILITY NOTES

On a typical game week, Head Coach Jay Gruden will address media at 3 p.m. on Monday and following practice on Wednesday, Thursday and Friday.

On such weeks, Defensive Coordinator Joe Barry will address media before practice on Thursday, and Offensive Coordinator Sean McVay will address media following practice on Thursday.

# 2016 MEDIA GUIDE INFORMATION



A digital edition of the 2016 Washington Redskins Media Guide is available for download by directing your browser to <a href="http://redskins.1stroundmediagroup.com">http://redskins.1stroundmediagroup.com</a>.

The bookmarked PDF includes:

- » Bios for executives, coaches, players and other team personnel
- » Rosters and pronunciation guides
- » 2015 recap information
- » Team history and records
- » Information on Redskins facilities and events
- » 2016 media policies and guidelines

The guide is in PDF format and can be viewed with Adobe Acrobat Reader, which can be downloaded for free at <u>get.adobe.com/reader</u>. Furthermore, updated weekly information will be made available throughout the season on the team's online medial portal, located at <u>media.redskins.com</u>.

# TOTAL OFFENSE

The Redskins have moved the ball at a record pace in 2016. If the Redskins maintain their current 406.6-yards-per-game average, it would represent the first time in team history the Redskins had eclipsed 400 yards per game in a single season.

#### YARDS PER GAME (REDSKINS HISTORY)

Team	Yards
1. 2016 Redskins	406.6
2. 1989 Redskins	390.8
3. 1983 Redskins	383.7
4. 2012 Redskins	383.2
5. 1947 Redskins	375.4
6. 1987 Redskins	373.1
7. 1999 Redskins	372.8
8. 2013 Redskins	369.7
9. 1948 Redskins	360.3
10. 1991 Redskins	358.8

The Redskins currently rank second in the NFL in yards per game. The Redskins have previously finished in the Top 10 in the NFL in yards per game 16 times since the 1970 merger.

#### TOP 10 RANKINGS IN TOTAL OFFENSE [REDSKINS SEASONS SINCE 1970]:

Season	Rank	YPG	Postseason?
2016 Redskins	3	406.6	TBD
2013 Redskins	9	369.7	No
2012 Redskins	5	383.2	Yes
1999 Redskins	2	372.8	Yes
1996 Redskins	9	326.8	No
1991 Redskins	4	358.8	Yes*
1990 Redskins	4	347.6	Yes
1989 Redskins	2	390.8	No
1988 Redskins	6	354.9	No
1987 Redskins	3	373.1	Yes*
1986 Redskins	5	350.1	Yes
1984 Redskins	9	334.4	Yes
1983 Redskins	3	383.7	Yes
1982 Redskins	7	331.7	Yes*
1981 Redskins	9	351.4	No
1975 Redskins	8	333.5	No
1970 Redskins	9	294.9	No

\*Won Super Bowl

The Redskins gained 5,023 yards in the first three-quarters of the season, the team's most through 12 contests in team history.

#### TOTAL NET YARDS THROUGH 12 GAMES (REDSKINS SINCE 1940):

Team	Yards
1. 2016 Redskins	5,023
2. 1983 Redskins	4,731
3. 1947 Redskins	4,679
4. 2013 Redskins	4,634
5. 2012 Redskins	4,604
6. 1989 Redskins	4,598
7. 1948 Redskins	4,464
8. 2014 Redskins	4,442
9. 1987 Redskins	4,440
10. 1999 Redskins	4,419

# **CONSECUTIVE 300-YARD GAMES**

With a 335-yard effort in their last contest, the Redskins pushed their streak of consecutive regular season games with at least 300 yards to 18 consecutive regular season games, dating back to Week 14 of the 2015 season.

The 18-game streak is the longest in team history:

CONSECUTIVE REGULAR SEASON GAM 300+ OFFENSIVE YARDS (REDSKINS, A	
Streak Start/End	Games
1. Week 14 (2015) — Present	18
2. Week 1 (1987) — Week 2 (1988)	17
3t. Week 9 (2012) — Week 7 (2013)	14
3t. Week 11 (2011) — Week 7 (2012)	14
5. Week 14 (1988) — Week 9 (1989)	12

The Redskins currently hold the longest active 300-yard game streak in the NFL:

#### ACTIVE STREAKS, CONSECUTIVE 300-YARD GAMES:

Team	Games
1. Washington Redskins	18
2. Green Bay Packers	12
3. New England Patriots	10
4t. Indianapolis Colts	6
4t. Baltimore Ravens	6
4t. Pittsburgh Steelers	6

#### **CONSECUTIVE 400-YARD GAMES**

In Week 8, the Redskins tied a team record by posting a third consecutive effort with at least 400 yards of offense. It marked the second time the Redskins had recorded three straight 400-yard games in Head Coach Jay Gruden's tenure.

#### CONSECUTIVE REGULAR SEASON GAMES WITH 400+ OFFENSIVE YARDS (REDSKINS, ALL-TIME):

Streak Start/End	Games
1t. Week 6 (2016) — Week 8 (2016)	3
1t. Week 15 (2015) — Week 17 (2015)	3
1t. Week 9 (2013) — Week 11 (2013)	3
1t. Week 7 (1983) — Week 9 (1983)	3
1t. Week 15 (1981) — Week 1 (1982)	3
1t. Week 2 (1949) — Week 4 (1949)	3
7t. Many times	2

Since Kirk Cousins assumed the starting quarterback role prior to the 2015 season, the Redskins have reached 400 yards in 13 games, tied for the second-most in the NFL in that time frame.

#### 400-YARD GAMES (NFL SINCE 2015)

Team	Games
1. Arizona Cardinals	14
2t. Washington Redskins	13
2t. Dallas Cowboys	13
2t. New England Patriots	13
2t. New Orleans Saints	13
6. Atlanta Falcons	12
7. Pittsburgh Steelers	11
8. Philadelphia Eagles	10

# AVOIDING THREE-AND-OUTS

In the Redskins' 151 offensive possessions during the 2016 season, defenses have limited the Redskins to only 20 three-and-outs. Washington's three-and-out percentage of 13.2 percent ranks second in the NFL this season.

#### THREE-AND-OUT DRIVES (NFL, 2016):

Team	Drives	3 & Outs	Pct.
1. Atlanta Falcons	153	20	13.1
2. Washington Redskins	151	20	1 <b>3</b> .2
3. New Orleans Saints	159	24	15.1
4. Philadelphia Eagles	155	27	17.4
5. San Diego Chargers	162	29	17.9

The Redskins finished 23rd in the NFL in three-and-out percentage a season ago at 24.4 percent. The team's top figure in records available dating back to 2000 was a 17.5 percent mark in 2011.

#### THREE-AND-OUT DRIVES (REDSKINS SINCE 2000):

Team	Drives	3 & Outs	Pct.
1. 2016 Redskins	151	20	13.2
2. 2011 Redskins	189	33	17.5
3. 2012 Redskins	185	36	19.5
4. 2002 Redskins	198	40	20.2
5. 2000 Redskins	192	40	20.8

Prior to a five three-and-out game against Carolina in Week 15, the Redskins' 10.9 percent mark in three-and-out percentage through 13 games was historically strong in records available dating back to 2000, ranking among prolific offenses such as the 2001 "Greatest Show on Turf" Rams and the Peyton Manning-led 2008 Colts.

#### THREE-AND-OUT DRIVES (NFL SINCE 2000) (\*REDSKINS PRIOR TO WEEK 15 VS. CAROLINA):

Team	Drives	3 & Outs	Pct.
1. 2010 Jaguars	177	18	10.2
2. 2001 Rams	185	19	10.3
3. 2016 Redskins	1 <b>37</b> *	15*	10.9*
4. 2012 Patriots	191	23	12.0
5. 2008 Colts	152	19	12.5

### PASS PROTECTION

The Redskins have allowed only 19 sacks in 2016, including three sack-free games. The Redskins have the third-fewest sacks allowed in the NFL this season, continuing a trend of stout pass protection dating back to the start of the 2015 season.

#### SACKS ALLOWED SINCE 2015:

Team	Sacks All.
1. Washington Redskins	46
2t. New York Giants	48
2t. Oakland Raiders	48
4. Pittsburgh Steelers	50
5. Baltimore Ravens	52

#### **GAMES ALLOWING 0-1 SACKS SINCE 2015:**

Team	<u>Games</u>
1t. Washington Redskins	17
1t. New York Jets	17
3t. Oakland Raiders	16
4t. Chicago Bears	15
4t. Pittsburgh Steelers	15

# YARDS PER PLAY

The Redskins have produced yards per play at a record pace during the 2016 season. Washington's 6.39 yards-per-play average currently sits ahead of the 6.17 mark set by the 2012 Redskins, which led the NFL that season and stands as the team's best average since the 1970 merger.

#### YARDS PER PLAY (REDSKINS SINCE 1970):

Team	Yds/Play	Yards	Plays
1. 2016 Redskins	6.39	<i>5,692</i>	891
2. 2012 Redskins	6.17	6,131	994
3. 1999 Redskins	5.79	5,965	1,031
4. 1991 Redskins	5.76	5,741	996
5. 2014 Redskins	5.70	5,738	1,006
6. 1989 Redskins	5.60	6,253	1,116
7. 2015 Redskins	5.60	5,661	1,011
8. 1987 Redskins	5.57	5,597	1,005
9. 1983 Redskins	5.45	6,139	1,127
10. 1996 Redskins	5.45	5,229	960

### DIVISION PARITY

Parity has been a topic de jour in the National Football League in recent years, and the league-wide trends provide the evidence.

Each year since the 12-team playoff format was adopted in 1990, at least four teams have qualified for the playoffs after missing the postseason the year before.

No division has seen more turnover at the top in the last four years than the NFC East. Prior to the Redskins' division title in 2015, the NFC East held the distinction as the only division in the NFL to have had all four teams earn a division title in a four-season span from 2011-14. With their division title in 2015, the Redskins became the first NFC East team to win two division titles in the last five years.

### DIVISION CHAMPIONS, 2011-15

NFC EAS	ST	AFC EAST	
2015	Washington Redskins	2015	New England Patriots
2014	Dallas Cowboys	2014	New England Patriots
2013	Philadelphia Eagles	2013	New England Patriots
2012	Washington Redskins	2012	New England Patriots
2011	New York Giants	2011	New England Patriots
NFC NO	RTH	AFC NO	<u>RTH</u>
2015	Minnesota Vikings	2015	Cincinnati Bengals
2014	Green Bay Packers	2014	Pittsburgh Steelers
2013	Green Bay Packers	2013	Cincinnati Bengals
2012	Green Bay Packers	2012	Baltimore Ravens
2011	Green Bay Packers	2011	Baltimore Ravens
NFC SOL	НТ	AFC SOUTH	
2015	Carolina Panthers	2015	Houston Texans
2014	Carolina Panthers	2014	Indianapolis Colts
2013	Carolina Panthers	2013	Indianapolis Colts
2012	Atlanta Falcons	2012	Houston Texans
2011	New Orleans Saints	2011	Houston Texans
NFC WE	<u>ST</u>	AFC WEST	
2015	Arizona Cardinals	2015	Denver Broncos
2014	Seattle Seahawks	2014	Denver Broncos
2013	Seattle Seahawks	2013	Denver Broncos
2012	San Francisco 49ers	2012	Denver Broncos
2011	San Francisco 49ers	2011	Denver Broncos

# TD-FREE DEFENSE

In their Week 6 victory vs. Philadelphia, the Redskins held the Eagles without an offensive touchdown. Across Weeks 5-7, the Redskins held opponents without an offensive touchdown for nine consecutive quarters, a stretch of 152:53 of game time.

The Redskins have produced 23 performances holding opponents without an offensive touchdown since the turn of the century, including 11 in the last 10 years. Week 6 marked the Redskins' first time accomplishing the feat since Week 11 of the 2012 season.

#### GAMES ALLOWING NO OFFENSIVE TOUCHDOWNS [REDSKINS, LAST 10 YEARS]:

	-	
Date	Game	Final
10/16/2016	vs. Philadelphia	27-20 W
11/18/2012	vs. Philadelphia	31-6 W
9/26/2011	at Dallas	18-16 L
11/21/2010	at Tennessee	19-16 W
10/18/2009	vs. Kansas City	16-6 L
12/21/2008	vs. Philadelphia	10-3 W
10/12/2008	vs. St. Louis	19-17 L
12/30/2007	vs. Dallas	27-6 W
12/2/2007	vs. Buffalo	17-16 L
10/7/2007	vs. Detroit	34-3 W
9/17/2007	at Philadelphia	20-12 W

# FORCING FUMBLES

En route to every practice, Redskins players pass two tackling dummies. Each dummy has a football attached to its arm via velcro, and each day, Defensive Coordinator Joe Barry commands his players to knock the balls loose before stepping onto the practice field.

The exercise is meant to instill and reinforce a mentality for forcing fumbles, and Washington's performance in that category under Barry appears to support the process.

#### **DEFENSIVE FORCED FUMBLES SINCE 2015:**

Team	FF
1. Washington Redskins	36
2. Carolina Panthers	35
3. Tampa Bay Buccaneers	32
4. Arizona Cardinals	31
5. New England Patriots	30

### TAKEAWAYS

Prior to a takeaway-free game against Philadelphia in Week 6, the Redskins had recorded a takeaway in seven straight regular season games dating back to 2015.

#### **REDSKINS TAKEAWAY STREAKS SINCE 2000:**

Streak Start/End	Games
Week 14 (2012) — Week 10 (2013)	13
Week 14 (1999) — Week 8 (2000)	12
Week 7 (2005) — Week 17 (2005)	11
Week 12 (2013) — Week 4 (2014)	10
Week 16 (2009) — Week 8 (2010)	10
Week 13 (2007) — Week 4 (2008)	9
Week 3 (2007) — Week 11 (2007)	8
Week 17 (2011) — Week 7 (2012)	8
Week 16 (2015) — Week 5 (2016)	7
Week 16 (2010) — Week 6 (2011)	7
Week 4 (2004) — Week 11 (2004)	7
Week 12 (2001) — Week 1 (2002)	7

# ICING THE PUNTER

This season, 41.4 percent of all drives in the NFL have resulted in punts. Meanwhile, Redskins punter Tress Way's season has been almost as notable for his work as a passer (1-for-1, 31 yards) as it has for his work as a punter.

The Redskins have punted only 40 times on 151 offensive possessions this season, boasting a 26.5 percent average, the lowest in the NFL.

#### PERCENTAGE OF DRIVES ENDING IN PUNTS (NFL, 2016):

Team	Drives	Punts	Pct.
1. Washington Redskins	151	40	26.5
2. Atlanta Falcons	153	41	26.8
3. Green Bay Packers	153	45	29.4
4. Indianapolis Colts	157	49	31.2
5. New Orleans Saints	159	50	31.4
6. San Diego Chargers	162	53	32.7
7. Dallas Cowboys	151	50	33.1
8. Philadelphia Eagles	157	54	34.4
9. Pittsburgh Steelers	157	57	36.3
10. Houston Texans	166	61	36.7

#### RETURN OF THE RETURN GAME

The Redskins received limited contributions from their punt return unit in 2015, averaging 4.8 yards per return, the second-fewest in the NFL. It marked the fifth consecutive season the team had ranked in the bottom half of the NFL in punt return average.

Redskins coaches remained steadfast behind returner Jamison Crowder entering 2016, and early returns have justified their faith. The Redskins rank third the NFL with a 12.7-yard team average on returns this season. The Redskins have not finished in the Top 5 in the NFL in punt return average since leading the league in the category in 1995.

#### TEAM PUNT RETURN AVERAGE (NFL, 2016):

Team	PR	Yds	Avq	TD
1. Kansas City Chiefs	35	476	13.6	1
2. Philadelphia Eagles	19	246	12.9	0
3. Washington Redskins	24	304	12.7	1
4. Houston Texans	33	389	11.8	1
5. Detroit Lions	19	223	11.7	2

#### TEAM SINGLE-SEASON PUNT RETURN AVERAGE [REDSKINS HISTORY]:

Team	PR	Yds	Avg	TD
1. 1941 Redskins	45	675	15.Ō	З
2. 1994 Redskins	32	452	14.1	2
3. 1991 Redskins	46	610	13.3	2
4. 1976 Redskins	52	688	13.2	1
5. 1963 Redskins	30	391	13.0	0
6. <b>2016 Redskins</b>	24	304	12.7	1

#### INDIVIDUAL PUNT RETURN AVERAGE (NFL, 2016) MIN. 1.25 PR/TEAM GAME:

<u>Player</u>	Team	PR	Yds	Avg	TD
1. Tyreek Hill	KC	34	476	14.Ō	1
2. Jamison Crowder	Was	22	288	<b>13.1</b>	1
3. Andre Roberts	Det	19	223	11.7	2
4. Eric Weems	Atl	20	223	11.2	0
5. Brandon Tate	Buf	23	254	11.0	0

# A LOOK BACK AT LONDON

# **RECORD-BREAKER AT WEMBLEY**

The Redskins made their Eurpoean regular season debut at Wembley Stadium in London in Week 8, drawing the Cincinnati Bengals in an entertaining 27-27 tie.

The Redskins recorded 546 yards of total offense, including 446 net passing yards and 100 rushing yards. The 546 yards of offense were the fourth-most by the team in records dating back to 1950.

#### 500-YARD GAMES (REDSKINS SINCE 1950):

Date	Game	Result	Yds	Rush	Pass
11/4/1990	@ Lions	41-38 W	676	194	482
11/10/1991	vs. Falcons	56-17 W	559	108	451
10/17/1983	@ Packers	48-47 L	552	184	368
10/30/2016	@ Bengals	27-27 T	546	100	446
11/26/1950	vs. Colts	38-28 W	530	249	281
9/20/1981	@ Rams	40-30 L	521	133	388
9/11/1988	vs. Steelers	30-29 W	515	93	422
12/15/1974	vs. Bears	42-0 W	511	182	329
12/26/1999	@ 49ers	26-20 W	511	57	454
9/21/2014	@ Eagles	37-34 L	511	84	427
11/15/2015	vs. Saints	47-14 W	510	209	301
10/8/1989	vs. Cardinals	30-28 W	508	175	333
12/17/1989	@ Falcons	31-30 W	507	131	376
9/12/1999	vs. Cowboys	41-35 L	504	135	369
12/20/1981	@ Rams	30-7 W	502	241	261
9/24/1950	@ Packers	35-21 L	500	204	296
11/9/1958	vs. Cardinals	45-31 W	500	242	258
11/3/2013	vs. Chargers	30-24 W	500	209	291

The performance in London was the Redskins' 15th game with at least 500 yards of offense since the 1970 merger, making the Redskins 10-4-1 in those contests since 1970.

The game featured 65 total first downs, shattering the Redskins' team record for combined first downs by the team and an opponent in a single game.

#### MOST COMBINED TOTAL FIRST DOWNS [SINGLE-GAME, REDSKINS HISTORY]:

Record	Game	Date
65	Redskins (30) vs. Bengals (35)	10/30/16
57	Redskins (25) vs. Cardinals (32)	11/10/96

#### MOST COMBINED PASSING FIRST DOWNS [SINGLE-GAME, REDSKINS HISTORY]:

Record	Game	Date
41	Redskins (24) vs. Bengals (17)	10/30/16
40	Redskins (17) vs. Texans (23)	09/19/10

Quarterback Kirk Cousins completed 38-of-56 passes for 458 yards with two touchdowns and one interception, breaking the team record for single-game completions and threatening the record for passing yards.

#### MOST COMPLETIONS (SINGLE-GAME, REDSKINS HISTORY):

<b>Record</b>	Player (Opponent)	Date
38^	Kirk Cousins (vs. Bengals)	10/30/16
33	Kirk Cousins (vs. Buccaneers)	10/25/15
33	Jason Campbell (vs. Cowboys)	11/18/07
^ Later bro	oken in Week 12 vs. Dallas (41)	

#### MOST PASSING YARDS (SINGLE-GAME, REDSKINS HISTORY):

Record	Player (Opponent)	Date
471	Brad Johnson (vs. 49ers)	12/26/99
458	Kirk Cousins (vs. Bengals)	10/30/16
446	Sammy Baugh (vs. Yanks)	10/31/48

# A DRAW ABROAD

The Redskins' 27-27 tie against the Bengals was the Redskins' 28th all-time tie but only their second since the NFL adopted overtime in 1974. The game marked the Redskins' first tie since Nov. 23, 1997, when the team tied the New York Giants, 7-7. Included below are all 28 ties in Redskins history:

Game **Final Score** Date at New York Giants 10/23/1932 0-0 10/30/1932 vs. Chicago Bears 7-7 at Green Bay Packers 7-7 9/17/1933 12/3/1933 at Chicago Cardinals 0-0 12/8/1935 at Brooklyn Dodgers 0-0 9/18/1938 vs. Brooklyn Dodgers 16-16 at Brooklyn Dodgers 6-6 10/30/1938 10/1/1939 vs. New York Giants 0-0 11/7/1943 at Phil-Pitt Steagles 14-14 10/8/1944 at Philadelphia Eagles 31-31 vs. Pittsburgh Steelers 9/29/1946 14-14 10/30/1949 at New York Bulldogs 14-14 10/2/1953 at Philadelphia Eagles 21-21 11/17/1957 vs. Cleveland Browns 30-30 12/7/1958 vs. Pittsburgh Steelers 14-14 10/16/1960 at New York Giants 24-24 10/23/1960 vs. Pittsburgh Steelers 27-27 11/19/1961 at Dallas Cowboys 28-28 9/16/1962 at Dallas Cowboys 35-35 at St. Louis Cardinals 10/14/1962 17-17 10/15/1967 at Atlanta Falcons 20-20 10/22/1967 at Los Angeles Rams 28-28 12/3/1967 vs. Philadelphia Eagles 35-35 10/5/1969 at San Francisco 49ers 17-17 vs. Philadelphia Eagles 11/9/1969 28-28 11/7/1971 vs. Philadelphia Eagles 7-7 7-7 (OT) 11/23/1997 vs. New York Giants 10/30/2016 at Cincinnati Bengals 27-27 (OT)

### **THREE 90-YARD RECEIVERS**

The Redskins' aerial attack at Wembley produced prolific efforts from Jamison Crowder, Jordan Reed and Vernon Davis. The game marked only the sixth time since 1950 that the Redskins have had three players record at least 90 receiving yards in the same game:

Date	Opponent	Player	Yds	Rec
10/30/2016	Bengals	Jamison Crowder	107	9
		Jordan Reed	99	9
		Vernon Davis	93	5
11/4/1990	Lions	Art Monk	168	13
		Gary Clark	132	8
		Ricky Sanders	132	11
11/13/1988	Bears	Craig McEwen	120	3
		Gary Clark	98	8
		Art Monk	91	6
11/2/1986	Vikings	Gary Clark	123	6
		Art Monk	102	6
		Clint Didier	99	5
11/26/1967	Browns	Charley Taylor	123	11
		Bobby Mitchell	106	6
		A.D. Whitfield	102	8
11/28/1965	Cowboys	Charley Taylor	139	7
		Bobby Mitchell	99	6
		Angie Coia	93	5

# **KIRK COUSINS**

Kirk Cousins has repeatedly said he knows he has to prove himself in 2016. But for the fifth-year NFL quarterback, having to prove himself is nothing new.

Cousins entered 2016 following a record-setting 2015 campaign. In his first full season as a starter, he set single-season team marks for attempts (543), completions (379), passing yards (4,166) and 300-yard passing games (seven) in leading the Redskins to an NFC East title. Cousins threw a touchdown pass in all 16 regular season games in 2015, becoming the first player in team history to throw a touchdown in all 16 games in a season since the adoption of the 16-game schedule in 1978.

The year was temporary vindication for Cousins, who did not even earn the starting role until Head Coach Jay Gruden said "It's Kirk's team" on Aug. 31 that year.

"He's always in the meetings, he's on time, he's wanting to do extra work, he's studying the film, he's a gym rat, he's a film rat. That's just what you need to be a successful quarterback in this league," Gruden said in training camp in 2016. "The great quarterbacks are that way in their first year and in their 15th year, that's the way you have to be at the position, and he's got the mental makeup to be a great one."

The 2015 season was another opportunity for Cousins to prove himself in a football career defined by those moments. As a prep quarterback at Holland (Mich.) Christian H.S., he was lightly recruited, fielding a small handful of late scholarship offers, primarily from MAC programs. When Michigan State showed late interest, Cousins mentions that he took his official visit to East Lansing hoping to recruit the coaching staff rather than have the coaching staff recruit him.

That lightly regarded recruit would go on to earn Michigan State's starting role as a sophomore, beating out future NFL quarterback Nick Foles in the process. He became only the second player in Spartan history to be named team captain as a sophomore en route to becoming a three-year captain for the program. He set records in virtually every passing category in school history while appearings in 45 games, starting 39 of his last 40 contests.

Cousins once again had to prove himself upon transitioning to the NFL level. He was the second quarterback selected by the Redskins in the 2012 NFL Draft and entered the league having to compete with veteran Rex Grossman for backup duties. Cousins proved himself capable as a rookie that season in a couple of crucial situations, including leading a game-tying drive in an eventual overtime win against the eventual Super Bowl champion Baltimore Ravens in Week 14 and winning his first career start in Cleveland a week later to keep the team alive for its eventual NFC East title that season.

Now in his fifth season with the Redskins, Cousins has appeared in 44 games with 39 starts, completing 985-of-1,492 passes for 11,556 yards with 70 passing touchdowns. He ranks in the Top 10 in team history in completions, passing touchdowns and passing yardage. Cousins has also accrued 19 career 300-yard games (including 18 in the regular season), the most in franchise history.

So while some observers wait for Cousins to prove himself again, the quarterback has already garnered respect around the NFL.

"I don't know what people are looking for. He threw for over 4,000 yards and over 25 touchdowns [in 2015]. The last six games of the season his quarterback rating was over 100," Pittsburgh Steelers Head Coach Mike Tomlin said prior to Week 1 in 2016. "He needs no endorsement from me."

After his breakout campaign as a starter in 2015, the Redskins franchise tagged Cousins for 2016. Playing on the one-year franchise tag doesn't faze Cousins, who has viewed his entire football career as a series of one-day opportunities.

"In this league it's one year at a time – whether you're on a longterm deal, one-year deal or two-year deal. I mean, I had a four-year deal as a rookie but it didn't feel like a four-year deal, it felt like a one-day deal every single day I was here," Cousins said during training camp. "So I don't think things have changed a whole lot in that regard. I have got to go out there and prove myself each and every game of every season. When you do that, I think the rest will take care of itself."



#### REDSKINS CAREER LEADERBOARD

#### **PASSING TOUCHDOWNS** Player Seasons TD 1. Sammy Baugh 1937-52 (16) 187 2. Sonny Jurgensen 1964-74 (11) 179 1974-85 (12) 160 3. Joe Theismann 4. Billy Kilmer 1971-78 [8] 103 5. Mark Rypien 1988-93 (6) 101 6. Kirk Cousins 2012-16 (5) 70 7. Eddie LeBaron 1952-59 (7) 59 8. Jason Campbell 2006-09 (4) 55 9. Gus Frerotte 1994-98 (5) 48 10. Norm Snead 1961-63 (3) 46

#### PASS COMPLETIONS

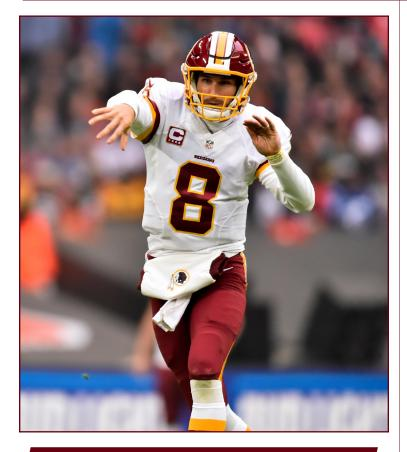
Player	Seasons	Comp.
1. Joe Theismann	1974-85 (12)	2044
2. Sonny Jurgensen	1964-74 (11)	1831
3. Sammy Baugh	1937-52 (16)	1693
4. Mark Rypien	1988-93 (6)	1244
5. Jason Campbell	2006-09 (4)	1002
6. Kirk Cousins	2012-16 (5)	985
7. Billy Kilmer	1971-78 (8)	953
8. Gus Frerotte	1994-98 (5)	744
9. Robert Griffin III	2012-14 (3)	679
10. Brad Johnson	1999-2000 (2)	544

PASSING	3 YARDS

Player	Seasons	Yards
1. Joe Theismann	1974-85 (12)	25,206
2. Sonny Jurgensen	1964-74 (11)	22,585
3. Sammy Baugh	1937-52 (16)	21,886
4. Mark Rypien	1988-93 (6)	15,928
5. Billy Kilmer	1971-78 (8)	12,352
6. Kirk Cousins	2012-16 (5)	11,556
7. Jason Campbell	2006-09 (4)	10,860
8. Gus Frerotte	1994-98 (5)	9,769
9. Norm Snead	1961-63 (3)	8,306
10. Robert Griffin III	2012-14 (3)	8,097

Season ranges listed do not include years in which a player did not appear in game action

# @KIRKCOUSINS8



# RANKINGS REPORT (2016)

A look at Cousins' Top 10 rankings in various passing categories this season:

Passing Category	No.	NFL Rank	NFC Rank
300-Yard Games	7	2	2
400-Yard Games	2	1t	1t
Yards/Game	311.4	2	2
Yards/Attempt	8.04	3	3
Attempts/Game	38.7	5	3
Completions/Game	26.1	3	2
Completion Pct.	67.5	5	5
Passing First Downs	202	3	3
25+ Yard Passes	38	1t	1t
Sacks/Passing Play	3.4	З	2

# GAMES WITH A TD PASS SINCE 2015

Since Cousins assumed the starting role prior to 2015, no NFL quarterback has thrown a touchdown pass in more games:

Player	Games
1t. Kirk Cousins	28
1t. Aaron Rodgers	28
1t. Matt Ryan	28
3t. Blake Bortles	27
5t. Four players tied	26

#### SINGLE-SEASON RECORD WATCH

Cousins set team records in completions, attempts, passing yards and 300-yard passing games in 2015 and is on pace to break those numbers in 2016.

#### PASS COMPLETIONS [SINGLE SEASON, REDSKINS HISTORY]

<u>Player</u>	Season	<u>Comp.</u>
Kirk Cousins (16-game pace**)	2016	418**
1. Kirk Cousins	2015	379
2. Kirk Cousins	2016	366
3. Jason Campbell	2009	327
4. Brad Johnson	1999	316
5. Jason Campbell	2008	315
<b>2. Kirk Cousins</b> 3. Jason Campbell 4. Brad Johnson	<b>2016</b> 2009 1999	<b>366</b> 327 316

#### PASS ATTEMPTS [SINGLE SEASON, REDSKINS HISTORY]

Player	Season	Att.
Kirk Cousins (16-game pace**)	2016	619**
1. Kirk Cousins	2015	543
2. Kirk Cousins	2016	542
3. Jay Schroeder	1986	541
4. Brad Johnson	1999	519
5. Trent Green	1998	509

#### PASSING YARDS (SINGLE SEASON, REDSKINS HISTORY)

Player	Season	Yards
Kirk Cousins (16-game pace**)	2016	4,982**
1. Kirk Cousins	2016	4,360
2. Kirk Cousins	2015	4,166
3. Jay Schroeder	1986	4,109
4. Brad Johnson	1999	4,005
5. Mark Rypien	1989	3,768

#### <u>300-YARD PASSING GAMES</u> [SINGLE SEASON, REDSKINS HISTORY]

Player	Season	<u>Games</u>
1t. Kirk Cousins	2016	7
1t. Kirk Cousins	2015	7
3t. Mark Rypien	1989	5
3t. Jay Schroeder	1986	5
3t. Sonny Jurgensen	1967	5

### TURNOVER TURNAROUND

Cousins was criticized early in his career for being too prone to interceptions. He now ranks third in team history among passers with 1000 career attempts for lowest interception rate.

#### LOWEST PERCENTAGE OF PASSES INTERCEPTED [CAREER, REDSKINS HISTORY, MIN. 1000 ATT.]

<u>Player</u>	Years	Att	Int	Int %
1. Robert Griffin III	2012-14 (3)	1,063	23	2.2
2. Jason Campbell	2006-09 (4)	1,637	38	2.3
3. Kirk Cousins	2012-16 (5)	1,492	40	2.7
4. Gus Frerotte	1994-98 (5)	1,422	44	3.1
5. Mark Rypien	1988-93 (6)	2,207	75	3.4

# @KIRKCOUSINS8

# 400-YARD PASSING GAMES

Cousins posted his third career 400-yard passing game in Week 12 in Dallas, setting the record most for 400-yard passing games in team history.

#### 400-YARD PASSING GAMES (REDSKINS, CAREER)

Player	Seasons	<u>Games</u>
1. Kirk Cousins	2012-16	3
2t. Sonny Jurgensen	1964-74	2
2t. Mark Rypien	1988-93	2
4. Many tied		1

### **300-YARD PASSING GAMES**

Cousins' seven 300-yard passing games in 2015 broke the Redskins' single-season record. His 19 career 300-yard passing games (18 in regular season play) are the most in team history:

#### **300-YARD PASSING GAMES (REDSKINS, SINGLE-SEASON)**

Player	Season	Games
1t. Kirk Cousins	2016	7
1t. Kirk Cousins	2015	7
3t. Mark Rypien	1989	5
3t. Joe Schroeder	1986	5
3t. Sonny Jurgensen	1967	5

#### <u>300-YARD PASSING GAMES</u> [REDSKINS, CAREER, REGULAR SEASON]

Player	Seasons	Games
1. Kirk Cousins	2012-16	18
2. Sonny Jurgensen	1964-74	15
3. Joe Theismann	1974-85	14

# RED ZONE

Despite early struggles in 2016, Cousins boasts a stout 44:2 career TD:INT ratio inside the 20.

#### **CAREER PASSES BY LOCATION**

Location	Att	Cmp	Pct	TD	Int	Rate
Own 1-19	145	88	60.7	1	8	60.6
Own 20-39	495	333	67.3	8	13	91.4
Between 40s	364	252	69.2	7	10	91.4
Opp 39-20	303	207	68.3	10	7	88.2
RED ZONE	185	105	56.8	44	2	101.0

Cousins is responsible for two of the three highest single-season red zone passer ratings by a Redskins quarterback since 1991.

#### RED ZONE PASSING EFFICIENCY (REDSKINS BY SEASON SINCE 1991)

Player (Year)	Att	Cmp	Pct	TD	Int	Rate
K. Cousins (2015)	78	50	64.1	22	0	113.5
J. Campbell (2009)	66	41	62.1	18	0	110.9
K. Cousins (2014)	22	13	59.1	6	0	107.4

# COMPLETIONS

Cousins averaged 23.7 completions per game in 2015 and shattered Jason Campbell's team record for completions in a season.

### PASS COMPLETIONS (REDSKINS, SINGLE-SEASON)

Player	Season	Comp.	Att.
1. Kirk Cousins	2015	379	543
2. Kirk Cousins	2016	366	542
3. Jason Campbell	2009	327	507
4. Brad Johnson	1999	316	519
5. Jason Campbell	2008	315	506

#### <u>COMPLETION PERCENTAGE</u> [REDSKINS, SINGLE-SEASON - MIN. 150 ATT.]

<u>Player</u>	Season	Comp.	Att.	Pct.
1. Sammy Baugh	1945	128	182	70.3
2. Kirk Cousins	2015	379	543	69.8
3. Robert Griffin III	2012	258	393	65.6
4. Jason Campbell	2009	327	507	64.5
5. Joe Theismann	1982	161	252	63.9

# LEAGUE LEADER

Cousins led the NFL in completion percentage in 2015, marking the 11th time a member of the Redskins accomplished the feat.

# REDSKINS TO LEAD NFL IN COMPLETION PERCENTAGE [Qualified Passers]

<u>Player</u>	Season	Att.	Comp.	Pct.
Sammy Baugh*	1940	177	111	62.7
Sammy Baugh*	1942	225	132	58.7
Sammy Baugh*	1943	239	133	55.6
Frankie Filchock	1944	147	84	57.1
Sammy Baugh*	1945	182	128	70.3
Sammy Baugh*	1947	354	210	59.3
Sammy Baugh*	1948	315	185	58.7
Sammy Baugh*	1949	255	145	56.9
Sonny Jurgensen*	1969	442	274	62.0
Sonny Jurgensen*	1970	337	202	59.9
Kirk Cousins	2015	543	379	69.8

\* Pro Football Hall of Famer

# GOING STREAKING

Cousins has accounted for two of the seven-longest streaks of consecutive games with a touchdown pass in team history.

<u>Player</u>	Season(s)	<u>Games</u>
1. Sonny Jurgensen	1966-68	23
2. Kirk Cousins	2015	17*
3. Joe Theismann	1982-83	15*
4. Joe Theismann	1984	13
5t. Kirk Cousins	2016	12
5t. Donovan McNabb	2010	12
5t. Jay Schroeder	1986-87	12

\*Includes postseason play

# JORDAN REED

Early in his career, Jordan Reed flashed his talent, but a myriad of injuries and other factors limited his productivity in his first two NFL seasons from 2013-14. But since the start of the 2015 season, Reed's ability has been on full display.

#### **RECEPTIONS (NFL TIGHT ENDS SINCE 2015)**

Player	Team	Games	Rec	Yards	TD
1. Delanie Walker	Ten	28	151	1,830	12
2t. Jordan Reed	Was	25	148	1,598	16
2t. Greg Olsen	Car	30	148	2,096	10

#### **RECEIVING TOUCHDOWNS (NFL TIGHT ENDS SINCE 2015)**

Player	Team	TD
1. Tyler Eifert	Cin	18
2. Jordan Reed	Was	16
3. Rob Gronkowski	NE	14

In 45 career games with 22 starts for Washington, Reed has compiled 243 career receptions for 2,562 yards with 19 receiving touchdowns. In Week 4 of the 2016 season against Cleveland, Reed recorded his 200th career reception in his 38th career game, becoming the fastest tight end to reach 200 career receptions in NFL history, surpassing Pro Football Hall of Famer Kellen Winslow.

#### CAREER GAMES NEEDED TO REACH 200 RECEPTIONS (TIGHT ENDS, NFL HISTORY)

Player	Team	<u>Games</u>
1. Jordan Reed	Was	38
2. Kellen Winslow Sr.*	SD	39
*Pro Football Hall of Fa	imer	

The fourth-year tight end ranks tied for fourth among all NFL tight ends in total receptions in 2016 in only 11 games and ranks second in number of receptions resulting in first downs since the start of the 2015 campaign.

#### RECEIVING FIRST DOWNS (NFL TIGHT ENDS SINCE 2015)

Player	Team	Rec. 1st
1. Greg Olsen	Car	102
2. Jordan Reed	Was	93
3. Travis Kelce	KC	88


In 2015, Reed's growth stock surged through the ceiling as he compiled arguably the greatest season by a tight end in the Redskins' 84-year history. During the 2015 regular season, Reed recorded 87 receptions for 952 yards (both team records for a tight end) with 11 receiving touchdowns, ranking among the league leaders in nearly every statistical category among tight ends.

#### RECEPTIONS (NFL TIGHT ENDS, 2015)

Player	Team	Rec	Games	Rec/G
1. Delanie Walker	Ten	94	15	6.3
2. Jordan Reed	Was	87	14	6.2
3. Gary Barnidge	Cle	79	16	4.9
4t. Greg Olsen	Car	77	16	4.8
4t. Jason Witten	Dal	77	16	4.8

#### RECEIVING TOUCHDOWNS (NFL TIGHT ENDS, 2015):

Player	Team	TD
1. Tyler Eifert	Cin	13
2t. Jordan Reed	Was	11
2t. Rob Gronkowski	NE	11



"As I've said before and said every week, I don't know anybody who can guard that young man. When he's on, he's on, and it's tough to stop. He's the best receiving tight end in the NFL, hands down."

#### - Four-time Pro Bowl tackle Trent Williams on Jordan Reed in 2015, as told to Master Tesfatsion of The Washington Post

Reed led all Redskins players in receptions, receiving yards and receiving touchdowns in 2015, becoming the first Redskins tight end to lead the team in all three categories since Jean Fugett in 1977.

In addition to his 11 regular season receiving touchdowns a year ago, Reed added his first career postseason touchdown in the NFC Wild Card Round last season in the midst of a nine-catch, 120-yard afternoon. Reed's touchdown against Green Bay was his 12th total of the year, as he became the fifth member of the Redskins to record 12 combined receiving touchdowns across a single regular season and postseason (Gary Clark in 1991, Ricky Sanders in 1988, Jerry Smith in 1967, Charley Taylor in 1966 and Hugh Taylor in 1952; all had 12).

# @REAL\_JORDANREED

# CAREER RECORDS BY REDSKINS TIGHT ENDS

### <u>CAREER RECEPTIONS</u> (TIGHT ENDS, REDSKINS HISTORY):

<u> Player</u>	Seasons	Rec.
1. Chris Cooley	2004-12 (9)	429
2. Jerry Smith	1965-77 (13)	421
3. Don Warren	1979-92 (14)	244
4. Jordan Reed	2013-16 (4)	243
5. Bill Anderson	1958-63 (6)	168

#### CAREER RECEIVING YARDS [TIGHT ENDS, REDSKINS HISTORY]:

Player	Seasons	Yards
1. Jerry Smith	1965-77 (13)	5,496
2. Chris Cooley	2004-12 (9)	4,711
3. Bill Anderson	1958-63 (6)	2,929
4. Jordan Reed	2013-16 (4)	2,562
5. Don Warren	1979-92 (14)	2,536

#### CAREER RECEIVING TOUCHDOWNS (TIGHT ENDS, REDSKINS HISTORY):

Player	Seasons	TD
1. Jerry Smith	1965-77 (13)	60
2. Chris Cooley	2004-12 (9)	33
3. Jean Fugett	1976-79 (4)	21
4t. Jordan Reed	2013-16 (4)	19
4t. Clint Didier	1982-87 (6)	19

# MULTI-TD GAMES (SINCE 1960)

Reed's six career games with multiple touchdowns rank tied for sixth in team history.

#### GAMES WITH MULTIPLE RECEIVING TOUCHDOWNS [CAREER, REDSKINS SINCE 1960]:

Player	<u>Games</u>
1. Charley Taylor	17
2. Art Monk	12
3. Bobby Mitchell	11
4. Jerry Smith	10
5. Gary Clark	8
6t. Jordan Reed	6
6t. Santana Moss	6

# MULTI-TD GAMES (SINCE 1960)

Reed's four games with multiple touchdowns in 2015 tied for the most by a member of the Redskins since 1960. The Redskins were 4-0 in 2015 when Reed caught multiple touchdowns.

#### GAMES WITH MULTIPLE RECEIVING TOUCHDOWNS [SINGLE-SEASON, REDSKINS SINCE 1960]:

Player	Season	TD
1t. Jordan Reed	2015	4
1t. Bobby Mitchell	1962	4
1t. Jerry Smith	1967	4
4t. Many players tied		3

# SINGLE-SEASON TIGHT END RECORDS

Despite missing two games, Reed posted arguably the finest season by a tight end in team history in 2015, breaking or challenging records for a tight end in nearly every single category:

#### RECEPTIONS IN A SINGLE SEASON (TIGHT ENDS, REDSKINS HISTORY):

Player	Season	Games	Rec.
1. Jordan Reed	2015	14	87
2. Chris Cooley	2008	16	83
3. Chris Cooley	2010	16	77
4. Chris Cooley	2005	16	71
5. Jerry Smith	1967	14	67
6. Chris Cooley	2007	16	66
7. Jordan Reed	2016	11	61
8. Fred Davis	2011	12	59

#### RECEIVING YARDS IN A SINGLE SEASON (TIGHT ENDS, REDSKINS HISTORY):

<u>Player</u>	Season	Games	<u>Yards</u>
1. Jordan Reed	2015	14	952
2t. Chris Cooley	2010	16	849
2t. Chris Cooley	2008	16	849
2t. Jerry Smith	1967	14	849
5. Fred Davis	2011	12	796
6. Chris Cooley	2007	16	786
7. Chris Cooley	2005	16	774

#### <u>RECEIVING TOUCHDOWNS IN A SINGLE SEASON</u> <u>(TIGHT ENDS, REDSKINS HISTORY):</u>

Player	Season	Games	TD
1. Jerry Smith	1967	14	12
2. Jordan Reed	2015	14	11
3t. Pat Richter	1968	14	9
3t. Jerry Smith	1969	14	9
3t. Jerry Smith	1970	14	9
6. Chris Cooley	2007	16	8
7t. Chris Cooley	2005	16	7
7t. Jean Fugett	1978	14	7
7t. Jerry Smith	1972	14	7

# RECEIVING TOUCHDOWNS (SINGLE REG. SEASON)

Reed's 11 receiving touchdowns in 2015 were one shy of the team regular season record of 12, set previously by four different players:

<u>Player</u>	Season	TD
1t. Ricky Sanders	1988	12
1t. Jerry Smith	1967	12
1t. Charley Taylor	1966	12
1t. Hugh Taylor	1952	12
5t. Jordan Reed	2015	11
5t. Bobby Mitchell	1962	11
7t. Gary Clark	1991	10
7t. Bobby Mitchell	1964	10
9t. Many tied		9

# **DeSEAN JACKSON**

There was a familiar feel to the Redskins' pursuit and signing of "surprise" free agent cornerback Josh Norman in the 2016 offseason. Two years earlier, the Redskins made one of the biggest impact signings of the 2014 offseason when electrifying wide receiver DeSean Jackson unexpectedly hit the market and signed with the burgundy and gold.

Though perhaps diminutive in size, there has been nothing small about Jackson's performance in Washington, as the Cal product recorded 86 receptions for 1,697 yards with 10 touchdowns in his first two seasons with the team from 2014-15. His 19.7 yards-perreception average across 2014-15 ranked first in the NFL among players with at least 40 catches.

Jackson made an instant impact in his first year with the team in 2014, finishing the year with an NFL-best average of 20.9 yards per reception, the fifth-best mark in team history. He became the first member of the Redskins to finish a season as the NFL leader in yards per reception since Henry Ellard (19.5 in 1996) and was the fourth player in team history to accomplish the feat (Ellard in 1996, Jim Podoley in 1957 and Hugh Taylor in 1950).

In 2015, Jackson was limited by injury to nine games but still recorded 30 receptions for 528 yards with four touchdowns. Despite limited opportunties, his explosiveness remained on display, as his four scores covered distances of 56 yards, 63 yards, 28 yards and 77 yards, chronologically. The shortest of the four was a game-tying touchdown in the final minute of the team's Week 13 contest on ESPN's Monday Night Football.

"When that ball is in the air, I'm going to track it down. I've practiced a long time, a lot of hours, many weeks, many days doing that."

#### - Wide receiver DeSean Jackson

The Redskins knew first-hand what kind of playmaking ability Jackson possessed prior to signing him in 2014. In six years as a Philadelphia Eagle, he caught 32 passes for 572 yards (17.9 avg.) with five receiving touchdowns, his most receiving touchdowns against any opponent, in 11 games against Washington.

"The guy gets downfield and can adjust to the ball like nobody else," Head Coach Jay Gruden said.

Jackson's explosiveness has turned heads since he entered the league in 2008. Jackson leads the NFL in receptions of 50-plus yards (36) and total touchdowns of 50-plus yards (26) in that timeframe.

"I think he's talented tracking the football. When the ball is in the air he does a really good job of tracking it and running underneath it," quarterback Kirk Cousins said. "He's obviously fast. He has a good skill in finding the football and locating it and making the tough catch."

# **50-YARD TOUCHDOWNS**

DeSean Jackson is one of 10 players to record at least 20 total touchdowns covering 50 yards or more since the 1970 merger:

<u>Player</u>	<u> 50+ TD</u>
1. Jerry Rice	36
2. Randy Moss	29
3. Terrell Owens	27
4t. DeSean Jackson	26
4t. Steve Smith, Sr.	26
6t. Joey Galloway	22
6t. Devin Hester	22
8. Ken Burrough	21
9t. Mel Gray	20
9t. Stanley Morgan	20

### LONG DISTANCE

No NFL player has more total touchdowns (including returns) covering 50+ yards than DeSean Jackson since 2008:

Player	50+ Yard TD
1. DeSean Jackson	26
2t. Chris Johnson	14
2t. Jordy Nelson	14
4. Calvin Johnson	13
5. Two players tied	12

# YARDS PER RECEPTION

DeSean Jackson's 17.7 yards per reception since entering the NFL in 2008 leads all players with at least 300 catches:

Player	Avg.
1. DeSean Jackson	17.7
2. Vincent Jackson	16.9
3. Calvin Johnson	15.9
4. Kenny Britt	15.8
5. T.Y. Hilton	15.6

# DEEP THREAT

No NFL player has more receptions of 50+ yards than DeSean Jackson since 2008:

Player	50+ Rec
1. DeSean Jackson	36
2t. Calvin Johnson	23
2t. Mike Wallace	23
4. Jordy Nelson	21
5. A.J. Green	19

# IN WASHINGTON

No NFL player (min. 40 rec.) has averaged more yards per catch since DeSean Jackson joined the Redskins in 2014:

Player	Avg.
1. DeSean Jackson	18.9
2. Martavis Bryant	17.3
3. Malcom Floyd	17.3
4. Tyrell Williams	16.6
5. Torrey Smith	16.6

# 60-YARD TOUCHDOWNS

DeSean Jackson's 22 total touchdowns of 60 yards or more are one shy of Jerry Rice's record for the most in NFL history:

<u>Player</u>	<u>60+ TD</u>
1. Jerry Rice	23
2. DeSean Jackson	22
3. Devin Hester	21
4. Bobby Mitchell	20
5. Lance Alworth	19

# OFFENSIVE PLAYMAKERS

# PIERRE GARÇON

When the Redskins signed Pierre Garçon in the first hour of free agency during the 2012 offseason, the Redskins hoped they were getting an ascending 25-year-old talent with a Super Bowl appearance under his belt. What the Redskins have gotten from Garçon in four seasons since has been a reliable target, fierce competitor and tenacious blocker who played a significant role in the Redskins' division titles in 2012 and 2015.

Garçon has appeared in 72 games with 70 starts for the Redskins since 2012, recording 368 receptions for 4,359 yards and 21 receiving touchdowns in five seasons. His 368 receptions with Washington already rank in the Top 10 in team history.

#### **CAREER RECEPTIONS (REDSKINS HISTORY)**

Player	Seasons	Rec.
1. Art Monk	1980-93 (14)	888
2. Charley Taylor	1964-77 (13)	649
3. Santana Moss	2005-14 (10)	581
4. Gary Clark	1985-92 (8)	549
5. Chris Cooley	2004-12 (9)	429
6. Jerry Smith	1965-77 (13)	421
7. Ricky Sanders	1986-93 (8)	414
8. Bobby Mitchell	1962-68 (7)	393
9. Pierre Garçon	2012-16 (5)	368
10. Michael Westbrook	1995-2001 (7)	277

In 2013, Garçon rewrote a piece of Redskins history, catching 113 passes to break Pro Football Hall of Famer Art Monk's franchise record for receptions in a season (106 in 1984).

#### **RECEPTIONS IN A SINGLE SEASON (REDSKINS HISTORY)**

Player	Season	Rec.
1. Pierre Garçon	2013	113
2. Art Monk	1984	106
3. Santana Moss	2010	93
4. Art Monk	1985	91
5. Laveranues Coles	2004	90
6. Jordan Reed	2015	87
7. Art Monk	1989	86
8. Santana Moss	2005	84
9. Chris Cooley	2008	83
10. Laveranues Coles	2003	82

That season, Garçon became the first member of the Redskins to lead the NFL in receptions since 1984 and also became the third player in NFL history to record at least five receptions in all 16 games of a season since the adoption of the 16-game schedule in 1978 (Jimmy Smith in 2001 and Antonio Brown in 2013).

Garçon has caught a pass in all 72 games he's played with the Redskins, the third-longest streak by a player in Washington since the 1970 merger.

#### CONSECUTIVE GAMES PLAYED WITH A RECEPTION [REDSKINS SINCE 1970]

Player	Seasons	Games
1. Art Monk	1983-93	164
2. Chris Cooley	2004-09	76
3. Pierre Garçon	2012-16	72
4. Gary Clark	1987-90	56
5. Rod Gardner	2001-04	55

### JAMISON CROWDER

Jamison Crowder entered his rookie season in 2015 with expectations of assuming the team's role at punt returner, but Crowder rapidly exceeded those limits and earned the team's top slot receiver role and became another weapon for the Redskins on third down.

"We had a penciled-in punt returner job for him, but for him to win the starting inside slot receiver is a testament to him and how quickly he picked it up and his production," Head Coach Jay Gruden said. "When you draft guys, you have high hopes for them, but you never expect them to be this much of a factor this early, especially fourth-fifth rounders."

In Week 5 of his sophomore campaign in 2016, Crowder ended the Redskins' 124-game punt return touchdown drought with an 85-yard touchdown at Baltimore. His punt return for touchdown was the Redskins' first since Oct. 26, 2008, when Santana Moss returned a punt 80 yards for a touchdown at Detroit.

At 23 years and 114 days old, Crowder became the youngest member of the Redskins to return a punt for a touchdown since Brian Mitchell (23 years, 35 days) at Cincinnati on Sept. 22, 1991, according to records provided by Pro Football Reference.

"He's one of those kids: You can put him in a phone booth and you probably wouldn't get a hand on him."

- Receivers Coach Ike Hilliard to The Washington Post's Liz Clarke

Crowder's 123 career receptions are the second-most by a member of the Redskins in the first two years of an NFL career.

#### **RECEPTIONS, FIRST TWO NFL SEASONS (REDSKINS HISTORY):**

Player	Years	Rec	Yds	TD
1. Gary Clark	1985-86	146	2,191	12
2. Jamison Crowder	2015-16	123	1,432	9
3. Rod Gardner	2001-02	117	1,747	12
4. Art Monk	1980-81	114	1,691	9
5. Charlie Brown	1982-83	110	1,915	16

Last season, Crowder ranked third among NFL rookies in receptions (59) and fourth in receiving yards (604) in 2015.

#### **RECEPTIONS BY A ROOKIE (NFL, 2015):**

Player	Team	Rec	Yds	TD
1. Amari Cooper	DAK	72	1,070	6
2. Duke Johnson	CLE	61	534	2
3. Jamison Crowder	WAS	59	604	2
4. Stefon Diggs	MIN	52	720	4
5. Tyler Lockett	SEA	51	664	6

Crowder's 59 receptions in 2015 were the most in Redskins rookie history, and the second-most among players in their first NFL season, surpassing Pro Football Hall of Famer Art Monk's total of 58 in 1980.

#### **RECEPTIONS BY A ROOKIE (REDSKINS HISTORY):**

Player	Year	Rec	Yds	TD
1. Jamison Crowder	2015	59	604	2
2. Art Monk	1980	58	797	З
3. Charley Taylor	1964	53	814	5

# YARDS AFTER CONTACT

Under General Manager Scot McCloughan and Head Coach Jay Gruden, the Redskins have prioritized finding tough runners with the ability to power through tackles.

The bulk of the Redskins' rushing yardage in 2016 has come from running backs Robert Kelley and Matt Jones. Kelley is a rookie free agent out of Tulane whom Gruden values for his ability to fall forward and avoid negative plays, while Jones is a 2015 third-round pick notable for his 6-foot-2, 232-pound frame. Even the dimunitive yet deceptively tough Chris Thompson has contributed after contact this season.

The group has helped the Redskins rank among the league leaders in rushing yards after contact in 2016.

#### RUSHING YARDS AFTER CONTACT [NFL, 2016]:

Team	Rush YAC
1. Washington Redskins	890
2. Dallas Cowboys	864
3. Tennessee Titans	854
4. Miami Dolphins	853
5. Buffalo Bills	829
6. Cincinnati Bengals	805
7. Philadelphia Eagles	794
8. New England Patriots	775
9. Houston Texans	765
10. Oakland Raiders	747

#### RUSHING YARDS AFTER CONTACT [REDSKINS, 2016]:

Team	Rush Yds	Rush YAC
1. Rob Kelley	595	382
2. Matt Jones	460	304
3. Chris Thompson	331	188
4. Kirk Cousins	66	14
5. Jamison Crowder	-2	2

Of the Redskins' 1,450 rushing yards this season, 890 have come following contact. The Redskins' 61.4 percentage of rushing yards gained after contact is the second-highest in the NFL.

#### PERCENTAGE OF RUSHING YARDS GAINED AFTER CONTACT (NFL, 2016):

Team	YAC Pct.	Rush Yds.	Rush YAC
1. Detroit Lions	64.3	1,144	736
2. Washington Redskins	61.4	1,450	890
3. Miami Dolphins	57.3	1,488	853
4. Los Angeles Rams	56.4	1,101	621
5. Baltimore Ravens	55.4	1,269	703
6. New York Giants	53.5	1,137	608
7. Cincinnati Bengals	51.4	1,566	805
8. Philadelphia Eagles	50.2	1,581	794
9. Chicago Bears	50.1	1,412	707
10. Denver Broncos	49.1	1,278	628

# VERNON DAVIS

Washington, D.C. native Vernon Davis came home in free agency in 2016, and while the Redskins may not have known exactly what they were getting from the veteran addition, Davis has delivered with 41 receptions for 521 yards with two touchdowns.

"I have been actually surprised at the impact he's had on this football team both on and off the field," Gruden said. "He's a great guy, he works hard, he's good in the running game, he pays attention in meetings. He's obviously got the speed and skillset that you need at the tight end position. So I think he's been just awesome as far as his contributions."

Davis now ranks in the Top 15 in NFL history in career receptions, receiving yards and receiving touchdowns by a tight end.

#### <u>CAREER RECEPTIONS</u> [TIGHT ENDS, NFL HISTORY]:

Player	Seasons	Rec.
1. Tony Gonzalez	1997-2013 (17)	1,325
2. Jason Witten	2003-16 (14)	1,086
3. Antonio Gates	2003-16 (14)	884
4. Shannon Sharpe	1990-2003 (14)	815
5. Ozzie Newsome	1978-90 (13)	662
6. Greg Olsen	2007-16 (10)	613
7. Heath Miller	2005-15 (11)	592
8. Jeremy Shockey	2002-11 (10)	547
9. Kellen Winslow	1979-87 (9)	541
10t. Dallas Clark	2003-13 (11)	505
10t. Frank Wycheck	1993-2003 (11)	505
12. Vernon Davis	2006-16 (11)	502
13t. Ben Coates	1991-2000 (10)	499
13t. Todd Heap	2001-12 (12)	499
15. Steve Jordan	1982-94 (13)	498

#### CAREER RECEIVING YARDS (TIGHT ENDS, NFL HISTORY):

Player	Seasons	<u>Yards</u>
1. Tony Gonzalez	1997-2013 (17)	15,127
2. Jason Witten	2003-16 (14)	11,845
3. Antonio Gates	2003-16 (14)	11,043
4. Shannon Sharpe	1990-2003 (14)	10,060
5. Ozzie Newsome	1978-90 (13)	7,980
6. Jackie Smith	1963-78 (16)	7,918
7. Pete Retzlaff	1956-66 (11)	7,412
8. Greg Olsen	2007-16 (10)	7,284
9. Kellen Winslow	1979-87 (9)	6,741
10. Heath Miller	2005-15 (11)	6,569
11. Vernon Davis	2006-16 (11)	6,362
12. Steve Jordan	1982-94 (13)	6,307
13. Jimmy Graham	2010-16 (7)	6,173
14. Jeremy Shockey	2002-11 (10)	6,143
15. Rob Gronkowski	2010-16 (7)	6,095

#### CAREER RECEIVING TOUCHDOWNS (TIGHT ENDS, NFL HISTORY):

Player	Seasons	TD
1. Tony Gonzalez	1997-2013 (17)	111
2. Antonio Gates	2003-16 (14)	109
3. Rob Gronkowski	2010-16 (7)	68
4t. Shannon Sharpe	1990-2003 (14)	62
4t. Jason Witten	2003-16 (14)	62
6. Jerry Smith	1965-77 (13)	60
7. Jimmy Graham	2010-16 (7)	58
8. Vernon Davis	2006-16 (11)	57
9. Wesley Walls	1989-2003 (14)	54
10. Dallas Clark	2003-13 (11)	53

# RYAN KERRIGAN — #HBKERRIGAN

Call him "Heartbreak Kerrigan" (#HBKerrigan on Twitter) or call him "The Showstopper," either way, Redskins fans can call Ryan Kerrigan their own for the foreseeable future.

On the day Redskins players reported to Richmond, Va., for training camp in 2015, the team announced it had reached a multiyear contract extension to keep the productive, reliable fan favorite in burgundy and gold. The extension came on the heels of a monster year for Kerrigan in 2014, as he started all 16 games for a fourth consecutive season and posted a career-high 13.5 sacks.

"To get to a moment like this where you get a chance to play out the rest of your NFL career with the team that drafted you, the team that you love, the city that you love, it hasn't really hit me yet, but it's an awesome feeling," Kerrigan said on the date of his extension.

If patience is a virtue, the Redskins were virtuous in the first round of the 2011 NFL Draft, as the team opted to trade back from its No. 10 overall selection to the 16th overall pick. With the selection, the Redskins selected Kerrigan, the then-defensive end out of Purdue.

Named to his first career Pro Bowl following the 2012 season, the Muncie, Ind. native registered 8.5 sacks in each of the 2012-13 seasons after posting 7.5 in his rookie season in 2011 and exploded in 2014 with a career-high 13.5 sacks. But his productivity has been matched by his reliability, as he has started all 94 regular season games and two postseason games played by the organization since his selection in 2011. In 2016, he became only the fifth player in NFL history to open a career with at least 7.5 sacks in each of his first six seasons, joining Jared Allen, Derrick Thomas, DeMarcus Ware and Reggie White.

In Week 2 of the 2014 season, Kerrigan launched a simultaneous assault on Jaguars quarterback Chad Henne and the Redskins' record book, tying a franchise record by becoming the fifth player in team history to record four sacks in a game. But more stunning than Kerrigan's four-sack outburst was the way the normally subdued man celebrated.

"Will Compton has been kind of getting in my ear for a while to do the Shawn Michaels from wrestling — the HBK," Kerrigan said of the inspiration for his celebrations. "All he kept saying was, 'Hit the HBK, hit the HBK.' Finally, I did right by him and hit the HBK a couple times. On the second and third ones, when I didn't do it, he was giving me a bunch of hell on the sidelines, like, 'Why didn't you do it? You need to trademark it.' I'm like, 'Well, I can't trademark it, it's HBK.' But that's where it came from."

The gesture resonated with wrestling fans and Redskins fans alike. The celebration was promoted by WWE on Twitter, and Redskins fans immediately began referring to the celebration as the "#HBKerrigan."

Kerrigan is one of six players selected in the 2011 NFL Draft to have already reached 45 career sacks. Houston's J.J. Watt (76.0), Denver's Von Miller (73.5), Kansas City's Justin Houston (60.0), Kerrigan (58.5), Los Angeles' Robert Quinn (54.0) and Oakland's Aldon Smith (47.5) have combined for 370.0 sacks since entering the league together in the 2011 NFL Draft.

The Purdue product ended his college career tied for the Football Bowl Subdivision record with 14 career forced fumbles, and his innate knack for knocking the ball loose has translated to the NFL. Kerrigan has been credited with 19 forced fumbles in his career, the most by a member of the Redskins since 1994 and among the most by any NFL player since 2011.

Kerrigan's impact on the Redskins has transcended football, as he was honored with the team's Walter Payton Man of the Year award in 2015. In addition to participating in numerous events through the Washington Redskins Charitable Foundation, Kerrigan welcomed 185 guests to the Grand Hyatt Washington in 2015 for his third Celebrity Waiter Night, raising more than \$100,000 for his Blitz for the Better Foundation, which provides support to seriously ill, special needs and physically challenged children throughout the Greater Washington D.C. area.

# REDSKINS ALL-TIME SACK LEADERS

#### SINCE SACKS BECAME OFFICIAL IN 1982:

<u>Player</u>	Seasons	Sacks
1. Dexter Manley	1982-89 (8)	91.0
2. Charles Mann	1983-93 (11)	82.0
3. Ryan Kerrigan	2011-16 (6)	58.5
4. Monte Coleman	1979-94 (16)	43.5
5. Ken Harvey	1994-98 (5)	41.5
6. Brian Orakpo	2009-14 (6)	40.0
7. Dave Butz	1982-88 (7)	35.5

#### SINGLE-SEASON SACK LEADERS

#### **REDSKINS SINCE SACKS BECAME OFFICIAL IN 1982:**

Season	Sacks
1986	18.5
1985	15.0
1985	14.5
2014	13.5
1994	13.5
1984	13.5
2000	12.5
	1986 1985 1985 <b>2014</b> 1994 1984

### 2011 NFL DRAFT

#### CAREER SACKS BY 2011 NFL DRAFT PICKS:

Player	Team	Sacks
1. J.J. Watt	HOU	76.0
2. Von Miller	DEN	73.5
3. Justin Houston	KC	60.0
4. Ryan Kerrigan	WAS	58.5
5. Robert Quinn	LA	54.0
6. Aldon Smith	DAK	47.5

### FORCED FUMBLES

#### SINCE KERRIGAN ENTERED THE NFL IN 2011:

Player	FF
1. Cliff Avril	21
2t. Ryan Kerrigan	19
2t. Charles Tillman	19
4t. Von Miller	18
4t. Robert Quinn	18

# CORNERBACK CORNER

#### JOSH NORMAN

When the Carolina Panthers rescinded cornerback Josh Norman's franchise tag and allowed the All-Pro defender to enter unrestricted free agency on April 20, roles instantly became reversed. The 28-year-old lockdown corner became the subject of teams trying to lock down his services.

The Redskins mobilized quickly, dispatching Defensive Coordinator Joe Barry and Defensive Backs Coach Perry Fewell on April 22 to pick up Norman and his family from his Carolina home and bring them to team headquarters. The group arrived back in Ashburn early that afternoon, and after the full press and a family vote, Norman was a member of the Washington Redskins by 9:30 p.m.

"It was an exciting 24 hours there and we're happy as heck to get him," Head Coach Jay Gruden said. "I think he's one of the premier corners in the National Football League. He can matchup with receivers, he can play inside/outside, he's got great ball skills, he's a ball hawk. You can't coach that – you really can't."

Norman joined the Redskins having previously appeared in 53 regular season games with 38 starts for Carolina, recording 178 tackles (136 solo), 36 passes defensed, seven interceptions (two returned for touchdowns), four forced fumbles and three fumbles recovered from 2012-15.

"I'm very, very fortunate enough to be here with this magnitude of an organization. I can't say enough great things about them. The history here is 84-years-plus, so this is the golden age of football when you come down here to the NFC East. So I'm loving it."

#### - Cornerback Josh Norman

In 2015, Norman started all 16 regular season games and all three postseason games for the Panthers, recording career highs in interceptions (four), forced fumbles (three) and fumbles recovered (two) in addition to tying for the league lead in interceptions returned for touchdowns (two). His highly decorated 2015 campaign resulted in a myriad of honors, including All-Pro selections from both the Associated Press and Pro Football Writers Association in addition to sharing PFWA Co-Most Improved Player of the Year honors with new teammate Kirk Cousins.

Norman's accolades and productivity speak for themselves, but what kind of person were the Redskins getting? Barry learned immediately.

"Obviously to get a player of his caliber, I think anytime you add that on to your roster it's huge, but to get the type of work ethic, the type of character..." Barry said before transitioning into an anecdote. "The story I always tell people is that we walked out of the building with Josh and his family and all of us at about 10:30 on that Friday night, he was going back to the airport to fly back home and I was like, 'OK, bro, when do you think you're going to make it back?' He looked at me literally like I was crazy. He was like, 'What are you talking about? I will be back Sunday night and I will be in the building at 8:00 Monday morning to work.' So, that to me said a lot."

### BASHAUD BREELAND

The Redskins believed they found a gem in the fourth round of the 2014 NFL Draft when they selected cornerback Bashaud Breeland out of Clemson. He rewarded their faith as a rookie in 2014, leading the team with two interceptions and starting 15 games the third-most by a Redskins rookie cornerback in team history behind only Champ Bailey (16 in 1999) and Pro Football Hall of Famer Darrell Green (16 in 1983).

In 2015, the signing of Chris Culliver and the return of DeAngelo Hall from injury was supposed to allow Breeland to flourish in nickel role, but various injuries to the Redskins' secondary once again thrusted him into a starting role. Breeland compiled 81 tackles (59 solo), a team- and career-high 16 passes defensed, two interceptions, three forced fumbles and two fumble recoveries in 15 games, including a Week 9 contest in which he was limited by injury.

In Week 5 last season, Breeland posted four passes defensed and his first interception of the season, playing a key role in helping limit Falcons receiver Julio Jones to only five receptions and no receiving touchdowns. A week later, Breeland turned in a career day, recording an interception, forced fumble and a career-high two fumble recoveries to become only the fifth NFL player since the turn of the century to record two fumble recoveries and an interception in a single game.

#### 1 INT, 2 FR IN A SINGLE GAME (NFL SINCE 2000):

Date	Player	Game	INT	FR
10/18/2015	Bashaud Breeland*	WAS/NYJ	1	2
9/21/2015	Darrelle Revis	NYJ/IND	1	2
12/23/2012	Reshad Jones	MIA/BUF	1	2
11/22/2012	Steve Gregory*	NE/NYJ	1	2
9/8/2002	Shawn Barber	PHI/TEN	1	2

\*Accomplished feat in first half

With picks in Weeks 5-6 last year, Breeland became the first member of the Redskins to record an interception in consecutive games since London Fletcher did so in three straight games across Weeks 14-16 of the 2012 season.

However, Breeland's biggest play of the 2015 season may not have even ended with the ball in his hands. In Week 7 against the Tampa Bay Buccaners, the Redskins had fought back from a 24-0 deficit to pull within three points. On a first down with slightly more than four minutes remaining, Tampa Bay running back Doug Martin broke free down the right sideline with a clear path to a gameclinching touchdown. Breeland — coming from the opposite side of the field — was able to push Martin out-of-bounds after 49 yards at the Washington 5-yard line for a touchdown-saving stop.

Breeland injured his hamstring with the monstrous effort, but the Redskins' defense responded by holding the Buccaneers to a field goal on the drive, allowing the Washington offense to drive down the field and score a touchdown to complete the largest comeback in franchise history.

After the game, Head Coach Jay Gruden noted the importance of Breeland's stop in the midst of the second-year cornerback's career-high 13-tackle day.

"At the end of the day, they score there, the game's over. That shows what kind of guy he is," Gruden said. "I talk about Breeland being an ultimate competitor. If he takes that one play off, or one instance and they go up by 10, the game's over, most likely. And he hustled, got them down at the five. We got a big stop, held a field goal, we go down and score."

# SPOTLIGHT ON SPECIAL TEAMS

# KICKER DUSTIN HOPKINS

The Redskins surprised many in Week 2 of the 2015 season when they elected to move on from kicker Kai Forbath, the franchise leader in field goal percentage among players with at least 50 attempts, in favor of signing kicker Dustin Hopkins.

The results were hard to argue with, as Hopkins supplemented his field goal kicking (25-of-28, third-best single-season percentage in team history) with his status as a much-needed weapon in the field position battle.

"You look at the total package of what a kicker needs to bring to your football team and we were looking for a little bit of a stronger leg, especially on kickoffs," Gruden said on the day the team signed Hopkins. "That's the bottom line."

Across the 2013-14 seasons, the Redskins ranked third-to-last in the NFL in touchback percentage, recording touchbacks on only 34.0 percent of kickoffs. In 2015, Hopkins registered touchbacks on 52-of-76 kickoffs (68.4 percent), the ninth-best percentage of any NFL kicker.

Hopkins is 31-for-38 on field goal attempts this season, including six games with three or more field goals. In Week 3, he tied a team record with five field goals in a 5-for-5 performance in a victory as part of an NFC Special Teams Player of the Week and Player of the Month performance.

#### MOST FIELD GOALS MADE [SINGLE SEASON, REDSKINS HISTORY]:

Player	Season	FGM	FGA	FG Pct.	Pts.
1. Mark Moseley	1983	33	47	70.2	161
2t. Dustin Hopkins	2016	31	38	81.6	123
2t. Graham Gano	2011	31	41	75.6	118
2t. Chip Lohmiller	1991	31	43	72.1	149
5t. Chip Lohmiller	1990	30	40	75.0	131
5t. Chip Lohmiller	1992	30	40	75.0	120
7t. Curt Knight	1971	29	49	59.2	114
7t. Chip Lohmiller	1989	29	40	72.5	128
7t. Shaun Suisham	2007	29	35	82.9	116
10. Eddie Murray	1995	27	36	75.0	114

Beyond Hopkins' ability to boot the ball through the uprights and through the back of the end zone, his ability to get it to stop and turn on a dime after 10 yards was vital to a Redskins' victory against Tampa Bay in Week 7 last season. After facing an early 24-0 deficit, the Redskins scored late in the first half and at the start of the second half to cut the lead to 24-14, at which point Gruden and Special Teams Coordinator Ben Kotwica turned to Hopkins to deliver a surprise onside kick early in the third. Receiver Rashad Ross batted the skidding ball to safety Trenton Robinson, ending a league-wide 0-for-24 skid on onside kick attempts to start the 2015 season. The onside kick helped jumpstart the Redskins en route to recording the largest comeback victory in franchise history.

# "His onside kicks, they're like magic balls. I don't know how he keeps them in play."

#### - Head Coach Jay Gruden

It was only the fourth successful onside kick by the Redskins since 2000 and ended a streak of 18 unsuccessful onside kick attempts by the Redskins over the previous nine seasons.

#### SUCCESSFUL ONSIDE KICKS (REDSKINS SINCE 2000):

Year	Week	Qtr.	Opp	Kicker
2015	7	3	ΤB	Dustin Hopkins
2007	9	2	NYJ	Shaun Suisham
2003	5	4	Phi	John Hall
2000	12	З	StL	Scott Bentley

# PUNTER TRESS WAY

Since his arrival in January 2015, General Manager Scot Mc-Cloughan has stressed multiple desires. One was to create competition at every position, and another was for the team to reward its own players who performed at high levels.

Punter Tress Way is emblematic of both ideals.

The Redskins spent the majority of the 2014 offseason evaluating a punting battle between newcomers Robert Malone and Blake Clingan, but the race received a darkhorse candidate when the team claimed Way off waivers from Chicago on Aug. 20 that year. Way was given 10 days to stake a claim to the punting job.

Way accomplished the feat and has since posted historically relevant numbers, earned the special teams captaincy in 2015 and been rewarded with a multi-year contract extension in 2016.

In 2014, Way's punting numbers rewarded the coaching staff's faith. Way averaged 47.5 yards per punt, the 35th-best single-season average in NFL history and the highest by a Redskins player since World War II.

Way finished the season averaging 47.5 yards per punt to rank fourth in team history, trailing only Sammy Baugh's full-season NFL record (51.4 yards per punt in 1940) and Baugh's 1941 and 1942 campaigns (48.7 and 48.2). Way became the first member of the Redskins to lead the NFL in punting for a season since Sam Baker in 1958 (45.4). It marked the seventh time a Redskins player had led the league in punting average since 1939.

#### **REDSKINS TO LEAD NFL IN PUNTING SINCE 1939:**

Player	Season	Avg.
Tress Way	2014	47.5
Sam Baker	1958	45.4
Sammy Baugh	1945	43.3
Sammy Baugh	1943	45.9
Sammy Baugh	1942	48.2
Sammy Baugh	1941	48.7
Sammy Baugh	1940	51.4

While Way's left leg has been on display since 2014, the Redskins gave their third-year punter a chance to show off his right arm in Week 3 of the 2016 season. Locked in a tight, divisional road game against the New York Giants, Way threw a perfect sprial to cornerback Quinton Dunbar for a 31-yard gain on a fake punt to convert on fourth down. The fake punt was the Redskins' first successful fake kick of any kind since Week 10 of the 2009 season vs. Denver, when punter Hunter Smith connected with fullback Mike Sellers for a 35-yard touchdown.

Though Way was new to Washington in 2014, he was no stranger to playing for the Redskins. The University of Oklahoma product is a native of Tulsa, Okla., where he played his prep career for the Union H.S. Redskins. Part of the school's pregame traditions include chanting "All My Life I Wanted To Be A Redskin."

"I must've got 65, <sup>i</sup>All my life I wanted to be a Redskin' texts," Way told multiple news outlets after making the team's roster.

#### **REDSKINS HISTORY**

#### SINGLE SEASON PUNTING AVERAGE:

Player	Season	Avg.
1. Sammy Baugh	1940	51.4**
2. Sammy Baugh	1941	48.7
3. Sammy Baugh	1942	48.2
4. Tress Way	2014	47.5
5. Tress Way	2015	46.1
** NFL Record		

2016 WASHINGTON REDSKINS GAME INFORMATION

# **ROSTERS/DEPTH**

#### 2016 WASHINGTON REDSKINS ROSTER (ALPHABETICAL) as of December 20, 2016

NO.	LAST	FIRST	POS	нт	WT	D.O.B.	AGE	EXP.	COLLEGE	HS HOMETOWN	HOW ACQ.
92	Baker	Chris	DE	6-2	320	10/8/1987	29	5	Hampton	Windsor, Conn.	FA-'11
96	Bates	Houston	LB	6-3	252	12/20/1991	24	2	Louisiana Tech	Covington, La.	CFA-'15
41	Blackmon	Will	S	6-0	212	10/27/1984	32	10	Boston College	Warwick, R.I.	FA-'15
26	Breeland	Bashaud	CB	5-11	200	1/30/1992	24	3	Clemson	Allendale, S.C.	D4-'14
34	Brown	Mack	RB	5-11	215	9/24/1991	25	1	Florida	Lithonia, Ga.	FA-'15
89	Carrier	Derek	TE	6-4	248	7/25/1990	26	4	Beloit	Edgerton, Wisc.	T (SF)-'15
51	Compton	Will	LB	6-1	238	9/19/1989	27	3	Nebraska Michigan State	Bonne Terre, Mo.	CFA-'13
8 36	Cousins Cravens	Kirk Su'a	QB S	6-3 6-1	210 222	8/19/1988 7/7/1995	28 21	5 R	Southern California	Holland, Mich. Murrieta, Calif.	D4a-'12 D2-'16
80	Crowder	Jamison	WR	5-8	182	6/17/1993	23	2	Duke	Monroe, N.C.	D2-10 D4a-'15
85	Davis	Vernon	TE	6-3	248	1/31/1993	32	11	Maryland	Washington, D.C.	UFA (DEN)-'16
47	Dunbar	Quinton	CB	6-2	203	7/22/1992	24	2	Florida	Miami, Fla.	CFA-'15
22	Everett	Deshazor	S	6-0	198	2/22/1992	24	2	Texas A&M	DeRidder, La.	FA-'15
54	Foster	Mason	LB	6-1	250	3/1/1989	27	6	Washington	Seaside, Calif.	FA-'15
38	Fuller	Kendall	CB	5-11	196	2/13/1995	21	R	Virginia Tech	Olney, Md.	D3-'16
88	Garçon	Pierre	WR	6-0	211	8/8/1986	30	9	Mount Union	Greenacres, Fla.	UFA (IND)-'12
52	Garvin	Terence	LB	6-3	235	1/1/1991	25	4	West Virginia	Baltimore, Md.	FA-'16
14	Grant	Ryan	WR	6-0	201	12/19/1990	26	3	Tulane	Beaumont, Texas	D5-'14
13	Harris	Maurice	WR	6-3	200	11/11/1992	24	R	California	Greensboro, N.C.	CFA-'16
90	Hood	Ziggy	DE	6-3	305	2/16/1987	29	8	Missouri	Amarillo, Texas	FA-'16
3	Hopkins	Dustin	K	6-2	206	10/1/1990	26	3	Florida State	Houston, Texas	FA-'15
29 98	Ihenacho	Duke	S	6-1	208 308	6/16/1989	27	4	San Jose State	Gardena, Calif.	W (DEN)-'14
98 11	Ioannidis Jackson	Matt DeSean	DE WR	6-3 5-10	175	1/11/1994 12/1/1986	22 30	R 9	Temple California	Flemington, N.J. Long Beach, Calif.	D5-'16 FA-'14
99	Jean Francois	Ricky	DE	6-3	313	11/23/1986	30	8	LSU	Carol City, Fla.	FA-14 FA-'15
73	Jenkins	Cullen	DL	6-2	305	1/20/1980	35	13	Central Michigan	Belleville, Mich.	FA-15 FA-'16
31	Jones	Matt	RB	6-2	232	3/7/1993	23	2	Florida	Seffner, Fla.	D3-'15
32	Kelley	Robert	RB	6-0	228	10/3/1992	24	R	Tulane	New Orleans, La.	CFA-'16
91	Kerrigan	Ryan	LB	6-4	265	8/16/1988	28	6	Purdue	Muncie, Ind.	D1-'11
74	Kouandjio	Arie	G	6-5	325	4/23/1992	24	2	Alabama	Hyattsville, Md.	D4b-'15
77	Lauvao	Shawn	G	6-3	326	10/26/1987	29	7	Arizona State	Honolulu, Hawaii	UFA (CLE)-'14
78	Lichtensteiger	Kory	С	6-2	295	3/22/1985	31	8	Bowling Green	Convoy, Ohio	FA-'10
61	Long	Spencer	C/G	6-5	324	11/8/1990	26	3	Nebraska	Elkhorn, Neb.	D3b-'14
16	McCoy	Colt	QB	6-1	215	9/5/1986	30	7	Texas	Tuscola, Texas	UFA (SF)-'14
55	Moody	Nick	LB	6-1	245	1/29/1990	26	4	Florida State	Philadelphia, Pa.	FA-'16
76	Moses	Morgan	Т	6-6	335	3/3/1991	25	3	Virginia	North Chesterfield, Va.	D3a-'14
93	Murphy	Trent	LB/DE	6-5	290	12/22/1990	25	3	Stanford	Phoenix, Ariz.	D2-'14
24	Norman	Josh	CB	6-0	200	12/15/1987	29	5	Coastal Carolina	Greenwood, S.C.	UFA (CAR)-'16
79	Nsekhe	Ту	Т	6-8	335	10/27/1985	31	2	Texas State	Arlington, Texas	FA-'15
60	Painter	Vinston	OL	6-4	322	10/11/1989	27	2	Virginia Tech	Norfolk, Va.	W (MIA)-'16
86	Reed	Jordan	TE	6-2	246	7/3/1990	26	4	Florida	New London, Conn.	D3-'13
19	Ross	Rashad	WR	6-0	180	2/2/1990	26	2	Arizona State	Vallejo, Calif.	FA-'14
75 94	Scherff	Brandon	G	6-5	323	12/26/1991	24	2	Iowa	Denison, Iowa	D1-'15
	Smith	Preston Martrell	LB LB	6-5 6-0	268 238	11/17/1992	24	2	Mississippi State	Stone Mountain, Ga.	D2-'15
50 2	Spaight Sudfeld	Nate	QB	6-6	235	8/5/1993 10/7/1993	23	2 R	Arkansas Indiana	Little Rock, Ark. Modesto, Calif.	D5-'15 D6-'16
2 56	Sullivan	John	С	6-4	310	8/8/1985	31	9	Notre Dame	Greenwich, Conn.	FA-'16
57	Sundberg	Nick	LS	6-0	245	7/29/1987	29	7	California	Phoenix, Ariz.	FA-'10
25	Thompson	Chris	RB	5-8	195	10/20/1990	26	3	Florida State	Madison, Fla.	D5a-'13
20	Toler	Greg	CB	6-0	180	1/2/1985	31	8	St. Paul's	Hyattsville, Md.	UFA (IND)-'16
5	Way	Tress	P	6-1	225	4/18/1990	26	3	Oklahoma	Tulsa, Okla.	W (CHI)-'14
39	Whitner Sr.	Donte	S	5-10	208	7/24/1985	31	11	Ohio State	Cleveland, Ohio	FA-'16
71	Williams	Trent	Т	6-5	320	7/19/1988	28	7	Oklahoma	Longview, Texas	D1-'10
PRAC	CTICE SQUAD										
69	Francis	A.J.	DL	6-5	330	5/7/1990	26	3	Maryland	Washington, D.C.	FA-'16
15	Hazel	Matt	WR	6-1	204	1/23/1992	24	2	Coastal Carolina	North Augusta, S.C.	FA-'16
95	Mbu	Joey	DL	6-3	310	3/28/1993	23	2	Houston	Richmond, Texas	FA-'16
62	Patrick	Ronald	OL	6-1	310	11/1/1991	25	1	South Carolina	Cocoa, Fla.	FA'-16
35	Phillips	Dashaun	CB	5-11	190	1/3/1991	25	2	Tarleton State	Duncanville, Texas	FA-'15
46	Randolph	Shak	DB	6-3	213	2/14/1994	22	R	SMU	Waco, Texas	FA-'16
83	Saxton	Wes	TE	6-4	235	8/13/1993	23	1	South Alabama	Hueytown, Ala.	FA-'16
37 87	Smith	Tye Kandal	CB	6-0	195	5/3/1993	23	2 P	Towson	Raleigh, N.C. Oklahoma City, Okla	FA-'16 CEA '16
87 63	Thompson	Kendal	WR	6-2	192	5/14/1992	24	R	Utah	Oklahoma City, Okla. Cleveland, Ohio	CFA-'16
63	Williams	Isaiah	Т	6-3	295	5/5/1993	23	R	Akron	Cleveland, Ohio	CFA-'16
RESE	RVE/INJURED		_								
72	Bowen	Kevin	Т	6-9	335	7/3/1993	23	R	East Central	La Mesa, Calif.	CFA-'16
53	Daniels	Steven	LB	5-11	245	12/12/1992	24	R	Boston College	Cincinnati, Ohio	D7a-'16
17	Diggs	Reggie	WR	6-4	215	5/8/1993	23	R	Richmond	Dendron, Va.	CFA-'16
18	Doctson	Josh	WR	6-2	206	12/3/1992	24	R	TCU	Mansfield, Texas	D1-'16
64	Golston	Kedric	NT	6-4	330	5/30/1983	33	11	Georgia	Tyrone, Ga.	D6-'06
23	Hall	DeAngelo	S	5-10	202	11/19/1983	33	13	Virginia Tech	Chesapeake, Va.	FA-'08
72	Lanier II	Anthony	DE	6-6	282	5/8/1993	23	R	Alabama A&M	Savannah, Ga.	CFA-'16
39	Marshall	Keith	RB	5-11	222	2/16/1994	22	R	Georgia	Raleigh, N.C.	D7b-'16
84	Paul	Niles	TE	6-1	242	8/9/1989	27	6	Nebraska	Omaha, Neb.	D5b-'11
		TBALL INJURY		( )	0.50	2/07/1000	20	-	0.11	M / 1 2**	EA 117
58	Galette	Junior	LB	6-2	260	3/27/1988	28	7	Stillman	Montvale, N.J.	FA-'15
RESE	RVE/SUSPEND	ED									
	Redd Jr.	Silas	RB	5-10	200	3/1/1992	24	3	Southern California	Stamford, Conn.	CFA-'14
							2.	2			

Key: UFA - unrestricted free agent | FA - free agent | RFA - restricted free agent | CFA - college free agent | T - trade | W - waivers | D - draft | SD - supplemental draft | PS - signed from practice squad

#### Head Coach: Jay Gruden

Head Coach: Jay Uniden Assistant Coaches: Joe Barry (Defensive Coordinator), Ben Kotwica (Special Teams Coordinator), Sean McVay (Offensive Coordinator), Robb Akey (Defensive Line), Bradford Banta (Asst. Special Teams), Bill Callahan (Offensive Line), Kevin Carberry (Asst. Offensive Line), Matt Cavanaugh (Quarterbacks), Mike Clark (Strength & Conditioning), Chad Englehart (Asst. Strength & Conditioning), Perry Fewell (Defensive Backs), Chad Grimm (Defensive Quality Control), Ike Hilliard (Wide Receivers), Randy Jordan (Running Backs), Paul Kelly (Director of Football Operations), Orsey Manusky (Outside Linebackers), Bret Munsey (Asst. Special Teams/Special Projects), Kirk Olivadotti (Inside Linebackers), Wes Phillips (Tight Ends), Aubrey Pleasant (Assistant Defensive Backs), Jake Sankal (Asst. Strength & Conditioning/Nutritionist), Shane Waldron (Offensive Quality Control)

#### 2016 WASHINGTON REDSKINS ROSTER (NUMERIC) as of December 20, 2016

NO.	FIRST	LAST	POS	нт	WT	D.O.B.	AGE	EXP.	. COLLEGE	HS HOMETOWN	HOW ACQ.
2	Nate	Sudfeld	QB	6-6	235	10/7/1993	23	R	Indiana Elevide State	Modesto, Calif.	D6-'16
3	Dustin	Hopkins	K P	6-2 6-1	206	10/1/1990	26	3 3	Florida State	Houston, Texas	FA-'15
5 8	Tress Kirk	Way Cousins	QB	6-1 6-3	225 210	4/18/1990 8/19/1988	26 28	5 5	Oklahoma Michigan State	Tulsa, Okla. Holland, Mich.	W (CHI)-'14 D4a-'12
11	DeSean	Jackson	WR	5-10	175	12/1/1986	30	9	California	Long Beach, Calif.	FA-'14
13	Maurice	Harris	WR	6-3	200	11/11/1992	24	R	California	Greensboro, N.C.	CFA-'16
14	Ryan	Grant	WR	6-0	201	12/19/1990	26	3	Tulane	Beaumont, Texas	D5-'14
16	Colt	McCoy	QB	6-1	215	9/5/1986	30	7	Texas	Tuscola, Texas	UFA (SF)-'14
19	Rashad	Ross	WR	6-0	180	2/2/1990	26	2	Arizona State	Vallejo, Calif.	FA-'14
20 22	Greg Deshazor	Toler Everett	CB S	6-0 6-0	180 198	1/2/1985 2/22/1992	31 24	8	St. Paul's Texas A&M	Hyattsville, Md. DeRidder, La.	UFA (IND)-'16 FA-'15
24	Josh	Norman	CB	6-0	200	12/15/1987	29	5	Coastal Carolina	Greenwood, S.C.	UFA (CAR)-'16
25	Chris	Thompson	RB	5-8	195	10/20/1990	26	3	Florida State	Madison, Fla.	D5a-'13
26	Bashaud	Breeland	CB	5-11	200	1/30/1992	24	3	Clemson	Allendale, S.C.	D4-'14
29	Duke	Ihenacho	S	6-1	208	6/16/1989	27	4	San Jose State	Gardena, Calif.	W (DEN)-'14
31	Matt	Jones	RB	6-2	232	3/7/1993	23	2	Florida	Seffner, Fla.	D3-'15
32	Robert	Kelley	RB	6-0	228	10/3/1992	24	R	Tulane	New Orleans, La.	CFA-'16
34 36	Mack Su'a	Brown Cravens	RB S	5-11 6-1	215 222	9/24/1991 7/7/1995	25 21	1 R	Florida Southern California	Lithonia, Ga. Murrieta, Calif.	FA-'15 D2-'16
38	Kendall	Fuller	CB	5-11	196	2/13/1995	21	R	Virginia Tech	Olney, Md.	D3-'16
39	Donte	Whitner Sr.	S	5-10	208	7/24/1985	31	11	Ohio State	Cleveland, Ohio	FA-'16
41	Will	Blackmon	S	6-0	212	10/27/1984	32	10	Boston College	Warwick, R.I.	FA-'15
47	Quinton	Dunbar	CB	6-2	203	7/22/1992	24	2	Florida	Miami, Fla.	CFA-'15
50	Martrell	Spaight	LB	6-0	238	8/5/1993	23	2	Arkansas	Little Rock, Ark.	D5-'15
51	Will	Compton	LB	6-1	238	9/19/1989	27	3	Nebraska	Bonne Terre, Mo.	CFA-'13
52	Terence	Garvin	LB	6-3	235	1/1/1991	25	4	West Virginia	Baltimore, Md.	FA-'16
54 55	Mason Nick	Foster Moody	LB LB	6-1 6-1	250 245	3/1/1989 1/29/1990	27 26	6 4	Washington Florida State	Seaside, Calif. Philadelphia, Pa.	FA-'15 FA-'16
56	John	Sullivan	C	6-4	310	8/8/1985	31	9	Notre Dame	Greenwich, Conn.	FA-'16
57	Nick	Sundberg	LS	6-0	245	7/29/1985	29	7	California	Phoenix, Ariz.	FA-'10 FA-'10
60	Vinston	Painter	OL	6-4	322	10/11/1989	27	2	Virginia Tech	Norfolk, Va.	W (MIA)-'16
61	Spencer	Long	C/G	6-5	324	11/8/1990	26	3	Nebraska	Elkhorn, Neb.	D3b-'14
71	Trent	Williams	Т	6-5	320	7/19/1988	28	7	Oklahoma	Longview, Texas	D1-'10
73	Cullen	Jenkins	DL	6-2	305	1/20/1981	35	13	Central Michigan	Belleville, Mich.	FA-'16
74	Arie	Kouandjio	G	6-5	325	4/23/1992	24	2	Alabama	Hyattsville, Md.	D4b-'15
75	Brandon	Scherff	G T	6-5	323	12/26/1991	24	2	Iowa	Denison, Iowa North Chesterfield, Va.	D1-'15
76 77	Morgan Shawn	Moses Lauvao	G	6-6 6-3	335 326	3/3/1991 10/26/1987	25 29	3 7	Virginia Arizona State	Honolulu, Hawaii	D3a-'14 UFA (CLE)-'14
78	Kory	Lichtensteiger	C	6-2	295	3/22/1985	31	8	Bowling Green	Convoy, Ohio	FA-'10
79	Ту	Nsekhe	T	6-8	335	10/27/1985	31	2	Texas State	Arlington, Texas	FA-'15
80	Jamison	Crowder	WR	5-8	182	6/17/1993	23	2	Duke	Monroe, N.C.	D4a-'15
85	Vernon	Davis	TE	6-3	248	1/31/1984	32	11	Maryland	Washington, D.C.	UFA (DEN)-'16
86	Jordan	Reed	TE	6-2	246	7/3/1990	26	4	Florida	New London, Conn.	D3-'13
88	Pierre	Garçon	WR	6-0	211	8/8/1986	30	9	Mount Union	Greenacres, Fla.	UFA (IND)-'12
89 90	Derek Ziggy	Carrier Hood	TE DE	6-4 6-3	248 305	7/25/1990 2/16/1987	26 29	4 8	Beloit Missouri	Edgerton, Wisc. Amarillo, Texas	T (SF)-'15 FA-'16
90 91	Ryan	Kerrigan	LB	6-4	265	8/16/1988	29	6	Purdue	Muncie, Ind.	D1-'11
92	Chris	Baker	DE	6-2	320	10/8/1987	29	5	Hampton	Windsor, Conn.	FA-'11
93	Trent	Murphy	LB/DE	6-5	290	12/22/1990	25	3	Stanford	Phoenix, Ariz.	D2-'14
94	Preston	Smith	LB	6-5	268	11/17/1992	24	2	Mississippi State	Stone Mountain, Ga.	D2-'15
96	Houston	Bates	LB	6-3	252	12/20/1991	24	2	Louisiana Tech	Covington, La.	CFA-'15
98	Matt	Ioannidis	DE	6-3	308	1/11/1994	22	R	Temple	Flemington, N.J.	D5-'16
99	Ricky	Jean Francois	DE	6-3	313	11/23/1986	30	8	LSU	Carol City, Fla.	FA-'15
PRA	CTICE SQUAD										
15	Matt	Hazel	WR	6-1	204	1/23/1992	24	2	Coastal Carolina	North Augusta, S.C.	FA-'16
35	Dashaun	Phillips	CB	5-11	190	1/3/1991	25	2	Tarleton State	Duncanville, Texas	FA-'15
37	Туе	Smith	CB	6-0	195	5/3/1993	23	2	Towson	Raleigh, N.C.	FA-'16
46	Shak	Randolph	DB	6-3	213	2/14/1994	22	R	SMU	Waco, Texas	FA-'16
62	Ronald	Patrick	OL	6-1	310	11/1/1991	25	1	South Carolina	Cocoa, Fla.	FA'-16
63	Isaiah	Williams	T	6-3	295	5/5/1993	23	R	Akron	Cleveland, Ohio	CFA-'16
69 82	A.J.	Francis	DL	6-5	330	5/7/1990	26	3	Maryland South Alabama	Washington, D.C.	FA-'16
83 87	Wes Kendal	Saxton Thompson	TE WR	6-4 6-2	235 192	8/13/1993 5/14/1992	23 24	1 R	South Alabama Utah	Hueytown, Ala. Oklahoma City, Okla.	FA-'16 CFA-'16
87 95	Joey	Mbu	DL	6-2	310	3/14/1992 3/28/1993	24	к 2	Houston	Richmond, Texas	FA-'16
								-			
	ERVE/INJURED										
17	Reggie	Diggs	WR	6-4	215	5/8/1993	23	R	Richmond	Dendron, Va.	CFA-'16
18	Josh	Doctson	WR	6-2	206	12/3/1992	24	R	TCU	Mansfield, Texas	D1-'16
23 39	DeAngelo	Hall	S	5-10	202	11/19/1983	33	13 P	Virginia Tech	Chesapeake, Va. Raleigh, N.C.	FA-'08
39 53	Keith Steven	Marshall Daniels	RB LB	5-11 5-11	222 245	2/16/1994 12/12/1992	22 24	R R	Georgia Boston College	Raleigh, N.C. Cincinnati, Ohio	D7b-'16 D7a-'16
64	Kedric	Golston	NT	6-4	330	5/30/1983	33	11	Georgia	Tyrone, Ga.	D7a-10 D6-'06
72	Kevin	Bowen	T	6-9	335	7/3/1993	23	R	East Central	La Mesa, Calif.	CFA-'16
72	Anthony	Lanier II	DE	6-6	282	5/8/1993	23	R	Alabama A&M	Savannah, Ga.	CFA-'16
84	Niles	Paul	TE	6-1	242	8/9/1989	27	6	Nebraska	Omaha, Neb.	D5b-'11
		OTBALL INJURY	L P	6.2	200	2/07/1000	20	7	Seill	Mantania NT	EA 115
58	Junior	Galette	LB	6-2	260	3/27/1988	28	7	Stillman	Montvale, N.J.	FA-'15
RES	ERVE/SUSPEND	DED									
	Silas	Redd Jr.	RB	5-10	200	3/1/1992	24	3	Southern California	Stamford, Conn.	CFA-'14

Key: UFA - unrestricted free agent | FA - free agent | RFA - restricted free agent | CFA - college free agent | T - trade | W - waivers | D - draft | SD - supplemental draft | PS - signed from practice squad

#### Head Coach: Jay Gruden

Head Coach: Jay Uniden Assistant Coaches: Joe Barry (Defensive Coordinator), Ben Kotwica (Special Teams Coordinator), Sean McVay (Offensive Coordinator), Robb Akey (Defensive Line), Bradford Banta (Asst. Special Teams), Bill Callahan (Offensive Line), Kevin Carberry (Asst. Offensive Line), Matt Cavanaugh (Quarterbacks), Mike Clark (Strength & Conditioning), Chad Englehart (Asst. Strength & Conditioning), Perry Fewell (Defensive Backs), Chad Grimm (Defensive Quality Control), Ike Hilliard (Wide Receivers), Randy Jordan (Running Backs), Paul Kelly (Director of Football Operations), Orsey Manusky (Outside Linebackers), Bret Munsey (Asst. Special Teams/Special Projects), Kirk Olivadotti (Inside Linebackers), Wes Phillips (Tight Ends), Aubrey Pleasant (Assistant Defensive Backs), Jake Sankal (Asst. Strength & Conditioning/Nutritionist), Shane Waldron (Offensive Quality Control)

#### 2016 WASHINGTON REDSKINS ROSTER (POSITIONAL)

as of December 20, 2016

NO.	FIRST	LAST	POS	НT	WT	D.O.B.	AGE	EXP	COLLEGE	<b>HS HOMETOWN</b>	HOW ACQ.
110.	rikor	LAGI	105		W 1	QUARTER			COLLEGE	IIS HOMETOWN	now keę.
2	Nate	Sudfeld	QB	6-6	235	10/7/1993	23	R	Indiana	Modesto, Calif.	D6-'16
8	Kirk	Cousins	QB	6-3	210	8/19/1988	28	5	Michigan State	Holland, Mich.	D4a-'12
16	Colt	McCoy	QB	6-1	215	9/5/1986	30	7	Texas	Tuscola, Texas	UFA (SF)-'14
						NNING BACK					
25	Chris	Thompson	RB	5-8	195	10/20/1990	26	3	Florida State	Madison, Fla.	D5a-'13
31	Matt	Jones	RB	6-2	232	3/7/1993	23	2	Florida	Seffner, Fla.	D3-'15
32	Robert	Kelley	RB	6-0	228	10/3/1992	24	R	Tulane	New Orleans, La.	CFA-'16
34	Mack	Brown	RB	5-11	215	9/24/1991 WIDE REC	25 TEIVER	1	Florida	Lithonia, Ga.	FA-'15
11	DeSean	Jackson	WR	5-10	175	12/1/1986	30	9	California	Long Beach, Calif.	FA-'14
13	Maurice	Harris	WR	6-3	200	11/11/1992	24	R	California	Greensboro, N.C.	CFA-'16
13	Ryan	Grant	WR	6-0	200	12/19/1990	24	3	Tulane	Beaumont, Texas	D5-'14
19	Rashad	Ross	WR	6-0	180	2/2/1990	26	2	Arizona State	Vallejo, Calif.	FA-'14
80	Jamison	Crowder	WR	5-8	182	6/17/1993	23	2	Duke	Monroe, N.C.	D4a-'15
88	Pierre	Garçon	WR	6-0	211	8/8/1986	30	9	Mount Union	Greenacres, Fla.	UFA (IND)-'12
		- · · · 3 ·				TIGHT					
85	Vernon	Davis	TE	6-3	248	1/31/1984	32	11	Maryland	Washington, D.C.	UFA (DEN)-'16
86	Jordan	Reed	TE	6-2	246	7/3/1990	26	4	Florida	New London, Conn.	D3-'13
89	Derek	Carrier	TE	6-4	248	7/25/1990	26	4	Beloit	Edgerton, Wisc.	T (SF)-'15
						OFFENSIVE	LINEM	EN (1	0)		
56	John	Sullivan	С	6-4	310	8/8/1985	31	9	Notre Dame	Greenwich, Conn.	FA-'16
60	Vinston	Painter	OL	6-4	322	10/11/1989	27	2	Virginia Tech	Norfolk, Va.	W (MIA)-'16
61	Spencer	Long	C/G	6-5	324	11/8/1990	26	3	Nebraska	Elkhorn, Neb.	D3b-'14
71	Trent	Williams	Т	6-5	320	7/19/1988	28	7	Oklahoma	Longview, Texas	D1-'10
74	Arie	Kouandjio	G	6-5	325	4/23/1992	24	2	Alabama	Hyattsville, Md.	D4b-'15
75	Brandon	Scherff	G	6-5	323	12/26/1991	24	2	Iowa	Denison, Iowa	D1-'15
76	Morgan	Moses	Т	6-6	335	3/3/1991	25	3	Virginia	North Chesterfield, Va.	D3a-'14
77	Shawn	Lauvao	G	6-3	326	10/26/1987	29	7	Arizona State	Honolulu, Hawaii	UFA (CLE)-'14
78	Kory	Lichtensteiger	C	6-2	295	3/22/1985	31	8	Bowling Green	Convoy, Ohio	FA-'10
79	Ту	Nsekhe	Т	6-8	335	10/27/1985 DEFENSIVE	31 1 INFN	2 (EN (5	Texas State	Arlington, Texas	FA-'15
73	Cullen	Jenkins	DL	6-2	305	1/20/1981	35	13 IEI	Central Michigan	Belleville, Mich.	FA-'16
90	Ziggy	Hood	DE	6-3	305	2/16/1987	29	8	Missouri	Amarillo, Texas	FA-'16
92	Chris	Baker	DE	6-2	320	10/8/1987	29	5	Hampton	Windsor, Conn.	FA-'11
98	Matt	Ioannidis	DE	6-3	308	1/11/1994	22	R	Temple	Flemington, N.J.	D5-'16
99	Ricky	Jean Francois	DE	6-3	313	11/23/1986	30	8	LSU	Carol City, Fla.	FA-'15
						LINEBA					
50	Martrell	Spaight	LB	6-0	238	8/5/1993	23	2	Arkansas	Little Rock, Ark.	D5-'15
51	Will	Compton	LB	6-1	238	9/19/1989	27	3	Nebraska	Bonne Terre, Mo.	CFA-'13
52	Terence	Garvin	LB	6-3	235	1/1/1991	25	4	West Virginia	Baltimore, Md.	FA-'16
54	Mason	Foster	LB	6-1	250	3/1/1989	27	6	Washington	Seaside, Calif.	FA-'15
55	Nick	Moody	LB	6-1	245	1/29/1990	26	4	Florida State	Philadelphia, Pa.	FA-'16
91	Ryan	Kerrigan	LB	6-4	265	8/16/1988	28	6	Purdue	Muncie, Ind.	D1-'11
93	Trent	Murphy	LB/DE	6-5	290	12/22/1990	25	3	Stanford	Phoenix, Ariz.	D2-'14
94	Preston	Smith	LB	6-5	268	11/17/1992	24	2	Mississippi State	Stone Mountain, Ga.	D2-'15
96	Houston	Bates	LB	6-3	252	12/20/1991	24	2	Louisiana Tech	Covington, La.	CFA-'15
20	G	T. 1	<b>CD</b>	<i>c</i> ^	100	DEFENSIVI				YY 11	
20	Greg	Toler	CB	6-0	180	1/2/1985	31	8	St. Paul's	Hyattsville, Md.	UFA (IND)-'16
22	Deshazor	Everett	S	6-0	198	2/22/1992	24 20	2	Texas A&M	DeRidder, La. Greenwood, S.C.	FA-'15
24 26	Josh Bashaud	Norman Breeland	CB CB	6-0 5-11	200 200	12/15/1987 1/30/1992	29 24	5 3	Coastal Carolina Clemson	Allendale, S.C.	UFA (CAR)-'16 D4-'14
20 29	Duke	Ihenacho	S	6-1	200	6/16/1992	24 27	3 4	San Jose State	Gardena, Calif.	W (DEN)-'14
29 36	Su'a	Cravens	S	6-1 6-1	208	7/7/1995	21	4 R	Southern California	Murrieta, Calif.	W (DEN)- 14 D2-'16
38	Kendall	Fuller	CB	5-11	196	2/13/1995	21	R	Virginia Tech	Olney, Md.	D3-'16
39	Donte	Whitner Sr.	S	5-10	208	7/24/1985	31	11	Ohio State	Cleveland, Ohio	FA-'16
41	Will	Blackmon	S	6-0	208	10/27/1984	32	10	Boston College	Warwick, R.I.	FA-'15
	Quinton	Dunbar	CB	6-2	203	7/22/1992	24	2	Florida	Miami, Fla.	CFA-'15
			20		200						
47	Quinton					SPECIA	LISTS	(3)			
47		Hopkins	К	6-2	206	SPECIA 10/1/1990			Florida State	Houston, Texas	FA-'15
	Dustin Tress	Hopkins Way	K P	6-2 6-1	206 225		26 26 26	( <b>3</b> ) 3 3	Florida State Oklahoma	Houston, Texas Tulsa, Okla.	FA-'15 W (CHI)-'14

#### 2016 WASHINGTON REDSKINS UNOFFICIAL DEPTH CHART

as of December 20, 2016

34 Mack Brown

#### OFFENSE

WR	88 Pierre Garçon	13 Maurice Harris	
LT	71 Trent Williams	79 Ty Nsekhe	
LG	77 Shawn Lauvao	61 Spencer Long	
С	61 Spencer Long	56 John Sullivan	78 Kory Lichtensteiger
RG	75 Brandon Scherff	74 Arie Kouandjio	
RT	76 Morgan Moses	60 Vinston Painter	
ТЕ	86 Jordan Reed	85 Vernon Davis	89 Derek Carrier
WR	80 Jamison Crowder	14 Ryan Grant	
WR	11 DeSean Jackson	19 Rashad Ross	
QB	8 Kirk Cousins	16 Colt McCoy	2 Nate Sudfeld
RB	<u>32 Robert Kelley</u>	25 Chris Thompson	31 Matt Jones

#### DEFENSE

LDE	99 Ricky Jean Francois		73 Cullen Jenkins				
LDE	J Ricky Jean Planeois		75 Cullen Jenkins				
NT	90 Ziggy Hood		<u>98 Matt Ioannidis</u>				
RDE	92 Chris Baker		73 Cullen Jenkins				
SLB	94 Preston Smith		93 Trent Murphy				
MLB	51 Will Compton		50 Martrell Spaight	55 Nick Moody			
MLB	54 Mason Foster		<u>36 Su'a Cravens</u>	52 Terence Garvin			
WLB	91 Ryan Kerrigan		96 Houston Bates				
СВ	26 Bashaud Breeland		20 Greg Toler				
СВ	24 Josh Norman		47 Quinton Dunbar	<u>38 Kendall Fuller</u>			
SS	39 Donte Whitner Sr.	-OR-	29 Duke Ihenacho				
FS	41 Will Blackmon		22 Deshazor Everett				

#### SPECIAL TEAMS

Р	5 Tress Way		
К	3 Dustin Hopkins		
Н	5 Tress Way		
LS	57 Nick Sundberg		
KOR	25 Chris Thompson	41 Will Blackmon	19 Rashad Ross
PR	80 Jamison Crowder	41 Will Blackmon	19 Rashad Ross

**Rookies Bolded and Underlined** 

(Injured players in parentheses)

#### HOW THE 2016 REDSKINS WERE BUILT

as of December 20, 2016

YEAR	DRAFT/CFA	FREE AGENT	TRADE	WAIVERS	PRACTICE SQUAD
	25	24	1	3	0
2010	T Trent Williams (1)	C Kory Lichtensteiger			
		LS Nick Sundberg			
2011	LB Ryan Kerrigan (1)	DE Chris Baker			
2012	QB Kirk Cousins (4a)	WR Pierre Garçon (UFA - IND)			
2013	TE Jordan Reed (3)				
	RB Chris Thompson (5a)				
	LB Will Compton (CFA)				
2014	LB/DE Trent Murphy (2)	WR DeSean Jackson		S Duke Ihenacho (DEN)	
	T Morgan Moses (3a)	G Shawn Lauvao (UFA - CLE)		P Tress Way (CHI)	
	C/G Spencer Long (3b)	QB Colt McCoy (UFA - SF)			
	CB Bashaud Breeland (4)	WR Rashad Ross			
	WR Ryan Grant (5)				
2015	G Brandon Scherff (1)	CB Will Blackmon	TE Derek Carrier (SF)		
	LB Preston Smith (2)	RB Mack Brown (CFA)			
	RB Matt Jones (3)	CB Deshazor Everett			
	WR Jamison Crowder (4a)	LB Mason Foster			
	G Arie Kouandjio (4b)	K Dustin Hopkins			
	LB Martrell Spaight (5)	DE Ricky Jean Francois			
	LB Houston Bates (CFA)	T Ty Nsekhe			
	CB Quinton Dunbar (CFA)				
2016	S Su'a Cravens (2)	TE Vernon Davis (UFA - DEN)		OL Vinston Painter (MIA)	
	CB Kendall Fuller (3)	LB Terence Garvin			
	DE Matt Ioannidis (5)	DE Ziggy Hood			
	QB Nate Sudfeld (6)	DL Cullen Jenkins			
	WR Maurice Harris (CFA)	LB Nick Moody			
	RB Robert Kelley (CFA)	CB Josh Norman (UFA - CAR)			
		C John Sullivan			
		CB Greg Toler (UFA - IND)			
		S Donte Whitner Sr.			

#### HOW THE 2016 REDSKINS ENTERED THE NFL as of December 20, 2016

YEAR	1ST ROUND	2ND ROUND	3RD ROUND	4TH ROUND
	6	4	8	7
2006	TE Vernon Davis (SF, 6)			CB Will Blackmon (GB, 115)
	S Donte Whitner Sr. (BUF, 8)			
2008		WR DeSean Jackson (PHI, 49)		C Kory Lichtensteiger (DEN, 108)
2009	DE Ziggy Hood (PIT, 32)			CB Greg Toler (ARI, 131)
2010	T Trent Williams (WAS, 4)		QB Colt McCoy (CLE, 85)	
			G Shawn Lauvao (CLE, 92)	
2011	LB Ryan Kerrigan (WAS, 16)		LB Mason Foster (TB, 84)	
2012				QB Kirk Cousins (WAS, 102)
2013			TE Jordan Reed (WAS, 85)	
2014		LB/DE Trent Murphy (WAS, 47)	T Morgan Moses (WAS, 66)	CB Bashaud Breeland (WAS, 102)
			C/G Spencer Long (WAS, 78)	
2015	G Brandon Scherff (WAS, 5)	LB Preston Smith (WAS, 38)	RB Matt Jones (WAS, 95)	WR Jamison Crowder (WAS, 105)
				G Arie Kouandjio (WAS, 112)
2016		S Su'a Cravens (WAS, 53)	CB Kendall Fuller (WAS, 84)	

YEAR	5TH ROUND	6TH ROUND	7TH ROUND	FREE AGENT
	5	6	1	18
2003				DL Cullen Jenkins (GB)
2008		C John Sullivan (MIN, 187)		
		WR Pierre Garçon (IND, 205)		
2009			DL Ricky Jean Francois (SF, 244)	DL Chris Baker (DEN)
				LS Nick Sundberg (CAR)
2012	CB Josh Norman (CAR, 143)			TE Derek Carrier (OAK)
				S Duke Ihenacho (DEN)
				T Ty Nsekhe (IND)
2013	RB Chris Thompson (WAS, 154)	OL Vinston Painter (DEN, 173)		LB Will Compton (WAS)
		K Dustin Hopkins (BUF, 177)		DL A.J. Francis (MIA)
		LB Nick Moody (SF, 180)		LB Terence Garvin (PIT)
				WR Rashad Ross (TEN)
				P Tress Way (CHI)
2014	WR Ryan Grant (WAS, 142)			
2015	LB Martrell Spaight (WAS, 141)			LB Houston Bates (WAS)
				RB Mack Brown (HOU)
				T Blaine Clausell (BAL)
				CB Quinton Dunbar (WAS)
				CB Deshazor Everett (TB)
2016	DE Matt Ioannidis (WAS, 152)	QB Nate Sudfeld (WAS, 187)		WR Maurice Harris (WAS)
				RB Robert Kelley (WAS)

#### 2016 WASHINGTON REDSKINS PRONUNCIATION GUIDE

ACT		$\mathbf{n}$	SIT	210	1
AU.	ועו	$\mathbf{U}$			•

<b>Bashaud Breeland</b>	BUSH-aud
Su'a Cravens	SOO-uh
Deshazor Everett	de-SHAY-zor
Pierre Garçon	gar-SOAN
Duke Ihenacho	EE-ah-NAH-cho
Matt Ioannidis	eye-an-NYE-dis
<b>Ricky Jean Francois</b>	zhon fran-SWAH
Arie Kouandjio	R-ree / KWON-joe
Shawn Lauvao	lah-VOW
Kory Lichtensteiger	LICK-ten-STY-grr
Ty Nsekhe	en-SECK-he
Brandon Scherff	SCHER-eff
Martrell Spaight	SPAYT

#### PRACTICE SQUAD & RESERVE LISTS

Josh Doctson
Junior Galette
Kedric Golston
Joey Mbu

DOCK-sun guh-LET KEH-drick / GOAL-stun Emm-Boo

#### **COACHING STAFF**

Robb Akey	A-key
Ben Kotwica	cot-WEE-kuh
Greg Manusky	man-US-key

DATE	POS	NAME	TRANSACTION
January 1	DL	Kamal Johnson	Signed to Practice Squad
January 4	DL	Christo Bilukidi	Signed Reserve/Future Contract
January 4	LB	Desmond Bishop	Signed Reserve/Future Contract
January 4	DL	Jerrell Powe	Signed Reserve/Future Contract
January 5	CB	Cary Williams	Signed as Free Agent
January 5	С	Kory Lichtensteiger	Activated from Reserve/Injured (Designated for Return)
January 5	DB	Kyshoen Jarrett	Placed on Reserve/Injured List
January 5	С	Brian de la Puente	Waived
January 5	CB	Al Louis-Jean	Signed to Practice Squad
January 5	LB	Derrick Mathews	Released from Practice Squad
January 11	RB	Mack Brown	Signed Reserve/Future Contract
January 11	WR	LaRon Byrd	Signed Reserve/Future Contract
January 11	Т	Takoby Cofield	Signed Reserve/Future Contract
January 11	DL	Anthony Johnson	Signed Reserve/Future Contract
January 11	CB	Al Louis-Jean	Signed Reserve/Future Contract
January 11	С	Austin Reiter	Signed Reserve/Future Contract
January 11	LB	Lynden Trail	Signed Reserve/Future Contract
January 12	DL	Corey Crawford	Signed Reserve/Future Contract
January 12	DL	Kamal Johnson	Signed Reserve/Future Contract
January 12	LB	Derrick Mathews	Signed Reserve/Future Contract
January 14	LB	Willie Jefferson	Signed Reserve/Future Contract
January 22		Greg Manusky	Named as Outside Linebackers Coach
February 3	DL	Ziggy Hood	Signed Reserve/Future Contract
February 17		Kevin Carberry	Named as Assistant Offensive Line Coach
February 17		Shane Waldron	Named as Offensive Quality Control
March 1	QB	Kirk Cousins	Franchise Tagged
March 3	QB	Kirk Cousins	Signed Franchise Tender
March 7	S	Dashon Goldson	Released
March 7	QB	Robert Griffin III	Released
March 7	DE	Jason Hatcher	Released
March 7	S	Jeron Johnson	Released
March 9	LB	Mason Foster	Re-signed
March 9	DE	Kedric Golston	Re-signed
March 9	S	Duke Ihenacho	Re-signed
March 9	QB	Colt McCoy	Re-signed
March 11	DE	Kendall Reyes	Signed as Unresricted Free Agent
March 11	TE	Logan Paulsen	Re-signed
March 12	Р	Tress Way	Signed Contract Extension
March 15	CB	Will Blackmon	Re-signed
March 15	CB	David Bruton Jr.	Signed as Unresricted Free Agent
March 16	LB	Junior Galette	Re-signed
March 16	OL	Josh LeRibeus	Re-signed
March 17	RB	Chris Thompson	Re-signed
March 18	LB	Terence Garvin	Signed as Free Agent
March 31	TE	Vernon Davis	Signed as Unresricted Free Agent
April 12	RB	Silas Redd Jr.	Suspended
April 13	CB	Greg Toler	Signed as Unresricted Free Agent

DATE	POS	NAME	TRANSACTION
April 14	LB	Jackson Jeffcoat	Waived
April 18	OL	Cody Booth	Signed as Free Agent
April 18	LB	Will Compton	Re-signed
April 22	CB	Josh Norman	Signed as Unresricted Free Agent
April 28	WR	Josh Doctson	Draft Choice (Round 1, No. 22 Overall)
April 29	S	Su'a Cravens	Draft Choice (Round 2, No. 53 Overall)
April 29	DB	Kendall Fuller	Draft Choice (Round 3, No. 84 Overall)
April 30	DE	Matt Ioannidis	Draft Choice (Round 5, No. 152 Overall)
April 30	QB	Nate Sudfeld	Draft Choice (Round 6, No. 187 Overall)
April 30	LB	Steven Daniels	Draft Choice (Round 7, No. 232 Overall)
April 30	RB	Keith Marshall	Draft Choice (Round 7, No. 242 Overall)
May 2	CB	Chris Culliver	Released
May 2	DL	Christo Bilukidi	Released
May 2	LB	Desmond Bishop	Released
May 2	WR	LaRon Byrd	Released
May 2	DL	Anthony Johnson	Waived
May 2	DL	Kamal Johnson	Waived
May 2	CB	Al Louis-Jean	Waived
May 2	LB	Derrick Mathews	Waived
May 5	TE	Jordan Reed	Signed Contract Extension
May 6	Т	Kevin Bowen	Signed as College Free Agent
May 6	S	Tevin Carter	Signed as College Free Agent
May 6	TE	Michael Cooper	Signed as College Free Agent
May 6	LB	Shiro Davis	Signed as College Free Agent
May 6	WR	Reggie Diggs	Signed as College Free Agent
May 6	LB	Ejiro Ederaine	Signed as College Free Agent
May 6	Т	Joe Gore	Signed as College Free Agent
May 6	WR	Maurice Harris	Signed as College Free Agent
May 6	G	Dominick Jackson	Signed as College Free Agent
May 6	RB	Robert Kelley	Signed as College Free Agent
May 6	FB	Joe Kerridge	Signed as College Free Agent
May 6	DE	Anthony Lanier II	Signed as College Free Agent
May 6	S	Geno Matias-Smith	Signed as College Free Agent
May 6	WR	Valdez Showers	Signed as College Free Agent
May 9	CB	Lloyd Carrington	Signed as College Free Agent
May 9	LB	Reggie Northrup	Signed as College Free Agent
May 9	WR	Josh Doctson	Signed Contract
May 9	S	Su'a Cravens	Signed Contract
May 9	DE	Matt Ioannidis	Signed Contract
May 9	QB	Nate Sudfeld	Signed Contract
May 9	LB	Steven Daniels	Signed Contract
May 9	RB	Keith Marshall	Signed Contract
May 9	S	Tevin Carter	Waived
May 12	Т	Joe Gore	Waived
May 16	Т	Al Bond	Signed as Free Agent
May 16	G	Nila Kasitati	Signed as College Free Agent
May 16	LB	Mike Wakefield	Signed as College Free Agent

DATE	POS	NAME	TRANSACTION
May 16	RB	Kelsey Young	Signed as College Free Agent
May 16	G	Dominick Jackson	Waived
May 16	LB	Reggie Northrup	Waived
May 17	DB	Mariel Cooper	Signed as College Free Agent
May 17	WR	Andre Roberts	Released
June 1	LB	James Gayle	Waived
June 2	CB	Kendall Fuller	Signed Contract
June 2	WR	Jarvis Turner	Signed as College Free Agent
June 8	TE	Michael Cooper	Waived
July 18	WR	Dez Stewart	Signed as Free Agent
July 21	LB	Adam Hayward	Released
July 25	DB	Kyshoen Jarrett	Waived (Failed Physical)
July 27	WR	Kendal Thompson	Signed as College Free Agent
July 27	WR	T.J. Thorpe	Signed as College Free Agent
July 28	TE	Derek Carrier	Placed on Active/Physically Unable to Perform List
July 28	WR	Reggie Diggs	Placed on Active/Physically Unable to Perform List
July 28	WR	Josh Doctson	Placed on Active/Physically Unable to Perform List
July 28	G	Shawn Lauvao	Placed on Active/Physically Unable to Perform List
July 28	LB	Perry Riley Jr.	Placed on Active/Physically Unable to Perform List
July 28	LB	Junior Galette	Placed on Reserve/Non-Football Injury List
July 29	LB	Perry Riley Jr.	Activated from Active/Physically Unable to Perform List
August 1	G	Shawn Lauvao	Activated from Active/Physically Unable to Perform List
August 2	WR	Reggie Diggs	Activated from Active/Physically Unable to Perform List
August 3	Т	Isaiah Williams	Signed as College Free Agent
August 8	LB	Steven Daniels	Waived with Injured Designation
August 18	Т	Kevin Bowen	Waived with Injured Designation
August 24	С	Bryan Stork	Acquired via Trade from New England
August 27	Т	Al Bond	Waived
August 27	Т	Cody Booth	Waived
August 27	LB	Shiro Davis	Waived
August 27	LB	Ejiro Ederaine	Waived
August 27	CB	Jeremy Harris	Waived
August 27	LB	Willie Jefferson	Waived
August 27	WR	Valdez Showers	Waived
August 27	WR	Dez Stewart	Waived
August 27	WR	Jarvis Turner	Waived
August 27	RB	Kelsey Young	Waived
August 29	С	Bryan Stork	Failed Physical; Trade Rescinded
August 29	DL	Cullen Jenkins	Signed as Unresricted Free Agent
August 29	OL	Vinston Painter	Claimed Off Waivers (Miami)
August 30	DE	Stephen Paea	Released
August 30	LB	Perry Riley Jr.	Released
August 30	TE	Derek Carrier	Placed on Reserve/Physically Unable to Perform List
August 30	WR	Reggie Diggs	Waived with Injured Designation
August 30	RB	Keith Marshall	Placed on Reserve/Injured List
September 3	WR	Josh Doctson	Activated from Active/Physically Unable to Perform List
September 3	DL	Cullen Jenkins	Released

DATE	POS	NAME	TRANSACTION
September 3	OL	Josh LeRibeus	Released
September 3	TE	Logan Paulsen	Released
September 3	NT	Jerrell Powe	Released
September 3	RB	Mack Brown	Waived
September 3	CB	Lloyd Carrington	Waived
September 3	Т	Takoby Cofield	Waived
September 3	CB	Mariel Cooper	Waived with Injury Settlement
September 3	DE	Corey Crawford	Waived
September 3	LB	Carlos Fields	Waived
September 3	WR	Maurice Harris	Waived
September 3	DE	Matt Ioannidis	Waived
September 3	TE	Marcel Jensen	Waived
September 3	G	Nila Kasitati	Waived
September 3	FB	Joe Kerridge	Waived
September 3	S	Geno Matias-Smith	Waived
September 3	OL	Vinston Painter	Waived
September 3	WR	Kendal Thompson	Waived
September 3	WR	T.J. Thorpe	Waived
September 3	LB	Lynden Trail	Waived
September 3	LB	Mike Wakefield	Waived
September 3	Т	Isaiah Williams	Waived
September 4	RB	Mack Brown	Signed to Practice Squad
September 4	WR	Maurice Harris	Signed to Practice Squad
September 4	DE	Matt Ioannidis	Signed to Practice Squad
September 4	G	Nila Kasitati	Signed to Practice Squad
September 4	FB	Joe Kerridge	Signed to Practice Squad
September 4	OL	Vinston Painter	Signed to Practice Squad
September 4	WR	Kendal Thompson	Signed to Practice Squad
September 4	LB	Lynden Trail	Signed to Practice Squad
September 4	Т	Isaiah Williams	Signed to Practice Squad
September 5	DL	Louis Nix III	Signed to Practice Squad
September 5	TE	Wes Saxton	Signed to Practice Squad
September 5	FB	Joe Kerridge	Released from Practice Squad
September 13	С	Austin Reiter	Waived
September 13	G	Nila Kasitati	Released from Practice Squad
September 14	DL	Cullen Jenkins	Signed as Free Agent
September 15	С	Austin Reiter	Signed to Practice Squad
September 19	NT	Kedric Golston	Placed on Reserve/Injured List
September 19	DE	Matt Ioannidis	Signed to Active Roster from Practice Squad
September 19	LB	Jason Fanaika	Signed to Practice Squad
September 19	LB	Amarlo Herrera	Signed to Practice Squad
September 19	DL	Bobby Richardson	Signed to Practice Squad
September 19	DL	Louis Nix III	Released from Practice Squad
September 19	LB	Lynden Trail	Released from Practice Squad
September 20	С	Austin Reiter	Signed to Cleveland's Active Roster from Practice Squad
September 21	OL	Ronald Patrick	Signed to Practice Squad
September 27	S	DeAngelo Hall	Placed on Reserve/Injured List

September 27         C         Kory Lichtensteiger         Placed on Reserve/Injured List           September 27         C         John Sullivan         Signed to Active Roster from Practice Squad           September 27         CB         Tye Smith         Signed to Practice Squad           September 27         CB         Tye Smith         Signed to Practice Squad           September 28         CB         Loyd Carrington         Signed to Practice Squad           October 3         CB         Loyd Carrington         Released from Practice Squad           October 5         S         Dost Evans         Signed to Practice Squad           October 5         S         Dost Evans         Signed to Practice Squad           October 5         DE         Kendal Reyes         Released           October 1         D.         Joey Mhu         Signed to Practice Squad           October 12         DL         A.J. Francis         Signed to Practice Squad           October 12         DL         A.J. Francis         Signed to Practice Squad           October 19         D.B         Carlos Fields         Signed to Practice Squad           October 12         DL         A.J. Francis         Signed to Practice Squad           October 21         WR         Josh Doctson<	DATE	POS	NAME	TRANSACTION
September 27OLVinston PainterSigned to Active Roster from Practice SquadSeptember 27CJohn SullivanSigned to Practice SquadSeptember 27LBAmarlo HerreraReleased from Practice SquadSeptember 28CBLloyd CarringtonSigned to Practice SquadOctober 3CBLloyd CarringtonReleased from Practice SquadOctober 3CBLloyd CarringtonReleased from Practice SquadOctober 5SJohn Ewhiner Sr.Signed to Practice SquadOctober 5SDavid Bruton Jr.Placed on Reserve/Injured ListOctober 5DEKendall ReyesReleasedOctober 10DJJoey MbuSigned to Practice SquadOctober 11LBJason FanaikaReleased from Practice SquadOctober 11DBRobertson DanielReleased from Practice SquadOctober 19DLBobby RichardsonPlaced on Reserve/Injured ListOctober 19DLBobby RichardsonReleased from Practice SquadOctober 20WRMaurice HarrisSigned to Practice SquadOctober 21WRMaurice HarrisSigned to Active Roster from Practice SquadOctober 22WRMathazelSigned to Active Roster from Practice SquadOctober 23SJohn EwrisSigned to Active Roster from Practice SquadOctober 24SJohn EwrisSigned to Active Roster from Practice SquadOctober 25WRMathazelSigned to Active Roster from Practice SquadOctober 26				
September 27CJohn SullivanSigned as Free AgentSeptember 27CBTye SmithSigned to Practice SquadSeptember 28CBLloyd CarringtonSigned to Practice SquadOctober 3CBRobertson DanielSigned to Practice SquadOctober 3CBLloyd CarringtonReleased from Practice SquadOctober 5SJohn WullivanSigned as Free AgentOctober 5SDonte Whitner Sr.Signed as Free AgentOctober 5DEKendall ReyesReleasedOctober 5DEKendall ReyesReleasedOctober 11DLJoey MbuSigned to Practice SquadOctober 12DLJoey MbuSigned to Practice SquadOctober 13DLJoey MbuSigned to Practice SquadOctober 14LBJason FanaikaReleased from Practice SquadOctober 12DLA.J. FrancisSigned to Practice SquadOctober 13LBAson ForeidsSigned to Practice SquadOctober 14WBNash DoctsonPlaced on Reserve/Injured ListOctober 15DLAobt DoctsonPlaced on Reserve/Injured ListOctober 21WRMarce HarrisSigned to Active Roster from Practice SquadOctober 23RBMack BrownSigned to Active Roster from Blaimore's Practice SquadOctober 24RBMack BrownSigned to Active Roster from Blaimore's Practice SquadOctober 25WRMat'HazelSigned to Active Roster from Blaimore's Practice Squad <tr< td=""><td>-</td><td></td><td></td><td></td></tr<>	-			
September 27CBTye SmithSigned to Practice SquadSeptember 27LBAmarlo HerreraReleased from Practice SquadOctober 3CBLoyd CarringtonSigned to Practice SquadOctober 3CBLoyd CarringtonReleased from Practice SquadOctober 5SJosh EvansSigned as Free AgentOctober 5SDavid Bruton Jr.Placed on Reserve/Injured ListOctober 5SDavid Bruton Jr.Placed on Reserve/Injured ListOctober 11DLJoey MbuSigned to Practice SquadOctober 11LBJason FanaikaReleased from Practice SquadOctober 12DLAJ. FrancisSigned to Practice SquadOctober 13LBCarlos FieldsSigned to Practice SquadOctober 14VBJason FanaikaReleased from Practice SquadOctober 15LBObby RichardsonReleased from Practice SquadOctober 19DLBoby RichardsonReleased from Practice SquadOctober 19DLBoby RichardsonReleased from Practice SquadOctober 21WRMatrice HarrisSigned to Active Roster from Practice SquadOctober 23SJosh EvansReleasedOctober 24WRMatt HazelSigned to Active Roster from Practice SquadOctober 25SJosh EvansReleasedNovember 7TEDerek CarrierStated Reserve/PUP 21-Day Practice MindowNovember 8DBLee HightowerSigned to Active Roster from Baltimore's Practice	•			
September 27LBAmarlo HerreraReleased from Practice SquadSeptember 28CBLloyd CarringtonSigned to Practice SquadOctober 3CBLloyd CarringtonReleased from Practice SquadOctober 3CBLloyd CarringtonReleased from Practice SquadOctober 5SJosh EvansSigned as Free AgentOctober 5SDavid Bruton Jr.Placed on Reserve/Injured ListOctober 5DEKendall ReyesReleased from Practice SquadOctober 11DLJoey MbuSigned to Practice SquadOctober 11LBJason FranikaReleased from Practice SquadOctober 12DLA.J. FrancisSigned to Practice SquadOctober 13DLJoey MbuSigned to Practice SquadOctober 14DLBoby RichardsonReleased from Practice SquadOctober 15DLAlor FrancisSigned to Practice SquadOctober 16DLBoby RichardsonReleased from Practice SquadOctober 21WRMaurice HarrisSigned to Active Roster from Practice SquadOctober 25WRMaurice HarrisSigned to Active Roster from Practice SquadOctober 28RBMack BrownSigned to Active Roster from Practice SquadNovember 7TEDerek CarrierStatted Reserve/PUP 21-Day Practice WindowNovember 8DLJordan HillSigned to Reserve/PUP 1.5aNovember 10TEDashaun PhillipsSigned to Practice SquadNovember 12TEDerek Carrie	-	CB	Tye Smith	
September 28CBLloyd CarringtonSigned to Practice SquadOctober 3CBRobertson DanielSigned to Practice SquadOctober 5SJosh EvansSigned to Practice SquadOctober 5SJosh EvansSigned as Free AgentOctober 5SDavid Bruton Jr.Placed on Reserve/Injured ListOctober 5DExendall ReyesReleasedOctober 11DLJoey MbuSigned to Practice SquadOctober 11DLJoey MbuSigned to Practice SquadOctober 11CBRobertson DanielReleased from Practice SquadOctober 12DLA.J. FrancisSigned to Practice SquadOctober 19LBCatlos FieldsSigned to Practice SquadOctober 19DLBobby RichardsonReleased from Practice SquadOctober 21WRJosh DoctsonPlaced on Reserve/Injured ListOctober 23WRMatt HazelSigned to Active Roster from Practice SquadOctober 24SJosh EvansReleasedOctober 25WRMatt HazelSigned to Active Roster from Practice SquadOctober 28SJosh EvansReleasedNovember 7TBlaine ClausellSigned to Active Roster from Practice SquadNovember 8DLJordan HillSigned to Active Roster from Practice SquadNovember 8DLJordan HillSigned to Reserve/PUP 21-Day Practice WindowNovember 8DLJordan HillSigned a Siree AgentNovember 9DL <td>-</td> <td></td> <td>•</td> <td></td>	-		•	
October 3CBRobertson DanielSigned to Practice SquadOctober 3CBLloyd CarringtonReleased from Practice SquadOctober 5SDonte Whiner Sr.Signed as Free AgentOctober 5SDavid Bruton Jr.Placed on Reserve/Injured ListOctober 5DEKendall ReyesReleasedOctober 11D.Joey MbuSigned to Practice SquadOctober 11DBJoey MbuSigned to Practice SquadOctober 11DBJoey MbuSigned to Practice SquadOctober 12DLA.J. FrancisSigned to Practice SquadOctober 19DBBobty SchardsonPlaced on Reserve/Injured ListOctober 19DBBobby RichardsonReleased from Practice SquadOctober 19DBBobby RichardsonReleased from Practice SquadOctober 21WRMari HarelSigned to Practice SquadOctober 23WRMari HarelSigned to Practice SquadOctober 24SJosh EvansReleasedNovember 1TTernt WilliamsSuspendedNovember 7TBlaine ClausellSigned to Active Roster from Practice SquadNovember 8TENiles PaulPlaced on Reserve/PUP 21-Day Practice VindowNovember 8DLJordan HillSigned to Reserve/PUP ListNovember 15LBCarloer TimeSigned to Reserve/PUP ListNovember 15LBCarloer FieldsReleased from Practice SquadNovember 15LBCarloer Fields<	-	CB	Lloyd Carrington	-
October 3CBLloyd CarringtonReleased from Practice SquadOctober 5SJosh EvansSigned as Free AgentOctober 5SDonte Whitner Sr.Signed as Free AgentOctober 5DEKendul ReyesReleasedOctober 11DLJoey MbuSigned to Practice SquadOctober 12DLA.J. FrancisSigned to Practice SquadOctober 19DLBoby RichardsonReleased from Practice SquadOctober 19DLBoby RichardsonReleased from Practice SquadOctober 21WRJosh DoctoonPlaced on Reserve/Injured ListOctober 21WRMaurice HarrisSigned to Active Roster from Practice SquadOctober 28RBMack BrownSigned to Active Roster from Practice SquadOctober 28SJosh EvansReleasedNovember 7TEDerek CarrierStarted Reserve/PUP 21-Day Practice WindowNovember 7TBBlaine ClausellSigned to Active Roster from Baltimore's Practice SquadNovember 8DLJordan HillSigned to Reserve/PUP 21-Day Practice SquadNovember 7TBBlaine ClausellSigned to Reserve/PUP 21-Day Practice SquadNovember 8DLJordan FillSigned to Reserve/PUP 21-Day Practice SquadNovember 9DLJordan HillSigne	-			
October 5SJosh EvansSigned as Free AgentOctober 5SDonte Whitner Sr.Signed as Free AgentOctober 5SDavid Bruton Jr.Placed on Reserve/Injured ListOctober 5DEKendall ReyesReleasedOctober 11DLJoey MbuSigned to Practice SquadOctober 11LBJason FinalikaReleased from Practice SquadOctober 12DLA.J. FrancisSigned to Practice SquadOctober 19LBCarlos FieldsSigned to Practice SquadOctober 19DLBobby RichardsonReleased from Practice SquadOctober 21WRMaurice HarrisSigned to Practice SquadOctober 21WRMaurice HarrisSigned to Active Roster from Practice SquadOctober 22WRMatt HazelSigned to Active Roster from Practice SquadOctober 23WRMat HazelSigned to Active Roster from Practice SquadOctober 24SJosh EvansReleasedNovember 7TEDerck CarrierStarted Reserve/PUP 21-Day Practice WindowNovember 7TENiles PaulPlaced on Reserve/Injured ListNovember 8DLJordan HillSigned to Practice SquadNovember 9TBaine ClausellSigned to Active Roster from Baltimore's Practice SquadNovember 9DLJordan HillSigned to Active Roster from Practice SquadNovember 9DLJordan HillSigned to Active Roster from Practice SquadNovember 9DLJordan Hill <td< td=""><td>October 3</td><td>CB</td><td>Lloyd Carrington</td><td>-</td></td<>	October 3	CB	Lloyd Carrington	-
October 5SDonte Whitner Sr.Signed as Free AgentOctober 5De Vendall ReyesReleasedOctober 5DEKendall ReyesReleasedOctober 11D.Joey MbuSigned to Practice SquadOctober 11LBJason FanaikaReleased from Practice SquadOctober 11DBRobertson DanielReleased from Practice SquadOctober 12DLA.J. FrancisSigned to Practice SquadOctober 19LBCarlos FieldsSigned to Practice SquadOctober 19DLBobby RichardsonReleased from Practice SquadOctober 21WRJosh DoctsonPlaced on Reserve/Injured ListOctober 23WRMaurice HarrisSigned to Active Roster from Practice SquadOctober 24WRMaurice HarrisSigned to Active Roster from Practice SquadOctober 25WRMatt HazelSigned to Active Roster from Practice SquadOctober 28SJosh EvansReleasedNovember 7TEDerek CarrierStarted Reserve/PUP 21-Day Practice WindowNovember 8DLJordan HillSigned to Active Roster from Baltimore's Practice SquadNovember 8DBLee HightowerSigned to Practice SquadNovember 9TENiles PaulPlaced on Reserve/Injured ListNovember 12CBDashaun PhillipsWaivedNovember 13LBCarlos FieldsReleased from Reserve/IPUP ListNovember 8DBLee HightowerSigned to Practice SquadNov	October 5	S	Josh Evans	-
October 5DEKendall ReyesReleasedOctober 11DLJoey MbuSigned to Practice SquadOctober 11LBJason FanaikaReleased from Practice SquadOctober 12DLA.J. FrancisSigned to Practice SquadOctober 19LBCarlos FieldsSigned to Practice SquadOctober 19DLBobby RichardsonReleased from Practice SquadOctober 19DLBobby RichardsonReleased from Practice SquadOctober 21WRMaurice HarrisSigned to Active Roster from Practice SquadOctober 23WRMatt HazelSigned to Active Roster from Practice SquadOctober 28RBMack BrownSigned to Active Roster from Practice SquadOctober 28SJosh EvansReleasedNovember 1TTrent WilliamsSuspendedNovember 7TEDerek CarrierStarted Reserve/PUP 21-Day Practice WindowNovember 8DLJordan HillSigned to Active Roster from Baltimore's Practice SquadNovember 8DBLee HightowerSigned to Practice SquadNovember 8DBLee HightowerSigned to Practice SquadNovember 15LBCarlos FieldsReleased from Practice SquadNovember 19LSKick LovatoSigned to Active Roster from Practice SquadNovember 19LSKick LovatoSigned to Practice SquadNovember 19LBCarlos FieldsReleased from Practice SquadNovember 19LBCarlos FieldsReleased fr	October 5	S	Donte Whitner Sr.	
October 11DLJoey MuSigned to Practice SquadOctober 11LBJason FanaikaReleased from Practice SquadOctober 11CBRobertson DanielReleased from Practice SquadOctober 12DLA.J. FrancisSigned to Practice SquadOctober 19LBCarlos FieldsSigned to Practice SquadOctober 19DLBobby RichardsonReleased from Practice SquadOctober 21WRJosh DoctsonPlaced on Reserve/Injured ListOctober 21WRMaurice HarrisSigned to Active Roster from Practice SquadOctober 25WRMatt HazelSigned to Active Roster from Practice SquadOctober 28SJosh EvansReleasedNovember 7TEDerek CarrierStatted Reserve/PUP 21-Day Practice WindowNovember 7TEBlaine ClausellSigned to Active Roster from Baltimore's Practice SquadNovember 8DLJordan HillSigned to Practice SquadNovember 8DLJordan HillSigned to Practice SquadNovember 10CBashaun PhillipsWaivedNovember 15LBCarlos FieldsReleased from Practice SquadNovember 19LSRick LovatoSigned to Practice SquadNovember 19LSCarlos FieldsRiged as Free AgentNovember 12TEDerek CarrierActivated from Reserve/PUP ListNovember 15LBCarlos FieldsReleased from Practice SquadNovember 19LSRick LovatoSigned to Practice Squ	October 5	S	David Bruton Jr.	Placed on Reserve/Injured List
October 11LBJaon FanaikaReleased from Practice SquadOctober 11CBRobertson DanielReleased from Practice SquadOctober 12DLAJ. FrancisSigned to Practice SquadOctober 19DLBobby RichardsonReleased from Practice SquadOctober 19DLBobby RichardsonReleased from Practice SquadOctober 21WRJosh DoctsonPlaced on Reserve/Injured ListOctober 21WRMattice HarrisSigned to Practice SquadOctober 22WRMatt HazelSigned to Active Roster from Practice SquadOctober 28RBMack BrownSigned to Active Roster from Practice SquadOctober 28SJosh EvansReleasedNovember 1TTrent WilliamsSuspendedNovember 7TEDerck CarrierStarted Reserve/PUP 21-Day Practice WindowNovember 8DLJordan HillSigned to Active Roster from Baltimore's Practice SquadNovember 8DLJordan HillSigned to Practice SquadNovember 8DLJordan HillSigned to Practice SquadNovember 10CBDashaun PhillipsSigned to Practice SquadNovember 11CBDashaun PhillipsSigned to Practice SquadNovember 8DLJordan HillSigned to Practice SquadNovember 9DLDashaun PhillipsSigned to Practice SquadNovember 19LSRtk LovatoSigned to Practice SquadNovember 19LBCarlos FieldsReleased from Practice	October 5	DE	Kendall Reyes	Released
October 11CBRobertson DanielReleased from Practice SquadOctober 12DLA.J. FrancisSigned to Practice SquadOctober 19DLBobby RichardsonReleased from Practice SquadOctober 21WRJosh DoctsonPlaced on Reserve/Injured ListOctober 21WRMaurice HarrisSigned to Active Roster from Practice SquadOctober 25WRMatt HazelSigned to Active Roster from Practice SquadOctober 28RBMack BrownSigned to Active Roster from Practice SquadOctober 28Josh EvansReleasedNovember 1TTrent WilliamsSuspendedNovember 7TEDerek CarrierStarted Reserve/IPU 21-Day Practice WindowNovember 8DLJordan HillSigned to Active Roster from Batimore's Practice SquadNovember 8DLJordan HillSigned as Free AgentNovember 8DELee HightowerSigned to Practice SquadNovember 12TEDerek CarrierActivated from Reserve/PUP ListNovember 15CBDashaun PhillipsSigned to Active Roster from Practice SquadNovember 19LSRick LovatoSigned to Active Roster from Practice SquadNovember 29DLAJ. FrancisSigned to Active Roster from Practice SquadNovember 29L	October 11	DL	Joey Mbu	Signed to Practice Squad
October 12DLA.J. FrancisSigned to Practice SquadOctober 19LBCarlos FieldsSigned to Practice SquadOctober 19DLBobby RichardsonReleased from Practice SquadOctober 21WRMaurice HarrisSigned to Active Roster from Practice SquadOctober 21WRMaurice HarrisSigned to Active Roster from Practice SquadOctober 25WRMat HazelSigned to Active Roster from Practice SquadOctober 28RBMack BrownSigned to Active Roster from Practice SquadOctober 28SJosh EvansReleasedNovember 7TEDerek CarrierStarted Reserve/PUP 21-Day Practice WindowNovember 7TEBaine ClausellSigned to Active Roster from Baltimore's Practice SquadNovember 8TENiles PaulPlaced on Reserve/PUP 21-Day Practice WindowNovember 8TENiles PaulPlaced on Reserve/PUP 1.istNovember 8DLJordan HillSigned to Practice SquadNovember 12TEDerek CarrierActivated from Reserve/PUP ListNovember 12CBDashaun PhillipsSigned to Practice SquadNovember 15LBCarlos FieldsReleased from Practice SquadNovember 19DLJordan HillWaivedNovember 29DLA.J. FrancisSigned to Active Roster from Practice SquadNovember 29DLA.J. FrancisSigned to Active Roster from Practice SquadNovember 20LBSigned to Active Roster from Practice Squad <t< td=""><td>October 11</td><td>LB</td><td>Jason Fanaika</td><td>Released from Practice Squad</td></t<>	October 11	LB	Jason Fanaika	Released from Practice Squad
October 19LBCarlos FieldsSigned to Practice SquadOctober 19DLBobby RichardsonReleased from Practice SquadOctober 21WRJosh DoctsonPlaced on Reserve/Injured ListOctober 21WRMaurice HarrisSigned to Active Roster from Practice SquadOctober 25WRMatt HazelSigned to Active Roster from Practice SquadOctober 28RBMack BrownSigned to Active Roster from Practice SquadOctober 28SJosh EvansReleasedNovember 1TTrent WilliamsSuspendedNovember 7TEDerek CarrierStatted Reserve/PUP 21-Day Practice WindowNovember 8TENiles PaulPlaced on Reserve/Injured ListNovember 8TENiles PaulPlaced on Reserve/Injured ListNovember 8DLJordan HillSigned to Practice SquadNovember 12TEDerek CarrierActivated from Reserve/PUP ListNovember 12TEDerek CarrierSigned to Practice SquadNovember 12TEDerek CarrierSigned to Practice SquadNovember 15LBCarlos FieldsReleased from Practice SquadNovember 19LSRick LovatoSigned to Active Roster from Practice SquadNovember 19LSRick LovatoSigned to Active Roster from Practice SquadNovember 29DLJ. FrancisSigned to Active Roster from Practice SquadNovember 29LSRick LovatoWaivedNovember 20LSRoath Phillips	October 11	CB	Robertson Daniel	Released from Practice Squad
October 19DLBobby RichardsonReleased from Practice SquadOctober 21WRJosh DoctsonPlaced on Reserve/Injured ListOctober 21WRMaurice HarrisSigned to Active Roster from Practice SquadOctober 25WRMatt HazelSigned to Active Roster from Practice SquadOctober 28RBMack BrownSigned to Active Roster from Practice SquadOctober 28SJosh EvansReleasedNovember 1TTrent WilliamsSuspendedNovember 7TEDerek CarrierStarted Reserve/PUP 21-Day Practice WindowNovember 8DLJordan HillSigned to Active Roster from Baltimore's Practice SquadNovember 8DLJordan HillSigned to Active Roster from Baltimore's Practice SquadNovember 12TEDerek CarrierActivated from Reserve/PUP ListNovember 12TEDerek CarrierActivated from Reserve/PUP ListNovember 12TEDerek CarrierActivated from Practice SquadNovember 15CBDashaun PhillipsSigned to Practice SquadNovember 19LSRick LovatoSigned as Free AgentNovember 19LSRick LovatoSigned to Active Roster from Practice SquadNovember 20DLA.J. FrancisSigned to Active Roster from Practice SquadNovember 30DLTrevon ColeySigned to Active Roster from Practice SquadNovember 19DLJordan HillWaivedNovember 20DLA.J. FrancisSigned to Active Roster from	October 12	DL	A.J. Francis	Signed to Practice Squad
October 21WRJosh DoctsonPlaced on Reserve/Injured ListOctober 21WRMaurice HarrisSigned to Active Roster from Practice SquadOctober 25WRMat HazelSigned to Active Roster from Practice SquadOctober 28RBMack BrownSigned to Active Roster from Practice SquadOctober 28SJosh EvansReleasedNovember 1TTrent WilliamsSuspendedNovember 7TEDerek CarrierStarted Reserve/PUP 21-Day Practice WindowNovember 8TENiles PaulPlaced on Reserve/Injured ListNovember 8TENiles PaulPlaced on Reserve/Injured ListNovember 8DLJordan HillSigned to Active Roster from Baltimore's Practice SquadNovember 8DLJordan HillSigned to Practice SquadNovember 12TEDerek CarrierActivated from Reserve/PUP ListNovember 12CBDashaun PhillipsWaivedNovember 15CBDashaun PhillipsSigned to Practice SquadNovember 19DLJordan HillWaivedNovember 19DLJordan HillWaivedNovember 29DLA.J. FrancisSigned to Practice SquadNovember 30DLTrevon ColeySigned to Practice SquadDecember 2CBDashaun PhillipsSigned to Active Roster from Practice SquadDecember 2CBDashaun PhillipsSigned to Active Roster from Practice SquadDecember 3DLTrevon ColeySigned to Active Roster	October 19	LB	Carlos Fields	Signed to Practice Squad
October 21WRMaurice HarrisSigned to Active Roster from Practice SquadOctober 25WRMatt HazelSigned to Practice SquadOctober 28RBMack BrownSigned to Active Roster from Practice SquadOctober 28SJosh EvansReleasedNovember 1TTrent WilliamsSuspendedNovember 7TEDerek CarrierStarted Reserve/PUP 21-Day Practice WindowNovember 7TBlaine ClausellSigned to Active Roster from Baltimore's Practice SquadNovember 8TENiles PaulPlaced on Reserve/Injured ListNovember 8DLJordan HillSigned to Practice SquadNovember 8DBLee HightowerSigned to Practice SquadNovember 12TEDerek CarrierActivated from Reserve/PUP ListNovember 12TEDashaun PhillipsWaivedNovember 15CBDashaun PhillipsSigned to Practice SquadNovember 15LBCarlos FieldsReleased from Practice SquadNovember 19LSRick LovatoSigned to Active Roster from Practice SquadNovember 29DLAJ. FrancisSigned to Active Roster from Practice SquadNovember 29DLJordan HillWaivedNovember 20DLAJ. FrancisSigned to Active Roster from Practice SquadNovember 20DLJordan HillWaivedNovember 20DLNak LovatoWaivedNovember 20DLRick LovatoWaivedDecember 2CB<	October 19	DL	Bobby Richardson	Released from Practice Squad
October 25WRMatt HazelSigned to Practice SquadOctober 28RBMack BrownSigned to Active Roster from Practice SquadOctober 28SJosh EvansReleasedNovember 1TTrent WilliamsSuspendedNovember 7TEDerek CarrierStarted Reserve/PUP 21-Day Practice WindowNovember 7TBlaine ClausellSigned to Active Roster from Baltimore's Practice SquadNovember 8TENiles PaulPlaced on Reserve/Injured ListNovember 8DLJordan HillSigned to Practice SquadNovember 8DBLee HightowerSigned to Practice SquadNovember 12TEDerek CarrierActivated from Reserve/PUP ListNovember 12CBDashaun PhillipsWaivedNovember 15CBDashaun PhillipsSigned to Practice SquadNovember 15LBCarlos FieldsReleased from Practice SquadNovember 19DLJordan HillWaivedNovember 29DLA.J. FrancisSigned to Active Roster from Practice SquadNovember 29DLA.J. FrancisSigned to Active Roster from Practice SquadNovember 2CBDashaun PhillipsSigned to Active Roster from Practice SquadNovember 20LSRick LovatoWaivedNovember 20LSRick LovatoWaivedNovember 21CBDashaun PhillipsSigned to Active Roster from Practice SquadDecember 2CBDashaun PhillipsSigned to Practice Squad <tr< td=""><td>October 21</td><td>WR</td><td>Josh Doctson</td><td>Placed on Reserve/Injured List</td></tr<>	October 21	WR	Josh Doctson	Placed on Reserve/Injured List
October 28RBMack BrownSigned to Active Roster from Practice SquadOctober 28SJosh EvansReleasedNovember 1TTrent WilliamsSuspendedNovember 7TEDerek CarrierStarted Reserve/PUP 21-Day Practice WindowNovember 7TBlaine ClausellSigned to Active Roster from Baltimore's Practice SquadNovember 8TENiles PaulPlaced on Reserve/Injured ListNovember 8DLJordan HillSigned to Practice SquadNovember 8DBLee HightowerSigned to Practice SquadNovember 12TEDerek CarrierActivated from Reserve/PUP ListNovember 12CBDashaun PhillipsSigned to Practice SquadNovember 15CBDashaun PhillipsSigned to Practice SquadNovember 15LBCarlos FieldsReleased from Practice SquadNovember 19LSRick LovatoSigned to Practice SquadNovember 29DLJordan HillWaivedNovember 30DLJordan HillWaivedNovember 30DLTrevon ColeySigned to Active Roster from Practice SquadDecember 2CBDashaun PhillipsSigned to Active Roster from Practice SquadDecember 2SDavid Bruton Jr.WaivedDecember 3CBDashaun PhillipsSigned to Active Roster from Practice SquadDecember 4CBDashaun PhillipsSigned to Active Roster from Practice SquadDecember 5CBDashaun PhillipsSigned to Ac	October 21	WR	Maurice Harris	Signed to Active Roster from Practice Squad
October 28SJosh EvansReleasedNovember 1TTrent WilliamsSuspendedNovember 7TEDerek CarrierStarted Reserve/PUP 21-Day Practice WindowNovember 7TBlaine ClausellSigned to Active Roster from Baltimore's Practice SquadNovember 8TENiles PaulPlaced on Reserve/Injured ListNovember 8DLJordan HillSigned as Free AgentNovember 8DBLee HightowerSigned to Practice SquadNovember 12TEDerek CarrierActivated from Reserve/PUP ListNovember 12CBDashaun PhillipsWaivedNovember 15CBDashaun PhillipsSigned to Practice SquadNovember 15LBCarlos FieldsReleased from Practice SquadNovember 19LSRick LovatoSigned to Active Roster from Practice SquadNovember 29DLJordan HillWaivedNovember 30DLJordan HillWaivedNovember 30DLTrevon ColeySigned to Active Roster from Practice SquadDecember 2CBDashaun PhillipsSigned to Active Roster from Practice SquadDecember 2TBlaine ClausellWaivedDecember 3DLTrevon ColeySigned to Active Roster from Practice SquadDecember 2CBDashaun PhillipsSigned to Active Roster from Practice SquadDecember 3CBDashaun PhillipsSigned to Active Roster from Practice SquadDecember 4CBDashaun PhillipsSigned to Acti	October 25	WR	Matt Hazel	Signed to Practice Squad
November 1TTrent WilliamsSuspendedNovember 7TEDerek CarrierStarted Reserve/PUP 21-Day Practice WindowNovember 7TBlaine ClausellSigned to Active Roster from Baltimore's Practice SquadNovember 8TENiles PaulPlaced on Reserve/Injured ListNovember 8DLJordan HillSigned as Free AgentNovember 8DBLee HightowerSigned to Practice SquadNovember 12TEDerek CarrierActivated from Reserve/PUP ListNovember 12CBDashaun PhillipsWaivedNovember 15CBDashaun PhillipsSigned to Practice SquadNovember 15LBCarlos FieldsReleased from Practice SquadNovember 19DLJordan HillWaivedNovember 29DLA.J. FrancisSigned to Active Roster from Practice SquadNovember 29DLJordan HillWaivedNovember 30DLTrevon ColeySigned to Practice SquadNovember 2CBDashaun PhillipsSigned to Active Roster from Practice SquadDecember 3CBDashaun PhillipsSigned to Active Roster from Practice SquadDecember 5CBDashaun PhillipsSigned to Active Roster from Practice SquadDe	October 28	RB	Mack Brown	Signed to Active Roster from Practice Squad
November 7TEDerek CarrierStarted Reserve/PUP 21-Day Practice WindowNovember 7TBlaine ClausellSigned to Active Roster from Baltimore's Practice SquadNovember 8TENiles PaulPlaced on Reserve/Injured ListNovember 8DLJordan HillSigned as Free AgentNovember 12TEDerek CarrierActivated from Reserve/PUP ListNovember 12CBDashaun PhillipsWaivedNovember 15CBDashaun PhillipsSigned to Practice SquadNovember 15LBCarlos FieldsReleased from Practice SquadNovember 19LSRick LovatoSigned to Active Roster from Practice SquadNovember 19DLJordan HillWaivedNovember 29DLA.J. FrancisSigned to Active Roster from Practice SquadNovember 29DLA.J. FrancisSigned to Active Roster from Practice SquadNovember 20DLTrevon ColeySigned to Active Roster from Practice SquadNovember 20DLA.J. FrancisSigned to Active Roster from Practice SquadDecember 2CBDashaun PhillipsSigned to Active Roster from Practice SquadDecember 2CBDashaun PhillipsSigned to Active Roster from Practice SquadDecember 2CBDashaun PhillipsSigned to Active Roster from Practice SquadDecember 3DLTrevon ColeySigned to Active Roster from Practice SquadDecember 4TBlaine ClausellWaivedDecember 5CBDashaun Phillips<	October 28	S	Josh Evans	Released
November 7TBlaine ClausellSigned to Active Roster from Baltimore's Practice SquadNovember 8TENiles PaulPlaced on Reserve/Injured ListNovember 8DLJordan HillSigned as Free AgentNovember 8DBLee HightowerSigned to Practice SquadNovember 12TEDerek CarrierActivated from Reserve/PUP ListNovember 12CBDashaun PhillipsWaivedNovember 15CBDashaun PhillipsSigned to Practice SquadNovember 15LBCarlos FieldsReleased from Practice SquadNovember 19LSRick LovatoSigned as Free AgentNovember 19DLJordan HillWaivedNovember 29DLA.J. FrancisSigned to Active Roster from Practice SquadNovember 30DLTrevon ColeySigned to Active Roster from Practice SquadDecember 2CBDashaun PhillipsSigned to Active Roster from Practice SquadDecember 2CBDashaun PhillipsSigned to Active Roster from Practice SquadDecember 2CBDashaun PhillipsSigned to Active Roster from Practice SquadDecember 2SDavid Bruton Jr.WaivedDecember 3CBDashaun PhillipsSigned to Practice SquadDecember 4CKory LichtensteigerDesignated for Return (21-Day Practice Period Begins)December 7CBKory LichtensteigerDesignated for Return (21-Day Practice Period Begins)December 10DLA.J. FrancisWaived <td>November 1</td> <td>Т</td> <td>Trent Williams</td> <td>Suspended</td>	November 1	Т	Trent Williams	Suspended
November 8TENiles PaulPlaced on Reserve/Injured ListNovember 8DLJordan HillSigned as Free AgentNovember 8DBLee HightowerSigned to Practice SquadNovember 12TEDerek CarrierActivated from Reserve/PUP ListNovember 12CBDashaun PhillipsWaivedNovember 15CBDashaun PhillipsSigned to Practice SquadNovember 15LBCarlos FieldsReleased from Practice SquadNovember 19LSRick LovatoSigned as Free AgentNovember 19DLJordan HillWaivedNovember 29DLA.J. FrancisSigned to Active Roster from Practice SquadNovember 30DLTrevon ColeySigned to Practice SquadDecember 2CBDashaun PhillipsSigned to Active Roster from Practice SquadDecember 2SDavid Bruton Jr.WaivedDecember 3CBDashaun PhillipsSigned to Active Roster from Practice SquadDecember 4CBDashaun PhillipsSigned to Active Roster from Practice SquadDecember 5CBDashaun PhillipsSigned to Active Roster from Practice SquadDecember 7CBDashaun PhillipsSigned to Practice SquadDecember 7CBDashaun PhillipsWaivedDecember 7CBDashaun PhillipsSigned to Practice SquadDecember 7CKory LichtensteigerDesignated for Return (21-Day Practice Period Begins)December 10DLA.J. FrancisWaived	November 7	TE	Derek Carrier	Started Reserve/PUP 21-Day Practice Window
November 8DLJordan HillSigned as Free AgentNovember 8DBLee HightowerSigned to Practice SquadNovember 12TEDerek CarrierActivated from Reserve/PUP ListNovember 12CBDashaun PhillipsWaivedNovember 15CBDashaun PhillipsSigned to Practice SquadNovember 15LBCarlos FieldsReleased from Practice SquadNovember 19LSRick LovatoSigned as Free AgentNovember 19DLJordan HillWaivedNovember 29DLA.J. FrancisSigned to Active Roster from Practice SquadNovember 30DLTrevon ColeySigned to Practice SquadDecember 2CBDashaun PhillipsSigned to Active Roster from Practice SquadDecember 2SDavid Bruton Jr.WaivedDecember 5CBDashaun PhillipsSigned to Practice SquadDecember 7CBDashaun PhillipsSigned to Practice SquadDecember 70CKory LichtensteigerDesignated fo	November 7	Т	Blaine Clausell	Signed to Active Roster from Baltimore's Practice Squad
November 8DBLee HightowerSigned to Practice SquadNovember 12TEDerek CarrierActivated from Reserve/PUP ListNovember 12CBDashaun PhillipsWaivedNovember 15CBDashaun PhillipsSigned to Practice SquadNovember 15LBCarlos FieldsReleased from Practice SquadNovember 19LSRick LovatoSigned to Active Roster from Practice SquadNovember 19DLJordan HillWaivedNovember 29DLA.J. FrancisSigned to Active Roster from Practice SquadNovember 30DLTrevon ColeySigned to Active Roster from Practice SquadDecember 2CBDashaun PhillipsSigned to Active Roster from Practice SquadDecember 2SDavid Bruton Jr.WaivedDecember 5CBDashaun PhillipsSigned to Practice SquadDecember 7CBDashaun PhillipsSigned to Practice SquadDecember 7CBDashaun PhillipsSigned to Active Roster from Practice SquadDecember 7CBDashaun PhillipsWaivedDecember 7CBDashaun PhillipsSigned to Practice SquadDecember 70CKory LichtensteigerDesignated for Return (21-Day Practice Period Begins)December 10DLA.J. Francis<	November 8	TE	Niles Paul	Placed on Reserve/Injured List
November 12TEDerek CarrierActivated from Reserve/PUP ListNovember 12CBDashaun PhillipsWaivedNovember 15CBDashaun PhillipsSigned to Practice SquadNovember 15LBCarlos FieldsReleased from Practice SquadNovember 19LSRick LovatoSigned as Free AgentNovember 19DLJordan HillWaivedNovember 29DLA.J. FrancisSigned to Active Roster from Practice SquadNovember 29LSRick LovatoWaivedNovember 30DLTrevon ColeySigned to Active Roster from Practice SquadDecember 2CBDashaun PhillipsSigned to Active Roster from Practice SquadDecember 2SDavid Bruton Jr.WaivedDecember 3CBDashaun PhillipsSigned to Practice SquadDecember 4SDashaun PhillipsSigned to Practice SquadDecember 5CBDashaun PhillipsSigned to Active Roster from Practice SquadDecember 7CBDashaun PhillipsWaivedDecember 7CBDashaun PhillipsWaivedDecember 7CKory LichtensteigerDesignated for Return (21-Day Practice Period Begins)December 10CKory LichtensteigerActivated from Reserve/Injured ListDecember 10DLA.J. FrancisWaived	November 8	DL	Jordan Hill	Signed as Free Agent
November 12CBDashaun PhillipsWaivedNovember 15CBDashaun PhillipsSigned to Practice SquadNovember 15LBCarlos FieldsReleased from Practice SquadNovember 19LSRick LovatoSigned as Free AgentNovember 19DLJordan HillWaivedNovember 29DLA.J. FrancisSigned to Active Roster from Practice SquadNovember 29LSRick LovatoWaivedNovember 30DLTrevon ColeySigned to Practice SquadDecember 2CBDashaun PhillipsSigned to Active Roster from Practice SquadDecember 2TBlaine ClausellWaivedDecember 5CBDashaun PhillipsSigned to Practice SquadDecember 7CBDashaun PhillipsWaivedDecember 7CBDashaun PhillipsSigned to Practice SquadDecember 7CKory LichtensteigerDesignated for Return (21-Day Practice Period Begins)December 10DLA.J. FrancisWaived	November 8	DB	Lee Hightower	Signed to Practice Squad
November 15CBDashaun PhillipsSigned to Practice SquadNovember 15LBCarlos FieldsReleased from Practice SquadNovember 19LSRick LovatoSigned as Free AgentNovember 19DLJordan HillWaivedNovember 29DLA.J. FrancisSigned to Active Roster from Practice SquadNovember 29LSRick LovatoWaivedNovember 30DLTrevon ColeySigned to Practice SquadDecember 2CBDashaun PhillipsSigned to Active Roster from Practice SquadDecember 2TBlaine ClausellWaivedDecember 5CBDashaun PhillipsWaivedDecember 7CBDashaun PhillipsWaivedDecember 7CBDashaun PhillipsSigned to Practice SquadDecember 7CBDashaun PhillipsWaivedDecember 7CBDashaun PhillipsSigned to Practice SquadDecember 7CBDashaun PhillipsSigned to Practice SquadDecember 7CBDashaun PhillipsSigned to Practice SquadDecember 7CKory LichtensteigerDesignated for Return (21-Day Practice Period Begins)December 10DLA.J. FrancisWaived	November 12	TE	Derek Carrier	Activated from Reserve/PUP List
November 15LBCarlos FieldsReleased from Practice SquadNovember 19LSRick LovatoSigned as Free AgentNovember 19DLJordan HillWaivedNovember 29DLA.J. FrancisSigned to Active Roster from Practice SquadNovember 29LSRick LovatoWaivedNovember 30DLTrevon ColeySigned to Practice SquadDecember 2CBDashaun PhillipsSigned to Active Roster from Practice SquadDecember 2TBlaine ClausellWaivedDecember 5CBDashaun PhillipsWaivedDecember 7CBDashaun PhillipsSigned to Practice SquadDecember 7CBDashaun PhillipsWaivedDecember 7CBDashaun PhillipsSigned to Practice SquadDecember 7CBDashaun PhillipsSigned to Practice SquadDecember 7CBDashaun PhillipsSigned to Practice SquadDecember 70CKory LichtensteigerDesignated for Return (21-Day Practice Period Begins)December 10DLA.J. FrancisWaived	November 12	CB	Dashaun Phillips	
November 19LSRick LovatoSigned as Free AgentNovember 19DLJordan HillWaivedNovember 29DLA.J. FrancisSigned to Active Roster from Practice SquadNovember 29LSRick LovatoWaivedNovember 30DLTrevon ColeySigned to Practice SquadDecember 2CBDashaun PhillipsSigned to Active Roster from Practice SquadDecember 2TBlaine ClausellWaivedDecember 5CBDashaun PhillipsWaived from Reserve/Injured ListDecember 7CBDashaun PhillipsSigned to Practice SquadDecember 7CBDashaun PhillipsSigned to Practice SquadDecember 7CBDashaun PhillipsWaivedDecember 7CBDashaun PhillipsSigned to Practice SquadDecember 7CBDashaun PhillipsSigned to Practice SquadDecember 7CBDashaun PhillipsSigned to Practice SquadDecember 10CKory LichtensteigerDesignated for Return (21-Day Practice Period Begins)December 10DLA.J. FrancisWaived	November 15	CB	Dashaun Phillips	Signed to Practice Squad
November 19DLJordan HillWaivedNovember 29DLA.J. FrancisSigned to Active Roster from Practice SquadNovember 29LSRick LovatoWaivedNovember 30DLTrevon ColeySigned to Practice SquadDecember 2CBDashaun PhillipsSigned to Active Roster from Practice SquadDecember 2TBlaine ClausellWaivedDecember 5CBDashaun PhillipsWaived from Reserve/Injured ListDecember 7CBDashaun PhillipsSigned to Practice SquadDecember 7CBDashaun PhillipsSigned to Practice SquadDecember 7CBDashaun PhillipsWaivedDecember 7CKory LichtensteigerDesignated for Return (21-Day Practice Period Begins)December 10DLA.J. FrancisWaived	November 15	LB	Carlos Fields	Released from Practice Squad
November 29DLA.J. FrancisSigned to Active Roster from Practice SquadNovember 29LSRick LovatoWaivedNovember 30DLTrevon ColeySigned to Practice SquadDecember 2CBDashaun PhillipsSigned to Active Roster from Practice SquadDecember 2TBlaine ClausellWaivedDecember 2SDavid Bruton Jr.Waived from Reserve/Injured ListDecember 5CBDashaun PhillipsWaivedDecember 7CBDashaun PhillipsSigned to Practice SquadDecember 7CKory LichtensteigerDesignated for Return (21-Day Practice Period Begins)December 10DLA.J. FrancisWaived		LS		
November 29LSRick LovatoWaivedNovember 30DLTrevon ColeySigned to Practice SquadDecember 2CBDashaun PhillipsSigned to Active Roster from Practice SquadDecember 2TBlaine ClausellWaivedDecember 2SDavid Bruton Jr.Waived from Reserve/Injured ListDecember 5CBDashaun PhillipsWaivedDecember 7CBDashaun PhillipsSigned to Practice SquadDecember 7CBDashaun PhillipsDesignated for Return (21-Day Practice Period Begins)December 10CKory LichtensteigerActivated from Reserve/Injured ListDecember 10DLA.J. FrancisWaived		DL	Jordan Hill	Waived
November 30DLTrevon ColeySigned to Practice SquadDecember 2CBDashaun PhillipsSigned to Active Roster from Practice SquadDecember 2TBlaine ClausellWaivedDecember 2SDavid Bruton Jr.Waived from Reserve/Injured ListDecember 5CBDashaun PhillipsWaivedDecember 7CBDashaun PhillipsSigned to Practice SquadDecember 7CKory LichtensteigerDesignated for Return (21-Day Practice Period Begins)December 10DLA.J. FrancisWaived		DL	A.J. Francis	Signed to Active Roster from Practice Squad
December 2CBDashaun PhillipsSigned to Active Roster from Practice SquadDecember 2TBlaine ClausellWaivedDecember 2SDavid Bruton Jr.Waived from Reserve/Injured ListDecember 5CBDashaun PhillipsWaivedDecember 7CBDashaun PhillipsSigned to Practice SquadDecember 7CKory LichtensteigerDesignated for Return (21-Day Practice Period Begins)December 10CKory LichtensteigerActivated from Reserve/Injured ListDecember 10DLA.J. FrancisWaived				
December 2TBlaine ClausellWaivedDecember 2SDavid Bruton Jr.Waived from Reserve/Injured ListDecember 5CBDashaun PhillipsWaivedDecember 7CBDashaun PhillipsSigned to Practice SquadDecember 7CKory LichtensteigerDesignated for Return (21-Day Practice Period Begins)December 10CKory LichtensteigerActivated from Reserve/Injured ListDecember 10DLA.J. FrancisWaived		DL	•	
December 2SDavid Bruton Jr.Waived from Reserve/Injured ListDecember 5CBDashaun PhillipsWaivedDecember 7CBDashaun PhillipsSigned to Practice SquadDecember 7CKory LichtensteigerDesignated for Return (21-Day Practice Period Begins)December 10CKory LichtensteigerActivated from Reserve/Injured ListDecember 10DLA.J. FrancisWaived	December 2	CB	*	
December 5CBDashaun PhillipsWaivedDecember 7CBDashaun PhillipsSigned to Practice SquadDecember 7CKory LichtensteigerDesignated for Return (21-Day Practice Period Begins)December 10CKory LichtensteigerActivated from Reserve/Injured ListDecember 10DLA.J. FrancisWaived	December 2			Waived
December 7CBDashaun PhillipsSigned to Practice SquadDecember 7CKory LichtensteigerDesignated for Return (21-Day Practice Period Begins)December 10CKory LichtensteigerActivated from Reserve/Injured ListDecember 10DLA.J. FrancisWaived				Waived from Reserve/Injured List
December 7CKory LichtensteigerDesignated for Return (21-Day Practice Period Begins)December 10CKory LichtensteigerActivated from Reserve/Injured ListDecember 10DLA.J. FrancisWaived		CB	-	
December 10CKory LichtensteigerActivated from Reserve/Injured ListDecember 10DLA.J. FrancisWaived			-	
December 10 DL A.J. Francis Waived				
				-
December 13 LB Nick Moody Signed as Free Agent				
	December 13	LB	Nick Moody	Signed as Free Agent

DATE	POS	NAME	TRANSACTION
December 13	DE	Anthony Lanier II	Placed on Reserve/Injured List
December 13	DL	A.J. Francis	Signed to Practice Squad
December 13	DB	Shak Randolph	Signed to Practice Squad
December 13	DL	Trevon Coley	Released from Practice Squad
December 13	DB	Lee Hightower	Released from Practice Squad

NAME	POS	TRANSACTION	DATE
Bilukidi, Christo	DL	Signed Reserve/Future Contract	January 4
Bilukidi, Christo	DL	Released	May 2
Bishop, Desmond	LB	Signed Reserve/Future Contract	January 4
Bishop, Desmond	LB	Released	May 2
Blackmon, Will	CB	Re-signed	March 15
Bond, Al	Т	Signed as Free Agent	May 16
Bond, Al	Т	Waived	August 27
Booth, Cody	OL	Signed as Free Agent	April 18
Booth, Cody	Т	Waived	August 27
Bowen, Kevin	Т	Signed as College Free Agent	May 6
Bowen, Kevin	Т	Waived with Injured Designation	August 18
Brown, Mack	RB	Signed Reserve/Future Contract	January 11
Brown, Mack	RB	Waived	September 3
Brown, Mack	RB	Signed to Practice Squad	September 4
Brown, Mack	RB	Signed to Active Roster from Practice Squad	October 28
Bruton Jr., David	CB	Signed as Unresricted Free Agent	March 15
Bruton Jr., David	S	Placed on Reserve/Injured List	October 5
Bruton Jr., David	S	Waived from Reserve/Injured List	December 2
Byrd, LaRon	WR	Signed Reserve/Future Contract	January 11
Byrd, LaRon	WR	Released	May 2
Carberry, Kevin		Named as Assistant Offensive Line Coach	February 17
Carrier, Derek	TE	Placed on Active/Physically Unable to Perform List	July 28
Carrier, Derek	TE	Placed on Reserve/Physically Unable to Perform List	August 30
Carrier, Derek	TE	Started Reserve/PUP 21-Day Practice Window	November 7
Carrier, Derek	TE	Activated from Reserve/PUP List	November 12
Carrington, Lloyd	CB	Signed as College Free Agent	May 9
Carrington, Lloyd	CB	Waived	September 3
Carrington, Lloyd	CB	Signed to Practice Squad	September 28
Carrington, Lloyd	CB	Released from Practice Squad	October 3
Carter, Tevin	S	Signed as College Free Agent	May 6
Carter, Tevin	S	Waived	May 9
Clausell, Blaine	Т	Signed to Active Roster from Baltimore's Practice Squad	November 7
Clausell, Blaine	Т	Waived	December 2
Cofield, Takoby	Т	Signed Reserve/Future Contract	January 11
Cofield, Takoby	Т	Waived	September 3
Coley, Trevon	DL	Signed to Practice Squad	November 30
Coley, Trevon	DL	Released from Practice Squad	December 13
Compton, Will	LB	Re-signed	April 18
Cooper, Mariel	DB	Signed as College Free Agent	May 17
Cooper, Mariel	CB	Waived with Injury Settlement	September 3
Cooper, Michael	TE	Signed as College Free Agent	May 6
Cooper, Michael	TE	Waived	June 8
Cousins, Kirk	QB	Franchise Tagged	March 1
Cousins, Kirk	QB	Signed Franchise Tender	March 3
Cravens, Su'a	S	Draft Choice (Round 2, No. 53 Overall)	April 29
cravens, saa			

NAME	POS	TRANSACTION	DATE
Crawford, Corey	DL	Signed Reserve/Future Contract	January 12
Trawford, Corey	DE	Waived	September 3
Culliver, Chris	CB	Released	May 2
Daniel, Robertson	CB	Signed to Practice Squad	October 3
Daniel, Robertson	CB	Released from Practice Squad	October 11
Daniels, Steven	LB	Draft Choice (Round 7, No. 232 Overall)	April 30
Daniels, Steven	LB	Signed Contract	May 9
Daniels, Steven	LB	Waived with Injured Designation	August 8
Davis, Shiro	LB	Signed as College Free Agent	May 6
Davis, Shiro	LB	Waived	August 27
Davis, Vernon	TE	Signed as Unresricted Free Agent	March 31
le la Puente, Brian	С	Waived	January 5
Diggs, Reggie	WR	Signed as College Free Agent	May 6
Diggs, Reggie	WR	Placed on Active/Physically Unable to Perform List	July 28
Diggs, Reggie	WR	Activated from Active/Physically Unable to Perform List	August 2
Diggs, Reggie	WR	Waived with Injured Designation	August 30
Doctson, Josh	WR	Draft Choice (Round 1, No. 22 Overall)	April 28
Doctson, Josh	WR	Signed Contract	May 9
Doctson, Josh	WR	Placed on Active/Physically Unable to Perform List	July 28
Doctson, Josh	WR	Activated from Active/Physically Unable to Perform List	September 3
Doctson, Josh	WR	Placed on Reserve/Injured List	October 21
Ederaine, Ejiro	LB	Signed as College Free Agent	May 6
Ederaine, Ejiro	LB	Waived	August 27
Evans, Josh	S	Signed as Free Agent	October 5
Evans, Josh	S	Released	October 28
Fanaika, Jason	LB	Signed to Practice Squad	September 19
Fanaika, Jason	LB	Released from Practice Squad	October 11
Fields, Carlos	LB	Waived	September 3
Fields, Carlos	LB	Signed to Practice Squad	October 19
Fields, Carlos	LB	Released from Practice Squad	November 15
Foster, Mason	LB	Re-signed	March 9
Francis, A.J.	DL	Signed to Practice Squad	October 12
Francis, A.J.	DL	Signed to Active Roster from Practice Squad	November 29
Francis, A.J.	DL	Waived	December 10
Francis, A.J.	DL	Signed to Practice Squad	December 13
Fuller, Kendall	DB	Draft Choice (Round 3, No. 84 Overall)	April 29
Fuller, Kendall	CB	Signed Contract	June 2
Galette, Junior	LB	Re-signed	March 16
Galette, Junior	LB	Placed on Reserve/Non-Football Injury List	July 28
Garvin, Terence	LB	Signed as Free Agent	March 18
Gayle, James	LB	Waived	June 1
Goldson, Dashon	S	Released	March 7
Golston, Kedric	DE	Re-signed	March 9
Golston, Kedric	NT	Placed on Reserve/Injured List	September 19
Gore, Joe	Т	Signed as College Free Agent	May 6
Gore, Joe	Т	Waived	May 12

NAME	POS	TRANSACTION	DATE
Griffin III, Robert	QB	Released	March 7
Hall, DeAngelo	S	Placed on Reserve/Injured List	September 27
Harris, Jeremy	CB	Waived	August 27
Harris, Maurice	WR	Signed as College Free Agent	May 6
Harris, Maurice	WR	Waived	September 3
Harris, Maurice	WR	Signed to Practice Squad	September 4
Harris, Maurice	WR	Signed to Active Roster from Practice Squad	October 21
Hatcher, Jason	DE	Released	March 7
Hayward, Adam	LB	Released	July 21
Hazel, Matt	WR	Signed to Practice Squad	October 25
Herrera, Amarlo	LB	Signed to Practice Squad	September 19
Herrera, Amarlo	LB	Released from Practice Squad	September 27
Hightower, Lee	DB	Signed to Practice Squad	November 8
Hightower, Lee	DB	Released from Practice Squad	December 13
Hill, Jordan	DL	Signed as Free Agent	November 8
Hill, Jordan	DL	Waived	November 19
Hood, Ziggy	DL	Signed Reserve/Future Contract	February 3
Ihenacho, Duke	S	Re-signed	March 9
Ioannidis, Matt	DE	Draft Choice (Round 5, No. 152 Overall)	April 30
Ioannidis, Matt	DE	Signed Contract	May 9
Ioannidis, Matt	DE	Waived	September 3
Ioannidis, Matt	DE	Signed to Practice Squad	September 4
Ioannidis, Matt	DE	Signed to Active Roster from Practice Squad	September 19
Jackson, Dominick	G	Signed as College Free Agent	May 6
Jackson, Dominick	G	Waived	May 16
Jarrett, Kyshoen	DB	Placed on Reserve/Injured List	January 5
Jarrett, Kyshoen	DB	Waived (Failed Physical)	July 25
Jeffcoat, Jackson	LB	Waived	April 14
Jefferson, Willie	LB	Signed Reserve/Future Contract	January 14
Jefferson, Willie	LB	Waived	August 27
Jenkins, Cullen	DL	Signed as Unresricted Free Agent	August 29
Jenkins, Cullen	DL	Released	September 3
Jenkins, Cullen	DL	Signed as Free Agent	September 14
Jensen, Marcel	TE	Waived	September 3
Johnson, Anthony	DL	Signed Reserve/Future Contract	January 11
Johnson, Anthony	DL	Waived	May 2
Johnson, Jeron	S	Released	March 7
Johnson, Kamal	DL	Signed to Practice Squad	January 1
Johnson, Kamal	DL	Signed Reserve/Future Contract	January 12
Johnson, Kamal	DL	Waived	May 2
Kasitati, Nila	G	Signed as College Free Agent	May 16
Kasitati, Nila	G	Waived	September 3
Kasitati, Nila	G	Signed to Practice Squad	September 4
Kasitati, Nila	G	Released from Practice Squad	September 13
Kelley, Robert	RB	Signed as College Free Agent	May 6
			-

NAME	POS	TRANSACTION	DATE
Kerridge, Joe	FB	Waived	September 3
Kerridge, Joe	FB	Signed to Practice Squad	September 4
Kerridge, Joe	FB	Released from Practice Squad	September 5
Lanier II, Anthony	DE	Signed as College Free Agent	May 6
Lanier II, Anthony	DE	Placed on Reserve/Injured List	December 13
Lauvao, Shawn	G	Placed on Active/Physically Unable to Perform List	July 28
Lauvao, Shawn	G	Activated from Active/Physically Unable to Perform List	August 1
LeRibeus, Josh	OL	Re-signed	March 16
LeRibeus, Josh	OL	Released	September 3
Lichtensteiger, Kory	С	Activated from Reserve/Injured (Designated for Return)	January 5
Lichtensteiger, Kory	С	Placed on Reserve/Injured List	September 27
Lichtensteiger, Kory	С	Designated for Return (21-Day Practice Period Begins)	December 7
Lichtensteiger, Kory	С	Activated from Reserve/Injured List	December 10
Louis-Jean, Al	CB	Signed to Practice Squad	January 5
Louis-Jean, Al	CB	Signed Reserve/Future Contract	January 11
Louis-Jean, Al	CB	Waived	May 2
Lovato, Rick	LS	Signed as Free Agent	November 19
Lovato, Rick	LS	Waived	November 29
Manusky, Greg		Named as Outside Linebackers Coach	January 22
Marshall, Keith	RB	Draft Choice (Round 7, No. 242 Overall)	April 30
Marshall, Keith	RB	Signed Contract	May 9
Marshall, Keith	RB	Placed on Reserve/Injured List	August 30
Mathews, Derrick	LB	Released from Practice Squad	January 5
Mathews, Derrick	LB	Signed Reserve/Future Contract	January 12
Mathews, Derrick	LB	Waived	May 2
Matias-Smith, Geno	S	Signed as College Free Agent	May 6
Matias-Smith, Geno	S	Waived	September 3
Mbu, Joey	DL	Signed to Practice Squad	October 11
McCoy, Colt	QB	Re-signed	March 9
Moody, Nick	LB	Signed as Free Agent	December 13
Nix III, Louis	DL	Signed to Practice Squad	September 5
Nix III, Louis	DL	Released from Practice Squad	September 19
Norman, Josh	CB	Signed as Unresricted Free Agent	April 22
Northrup, Reggie	LB	Signed as College Free Agent	May 9
Paea, Stephen	DE	Released	August 30
Painter, Vinston	OL	Claimed Off Waivers (Miami)	August 29
Painter, Vinston	OL	Waived	September 3
Painter, Vinston	OL	Signed to Practice Squad	September 4
Painter, Vinston	OL	Signed to Active Roster from Practice Squad	September 27
Patrick, Ronald	OL	Signed to Practice Squad	September 27
Paul, Niles	TE	Placed on Reserve/Injured List	November 8
Paulsen, Logan	TE	Re-signed	March 11
Paulsen, Logan	TE	Released	September 3
Phillips, Dashaun	CB	Waived	November 12
-		Signed to Practice Squad	November 12 November 15
Phillips, Dashaun	CB	Stoned to Practice Saliad	November 15

NAME	POS	TRANSACTION	DATE
Phillips, Dashaun	CB	Waived	December 5
Phillips, Dashaun	CB	Signed to Practice Squad	December 7
Powe, Jerrell	DL	Signed Reserve/Future Contract	January 4
Powe, Jerrell	NT	Released	September 3
Randolph, Shak	DB	Signed to Practice Squad	December 13
Redd Jr., Silas	RB	Suspended	April 12
Reed, Jordan	TE	Signed Contract Extension	May 5
Reiter, Austin	С	Signed Reserve/Future Contract	January 11
Reiter, Austin	С	Waived	September 13
Reiter, Austin	С	Signed to Practice Squad	September 15
Reiter, Austin	С	Signed to Cleveland's Active Roster from Practice Squad	September 20
Reyes, Kendall	DE	Signed as Unresricted Free Agent	March 11
Reyes, Kendall	DE	Released	October 5
Richardson, Bobby	DL	Signed to Practice Squad	September 19
Richardson, Bobby	DL	Released from Practice Squad	October 19
Riley Jr., Perry	LB	Placed on Active/Physically Unable to Perform List	July 28
Riley Jr., Perry	LB	Activated from Active/Physically Unable to Perform List	July 29
Riley Jr., Perry	LB	Released	August 30
Roberts, Andre	WR	Released	May 17
Saxton, Wes	TE	Signed to Practice Squad	September 5
Showers, Valdez	WR	Signed as College Free Agent	May 6
Showers, Valdez	WR	Waived	August 27
Smith, Tye	CB	Signed to Practice Squad	September 27
Stewart, Dez	WR	Signed as Free Agent	July 18
Stewart, Dez	WR	Waived	August 27
Stork, Bryan	С	Acquired via Trade from New England	August 24
Stork, Bryan	С	Failed Physical; Trade Rescinded	August 29
Sudfeld, Nate	QB	Draft Choice (Round 6, No. 187 Overall)	April 30
Sudfeld, Nate	QB	Signed Contract	May 9
Sullivan, John	C	Signed as Free Agent	September 27
Thompson, Chris	RB	Re-signed	March 17
Thompson, Kendal	WR	Signed as College Free Agent	July 27
Thompson, Kendal	WR	Waived	September 3
Thompson, Kendal	WR	Signed to Practice Squad	September 4
Thorpe, T.J.	WR	Signed as College Free Agent	July 27
Thorpe, T.J.	WR	Waived	September 3
Foler, Greg	CB	Signed as Unresricted Free Agent	April 13
Frail, Lynden	LB	Signed Reserve/Future Contract	January 11
Frail, Lynden	LB	Waived	September 3
Frail, Lynden	LB	Signed to Practice Squad	September 4
Frail, Lynden	LB	Released from Practice Squad	September 19
Furner, Jarvis	WR	Signed as College Free Agent	June 2
Furner, Jarvis	WR	Waived	August 27
Wakefield, Mike	LB	Signed as College Free Agent	May 16
Wakefield, Mike	LB	Waived	September 3
Waldron, Shane	20	Named as Offensive Quality Control	February 17

NAME	POS	TRANSACTION	DATE
Way, Tress	Р	Signed Contract Extension	March 12
Whitner Sr., Donte	S	Signed as Free Agent	October 5
Williams, Cary	CB	Signed as Free Agent	January 5
Williams, Isaiah	Т	Signed as College Free Agent	August 3
Williams, Isaiah	Т	Waived	September 3
Williams, Isaiah	Т	Signed to Practice Squad	September 4
Williams, Trent	Т	Suspended	November 1
Young, Kelsey	RB	Signed as College Free Agent	May 16
Young, Kelsey	RB	Waived	August 27

# (BY POSITION)

NAME	POS	TRANSACTION	DATE				
QUARTERBACKS							
Cousins, Kirk	QB	Franchise Tagged	March 1				
Cousins, Kirk	QB	Signed Franchise Tender	March 3				
Griffin III, Robert	QB	Released	March 7				
McCoy, Colt	QB	Re-signed	March 9				
Sudfeld, Nate	QB	Draft Choice (Round 6, No. 187 Overall)	April 30				
Sudfeld, Nate	QB	Signed Contract	May 9				
		RUNNING BACKS/FULLBACKS					
Brown, Mack	RB	Signed Reserve/Future Contract	January 11				
Brown, Mack	RB	Waived	September 3				
Brown, Mack	RB	Signed to Practice Squad	September 4				
Brown, Mack	RB	Signed to Active Roster from Practice Squad	October 28				
Kelley, Robert	RB	Signed as College Free Agent	May 6				
Kerridge, Joe	FB	Signed as College Free Agent	May 6				
Kerridge, Joe	FB	Waived	September 3				
Kerridge, Joe	FB	Signed to Practice Squad	September 4				
Kerridge, Joe	FB	Released from Practice Squad	September 5				
Marshall, Keith	RB	Draft Choice (Round 7, No. 242 Overall)	April 30				
Marshall, Keith	RB	Signed Contract	May 9				
Marshall, Keith	RB	Placed on Reserve/Injured List	August 30				
Redd Jr., Silas	RB	Suspended	April 12				
Thompson, Chris	RB	Re-signed	March 17				
Young, Kelsey	RB	Signed as College Free Agent	May 16				
Young, Kelsey	RB	Waived	August 27				
		WIDE RECEIVERS					
Byrd, LaRon	WR	Signed Reserve/Future Contract	January 11				
Byrd, LaRon	WR	Released	May 2				
Diggs, Reggie	WR	Signed as College Free Agent	May 6				
Diggs, Reggie	WR	Placed on Active/Physically Unable to Perform List	July 28				
Diggs, Reggie	WR	Activated from Active/Physically Unable to Perform List	August 2				
Diggs, Reggie	WR	Waived with Injured Designation	August 30				
Doctson, Josh	WR	Draft Choice (Round 1, No. 22 Overall)	April 28				
Doctson, Josh	WR	Signed Contract	May 9				
Doctson, Josh	WR	Placed on Active/Physically Unable to Perform List	July 28				
Doctson, Josh	WR	Activated from Active/Physically Unable to Perform List	September 3				
Doctson, Josh	WR	Placed on Reserve/Injured List	October 21				
Harris, Maurice	WR	Signed as College Free Agent	May 6				
Harris, Maurice	WR	Waived	September 3				
Harris, Maurice	WR	Signed to Practice Squad	September 4 October 21				
Harris, Maurice	WR	Signed to Active Roster from Practice Squad	October 21 October 25				
Hazel, Matt	WR	Signed to Practice Squad					
Roberts, Andre	WR WP	Released	May 17 May 6				
Showers, Valdez	WR WP	Signed as College Free Agent Waived	May 6 August 27				
Showers, Valdez	WR WR		August 27				
Stewart, Dez Stewart, Dez	WR WR	Signed as Free Agent Waived	July 18 August 27				
SIEWAII, DEZ	W K	יי מו יכנו	August 27				

NAME	POS	TRANSACTION	DATE
Thompson, Kendal	WR	Signed as College Free Agent	July 27
Thompson, Kendal	WR	Waived	September 3
Fhompson, Kendal	WR	Signed to Practice Squad	September 4
Гhorpe, T.J.	WR	Signed as College Free Agent	July 27
Thorpe, T.J.	WR	Waived	September 3
Turner, Jarvis	WR	Signed as College Free Agent	June 2
Turner, Jarvis	WR	Waived	August 27
		TIGHT ENDS	
Carrier, Derek	TE	Placed on Active/Physically Unable to Perform List	July 28
Carrier, Derek	TE	Placed on Reserve/Physically Unable to Perform List	August 30
Carrier, Derek	TE	Started Reserve/PUP 21-Day Practice Window	November 7
Carrier, Derek	TE	Activated from Reserve/PUP List	November 12
Cooper, Michael	TE	Signed as College Free Agent	May 6
Cooper, Michael	TE	Waived	June 8
Davis, Vernon	TE	Signed as Unresricted Free Agent	March 31
Jensen, Marcel	TE	Waived	September 3
Paul, Niles	TE	Placed on Reserve/Injured List	November 8
Paulsen, Logan	TE	Re-signed	March 11
Paulsen, Logan	TE	Released	September 3
Reed, Jordan	TE	Signed Contract Extension	May 5
Saxton, Wes	TE	Signed to Practice Squad	September 5
		OFFENSIVE LINE	-
Bond, Al	Т	Signed as Free Agent	May 16
Bond, Al	Т	Waived	August 27
Booth, Cody	OL	Signed as Free Agent	April 18
Booth, Cody	Т	Waived	August 27
Bowen, Kevin	Т	Signed as College Free Agent	May 6
Bowen, Kevin	Т	Waived with Injured Designation	August 18
Clausell, Blaine	Т	Signed to Active Roster from Baltimore's Practice Squad	November 7
Clausell, Blaine	Т	Waived	December 2
Cofield, Takoby	Т	Signed Reserve/Future Contract	January 11
Cofield, Takoby	Т	Waived	September 3
Compton, Will	LB	Re-signed	April 18
le la Puente, Brian	С	Waived	January 5
Gore, Joe	Т	Signed as College Free Agent	May 6
Gore, Joe	Т	Waived	May 12
Jackson, Dominick	G	Signed as College Free Agent	May 6
Jackson, Dominick	G	Waived	May 16
Kasitati, Nila	G	Signed as College Free Agent	May 16
Kasitati, Nila	G	Waived	September 3
Kasitati, Nila	G	Signed to Practice Squad	September 4
Kasitati, Nila	G	Released from Practice Squad	September 13
Lauvao, Shawn	G	Placed on Active/Physically Unable to Perform List	July 28
Lauvao, Shawn	G	Activated from Active/Physically Unable to Perform List	August 1
LeRibeus, Josh	OL	Re-signed	March 16
LeRibeus, Josh	OL	Released	September 3

NAME	POS	TRANSACTION	DATE
Lichtensteiger, Kory	С	Activated from Reserve/Injured (Designated for Return)	January 5
Lichtensteiger, Kory	С	Placed on Reserve/Injured List	September 27
Lichtensteiger, Kory	С	Designated for Return (21-Day Practice Period Begins)	December 7
Lichtensteiger, Kory	С	Activated from Reserve/Injured List	December 10
Painter, Vinston	OL	Claimed Off Waivers (Miami)	August 29
Painter, Vinston	OL	Waived	September 3
Painter, Vinston	OL	Signed to Practice Squad	September 4
Painter, Vinston	OL	Signed to Active Roster from Practice Squad	September 27
Patrick, Ronald	OL	Signed to Practice Squad	September 21
Reiter, Austin	С	Signed Reserve/Future Contract	January 11
Reiter, Austin	С	Waived	September 13
Reiter, Austin	С	Signed to Practice Squad	September 15
Reiter, Austin	С	Signed to Cleveland's Active Roster from Practice Squad	September 20
Stork, Bryan	С	Acquired via Trade from New England	August 24
Stork, Bryan	С	Failed Physical; Trade Rescinded	August 29
Sullivan, John	С	Signed as Free Agent	September 27
Williams, Isaiah	Т	Signed as College Free Agent	August 3
Williams, Isaiah	Т	Waived	September 3
Williams, Isaiah	Т	Signed to Practice Squad	September 4
Williams, Trent	Т	Suspended	November 1
		DEFENSIVE LINE	
Bilukidi, Christo	DL	Signed Reserve/Future Contract	January 4
Bilukidi, Christo	DL	Released	May 2
Coley, Trevon	DL	Signed to Practice Squad	November 30
Coley, Trevon	DL	Released from Practice Squad	December 13
Crawford, Corey	DL	Signed Reserve/Future Contract	January 12
Crawford, Corey	DE	Waived	September 3
Francis, A.J.	DL	Signed to Practice Squad	October 12
Francis, A.J.	DL	Signed to Active Roster from Practice Squad	November 29
Francis, A.J.	DL	Waived	December 10
Francis, A.J.	DL	Signed to Practice Squad	December 13
Golston, Kedric	DE	Re-signed	March 9
Golston, Kedric	NT	Placed on Reserve/Injured List	September 19
Hatcher, Jason	DE	Released	March 7
Hill, Jordan	DL	Signed as Free Agent	November 8
Hill, Jordan	DL	Waived	November 19
Hood, Ziggy	DL	Signed Reserve/Future Contract	February 3
loannidis, Matt	DE	Draft Choice (Round 5, No. 152 Overall)	April 30
oannidis, Matt	DE	Signed Contract	May 9
oannidis, Matt	DE	Waived	September 3
oannidis, Matt	DE	Signed to Practice Squad	September 4
loannidis, Matt	DE	Signed to Active Roster from Practice Squad	September 19
Jenkins, Cullen	DL	Signed as Unresricted Free Agent	August 29
Jenkins, Cullen	DL	Released	September 3
Jenkins, Cullen	DL	Signed as Free Agent	September 14
Johnson, Anthony	DL	Signed Reserve/Future Contract	January 11

NAME	POS	TRANSACTION	DATE
Johnson, Anthony	DL	Waived	May 2
Johnson, Kamal	DL	Signed to Practice Squad	January 1
Johnson, Kamal	DL	Signed Reserve/Future Contract	January 12
Johnson, Kamal	DL	Waived	May 2
Lanier II, Anthony	DE	Signed as College Free Agent	May 6
Lanier II, Anthony	DE	Placed on Reserve/Injured List	December 13
Mbu, Joey	DL	Signed to Practice Squad	October 11
Nix III, Louis	DL	Signed to Practice Squad	September 5
Nix III, Louis	DL	Released from Practice Squad	September 19
Paea, Stephen	DE	Released	August 30
Powe, Jerrell	DL	Signed Reserve/Future Contract	January 4
Powe, Jerrell	NT	Released	September 3
Reyes, Kendall	DE	Signed as Unresricted Free Agent	March 11
Reyes, Kendall	DE	Released	October 5
Richardson, Bobby	DL	Signed to Practice Squad	September 19
Richardson, Bobby	DL	Released from Practice Squad	October 19
	22	LINEBACKERS	
Bishop, Desmond	LB	Signed Reserve/Future Contract	January 4
Bishop, Desmond	LB	Released	May 2
Daniels, Steven	LB	Draft Choice (Round 7, No. 232 Overall)	April 30
Daniels, Steven	LB	Signed Contract	May 9
Daniels, Steven	LB	Waived with Injured Designation	August 8
Davis, Shiro	LB	Signed as College Free Agent	May 6
Davis, Shiro	LB	Waived	August 27
Ederaine, Ejiro	LB	Signed as College Free Agent	May 6
Ederaine, Ejiro	LB	Waived	August 27
Fanaika, Jason	LB	Signed to Practice Squad	September 19
Fanaika, Jason	LB	Released from Practice Squad	October 11
Fields, Carlos	LB	Waived	September 3
Fields, Carlos	LB	Signed to Practice Squad	October 19
Fields, Carlos	LB	Released from Practice Squad	November 15
Foster, Mason	LB	Re-signed	March 9
Hayward, Adam	LB	Released	July 21
Herrera, Amarlo	LB	Signed to Practice Squad	September 19
Herrera, Amarlo	LB	Released from Practice Squad	September 27
Galette, Junior	LB	Re-signed	March 16
Galette, Junior	LB	Placed on Reserve/Non-Football Injury List	July 28
Garvin, Terence	LB	Signed as Free Agent	March 18
Gayle, James	LB	Waived	June 1
Jeffcoat, Jackson	LB	Waived	April 14
Jefferson, Willie	LB	Signed Reserve/Future Contract	January 14
Jefferson, Willie	LB	Waived	August 27
Mathews, Derrick	LB	Released from Practice Squad	January 5
Mathews, Derrick	LB	Signed Reserve/Future Contract	January 3 January 12
Maniews, Deffice		-	-
Mathews, Derrick	LB	Waived	May 2

NAME	POS	TRANSACTION	DATE
Northrup, Reggie	LB	Signed as College Free Agent	May 9
Northrup, Reggie	LB	Waived	May 16
Riley Jr., Perry	LB	Placed on Active/Physically Unable to Perform List	July 28
Riley Jr., Perry	LB	Activated from Active/Physically Unable to Perform List	July 29
Riley Jr., Perry	LB	Released	August 30
Trail, Lynden	LB	Signed Reserve/Future Contract	January 11
Trail, Lynden	LB	Waived	September 3
Trail, Lynden	LB	Signed to Practice Squad	September 4
Trail, Lynden	LB	Released from Practice Squad	September 19
Wakefield, Mike	LB	Signed as College Free Agent	May 16
Wakefield, Mike	LB	Waived	September 3
		DEFENSIVE BACKS	
Blackmon, Will	CB	Re-signed	March 15
Bruton Jr., David	CB	Signed as Unresricted Free Agent	March 15
Bruton Jr., David	S	Placed on Reserve/Injured List	October 5
Bruton Jr., David	S	Waived from Reserve/Injured List	December 2
Carrington, Lloyd	CB	Signed as College Free Agent	May 9
Carrington, Lloyd	CB	Waived	September 3
Carrington, Lloyd	CB	Signed to Practice Squad	September 28
Carrington, Lloyd	CB	Released from Practice Squad	October 3
Carter, Tevin	S	Signed as College Free Agent	May 6
Carter, Tevin	S	Waived	May 9
Cooper, Mariel	DB	Signed as College Free Agent	May 17
Cooper, Mariel	CB	Waived with Injury Settlement	September 3
Cravens, Su'a	S	Draft Choice (Round 2, No. 53 Overall)	April 29
Cravens, Su'a	S	Signed Contract	May 9
Culliver, Chris	CB	Released	May 2
Daniel, Robertson	CB	Signed to Practice Squad	October 3
Daniel, Robertson	CB	Released from Practice Squad	October 11
Evans, Josh	S	Signed as Free Agent	October 5
Evans, Josh	S	Released	October 28
Fuller, Kendall	DB	Draft Choice (Round 3, No. 84 Overall)	April 29
Fuller, Kendall	CB	Signed Contract	June 2
Goldson, Dashon	S	Released	March 7
Hall, DeAngelo	S	Placed on Reserve/Injured List	September 27
Harris, Jeremy	CB	Waived	August 27
Hightower, Lee	DB	Signed to Practice Squad	November 8
Hightower, Lee	DB	Released from Practice Squad	December 13
Ihenacho, Duke	S	Re-signed	March 9
Jarrett, Kyshoen	DB	Placed on Reserve/Injured List	January 5
Jarrett, Kyshoen	DB	Waived (Failed Physical)	July 25
Johnson, Jeron	S	Released	March 7
Louis-Jean, Al	CB	Signed to Practice Squad	January 5
Louis-Jean, Al	CB	Signed Reserve/Future Contract	January 11
Louis-Jean, Al	CB	Waived	May 2
Matias-Smith, Geno	S	Signed as College Free Agent	May 6

	700						
NAME	POS		DATE				
Matias-Smith, Geno	S	Waived	September 3				
Norman, Josh	CB	Signed as Unresricted Free Agent	April 22				
Phillips, Dashaun	CB	Waived	November 12				
Phillips, Dashaun	CB	Signed to Practice Squad	November 15				
Phillips, Dashaun	CB	Signed to Active Roster from Practice Squad	December 2				
Phillips, Dashaun	CB	Waived	December 5				
Phillips, Dashaun	CB	Signed to Practice Squad	December 7				
Randolph, Shak	DB	Signed to Practice Squad	December 13				
Smith, Tye	CB	Signed to Practice Squad	September 27				
Toler, Greg	CB	Signed as Unresricted Free Agent	April 13				
Whitner Sr., Donte	S	Signed as Free Agent	October 5				
Williams, Cary	CB	Signed as Free Agent	January 5				
		SPECIALISTS					
Lovato, Rick	LS	Signed as Free Agent	November 19				
Lovato, Rick	LS	Waived	November 29				
Way, Tress	Р	Signed Contract Extension	March 12				
COACHES							
Carberry, Kevin	OL	Named as Assistant Offensive Line Coach	February 17				
Manusky, Greg	OLB	Named as Outside Linebackers Coach	January 22				
Waldron, Shane	QC	Named as Offensive Quality Control	February 17				

# **2016 STATISTICS**

09/12       16-38       Pittsburgh       79,124       Kel         09/18       L 23-27       Dallas       80,612       Jord         09/25       W 29-27       at New York Giants       78,368       C.         10/02       W 31-20       Cleveland       76,249       Cou         10/16       W 27-20       Philadelphia       78,934       TEZ         10/23       L 17-20       at Detroit       60,461       OPI         10/30       C 27-27       OT at Cincinnati       84,488       MI         11/20       W 42-24       Green Bay       77,137       Cre         11/20       W 42-24       Green Bay       77,137       Cre         12/14       L 26-31       at Arizona       64,939       D.         12/14       L 26-31       at Chicago       Kel       MI         01/01       New York Giants       Jor       Me         12/14       L 27-22       at Philadelphia       69,596       C.         12/14       L 27-23       at Chicago       Me       Me         01/01       New York Giants       Jor       Jor         Passing       203       197       Pat         Passing<	99         460         4.6         57           Thompson         62         331         5.3         25t           pusins         29         66         2.3         19t           cowder         2         -2         -1.0         7           SAM         329         1450         4.4         66         1           PONENTS         357         1615         4.5         35         1           PONENTS         357         1615         4.5         35         1           RECEIVING         No. Yds         Avg Long T         T         12.0         70t         1           cowder         64         828         12.9         55t         1
09/18 L 23-27       Dallas       80,612       Jor         09/25 W 29-27       at New York Giants       78,368       C.         10/02 W 31-20       Cleveland       76,249       Con         10/16 W 27-20       Philadelphia       78,934       TEX         10/16 W 27-20       Dhiladelphia       78,934       TEX         10/13 U 17-20       at Detroit       60,610       OP         10/30 T 27-27 OT at Cincinnati       84,488       T         11/13 W 26-20       Minnesota       78,216       Gat         11/20 W 42-24       Green Bay       77,137       Crc         11/21 W 27-22       at Philadelphia       69,596       C.         12/11 W 27-22       at Philadelphia       69,596       C.         12/11 W 27-22       at Philadelphia       69,596       C.         12/24       at Chicago       Jor       Jor         01/01       New York Giants       Jor       Jor         Sussing       78       94       Doc         Jor       Solo       Solo       Gat         Jor       Solo       Solo       Gat         Jor       No       Tor       Solo       Gat         Jor	pnes       99       460       4.6       57         Thompson       62       331       5.3       25t         pusins       29       66       2.3       19t         cowder       2       -2       -1.0       7         CAM       329       1450       4.4       66       1         PONENTS       357       1615       4.5       35       1         PONENTS       357       1615       4.5       35       1         RECEIVING       No. Yds       Avg Long T         rcon       71       851       12.0       70t         acwder       64       828       12.9       55t         acd       61       646       10.6       33         Jackson       49       857       17.5       80t         acits       41       521       12.7       44       4         alley       10       76       7.6       22       2         ant       6       51       8.5       17       6         ant       6       51       8.5       17       6         ant       6       51       8.5       17
09/25 W 29-27         at New York Giants         78,368         C.           10/02 W 31-20         Cleveland         76,249         Cou           10/16 W 27-20         Philadelphia         78,934         TEZ           10/16 W 27-20         Philadelphia         78,934         TEZ           10/13 W 26-20         Minnesota         78,934         TEZ           11/13 W 26-20         Minnesota         78,216         Gar           11/20 W 42-24         Green Bay         77,137         Cr           11/20 W 42-24         Green Bay         77,137         Cr           12/04 L 23-31         at Arizona         64,939         D.           12/14 L 26-31         at Chicago         Kel         Gar           01/01         New York Giants         Jor         Jor           12/14 L 15-26         Carolina         76,88         94         Doc           12/19 L 15-26         Carolina         77         29         Car           Rushing         78         94         Doc         Fa           Passing         203         197         Pat           Yard Down Pct.         53.8         57.1         OP           Possession AvG.         29.48	Thompson       62       331       5.3       25t         pusins       29       66       2.3       19t         powder       2       -2       -1.0       7         CAM       329       1450       4.4       66       1         PONENTS       357       1615       4.5       35       1         RECEIVING       No. Yds       Avg Long T       T       T       T         RECEIVING       No. Yds       Avg Long T       T
10/02 W 31-20       Cleveland       76,249 Cot         10/09 W 16-10       at Baltimore       71,318       Cr         10/16 W 27-20       philadelphia       78,934       TEZ         10/23 L 17-20       at Detroit       60,461       OPI         10/30 T 27-27 OT at Cincinnati       84,488       MI       TEZ         11/13 W 26-20       Minnesota       78,216       Gai         11/20 W 42-24       Green Bay       77,137       Cr         11/24 L 26-31       at Arizona       64,939       D.         12/14 W 27-22       at Philadelphia       69,596       C.         12/19 L 15-26       Carolina       76,689       Dat         12/19 L 15-26       Carolina       76,689       Dat         12/14 W 27-22       at Chicago       Wat       Mat         01/01       New York Giants       Jor       Passing       203         10/10       New York Giants       Jor       Passing       202       Carolina         3rd Down Edt.       78/174       8/4       Mat       Passing       202       Carolina         3rd Down Pct.       53.8       57.1       OPI       Passing       212       Carolina       31/4       Exp	Pusins     29     66     2.3     19t       cowder     2     -2     -1.0     7       CAM     329     1450     4.4     66     1.       PONENTS     357     1615     4.5     35     1       RECEIVING     No.     Yds     Avg Long T       rcon     71     851     12.0     70t       cowder     64     828     12.9     55t       cowder     64     828     12.9     55t       cowder     64     828     12.9     55t       cowder     64     827     17.5     80t       Jackson     49     857     17.5     80t       Thompson     42     295     7.0     38       civis     41     521     12.7     44       cones     8     73     9.1     16       cirris     7     51     7.3     15     6       cortson     2     66     33.0     57     6       currier     2     10     5.0     6       unl     2     27     13.5     16       currier     2     10     5.0     6       unl     2     27     13.5 </td
10/09 W 16-10       at Baltimore       71,318       Crc         10/16 W 27-20       Philadelphia       78,934       TEX         10/23 L 17-20       at Detroit       60,461       OPI         10/30 T 27-27 OT at Cincinnati       84,488       T         11/13 W 26-20       Minnesota       78,216       Gan         11/24 L 26-31       at Dallas       93,099       Red         12/04 L 23-31       at Arizona       64,939       D.         12/14 L 26-31       at Ahizona       64,939       D.         12/19 L 15-26       Carolina       76,689       Daw         12/19 L 15-26       Carolina       76,689       Daw         12/24       at Chicago       Jor       Passing       203       197         Passing       203       197       Pat       Sign       200       Gre         Passing       203       197       Pat       Sign       Sign       Sign       Sign         3rd Down: Made/Att       7/13       8/14       TEX       TEX       Sign       Sign </td <td>2         -2         -1.0         7           CAM         329         1450         4.4         66         1.           PONENTS         357         1615         4.5         35         1           RECEIVING         No.         Yds         Avg Long T         1           Autor         64         828         12.9         55t         1           Cond         64         828         12.9         55t         1           Jackson         49         857         17.5         80t         1           Thompson         42         295         7.0         38         1           Vis         41         521         12.7         44         1         1         1         1           Cones         8         73         9.1         16         1         1</td>	2         -2         -1.0         7           CAM         329         1450         4.4         66         1.           PONENTS         357         1615         4.5         35         1           RECEIVING         No.         Yds         Avg Long T         1           Autor         64         828         12.9         55t         1           Cond         64         828         12.9         55t         1           Jackson         49         857         17.5         80t         1           Thompson         42         295         7.0         38         1           Vis         41         521         12.7         44         1         1         1         1           Cones         8         73         9.1         16         1         1
10/16 W 27-20       Philadelphia       78,934       TEZ         10/23 L 17-20       at Detroit       60,461       OPE         10/30 T 27-27 OT at Cincinnati       84,488       TEZ         11/13 W 26-20       Minnesota       78,216       Gar         11/20 W 42-24       Green Bay       77,137       Cre         11/20 W 42-24       Green Bay       77,137       Cre         12/04 L 23-31       at Arizona       64,939       D.         12/11 W 27-22       at Philadelphia       69,596       C.         12/12 A       at Chicago       Kal       Mat         01/01       New York Giants       Jor       Jor         Texasing       78       94       Doc         78 Jown: Made/Att       78/174       8/181       Dur         3rd Down Pct.       44.8       46.4       Reg         4th Down Pct.       53.8       57.1       OPE         Avg. Per Game       406.6       375.4       P.         Total Plays       891       915       Spa         Avg. Per Game       103.6       115.4       No         Total Plays       891       3820       AP         Avg. Per Game       303.0	AM       329       1450       4.4       66       1.         PPONENTS       357       1615       4.5       35       1         RECEIVING       No.       Yds       Avg Long T         arcon       71       851       12.0       70t         cowder       64       828       12.9       55t         cowder       64       828       12.9       55t         arcon       49       857       17.5       80t         Jackson       49       857       17.5       80t         Thompson       42       295       7.0       38         vis       41       521       12.7       44         elley       10       76       7.6       22         ones       8       73       9.1       16         arris       7       51       7.3       15         ant       6       51       8.5       17         out       2       27       13.5       16         arrier       2       10       5.0       6         arriter       2       10       5.0       6         arrier       31       31.0
10/23 L 17-20       at Detroit       60,461       OPI         10/30 T 27-27 OT at Cincinnati       84,488       1         11/13 W 26-20       Minnesota       78,216       Gar         11/20 W 42-24       Green Bay       77,137       CG         11/24 L 26-31       at Dallas       93,099       Ree         12/14 W 27-22       at Philadelphia       69,596       G.         12/19 L 15-26       Carolina       76,689       Dat         12/24       at Chicago       Jor       Kat         12/24       at Chicago       Jor       Rea         12/24       at Chicago       Jor       Passing       203       197         Passing       203       197       Pat       Pat       Pat         3rd Down: Made/Att       78/14       84/181       Dur       Pat         3rd Down Pct.       44.8       46.4       Ros       For         Avg. Per Game       406.6       375.4       P.       P.         Total Plays       891       915       Spa         Avg. Per Game       103.6       115.4       Nor         Total Plays       829       357       Dur         Avg. Per Game       30	PPONENTS         357         1615         4.5         35         1           RECEIVING         No.         Yds         Avg         Long         T           arcon         71         851         12.0         70t           cowder         64         828         12.9         55t           ed         61         646         10.6         33           Jackson         49         857         17.5         80t           Thompson         42         295         7.0         38           wis         41         521         12.7         44           elley         10         76         7.6         22           ones         8         73         9.1         16           arris         7         51         7.3         15           ant         6         51         8.5         17           otson         2         66         33.0         57           ull         2         27         13.5         16           otrrier         2         10         5.0         6           notar         1         31         31.0         31
10/30 T 27-27 OT at Cincinnati       84,488       *1         11/13 W 26-20       Minnesota       78,216       Gar         11/20 W 42-24       Green Bay       77,137       Creen         11/24 L 26-31       at Dallas       93,099       Recommendation       64,939       D.         12/10 L 23-31       at Arizona       64,939       D.       668       Date         12/11 W 27-22       at Philadelphia       69,596       C.       C.         12/12 L 15-26       Carolina       76,689       Date         12/24       at Chicago       Mate       Mate         12/14 L 27-22       at Philadelphia       69,596       C.         12/24       at Chicago       Mate       Mate       Mate         12/24       at Chicago       Mate       Mate       Mate       Mate         11/20 Dwn Pt       Ka       Mate       Mate       Mate       Mate       Mate         Penalty       27       29       Caa       Gaa       Mate       Mate       Mate       Mate         Athoown Pct.       53.8       57.1       OP       OP       OP       Mate       Mate       Mate       Matee       Matee       Matee       Matee <td>RECEIVING         No. Yds         Avg Long T           arcon         71         851         12.0         70t           arcon         64         828         12.9         55t           aed         61         646         10.6         33           Jackson         49         857         17.5         80t           Thompson         42         295         7.0         38           wis         41         521         12.7         44           elley         10         76         7.6         22           ones         8         73         9.1         16           arris         7         51         7.3         15           ant         6         51         8.5         17           octson         2         66         33.0         57           aul         2         27         13.5         16           arrier         2         10         5.0         6           anbar         1         31         31.0         31           ass         1         8         8.0         8</td>	RECEIVING         No. Yds         Avg Long T           arcon         71         851         12.0         70t           arcon         64         828         12.9         55t           aed         61         646         10.6         33           Jackson         49         857         17.5         80t           Thompson         42         295         7.0         38           wis         41         521         12.7         44           elley         10         76         7.6         22           ones         8         73         9.1         16           arris         7         51         7.3         15           ant         6         51         8.5         17           octson         2         66         33.0         57           aul         2         27         13.5         16           arrier         2         10         5.0         6           anbar         1         31         31.0         31           ass         1         8         8.0         8
11/13 W 26-20       Minnesota       78,216       Gat         11/20 W 42-24       Green Bay       77,137       Cr         11/24 L 26-31       at Dallas       93,099       Rec         12/04 L 23-31       at Arizona       64,939       D.         12/11 W 27-22       at Philadelphia       69,596       C.         12/19 L 15-26       Carolina       76,689       Dat         12/14 W 27-22       at Chicago       Kel         11/01       New York Giants       Jor         Nortal FIRST DOWNS       308       320       Grad         Rushing       78       94       Doc         Passing       203       197       Paa         3rd Down: Made/Att       78/14       84/181       Dur         3rd Down Pct.       44.8       46.4       Ros         Ath Down: Made/Att       7/13       8/14       TE         Ath Down: Made/Att       7/13       8/14       P.         Cotal Net YAROS       5692       5256       Bre         Avg. Per Game       103.6       115.4       Nor         Total Rushes       329       357       Dur         Avg. Per Game       303.0       260.1       T	Arrcon       71       851       12.0       70t         cowder       64       828       12.9       55t         sed       61       646       10.6       33         Jackson       49       857       17.5       80t         Thompson       42       295       7.0       38         wis       41       521       12.7       44         elley       10       76       7.6       22         ones       8       73       9.1       16         arris       7       51       7.3       15         cant       6       51       8.5       17         octson       2       66       33.0       57         ull       2       27       13.5       16         urrier       2       10       5.0       6         unbar       1       31       31.0       31         sss       1       8       80       8
11/20 W 42-24       Green Bay       77,137       Crc         11/24 L 26-31       at Dallas       93,099       Rec         12/14 W 27-32       at Philadelphia       69,939       D.         12/11 W 27-22       at Philadelphia       69,596       C.         12/19 L 15-26       Carolina       76,689       Dat         12/24       at Chicago       Ket         11/01       New York Giants       Jor         Rushing       78       94       Doc         Passing       203       197       Pat         Passing       203       197       Pat         3rd Down: Made/Att       7/13       8/14       TEZ         Ath Down Pct.       44.8       46.4       Ros         4th Down Pct.       53.8       57.1       OPF         COTAL PER Game       103.6       115.4       Not         Total Plays       891       915       Spa         Avg. Per Game       303.0       260.1       TEZ         Avg. Per Game       303.0       260.1       TEZ         Avg. Per Game       303.0       260.1       TEZ         Avg. Per Game       303.0       22/35.0       PU	cowder       64       828       12.9       55t         sed       61       646       10.6       33         Jackson       49       857       17.5       80t         Thompson       42       295       7.0       38         wis       41       521       12.7       44         Selley       10       76       7.6       22         ones       8       73       9.1       16         arris       7       51       7.3       15         cant       6       51       8.5       17         octson       2       66       33.0       57         ull       2       27       13.5       16         errier       2       10       5.0       6         undar       1       31       31.0       31         sss       1       8       8.0       8
11/24 L 26-31       at Dallas       93,099       Rec         12/04 L 23-31       at Arizona       64,939       D.         12/11 W 27-22       at Philadelphia       69,596       C.         12/19 L 15-26       Carolina       76,689       Dat         12/24       at Chicago       Kel         12/14 L FIRST DOWNS       308       320       Grad         Rushing       78       94       Doc         Passing       203       197       Pat         Penalty       27       29       Cat         3rd Down Made/Att       78/174       84/181       Dur         3rd Down Pct.       44.8       46.4       Ros         4th Down Made/Att       7/13       8/14       TEF         Yer Game       406.6       375.4       P.         Total Plays       891       915       Spa         Avg. Per Game       103.6       115.4       Nor         Total Rushes       329       357       Dur         Sacked/Yards Lost       19/149       36/239       OPE         Gross Yards       4391       3880       * 1         Avg. Per Game       303.0       260.1       TEZ	eed       61       646       10.6       33         Jackson       49       857       17.5       80t         Thompson       42       295       7.0       38         wis       41       521       12.7       44         elley       10       76       7.6       22         ones       8       73       9.1       16         rrris       7       51       7.3       15         cant       6       51       8.5       17         octson       2       66       33.0       57         wil       2       27       13.5       16         irrier       2       10       5.0       6         inbar       1       31       31.0       31         ess       1       8       8.0       8
12/04 L 23-31       at Arizona       64,939 D.         12/11 W 27-22       at Philadelphia       69,596 C.         12/19 L 15-26       Carolina       76,689 Day         12/14 L 15-26       carolina       76,689 Day         12/14 L 15-26       carolina       76,689 Day         12/19 L 15-26       carolina       76,689 Day         101       New York Giants       Jor         Passing       203       197         Passing       203       197         Passing       203       197         3rd Down: Made/Att       78       94         3rd Down Pct.       44.8       46.4         Ath Down: Made/Att       713       8/14       TEZ         Ath Down Pct.       53.8       57.1       OPE         Cordal Plays       891       915       Spa         Avg. Per Game       103.6       115.4       Nor         Total Plays       329       357       Dur         Gross Yards       4391       3880       TEZ         Avg. Per Game       303.0       260.1       TEZ         Avg. Per Game       303.0       260.1       TEZ         Avg. Per Game       303.0       22/346 </td <td>Jackson4985717.580tThompson422957.038avis4152112.744elley10767.622ones8739.116trris7517.315cant6518.517octson26633.057oul22713.516urrier2105.06inbar13131.031ass188.08CAM367439112.080t 2</td>	Jackson4985717.580tThompson422957.038avis4152112.744elley10767.622ones8739.116trris7517.315cant6518.517octson26633.057oul22713.516urrier2105.06inbar13131.031ass188.08CAM367439112.080t 2
12/11 W 27-22       at Philadelphia       69,596 C.         12/19 L 15-26       Carolina       76,689 Day         12/24       at Chicago       Kel         New York Giants       Jona       76,689 Day         Passing       203       197         Passing       201       841.12         Dur       53.8       57.1         POPSESSION AVG.       29:48       30:12         Total Plays       891       915         Avg. Per Game       103.6       115.4         Nor       103.6       115.4         Nor </td <td>Thompson422957.038avis4152112.744elley10767.622anes8739.116arris7517.315cant6518.517botson226633.057aul22713.516arrier2105.06anbar13131.031ass188.08AM367439112.080t 2</td>	Thompson422957.038avis4152112.744elley10767.622anes8739.116arris7517.315cant6518.517botson226633.057aul22713.516arrier2105.06anbar13131.031ass188.08AM367439112.080t 2
12/19 L 15-26       Carolina       76,689       Dave Methods         12/24       at Chicago       Kel         10/01       New York Giants       Jor         VARS       0PP         Rushing       78       94       Doc         Passing       203       197       Patasing       29       Carolina         Penalty       27       29       Carolina       84/181       Dur         3rd Down Made/Att       78/174       84/181       Dur       Atd. Ros         4th Down Pct.       53.8       57.1       OPP         Att Down Pct.       53.8       57.1       OPP         Avg. Per Game       406.6       375.4       P.         Avg. Per Game       103.6       115.4       Nor         Total Rushes       329       357       Dur         NET YARDS PASSING       4242       3641       Eve         Avg. Per Game       303.0       260.1       TEZ         Sacked/Yards Lost       19/149       36/239       OPP         Gross Yards       4391       3880       TEZ         Mat Intercepted       10       8       OPP         Total Rushes       21 <t< td=""><td>vis     41     521     12.7     44       elley     10     76     7.6     22       ones     8     73     9.1     16       mrris     7     51     7.3     15       ant     6     51     8.5     17       octson     2     66     33.0     57       nul     2     27     13.5     16       mrrier     2     10     5.0     6       inbar     1     31.0     31       oss     1     8     8.0     8       CAM     367     4391     12.0     80t 2</td></t<>	vis     41     521     12.7     44       elley     10     76     7.6     22       ones     8     73     9.1     16       mrris     7     51     7.3     15       ant     6     51     8.5     17       octson     2     66     33.0     57       nul     2     27     13.5     16       mrrier     2     10     5.0     6       inbar     1     31.0     31       oss     1     8     8.0     8       CAM     367     4391     12.0     80t 2
12/24       at Chicago       Kel         01/01       New York Giants       Jor         Now York Giants       Jor         TOTAL FIRST DOWNS       308       320         Rushing       78       94       Doc         Passing       203       197       Par         Penalty       27       29       Car         3rd Down: Made/Att       7/13       8/14       TEZ         3rd Down Pct.       44.8       46.4       Ros         4th Down Pct.       53.8       57.1       OPF         PossESSION AVG.       29:48       30:12       *         Avg. Per Game       103.6       115.4       Nor         Total Plays       891       915       Spa         Avg. Per Game       103.6       115.4       Nor         Total Rushes       329       357       Dur         Sacked/Yards Lost       19/149       36/239       OFF         Gross Yards       4391       3880       *       T<	elley       10       76       7.6       22         ones       8       73       9.1       16         orris       7       51       7.3       15         cant       6       51       8.5       17         octson       2       66       33.0       57         oul       2       27       13.5       16         orrier       2       10       5.0       6         onbar       1       31       31.0       31         oss       1       8       8.0       8         CAM       367       4391       12.0       80t 2
D1/01         New York Giants         Jor           WAS         308         320         Grad           Rushing         78         94         Down           Passing         203         197         Pat           Passing         203         197         Pat           Srd Down Pct.         44.8         44.181         Dur           3rd Down Pct.         44.8         46.4         Ros           4th Down Pct.         53.8         57.1         OPP           POSSESSION AVG.         29:48         30:12         * Di           Avg. Per Game         406.6         375.4         P.           Total Plays         891         915         Spa           Avg. Per Game         103.6         115.4         Nor           Total Rushes         329         357         Dur           Sacked/Yards Lost         19/149         36/239         OPP           Gross Yards         4391         3880         * I           Had Intercepted         10         8         OPP           PUNTS/AVERAGE         40/44.5         52/45.8         * D           PONELS/BALL LOST         17/8         22/8         D	annes       8       73       9.1       16         arris       7       51       7.3       15         sant       6       51       8.5       17         octson       2       66       33.0       57         oul       2       27       13.5       16         orrier       2       10       5.0       6         imbar       1       31       31.0       31         iss       1       8       8.0       8         CAM       367       4391       12.0       80t 2
WAS         OPP         Har           Rushing         78         94         Doc           Passing         203         197         Pac           Penalty         27         29         Car           3rd Down: Made/Att         78/174         84/181         Dur           3rd Down: Made/Att         78/174         84/181         Dur           3rd Down Pct.         44.8         46.4         Ros           4th Down Pct.         53.8         57.1         OP           POSSESSION AVG.         29:48         30:12         *           Avg. Per Game         406.6         375.4         P.           Total Plays         891         915         Spa           Avg. Per Game         103.6         115.4         Nor           Total Rushes         329         357         Dur           Gross Yards         4391         3880         *         Tex           Aug. Per Game         303.0         260.1         TEX     <	arris       7       51       7.3       15         cant       6       51       8.5       17         octson       2       66       33.0       57         aul       2       27       13.5       16         arrier       2       10       5.0       6         anbar       1       31       31.0       31         oss       1       8       8.0       8         CAM       367       4391       12.0       80t       2
TOTAL FIRST DOWNS         308         320         Grad           Rushing         78         94         Doc           Passing         203         197         Pat           Srd Down: Made/Att         78/174         84/181         Dur           3rd Down Pct.         44.8         46.4         Ros           4th Down: Made/Att         7/13         8/14         TEX           Yensite         29:48         30:12         *           POSSESSION AVG.         29:48         30:12         *           POSSESSION AVG.         29:48         30:12         *           Total NET YARDS         5692         5256         Bre           Avg. Per Game         406.6         375.4         P.           Total Plays         6.4         5.7         Con           NET YARDS RUSHING         1450         1615         Crat           Ner Yards Aushes         329         357         DUP           Sacked/Yards Lost         19/149         36/239         OPP           Gross Yards         4391         3880         *         TEX           Had Intercepted         10         8         OPP           PENALTIS/YAURAGE         94/74.5 <td>ant       6       51       8.5       17         bottson       2       66       33.0       57         aul       2       27       13.5       16         arrier       2       10       5.0       6         anbar       1       31       31.0       31         bss       1       8       8.0       8         CAM       367       4391       12.0       80t 2</td>	ant       6       51       8.5       17         bottson       2       66       33.0       57         aul       2       27       13.5       16         arrier       2       10       5.0       6         anbar       1       31       31.0       31         bss       1       8       8.0       8         CAM       367       4391       12.0       80t 2
Rushing       78       94       Doc         Passing       203       197       Pau         Penalty       27       29       Car         3rd Down: Made/Att       78/174       84/181       Dur         3rd Down Pct.       44.8       46.4       Ros         4th Down: Made/Att       7/13       8/14       TEX         4th Down Pct.       53.8       57.1       OPP         POSSESSION AVG.       29:48       30:12       *         FOTAL NET YARDS       5692       5256       Bre         Avg. Per Game       406.6       375.4       P.         Total Plays       891       915       Spa         Avg. Per Game       103.6       115.4       Nor         Total Rushes       329       357       Dur         Sacked/Yards Lost       19/149       36/239       OPF         Gross Yards       4391       3880       * I         Mat. /Completions       543/367       52/346       Mas         Completion Pct.       67.6       66.3       TEF         Had Intercepted       10       8       OPF         PUNTS/AVERAGE       40/44.5       52/45.8       I <td>xctson       2       66       33.0       57         xul       2       27       13.5       16         xrrier       2       10       5.0       6         unbar       1       31       31.0       31         xss       1       8       8.0       8         XAM       367       4391       12.0       80t       2</td>	xctson       2       66       33.0       57         xul       2       27       13.5       16         xrrier       2       10       5.0       6         unbar       1       31       31.0       31         xss       1       8       8.0       8         XAM       367       4391       12.0       80t       2
Passing       203       197       Pate         Penalty       27       29       Can         3rd Down: Made/Att       78/174       84/181       Dur         3rd Down Pct.       44.8       44/181       TEZ         4th Down: Made/Att       7/13       8/14       TEZ         4th Down Pct.       53.8       57.1       OPE         POSSESSION AVG.       29:48       30:12       *         POTAL NET YARDS       5692       5256       Bre         Avg. Per Game       406.6       375.4       P.         Total Plays       891       915       Spa         Avg. Per Game       103.6       115.4       Nor         NET YARDS PASSING       422       3641       Eve         Avg. Per Game       303.0       260.1       TEZ         Sacked/Yards Lost       19/149       36/239       OPE         Gross Yards       4391       3880       *       1         Att./Completions       543/367       52/45.8       *       1         FUMSLES/BALL LOST       17/8       22/8       Dur       1         POUCHOMNS       37       40       TEZ       43       1	ul     2     27     13.5     16       urrier     2     10     5.0     6       unbar     1     31     31.0     31       oss     1     8     8.0     8       CAM     367     4391     12.0     80t
Penalty       27       29       Car         3rd Down: Made/Att       78/174       84/181       Dur         3rd Down Pct.       44.8       46.4       Ros         4th Down: Made/Att       7/13       8/14       TEX         4th Down Pct.       53.8       57.1       OPP         POSSESSION AVG.       29:48       30:12       *         Total Plays       891       915       Space         Avg. Per Game       103.6       115.4       Nor         Total Rushes       329       357       Dur         Sacked/Yards Lost       19/149       36/239       OPF         Gross Yards       4391       3880       *       1         Att./Completions       543/367       52/38.8       Cro         PUNTS/AVERAGE       40/44.5       52/45.8       *         NET PUNTING AVG.       40/444.5 </td <td>Image: system     2     10     5.0     6       Inbar     1     31     31.0     31       Inbar     1     8     8.0     8       Inbar     367     4391     12.0     80t</td>	Image: system     2     10     5.0     6       Inbar     1     31     31.0     31       Inbar     1     8     8.0     8       Inbar     367     4391     12.0     80t
3rd Down: Made/Att       78/174       84/181       Dur         3rd Down Pct.       44.8       46.4       Ros         4th Down: Made/Att       7/13       8/14       TEZ         4th Down: Made/Att       7/13       8/14       TEZ         4th Down Pct.       53.8       57.1       OPE         POSSESSION AVG.       29:48       30:12       * 1         PCTAL NET YARDS       5692       5256       Bre         Avg. Per Game       406.6       375.4       P.         Total Plays       891       915       Spa         Avg. Per Game       103.6       115.4       Non         Total Rushes       329       357       Dur         NET YARDS PASSING       4242       3641       Eve         Avg. Per Game       303.0       260.1       TEZ         Gross Yards       4391       3880       * 1         Att./Completions       543/367       52/346       Mag         Completion Pct.       67.6       66.3       TEZ         Had Intercepted       10       8       OPE         PUNTS/AVERAGE       40/44.5       52/45.8       * 1         NET PONTING AVG.       91/92.9	anbar     1     31     31.0     31       ass     1     8     8.0     8       CAM     367     4391     12.0     80t
3rd Down Pct.       44.8       46.4       Ros         4th Down: Made/Att       7/13       8/14       TEX         4th Down Pct.       53.8       57.1       OPP         POSSESSION AVG.       29:48       30:12       *         POTAL NET YARDS       5692       5256       Bre         Avg. Per Game       406.6       375.4       P.         Total Plays       891       915       Spa         Avg. Per Play       6.4       5.7       Con         NET YARDS RUSHING       1450       1615       Cras         Avg. Per Game       103.6       115.4       Non         Total Rushes       329       357       Dur         NET YARDS PASSING       4242       3641       Eve         Avg. Per Game       303.0       260.1       TEZ         Sacked/Yards Lost       19/149       36/239       OPI         Gross Yards       4391       3880       * I         Att./Completions       543/367       522/346       May         Completion Pct.       67.6       66.3       TEZ         VET PUNTING AVG.       40/48.5       52/45.8       I         VET PUNTING AVG.       40/438.1	1         8         8.0         8           CAM         367         4391         12.0         80t         2
4th Down: Made/Att       7/13       8/14       TEZ         4th Down Pct.       53.8       57.1       OPI         POSSESSION AVG.       29:48       30:12       *         POSSESSION AVG.       29:48       30:12       *         POTAL NET YARDS       5692       5256       Bre         Avg. Per Game       406.6       375.4       P.         Total Plays       891       915       Space         Avg. Per Game       103.6       115.4       Nor         NET YARDS PASSING       4242       3641       Eve         Avg. Per Game       303.0       260.1       TEZ         Sacked/Yards Lost       19/149       36/239       OPH         Gross Yards       4391       3880       *       I         Att./Completions       543/367       522/346       May         Completion Pct.       67.6       66.3       TEZ         Had Intercepted       10       8       OPH         PONTS/AVERAGE       40/44.5       52/34.8       Cro         PONTS/AVERAGE       98/794       91/92.9       B1a         FEAM       63       81       86       15         PASsing       23 </td <td>CAM 367 4391 12.0 80t 2</td>	CAM 367 4391 12.0 80t 2
4th Down Pct.       53.8       57.1       OPH         POSSESSION AVG.       29:48       30:12       * 3         POTAL NET YARDS       5692       5256       Bre         Avg. Per Game       406.6       375.4       P.         Total Plays       891       915       Spa         Avg. Per Game       103.6       1615       Cra         NET YARDS RUSHING       1450       1615       Cra         Avg. Per Game       103.6       115.4       Nor         Total Rushes       329       357       Dur         NET YARDS PASSING       4242       3641       Eve         Avg. Per Game       303.0       260.1       TEA         Sacked/Yards Lost       19/149       36/239       OPF         Gross Yards       4391       3880       * 1         Att./Completions       543/367       522/346       May         Completion Pct.       67.6       66.3       TEA         Had Intercepted       10       8       OPF         PUMTS/AVERAGE       40/44.5       52/45.8       * 1         NET PUNTING AVG.       40/38.1       52/38       Crc         PENMELS/BALL LOST       17/8	
POSSESSION AVG.         29:48         30:12         10           FOTAL NET YARDS         5692         5256         Bre           Avg. Per Game         406.6         375.4         P.           Total Plays         891         915         Spa           Avg. Per Play         6.4         5.7         Con           NET YARDS RUSHING         1450         1615         Cra           Avg. Per Game         103.6         115.4         Nor           Total Rushes         329         357         Dur           NET YARDS PASSING         4242         3641         Eve           Avg. Per Game         303.0         260.1         TEZ           Sacked/Yards Lost         19/149         36/239         OPF           Gross Yards         4391         3880         *         Max           Completion Pct.         67.6         66.3         TEZ           Had Intercepted         10         8         OPF           PUNTS/AVERAGE         40/44.5         52/45.8         *           NET PUNTING AVG.         40/38.1         52/38.8         Crc           PENALTIES/FALL LOST         17/8         22/8         Dur           POUCHDOWNS	'FUNENTS 346 3880 11.2 54 2
TOTAL NET YARDS       5692       5256       Bree         Avg. Per Game       406.6       375.4       P.         Total Plays       891       915       Spa         Avg. Per Play       6.4       5.7       Com         NET YARDS RUSHING       1450       1615       Crassion         Avg. Per Game       103.6       115.4       Nor         Total Rushes       329       357       Dur         NET YARDS PASSING       4242       3641       Eve         Avg. Per Game       303.0       260.1       TEZ         Sacked/Yards Lost       19/149       36/239       OPF         Gross Yards       4391       3880       *       Max         Att./Completions       543/367       522/346       Max         Completion Pct.       67.6       66.3       TEZ         Had Intercepted       10       8       OPF         PUNTS/AVERAGE       40/44.5       52/45.8       *         NET PUNTING AVG.       40/38.1       52/38.8       Crass         FUMBLES/BALL LOST       17/8       22/8       Dur         Returns       1       3       C.       *         TEAM       63<	
Avg. Per Game       406.6       375.4       P.         Total Plays       891       915       Spa         Avg. Per Play       6.4       5.7       Com         NET YARDS RUSHING       1450       1615       Crassion         Total Rushes       329       357       Dur         NET YARDS PASSING       4242       3641       Eve         Avg. Per Game       303.0       260.1       TEZ         Sacked/Yards Lost       19/149       36/239       OPE         Gross Yards       4391       3880       *       *         Att./Completions       543/367       522/346       Way         Completion Pct.       67.6       66.3       TEZ         Had Intercepted       10       8       OPE         PENALTIES/YARDS       98/794       91/929       Bla         FUMBLES/BALL LOST       17/8       22/8       Dur         TOUCHDOWNS       37       40       TEZ         Returns       1       3       C       PTS         PEAM       63       81       86       150       343         DPONENTS       65       17       60       101       0       343	INTERCEPTIONS No. Yds Avg Long T
Total Plays       891       915       Spa         Avg. Per Play       6.4       5.7       Com         NET YARDS RUSHING       1450       1615       Crat         Avg. Per Game       103.6       115.4       Non         Total Rushes       329       357       Dur         NET YARDS PASSING       4242       3641       Eve         Avg. Per Game       303.0       260.1       TEZ         Sacked/Yards Lost       19/149       36/239       OPH         Gross Yards       4391       3880       *         Att./Completions       543/367       522/346       Wax         Completion Pct.       67.6       66.3       TEZ         Had Intercepted       10       8       OPH         PUNTS/AVERAGE       40/44.5       52/45.8       *         FUMBLES/BALL LOST       17/8       22/8       Dur         FUMBLES/BALL LOST       17/8       22/8       Dur         Passing       23       20       *       C.         Returns       1       3       C.       *         PEAM       63       81       86       15       0       345         PAUSING <td>reeland 1 26 26.0 26</td>	reeland 1 26 26.0 26
Avg. Per Play       6.4       5.7       Contraction         NET YARDS RUSHING       1450       1615       Crassing         Avg. Per Game       103.6       115.4       Nor         Total Rushes       329       357       Dur         NET YARDS PASSING       4242       3641       Eve         Avg. Per Game       303.0       260.1       TEX         Sacked/Yards Lost       19/149       36/239       OPH         Gross Yards       4391       3880       *         Att./Completions       543/367       522/346       Wax         Completion Pct.       67.6       66.3       TEX         Had Intercepted       10       8       OPH         PENALTIES/YARDS       98/794       91/929       B1a         FOMDLES/BALL LOST       17/8       22/8       Dur         FOUCHDOWNS       37       40       TEX         Returns       1       3       C       F         PASSing       23       20       *       C         OPPONENTS       65       17       60       101       0       343         Returns       1       3       C       TEX       PA	Smith         1         22         22.0         22           paight         1         8         8.0         8
NET YARDS RUSHING         1450         1615         Crassing           Avg. Per Game         103.6         115.4         Non           Total Rushes         329         357         Dur           NET YARDS PASSING         4242         3641         Eve           Avg. Per Game         303.0         260.1         TEZ           Sacked/Yards Lost         19/149         36/239         OPH           Gross Yards         4391         3880         *           Att./Completions         543/367         522/346         May           Completion Pct.         67.6         66.3         TEZ           Had Intercepted         10         8         OPH           FUNTS/AVERAGE         40/44.5         52/45.8         *           PENALTIES/YARDS         98/794         91/929         B1a           FOMELES/BALL LOST         17/8         22/8         Dur           FOUCHDOWNS         37         40         TEZ           Returns         1         3         C           PASsing         23         20         X           POPONENTS         65         17         60         101         0         343           PAM	
Avg. Per Game       103.6       115.4       Non         Total Rushes       329       357       Dur         NET YARDS PASSING       4242       3641       Eve         Avg. Per Game       303.0       260.1       TEA         Sacked/Yards Lost       19/149       36/239       OPI         Gross Yards       4391       3880       * I         Att./Completions       543/367       522/346       Mag         Completion Pct.       67.6       66.3       TEA         Had Intercepted       10       8       OPI         PUNTS/AVERAGE       40/44.5       52/45.8       * I         NET PUNTING AVG.       40/38.1       52/38.8       Cross         PENALTIES/YARDS       98/794       91/929       Bla         FUMBLES/BALL LOST       17/8       22/8       Dur         Rushing       13       17       OPH         Passing       23       20       * I         Returns       1       3       C.         * SCORE BY PERIODS       Q1       Q2       Q3       Q4       OT       PTS         TEA       63       81       86       115       0       345	mpton 1 5 5.0 5
Total Rushes       329       357       Dur         NET YARDS PASSING       4242       3641       Eve         Avg. Per Game       303.0       260.1       TEA         Sacked/Yards Lost       19/149       36/239       OPF         Gross Yards       4391       3880       * I         Att./Completions       543/367       522/346       May         Completion Pct.       67.6       66.3       TEA         Had Intercepted       10       8       OPF         PUNTS/AVERAGE       40/44.5       52/38.8       Cros         PENALTIES/YARDS       98/794       91/929       Bla         FUMBLES/BALL LOST       17/8       22/8       Dur         FOUCHDOWNS       37       40       TEA         Rushing       13       17       OPF         Passing       23       20       * I         SCORE BY PERIODS       Q1       Q2       Q3       Q4       OT         Returns       1       3       C.       S       S         FEAM       63       81       86       115       0       343         DPPONENTS       65       117       0       10	ravens 1 2 2.0 2 prman 1 1 1.0 1
NET YARDS PASSING         4242         3641         Eve           Avg. Per Game         303.0         260.1         TEX           Sacked/Yards Lost         19/149         36/239         OPP           Gross Yards         4391         3880         * I           Att./Completions         543/367         522/346         Way           Completion Pct.         67.6         66.3         TEX           Had Intercepted         10         8         OPP           PUNTS/AVERAGE         40/44.5         52/38.8         Cros           PUNTS/AVERAGE         40/44.5         52/38.8         Cros           PUNTS/AVERAGE         40/44.5         52/45.8         May           FUBLES/BALL LOST         17/8         22/8         Dur           POUCHDOWNS         37         40         TEX           Rushing         13         17         OPP           Passing         23         20         * I           PEAM         63         8         86         115           PEAM         63         8         101         0         343           DEPONENTS         65         117         60         101         0      C	
Avg. Per Game       303.0       260.1       TEX         Sacked/Yards Lost       19/149       36/239       OPF         Gross Yards       4391       3880       *       Max         Att./Completions       543/367       522/346       Max         Completion Pct.       67.6       66.3       TEX         Had Intercepted       10       8       OPF         PUNTS/AVERAGE       40/44.5       52/45.8       *         NET PUNTING AVG.       40/38.1       52/38.8       Cross         PUNTS/AVERAGE       98/794       91/929       Bla         FUBLES/BALL LOST       17/8       22/8       Dur         FUMBLES/BALL LOST       17/8       22/8       Dur         Rushing       13       17       OPF         Passing       23       20       *       Max         Returns       1       3       C.       *         PEAM       63       81       86       115       0       343         Deponents       65       117       60       101       0       343       Pat         Score By PERIODS       Q1       Q2       Q3       Q4       OT       PTS	inbar 1 0 0.0 0
Sacked/Yards Lost       19/149       36/239       OPE         Gross Yards       4391       3880       *       Max         Att./Completions       543/367       522/346       Max         Completion Pct.       67.6       66.3       TEX         Had Intercepted       10       8       OPE         PUNTS/AVERAGE       40/44.5       52/45.8       *         NET PUNTING AVG.       40/38.1       52/38.8       Cross         PENALTIES/YARDS       98/794       91/929       Bla         FUMBLES/BALL LOST       17/8       22/8       Dur         FOUCHDOWNS       37       40       TEX         Rushing       13       17       OPE         Passing       23       20       *         Returns       1       3       C.         * SCORE BY PERIODS       Q1       Q2       Q3       Q4       OT       PTS         PDPONENTS       65       117       60       101       0       343       Pat         * SCORE BY PERIODS       0       0       0       30/33       31/38       123       TEX         OPPONENTS       65       117       60       101	rerett <u>1 0 0.0 0</u>
Gross Yards       4391       3880       *         Att./Completions       543/367       522/346       Max         Completion Pct.       67.6       66.3       TEX         Had Intercepted       10       8       OPP         PUNTS/AVERAGE       40/44.5       52/45.8       *       1         PUNTS/AVERAGE       40/44.5       52/38.8       Cross         PENALTIES/YARDS       98/794       91/929       Bla         FOMBLES/BALL LOST       17/8       22/8       Dur         FOUCHDOWNS       37       40       TEX         Rushing       13       17       OPF         Passing       23       20       *       *         Returns       1       3       C.       *         PDPONENTS       65       117       60       101       0       343         Corowder       8<0	
Att./Completions       543/367       522/346       Way         Completion Pct.       67.6       66.3       TEX         Had Intercepted       10       8       OPP         PUNTS/AVERAGE       40/44.5       52/45.8       *       I         NET PUNTING AVG.       40/38.1       52/38.8       Cross         PENALTIES/YARDS       98/794       91/929       Bla         FUMBLES/BALL LOST       17/8       22/8       Dur         FUMBLES/BALL LOST       17/8       22/8       Dur         FUMBLES/PENDONS       37       40       TEX         Rushing       13       17       OPF         Passing       23       20       *         Returns       1       3       C.         * SCORE BY PERIODS       Q1       Q2       Q3       Q4       OT       PTS         TEAM       63       81       86       115       0       345       Hat         OPPONENTS       65       117       60       101       0       343       Pau         * SCORE BY PERIODS       0       0       0       0       0       20       TEX         Crowder       8       <	PPONENTS         10         17.3         64t
Completion Pct.       67.6       66.3       TEX         Had Intercepted       10       8       OPP         PUNTS/AVERAGE       40/44.5       52/45.8       •       I         NET PUNTING AVG.       40/38.1       52/38.8       Cross         PENALTIES/YARDS       98/794       91/929       Bla         PUNTS/AVERAGE       17/8       22/8       Dur         FUMBLES/BALL LOST       17/8       22/8       Dur         FUMBLES/BALL LOST       13       17       OPF         Rushing       13       17       OPF         Passing       23       20       •         Returns       1       3       C.         * SCORE BY PERIODS       Q1       Q2       Q3       Q4       OT       PTS         TEAM       63       81       86       115       0       345       Hat         OPPONENTS       0       0       0       30/33       31/38       123       TEX         Crowder       8       7       1       0       48       OPF         Keed       5       5       0       0       30       O       30       Hopkins <t< td=""><td>PUNTING No. Yds Avg Net TB In Lg</td></t<>	PUNTING No. Yds Avg Net TB In Lg
Had Intercepted       10       8       OPF         PUNTS/AVERAGE       40/44.5       52/45.8       1         NET PUNTING AVG.       40/38.1       52/38.8       Crophone         PENALTIES/YARDS       98/794       91/929       Black         FUMBLES/BALL LOST       17/8       22/8       Dur         FUMBLES/BALL LOST       17/8       22/8       Dur         Rushing       13       17       OPF         Passing       23       20       *         Returns       1	
PUNTS/AVERAGE         40/44.5         52/45.8         1           NET PUNTING AVG.         40/38.1         52/38.8         Cross           PENALTIES/YARDS         98/794         91/929         Blass           FUMBLES/BALL LOST         17/8         22/8         Dur           FUMBLES/BALL LOST         17/8         22/8         Dur           Rushing         13         17         OPE           Rassing         23         20         *         TEA           Returns         1         3         C.         *           * SCORE BY PERIODS         Q1         Q2         Q3         Q4         OT         PTS           TEAM         63         81         86         115         0         345         Hat           OPPONENTS         65         117         60         101         0         343         Pau           * SCORING         TD-Ru-Pa-Rt         K-PAT         FG         S         PTS         Ross           Hopkins         0         0         0         30/33         31/38         0         123         TEZ           Garcon         3         0         0         0         34         PAU	
NET PUNTING AVG.         40/38.1         52/38.8         Cross           PENALTIES/YARDS         98/794         91/929         Bla           FUMBLES/BALL LOST         17/8         22/8         Dur           FUMBLES/BALL LOST         17/8         22/8         Dur           Rushing         13         17         OPF           Passing         23         20         *           Returns         1         3         C.           * SCORE BY PERIODS         Q1         Q2         Q3         Q4         OT         PTS           DEAM         63         81         86         115         0         343         Pas           OPPONENTS         65         117         60         101         0         343         Pat           Crowder         8         0         7         1         0         48         OP           Kelley         7         1         0         30/33         31/38         0         123         TEX           Garcon         3         0         0         0         24         TEX           Garcon         3         0         0         0         18         OP </td <td>PPONENTS         52 2383 45.8 38.8 3 17 68</td>	PPONENTS         52 2383 45.8 38.8 3 17 68
PENALTIES/YARDS         98/794         91/929         Black           FUMBLES/BALL LOST         17/8         22/8         Dur           FUMBLES/BALL LOST         17/8         22/8         Dur           Rushing         13         17         OPF           Passing         23         20         * I           Returns         1         3         17         OPF           * SCORE BY PERIODS         Q1         Q2         Q3         Q4         OT         PTS           TEAM         65         117         60         101         0         343         Past           OPPONENTS         65         117         60         101         0         343         Past           A SCORING         TD-Ru-Pa-Rt         K-PAT         FG S         PTS         Rost           A SCORING         0         0         30/33         31/38         0         123         TEX           Crowder         8         0         7         0         48         OPT           Kelley         7         6         1         0         24         TEX           Garcon         3         0         0         18         10	PUNT RETURNS         Ret FC         Yds         Avg Long T           cowder         22 13 288 13.1 85t
FUMBLES/BALL LOST       17/8       22/8       Dur         Rushing       37       40       TEX         Rushing       13       17       OPP         Passing       23       20       * I         Returns       1       3       C.         * SCORE BY PERIODS       Q1       Q2       Q3       Q4       OT       PTS         TEAM       63       81       86       115       0       343       Pau         OPPONENTS       65       117       60       101       0       343       Pau         KORDRING       TD-Ru-Pa-Rt       K-PAG       FG S       PTS       Rot       Read       7       1       0       40       PAU	
TOUCHDOWNS       37       40       TEZ         Rushing       13       17       OPP         Passing       23       20       * I         Returns       1       3       C.         * SCORE BY PERIODS       Q1       Q2       Q3       Q4       OT       PTS         TEAM       63       81       86       115       0       343       Pau         OPPONENTS       65       117       60       101       0       343       Pau         * SCORING       TD-Ru-Pa-Rt       K-PAT       FG       S       PTS       Res         Hopkins       0       0       0       30/33       31/38       0       123       TEZ         Reed       5       0       0       0       30/33       31/38       0       123       TEZ         Garcon       3       0       0       0       24       TEZ         Jones       3       0       0       0       18       OP         Jones       2       0       0       12       55         Davis       2       2       0       0       12       55	
Rushing       13       17       OPP         Passing       23       20       •	
Passing Returns       23       20       I         * SCORE BY PERIODS       Q1       Q2       Q3       Q4       OT       PTS       B1a         TEAM       63       81       86       115       0       345       Han         OPPONENTS       65       117       60       101       0       343       Pau         * SCORING       TD-Ru-Pa-Rt       K-PAT       FG       S       PTS       Ros         Hopkins       0       0       0       30/33       31/38       0       123       TEX         Crowder       8       0       7       1       0       48       OP         Kelley       7       6       1       0       0       48       OP         Keed       5       0       5       0       0       30       30       Hop         Jones       3       0       0       18       OP       18       PO         C. Thompson       3       1       0       0       18       PO         Cousins       2       0       0       0       12       55         Davis       2       0       0       1	
Returns         1         3         C.           * SCORE BY PERIODS         Q1         Q2         Q3         Q4         OT         PTS         Bla           TEAM         63         81         86         115         0         345         Han           OPPONENTS         65         117         60         101         0         343         Pau           * SCORING         TD-Ru-Pa-Rt         K-PAT         FG         S         PTS         Ros           Hopkins         0         0         0         30/33         31/38         0         123         TEA           Crowder         8         0         7         1         0         48         OPE           Kelley         7         6         1         0         0         24         * I           Reed         5         0         5         0         0         30         Hop           Jones         3         0         0         18         Pot           C. Thompson         2         2         0         0         18         255           Davis         2         0         0         12         555 <td>PPONENTS         20         6         173         8.7         19</td>	PPONENTS         20         6         173         8.7         19
* SCORE         BY         PERIODS         Q1         Q2         Q3         Q4         OT         PTS         B12           TEAM         63         81         86         115         0         345         Han           DPPONENTS         65         117         60         101         0         343         Pau           * SCORING         TD-Ru-Pa-Rt         K-PAT         FG         S         PTS         Rog           Hopkins         0         0         0         30/33         31/38         0         123         TEA           Crowder         8         0         7         1         0         48         OPP           Kelley         7         6         1         0         0         30/33         31/38         0         123         TEA           Reed         5         0         5         0         0         30         Hop           Jones         3         0         3         0         0         18         OPP           Crowder         3         0         0         18         OPP         0         18         OPP           Jones         2         0	KICKOFF RETURNSNo. YdsAvg LongTThompson1736021.228
TEAM       63       81       86       115       0       345       Han         DPPONENTS       65       117       60       101       0       343       Pau         * SCORING       TD-Ru-Pa-Rt       K-PAT       FG       S       PTS       Ros         Hopkins       0       0       0       30/33       31/38       0       123       TEA         Crowder       8       0       7       1       0       48       OPP         Kelley       7       6       1       0       0       24       *         Reed       5       0       5       0       0       30       30       Hor         D. Jackson       4       0       4       0       24       TEA         Garcon       3       0       0       18       Hor         C. Thompson       3       1       0       18       25         Davis       2       0       0       12       55	
OPPONENTS         65         117         60         101         0         343         Pau           * SCORING         TD-Ru-Pa-Rt         K-PAT         FG         S         PTS         Ros           Hopkins         0         0         0         30/33         31/38         0         123         TEX           Crowder         8         0         7         1         0         48         OPP           Kelley         7         6         1         0         0         42         *         1           Reed         5         0         5         0         0         30         Hop           Jackson         4         0         4         0         0         24         TEX           Garcon         3         0         0         0         18         Hop           Jones         3         2         1         0         18         25           Cousins         2         0         0         12         55	
SCORING         TD-Ru-Pa-Rt         K-PAT         FG         S         PTS         Ros           Hopkins         0         0         0         30/33         31/38         0         123         TEX           Crowder         8         0         7         1         0         48         OPT           Kelley         7         6         1         0         0         42         *         1           Reed         5         0         5         0         0         30         Hog           Jackson         4         0         4         0         24         TEX           Garcon         3         0         0         18         Hog           C. Thompson         3         1         0         18         255           Causins         2         0         0         12         556	
Hopkins       0       0       0       30/33       31/38       0       123       TEX         Crowder       8       0       7       1       0       48       OPP         Kelley       7       6       1       0       0       42       *       1         Reed       5       0       5       0       0       30       Hop         Jackson       4       0       4       0       0       24       TEX         Garcon       3       0       0       18       OPP         Jones       3       2       1       0       18       Lop         Cousins       2       2       0       0       12       255         Davis       2       0       2       0       12       200	
Crowder       8       0       7       1       0       48       OPF         Kelley       7       6       1       0       0       42       *       1         Reed       5       0       5       0       0       30       Hop         Jackson       4       0       4       0       0       24       TEZ         Garcon       3       0       3       0       0       18       OPF         Jones       3       0       0       18       Lope       18       Lope         C. Thompson       2       1       0       0       18       255         Davis       2       0       0       0       12       200	
Kelley       7       6       1       0       0       42       1         Reed       5       0       5       0       0       30       Hog         D. Jackson       4       0       4       0       0       24       TEX         Garcon       3       0       3       0       0       18       OPF         Jones       3       2       1       0       0       18       250         Cousins       2       2       0       0       12       550         Davis       2       0       2       0       12       200	
Reed       5       0       5       0       0       30       Hop         0. Jackson       4       0       4       0       0       24       TEX         Garcon       3       0       3       0       0       18       OPF         Jones       3       3       0       0       18       Hop         C. Thompson       3       2       1       0       18       250         Cousins       2       2       0       0       12       550         Davis       2       0       2       0       12       200	PPONENTS 22 469 21.3 86t
D. Jackson       4       0       4       0       0       24       TEZ         Garcon       3       0       3       0       0       18       OPF         Jones       3       3       0       0       18       Hop         C. Thompson       3       2       1       0       0       18       250         Cousins       2       2       0       0       12       250         Davis       2       0       2       0       12       200	FIELD GOALS 1-19 20-29 30-39 40-49 50
Sarcon3030018OPEJones330018HopC. Thompson3210018250Cousins220012550Davis2020012200	
Jones       3       3       0       0       18       Hop         C. Thompson       3       2       1       0       0       18       250         Cousins       2       2       0       0       12       550         Davis       2       0       2       0       0       12       200	
C. Thompson       3       2       1       0       18       25         Cousins       2       2       0       0       12       55         Davis       2       0       2       0       12       200	PPONENTS         0/0         7/7         7/9         7/8         1/
Cousins         2         2         0         0         12         55N           Davis         2         0         2         0         0         12         200	pkins: (31G,40G,34G) (36G,29G,22G) (49G,33G,45
Davis <u>2 0 2 0 0 12</u> 200	G,37G) (49G) (56N,27G) (32G,50G) (45N,38G) (20G,
	N, 40G, 34N) (30G, 37G, 50G, 28G) (37G) (43N, 24G, 55N
TEAM 37 13 23 1^30/33 31/38 0 345 OPH	)G) (47G,20G,53G) (38N) (43G,26G,34G)
	PP: (46G)(22G,31G)(29G,30G)(51G,45G)(31G)(38G
SACKS: Kerrigan 11, Murphy 8, Baker 4.5,	3G) (49N,43G,27G) (51N) () (36G,36N) (46G) (28G,53N 5G,36G,41G) (35G,23G,23G,38N,41G)
	5G,36G,41G) (35G,23G,23G,38N,41G)
	5G,36G,41G)(35G,23G,23G,38N,41G) J. Crowder 85-yd Punt Ret at BAL (10/9)
	<ul> <li>5G, 36G, 41G) (35G, 23G, 23G, 38N, 41G)</li> <li>J. Crowder 85-yd Punt Ret at BAL (10/9)</li> <li>W. Smallwood 86-yd KO Ret vs. PHI (10/16)</li> </ul>
	<ul> <li>15G, 36G, 41G) (35G, 23G, 23G, 38N, 41G)</li> <li>TJ. Crowder 85-yd Punt Ret at BAL (10/9)</li> <li>W. Smallwood 86-yd KO Ret vs. PHI (10/16)</li> <li>M. Jenkins 64-yd INT Ret vs. PHI (10/16)</li> </ul>
FUM/LOST: Cousins 9/3, Jones 3/2,	<ul> <li>5G, 36G, 41G) (35G, 23G, 23G, 38N, 41G)</li> <li>J. Crowder 85-yd Punt Ret at BAL (10/9)</li> <li>W. Smallwood 86-yd KO Ret vs. PHI (10/16)</li> </ul>
Crowder 2/1, Dunbar 1/1, Harris 1/0,	<ul> <li>15G, 36G, 41G) (35G, 23G, 23G, 38N, 41G)</li> <li>TJ. Crowder 85-yd Punt Ret at BAL (10/9)</li> <li>W. Smallwood 86-yd KO Ret vs. PHI (10/16)</li> <li>M. Jenkins 64-yd INT Ret vs. PHI (10/16)</li> </ul>
C. Thompson 1/1	<ul> <li>15G, 36G, 41G) (35G, 23G, 23G, 38N, 41G)</li> <li>TJ. Crowder 85-yd Punt Ret at BAL (10/9)</li> <li>W. Smallwood 86-yd KO Ret vs. PHI (10/16)</li> <li>M. Jenkins 64-yd INT Ret vs. PHI (10/16)</li> </ul>
	<ul> <li>15G, 36G, 41G) (35G, 23G, 23G, 38N, 41G)</li> <li>TJ. Crowder 85-yd Punt Ret at BAL (10/9)</li> <li>W. Smallwood 86-yd KO Ret vs. PHI (10/16)</li> <li>M. Jenkins 64-yd INT Ret vs. PHI (10/16)</li> <li>L. McKelvin 29-yd INT Ret. At PHI (12/11)</li> </ul>
Cousins 542 366 4360 67.5 8	<ul> <li>15G, 36G, 41G) (35G, 23G, 23G, 38N, 41G)</li> <li>TJ. Crowder 85-yd Punt Ret at BAL (10/9)</li> <li>W. Smallwood 86-yd KO Ret vs. PHI (10/16)</li> <li>M. Jenkins 64-yd INT Ret vs. PHI (10/16)</li> <li>L. McKelvin 29-yd INT Ret. At PHI (12/11)</li> <li>At TD TD% Int Int% Long Sack/Lost Ration</li> </ul>
Nay 1 1 31 100.0 31	<pre>ISG, 36G, 41G) (35G, 23G, 23G, 38N, 41G) IJ. Crowder 85-yd Punt Ret at BAL (10/9) W. Smallwood 86-yd KO Ret vs. PHI (10/16) M. Jenkins 64-yd INT Ret vs. PHI (10/16) L. McKelvin 29-yd INT Ret. At PHI (12/11) ISAAtt TD TD% Int Int% Long Sack/Lost Ratin 8.04 23 4.2 10 1.8 80t 19/ 149 98.3</pre>

 
 543
 367
 4391
 67.6
 8.09
 23
 4.2
 10
 1.8
 80t
 19/
 149
 98.5

 522
 346
 3880
 66.3
 7.43
 20
 3.8
 8
 1.5
 54
 36/
 239
 94.7
 TEAM OPPONENTS

# 2016 WASHINGTON REDSKINS DEFENSIVE AND SPECIAL TEAMS STATISTICS

REGULAR SEASON DEFENSIVE STATISTICS (TACKLES, QBP/H AND PD ACCORDING TO COACHES' FILM REVIEW)														
Player	(TA Total	CKLES, Solo	QBP/H A Asst.	ND PD A TFL	CCORDIN Sacks	IG TO CO Yds	DACHES' FI QBP/H	LM REV Ints	HEW) Yds	PD	FF	FR	Safety	TDs
Mason Foster	119	80	39	8	0	0	7	0	0	6	1	0	0	0
Will Compton	117	65	52	4	0	0	6	1	5	5	2	2	0	0
Bashaud Breeland	68	53	15	2	1	3	2	1	26	9	2	0	0	0
Donte Whitner	66	50	16	0	0	0	0	0	0	3	1	0	0	0
Josh Norman	61	46	15	2	0	0	4	1	0	13	2	0	0	0
Preston Smith	59	37	22	10	4	41	30	1	22	3	0	0	0	0
Duke Ihenacho	59	38	21	3	0	0	2	0	0	1	0	0	0	0
Trent Murphy	46	29	17	12	8	43.5	41	0	0	1	3	1	0	0
Chris Baker	45	23	22	5	4.5	33.5	23	0	0	1	2	0	0	0
Kendall Fuller	42	35	7	0	0	0	3	0	0	3	0	0	0	0
Will Blackmon	39	23	16	1	0.5	4	3	0	0	2	1	0	0	0
Su'a Cravens	39	24	15	3	1	4	5	1	0	5	0	0	0	0
Ryan Kerrigan	38	31	7	17	11	84	37	0	0	1	2	0	0	0
Ricky Jean Francois	35	14	21	3	1.5	10	9	0	0	0	1	0	0	0
Ziggy Hood	33	15	18	3	1	0	5	0	0	1	0	0	0	0
David Bruton Jr.	27	21	6	1	1	2	2	0	0	2	0	0	0	0
Quinton Dunbar	26	22	4	2	1	0	2	1	0	5	0	1	0	0
DeAngelo Hall	17	12	5	0	0	0	0	0	0	1	0	0	0	0
Cullen Jenkins	17	6	11	2	0	0	7	0	0	0	0	0	0	0
Martrell Spaight	15	10	5	0	0	0	0	1	8	0	0	0	0	0
Greg Toler	11	9	2	0	0	0	0	0	0	1	0	1	0	0
Matt Ioannidis	9	4	5	0	0	0	1	0	0	0	0	0	0	0
Dashaun Phillips	6	4	2	1	0	0	0	0	0	0	0	1	0	0
Kendall Reyes	4	2	2	0	0	0	0	0	0	0	0	0	0	0
Terence Garvin	3	2	1	0	0.5	4	0	0	0	0	0	0	0	0
Kedric Golston	3	1	2	0	0	0	2	0	0	0	0	0	0	0
Deshazor Everett	2	2	0	0	0	0	0	1	0	1	0	0	0	0
Houston Bates	1	1	0	0	0	0	0	0	0	0	0	0	0	0
Anthony Lanier II	0	0	0	0	0	0	4	0	0	0	0	1	0	0
TOTALS	1007	659	348	79	35	229	195	8	61	64	17	7	0	0

Player	Total	Solo	Asst.	FF	FR	PATs Blk	FG Blk	Punts Blk	Inside 20	Safety	TD
Terence Garvin	11	6	5	0	0	0	0	0	0	0	0
Martrell Spaight	10	9	1	0	0	0	0	0	0	0	0
Deshazor Everett	9	6	3	0	0	0	0	0	0	0	0
Houston Bates	7	5	2	0	0	0	0	0	0	0	0
Duke Ihenacho	7	4	3	0	0	0	0	0	0	0	0
Niles Paul	3	2	1	0	0	0	0	0	0	0	0
Quinton Dunbar	3	0	3	0	0	0	0	0	0	0	0
Will Compton	2	2	0	0	0	0	0	0	0	0	0
Bashaud Breeland	2	2	0	0	0	0	0	0	0	0	0
Kendall Fuller	2	1	1	0	0	0	0	0	0	0	0
Su'a Cravens	2	1	1	0	0	0	0	0	0	0	0
Mack Brown	2	1	1	0	0	0	0	0	0	0	0
Greg Toler	1	0	1	0	0	0	0	0	0	0	0
David Bruton Jr.	1	0	1	0	0	0	0	0	0	0	0
Will Blackmon	1	1	0	0	0	0	0	0	0	0	0
Ryan Grant	1	1	0	0	0	0	0	0	0	0	0
Mason Foster	1	1	0	0	0	0	0	0	0	0	0
Nick Sundberg	1	0	1	0	0	0	0	0	0	0	0
Trent Murphy	1	1	0	0	0	0	0	0	0	0	0
Nick Moody	1	1	0	0	0	0	0	0	0	0	0
Jamison Crowder	0	0	0	0	0	0	0	0	0	0	1
Tress Way	0	0	0	0	0	0	0	0	12	0	С

DECLUAD CEACON ODECIAL TEAMS CTATISTICS

#### **RECORD WHEN...**

	W-L
Redskins win time of possession	3-2-1
Redskins lose time of possession	4-4
Time of possession is even	0-0
Redskins win turnover battle	4-0-1
Redskins lose turnover battle	2-4
Turnover battle is even	1-2
Redskins wear Burgundy pants	3-3-1
Redskins wear Gold pants	3-3
Redskins wear White pants	0-0
Redskins wear Throwback pants	1-0
Redskins wear Burgundy jerseys	3-3
Redskins wear White jerseys	3-3-1
Redskins wear Throwback jerseys	1-0
Redskins score 17 points or less	1-3
Opponent scores 17 points or less	1-0
Redskins score 18 points or more	6-3-1
Opponent scores 18 points or more	6-6-1

	W-L
Redskins score first	4-1-1
Opponent scores first	3-5
Redskins score on first possession	3-0-1
Redskins lead after 1st quarter	4-1
Redskins trail after 1st quarter	3-4
Score tied after 1st quarter	0-1-1
Redskins lead at halftime	2-0-1
Redskins trail at halftime	4-5
Score tied at halftime	1-1
Redskins lead after 3rd quarter	4-2
Redskins trail after 3rd quarter	2-4-1
Score tied after 3rd quarter	1-0
Redskins score under two-minute warning	2-2-1
Opponent scores under two-minute warning	0-4
Game goes to overtime	0-0-1
vs. NFC East	3-2
vs. NFC East at home	1-1
vs. NFC East on road	2-1
vs. NFC West	0-1
vs. NFC North	2-1
vs. NFC South	0-1
vs. NFC	5-5
vs. AFC East	0-0
vs. AFC West	0-0
vs. AFC North	2-1-1
vs. AFC South	0-0
vs. AFC	2-1-1

	<u>W-L</u>
Redskins Overall	7-6-1
Redskins at FedExField	4-3
Redskins on the road	3-3-1
Redskins on Sunday Night	1-0
Redskins on Monday Night	0-2
Redskins on Thursday Night	0-1
Redskins on grass	6-4-1
Redskins on artificial turf	1-2
Redskins in a dome	0-1
Redskins in September	1-2
Redskins in October	3-1-1
Redskins in November	2-1
Redskins in December	1-2
Redskins in January	0-0
Redskins win coin toss	5-4
Redskins lose coin toss	2-2-1
Redskins total 0-199 net yards	0-0
Redskins total 200-299 net yards	0-0
Redskins total 300-399 net yards	4-3
Redskins total 400+ net yards	3-3-1
Redskins total 0-99 rushing yards	2-5
Redskins total 100-149 rushing yards	3-1-1
Redskins total 150+ rushing yards	2-0
Redskins have (a) 100-yard rusher(s)	3-0
Redskins total 0-149 passing yards	0-0
Redskins total 150-199 passing yards	1-0
Redskins total 200-299 passing yards	4-2
Redskins total 300+ passing yards	2-4-1
Redskins have a 300-yard passer	1-5-1

							F	ARTICIF	ATION								
Player	PIT	DAL	@NYG	CLE	@BAL	PHI	@DET	@CIN	MIN	GB	@DAL	@ARI	@PHI	CAR	@CHI	NYG	GP-GS-DNP-INA
Baker, Chris	DE	DE	DE	DE	DE	DE	DE	DE	DE	DE	DE	DE	DE	DE			14-14-0-0
Bates, Houston	SUB	SUB	SUB	SUB	SUB	SUB	SUB	SUB	SUB	SUB	SUB	SUB	SUB	SUB			14-0-0-0
Blackmon, Will	SUB	SUB	SUB	FS	FS	FS	FS	FS	SUB	SUB	SUB	SUB	INA	SUB			13-5-0-1
Bowen, Kevin	IR	IR	IR	IR	IR	IR	IR	IR	IR	IR	IR	IR	IR	IR			0-0-0-0
Breeland, Bashaud	CB PS	CB PS	CB PS	INA PS	INA PS	CB PS	CB PS	CB SUB			12-12-0-2 7-0-0-0						
Brown, Mack Bruton Jr., David	SS	SS	SS	SS	IR	IR	IR	IR	IR	IR	IR	NWT	NWT	NWT			4-4-0-0
Carrier, Derek	PUP	PUP	PUP	PUP	PUP	PUP	PUP	PUP	SUB	SUB	SUB	SUB	SUB	SUB			6-0-0-0
Carrington, Lloyd	NWT	NWT	NWT	PS	NWT	NWT	NWT	NWT	NWT	NWT	NWT	NWT	NWT	NWT			0-0-0-0
Clausell, Blaine	NWT	NWT	NWT	NWT	NWT	NWT	NWT	NWT	INA	INA	INA	NWT	NWT	NWT			0-0-0-3
Coley, Trevon	NWT	NWT	NWT	NWT	NWT	NWT	NWT	NWT	NWT	NWT	NWT	PS	PS	NWT			0-0-0-0
Compton, Will	MIKE	MIKE	MIKE	MIKE	MIKE	MIKE	MIKE	MIKE	MIKE	MIKE	MIKE	MIKE	MIKE	INA			13-13-0-1
Cousins, Kirk	QB	QB	QB	QB	QB	QB	QB	QB	QB	QB	QB	QB	QB	QB			14-14-0-0
Cravens, Su'a	SUB	SUB	SUB	S	INA	INA	SUB	SUB	SUB	MO	S	SUB	SUB	INA			11-3-0-3
Crowder, Jamison	WR (3)	SUB	WR (3)	WR (3)	SUB	SUB	WR (3)	SUB	SUB	SUB	SUB	WR (3)	WR (3)	WR (3)			14-7-0-0
Daniel, Robertson	NWT	NWT	NWT	NWT	PS	NWT			0-0-0-0								
Daniels, Steven	IR	IR	IR	IR	IR	IR	IR	IR	IR	IR	IR	IR	IR	IR			0-0-0-0
Davis, Vernon	SUB	TE (2)	TE	SUB	TE (2)	TE	TE	TE (2)	TE (2)	TE (2)	WR (3)	TE	TE	TE			14-12-0-0
Diggs, Reggie	IR	IR	IR	IR	IR	IR	IR	IR	IR	IR	IR	IR	IR	IR			0-0-0-0
Doctson, Josh	SUB	SUB	INA	INA	INA	INA	IR			2-0-0-4							
Dunbar, Quinton	SUB	SUB	SUB	CB	CB	SUB			14-2-0-0								
Evans, Josh	NWT SUB	NWT	NWT	NWT SUB	SUB	SUB	INA SUB	NWT			2-0-0-1						
Everett, Deshazor	NWT	SUB NWT	SUB PS		SUB PS	SUB NWT	NWT	SUB NWT			0-0-0-0						
Fanaika, Jason Fields, Carlos	NWT	NWT	NWT	PS NWT	NWT	NWT	PS	PS	PS	NWT	NWT	NWT	NWT	NWT			0-0-0-0
Foster, Mason	MO	MO	MO	SUB	MO	MO	MO	MO	MO	SUB	SUB	MO	MO	MO			14-11-0-0
Francis, A.J.	NWT	NWT	NWT	NWT	NWT	PS	PS	PS	PS	PS	PS	INA	NWT	PS			0-0-0-1
Fuller, Kendall	INA	INA	INA	CB (3)	SUB	CB (3)	CB (3)	SUB	SUB	CB (3)	CB (3)	CB (3)	SUB	SUB			11-6-0-3
Galette, Junior	IR	IR	IR	IR	IR	IR	IR	IR	IR	IR	IR	IR	IR	IR			0-0-0-0
Garçon Pierre	WR	WR	WR	WR	WR	WR	WR	WR	WR	WR	WR	WR	WR	WR			14-14-0-0
Garvin, Terence	SUB	SUB	SUB	SUB	SUB	SUB	SUB	SUB	SUB	SUB	SUB	SUB	SUB	SUB			14-0-0-0
Golston, Kedric	NT	NT	IR	IR	IR	IR	IR	IR	IR	IR	IR	IR	IR	IR			2-2-0-0
Grant, Ryan	SUB	SUB	SUB	SUB	SUB	SUB	SUB	SUB	WR	SUB	SUB	SUB	SUB	SUB			14-1-0-0
Hall, DeAngelo	FS	FS	FS	IR	IR	IR	IR	IR	IR	IR	IR	IR	IR	IR			3-3-0-0
Harris, Maurice	PS	PS	PS	PS	PS	PS	SUB			8-0-0-0							
Hazel, Matt	NWT	NWT	NWT	NWT	NWT	NWT	NWT	PS			0-0-0-0						
Herrera, Amarlo	NWT	NWT	PS	NWT	NWT	NWT	NWT	NWT	NWT	NWT	NWT	NWT	NWT	NWT			0-0-0-0
Hightower, Lee	NWT	NWT	NWT	NWT	NWT	NWT	NWT	NWT	NWT	PS	PS	PS	PS	NWT			0-0-0-0
Hill, Jordan	NWT	NWT	NWT	NWT	NWT	NWT	NWT	NWT	INA	NWT	NWT	NWT	NWT	NWT			0-0-0-1
Hood, Ziggy	SUB	SUB	DE	DE	NT	NT	NT	NT	NT	NT	NT	NT	NT	NT			14-12-0-0
Hopkins, Dustin	SUB	SUB	SUB SUB	SUB SUB	SUB	SUB	SUB SUB	SUB			14-0-0-0						
Ihenacho, Duke Ioannidis, Matt	INA PS	SUB PS	SUB	SUB	SS SUB	SS SUB	SUB	SUB INA	FS INA	FS INA	FS INA	FS SUB	FS SUB	FS SUB			13-8-0-1 8-0-0-4
Jackson, DeSean	WR	WR	WR	WR	WR	WR	WR	WR	INA	WR	WR	WR	WR	WR			13-13-0-1
Jean Francois, Ricky	SUB	SUB	SUB	SUB	DE	SUB	SUB	DE	DE	SUB	SUB	SUB	DE	DE			14-5-0-0
Jenkins, Cullen	NWT	SUB	SUB	SUB	SUB	SUB	SUB	SUB	SUB	SUB	SUB	SUB	SUB	SUB			13-0-0-0
Jones, Matt	RB	RB	RB	RB	RB	RB	RB	INA			7-7-0-7						
Kasitati, Nila	PS	NWT	NWT	NWT	NWT	NWT	NWT	NWT	NWT	NWT	NWT	NWT	NWT	NWT			0-0-0-0
Kelley, Robert	DNP	SUB	SUB	SUB	SUB	SUB	SUB	RB			13-7-1-0						
Kerrigan, Ryan	WLB	WLB	WLB	WLB	WLB	WLB	WLB	WLB	WLB	WLB	WLB	WLB	WLB	WLB			14-14-0-0
Kouandjio, Arie	INA	INA	INA	LG	DNP	DNP	SUB	INA	INA	INA	INA	SUB	LG	DNP			4-2-3-7
Lanier II, Anthony	INA	INA	INA	INA	INA	INA	INA	SUB	SUB	SUB	SUB	INA	INA	IR			4-0-0-9
Lauvao, Shawn	LG	LG	LG	INA	LG	LG	LG	LG	LG	LG	LG	LG	INA	LG			12-12-0-2
Lichtensteiger, Kory	С	С	С	IR	IR	IR	IR	IR	IR	IR	IR	IR	SUB	INA			4-3-0-1
Long, Spencer	SUB	SUB	SUB	С	С	С	С	С	С	C	С	С	INA	С			13-10-0-1
Lovato, Rick	NWT	NWT	NWT	NWT	NWT	NWT	NWT	NWT	NWT	SUB	SUB	NWT	NWT	NWT			2-0-0-0
Marshall, Keith	IR	IR	IR	IR	IR	IR	IR	IR	IR	IR	IR	IR	IR	IR			0-0-0-0
Mbu, Joey	NWT	NWT	NWT	NWT	NWT	PS			0-0-0-0								
McCoy, Colt	DNP	DNP	DNP	DNP	DNP	DNP	DNP	DNP	DNP	DNP	DNP	DNP	DNP	DNP			0-0-14-0
Moody, Nick Moses, Morgan	NWT RT	NWT RT	NWT RT	NWT RT	NWT RT	NWT RT	NWT RT	NWT RT	NWT RT	NWT RT	NWT RT	NWT RT	NWT RT	SUB RT			1-0-0-0 14-14-0-0
Moses, Morgan Murphy, Trent	SUB	SUB	SUB	SUB	SUB	SUB	SUB	SUB	SUB	SUB	SUB	SUB	SUB	SUB			14-14-0-0 14-0-0-0
Nix III, Louis	PS	PS	NWT	NWT	NWT	NWT	NWT	NWT	NWT	NWT	NWT	NWT	NWT	NWT			0-0-0-0
Norman, Josh	CB	CB	CB	CB	CB	CB	CB	CB	CB	CB	CB	CB	CB	CB			14-14-0-0
Nsekhe, Ty	SUB	SUB	SUB	SUB	SUB	SUB	SUB	SUB	LT	LT	LT	LT	SUB	SUB			14-4-0-0
Painter, Vinston	PS	PS	PS	INA	INA	INA	INA	INA	SUB	SUB	SUB	SUB	SUB	INA			5-0-0-6
Patrick, Ronald	NWT	NWT	PS	PS	PS	PS	PS	PS	PS	PS	PS	PS	PS	PS			0-0-0-0
Paul, Niles	SUB	SUB	SUB	SUB	SUB	TE (2)	SUB	SUB	IR	IR	IR	IR	IR	IR			8-1-0-0
Phillips, Dashaun	<b>CB</b> (3)	CB (3)	SUB	INA	SUB	INA	INA	INA	NWT	PS	PS	INA	PS	PS			4-2-0-5
Randolph, Shak	NWT	NWT	NWT	NWT	NWT	NWT	NWT	NWT	NWT	NWT	NWT	NWT	NWT	PS			0-0-0-0
Redd Jr., Silas	SUSP	SUSP	SUSP	SUSP	SUSP	SUSP	SUSP	SUSP	SUSP	SUSP	SUSP	SUSP	SUSP	SUSP			0-0-0-0
Reed, Jordan	TE	TE	SUB	TE	TE	INA	INA	TE	TE	TE	TE	INA	SUB	SUB			11-8-0-3
Reiter, Austin	INA	PS	NWT	NWT	NWT	NWT	NWT	NWT	NWT	NWT	NWT	NWT	NWT	NWT			0-0-0-1
Reyes, Kendall	SUB	INA	INA	SUB	NWT	NWT	NWT	NWT	NWT	NWT	NWT	NWT	NWT	NWT			2-0-0-2
Richardson, Bobby	NWT	NWT	PS	PS	PS	PS	NWT			0-0-0-0							
Ross, Rashad	INA	INA	SUB	SUB	SUB	SUB	INA	INA	SUB	INA	INA	INA	INA	INA			5-0-0-9
Saxton, Wes Scherff, Brandon	PS RG	PS RG	PS RG	PS RG	PS RG	PS RG	PS RG	PS RG	PS RG	PS RG	PS RG	PS RG	PS RG	PS RG			0-0-0-0 14-14-0-0
Scherff, Brandon Smith, Preston	RG SLB	RG SLB	RG SLB	RG SLB	SLB	RG SLB	RG SLB	RG SLB	SLB	RG SLB	RG SLB	RG SLB	RG SLB	RG SLB			14-14-0-0 14-14-0-0
Smith, Tye	SLB NWT	SLB NWT	NWT	PS	PS	PS	PS	PS	PS	PS	PS	PS	PS	PS			0-0-0-0
Spaight, Martrell	SUB	INWI	INWI	SUB	SUB	SUB	SUB	SUB	SUB	SUB	SUB	SUB	SUB	MIKE			12-1-0-2
Sudfeld, Nate	INA	INA	INA	INA	INA	INA	INA	INA	INA	INA	INA	INA	INA	INA			0-0-0-14
Sullivan, John	NWT	NWT	NWT	SUB	SUB	SUB	SUB	SUB	SUB	SUB	SUB	SUB	C	SUB			11-1-0-0
Sundberg, Nick	SUB	SUB	SUB	SUB	SUB	SUB	SUB	SUB	SUB	INA	INA	SUB	SUB	SUB			12-0-0-2
Thompson, Chris	SUB	SUB	SUB	SUB	SUB	SUB	SUB	SUB	SUB	SUB	SUB	SUB	SUB	SUB			14-0-0-0
Thompson, Kendal	PS	PS	PS	PS	PS	PS	PS	PS	PS	PS	PS	PS	PS	PS			0-0-0-0
Toler, Greg	SUB	SUB	CB (3)	SUB	SUB	SUB	SUB	SUB	SUB	SUB	SUB	SUB	SUB	SUB			14-1-0-0
Trail, Lynden	PS	PS	NWT	NWT	NWT	NWT	NWT	NWT	NWT	NWT	NWT	NWT	NWT	NWT			0-0-0-0
Way, Tress	SUB	SUB	SUB	SUB	SUB	SUB	SUB	SUB	SUB	SUB	SUB	SUB	SUB	SUB			14-0-0-0
Whitner Sr., Donte	NWT	NWT	NWT	NWT	SUB	SUB	SS			10-8-0-0							
	PS	PS	PS	PS	PS	PS	PS	PS	PS	PS	PS	PS	PS	PS			0-0-0-0
Williams, Isaiah Williams, Trent	LT	LT	LT	LT	LT	LT	LT	LT	SUSP	SUSP	SUSP	SUSP	LT	LT			10-10-0-0

Key: POS - starter | SUB - played | DNP - did not play | INA - inactive | IR - reserve/injured | PS - practice squad | NWT - not with team | SUSP - suspended | PUP - reserve/physically unable to perform

					STARTING LINEUPS	INEUPS					
					OFFENSE	SE					
	WR	LT	$\mathbf{\Gamma}\mathbf{G}$	С	RG	RT	TE	WR	QB	RB	FB/OTHER
9/12 PIT	D. Jackson	T. Williams	S. Lauvao	K. Lichtensteiger	B. Scherff	M. Moses	J. Reed	P. Garçon	K. Cousins	M. Jones	J. Crowder (WR)
9/18 DAL	D. Jackson	T. Williams	S. Lauvao	K. Lichtensteiger	B. Scherff	M. Moses	J. Reed	P. Garçon	K. Cousins	M. Jones	V. Davis (TE)
9/25 @NYG	D. Jackson	T. Williams	S. Lauvao	K. Lichtensteiger	B. Scherff	M. Moses	V. Davis	P. Garçon	K. Cousins	M. Jones	J. Crowder (WR)
10/2 CLE	D. Jackson	T. Williams	A. Kouandjio	S. Long	B. Scherff	M. Moses	J. Reed	P. Garçon	K. Cousins	M. Jones	J. Crowder (WR)
10/9 @BAL	D. Jackson	T. Williams	S. Lauvao	S. Long	B. Scherff	M. Moses	J. Reed	P. Garçon	K. Cousins	M. Jones	V. Davis (TE)
10/16 PHI	D. Jackson	T. Williams	S. Lauvao	S. Long	B. Scherff	M. Moses	V. Davis	P. Garçon	K. Cousins	M. Jones	N. Paul (TE)
10/23 @DET	D. Jackson	T. Williams	S. Lauvao	S. Long	B. Scherff	M. Moses	V. Davis	P. Garçon	K. Cousins	M. Jones	J. Crowder (WR)
10/30 @CIN	D. Jackson	T. Williams	S. Lauvao	S. Long	B. Scherff	M. Moses	J. Reed	P. Garçon	K. Cousins	R. Kelley	V. Davis (TE)
11/13 MIN	R. Grant	T. Nsekhe	S. Lauvao	S. Long	B. Scherff	M. Moses	J. Reed	P. Garçon	K. Cousins	R. Kelley	V. Davis (TE)
11/20 GB	D. Jackson	T. Nsekhe	S. Lauvao	S. Long	B. Scherff	M. Moses	J. Reed	P. Garçon	K. Cousins	R. Kelley	V. Davis (TE)
11/24 @DAL	D. Jackson	T. Nsekhe	S. Lauvao	S. Long	B. Scherff	M. Moses	J. Reed	P. Garçon	K. Cousins	R. Kelley	V. Davis (WR)
12/4 @ARI	D. Jackson	T. Nsekhe	S. Lauvao	S. Long	B. Scherff	M. Moses	V. Davis	P. Garçon	K. Cousins	R. Kelley	J. Crowder (WR)
12/11 @PHI	D. Jackson	T. Williams	A. Kouandjio	J. Sullivan	B. Scherff	M. Moses	V. Davis	P. Garçon	K. Cousins	R. Kelley	J. Crowder (WR)
12/19 CAR	D. Jackson	T. Williams	S. Lauvao	S. Long	B. Scherff	M. Moses	V. Davis	P. Garçon	K. Cousins	R. Kelley	J. Crowder (WR)
12/24 @CHI											
1/1 NYG											

					DEFENSE	SE					
	LDE	IN	RDE	SLB	MLB	OM	WLB	CB	CB	SS	FS
9/12 PIT	D. Phillips (CB)	K. Golston	C. Baker	P. Smith	W. Compton	M. Foster	R. Kerrigan	B. Breeland	J. Norman	D. Bruton	D. Hall
9/18 DAL	D. Phillips (CB)	K. Golston	C. Baker	P. Smith	W. Compton	M. Foster	R. Kerrigan	B. Breeland	J. Norman	D. Bruton	D. Hall
9/25 @NYG	Z. Hood	G. Toler (CB)	C. Baker	P. Smith	W. Compton	M. Foster	R. Kerrigan	B. Breeland	J. Norman	D. Bruton	D. Hall
10/2 CLE	Z. Hood	K. Fuller (CB)	C. Baker	P. Smith	W. Compton	S. Cravens	R. Kerrigan	Q. Dunbar	J. Norman	D. Bruton	W. Blackmon
10/9 @BAL	R. Jean Francois	Z. Hood	C. Baker	P. Smith	W. Compton	M. Foster	R. Kerrigan	Q. Dunbar	J. Norman	D. Ihenacho	W. Blackmon
10/16 PHI	K. Fuller (CB)	Z. Hood	C. Baker	P. Smith	W. Compton	M. Foster	R. Kerrigan	B. Breeland	J. Norman	D. Ihenacho	W. Blackmon
10/23 @DET	K. Fuller (CB)	Z. Hood	C. Baker	P. Smith	W. Compton	M. Foster	R. Kerrigan	B. Breeland	J. Norman	D. Whitner	W. Blackmon
10/30 @CIN	R. Jean Francois	Z. Hood	C. Baker	P. Smith	W. Compton	M. Foster	R. Kerrigan	B. Breeland	J. Norman	D. Whitner	W. Blackmon
11/13 MIN	R. Jean Francois	Z. Hood	C. Baker	P. Smith	W. Compton	M. Foster	R. Kerrigan	B. Breeland	J. Norman	D. Whitner	D. Ihenacho
11/20 GB	K. Fuller (CB)	Z. Hood	C. Baker	P. Smith	W. Compton	S. Cravens	R. Kerrigan	B. Breeland	J. Norman	D. Whitner	D. Ihenacho
11/24 @DAL	K. Fuller (CB)	Z. Hood	C. Baker	P. Smith	W. Compton	S. Cravens	R. Kerrigan	B. Breeland	J. Norman	D. Whitner	D. Ihenacho
12/4 @ARI	K. Fuller (CB)	Z. Hood	C. Baker	P. Smith	W. Compton	M. Foster	R. Kerrigan	B. Breeland	J. Norman	D. Whitner	D. Ihenacho
12/11 @PHI	R. Jean Francois	Z. Hood	C. Baker	P. Smith	W. Compton	M. Foster	R. Kerrigan	B. Breeland	J. Norman	D. Whitner	D. Ihenacho
12/19 CAR	R. Jean Francois	Z. Hood	C. Baker	P. Smith	M. Spaight	M. Foster	R. Kerrigan	B. Breeland	J. Norman	D. Whitner	D. Ihenacho
12/24 @CHI											
1/1 NYG											

0	
ē5	
Ă.	
H.	
S	
Η.	
~	
2	
H	
2	
0	
7	
Z	
Cn -	
Ξ.	
-	
Ξ.	
4	
5	
Ē	
ż.	
9	
z	
É.	
Ξ.	
2	
5	
5	
16	
5	
ă	
- 1	

-

															K	<b>NNINN</b>	REDSKINS	KEDSMINS/OPPONENTS TO LADS REDSKINS	STALS																	
		FIRST DOWNS	SNMO					TO	TOTAL OFFENSE	FENSE					<b>VB TNI</b>	INT BY REDSKINS	INS	PUNTS	e.	PUNT RETURNS	TURNS		K	KO RETURNS	IRNS	P	PEN. F	FUM			Š	SCORING	7.h			_
	Tot.	Rush	Pass	Pen.	Yds. 1	Plays R	Rush .	Att. A	Avg. P.	Pass /	Att. Co	Comp. I	Int. Sk. (Yds.	(ds.) No.	. Yds.	. Long	TD	NoAvg.	No.	Yds.	Avg.	TD 1	No. Y	Yds. A	Avg. T	TD No. (	No. (Yds.) Nc	No. (L) T	TD R	Rush Pa	Pass Re	Ret. PAT	T 2-pt.	. FG	Poss.	-
9/12 PIT	18	3	14	-	384	55	55	12 4	4.6 3	329	43 3	30	2 0 (0)	) 1	26	26	0	1-27.0	1	17	17.0	0	1	29 2	29.0 (	0 9 (	9 (55) 1	1 (0)	1	-	0 0	0 1	0	3	26:42	1
9/18 DAL	24	4	18	5	432	65	82	17 4	4.8 3	350	46 2	28	1 2 (14)	14) 0	0	0	0	2-37.5	2	30	15.0	0	5	42 2	21.0 (	0 8 (	8 (51) 0	0 (0)	2	-	1 0	0 2	0	3	27:09	
9/25 @NYG	20	5	13	6	403	89	90	30	3.0 3	313	36 2	22	0 2 (14)	14) 2	2	6	0	2-45.5	3	58	19.3	0	-	25 2	25.0 (	0 8 (	8 (70) 3	3 (1)	2	0	2	0	•	2	33:26	_
10/2 CLE	24	10	12	6	301	56 1	145	26	5.6 1	156	27 2	21	1 3 (27)	27) 1	-	-	0	3-48.7	0	0		0	-	26 2	26.0 (	9 6	9 (75) 1	1 (0)	4	-	3	0 4	0	-	31:03	
10/9 @BAL	18	4	12	5	310	62	60	20	3.0 2	250	41 2	29	1 1 (10)	10) 0	0	0	0	6-42.2	2	89	44.5	-	-	45 4	45.0 (	0 4 (	4 (46) 2	2 (1)	2	0	-	1	0		29:35	
10/16 PHI	26	10	11	5	493	67 2	230	33	7.0 2	263	34 1	18	1 0 (0)	0 (0	0	0	0	4-52.8	33	13	4.3	0	 	52 1	17.3 (	0 9(	9 (75) 0	(0) 0	33	-	2 0	0 3	0	7	34:13	_
10/23 @DET	26	12	12	2	413	70 1	130	29 4	4.5 2	283	39 3	30	0 2 (18)	18) 0	0	0	0	2-43.0	-	16	16.0	0	0	0	-	0 4 (	4 (20) 4	4 (2)	2	-	1 (	0 2	•	-	34:59	
10/30 @CIN	30	2	24	4	546	88	100	31	3.2 4	446	56 3	38	1 1 (12)	12) 1	5	5	0	3-42.7	2	23	11.5	0	4	70 1	17.5 (	0 15 (	15 (106) 0	(0) 0	33	-	2	0 3	0	6	39:42	_
11/13 MIN	23	9	17	0	388	62	128	28	4.6 2	260	33 2	22	0 1 (2)	2) 1	22	22	0	2-46.0	2	9	3.0	0	2	49 2	24.5 (	0 4 (	4 (35) 1	1(1)	2	0	2	0 2	•	4	29:56	_
11/20 GB	21	9	14	-	515	62 1	151	30	5.0 3	364	30 2	21	0 2 (11)	1 (11	∞	%	0	3-38.0		%	8.0	0	5	40 2	20.0 (	0 6(	6 (40) 0	0 (0)	9		3	0 3	0		29:37	_
11/24 @DAL	25	4	20	-	505	72	56	19	2.9 4	449	53 4	41	0 0 (0)	0 (0	0	0	0	1-39.0	0	0		0	0	0		0 3 (	3 (30) 1	1 (0)	3	0	3	0 2	•	7	33:24	_
12/4 @ARI	19	s	12	6	333	57	87	18 4	4.8 2	246	37 2	21	1 2 (25)	25) 0	0	0	0	2-44.5	2	17	8.5	0	т. т.	56 1	18.7 (	0 7 (	7 (35) 2	2 (1)	2	-	1	0 2	•	ŝ	26:14	
12/11 @PHI	16	5	10	-	334	46 1	107	23 4	4.7 2	227	21 1	14	1 2 (7)	7) 1	0	0	0	3-47.0	2	13	6.5	0	4	85 2	21.3 (	0 5 (	5 (86) 0	0(0)	4	6	2	0 3	•	0	23:22	_
12/19 CAR	18	5	14	6	335	. 19	29	13	2.2 3	306	47 3	32	1 1 (9)	0 (6	0	0	0	6-47.7	ю	14	4.7	0	6	33 1	16.5 (	0 7 (	7 (70) 2	2 (2)	1	1	0	0 0	0	ŝ	25:21	_
12/24 @CHI																																				
DYN 1/1																																				_
TOTALS	308	78	203	27 5	5692	891 1	1450	329 4	4.4 45	4242 5	543 3	367	10 19 (149)	49) 8	64	26	0	40-44.5	24	304	12.7	1	26 5	552 2	21.2 (	0 98 (	98 (794) 17	17 (8) 3	37	13 2	23 1	1 30	0 0	31	29:48	
																	OPPONENTS	SLN																		
		FIRST DOWNS	SNWO	-				TO	TOTAL OFFENSE	FENSE					NT BY	INT BY OPPONENTS	SIN	SLNUA	Å	PUNT RETURNS	TURNS	F	K	KO RETURNS	IRNS	P	PEN. F	FUM			Ś	SCORING	7.h			_
	Tot.	Rush	Pass	Pen.	Yds. 1	Plays R	Rush .	Att. A	Avg. P.	Pass /	Att. Co	Comp. I	Int. Sk. (Yds.	(ds.) No.	. Yds.	. Long	TD	NoAvg.	No.	Yds.	Avg.	TD 1	No. Y	Yds. ⊿	Avg. T	TD No. (	No. (Yds.) Nc	No. (L) T	TD R	Rush Pa	Pass Re	Ret. PAT	T 2-pt.	. FG	Poss.	-
9/12 PIT	23	6	14	0	435	68 1	147	30 4	4.9 2	288	37 2	27	1 1 (12)	12) 2	0	0	0	2-53.5	0	0	0.0	0	1	18 1	18.0 (	0 4 (	4 (81) 2	2 (0)	5	2 3	3 0	0 5	0	1	33:18	
9/18 DAL	24	~	13	ŝ	380	- 1	102	30	3.4 2	278	30 2	22	0 4 (14)	14) 1	0	0	0	3-47.3		7	7.0	0	6	52 2	26.0 (	0 6 (	6 (39) 2	2 (1)	33	33	0	0 3	0	6	32:51	_
9/25 @NYG	28	~	16	4	457	61 1	120	21	5.7 3	337	38 2	25	2 2 (13)	13) 0	0	0	0	3-47.3		14	14.0	0	-	15 1	15.0 (	0 11 (	11 (128) 3	3 (1)	3	5	1	0 3	•	2	26:34	
10/2 CLE	26	~	16	6	380	69 1	163	28	5.8 2	217	40	28	1 1 (6)	5) 1	29	29	0	1-55.0	2	20	10.0	0	1	17 1	17.0 (	0 7 (	7 (101) 3	3 (2)	2	1	1 (	0 2	0	2	28:57	_
10/9 @BAL	18	5	12	-	306	69 1	118	19	6.2 1	188	47 3	30	0 3 (22)	22) 1	12	12	0	8-47.6		0	0.0	0	-	19 1	19.0 (	0 9 (	9 (65) 1	1(1)	1	0	1	0	0	-	30:25	
10/16 PHI	12	5	5	6	239	48	94	21 4	4.5 1	145	22 1	11	0 5 (34)	34) 1	64	64t	-	6-44.3	3	31	10.3	0	2	111 5	55.5	1 13	13 (114) 0	(0) 0	2	0	0	2 2	0	2	25:47	_
10/23 @DET	19	s	"	-	344	51	94	19	497	250	29	18	0 3 (16)	16) 0	C	0	0	3-51.0	c	c		0	0	0		0 4 (	4 (30) 1	1 (0)	5	-	-	5	0	6	25:01	

8         16         2         360         66         15         53         27         66         1         17         170         0         7(00)         370         2         1         1<0	ŀ	7	2	7	-	00	4	3	9	6	8	6			7	I			
3         1         2         3         1	2.24	28:57	30:25	25:47	25:01	35:18	30:04	30:23	26:36	33:46	36:38	34:39			30:12				
5         6         1         2         3         0         1         2         3         0         1	4	7	-	7	7	0	0	1	-	-	ę	4			22				
26         8         10         2         30         00         10         1         17         100         0         110         100         2         100         2         1 <th1< th=""> <th1< th=""> <th1< th=""> <!--</td--><td>&gt;</td><td>0</td><td>0</td><td>0</td><td>0</td><td>0</td><td>0</td><td>0</td><td>0</td><td>0</td><td>0</td><td></td><td></td><td></td><td>_</td><td></td><td></td><td></td><td>1</td></th1<></th1<></th1<>	>	0	0	0	0	0	0	0	0	0	0				_				1
26         8         10         2         30         00         10         1         17         100         0         110         100         2         100         2         1 <th1< th=""> <th1< th=""> <th1< th=""> <!--</td--><td>2</td><td></td><td>-</td><td></td><td></td><td></td><td></td><td></td><td></td><td></td><td></td><td></td><td></td><td></td><td>_</td><td></td><td></td><td>nt Color</td><td>Gold</td></th1<></th1<></th1<>	2		-												_			nt Color	Gold
26         8         16         2         360         66         163         28         27         360         6         163         28         27         100         10         17         170         100         100         27         100         27         100         27         100         27         100         27         100         27         100         27         100         27         100         27         100         27         100         27         100         27         100         27         100         27         100         27         100         27         100         27         100         27         100         27         28         27         200         0         0         23         20         0         23         20         200	>	0	0		0	0	0		0	0	-								
26         8         16         2         360         66         163         28         27         360         6         163         28         27         100         10         17         170         100         100         27         100         27         100         27         100         27         100         27         100         27         100         27         100         27         100         27         100         27         100         27         100         27         100         27         100         27         100         27         100         27         100         27         100         27         100         27         28         27         200         0         0         23         20         0         23         20         200	•		-			-	2		-	ω	-							sey Colo	nronndv
2         8         10         2         360         00         163         28         27         40         23         1 <th< td=""><td></td><td>-</td><td>0</td><td></td><td>-</td><td></td><td>-</td><td></td><td>б</td><td>-</td><td>_</td><td></td><td></td><td></td><td>_</td><td></td><td></td><td></td><td>B</td></th<>		-	0		-		-		б	-	_				_				B
26         8         10         2         360         165         28         27         100         2         370         0         170         0         7 (01)           18         5         12         1         36         69         165         28         27         0         3 (3)         1         12         12         12         1         12         1			1				_		4						_			20+ yarc Jays	T (5)
26         8         16         2         360         60         163         28         53         21         40         23         1           1	Ð	3 (2)	1(1)	0 (0)	1 (0)	2 (1)	0 (0)	3 (1)	0 (0)	1 (0)	3 (1)	1 (0)			22 (8)			More	d
26         8         16         2         360         60         163         28         53         21         40         23         1           1	(071)	(101)	) (65)	\$ (114)	1 (30)	7 (85)	1 (35)	5 (59)	\$ (25)	5 (51)	5 (54)	5 (62)			1 (929)			ıg Field	
26         8         16         2         360         60         163         28         53         21         40         23         1           1				1 13	-		-				-				1 9			. Startin osition	PIT 77
26         8         16         2         360         60         163         28         53         21         40         23         1           1				5.5							_				1.3			PP AVG P	
26         8         16         2         36         60         153         25         27         40         28         1         1         10         1         29         29         0         1-55.0         12         10         0         100           12         12         1         306         69         118         19         6.2         188         47         30         0         3.22)         1         12         12         0         847.6         1         0         00         1         30         0         3.22)         1         12         2         2         0         0         1         10         0         0         1         10         0         0         1         10         0         0         1         10         0         0         1         10         0         0         1         10         0         0         1         10         10         1         1         0         1         1         3         3         1         1         3         3         1         1         3         3         1         1         1         1         1         1         1 <td></td> <td></td> <td></td> <td></td> <td>0</td> <td></td> <td>-</td> <td></td> <td></td> <td>0</td> <td>-</td> <td></td> <td></td> <td></td> <td>-</td> <td></td> <td></td> <td></td> <td></td>					0		-			0	-				-				
26         8         16         2         36         60         153         25         27         40         28         1         1         10         1         29         29         0         1-55.0         12         10         0         100           12         12         1         306         69         118         19         6.2         188         47         30         0         3.22)         1         12         12         0         847.6         1         0         00         1         30         0         3.22)         1         12         2         2         0         0         1         10         0         0         1         10         0         0         1         10         0         0         1         10         0         0         1         10         0         0         1         10         0         0         1         10         10         1         1         0         1         1         3         3         1         1         3         3         1         1         3         3         1         1         1         1         1         1         1 <td></td> <td>1</td> <td>1</td> <td></td> <td>0</td> <td>_</td> <td>-</td> <td></td> <td>1</td> <td>0</td> <td></td> <td></td> <td></td> <td></td> <td></td> <td></td> <td></td> <td>G. Start Position</td> <td>05.20</td>		1	1		0	_	-		1	0								G. Start Position	05.20
26         8         16         2         36         60         153         25         27         40         28         1         1         10         1         29         29         0         1-55.0         12         10         0         100           12         12         1         306         69         118         19         6.2         188         47         30         0         3.22)         1         12         12         0         847.6         1         0         00         1         30         0         3.22)         1         12         2         2         0         0         1         10         0         0         1         10         0         0         1         10         0         0         1         10         0         0         1         10         0         0         1         10         0         0         1         10         10         1         1         0         1         1         3         3         1         1         3         3         1         1         3         3         1         1         1         1         1         1         1 <td>&gt;</td> <td>0</td> <td>0</td> <td></td> <td>-</td> <td>0</td> <td>_</td> <td></td> <td>0</td> <td></td> <td>_</td> <td></td> <td></td> <td></td> <td>-</td> <td></td> <td></td> <td>VAS AV Field )</td> <td>M</td>	>	0	0		-	0	_		0		_				-			VAS AV Field )	M
26         8         10         2         380         60         113         25         53         217         40         25         1         1         1         1         2         2         250         7         7         7         10         3         22         11         12         12         0         847.6         1         0         847.6         1         0         847.6         1         0         847.6         1         0         847.6         1         0         847.6         1         0         847.6         1         0         847.6         1         0         847.6         1         0         847.6         1         0         847.6         1         0         1         1         2         2         2         2         2         2         2         2         2         2         3<							_				_				_				╞
26         8         16         2         330         60         163         28         53         1         1         0         5         1         1         0         1         2         2         0         155.0         2         330         60         163         28         5         1         1         0         5         1					0				0		-						TATS	WAS Turnove Margin	-
26     8     16     2     340     69     163     28     5.8     5.1     40     28     1     1     10     1       12     5     5     2     239     48     94     218     47     30     0     3     3     20     1       12     5     5     2     239     48     94     21     45     11     0     5     544     1       12     5     5     2     239     48     19     42     263     42     27     11     0     5     544     1       22     44     16     2     31     14     31     1     3     3     16       19     2     16     1     366     47     31     44     3     1     3     3     1       21     16     1     368     76     95     26     37     28     46     37     1     3     1     1       23     16     1     369     33     35     163     33     37     28     46     37     1     1     1     3     1     1       24     5     18     33 <td></td> <td></td> <td>1</td> <td></td> <td>0</td> <td>ю</td> <td>1</td> <td></td> <td>0</td> <td>-</td> <td>1</td> <td></td> <td></td> <td></td> <td></td> <td></td> <td>AMBSI</td> <td></td> <td></td>			1		0	ю	1		0	-	1						AMBSI		
26     8     16     2     340     69     163     28     5.8     5.1     40     28     1     1     10     1       12     5     5     2     239     48     94     218     47     30     0     3     3     20     1       12     5     5     2     239     48     94     21     45     11     0     5     544     1       12     5     5     2     239     48     19     42     263     42     27     11     0     5     544     1       22     44     16     2     31     14     31     1     3     3     16       19     2     16     1     366     47     31     44     3     1     3     23     1       21     16     1     368     76     95     26     37     28     46     37     1     3     1       24     7     16     1     383     76     95     26     37     28     46     30     1       230     94     17     16     1     383     45     28     46 <td< td=""><td>C 11-C</td><td>1-55.0</td><td>8-47.6</td><td>6-44.3</td><td>3-51.0</td><td>5-52.2</td><td>5-43.4</td><td>3-46.0</td><td>2-44.0</td><td>3-39.7</td><td>2-53.0</td><td>6-34.7</td><td></td><td></td><td>_</td><td></td><td>AME-BY-G.</td><td>OP Advant</td><td>PIT_33-18</td></td<>	C 11-C	1-55.0	8-47.6	6-44.3	3-51.0	5-52.2	5-43.4	3-46.0	2-44.0	3-39.7	2-53.0	6-34.7			_		AME-BY-G.	OP Advant	PIT_33-18
26     8     16     2     340     69     163     28     5.8     5.1     40     28     1     1     10     1       12     5     5     2     239     48     94     218     47     30     0     3     3     20     1       12     5     5     2     239     48     94     21     45     11     0     5     544     1       12     5     5     2     239     48     19     42     263     42     27     11     0     5     544     1       22     44     16     2     31     14     31     1     3     3     16       19     2     16     1     366     47     31     44     3     1     3     23     1       21     16     1     368     76     95     26     37     28     46     37     1     3     1       24     7     16     1     383     76     95     26     37     28     46     30     1       230     94     17     16     1     383     45     28     46 <td< td=""><td>&gt;</td><td>0</td><td>0</td><td>1</td><td>0</td><td>0</td><td>-</td><td>0</td><td>0</td><td>0</td><td>-</td><td></td><td></td><td></td><td>-</td><td></td><td>OUS G</td><td>er Q3 1</td><td>0</td></td<>	>	0	0	1	0	0	-	0	0	0	-				-		OUS G	er Q3 1	0
26     8     16     2     340     69     163     28     5.8     5.1     40     28     1     1     10     1       12     5     5     2     239     48     94     218     47     30     0     3     3     20     1       12     5     5     2     239     48     94     21     45     11     0     5     544     1       12     5     5     2     239     48     19     42     263     42     27     11     0     5     544     1       22     44     16     2     31     14     31     1     3     3     16       19     2     16     1     366     47     31     44     3     1     3     23     1       21     16     1     368     76     95     26     37     28     46     37     1     3     1       24     7     16     1     383     76     95     26     37     28     46     30     1       230     94     17     16     1     383     45     28     46 <td< td=""><td>&gt;</td><td>29</td><td>12</td><td>64t</td><td>0</td><td>0</td><td>0</td><td>0</td><td>0</td><td>2</td><td>29t</td><td>37</td><td></td><td></td><td>64</td><td></td><td>BULLANH</td><td>score afte</td><td>DIT 24</td></td<>	>	29	12	64t	0	0	0	0	0	2	29t	37			64		BULLANH	score afte	DIT 24
26         8         16         2         380         69         163         28         53.8         217         40         28.1         1         1         60         3         3         3         1         1         60         3         3         3         1         1         60         3         2         1         1         1         1         3         1         1         1         3         3         1         1         1         1         1         1         1         1         1         3         1         1         3         3         1         1         3         3         1         1         3         3         1         1         3         3         1         3         3         1         1         3         3         3         1         3	>	29	12	64	0	0	0	0	0	2	29	37			173		MISC		4-6
26     8     16     2     380     60     153     28     58     217     40     28     1       12     5     12     1     306     60     118     19     6.2     188     47     30     0       12     5     13     1     316     60     118     19     6.2     188     47     30     0       35     10     17     8     415     81     120     36     42     28     11     0       35     10     17     8     415     81     120     36     42     23     11     0       22     44     16     2     331     64     47     21     22     284     40     31     1       19     2     16     1     365     84     19     44     37     1     1       24     5     18     1     363     76     37     288     46     30     0       24     5     14     33     45     20     37     21     0       24     5     14     33     45     20     37     10       24     19     148	>	1	1	1	0	1	0	0	0	-1	-	-			10			Half Sco	ЪШ
26     8     16     2     380     60     153     28     58     217     40     28     1       12     5     12     1     306     60     118     19     6.2     188     47     30     0       12     5     13     1     316     60     118     19     6.2     188     47     30     0       35     10     17     8     415     81     120     36     42     28     11     0       35     10     17     8     415     81     120     36     42     23     11     0       22     44     16     2     331     64     47     21     22     284     40     31     1       19     2     16     1     365     84     19     44     37     1     1       24     5     18     1     363     76     37     288     46     30     0       24     5     14     33     45     20     37     21     0       24     5     14     33     45     20     37     10       24     19     148	(i) 4	1 (6)	3 (22)	5 (34)	3 (16)	3 (21)	3 (23)	2 (20)	1 (5)	2 (19)	4 (26)	2 (10)			16 (241)			ter Q1	6-0
20         8         10         2         330         69         153         23         53         23         47         40         28           18         5         12         1         306         69         118         19         6.2         188         47         30           12         5         5         2         239         48         94         21         45         147         20         28           12         5         5         2         239         48         51         47         20         28         11           22         4         10         17         8         445         81         12         263         42         27         18           19         2         15         11         135         55         163         37         281         40         31           24         5         18         1         369         76         37         281         46         37         281         46         37         281         46         37         281         46         37         281         46         37         281         46         37<		1			-	1	1	1	0		1				8 3			Score af	MAS
26     8     16     2     380     69     113     28     58     27     47       12     5     5     2     239     48     94     21     45     145     22       12     5     5     2     239     48     94     21     45     145     22       12     5     5     2     331     64     47     21     42     28     42       22     4     16     2     331     64     47     21     22     284     40       19     2     15     1     365     84     19     44     30     24       22     4     16     2     333     64     47     21     22     284     40       23     24     12     11     1363     76     95     26     37     28     46       24     13     13     367     95     26     37     28     46       24     19     367     95     26     37     28     46       24     19     14     33     45     290     37       24     27     148     33     45     290 <td>3</td> <td>28</td> <td>30</td> <td>11</td> <td>18</td> <td>27</td> <td>31</td> <td>27</td> <td>17</td> <td>30</td> <td>32</td> <td>21</td> <td></td> <td></td> <td></td> <td></td> <td></td> <td></td> <td>Ц</td>	3	28	30	11	18	27	31	27	17	30	32	21							Ц
22     8     16     2     330     69     163     23     53     21       18     5     12     1     306     69     163     23     53     21       12     5     5     2     239     48     94     21     45     145       12     5     5     2     239     48     94     21     45     145       13     1     14     51     1     344     51     94     250       22     4     16     2     331     64     47     21     22     284       22     4     16     2     333     55     164     47     21     22     284       19     2     16     1     363     76     95     26     37     284       24     7     16     1     363     76     95     26     37     288       24     5     18     1     363     76     95     26     37     288       24     5     143     72     148     72     148     37     281       24     5     143     72     148     33     45     260 </td <td></td> <td>40</td> <td>47</td> <td>22</td> <td>29</td> <td>42</td> <td>40</td> <td>4</td> <td>24</td> <td>46</td> <td>46</td> <td>37</td> <td></td> <td></td> <td></td> <td></td> <td></td> <td>Score of Poss.</td> <td>NFITH</td>		40	47	22	29	42	40	4	24	46	46	37						Score of Poss.	NFITH
26     8     16     2     380     60     163     28     5.8       12     5     5     2     239     60     118     19     6.2       12     5     5     2     239     48     94     21     4.5       12     5     5     2     239     48     94     21     4.5       35     10     17     8     415     81     195     36     4.2       22     4     16     2     331     64     47     21     2.2       22     4     12     11     1333     55     163     30     5.4       24     12     16     1     369     72     88     24     37       24     5     18     1     333     76     95     26     37       24     13     11     333     76     95     26     37       23     94     12     148     72     148     33     4.5       24     19     14     33     76     95     26     37       23     94     2     148     33     4.5     34    33     94     2	5	217	188	145	250	263	284	340	190	281	288	290							
26     8     10     2       26     8     16     2       12     5     5     12     1       13     12     5     5     2       35     10     17     8     2       22     4     16     2       23     24     12     11     1       24     7     16     1       24     7     16     1       23     94     197     29       320     94     197     29       910     197     29     5			6.2		-		-				-							Score F	MAK
26     8     10     2       26     8     16     2       12     5     5     12     1       13     12     5     5     2       35     10     17     8     2       22     4     16     2       23     24     12     11     1       24     7     16     1       24     7     16     1       23     94     197     29       320     94     197     29       910     197     29     5					-		-				-				-			anges	
26     8     10     2       26     8     16     2       12     5     5     12     1       13     12     5     5     2       35     10     17     8     2       22     4     16     2       23     24     12     11     1       24     7     16     1       24     7     16     1       23     94     197     29       320     94     197     29       910     197     29     5	140	163	118	94	94	152	47	84	163	88	95	148						Lead Ch	6
26     8     10     2       26     8     16     2       12     5     5     12     1       13     12     5     5     2       35     10     17     8     2       22     4     16     2       23     24     12     11     1       24     7     16     1       24     7     16     1       23     94     197     29       320     94     197     29       910     197     29     5	_	69	69	48	51	81	4	65	55	72	76	72						l sso	(Jac)
26 8 26 8 18 5 33 10 22 4 24 7 24 7 24 7 24 7 24 7 24 7 24 7	è	380	306	239	344	415	331	424	353	369	383	438						Coin T	DIT (De
26 8 26 8 18 5 33 10 22 4 24 7 24 7 24 7 24 7 24 7 24 7 24 7	•	7	1	7	-	∞	2	7	1	-	-	-			29			lal	8-16
200 8 201 8 202 8 112 5 213 5 214 7 214 7 214 7 214 7 214 7 214 7 214 7 214 7 214 7 214 7 219 9 410 219 9 410 210 210 210 210 210 210 210 2	2	16	12	5	13	17	16	15	11	16	18	15			197			Fin	PIT 33
		œ	5	5	5	10	4	2	12	7	5	9							ŗ
	24	26	18	12	19	35	22	19	24	24	24	22			320				9/12 PIT
		10/2 CLE	10/9 @BAL	10/16 PHI	10/23 @DET	10/30 @CIN	11/13 MIN	11/20 GB	11/24 @DAL	12/4 @ARI	12/11 @PHI	12/19 CAR	12/24 @CHI	1/1 NYG	TOTALS				<u> </u>

	Final	Coin Toss	Coin Toss Lead Changes Score First	Score First	Score on 1st Poss.	Score after Q1	Halftime Score	Score after Q3	Score after Q3 TOP Advantage	WAS Turnover Margin	WAS AVG. Starting Field Position	OPP AVG. Starting Field Position	More 20+ yard plays	Jersey Color	Pant Color
9/12 PIT	PIT 38-16	PIT (Defer)	2	SAW	NEITHER	0-9 SAW	PIT 14-6	PIT 24-9	PIT-33:18	-1	WAS 30	PIT 27	PIT (5)	Burgundy	Gold
9/18 DAL	DAL 27-23	WAS (Defer)	5	DAL	DAL	DAL 10-0	DAL 13-10	WAS 23-20	DAL-32:51	Even	WAS 31	DAL 28	WAS (6)	Burgundy	Gold
9/25 @NYG	WAS 29-27	WAS (Defer)	9	DYN	WAS	NYG 14-6	NYG 21-16	NYG 24-23	WAS-33:26	+2	WAS 36	NYG 29	NYG (8)	White	Burgundy
10/2 CLE	WAS 31-20	CLE (Defer)	4	WAS	WAS	WAS 14-0	TIED 17-17	CLE 20-17	WAS-31:03	+2	WAS 32	CLE 28	WAS (4)	Burgundy	Gold
10/9 @BAL	WAS 16-10	WAS (Defer)	2	BAL	BAL	BAL 7-6	BAL 10-6	WAS 16-10	BAL-30:25	7	WAS 24	BAL 26	WAS (3)	White	Burgundy
10/16 PHI	WAS 27-20	WAS (Defer)	2	WAS	NEITHER	WAS 7-0	WAS 21-14	WAS 24-14	WAS-34:13	-1	WAS 21	PHI 24	WAS (8)	Burgundy	Gold
10/23 @DET	DET 20-17	WAS (Defer)	4	DET	NEITHER	TIED 0-0	TIED 3-3	DET 10-3	WAS-34:59	-2	WAS 26	DET 25	DET (5)	White	Burgundy
10/30 @CIN	TIE 27-27	CIN (Defer)	5	WAS	BOTH	TIED 7-7	WAS 10-7	CIN 20-17	WAS-39:42	+	WAS 25	CIN 26	WAS (9)	White	Burgundy
11/13 MIN	WAS 26-20	WAS (Defer)	3	WAS	WAS	WAS 7-0	MIN 20-14	TIED 20-20	MIN-30:04	Even	WAS 28	MIN 28	MIN (5)	Throwback	Throwback
11/20 GB	WAS 42-24	GB (Receive)	3	WAS	NEITHER	WAS 7-0	WAS 13-10	WAS 22-10	GB-30:23	+2	WAS 30	GB 22	TIE (6)	Burgundy	Gold
11/24 @DAL	DAL 31-26	DAL (Receive)	-	DAL	DAL	DAL 7-0	DAL 17-6	DAL 17-6	WAS-33:24	Even	WAS 22	DAL 33	WAS (7)	White	Burgundy
12/4 @ARI	ARI 31-23	WAS (Defer)	5	ARI	ARI	ARI 7-0	ARI 10-6	WAS 20-17	ARI-33:46	-2	WAS 30	ARI 31	TIE (4)	White	Burgundy
12/11@PHI	WAS 27-22	WAS (Defer)	9	IHd	IHd	PHI 3-0	PHI 13-7	WAS 21-13	PHI-36:38	Ŧ	WAS 25	PHI 24	WAS (5)	White	Burgundy
12/19 CAR	CAR 26-15	WAS (Defer)	2	CAR	CAR	CAR 10-3	CAR 13-9	CAR 23-9	CAR-34:39	ς	WAS 22	CAR 39	CAR (7)	Burgundy	Gold
12/24 @CHI															
DYN 1/1															

-
ö
Ē
5
E
X
5
5
ź
N
S
REL
5
Q
Ĕ
UZ.
Ζ
H
S
Ζ
P
16
8
24

PASSING

					8 Kirk Cousins					
	ATT	COM	<b>NDS</b>	PERC	YDS/ATT	TD	INT	$\mathbf{LG}$	SK (YDS)	RATE
9/12 PIT	43	30	329	69.8%	L.T	0	2	33	0 (0)	72.7
9/18 DAL	46	28	364	60.9%	7.9	1	1	57	2 (14)	84.0
9/25 @NYG	35	21	296	60.0%	8.5	2	0	55t	2 (14)	106.4
10/2 CLE	27	21	183	77.8%	6.8	ю	1	26	3 (27)	116.5
10/9 @BAL	41	29	260	70.7%	6.3	1	1	27	1 (10)	85.4
10/16 PHI	34	18	263	52.9%	T.T	2	1	37	0 (0)	85.8
10/23 @DET	39	30	301	76.9%	T.T	1	0	27	2 (18)	106.9
10/30 @CIN	56	38	458	67.9%	8.2	2	1	44	1 (12)	97.2
11/13 MIN	33	22	262	66.7%	7.9	2	0	38t	1 (2)	110.9
11/20 GB	30	21	375	70.0%	12.5	ю	0	70t	2 (11)	145.8
11/24 @DAL	53	41	449	77.4%	8.5	3	0	67t	0 (0)	120.7
12/4 @ARI	37	21	271	56.8%	7.3	1	1	59	2 (25)	77.6
12/11 @PHI	21	14	234	66.7%	11.1	2	1	80t	2 (7)	116.0
12/19 CAR	47	32	315	68.1%	6.7	0	1	23	1 (9)	77.9
12/24 @CHI		_								
1/1 NYG										
TOTALS	542	366	4360	67.5%	8.0	23	10	80	19 (149)	98.3

	ATT	COM	SUY	PERC	YDS/ATT	TD	INT	$\mathbf{\Gamma}\mathbf{G}$	SK (YDS)	RATE
9/12 PIT					Did Not Play	it Play				
9/18 DAL					Did Nc	Did Not Play				
9/25 @NYG					Did Nc	Did Not Play				
10/2 CLLE					Did Not Play	it Play				
10/9 @BAL					Did Nc	Did Not Play				
10/16 PHI					Did Nc	Did Not Play				
10/23 @DET					Did Nc	Did Not Play				
10/30 @CIN					Did Nc	Did Not Play				
11/13 MIN					Did Nc	Did Not Play				
11/20 GB					Did Nc	Did Not Play				
11/24 @DAL					Did Not Play	it Play				
12/4 @ARI					Did Not Play	ot Play				
12/11@PHI					Did Not Play	it Play				
12/19 CAR					Did Nc	Did Not Play				
12/24 @CHI										
1/1 NYG										
TOTALS	0	0	0	0	0	0	0	0	0 (0)	0.0

8
Ĕ
5
Ħ.
Ľ
ST/
3
Z
SC.
A
R
Ξ.
Z
[NO
LON
[NO]
LON
LON
<b>HINGTON</b>
HINGTON !

	RATE																	0.0
	SK (YDS)																	0 (0)
	$\mathbf{LG}$																	0
	INT																	0
	ΠD	Inactive	Inactive	Inactive	Inactive	Inactive	Inactive	Inactive	Inactive	Inactive	Inactive	Inactive	Inactive	Inactive	Inactive			0
PASSING 2 Nate Sudfeld	YDS/ATT	Inac	Inac	Inac	Inac	Inac	Inac	Inac	Inac	Inac	Inac	Inac	Inac	Inac	Inac			0
	PERC																	0
	SUY																	0
	COM																	0
	ATT																	0
		9/12 PIT	9/18 DAL	9/25 @NYG	10/2 CLE	10/9 @BAL	10/16 PHI	10/23 @DET	10/30 @CIN	11/13 MIN	11/20 GB	11/24 @DAL	12/4 @ARI	12/11 @PHI	12/19 CAR	12/24 @CHI	1/1 NYG	TOTALS

					5 Tress Way					
	ATT	COM	<b>XDS</b>	PERC	YDS/ATT	TD	INT	$\mathbf{LG}$	SK (YDS)	RATE
9/12 PIT	0	0	0	-	0.0	0	0	0	(0) 0	,
9/18 DAL	0	0	0	ı	0.0	0	0	0	0 (0)	ı
9/25 @NYG	1	1	31	100.0%	31.0	0	0	31	0 (0)	118.8
10/2 CLE	0	0	0	I	0.0	0	0	0	0 (0)	ı
10/9 @BAL	0	0	0	ı	0.0	0	0	0	0 (0)	ı
10/16 PHI	0	0	0	ı	0.0	0	0	0	0 (0)	ı
10/23 @DET	0	0	0	I	0.0	0	0	0	0 (0)	ı
10/30 @CIN	0	0	0	ı	0.0	0	0	0	0 (0)	ı
11/13 MIN	0	0	0	ı	0.0	0	0	0	(0) (0)	ı
11/20 GB	0	0	0	I	0.0	0	0	0	0 (0)	ı
11/24 @DAL	0	0	0	I	0.0	0	0	0	0 (0)	ı
12/4 @ARI	0	0	0	ı	0.0	0	0	0	0 (0)	ı
12/11 @PHI	0	0	0	ı	0.0	0	0	0	(0) (0)	ı
12/19 CAR	0	0	0	I	0.0	0	0	0	0 (0)	ı
12/24 @CHI										
1/1 NYG										
TOTALS	1	1	31	100.0%	31.0	0	0	31	0 (0)	118.8

			31 Matt Jones	5			21         87         4.1         16           22         97         4.4         21           24         137         5.7         66		ey		
	ATT	YDS	AVG.	LG	TD	ו ר	ATT	YDS	AVG.	LG	TD
9/12 PIT	7	24	3.4	12	0	9/12 PIT			Did Not Play		
9/18 DAL	13	61	4.7	14t	1	9/18 DAL	0	0	-	0	0
9/25 @NYG	17	65	3.8	12	0	9/25 @NYG	4	7	1.8	5	0
10/2 CLE	22	117	5.3	25	1	10/2 CLE	1	4	4.0	4	0
10/9 @BAL	14	31	2.2	12	0	10/9 @BAL	3	18	6.0	16	0
10/16 PHI	16	135	8.4	57	1	10/16 PHI	5	59	11.8	45	0
10/23 @DET	10	27	2.7	7	0	10/23 @DET	4	15	3.8	5	0
10/30 @CIN			Inactive			10/30 @CIN	21	87	4.1	16	1
11/13 MIN			Inactive			11/13 MIN	22	97	4.4	21	0
11/20 GB			Inactive			11/20 GB	24	137	5.7	66	3
11/24 @DAL			Inactive			11/24 @DAL	14	37	2.6	8	0
12/4 @ARI			Inactive			12/4 @ARI	14	63	4.5	19	0
12/11 @PHI			Inactive			12/11 @PHI	16	63	3.9	22t	1
12/19 CAR			Inactive			12/19 CAR	9	8	0.9	5t	1
12/24 @CHI						12/24 @CHI					
1/1 NYG						1/1 NYG					
TOTALS	99	460	4.6	57	3	TOTALS	137	595	4.3	66	6

		25	Chris Thomp	son				1	8 Kirk Cousin	S	
	ATT	YDS	AVG.	LG	TD		ATT	YDS	AVG.	LG	TD
9/12 PIT	4	23	5.8	9	1	9/12 PIT	1	8	8.0	8	0
9/18 DAL	2	1	0.5	1	0	9/18 DAL	2	20	10.0	10	0
9/25 @NYG	6	23	3.8	8	0	9/25 @NYG	3	-5	-1.7	-1	0
10/2 CLE	3	24	8.0	20	0	10/2 CLE	0	0	-	0	0
10/9 @BAL	2	12	6.0	9	0	10/9 @BAL	1	-1	-1.0	-1	0
10/16 PHI	9	37	4.1	10	0	10/16 PHI	2	8	4.0	9	0
10/23 @DET	12	73	6.1	16	0	10/23 @DET	3	15	5.0	19t	1
10/30 @CIN	7	14	2.0	6	0	10/30 @CIN	3	-1	-0.3	3	0
11/13 MIN	4	25	6.3	9	0	11/13 MIN	1	-1	-1.0	-1	0
11/20 GB	2	10	5.0	9	0	11/20 GB	4	4	1.0	4	0
11/24 @DAL	4	17	4.3	11	0	11/24 @DAL	1	2	2.0	2	0
12/4 @ARI	2	24	12.0	16	0	12/4 @ARI	2	0	0.0	1t	1
12/11 @PHI	3	38	12.7	25t	1	12/11 @PHI	4	6	1.5	6	0
12/19 CAR	2	10	5.0	6	0	12/19 CAR	2	11	5.5	12	0
12/24 @CHI						12/24 @CHI					
1/1 NYG						1/1 NYG					
TOTALS	62	331	5.3	25	2	TOTALS	29	66	2.3	19	2

		<b>80</b> J	lamison Crov	vder	
	ATT	YDS	AVG.	LG	TD
9/12 PIT	0	0	-	0	0
9/18 DAL	0	0	-	0	0
9/25 @NYG	0	0	-	0	0
10/2 CLE	0	0	-	0	0
10/9 @BAL	0	0	-	0	0
10/16 PHI	1	-9	-9.0	-9	0
10/23 @DET	0	0	-	0	0
10/30 @CIN	0	0	-	0	0
11/13 MIN	1	7	7.0	7	0
11/20 GB	0	0	-	0	0
11/24 @DAL	0	0	-	0	0
12/4 @ARI	0	0	-	0	0
12/11 @PHI	0	0	-	0	0
12/19 CAR	0	0	-	0	0
12/24 @CHI					
1/1 NYG					
TOTALS	2	-2	-1.0	7	0

					REC	EIVING					
		80 J	amison Crov	vder		_	-	8	5 Vernon Dav	vis	
	REC	YDS	AVG.	LG	TD		REC	YDS	AVG.	LG	TD
9/12 PIT	6	58	9.7	16	0	9/12 PIT	1	20	20.0	20	0
9/18 DAL	6	39	6.5	11t	1	9/18 DAL	5	51	10.2	32	0
9/25 @NYG	4	78	19.5	55t	1	9/25 @NYG	0	0	-	0	0
10/2 CLE	2	21	10.5	15	0	10/2 CLE	1	8	8.0	8	0
10/9 @BAL	3	35	11.7	23	0	10/9 @BAL	3	15	5.0	6	0
10/16 PHI	3	52	17.3	21	1	10/16 PHI	2	50	25.0	37	1
10/23 @DET	7	108	15.4	26	0	10/23 @DET	6	79	13.2	27	0
10/30 @CIN	9	107	11.9	33t	1	10/30 @CIN	5	93	18.6	44	0
11/13 MIN	4	37	9.3	14	1	11/13 MIN	3	66	22.0	38t	1
11/20 GB	3	102	34.0	53	1	11/20 GB	0	0	-	0	0
11/24 @DAL	8	88	11.0	38	0	11/24 @DAL	5	68	13.6	26	0
12/4 @ARI	3	42	14.0	26t	1	12/4 @ARI	5	47	9.4	18	0
12/11 @PHI	2	37	18.5	33	0	12/11 @PHI	1	1	1.0	1	0
12/19 CAR	4	24	6.0	8	0	12/19 CAR	4	23	5.8	11	0
12/24 @CHI						12/24 @CHI					
1/1 NYG						1/1 NYG					
TOTALS	64	828	12.9	55	7	TOTALS	41	521	12.7	44	2

		1	8 Josh Doctso	n				8	8 Pierre Garç	on	
	REC	YDS	AVG.	LG	TD		REC	YDS	AVG.	LG	TD
9/12 PIT	1	9	9.0	9	0	9/12 PIT	6	51	8.5	19	0
9/18 DAL	1	57	57.0	57	0	9/18 DAL	2	25	12.5	16	0
9/25 @NYG			Inactive			9/25 @NYG	5	59	11.8	20	0
10/2 CLE			Inactive			10/2 CLE	4	39	9.8	23	0
10/9 @BAL			Inactive			10/9 @BAL	5	56	11.2	21t	1
10/16 PHI			Inactive			10/16 PHI	6	77	12.8	22	0
10/23 @DET		]	Reserve/Injure	d		10/23 @DET	2	22	11.0	17	0
10/30 @CIN		1	Reserve/Injure	d		10/30 @CIN	6	67	11.2	23	0
11/13 MIN		]	Reserve/Injure	d		11/13 MIN	6	81	13.5	17	0
11/20 GB		]	Reserve/Injure	d		11/20 GB	6	116	19.3	70t	1
11/24 @DAL		]	Reserve/Injure	d		11/24 @DAL	4	43	10.8	27	0
12/4 @ARI		1	Reserve/Injure	d		12/4 @ARI	7	78	11.1	28	0
12/11 @PHI		]	Reserve/Injure	d		12/11 @PHI	5	59	11.8	16	1
12/19 CAR		1	Reserve/Injure	d		12/19 CAR	7	78	11.1	20	0
12/24 @CHI						12/24 @CHI					
1/1 NYG						1/1 NYG					
TOTALS	2	66	33.0	57	0	TOTALS	71	851	12.0	70	3

	-	1	4 Ryan Gran	ıt		_		11	DeSean Jack	son	
	REC	YDS	AVG.	LG	TD		REC	YDS	AVG.	LG	TD
9/12 PIT	0	0	-	0	0	9/12 PIT	6	102	17.0	33	0
9/18 DAL	1	5	5.0	5	0	9/18 DAL	3	40	13.3	28	0
9/25 @NYG	0	0	-	0	0	9/25 @NYG	5	96	19.2	55t	1
10/2 CLE	0	0	-	0	0	10/2 CLE	1	5	5.0	5	0
10/9 @BAL	0	0	-	0	0	10/9 @BAL	3	35	11.7	27	0
10/16 PHI	0	0	-	0	0	10/16 PHI	4	55	13.8	35	0
10/23 @DET	1	5	5.0	5	0	10/23 @DET	5	35	7.0	12	0
10/30 @CIN	1	17	17.0	17	0	10/30 @CIN	3	48	16.0	38	0
11/13 MIN	0	0	-	0	0	11/13 MIN			Inactive		
11/20 GB	1	4	4.0	4	0	11/20 GB	4	51	12.8	17t	1
11/24 @DAL	0	0	-	0	0	11/24 @DAL	4	118	29.5	67t	1
12/4 @ARI	2	20	10.0	13	0	12/4 @ARI	1	59	59.0	59	0
12/11 @PHI	0	0	-	0	0	12/11 @PHI	3	102	34.0	80t	1
12/19 CAR	0	0	-	0	0	12/19 CAR	7	111	15.9	23	0
12/24 @CHI						12/24 @CHI					
1/1 NYG						1/1 NYG					
TOTALS	6	51	8.5	17	0	TOTALS	49	857	17.5	80	4

					REC	EIVING					
	-		84 Niles Paul			_	86 Jordan Reed           REC         YDS         AVG.         LG           2 PIT         7         64         9.1         14           8 DAL         5         70         14.0         25           5 @NYG         4         56         14.0         24           2 CLE         9         73         8.1         26           9 @BAL         8         53         6.6         16           16 PHI          Inactive         16           23 @DET          Inactive         23           30 @CIN         9         99         11.0         23           13 MIN         2         41         20.5         25           20 GB         5         79         15.8         28           24 @DAL         10         95         9.5         33           4 @ARI         10         10.0         10           19 CAR         1         6         6.0         6           24 @CHI         1         6         6.0         6				
	REC	YDS	AVG.	LG	TD		REC	YDS	AVG.	LG	TD
9/12 PIT	0	0	-	0	0	9/12 PIT	7	64	9.1	14	0
9/18 DAL	1	16	16.0	16	0	9/18 DAL	5	70	14.0	25	0
9/25 @NYG	0	0	-	0	0	9/25 @NYG	4	56	14.0	24	0
10/2 CLE	0	0	-	0	0	10/2 CLE	9	73	8.1	26	2
10/9 @BAL	0	0	-	0	0	10/9 @BAL	8	53	6.6	16	0
10/16 PHI	0	0	-	0	0	10/16 PHI		-	Inactive		
10/23 @DET	1	11	11.0	11	0	10/23 @DET			Inactive		
10/30 @CIN	0	0	-	0	0	10/30 @CIN	9	99	11.0	23	1
11/13 MIN		]	Reserve/Injured	1		11/13 MIN	2	41	20.5	25	0
11/20 GB	Reserve/Injured 11/20 GB						5	79	15.8	28	0
11/24 @DAL	J						10	95	9.5	33	2
12/4 @ARI		1	Reserve/Injured	1		12/4 @ARI	Inactive				
12/11 @PHI		]	Reserve/Injured	1		12/11 @PHI	1	10	10.0	10	0
12/19 CAR		]	Reserve/Injured	1		12/19 CAR	1	6	6.0	6	0
12/24 @CHI						12/24 @CHI					
1/1 NYG						1/1 NYG					
TOTALS	2	27	13.5	16	0	TOTALS	61	646	10.6	33	5

_		1	9 Rashad Ros	SS			31 Matt Jones					
	REC	YDS	AVG.	LG	TD		REC	YDS	AVG.	LG	TD	
9/12 PIT			Inactive			9/12 PIT	1	9	9.0	9	0	
9/18 DAL			Inactive			9/18 DAL	1	4	4.0	4	0	
9/25 @NYG	0	0	-	0	0	9/25 @NYG	2	14	7.0	8	0	
10/2 CLE	0	0	-	0	0	10/2 CLE	2	21	10.5	16	0	
10/9 @BAL	1	8	8.0	8	0	10/9 @BAL	2	25	12.5	13	0	
10/16 PHI	0	0	-	0	0	10/16 PHI	0	0	-	0	0	
10/23 @DET			Inactive			10/23 @DET	0	0	-	0	0	
10/30 @CIN			Inactive			10/30 @CIN			Inactive			
11/13 MIN	0	0	-	0	0	11/13 MIN			Inactive			
11/20 GB			Inactive			11/20 GB			Inactive			
11/24 @DAL			Inactive			11/24 @DAL			Inactive			
12/4 @ARI			Inactive			12/4 @ARI	Inactive					
12/11 @PHI			Inactive			12/11 @PHI			Inactive			
12/19 CAR			Inactive			12/19 CAR			Inactive			
12/24 @CHI						12/24 @CHI						
1/1 NYG						1/1 NYG						
TOTALS	1	8	8.0	8	0	TOTALS	8	73	9.1	16	0	

		25	Chris Thomp	son		_		47	Quinton Dun	bar	
	REC	YDS	AVG.	LG	TD		REC	YDS	AVG.	LG	TD
9/12 PIT	2	16	8.0	11	0	9/12 PIT	0	0	-	0	0
9/18 DAL	3	57	19.0	38	0	9/18 DAL	0	0	-	0	0
9/25 @NYG	1	-7	-7.0	-7	0	9/25 @NYG	1	31	31.0	31	0
10/2 CLE	2	16	8.0	11	1	10/2 CLE	0	0	-	0	0
10/9 @BAL	4	33	8.3	10	0	10/9 @BAL	0	0	-	0	0
10/16 PHI	3	29	9.7	13	0	10/16 PHI	0	0	-	0	0
10/23 @DET	7	40	5.7	11	0	10/23 @DET	0	0	-	0	0
10/30 @CIN	5	27	5.4	13	0	10/30 @CIN	0	0	-	0	0
11/13 MIN	3	11	3.7	6	0	11/13 MIN	0	0	-	0	0
11/20 GB	1	9	9.0	9	0	11/20 GB	0	0	-	0	0
11/24 @DAL	5	17	3.4	9	0	11/24 @DAL	0	0	-	0	0
12/4 @ARI	1	21	21.0	21	0	12/4 @ARI	0	0	-	0	0
12/11 @PHI	0	0	-	0	0	12/11 @PHI	0	0	-	0	0
12/19 CAR	5	26	5.2	9	0	12/19 CAR	0	0	-	0	0
12/24 @CHI						12/24 @CHI					
1/1 NYG						1/1 NYG					
TOTALS	42	295	7.0	38	1	TOTALS	1	31	31.0	31	0

					RECI	EIVING					
		32	2 Robert Kell	ey				13	Maurice Har	ris	
	REC	YDS	AVG.	LG	TD		REC	YDS	AVG.	LG	TD
9/12 PIT			Did Not Play			9/12 PIT			Practice Squad	1	
9/18 DAL	0	0	-	0	0	9/18 DAL			Practice Squad	1	
9/25 @NYG	0	0	-	0	0	9/25 @NYG			Practice Squad	1	
10/2 CLE	0	0	-	0	0	10/2 CLE			Practice Squad	1	
10/9 @BAL	0	0	-	0	0	10/9 @BAL			Practice Squad	1	
10/16 PHI	0	0	-	0	0	10/16 PHI			Practice Squad	1	
10/23 @DET	1	1	-	1t	1	10/23 @DET	0	0	-	0	0
10/30 @CIN	0	0	-	0	0	10/30 @CIN	0	0	-	0	0
11/13 MIN	1	-2	-2.0	-2	0	11/13 MIN	3	28	9.3	15	0
11/20 GB	0	0	-	0	0	11/20 GB	1	14	14.0	14	0
11/24 @DAL	2	5	2.5	8	0	11/24 @DAL	2	11	5.5	6	0
12/4 @ARI	0	0	-	0	0	12/4 @ARI	1	-2	-2.0	-2	0
12/11 @PHI	2	25	12.5	14	0	12/11 @PHI	0	0	-	0	0
12/19 CAR	4	47	11.8	22	0	12/19 CAR	0	0	-	0	0
12/24 @CHI						12/24 @CHI					
1/1 NYG						1/1 NYG					
TOTALS	10	76	7.6	1	1	TOTALS	7	51	7.3	15	0

#### 89 Derek Carrier

	REC	YDS	AVG.	LG	TD										
9/12 PIT		Physica	lly Unable to	Perform											
9/18 DAL		Physica	lly Unable to	Perform											
9/25 @NYG		Physica	lly Unable to	Perform											
10/2 CLE		Physica	Illy Unable to	Perform											
10/9 @BAL		Physically Unable to Perform Physically Unable to Perform Physically Unable to Perform													
10/16 PHI		Physically Unable to Perform													
10/23 @DET	Physically Unable to Perform Physically Unable to Perform Physically Unable to Perform														
10/30 @CIN		Physically Unable to Perform         0       0         0       0         0       0         0       0         0       0         0       0													
11/13 MIN	Physically Unable to Perform Physically Unable to Perform Physically Unable to Perform Physically Unable to Perform 0 0 - 0 0 0 0 - 0 0														
11/20 GB	Physically Unable to Perform Physically Unable to Perform Physically Unable to Perform Physically Unable to Perform 0 0 - 0 0														
11/24 @DAL	1	4	4.0	4	0										
12/4 @ARI	1	6	6.0	6	0										
12/11 @PHI	0	0	-	0	0										
12/19 CAR	0	0	-	0	0										
12/24 @CHI		Physically Unable to Perform           O <th <="" colspan="2" td=""></th>													
1/1 NYG															
TOTALS	2	10	5.0	6	0										

							DEF	ENS	IVE LINE								
_			92	Chris Baker					_			64 K	Kedric Golston				
	TOT	SOLO	ASST.	SACKS/YDS	PD	INT.	FR	FF		TOT	SOLO	ASST.	SACKS/YDS	PD	INT.	FR	FF
9/12 PIT	3	1	2	0/0	0	0	0	0	9/12 PIT	2	2	0	0/0	0	0	0	0
9/18 DAL	5	1	4	0/0	0	0	0	0	9/18 DAL	0	0	0	0/0	0	0	0	0
9/25 @NYG	3	3	0	1/12	0	0	0	1	9/25 @NYG			Re	serve/Injured		-	_	
10/2 CLE	4	2	2	0/0	0	0	0	0	10/2 CLE			Re	eserve/Injured				
10/9 @BAL	0	0	0	0/0	1	0	0	0	10/9 @BAL	@BAL Reserve/Injured							
10/16 PHI	2	1	1	0/0	0	0	0	0	10/16 PHI								
10/23 @DET	3	2	1	0/0	0	0	0	0	10/23 @DET			Re	serve/Injured				
10/30 @CIN	5	5	0	1/9	0	0	0	1	10/30 @CIN			Re	eserve/Injured				
11/13 MIN	2	1	1	0/0	0	0	0	0	11/13 MIN			Re	serve/Injured				
11/20 GB	3	1	2	1/10	0	0	0	0	11/20 GB			Re	eserve/Injured				
11/24 @DAL	3	2	1	0/0	0	0	0	0	11/24 @DAL			Re	serve/Injured				
12/4 @ARI	0	0	0	0/0	0	0	0	0	12/4 @ARI			Re	serve/Injured				
12/11 @PHI	3	2	1	0.5/4.5	0	0	0	0	12/11 @PHI			Re	serve/Injured				
12/19 CAR	5	5	0	1/10	0	0	0	0	12/19 CAR			Re	serve/Injured				
12/24 @CHI									12/24 @CHI								
1/1 NYG									1/1 NYG								
TOTALS	41	26	15	4.5/41	1	0	0	2	TOTALS	2	2	0	0/0	0	0	0	0

_			90	Ziggy Hood					_			99 Ricl	xy Jean Francois				
	TOT	SOLO	ASST.	SACKS/YDS	PD	INT.	FR	FF		TOT	SOLO	ASST.	SACKS/YDS	PD	INT.	FR	FF
9/12 PIT	2	1	1	0/0	0	0	0	0	9/12 PIT	0	0	0	0/0	0	0	0	0
9/18 DAL	1	1	0	0/0	0	0	0	0	9/18 DAL	5	1	4	0.5/1	0	0	0	0
9/25 @NYG	2	0	2	0/0	0	0	0	0	9/25 @NYG	2	1	1	0/0	0	0	0	0
10/2 CLE	1	1	0	0/0	0	0	0	1	10/2 CLE	1	1	0	0/0	0	0	0	0
10/9 @BAL	2	1	1	1/8	0	0	0	0	10/9 @BAL	1	1	0	0/0	0	0	0	0
10/16 PHI	1	0	1	0/0	1	0	0	0	10/16 PHI	3	2	1	1/9	0	0	0	0
10/23 @DET	2	1	1	0/0	0	0	0	0	10/23 @DET	0	0	0	0/0	0	0	0	0
10/30 @CIN	2	1	1	0/0	0	0	0	0	10/30 @CIN	1	1	0	0/0	0	0	0	0
11/13 MIN	2	1	1	0/0	0	0	0	0	11/13 MIN	3	0	3	0/0	0	0	0	0
11/20 GB	1	1	0	0/0	0	0	0	0	11/20 GB	2	1	1	0/0	0	0	0	0
11/24 @DAL	2	1	1	0/0	0	0	0	0	11/24 @DAL	1	0	1	0/0	0	0	0	0
12/4 @ARI	5	5	0	0/0	1	0	0	0	12/4 @ARI	2	2	0	0/0	1	0	0	0
12/11 @PHI	4	2	2	0/0	0	0	0	0	12/11 @PHI	2	2	0	0/0	0	0	0	0
12/19 CAR	2	0	2	0/0	0	0	0	0	12/19 CAR	1	0	1	0/0	0	0	0	0
12/24 @CHI									12/24 @CHI								1
1/1 NYG									1/1 NYG								
TOTALS	29	16	13	1/8	2	0	0	1	TOTALS	24	12	12	1.5/10	1	0	0	0

			72 An	thony Lanier II								93 T	rent Murphy				
	TOT	SOLO	ASST.	SACKS/YDS	PD	INT.	FR	FF		ТОТ	SOLO	ASST.	SACKS/YDS	PD	INT.	FR	FF
9/12 PIT				Inactive					9/12 PIT	0	0	0	0/0	0	0	0	0
9/18 DAL				Inactive					9/18 DAL	6	2	4	2/10	0	0	0	1
9/25 @NYG				Inactive					9/25 @NYG	4	1	3	1/1	0	0	0	1
10/2 CLE				Inactive					10/2 CLE	5	5	0	1/6	0	0	0	0
10/9 @BAL				Inactive					10/9 @BAL	3	2	1	0.5/4	0	0	0	0
10/16 PHI				Inactive					10/16 PHI	2	0	2	0.5/4.5	0	0	0	0
10/23 @DET				Inactive					10/23 @DET	2	2	0	1/2	0	0	0	1
10/30 @CIN	0	0	0	0/0	0	0	1	0	10/30 @CIN	3	3	0	0/0	0	0	0	0
11/13 MIN	0	0	0	0/0	0	0	0	0	11/13 MIN	3	2	1	1/7	0	0	0	0
11/20 GB	0	0	0	0/0	0	0	0	0	11/20 GB	2	0	2	0/0	0	0	0	0
11/24 @DAL	0	0	0	0/0	0	0	0	0	11/24 @DAL	2	1	1	0/0	0	0	0	0
12/4 @ARI				Inactive		-	-		12/4 @ARI	3	2	1	1/10	0	0	0	0
12/11 @PHI				Inactive					12/11 @PHI	2	2	0	0/0	0	0	1	0
12/19 CAR			Re	serve/Injured					12/19 CAR	5	2	3	0/0	0	0	0	0
12/24 @CHI									12/24 @CHI								
1/1 NYG									1/1 NYG								
TOTALS	0	0	0	0/0	0	0	1	0	TOTALS	42	24	18	8/44.5	0	0	1	3

							DEF	'ENS	IVE LINE								
_			97 H	Kendall Reyes					_			73 (	Cullen Jenkins				
	TOT	SOLO	ASST.	SACKS/YDS	PD	INT.	FR	FF		TOT	SOLO	ASST.	SACKS/YDS	PD	INT.	FR	FF
9/12 PIT	2	1	1	0/0	0	0	0	0	9/12 PIT			No	ot With Team				
9/18 DAL				Inactive	-	-	-	-	9/18 DAL	1	1	0	0/0	0	0	0	0
9/25 @NYG				Inactive					9/25 @NYG	2	2	0	0/0	0	0	0	0
10/2 CLE	3	2	1	0/0	0	0	0	0	10/2 CLE	1	1	0	0/0	0	0	0	0
10/9 @BAL			No	t With Team					10/9 @BAL	0	0	0	0/0	0	0	0	0
10/16 PHI			No	t With Team					10/16 PHI	2	1	1	0/0	0	0	0	0
10/23 @DET			No	t With Team					10/23 @DET	2	1	1	0/0	0	0	0	0
10/30 @CIN			No	t With Team					10/30 @CIN	1	0	1	0/0	0	0	0	0
11/13 MIN			No	t With Team					11/13 MIN	0	0	0	0/0	0	0	0	0
11/20 GB			No	t With Team					11/20 GB	2	0	2	0/0	0	0	0	0
11/24 @DAL			No	t With Team					11/24 @DAL	0	0	0	0/0	0	0	0	0
12/4 @ARI			No	t With Team					12/4 @ARI	1	1	0	0/0	0	0	0	0
12/11 @PHI			No	t With Team					12/11 @PHI	0	0	0	0/0	0	0	0	0
12/19 CAR			No	t With Team					12/19 CAR	1	1	0	0/0	0	0	0	0
12/24 @CHI									12/24 @CHI								
1/1 NYG									1/1 NYG								
TOTALS	5	3	2	0/0	0	0	0	0	TOTALS	13	8	5	0/0	0	0	0	0

			98 N	latt Ioannidis				
	ТОТ	SOLO	ASST.	SACKS/YDS	PD	INT.	FR	FF
9/12 PIT			Pr	actice Squad				
9/18 DAL			Pr	actice Squad				
9/25 @NYG	0	0	0	0/0	0	0	0	0
10/2 CLE	0	0	0	0/0	0	0	0	0
10/9 @BAL	2	1	1	0/0	0	0	0	0
10/16 PHI	0	0	0	0/0	0	0	0	0
10/23 @DET	1	1	0	0/0	0	0	0	0
10/30 @CIN				Inactive	-	-		
11/13 MIN				Inactive				
11/20 GB				Inactive				
11/24 @DAL				Inactive				
12/4 @ARI	0	0	0	0/0	0	0	0	0
12/11 @PHI	2	2	0	0/0	0	0	0	0
12/19 CAR	1	1	0	0/0	0	0	0	0
12/24 @CHI								
1/1 NYG								
TOTALS	6	5	1	0/0	0	0	0	0

								NEB/	ACKERS								
_			96 H	Iouston Bates					_			51 V	Will Compton				
	TOT	SOLO	ASST.	SACKS/YDS	PD	INT.	FR	FF		TOT	SOLO	ASST.	SACKS/YDS	PD	INT.	FR	FF
9/12 PIT	1	0	1	0/0	0	0	0	0	9/12 PIT	13	5	8	0/0	0	0	0	0
9/18 DAL	0	0	0	0/0	0	0	0	0	9/18 DAL	10	4	6	0/0	1	0	0	0
9/25 @NYG	0	0	0	0/0	0	0	0	0	9/25 @NYG	3	2	1	0/0	1	0	0	0
10/2 CLE	1	0	1	0/0	0	0	0	0	10/2 CLE	11	5	6	0/0	0	0	1	1
10/9 @BAL	1	1	0	0/0	0	0	0	0	10/9 @BAL	9	8	1	0/0	0	0	0	0
10/16 PHI	1	1	0	0/0	0	0	0	0	10/16 PHI	6	3	3	0/0	1	0	0	0
10/23 @DET	0	0	0	0/0	0	0	0	0	10/23 @DET	7	5	2	0/0	1	0	0	0
10/30 @CIN	2	2	0	0/0	0	0	0	0	10/30 @CIN	10	8	2	0/0	1	1	0	0
11/13 MIN	0	0	0	0/0	0	0	0	0	11/13 MIN	9	1	8	0/0	0	0	0	0
11/20 GB	0	0	0	0/0	0	0	0	0	11/20 GB	9	6	3	0/0	0	0	1	0
11/24 @DAL	0	0	0	0/0	0	0	0	0	11/24 @DAL	4	2	2	0/0	0	0	0	0
12/4 @ARI	0	0	0	0/0	0	0	0	0	12/4 @ARI	6	6	0	0/0	0	0	0	0
12/11 @PHI	1	1	0	0/0	0	0	0	0	12/11 @PHI	4	3	1	0/0	0	0	0	0
12/19 CAR	0	0	0	0/0	0	0	0	0	12/19 CAR		•	•	Inactive				
12/24 @CHI									12/24 @CHI								
1/1 NYG									1/1 NYG								
TOTALS	7	5	2	0/0	0	0	0	0	TOTALS	101	58	43	0/0	5	1	2	1

_			54 I	Mason Foster								52 T	erence Garvin				
	TOT	SOLO	ASST.	SACKS/YDS	PD	INT.	FR	FF		TOT	SOLO	ASST.	SACKS/YDS	PD	INT.	FR	FF
9/12 PIT	14	9	5	0/0	0	0	0	0	9/12 PIT	1	0	1	0/0	0	0	0	0
9/18 DAL	10	4	6	0/0	0	0	0	0	9/18 DAL	0	0	0	0/0	0	0	0	0
9/25 @NYG	5	5	0	0/0	0	0	0	0	9/25 @NYG	1	0	1	0/0	0	0	0	0
10/2 CLE	5	3	2	0/0	0	0	0	0	10/2 CLE	0	0	0	0/0	0	0	0	0
10/9 @BAL	7	7	0	0/0	0	0	0	0	10/9 @BAL	2	1	1	0.5/4	0	0	0	0
10/16 PHI	5	3	2	0/0	0	0	0	0	10/16 PHI	1	0	1	0/0	0	0	0	0
10/23 @DET	5	2	3	0/0	1	0	0	0	10/23 @DET	0	0	0	0/0	0	0	0	0
10/30 @CIN	5	4	1	0/0	0	0	0	1	10/30 @CIN	0	0	0	0/0	0	0	0	0
11/13 MIN	9	6	3	0/0	1	0	0	0	11/13 MIN	0	0	0	0/0	0	0	0	0
11/20 GB	1	0	1	0/0	0	0	0	0	11/20 GB	3	2	1	0/0	0	0	0	0
11/24 @DAL	5	3	2	0/0	0	0	0	0	11/24 @DAL	0	0	0	0/0	0	0	0	0
12/4 @ARI	4	2	2	0/0	0	0	0	0	12/4 @ARI	1	1	0	0/0	0	0	0	0
12/11 @PHI	12	12	0	1/1	0	0	0	0	12/11 @PHI	0	0	0	0/0	0	0	0	0
12/19 CAR	13	7	6	0/0	0	0	0	0	12/19 CAR	0	0	0	0/0	0	0	0	0
12/24 @CHI									12/24 @CHI								
1/1 NYG									1/1 NYG								
TOTALS	100	67	33	0/0	2	0	0	1	TOTALS	9	4	5	0.5/4	0	0	0	0

			91 R	yan Kerrigan								94 F	Preston Smith				
	ТОТ	SOLO	ASST.	SACKS/YDS	PD	INT.	FR	FF		ТОТ	SOLO	ASST.	SACKS/YDS	PD	INT.	FR	FF
9/12 PIT	2	2	0	1/12	0	0	0	1	9/12 PIT	3	0	3	0/0	0	0	0	0
9/18 DAL	3	3	0	0.5/1	0	0	0	0	9/18 DAL	2	0	2	0.5/2.5	0	0	0	0
9/25 @NYG	4	4	0	0/0	0	0	0	0	9/25 @NYG	5	4	1	0/0	1	0	0	0
10/2 CLE	0	0	0	0/0	0	0	0	0	10/2 CLE	4	3	1	0/0	0	0	0	0
10/9 @BAL	1	1	0	1/6	0	0	0	0	10/9 @BAL	1	1	0	0/0	0	0	0	0
10/16 PHI	4	3	1	2.5/16	0	0	0	0	10/16 PHI	2	1	1	0.5/4.5	0	0	0	0
10/23 @DET	1	1	0	1/8	0	0	0	0	10/23 @DET	2	2	0	1/6	0	0	0	0
10/30 @CIN	3	3	0	1/8	1	0	0	0	10/30 @CIN	3	3	0	0/0	0	0	0	0
11/13 MIN	3	1	2	0/0	0	0	0	0	11/13 MIN	4	2	2	2/16	1	1	0	0
11/20 GB	1	1	0	1/10	0	0	0	0	11/20 GB	2	1	1	0/0	0	0	0	0
11/24 @DAL	5	2	3	1/5	0	0	0	0	11/24 @DAL	0	0	0	0/0	0	0	0	0
12/4 @ARI	2	2	0	1/9	1	0	0	0	12/4 @ARI	2	2	0	0/0	0	0	0	0
12/11 @PHI	2	2	0	1/13	0	0	0	1	12/11 @PHI	2	1	1	0.5/4.5	0	0	0	0
12/19 CAR	2	1	1	0/0	0	0	0	0	12/19 CAR	3	1	2	0/0	1	0	0	0
12/24 @CHI									12/24 @CHI								
1/1 NYG									1/1 NYG								
TOTALS	33	26	7	11/87	2	0	0	2	TOTALS	35	21	14	4.5/33.5	3	1	0	0

#### LINEBACKERS

			50 M	artrell Spaight				
	TOT	SOLO	ASST.	SACKS/YDS	PD	INT.	FR	FF
9/12 PIT	0	0	0	0/0	0	0	0	0
9/18 DAL		-	-	Inactive	-	-		
9/25 @NYG				Inactive				
10/2 CLE	0	0	0	0/0	0	0	0	0
10/9 @BAL	0	0	0	0/0	0	0	0	0
10/16 PHI	3	2	1	0/0	0	0	0	0
10/23 @DET	0	0	0	0/0	0	0	0	0
10/30 @CIN	0	0	0	0/0	0	0	0	0
11/13 MIN	0	0	0	0/0	0	0	0	0
11/20 GB	1	0	1	0/0	1	1	0	0
11/24 @DAL	0	0	0	0/0	0	0	0	0
12/4 @ARI	0	0	0	0/0	0	0	0	0
12/11 @PHI	3	3	0	0/0	0	0	0	0
12/19 CAR	13	9	4	0/0	0	0	0	0
12/24 @CHI								
1/1 NYG								
TOTALS	20	14	6	0/0	1	1	0	0

						Ι	DEFI	ENSI	VE BACKS								
			41 V	Vill Blackmon								26 Ba	shaud Breeland				
	TOT	SOLO	ASST.	SACKS/YDS	PD	INT.	FR	FF		TOT	SOLO	ASST.	SACKS/YDS	PD	INT.	FR	FF
9/12 PIT	0	0	0	0/0	0	0	0	0	9/12 PIT	9	6	3	0/0	1	1	0	0
9/18 DAL	1	0	1	0/0	0	0	0	0	9/18 DAL	10	9	1	0/0	2	0	0	0
9/25 @NYG	3	2	1	0/0	0	0	0	1	9/25 @NYG	0	0	0	0/0	0	0	0	0
10/2 CLE	7	4	3	0/0	0	0	0	0	10/2 CLE				Inactive				
10/9 @BAL	2	2	0	0/0	0	0	0	0	10/9 @BAL				Inactive				
10/16 PHI	6	2	4	0.5/4	0	0	0	0	10/16 PHI	4	2	2	0/0	0	0	0	0
10/23 @DET	4	3	1	0/0	2	0	0	0	10/23 @DET	3	3	0	0/0	1	0	0	0
10/30 @CIN	0	0	0	0/0	0	0	0	0	10/30 @CIN	4	4	0	0/0	0	0	0	0
11/13 MIN	4	3	1	0/0	0	0	0	0	11/13 MIN	7	6	1	0/0	0	0	0	0
11/20 GB	2	2	0	0/0	0	0	0	0	11/20 GB	8	7	1	0/0	1	0	0	0
11/24 @DAL	0	0	0	0/0	0	0	0	0	11/24 @DAL	4	3	1	0/0	0	0	0	0
12/4 @ARI	4	4	0	0/0	0	0	0	0	12/4 @ARI	6	5	1	0/0	1	0	0	1
12/11 @PHI				Inactive			_		12/11 @PHI	7	7	0	1/3	0	0	0	1
12/19 CAR	0	0	0	0/0	0	0	0	0	12/19 CAR	4	3	1	0/0	3	0	0	0
12/24 @CHI									12/24 @CHI								
1/1 NYG									1/1 NYG								
TOTALS	33	22	11	0.5/4	2	0	0	1	TOTALS	66	55	11	1/3	9	1	0	2

			30 Da	wid Bruton Jr.					_			36	Su'a Cravens				
	TOT	SOLO	ASST.	SACKS/YDS	PD	INT.	FR	FF		TOT	SOLO	ASST.	SACKS/YDS	PD	INT.	FR	FF
9/12 PIT	8	4	4	0/0	1	0	0	0	9/12 PIT	4	3	1	0/0	0	0	0	0
9/18 DAL	6	5	1	1/2	0	0	0	0	9/18 DAL	4	3	1	0/0	0	0	0	0
9/25 @NYG	9	8	1	0/0	1	0	0	0	9/25 @NYG	3	1	2	0/0	2	1	0	0
10/2 CLE	4	3	1	0/0	0	0	0	0	10/2 CLE	3	2	1	0/0	1	0	0	0
10/9 @BAL			Re	serve/Injured		-			10/9 @BAL		-		Inactive	-			-
10/16 PHI			Re	serve/Injured					10/16 PHI				Inactive				
10/23 @DET			Re	serve/Injured					10/23 @DET	1	1	0	0/0	0	0	0	0
10/30 @CIN			Re	serve/Injured					10/30 @CIN	2	2	0	1/4	1	0	0	0
11/13 MIN			Re	serve/Injured					11/13 MIN	5	2	3	0/0	0	0	0	0
11/20 GB			Re	serve/Injured					11/20 GB	5	3	2	0/0	1	0	0	0
11/24 @DAL			Re	serve/Injured					11/24 @DAL	2	2	0	0/0	0	0	0	0
12/4 @ARI			No	t With Team					12/4 @ARI	4	4	0	0/0	0	0	0	0
12/11 @PHI			No	t With Team					12/11 @PHI	1	1	0	0/0	0	0	0	0
12/19 CAR			No	t With Team					12/19 CAR				Inactive	-			
12/24 @CHI									12/24 @CHI								
1/1 NYG									1/1 NYG								
TOTALS	27	20	7	1/2	2	0	0	0	TOTALS	34	24	10	1/4	5	1	0	0

_			47 Qu	uinton Dunbar								22 De	shazor Everett				
	ТОТ	SOLO	ASST.	SACKS/YDS	PD	INT.	FR	FF		TOT	SOLO	ASST.	SACKS/YDS	PD	INT.	FR	FF
9/12 PIT	0	0	0	0/0	0	0	0	0	9/12 PIT	0	0	0	0/0	0	0	0	0
9/18 DAL	0	0	0	0/0	0	0	0	0	9/18 DAL	1	1	0	0/0	0	0	0	0
9/25 @NYG	3	3	0	0/0	1	1	0	0	9/25 @NYG	0	0	0	0/0	0	0	0	0
10/2 CLE	3	2	1	0/0	0	0	1	0	10/2 CLE	0	0	0	0/0	0	0	0	0
10/9 @BAL	5	5	0	0/0	0	0	0	0	10/9 @BAL	1	1	0	0/0	0	0	0	0
10/16 PHI	1	1	0	0/0	0	0	0	0	10/16 PHI	0	0	0	0/0	0	0	0	0
10/23 @DET	3	2	1	0/0	0	0	0	0	10/23 @DET	0	0	0	0/0	0	0	0	0
10/30 @CIN	2	2	0	0/0	0	0	0	0	10/30 @CIN	0	0	0	0/0	0	0	0	0
11/13 MIN	1	1	0	0/0	0	0	0	0	11/13 MIN	1	1	0	0/0	0	0	0	0
11/20 GB	0	0	0	0/0	0	0	0	0	11/20 GB	1	1	0	0/0	0	0	0	0
11/24 @DAL	1	1	0	0/0	0	0	0	0	11/24 @DAL	1	1	0	0/0	0	0	0	0
12/4 @ARI	0	0	0	0/0	2	0	0	0	12/4 @ARI	0	0	0	0/0	0	0	0	0
12/11 @PHI	5	5	0	0/0	0	0	0	0	12/11 @PHI	1	1	0	0/0	1	1	0	0
12/19 CAR	1	1	0	1/0	2	0	0	0	12/19 CAR	1	1	0	0/0	0	0	0	0
12/24 @CHI									12/24 @CHI								
1/1 NYG									1/1 NYG								
TOTALS	25	23	2	1/0	5	1	1	0	TOTALS	7	7	0	0/0	1	1	0	0

						Ι	DEFI	ENSI	VE BACKS								
			38 F	Kendall Fuller								23 I	DeAngelo Hall				
	TOT	SOLO	ASST.	SACKS/YDS	PD	INT.	FR	FF		ТОТ	SOLO	ASST.	SACKS/YDS	PD	INT.	FR	FF
9/12 PIT				Inactive					9/12 PIT	6	3	3	0/0	0	0	0	0
9/18 DAL				Inactive					9/18 DAL	5	3	2	0/0	1	0	0	0
9/25 @NYG				Inactive					9/25 @NYG	5	4	1	0/0	0	0	0	0
10/2 CLE	8	7	1	0/0	0	0	0	0	10/2 CLE			Re	serve/Injured	-	-		
10/9 @BAL	3	3	0	0/0	1	0	0	0	10/9 @BAL			Re	serve/Injured				
10/16 PHI	3 1 2 0/0 0 0 0 10/16 PHI Reserve/Injured																
10/23 @DET	0																
10/30 @CIN	7	7	0	0/0	0	0	0	0	10/30 @CIN			Re	serve/Injured				
11/13 MIN	5	4	1	0/0	1	0	0	0	11/13 MIN			Re	serve/Injured				
11/20 GB	3	2	1	0/0	0	0	0	0	11/20 GB			Re	serve/Injured				
11/24 @DAL	5	5	0	0/0	0	0	0	0	11/24 @DAL			Re	serve/Injured				
12/4 @ARI	3	2	1	0/0	0	0	0	0	12/4 @ARI			Re	serve/Injured				
12/11 @PHI	0	0	0	0/0	0	0	0	0	12/11 @PHI			Re	serve/Injured				
12/19 CAR	1	0	1	0/0	0	0	0	0	12/19 CAR			Re	serve/Injured				
12/24 @CHI									12/24 @CHI								
1/1 NYG									1/1 NYG								
TOTALS	38	31	7	0/0	2	0	0	0	TOTALS	16	10	6	0/0	1	0	0	0

			29 D	uke Ihenacho								24 .	Josh Norman				
	TOT	SOLO	ASST.	SACKS/YDS	PD	INT.	FR	FF		ТОТ	SOLO	ASST.	SACKS/YDS	PD	INT.	FR	FF
9/12 PIT		_		Inactive	_	_	_		9/12 PIT	6	3	3	0/0	2	0	0	0
9/18 DAL	0	0	0	0/0	0	0	0	0	9/18 DAL	5	4	1	0/0	3	0	0	1
9/25 @NYG	3	3	0	0/0	0	0	0	0	9/25 @NYG	6	5	1	0/0	2	0	0	0
10/2 CLE	2	2	0	0/0	0	0	0	0	10/2 CLE	6	4	2	0/0	1	1	0	0
10/9 @BAL	9	8	1	0/0	1	0	0	0	10/9 @BAL	1	1	0	0/0	0	0	0	0
10/16 PHI	4	3	1	0/0	0	0	0	0	10/16 PHI	2	0	2	0/0	0	0	0	0
10/23 @DET	1	1	0	0/0	0	0	0	0	10/23 @DET	1	1	0	0/0	0	0	0	0
10/30 @CIN	4	4	0	0/0	1	0	0	0	10/30 @CIN	6	6	0	0/0	3	0	0	0
11/13 MIN	2	2	0	0/0	0	0	0	0	11/13 MIN	3	2	1	0/0	0	0	0	0
11/20 GB	1	1	0	0/0	0	0	0	0	11/20 GB	3	3	0	0/0	0	0	0	1
11/24 @DAL	5	3	2	0/0	0	0	0	0	11/24 @DAL	4	4	0	0/0	0	0	0	0
12/4 @ARI	6	6	0	0/0	0	0	0	0	12/4 @ARI	5	5	0	0/0	1	0	0	0
12/11 @PHI	7	7	0	0/0	0	0	0	0	12/11 @PHI	2	1	1	0/0	0	0	0	0
12/19 CAR	3	1	2	0/0	0	0	0	0	12/19 CAR	7	5	2	0/0	1	0	0	0
12/24 @CHI									12/24 @CHI								
1/1 NYG									1/1 NYG								
TOTALS	47	41	6	0/0	2	0	0	0	TOTALS	57	44	13	0/0	13	1	0	2

			35 Da	ashaun Phillips								20	Greg Toler				
	TOT	SOLO	ASST.	SACKS/YDS	PD	INT.	FR	FF		ТОТ	SOLO	ASST.	SACKS/YDS	PD	INT.	FR	FF
9/12 PIT	2	1	1	0/0	0	0	0	0	9/12 PIT	0	0	0	0/0	0	0	0	0
9/18 DAL	5	3	2	0/0	0	0	1	0	9/18 DAL	1	0	1	0/0	0	0	0	0
9/25 @NYG	0	0	0	0/0	0	0	0	0	9/25 @NYG	1	1	0	0/0	0	0	1	0
10/2 CLE				Inactive		-	-		10/2 CLE	0	0	0	0/0	0	0	0	0
10/9 @BAL				Inactive					10/9 @BAL	4	4	0	0/0	0	0	0	0
10/16 PHI				Inactive					10/16 PHI	0	0	0	0/0	0	0	0	0
10/23 @DET				Inactive					10/23 @DET	0	0	0	0/0	1	0	0	0
10/30 @CIN				Inactive					10/30 @CIN	0	0	0	0/0	0	0	0	0
11/13 MIN			No	t With Team					11/13 MIN	0	0	0	0/0	0	0	0	0
11/20 GB			Pr	actice Squad					11/20 GB	0	0	0	0/0	0	0	0	0
11/24 @DAL			Pr	actice Squad					11/24 @DAL	0	0	0	0/0	0	0	0	0
12/4 @ARI				Inactive					12/4 @ARI	0	0	0	0/0	0	0	0	0
12/11 @PHI			Pr	actice Squad					12/11 @PHI	1	1	0	0/0	0	0	0	0
12/19 CAR			Pr	actice Squad					12/19 CAR	3	3	0	0/0	0	0	0	0
12/24 @CHI									12/24 @CHI								
1/1 NYG									1/1 NYG								
TOTALS	7	4	3	0/0	0	0	1	0	TOTALS	10	9	1	0/0	1	0	1	0

							DEF	ENSI	<b>VE BACKS</b>								
			45	Josh Evans					_			39 Doi	nte Whitner Sr.				
	ТОТ	SOLO	ASST.	SACKS/YDS	PD	INT	. FR	FF		TOT	SOLO	ASST.	SACKS/YDS	PD	INT.	FR	FF
9/12 PIT			No	t With Team					9/12 PIT			No	t With Team				
9/18 DAL			No	t With Team					9/18 DAL			No	t With Team				
9/25 @NYG			No	t With Team					9/25 @NYG			No	t With Team				
10/2 CLE			No	t With Team					10/2 CLE			No	t With Team				
10/9 @BAL	0	0	0	0/0	0	0	0	0	10/9 @BAL	0	0	0	0/0	0	0	0	0
10/16 PHI	1	0	1	0/0	0	0	0	0	10/16 PHI	4	4	0	0/0	0	0	0	0
10/23 @DET		-		Inactive	_	-	-	-	10/23 @DET	8	4	4	0/0	0	0	0	0
10/30 @CIN			No	t With Team					10/30 @CIN	9	8	1	0/0	0	0	0	0
11/13 MIN			No	t With Team					11/13 MIN	8	6	2	0/0	0	0	0	0
11/20 GB			No	t With Team					11/20 GB	10	8	2	0/0	0	0	0	0
11/24 @DAL			No	t With Team					11/24 @DAL	4	4	0	0/0	0	0	0	0
12/4 @ARI			No	t With Team					12/4 @ARI	2	0	2	0/0	0	0	0	0
12/11 @PHI			No	t With Team					12/11 @PHI	8	7	1	0/0	0	0	0	0
12/19 CAR			No	t With Team					12/19 CAR	6	4	2	0/0	0	0	0	1
12/24 @CHI									12/24 @CHI								
1/1 NYG									1/1 NYG								
TOTALS	1	0	1	0/0	0	0	0	0	TOTALS	59	45	14	0/0	0	0	0	1

						KICKOFI	F RETURNS						
			41 Will E	Blackmon						25 Chris	Fhompson		
	NO.	YDS	AVG.	FC	LG	TD		NO.	YDS	AVG.	FC	LG	TD
9/12 PIT	1	29	29.0	0	29	0	9/12 PIT	0	0	-	0	0	0
9/18 DAL	0	0	-	0	0	0	9/18 DAL	1	28	28.0	0	28	0
9/25 @NYG	0	0	-	0	0	0	9/25 @NYG	1	25	25.0	0	25	0
10/2 CLE	0	0	-	0	0	0	10/2 CLE	1	26	26.0	0	26	0
10/9 @BAL	1	45	45.0	0	45	0	10/9 @BAL	0	0	-	0	0	0
10/16 PHI	1	18	18.0	0	18	0	10/16 PHI	2	34	17.0	0	22	0
10/23 @DET	0	0	-	0	0	0	10/23 @DET	0	0	-	0	0	0
10/30 @CIN	0	0	-	0	0	0	10/30 @CIN	3	53	17.7	0	19	0
11/13 MIN	0	0	-	0	0	0	11/13 MIN	1	27	27.0	0	27	0
11/20 GB	0	0	-	0	0	0	11/20 GB	2	40	20.0	0	24	0
11/24 @DAL	0	0	-	0	0	0	11/24 @DAL	0	0	-	0	0	0
12/4 @ARI	0	0	-	0	0	0	12/4 @ARI	1	26	26.0	0	26	0
12/11 @PHI			Inac	ctive			12/11 @PHI	4	85	21.3	0	25	0
12/19 CAR	1	17	17.0	0	17	0	12/19 CAR	1	16	16.0	0	16	0
12/24 @CHI							12/24 @CHI						
1/1 NYG							1/1 NYG						
TOTALS	4	109	27.3	0	45	0	TOTALS	17	360	21.2	0	28	0

_			19 Rash	ad Ross			_			84 Nil	es Paul		
	NO.	YDS	AVG.	FC	LG	TD		NO.	YDS	AVG.	FC	LG	TD
9/12 PIT			Inac	ctive			9/12 PIT	0	0	0.0	0	0	0
9/18 DAL			Inac	ctive			9/18 DAL	1	14	14.0	0	14	0
9/25 @NYG	0	0	-	0	0	0	9/25 @NYG	0	0	-	0	0	0
10/2 CLE	0	0	-	0	0	0	10/2 CLE	0	0	-	0	0	0
10/9 @BAL	0	0	-	0	0	0	10/9 @BAL	0	0	-	0	0	0
10/16 PHI	0	0	-	0	0	0	10/16 PHI	0	0	-	0	0	0
10/23 @DET			Inac	ctive			10/23 @DET	0	0	-	0	0	0
10/30 @CIN			Inac	ctive			10/30 @CIN	0	0	-	0	0	0
11/13 MIN	1	22	22.0	0	22	0	11/13 MIN			Reserve	/Injured		
11/20 GB			Inac	ctive			11/20 GB			Reserve	/Injured		
11/24 @DAL			Inac	ctive			11/24 @DAL			Reserve	/Injured		
12/4 @ARI			Inac	ctive			12/4 @ARI			Reserve	e/Injured		
12/11 @PHI			Inac	ctive			12/11 @PHI			Reserve	/Injured		
12/19 CAR			Inac	ctive			12/19 CAR			Reserve	/Injured		
12/24 @CHI							12/24 @CHI						
1/1 NYG							1/1 NYG						
TOTALS	1	22	22.0	0	22	0	TOTALS	1	14	14.0	0	14	0

#### 13 Maurice Harris

	NO.	YDS	AVG.	FC	LG	TD
9/12 PIT			Practic	e Squad		
9/18 DAL			Practic	e Squad		
9/25 @NYG			Practic	e Squad		
10/2 CLE			Practic	e Squad		
10/9 @BAL			Practic	e Squad		
10/16 PHI			Practic	e Squad		
10/23 @DET	0	0	-	0	0	0
10/30 @CIN	1	17	17.0	0	0	0
11/13 MIN	0	0	-	0	0	0
11/20 GB	0	0	-	0	0	0
11/24 @DAL	0	0	-	0	0	0
12/4 @ARI	2	30	15.0	0	26	0
12/11 @PHI	0	0	-	0	0	0
12/19 CAR	0	0	-	0	0	0
12/24 @CHI						
1/1 NYG						
TOTALS	3	47	15.7	0	26	0

						PUNT F	RETURNS						
			80 Jamison	n Crowder			_			19 Rasł	ad Ross		
	NO.	YDS	AVG.	FC	LG	TD		NO.	YDS	AVG.	FC	LG	TD
9/12 PIT	1	17	17.0	1	17	0	9/12 PIT			Inac	ctive		
9/18 DAL	2	30	15.0	0	21	0	9/18 DAL			Inac	ctive		
9/25 @NYG	2	58	29.0	0	50	0	9/25 @NYG	0	0	-	0	0	0
10/2 CLE	0	0	-	0	0	0	10/2 CLE	0	0	-	0	0	0
10/9 @BAL	2	89	44.5	1	85t	1	10/9 @BAL	0	0	-	0	0	0
10/16 PHI	3	13	4.3	2	8	0	10/16 PHI	0	0	-	0	0	0
10/23 @DET	0	0	-	0	0	0	10/23 @DET			Inac	ctive		
10/30 @CIN	2	23	11.5	2	23	0	10/30 @CIN						
11/13 MIN	2	6	3.0	3	5	0	11/13 MIN	0	0	-	0	0	0
11/20 GB	1	8	8.0	1	8	0	11/20 GB			Inac	ctive		
11/24 @DAL	0	0	-	1	0	0	11/24 @DAL			Inac	ctive		
12/4 @ARI	2	17	8.5	0	10	0	12/4 @ARI			Inad	ctive		
12/11 @PHI	2	13	6.5	0	8	0	12/11 @PHI			Inac	ctive		
12/19 CAR	3	14	4.7	0	5	0	12/19 CAR			Inac	ctive		
12/24 @CHI							12/24 @CHI						
1/1 NYG							1/1 NYG						
TOTALS	22	288	13.1	11	85	1	TOTALS	0	0	0	0	0	0

			47 Quinto	n Dunbar						41 Will I	Blackmon		
	NO.	YDS	AVG.	FC	LG	TD		NO.	YDS	AVG.	FC	LG	TD
9/12 PIT	0	0	-	0	0	0	9/12 PIT	0	0	-	0	0	0
9/18 DAL	0	0	-	0	0	0	9/18 DAL	0	0	-	0	0	0
9/25 @NYG	1	0	0.0	0	0	0	9/25 @NYG	0	0	-	0	0	0
10/2 CLE	0	0	-	0	0	0	10/2 CLE	0	0	-	0	0	0
10/9 @BAL	0	0	-	0	0	0	10/9 @BAL	0	0	-	0	0	0
10/16 PHI	0	0	-	0	0	0	10/16 PHI	0	0	-	0	0	0
10/23 @DET	0	0	-	0	0	0	10/23 @DET	1	16	16.0	1	16	0
10/30 @CIN	0	0	-	0	0	0	10/30 @CIN	0	0	-	0	0	0
11/13 MIN	0	0	-	0	0	0	11/13 MIN	0	0	-	0	0	0
11/20 GB	0	0	-	0	0	0	11/20 GB	0	0	-	0	0	0
11/24 @DAL	0	0	-	0	0	0	11/24 @DAL	0	0	-	0	0	0
12/4 @ARI	0	0	-	0	0	0	12/4 @ARI	0	0	-	0	0	0
12/11 @PHI	0	0	-	0	0	0	12/11 @PHI			Inac	ctive		
12/19 CAR	0	0	-	0	0	0	12/19 CAR	0	0	-	0	0	0
12/24 @CHI							12/24 @CHI						
1/1 NYG							1/1 NYG						
TOTALS	1	0	0.0	0	0	0	TOTALS	1	16	16.0	1	16	0

												]	KICK	(IN(	6.2											
												3 D	ustin	Нор	okins											
				Ur	nder	20	20	)-29	Yds	30	-39 \	Yds	40	-49 `	Yds	50	0+ Y	'ds		Tota	1	OPPO	NENTS	' KICKOI	FF RET	URNS
	XP	-	XPA	FG	-	FGA	FG	-	FGA	FG	-	FGA	FG	-	FGA	FG	-	FGA	FG	-	FGA	NO.	YDS	AVG.	ТВ	TD
9/12 PIT	1	-	1	0	-	0	0	-	0	2	-	2	1	-	1	0	-	0	3	-	3	1	18	18.0	4	0
9/18 DAL	2	-	2	0	-	0	2	-	2	1	-	1	0	-	0	0	-	0	3	-	3	2	52	26.0	4	0
9/25 @NYG	2	-	2	0	-	0	1	-	1	2	-	2	2	-	2	0	-	0	5	-	5	1	15	15.0	7	0
10/2 CLE	4	-	4	0	-	0	0	-	0	0	-	0	1	-	1	0	-	0	1	-	1	1	17	17.0	5	0
10/9 @BAL	1	-	2	0	-	0	1	-	1	0	-	0	0	-	0	0	-	1	1	-	2	1	19	19.0	3	0
10/16 PHI	3	-	3	0	-	0	0	-	0	1	-	1	0	-	0	1	-	1	2	-	2	2	111	55.5	4	1
10/23 @DET	2	-	2	0	-	0	0	-	0	1	-	1	0	-	1	0	-	0	1	-	2	0	0	-	3	0
10/30 @CIN	3	-	3	0	-	0	1	-	1	0	-	1	1	-	1	0	-	1	2	-	4	1	65	65.0	5	0
11/13 MIN	2	-	2	0	-	0	1	-	1	2	-	2	0	-	0	1	-	1	4	-	4	2	44	22.0	5	0
11/20 GB	3	-	4	0	-	0	0	-	0	1	-	1	0	-	0	0	-	0	1	-	1	4	32	8.0	4	0
11/24 @DAL	2	-	2	0	-	0	2	-	2	0	-	0	0	-	1	0	-	1	2	-	4	1	0	0.0	3	0
12/4 @ARI	2	-	2	0	-	0	1	-	1	0	-	0	1	-	1	1	-	1	3	-	3	0	0	-	6	0
12/11 @PHI	3	-	3	0	-	0	0	-	0	0	-	1	0	-	0	0	-	0	0	-	1	4	65	16.3	27	0
12/19 CAR	0	-	1	0	-	0	1	-	1	1	-	1	1	-	1	0	-	0	3	-	3	2	31	15.5	3	0
12/24 @CHI																										
1/1 NYG																										
TOTALS	30	-	33	0	-	0	10	-	10	11	-	13	7	-	9	3	-	6	31	-	38	22	469	21.3	83	1
	9	0.9%	6		0.0%	6	1	100.0	)%	8	84.69	%	7	7.89	%		50.0	%		81.69	%					

						PUNTI	NG						
						5 Tress	Way						
				GROSS	NET		INSIDE			OPPONEN	NTS' PUNT	RETURNS	,
	NO.	YDS	LG	AVG.	AVG.	ТВ	20	BLK	NO.	YDS	AVG.	FC	TD
9/12 PIT	1	27	27	27.0	27.0	0	1	0	0	0	-	1	0
9/18 DAL	2	75	43	37.5	34.0	0	1	0	1	7	7.0	0	0
9/25 @NYG	2	91	56	45.5	38.5	0	0	0	1	14	14.0	0	0
10/2 CLE	3	146	59	48.7	42.0	0	2	0	2	20	10.0	0	0
10/9 @BAL	6	253	61	42.2	35.5	2	2	0	1	0	0.0	0	0
10/16 PHI	4	211	58	52.8	40.0	1	1	0	3	31	10.3	0	0
10/23 @DET	2	86	59	43.0	33.0	1	1	0	0	0	-	1	0
10/30 @CIN	3	128	51	42.7	39.7	0	1	0	3	9	3.0	0	0
11/13 MIN	2	92	51	46.0	43.5	0	0	0	1	5	5.0	1	0
11/20 GB	3	114	46	38.0	34.7	0	1	0	1	10	10.0	1	0
11/24 @DAL	1	39	39	39.0	39.0	0	1	0	0	0	-	1	0
12/4 @ARI	2	89	59	44.5	38.0	0	1	0	1	13	13.0	1	0
12/11 @PHI	3	141	49	47.0	45.3	0	0	0	1	5	5.0	0	0
12/19 CAR	6	286	56	47.7	37.8	0	0	0	5	59	11.8	0	0
12/24 @CHI													
1/1 NYG													
TOTALS	40	1778	61	44.5	38.1	4	12	0	20	173	8.7	6	0

			TAKEAWAYS			
			REDSKINS			
	TAKEAWAY	FORCED BY	<b>REC'D BY/INTERCEPTOR</b>	DOWN-DIST-YD LINE-QT	RT YDS	PTS OFF
9/12 PIT	Interception	(Ben Roethlisberger)	Bashaud Breeland	2-10-WAS 46-1	26	3
9/18 DAL	Fumble	Josh Norman (Ezekiel Elliott)	Dashaun Phillips	2-1-DAL 34-3	0	3
9/25 @NYG	Fumble	Will Blackmon (Shane Vereen)	Greg Toler	2-27-WAS 47-2	0	0
9/25 @NYG	Interception	(Eli Manning)	Quinton Dunbar	1-10-WAS 15-4	0	0
9/25 @NYG	Interception	(Eli Manning)	Su'a Cravens	1-10-NYG 39-4	2	0
10/2 CLE	Fumble	Will Compton (Malcolm Johnson)	Quinton Dunbar	1-10-WAS 16-3	0	7
10/2 CLE	Fumble	Ziggy Hood (Duke Johnson)	Will Compton	2-2-50-4	0	0
10/2 CLE	Interception	(Cody Kessler)	Josh Norman	2-2-CLE 10-4	1	7
10/9 @BAL	Fumble	Ty Nsekhe (C.J. Mosley)	(Touchback)	2-8-WAS 3-3	0	3
10/16 PHI			None			
10/23 @DET			None			
10/30 @CIN	Interception	(Andy Dalton)	Will Compton	2-10-WAS 20-4	0	7
10/30 @CIN	Fumble	Chris Baker (Andy Dalton)	Anthony Lanier II	3-1-CIN 46-OT	0	0
11/13 MIN	Interception	(Sam Bradford)	Preston Smith	2-10-WAS 39-4	22	3
11/20 GB	Fumble	Josh Norman (Jared Cook)	Will Compton	2-2-WAS 38-4	0	7
11/20 GB	Interception	(Brett Hundley)	Martrell Spaight	4-2-GB 33-4	8	0
11/24 @DAL			None			
12/4 @ARI			None			
12/11 @PHI	Interception	(Carson Wentz)	Deshazor Everett	3-3-WAS 3-1	0	0
12/11 @PHI	Fumble	Ryan Kerrigan (Carson Wentz)	Trent Murphy	2-10-WAS 14-4	7	0
12/19 CAR			None			

			OPPONENTS			
	TAKEAWAY	FORCED BY (REDSKIN)	<b>REC'D BY/INTERCEPTOR</b>	DOWN-DIST-YD LINE-QT	RT YDS	PTS OFF
9/12 PIT	Interception	(Kirk Cousins)	Ryan Shazier	1-10-WAS 44-3	0	7
9/12 PIT	Interception	(Kirk Cousins)	James Harrison	3-3-PIT 3-4	0	0
9/18 DAL	Interception	(Kirk Cousins)	Barry Church	3-6-DAL 6-4	0	7
9/25 @NYG	Fumble	(Quinton Dunbar muffed punt)	Dwayne Harris	4-6-NYG 29-1	0	7
10/2 CLE	Interception	(Kirk Cousins)	Jamar Taylor	1-10-WAS 25-2	29	7
10/9 @BAL	Fumble	Zachary Orr (Matt Jones)	Zachary Orr	1-10-WAS 17-2	0	0
10/9 @BAL	Interception	(Kirk Cousins)	C.J. Mosley	2-8-WAS 3-3	12	0
10/16 PHI	Interception	(Kirk Cousins)	Malcolm Jenkins	1-10-PHI 38-2	64t	7
10/23 @DET	Fumble	Brandon Copeland (Matt Jones)	Tavon Wilson	1-7-DET 7-1	0	3
10/23 @DET	Fumble	Khyri Thornton (Kirk Cousins)	Kerry Hyder	3-1-DET 34-3	0	3
10/30 @CIN	Interception	(Kirk Cousins)	George Iloka	3-14-WAS 37-2	0	0
11/13 MIN	Fumble	Linval Joseph (Chris Thompson)	Everson Griffen	1-10-WAS 25-2	0	6
11/20 GB			None			
11/24 @DAL			None			
12/4 @ARI	Fumble	Calais Campbell (Kirk Cousins)	Markus Golden	2-8-WAS 45-3	20	7
12/4 @ARI	Interception	(Kirk Cousins)	Patrick Peterson	3-4-ARI 28-4	2	0
12/11 @PHI	Interception	(Kirk Cousins)	Leodis McKelvin	2-6-WAS 20-4	29	6
12/19 CAR	Interception	(Kirk Cousins)	Kurt Coleman	1-10-WAS 38-1	37	3
12/19 CAR	Fumble	Wes Horton (Kirk Cousins)	Wes Horton	1-10-WAS 14-3	4	7
12/19 CAR	Fumble	Kyle Love (Jamison Crowder)	Kyle Love	2-12-WAS 44-4	0	0

		SCORING DRIVES						
		REDSKINS						
0/10 DE		SCORING PLAY	PLAYS		DRIVE TIME	WAS-OPP	QT	REMAINING
9/12 PIT	Punt	D. Hopkins 31 yd. Field Goal	9	54	3:24	3-0	1	6:01
9/12 PIT	Interception	D. Hopkins 40 yd. Field Goal	5	14	2:38	6-0	1	1:13
9/12 PIT	Kickoff	D. Hopkins 34 yd. Field Goal	9 7	52 77	5:00	9-24	3	6:01
9/12 PIT	Punt	C. Thompson 1 yd. run (D. Hopkins kick)	-		2:18	16-24	4	13:05
9/18 DAL		M. Jones 14 yd. run (D. Hopkins kick)	8	75	3:31	7-10	2	13:08
9/18 DAL	Kickoff	D. Hopkins 36 yd. Field Goal	12	56	4:08	10-13	2	0:31
9/18 DAL	Kickoff	J. Crowder 11 yd. pass from K. Cousins (D. Hopkins kick)	8	75	3:44	17-13	3	11:16
9/18 DAL	Kickoff	D. Hopkins 29 yd. Field Goal	7	27	3:35	20-20	3	2:06
9/18 DAL	Fumble	D. Hopkins 22 yd. Field Goal	5	30	1:35	23-20	3	0:07
9/25 @NYG	Kickff	D. Hopkins 49 yd. Field Goal	7	29	2:43	3-7	1	9:35
9/25 @NYG	Kickoff	D. Hopkins 33 yd. Field Goal	11	60	5:45	6-14	1	0:25
9/25 @NYG	Punt	D. Hopkins 45 yd. Field Goal	7	9	3:58	9-14	2	8:34
9/25 @NYG	Kickoff	D. Jackson 44 yd. pass from K. Cousins (D. Hopkins kick)	2	75	0:32	16-21	2	3:40
9/25 @NYG	Punt	J. Crowder 55 yd. pass from K. Cousins (D. Hopkins kick)	3	50	1:17	23-21	3	9:45
9/25 @NYG	Kickoff	D. Hopkins 25 yd. Field Goal	15	68	6:32	26-24	4	14:57
9/25 @NYG	Kickoff	D. Hopkins 37 yd. Field Goal	10	56	6:02	29-27	4	1:51
10/2 CLE	Kickoff	J. Reed 8 yd. pass from K. Cousins (D. Hopkins kick)	12	75	7:20	7-0	1	7:40
10/2 CLE	Punt	J. Reed 9 yd. pass from K. Cousins (D. Hopkins kick)	8	80	4:14	14-0	1	0:27
10/2 CLE	Kickoff	D. Hopkins 49 yd. Field Goal	10	32	5:26	17-14	2	2:29
10/2 CLE	Fumble	C. Thompson 5 yd. pass from K. Cousins (D. Hopkins kick)	10	91	5:28	24-20	4	10:39
10/2 CLE	Interception	M. Jones 1 yd. run (D. Hopkins kick)	4	39	2:03	31-20	4	4:25
10/9 @BAL	Punt	P. Garçon 21 yd. pass from K. Cousins (D. Hopkins kick)	3	50	1:33	13-10	3	8:28
10/9 @BAL	Fumble	D. Hopkins 27 yd. Field Goal	11	72	5:55	16-10	3	0:14
10/16 PHI	Punt	J. Crowder 16 yd. pass from K. Cousins (D. Hopkins kick)	3	71	1:31	7-0	1	0:51
10/16 PHI	Punt	V. Davis 13 yd. pass from K. Cousins (D. Hopkins kick)	9	90	5:31	14-0	2	7:48
10/16 PHI	Kickoff	M. Jones 1 yd. run (D. Hopkins kick)	13	75	3:49	21-14	2	0:06
10/16 PHI	Kickoff	D. Hopkins 32 yd. Field Goal	12	65	6:20	24-14	3	8:40
10/16 PHI	Kickoff	D. Hopkins 50 yd. Field Goal	7	58	3:13	27-17	4	9:43
10/23 @DET	Punt	D. Hopkins 38 yd. Field Goal	10	51	3:17	3-3	2	0:00
10/23 @DET	Kickoff	R. Kelley 1 yd. pass from K. Cousins (D. Hopkins kick)	9	75	4:50	10-13	4	8:20
10/23 @DET	Punt	K. Cousins 19 yd. run (D. Hopkins kick)	9	76	4:15	17-13	4	1:05
10/30 @CIN	Kickoff	R. Kelley 4 yd. run (D. Hopkins kick)	15	80	7:22	7-0	1	7:38
10/30 @CIN	Punt	D. Hopkins 20 yd. Field Goal	9	77	4:04	10-7	2	8:16
	Kickoff	J. Reed 23 yd. pass from K. Cousins (D. Hopkins kick)	5	91	2:13	17-20	3	3:02
10/30 @CIN	Interception	J. Crowder 33 yd. pass from K. Cousins (D. Hopkins kick)	7	83	4:18	24-20	4	9:30
10/30 @CIN	-	D. Hopkins 40 yd. Field Goal	10	45	2:08	27-27	4	1:07
11/13 MIN	Punt	J. Crowder 4 yd. pass from K. Cousins (D. Hopkins kick)	10	68	4:19	7-0	1	9:04
11/13 MIN	Punt	V. Davis 38 yd. pass from K. Cousins (D. Hopkins kick)	9	91	4:58	14-0	2	14:18
11/13 MIN	Kickoff	D. Hopkins 30 yd. Field Goal	12	55	6:07	17-20	3	8:53
11/13 MIN	Punt	D. Hopkins 37 yd. Field Goal	11	49	5:16	20-20	3	0:38
11/13 MIN	Punt	D. Hopkins 50 yd. Field Goal	7	60	3:21	23-20	4	9:33
11/13 MIN	Interception	D. Hopkins 28 yd. Field Goal	8	32	3:13	26-20	4	2:31
11/20 GB	<u>^</u>	D. Jackson 17 yd. pass from K. Cousins (D. Hopins kick)	8	55	3:52	7-0	1	2:56
11/20 GB		R. Kelley 10 yd. run (Two-Point failed)	8	75	2:58	13-10	2	0:39
11/20 GB		D. Hopkins 37 yd. Field Goal	9	53	5:37	16-10	3	9:23
11/20 GB		J. Crowder 44 yd. pass from K. Cousins (Two-Point failed)	7	74	3:34	22-10	3	2:00
11/20 GB	Kickoff	P. Garçon 70 yd. pass from K. Cousins (D. Hopkins kick)	2	75	0:26	29-17	4	14:25
11/20 GB	Kickoff	R. Kelley 1 yd. run (Kick failed)	11	81	6:10	35-17	4	3:54
11/20 GB 11/20 GB	Fumble	R. Kelley 4 yd. run (D. Hopkins kick)	3	72	0:25	42-24	4	2:26
11/20 GB 11/24 @DAL	Punt	D. Hopkins 24 yd. Field Goal	7	72	3:51	3-7	4	14:04
11/24 @DAL 11/24 @DAL	Kickoff	D. Hopkins 24 yd. Field Goal	11	73	1:42	5-7 6-17	2	0:03
11/24 @DAL 11/24 @DAL		J. Reed 5 yd. pass from K. Cousins (Two-Point failed)	11	73 90				0:03 14:54
	Punt Kiekoff	• •			7:55	12-17	4	
11/24 @DAL	Kickoff	D. Jackson 67 yd. pass from K. Cousins (D. Hopkins kick)	3	75 75	1:27	19-24	4	9:22
11/24 @DAL	Kickoff	J. Reed 8 yd. pass from K. Cousins (D. Hopkins kick)	15	75	4:36	26-31	4	1:53
12/4 @ARI	Punt	D. Hopkins 47 yd. Field Goal	7	40	3:33	3-7	2	9:48
12/4 @ARI		D. Hopkins 20 yd. Field Goal	11	47	5:26	6-7	2	1:52
12/4 @ARI	Kickoff	K. Cousins 1 yd. run (D. Hopkins kick)	5	74	2:24	13-10	3	12:36
12/4 @ARI	Kickoff	J. Crowder 26 yd. pass from K. Cousins (D. Hopkins kick)	8	75	3:04	20-17	3	1:06
12/4 @ARI	Kickoff	D. Hopkins 53 yd. Field Goal (Continued on next page)	10	40	5:08	23-24	4	6:01

(Continued on next page)

Returns of any kind for touchdowns are not included on this chart; they do not count as drives.

		SCORING DRIVES						
12/11 @PHI	Kickoff	R. Kelley 22 yd. run (D. Hopkins kick)	10	69	6:18	7-6	2	4:11
12/11 @PHI	Punt	D. Jackson 80 yd. pass from K. Cousins (D. Hopkins kick)	2	81	0:43	14-13	3	9:14
12/11 @PHI	Downs	P. Garçon 15 yd. pass from K. Cousins (D. Hopkins kick)	6	54	3:14	21-13	3	0:07
12/11 @PHI	Kickoff	C. Thompson 25 yd. run (Two-Point failed)	8	77	3:06	27-22	4	1:53
12/19 CAR	Punt	D. Hopkins 43 yd. Field Goal	8	38	3:52	3-3	1	6:18
12/19 CAR	Punt	R. Kelley 5 yd. run (kick failed)	7	89	4:54	9-13	2	3:43
12/19 CAR	Kickoff	D. Hopkins 26 yd. Field Goal	13	67	5:59	12-23	4	14:08
12/19 CAR	Punt	D. Hopkins 34 yd. Field Goal	9	56	1:53	15-23	4	3:44

OPTANNED         SCORNCE PLAY         PLAYS         TWS         DRVE TIME         WAS 201         QT         REMAINSING           9/12 PT         Lokafi         C. Rovell Agi, Lead         Reveal Head         14         67         5.23         6-14         2         0-13           9/12 PT         Lickafi         C. Rovell Licka         15         75         2-24         6-37         1         1-123           9/12 PT         Lickafi         C. Rovell Licka         5         75         2-24         6-38         4         1-54           9/12 PT         Downs         D. Williams 6 yt an C. Rovell Licka         6         45         2-23         16-38         4         1-55           9/13 PL         Lickaford         D. Binary 2-24. Kradk         0         4         4-31         7-13         2         4-34           9/15 ML         Lickaford         D. Rovell Licka         10         75         2-35         1-7         1         1-139           9/15 ML         D. Rovell Kicka         10         75         2-32         1-4         1         0-10           9/15 ML         D. Rovell Kicka         10         7         2-32         2-4         1-4         1         0-1			SCORING DRIVES						
M1210T         Koloff         A. Brown 2x Jegus from B. Bunch Bunch Bunch Buck Likk)         11         75         53.8         6-7         2         0.14         2         0.01           91210T         Rickoff         C. Bowell 4:0y Lickoff         8         47         3:42         6-14         2         0.01           91210T         Rickoff         C. Bowell 4:0y Lickoff         8         47         3:42         6-14         2         0.01           91210T         Rickoff         D. Williams 5 yLun (C. Bowell kick)         13         75         5:35         0.53         1         9:25           918 DAL         Rickoff         D. Balley 23 yL field Goal         10         45         4:31         7:13         1.53         2         4:34           918 DAL         Rickoff         D. Balley 31 yL field Goal         10         45         3:35         1.53         1.54         4         4:55           918 DAL         Rickoff         D. Balley 31 yL field Goal         10         45         4:31         7:13         1.54         14:12         1:12:18           918 DAL         Rickoff         D. Balley 31 yL field Goal         9         6         3:16         2:55         7:14         1         1:12:			OPPONENTS						
9/12 PT         Down         E. Rogeri 3 of part from B. Rochikaleger C. Bowell kick)         14         67         5.22         6.44         2         0.31           9/12 PT         Riscerption         A. Rown Party nom R. Rochikaleger C. Rowell kick)         57         5         2.04         6.43         3         7.13           9/12 PT         Rischoft         D. Buylinnes 13 yt. Lett. C. Bowell kick)         6         45         2.23         16.38         4         1.53.4           9/13 PLAL         Rischoft         D. Buylinnes 13 yt. Lett. C. Bowell kick)         6         45         2.23         16.38         4         1.54.4           9/13 PLAL         Patt         D. Buylinnes 13 yt. Lett. C. Bowell kick)         6         4         5         3.13         0.00         1         1.13.9           9/13 PLAL         Patt         D. Present sytt. nu (D. Bown kick)         3         28         1.05         3.14         6.1         6.1         6.1         6.1         6.1         6.1         6.2         7.3         7.3         7.3         7.3         7.3         7.3         7.3         7.3         7.3         7.3         7.3         7.3         7.3         7.3         7.3         7.3         7.3         7.3									
912 PT         Kisonif         C. Rowell & Strahl Tripl Coal         8         47         5.42         6.47         5         10.123           912 PT         Deven D. Wiltiam (5 dr. nr. C. Bowell kick)         13         7.6         5.33         0.63         1         9.755           912 PT         Deven D. Wiltiam (5 dr. nr. C. Bowell kick)         13         7.6         5.33         0.70         1         1.83           918 NLA         Neth T. F. Binling (sid)         9         4         5.33         0.70         1         1.83           918 NLA         Kichoff         D. Bully Si Jy (Field Goal         10         4.3         4.31         7.73         2         4.445           925 BNYG         Michoff Datt         X even 1 yd. nu. If Danity kick)         11         80         5.50         25.27         4         4.455           925 BNYG         Michoff Datt         X even 1 yd. nu. If Danity kick)         11         80         5.50         25.27         4         4.455           925 BNYG         Michoff Datt         X even 1 yd. nu. If Danity kick)         11         8         5.54         1.41         6         6.10           925 BNYG         Michof Datt         X even 1 yd. nu. If Danity kick)         12									
9/12 PT         Interception         A Bown 29 stage shore B. Rocaliblexar C. Enseal Liska         5         7.5         2.144         6.243         5         7.5           9/12 PT         Down         D. Withum 5.9 at un C. Bowell Liska)         6         4.5         5         2.33         1.6.31         4.4         5.555           9/12 PT         Dawn         D. Withum 5.2 staff (Gal         1.7         7.6         5.35         1.7.33         4.1         9.7.33           9/18 MAL         Part         D. Elstiol 1.9 at un (D. Baley Liska)         9.9         9.4         5.35         1.7.33         4.3         4.3         4.3         4.3         4.3         4.3         4.3         4.3         4.3         4.3         4.3         4.3         5.3         1.7.3         4.3         4.3         5.3         1.7.3         4.3         <									
9/12 PTT         No.         D. Wittame Styde.mc (C. Bowell kick)         13         7.8         7.11         1.61         4         5.53           9/12 PTT         Dowa         D. Wittame Styde.mc (C. Bowell kick)         13         7.6         5.33         0.03         1         9.25           9/18 DAL         Nont         E. Binley Styde.Held God         10         4.3         4.31         0.00         1         1.8           9/18 DAL         Kickoff         D. Poscré syt.m. CD. Bulley Kick)         10         6.4         5.50         2.22.7         4         4.45           9/18 DAL         Kickoff         D. Poscré syt.m. CD. Bulley Kick)         11         80         5.50         2.22.7         4         4.45           9/25 BWYG         Mindle Plant         Never 1 byt.m. (D. Bulley Kick)         8         75         4.22         9.21         2         4.12           9/25 BWYG         Kickoff         D. Bowen 3 byt.m. (D. Bulley Kick)         8         75         4.22         9.21         2         4.21         2.2         4.21         2.2         4.23         4.22         2.2         4.23         2.23         4         4.2         2.53           9/25 BWYG         Kickoff         D. Bowen 3 byt.m			-						
912 PT         Dews.         D. William 6 g., mu C. Bowell Key,         6         45         2.23         16-38         4         1.54           918 BAL         Kentr         D. Builey Key,         1         1         925           918 BAL         Puat         D. Bliner 1 yd. nn (D. Bailey Key)         10         43         4.31         7.13         2         4.34           918 DAL         Puat         D. Bescort sytum (D. Bailey Key)         10         7.5         5.35         17.20         3         5.314           918 DAL         Kackoff         D. Pescort sytum (D. Bown Kek)         3         28         1.05         3.242         4.445           925 SWNG         Kickoff         D. Derkwa Jytum (D. Bown Kek)         8         7.5         4.222         9.21         2         4.12           925 SWNG         Kickoff         D. Derkwa Jytum (D. Bown Kek)         8         7.5         4.22         9.23         1.6         6.00           925 SWNG         Kickoff         D. Derkwa Jytum (D. Bown Kek)         3         1.8         1.8         3.55         1.4         2         9.75           926 SWNG         Kickoff         D. Derkwa Jytum (D. Bown Kek)         3         1.2         7.1         4.4		-							
9/18 DAL       Nickoff       D. Balley 23, d. Field Goal       13       76       5:55       0-33       1       925         9/18 DAL       Pent       D. Balley 31, d. Field Goal       10       43       4:31       7-13       2       4:34         9/18 DAL       Kicoff       D. Pescari 6y4. nm. (D. Balley kick)       11       80       5:53       17-20       3       5:41         9/18 DAL       Kicoff       D. Pescari 6y4. nm. (D. Balley kick)       11       80       5:50       135       0-72       4       4:45         9/25 9NYG       Kichoff       D. Meres 1yt and (D. Benes kick)       8       75       2:52       9:21       2       4:11       6:10         9/25 8NYG       Kickoff       D. Datwa 2yt and nt. (D. Benes kick)       8       75       4:22       9:21       2       4:12         9/25 8NYG       Kickoff       D. Datwa 2yt and nt. (C. Parkey kick)       12       81       5:54       1:47       2       9:33         0/2 CLE       Kickoff       D. Datwa 2yt and nt. (C. Parkey kick)       13       12       1:25       1:4:44       2       7:55         0/2 CLE       Kickoff       C. Datkey 5ty dyt field Goal       11       48       5:54       1:47<									
9/18 DAL.         Pant         E. Ellior 1 y dir. ellior 3/ dir. field Goal         9/1         6/4         5/13         0/-10         1         1.39           9/18 DAL.         Bickoff         D. Procent 6/y th nu (D. Bully tick)         10         63         553         17.20         3         5.41           9/18 DAL         Bickoff         D. Procent 6/y th nu (D. Bully tick)         11         80         555         12.52         1.4         1         1.139           9/15 BAL         Bickoff         D. Procent 6/y th nu (D. Bully tick)         8         75         2.525         1.41         1         6.10           9/25 SPNG         Kickoff         D. Brown 2/y Lineld Goal         9         64         3.16         2.324         3         6.23           9/25 SPNG         Kickoff         D. Brown 2/y Lineld Goal         9         64         3.16         1.47         2         9.33           10/2 CLE         Kickoff         D. Crawell 3/y Lineld Goal         12         14         4.5         4.6         10         2         9.43         1.436         4.6         1.10         10.13         10.2         1.15.6         1.10         1.13         1.10         1.10         1.10         1.10         1.10									
9/18 DAL         Num         D. Baiky St, Field Coal         10         43         4.31         7.13         2         4.34           9/18 DAL         Kickoff         D. Frocoti 6yd ann (D. Baiky kick)         11         80         5535         17.20         3         5541           9/18 DAL         Kickoff         S. Merent 1yd. nn (J. Brown kick)         3         25         105         0.7         1         12:18           9/25 9 NYG         Kickoff         O. Barkwa 2yd. nn (J. Brown kick)         8         75         4422         0.21         4.12           9/25 9 NYG         Kickoff         O. Darkwa 2yd. nn (J. Brown kick)         8         75         4.22         9.24         4.12         4.12         9.25         9.70         Nat         1.8         6.54         1.47         2         9.33           102 CLE         Kickoff         C. Parkey 13yd. Field Goal         11         48         5.55         17.20         3         9.25           102 CLE         Kickoff         C. Parkey 34yd. Field Goal         11         48         5.55         17.20         3         5.25           104 PHIL         Kickoff         J. Field Goal         12         1.456         6.10         2         1.456<									
9/18 DAL         Kickoff         D-Beautin system         Display Kaby         10         75         5:56         17:20         3         5:41           9/18 DAL         Inserverption         A. Moris J. y. mu O. Binly Kicky         1         80         5:50         23:2         10:5         10:7         1         1         12:18           9/25 9 NYG         Kickoff         S. Jappard 23:19 gass from F. Maning O. Brown Kicky         8         75         4:22         9:21         2         4:12           9/25 9 NYG         Kickoff         O. Darkwa 2:9d, run (J. Brown Kick)         8         75         4:22         9:21         2         4:12         4:12           9/25 9 NYG         Kickoff         O. Darkwa 2:9d, run (G. C. Barky Sikk)         12         31         12:15         14:14         2         9:33           10/2 CLL         Kickoff         C. Darkwa 5:9d, Field Goal         7         42         2:93         17:10         2         10:13           10/2 CLL         Kickoff         C. Glimore 7:9d, pass from J. Field Coal         7         4:3         4:56         6:10         2         1:4:56           10/2 GEDET         Funks         M. Faret 3:9d, Field Goal         9         7         4:3:36         6:10 <td></td> <td></td> <td></td> <td>-</td> <td>-</td> <td></td> <td></td> <td></td> <td></td>				-	-				
9/18 PAL         Interception         A. Morris 4 gair ray (D. Baily Tick)         11         80         55.00         23-27         4         4-445           9/58 PNYO         Kichoff         S. Shegnid 32 yd, pas from F. Maming (J. Brown Kick)         8         75         42.25         9.21         1         6.10           9/25 @NYG         Kichoff         J. Brown 2 yd, Endd Goal         9         58         3.07         2.0         4.12           9/25 @NYG         Kichoff         J. Brown 2 yd, Endd Goal         9         58         3.07         2.0         4.12           9/25 @NYG         Funt         J. Brown 2 yd, Endd Goal         12         81         5.54         1.4.7         2         9.33           10/2 CLE         Kichoff         C. Parkey 5 yd, Field Goal         7         4         5         5.4         1.4.7         2         9.33           10/2 CLE         Kichoff         C. Shurgis 2 yd, Field Goal         11         48         5.55         1.4.7         2         9.25           10/2 GDET         Funt         Z. Surgis 2 yd, Field Goal         10         5         5.43         3.0         2         2.5           10/2 GDET         Funt         Z. Surgis 2 yd, Field Goal         10 <td></td> <td></td> <td></td> <td></td> <td></td> <td></td> <td></td> <td></td> <td></td>									
9/25 @ NYG         Mulfiel Pant         S. Vereen 1 jok run J. Brown kick)         3         28         11.0         0.7         1         12:18           0/25 @ NYG         Kickoff         O. Barkson 2 jot. End Goal         9         64         23.16         22.2         9.21         2         4.12           0/25 @ NYG         Kickoff         J. Brown 2 yot. End Goal         9         64         23.16         22.27         4         62.9           0/25 @ NYG         Kickoff         J. Brown 2 yot. End Goal         9         64         23.16         22.27         4         7.53           10/2 CLE         Kickoff         C. Dravke 2 yot. End Goal         7         42         2.29         17.17         2         0.000           10/2 CLE         Kickoff         C. Parkey 3 yot. End Goal         7         42         2.23         17.17         3         9.25           10/0 2 ELE         Kickoff         C. Stargis 3 yot. Field Goal         10         12         7         4.55         6-10         2         14.55           10/16 PHI         Kickoff         C. Stargis 3 yot. Field Goal         10         55         5.43         0.3         2.20         9.37           10/23 @ DET         Funhel									
9/25         9/27         Skichoff         O. Derkwa 2/4 un (D. Brow hick)         8         75         3/25         3/14         1         6.10           9/25         PNYO         Kichoff         J. Brown 30 yul. Field Goal         9         64         316         2.2-34         3         6.29           9/25         PNYO         Kichoff         J. Brown 30 yul. Field Goal         9         58         307         2.6-27         4         2         2.931         11         6.10         2.947         4         7.53           10/2 CLE         Kickoff         L. Provel 2 yd. rank (C. Parkey kick)         12         12         12         14.14         2         7.53           10/2 CLE         Kickoff         C. Parkey kiy J. Field Goal         17         4         5         4.47         0.7         1         1.013           10/0 e BAJ,         Kickoff         C. Surgis 38 yd. Field Goal         10         5         5.43         0.30         2         2.937           10/13 PHI         Parket 28 yd. Field Goal         10         15         5.434         0.32         2         2.700         4         5.201           10/13 PHI         Parket 29 yd. Field Goal         10         15         5.1									
9.25         PNTC         Kichoff         0. Darksor 2y the mol. Brown Say K. Fueld Goal         9         8         75         4.22         9.21         2         4.12           0.25         PNTC         Kickoff         I. Brown 30 yth Field Goal         9         58         3.07         2.62.7         4         7.53           102         CLE         Kickoff         I. Crowell 2 yth rm (C. Parkey kick)         1         1         1.8         55.4         1.47         2         9.33           102         CLE         Kickoff         C. Parkey 5 yth, Field Goal         7         42         2.29         17.17         2         0.00           102         CLE         Kickoff         C. Gillmore 7 yth pas from J. Thucor J. Tucker kick)         9         75         4.47         0.7         1         101.3           10.9         @BAL         Kickoff         C. Gillmore 7 yth pas from J. Thucor J. Tucker kick)         9         75         4.47         0.7         1         10.13           10.9         @BAL         Kickoff         C. Surgis 38 yth Field Goal         10         55         5.43         0.3         3         7.20         4         5.20           10.23         @DET         Punt         Z.			-						
9.15         9.17.6         Nich         1. Brown 30 yd, Field Gaal         9         6.4         3.16         2.2.4         3         6.2.9           9.25         WNG         Nackoff         1. Brown 30 yd, Field Gaal         9         5.8         3.07         2.6.2.7         4         7.53           102 CLE         Kackoff         T. Pryof yd, pass from C. Kessler (C. Parkey kick)         3         12         1.2.5         1.4.4         2         9.33           102 CLE         Kickoff         C. Parkey 34 yd. Field Gaal         11         4.8         8.5.3         1.72.0         3         9.25           100 96 PAL         Kickoff         C. Glinbore 7, yd. pass from J. Flaco (J. Tucker kick)         10         7.5         4.4.47         1         1.01.13           100 96 PAL         Kickoff         C. Stangis 38 yd. Field Gaal         12         7.1         4.4.55         6.10         2         1.4.55           1015 PHI         Mart         C. Stangis 38 yd. Field Gaal         10         5.5         5.2.1         3.1.0         3         7.2.0           1023 @DFT         Funk         M. Pater 34 yd. Field Gaal         10         5.3         5.1.2         3.1.0         3         1.3.3.0.4         13.1.0.0 <tr< td=""><td></td><td></td><td></td><td></td><td></td><td></td><td></td><td></td><td></td></tr<>									
925 @YYG         Pum         J. Brown 30 yd. Field Goal         9         58         3.07         26-27         4         7.53           102 CLE         Kickoff         I. Crowell yd. mr.C. Parkey Kick)         12         18         15.54         14-14         2         9.33           102 CLE         Kickoff         C. Parkey 51 yd. Field Goal         7         42         2.29         17.17         2         0.000           102 CLE         Kickoff         C. Ohrkey 53 yd. Field Goal         11         48         5.35         1.72.00         3         9.25           1009 @HAL         Kickoff         C. Ohrkey 53 yd. Field Goal         12         71         4.56         6-00         2         1.4         55         5.43         0.6         9.27         4         5.20           1016 PHI         Parker 33 yd. Field Goal         10         55         5.43         0.3         3         7.20         1         4.55         1.51.2         3.13         4         1.21.01           1023 @DET         Funhe         Z. Zemeri 1yd. nn (M. Paret rick)         10         5         5.43         0.30         3         1.51.2         1.3         4         1.51.00           1023 @DET         Kickoff			-						
102 CLE         Rickoff         I. Cowell 2 yd, nur (C. Parky kick)         12         81         5541         14-7         2         933           102 CLE         Interception         T. Pryor 9 yd, past from C. Kessler (C. Parky kick)         3         12         1:25         14-14         2         7:55           102 CLE         Kickoff         C. Parkey 5 yd, Field Goal         11         48         5:35         17:20         3         9:25           109 @ BAL         Kickoff         C. Entwey 5 yd, Field Goal         11         48         5:35         7:20         3         9:25           10/16 PHI         Nuckoff         C. Sturgis 28 yd, Field Goal         90         7:5         4:47         0.7         1         10:13           10/23 @DET         Fumble         M. Prater 3 yd, Field Goal         10         5:5         5:43         0:3         2         9:37           10/23 @DET         Fumble         M. Prater 3 yd, Field Goal         10         5:3         5:12         3:13         4         1:1:10           10/23 @DET         Kickoff         G. Befand 8 yd, past from A. Alton (kick failed)         11         5:4         4:87         7:7         1         3:47           10/30 @CIN         Kickoff				-					
102 CLE       Interception       T. Prove 9, di pass from C. Kessler (C. Parkey kick)       3       12       1.25       14.14       2       7.55         102 CLE       Kickoff       C. Parkey 51 yd. Field Goal       11       48       5.35       17.20       3       9.25         109 9 BAL       Kickoff       C. Gillmore 7yd. pass from J. Flacce (J. Tucker kick)       9       7.5       6.10       1       4.55       6.10       2       1.455         100 9 BPAL       Kickoff       C. Sungis 38 yd. Field Goal       9       70       3.50       2.41.7       4       12.56         1016 PHI       Vackoff       C. Sungis 38 yd. Field Goal       10       55       5.43       0.3       2       9.37         1023 @DET       Pumbe       M. Prater 43 yd. Field Goal       10       53       5.12       3.13       4       13.10         1023 @DET       Pumbe       M. Prater 2yd. Field Goal       10       53       5.43       0.43       7.20       4       0.16         1023 @DET       Kickoff       A. Boltin 18 yd. pass from A. Dalton (kick failed)       11       75       4.48       10.13       3       10.42         103 @ CIN       Kickoff       J. Hill 1 yd. nn (M. Nugent kick)       7<				-					
102 CLE       Kickoff       C. Packey S1 yd. Field Goal       7       42       2.29       17.17       2       0.00         102 CLE       Kickoff       C. Bulkoy S1 yd. Field Goal       11       48       5.35       17.20       3       9.25         100 9 @BAL       Kickoff       J. Tucker 31 yd. Field Goal       12       71       4.45       6-10       2       14.56         1016 PHI       Kickoff       C. Surgis 32 yd. Field Goal       9       75       4.47       0.7       1       12.56         1023 @DET       Fumble       M. Prater 43 yd. Field Goal       10       55       5-33       3-10       3       7.20       4       5.20         1023 @DET       Fumble       M. Prater 27 yd. Tield Goal       10       53       5-12       3-13       4       13:10         1023 @DET       Kickoff       G. Benard 8 yd. nu (M. Ngent Kick)       7       36       3.47       7.7       1       3.47         1030 @CN       Kickoff       J. Eifert 15 yd. pass from A. Sufford (M. Prater Kick)       6       75       2.48       10.42       10.42         1030 @CN       Kickoff       J. Bulto 1 yd. nu (M. Ngent Kick)       6       75       2.40       14       2       <									
102 CLE         Kickoff         C. Parkey 45 yd. Field Goal         11         48         5:35         17-20         3         9:25           109 @ BAL         Kickoff         C. Gillmore 7 yd. pas from J. Flacco (J. Tucker kick)         9         75         4:47         0-7         1         1013           109 @ BAL         Kickoff         C. Sturgts 38 yd. Field Goal         9         70         3:50         24.17         4         12:56           1016 PHI         Pante         C. Sturgts 38 yd. Field Goal         10         55         5:43         0-37         2         9:37           1023 @DET         Fumble         M. Prater 27 yd. Field Goal         10         53         5:12         3:13         4         13:10           1023 @DET         Fumble         M. Prater 27 yd. Field Goal         7         86         2:437         7.7         1         3:30 CN           1030 @CN         Kickoff         T. Effert 15 yd. pass from A. Dalton (kick failed)         11         5         4:18         10:13         3         10:42           1030 @CN         Kickoff         T. Effert 15 yd. pass from A. Dalton (kick failed)         7         36         3:57         2:40         14         2         5:39           1030 @C		-							
10.9 @BAL       Kickoff       C. Gillmore 7 yd. pass from J. Flacco (J. Tucker kick)       9       75       4.47       0-7       1       10.13         10.9 @BAL       Kickoff       J. Tucker 31 yd. Field Goal       12       71       4.456       6-10       2       14:56         10.016 PHI       Wickoff       C. Sturgis 32 yd. Field Goal       8       69       4.23       27-20       4       5:20         10.023 @DET       Fumble       M. Prater 43 yd. Field Goal       10       55       5:43       0.3       2       9:37         10.023 @DET       Fumble       M. Prater 73 yd. Field Goal       10       55       5:43       0.3       7:20       4       13:10         10.023 @DET       Fumble       M. Prater 73 yd. Field Goal       10       5       5:44       13:10       13:10       10:42         10.03 @ CIN       Kickoff       G. Beranaf 8 yd. run (M. Nagent kick)       7       7       5       3:44       13:13       10:42         10.30 @ CIN       Kickoff       J. Hill 1 yd. run (M. Nagent kick)       6       7       2:52       14:7       2       5:59         11/13 MIN       Punt       K. Astal 7 yd. run (B. Walsh kick)       7       75       2:40       14:41									
109 Ø BAJ.         Kickoff         I. Tucker 31 yd. Field Goal         12         71         4.56         6-10         12         14-56           10/16 PHI         Punt         C. Sturgis 28 yd. Field Goal         8         69         4.23         27.20         4         52.0           10/23 @DET         Fumble         M. Prater 43 yd. Field Goal         10         55         5.43         0.3         2         9.37           10/23 @DET         Pumt         Z. Zenner 17 yd. Field Goal         10         53         5.512         3.13         4         13:10           10/23 @DET         Kickoff         G. Bernard 8 yd. rnd (M. Nagent Kick)         7         36         5.347         7.7         1         3.47           10/30 @CTN         Kickoff         T. Bifert 15 yd. pass from A. Dalton (kick failed)         11         75         4.48         10-13         3         10.424           10/30 @CTN         Kickoff         J. Hill 1 yd. nu (M. Nagent Kick)         10         64         75         2.36         2.427         4         6534           11/13 MIN         Punt         M. Astata 1 yd. ru (K. Magent Kick)         76         3.52         1.47.6         2         9.537           11/13 MIN         Punt									
1010 PHI         Punt         C. Sturgis 28 yd. Field Goal         9         8         60         4:23         22:40         4         12:56           10/16 PHI         Kickoff         C. Sturgis 28 yd. Field Goal         10         55         5:30         0.3         2         9:37           10/23 @DET         Fumble         M. Prater 37 yd. Field Goal         10         55         5:43         0.3         2         9:37           10/23 @DET         Fiemble         M. Prater 27 yd. Field Goal         7         86         2:33         3:10         3         13:10           10/30 @CIN         Kickoff         G. Bernard 8 yd. ran (M. Nugent Kick)         7         7         6         3:47         7.7         1         3:47           10/30 @CIN         Kickoff         J. Bernard 8 yd. ran (M. Nugent Kick)         7         75         2:36         2:4:77         4         6:5:1           10/30 @CIN         Kickoff         J. Bulton 1 yd. run (M. Nugent Kick)         6         75         2:3:6         2:4:7         4         6:5:4           11/13 MIN         Punt         K. Kadoff         J. Bulton 1 yd. run (M. Nagent Kick)         7         75         2:4:0         1:4:1:0         2         9:3:7									
10/16 PHI         Kickoff         C. Surgis 28 yd. Field Goal         8         69         4-23         27-20         4         5:20           102 3 @DET         Fumble         M. Prater 43 yd. Field Goal         10         55         5.43         0.3         2         9:37           102 3 @DET         Fumble         M. Prater 27 yd. Field Goal         10         55         5.42         3.13         4         13:10           102 3 @DET         Kickoff         A. Boldin 18 yd. pass from M. Sufford (M. Prater kick)         6         75         0.49         7.7         1         3.47           103 0 @CIN         Kickoff         T. Eifer 15 yd. pass from A. Dalon (kick failed)         11         75         4.18         10-13         3         10-42           103 0 @CIN         Kickoff         J. Hill yd. run (M. Nugent kick)         6         75         2.30         24-27         4         65.31           11/13 MIN         Punt         M. Asian 1 yd. run (M. Nugent kick)         7         75         2.40         14-4         2         0.50           11/13 MIN         Punt         M. Kadolp 20 yd. pas from A. Rodgers (M. Crosby kick)         17         75         8.20         7.7         2         9.27           11/20 GB <td></td> <td></td> <td></td> <td></td> <td></td> <td></td> <td></td> <td></td> <td></td>									
1023 @DET         Fumble         M. Prater 43 yd. Field Goal         10         55         5.43         0.3         2         9.37           1023 @DET         Punt         Z. Zenner 1 yd. run (M. Prater kick)         7         86         2.53         3.10         3         7.20           1023 @DET         Fumble         M. Pratez 77, 0. Field Goal         10         53         5.12         3.13         4         13:10           1023 @DET         Kickoff         A. Boldin 18 yd. pass from M. Stafford (M. Prater kick)         6         75         0.49         17.20         4         0.16           1030 @ CIN         Kickoff         G. Bernard 8 yd. run (M. Nugent kick)         10         64         3.58         10.20         3         51.5           1030 @ CIN         Kickoff         J. Hill 1 yd. run (M. Nugent kick)         10         64         3.58         10.20         3         51.5           1030 @ CIN         Kickoff         J. Hull 1 yd. run (M. Nugent kick)         8         67         3.52         14.7         2         5.53           1113 MIN         Punt         K. Rudoph 20 yd. pass from S. Bradford (Eik failed)         4         33         0.50         14.20         2         0.60           11123 MIN									
1023 @DET       Punt       Z zenner 1 yd. run (M. Prater kick)       7       86       2.53       3.10       3       7.20         1023 @DET       Fumble       M. Prater 27 yd. Field Goal       100       53       5.12       3.13       4       1310         1023 @DET       Kickoff       G. Bernard 8 yd. pass from M. Stafford (M. Prater kick)       6       75       0.49       17.20       4       0.16         1030 @ CIN       Kickoff       T. Eifert 15 yd. pass from A. Dalton (kick failed)       11       75       4.18       10-13       3       10-42         1030 @ CIN       Kickoff       J. Hill 1 yd. run (M. Nugent kick)       10       64       358       10-20       3.515         1030 @ CIN       Kickoff       J. Hill 1 yd. run (M. Nugent kick)       6       75       2.36       24.27       4       6.54         11/13 MIN       Pant       M. Staita 1 yd. run (S. Bash ford IC. Bash shick)       7       75       2.40       1.4-14       2       0.58         11/13 MIN       Funble       A. Theilen 3 yd. pass from A. Rodgers (M. Crosby kick)       6       75       2.400       1.4-14       2       0.52         11/20 GB       Kickoff       J. Stafford J. Stafford J. Stafford J. Stafford J. Stafford J. Stafford J. Sta									
1023 @DET         Fumble         M. Prater 27 yd. Field Goal         10         53         5:12         3:13         4         13:10           1023 @DET         Kickoff         A. Boldin 18 yd. pass from M. Stafford (M. Prater kick)         6         75         0.49         17:20         4         0.16           1030 @ CIN         Kickoff         G. Bernard 8yd. run (M. Nagent kick)         7         36         3:47         7.7         1         3:47           1030 @ CIN         Pant         A. Dalton 1yd. run (M. Nagent kick)         10         64         3:58         10:20         3         5:15           1030 @ CIN         Kickoff         J. Hill 1yd. run (M. Nagent kick)         6         75         2:40         14:14         2         0:58           11/13 MIN         Punt         M. Asiata 1 yd. run (B. Walsh kick)         7         75         2:40         14:14         2         0:50           11/13 MIN         Punt         M. Crosby 36 yd. pass from S. Bradford (Kc failed)         4         33         0:50         14:20         2         0:60           11/20 GB         Kickoff         J. Starks 31 yd. pass from A. Rodgers (M. Crosby kick)         17         75         8:29         7.7         2         9:27			-						
1023 @DET         Kickoff         A. Boldin 18 yd, pass from M. Stafford (M. Prater kick)         6         75         0.49         17-20         4         0.16           10/30 @ CIN         Kickoff         G. Bernard 8 yd. run (M. Nugent kick)         7         36         347         7.7         1         3.47           10/30 @ CIN         Kickoff         T. Eifert 15 yd, pass from A. Dalton (kick failed)         10         64         3:58         10-20         3         5:15           10/30 @ CIN         Kickoff         J. Hill 1 yd. run (M. Nugent kick)         6         75         2:36         24-27         4         6:54           11/13 MIN         Punt         M. Asiata 1 yd. run (B. Nusleh kick)         8         67         3:52         14-7         2         5:39           11/13 MIN         Punt         K. Rudolph 20 yd. pass from S. Bradford (kick failed)         4         33         0:50         14-20         2         0:00           11/12 MIN         Fumble         A. Thielen 3 yd. pass from A. Rodgers (M. Crosby kick)         17         75         8:29         7.71         2         9:27           11/20 GB         Kickoff         J. Starks 31 yd. pass from A. Rodgers (M. Crosby kick)         8         8         4:21         29:24         4 <td></td> <td></td> <td></td> <td></td> <td></td> <td></td> <td></td> <td></td> <td></td>									
10/30 @ CIN         Kickoff         G. Bernard 8 yd. run (M. Nugent kick)         7         36         3:47         77         1         3:47           10/30 @ CIN         Kickoff         T. Eifert 15 yd. pass from A. Dalton (kick failed)         11         75         4:18         10-13         3         10:42           10/30 @ CIN         Kickoff         J. Hill 1 yd. run (M. Nugent kick)         6         75         2:36         24-27         4         6:54           10/30 @ CIN         Kickoff         J. Hill 1 yd. run (M. Nugent kick)         6         75         2:36         24-27         4         6:54           11/13 MIN         Punt         M. Asiata 1 yd. run (B. Walsh kick)         8         67         3:52         14-7         2         5:39           11/13 MIN         Punt         M. Asiata 1 yd. run (B. Walsh kick)         7         75         2:40         14-14         2         0:58           11/20 GB         Kickoff         J. Eksoff J. Melson 13 yd. pass from A. Rodgers (M. Crosby kick)         17         75         8:29         7-7         2         9:27           11/20 GB         Kickoff         J. Cook 6 yd. pass from A. Rodgers (M. Crosby kick)         8         82         4:21         29:24         4         10:04			-						
10/30 @ CIN         Kickoff         T. Eifert 15 yd. pass from A. Dalton (kick failed)         11         75         4:18         10-13         3         10:42           10/30 @ CIN         Punt         A. Dalton 1 yd. run (M. Nugent kick)         6         75         2:36         24:27         4         6:54           11/13 MIN         Punt         M. Asiata 1 yd. run (M. Nugent kick)         8         67         3:52         14:7         2         5:39           11/13 MIN         Punt         K. Rudolph 20 yd. pass from S. Bradford (B. Walsh kick)         7         75         2:40         14:14         2         0:58           11/13 MIN         Punt         K. Rudolph 20 yd. pass from A. Rodgers (M. Crosby kick)         17         75         8:29         7.77         2         9:27           11/20 GB         Kickoff         J. Starks 31 yd. pass from A. Rodgers (M. Crosby kick)         17         75         8:29         7.77         2         9:27           11/20 GB         Punt         M. Crosby 36 yd. Field Goal         19         38         5:22         7.10         2         3:37           11/20 GB         Kickoff         J. Starks 31 yd. pass from A. Rodgers (M. Crosby kick)         8         8         4:21         29:24         4 <td< td=""><td></td><td></td><td></td><td></td><td></td><td></td><td></td><td></td><td></td></td<>									
10/30 @ CIN       Punt       A. Dalton 1 yd. run (M. Nugent kick)       10       64       3:58       10-20       3       5:15         10/30 @ CIN       Kickoff       J. Hill 1 yd. run (M. Nugent kick)       6       75       2:36       24-27       4       6:54         11/13 MIN       Punt       M. Asiata 1 yd. run (B. Walsh kick)       7       67       3:52       14-7       2       5:39         11/13 MIN       Funble       A. Thielen 3 yd. pass from S. Bradford (R. Walsh kick)       7       75       2:40       14-14       2       0:58         11/12 OGB       Kickoff       J. Nelson 13 yd. pass from A. Rodgers (M. Crosby kick)       17       75       8:29       7-7       2       9:27         11/20 GB       Kickoff       J. Starks 31 yd. pass from A. Rodgers (M. Crosby kick)       6       75       2:09       22-17       4       10:04         11/20 GB       Kickoff       J. Starks 31 yd. pass from A. Rodgers (M. Crosby kick)       8       82       4:21       29-24       4       10:04         11/24 @DAL       Kickoff       D. Bailey 4:9d. Field Goal       12       47       6:07       3:10       2       7:57         11/24 @DAL       Kickoff       D. Bailey 4:9d. Field Goal       12									
10/30 @ CIN         Kickoff         J. Hill 1 yd. run (M. Nugent kick)         6         75         2:36         24-27         4         6:54           11/13 MIN         Punt         M. Asiata 1 yd. run (B. Walsh kick)         8         67         3:52         14-7         2         5:39           11/13 MIN         Punt         K. Rudolph 20 yd. pass from S. Bradford (B. Walsh kick)         7         75         2:40         14-14         2         0:00           11/13 MIN         Punt         K. Rudolph 20 yd. pass from S. Bradford (kick failed)         4         33         0:50         14-20         2         0:00           11/20 GB         Kickoff         J. Nelson 13 yd. pass from A. Rodgers (M. Crosby kick)         17         75         8:29         7-77         2         9:27           11/20 GB         Kickoff         J. Starks 31 yd. pass from A. Rodgers (M. Crosby kick)         8         82         4:21         29-24         4         10:04           11/24 @DAL         Kickoff         D. Bailey 46 yd. Field Goal         12         47         6:07         3:10         2         7:57           11/24 @DAL         Kickoff         D. Bailey 46 yd. Field Goal         12         47         6:07         3:10         2         1:45									
11/13 MIN       Punt       M. Asiata 1 yd. run (B. Walsh kick)       8       67       3:52       14.7       2       5:39         11/13 MIN       Punt       K. Rudolph 20 yd. pass from S. Bradford (B. Walsh kick)       7       75       2:40       14-14       2       0:58         11/13 MIN       Fumble       A. Thielen 3 yd. pass from S. Bradford (B. Walsh kick)       7       75       2:40       14-14       2       0:50         11/20 GB       Kickoff       J. Nelson 13 yd. pass from A. Rodgers (M. Crosby kick)       17       75       8:29       7.7       2       9:27         11/20 GB       Kickoff       J. Starks 31 yd. pass from A. Rodgers (M. Crosby kick)       6       75       2:09       22:17       4       14:51         11/20 GB       Kickoff       J. Cook 6 yd. pass from A. Rodgers (M. Crosby kick)       8       82       4:21       29-24       4       10:04         11/24 @DAL       Kickoff       D. Bailey 46y yd. Field Goal       12       47       6:07       3:10       2       7:57         11/24 @DAL       Kickoff       D. Bailey 46y yd. Field Goal       12       47       6:07       3:10       2       7:57         11/24 @DAL       Kickoff       D. Bailey kick)       7 <td< td=""><td></td><td></td><td></td><td></td><td></td><td></td><td></td><td>-</td><td></td></td<>								-	
11/13 MIN       Punt       K. Rudolph 20 yd. pass from S. Bradford (B. Walsh kick)       7       75       2:40       14-14       2       0.058         11/13 MIN       Fumble       A. Thielen 3 yd. pass from S. Bradford (kick failed)       4       33       0:50       14-20       2       0:00         11/20 GB       Kickoff       J. Nelson 13 yd. pass from A. Rodgers (M. Crosby kick)       17       75       8:29       7.70       2       9:27         11/20 GB       Kickoff       J. Starks 31 yd. pass from A. Rodgers (M. Crosby kick)       6       75       2:09       22:17       4       14:51         11/20 GB       Kickoff       J. Cook 6 yd. pass from A. Rodgers (M. Crosby kick)       8       82       4:21       29:24       4       10:04         11/24 @DAL       Kickoff       D. Bailey 4 of yd. Field Goal       7       75       3:51       0.77       2       1:45         11/24 @DAL       Kickoff       D. Bailey 4 of yd. Field Goal       7       75       4:05       1:2:24       4       10:49         11/24 @DAL       Kickoff       D. Prescott 6 yd. run (D. Bailey kick)       7       75       8:17       0.77       1       6:43         11/24 @DAL       Kickoff       D. Prescott 6 yd. pass from C. Palmer									
11/13 MIN       Fumble       A.Thielen 3 yd. pass from S.Bradford (kick failed)       4       33       0:50       14-20       2       0:00         11/20 GB       Kickoff       J. Nelson 13 yd. pass from A. Rodgers (M. Crosby kick)       17       75       8:29       7.7       2       9:27         11/20 GB       Punt       M. Crosby 3 yd. Field Goal       9       38       5:22       7.10       2       3:37         11/20 GB       Kickoff       J. Starks 31 yd. pass from A. Rodgers (M. Crosby kick)       8       82       4:21       29:24       4       10:04         11/20 GB       Kickoff       J. Cook 6 yd. pass from A. Rodgers (M. Crosby kick)       8       82       4:21       29:24       4       10:04         11/24 @DAL       Kickoff       D. Cook 6 yd. nas from D. Prescott D. Bailey kick)       7       75       3:51       0-7       1       11:09         11/24 @DAL       Kickoff       D. Prescott 6 yd. run (D. Bailey kick)       7       75       4:05       12:2       4       10:49         11/24 @DAL       Kickoff       D. Johnson 1 yd. run (C. Catanzaro kick)       7       75       4:05       12:24       4       10:49         11/24 @ARI       Kickoff       D. Johnson 1 yd. run (C. Catanzaro kick)									
11/20 GB       Kickoff       J. Nelson 13 yd. pass from A. Rodgers (M. Crosby kick)       17       75       8:29       7.7       2       9:27         11/20 GB       Punt       M. Crosby 36 yd. Field Goal       9       38       5:22       7.10       2       3:37         11/20 GB       Kickoff       J. Starks 31 yd. pass from A. Rodgers (M. Crosby kick)       6       75       2:09       22:17       4       14:51         11/20 GB       Kickoff       E. Elliott 4 yd. run (D. Bailey Kick)       7       75       3:51       0.7       1       11:09         11/24 @DAL       Kickoff       D. Bailey 46 yd. Field Goal       12       47       6:07       3:10       2       7:57         11/24 @DAL       Kickoff       D. Bailey 46 yd. Field Goal       12       47       6:07       3:10       2       7:57         11/24 @DAL       Kickoff       E. Elliott 1 yd. run (D. Bailey kick)       7       75       4:05       12:24       4       10:49         1/24 @DAL       Kickoff       D. Johnson 1 yd. run (C. Catanzaro kick)       8       53       2:53       19-31       4       6:29         1/24 @ARI       Kickoff       D. Johnson 2 yd. Field Goal       12       65       1:455       6									
11/20 GB       Punt       M. Crosby 36 yd, Field Goal       9       38       5:22       7:10       2       3:37         11/20 GB       Kickoff       J. Starks 31 yd, pass from A. Rodgers (M. Crosby kick)       6       75       2:09       22-17       4       14:51         11/20 GB       Kickoff       J. Cook 6 yd, pass from A. Rodgers (M. Crosby kick)       8       82       4:21       29-24       4       10:04         11/24 @DAL       Kickoff       D. Bailey 46 yd. Field Goal       7       75       3:51       0.7       1       11:09         11/24 @DAL       Kickoff       D. Bailey 46 yd. Field Goal       12       47       6:07       3:10       2       7:57         11/24 @DAL       Kickoff       D. Prescott 6 yd. run (D. Bailey kick)       6       55       2:06       3:17       2       1:45         11/24 @DAL       Kickoff       D. Prescott 6 yd. run (D. Bailey kick)       7       75       4:05       12:24       4       10:49         11/24 @DAL       Kickoff       D. Johnson 1 yd. run (C. Catanzaro kick)       15       75       8:17       0.7       1       6:33         12/4 @ARI       Kickoff       D. Johnson 25 yd. pass from C. Palmer (C. Catanzaro kick)       3       10				· ·					
11/20 GB         Kickoff         J.Starks 31 yd. pass from A. Rodgers (M. Crosby kick)         6         75         2:09         22-17         4         14:51           11/20 GB         Kickoff         J. Cook 6 yd. pass from A. Rodgers (M. Crosby kick)         8         82         4:21         29-24         4         10:04           11/24 @DAL         Kickoff         E. Elliott 4 yd. run (D. Bailey kick)         7         75         3:51         0-7         1         11:09           11/24 @DAL         Kickoff         D. Bailey 46 yd. Field Goal         12         47         6:07         3:10         2         7:57           11/24 @DAL         Kickoff         D. Prescott 6 yd. run (D. Bailey kick)         6         55         2:06         3:17         2         1:45           11/24 @DAL         Kickoff         D. Prescott 6 yd. run (D. Bailey kick)         7         75         4:05         12-24         4         10:49           11/24 @DAL         Kickoff         D. Johnson 1 yd. run (C. Catanzaro kick)         15         75         8:17         0-7         1         6:43           12/4 @ARI         Kickoff         D. Johnson 2 yd. Field Goal         12         65         1:45         6-10         2         0:07           <									
11/20 GB         Kickoff         J. Cook 6 yd. pass from A. Rodgers (M. Crosby kick)         8         82         4:21         29-24         4         10:04           11/24 @DAL         Kickoff         E. Elliott 4 yd. run (D. Bailey kick)         7         75         3:51         0-7         1         11:09           11/24 @DAL         Kickoff         D. Bailey 46 yd. Field Goal         12         47         6:07         3:10         2         7:57           11/24 @DAL         Kickoff         D. Prescott 6 yd. run (D. Bailey kick)         6         55         2:06         3:17         2         1:45           11/24 @DAL         Kickoff         D. Prescott 6 yd. run (D. Bailey kick)         7         75         4:05         1:2-24         4         6:29           11/24 @DAL         Kickoff         D. Johnson 1 yd. run (D. Catanzaro kick)         7         75         8:17         0-7         1         6:43           12/4 @ARI         Kickoff         D. Johnson 1 yd. run (C. Catanzaro kick)         3         10         0:51         13:17         3         4:10           12/4 @ARI         Kickoff         D. Johnson 2 yd. pass from C. Palmer (C. Catanzaro kick)         10         75         4:57         20:24         4         11:09									
11/24 @DAL       Kickoff       E. Elliott 4 yd. run (D. Bailey kick)       7       75       3:51       0.7       1       11:09         11/24 @DAL       Kickoff       D. Bailey 46 yd. Field Goal       12       47       6:07       3:10       2       7:57         11/24 @DAL       Missed Field Goal       T. Williams 10 yd. pass from D. Prescott (D. Bailey kick)       6       55       2:06       3:17       2       1:45         11/24 @DAL       Kickoff       D. Prescott 6 yd. run (D. Bailey kick)       7       75       4:05       12:24       4       10:49         11/24 @DAL       Kickoff       E. Elliott 1 yd. run (D. Bailey kick)       8       53       2:53       19:31       4       6:29         12/4 @ARI       Kickoff       D. Johnson 1 yd. run (C. Catanzaro kick)       15       75       8:17       0.7       1       6:43         12/4 @ARI       Kickoff       D. Johnson 25 yd. pass from C. Palmer (C. Catanzaro kick)       10       0:51       13:17       3       4:10         12/4 @ARI       Kickoff       D. Johnson 25 yd. pass from C. Palmer (C. Catanzaro kick)       10       75       4:05       23:31       4       1:56         12/1 @PHI       Kickoff       D. Johnson 25 yd. pass from C. Palmer (C. Catanzaro									
11/24 @DAL       Kickoff       D. Bailey 46 yd. Field Goal       12       47       6:07       3-10       2       7:57         11/24 @DAL       Missed Field Goal       T. Williams 10 yd. pass from D. Prescott (D. Bailey kick)       6       55       2:06       3-17       2       1:45         11/24 @DAL       Kickoff       D. Prescott 6 yd. run (D. Bailey kick)       8       53       2:53       19-31       4       6:29         11/24 @DAL       Kickoff       D. Johnson 1 yd. run (C. Catanzaro kick)       15       75       8:17       0-7       1       6:43         12/4 @ARI       Kickoff       D. Johnson 1 yd. run (C. Catanzaro kick)       12       65       1:45       6-10       2       0:07         12/4 @ARI       Kickoff       D. Johnson 2 yd. pass from C. Palmer (C. Catanzaro kick)       10       055       1:45       6-10       2       0:07         12/4 @ARI       Kickoff       D. Johnson 2 yd. pass from C. Palmer (C. Catanzaro kick)       10       75       4:05       13:17       3       4:10         12/4 @ARI       Kickoff       D. Johnson 2 yd. pass from C. Palmer (C. Catanzaro kick)       10       75       4:05       23:31       4       1:56         12/11 @PHI       Kickoff       D. Sturgis 45									
11/24 @DAL       Missed Field Goal       T. Williams 10 yd. pass from D. Prescott (D. Bailey kick)       6       55       2:06       3-17       2       1:45         11/24 @DAL       Kickoff       D. Prescott 6 yd. run (D. Bailey kick)       7       75       4:05       12-24       4       10:49         11/24 @DAL       Kickoff       E. Elliott 1 yd. run (D. Bailey kick)       8       53       2:53       19-31       4       6:29         12/4 @ARI       Kickoff       D. Johnson 1 yd. run (C. Catanzaro kick)       15       75       8:17       0-7       1       6:43         12/4 @ARI       Kickoff       C. Catanzaro 28 yd. Field Goal       12       65       1:45       6-10       2       0:07         12/4 @ARI       Fumble       M. Floyd 6 yd. pass from C. Palmer (C. Catanzaro kick)       3       10       0:51       13-17       3       4:10         12/4 @ARI       Kickoff       D. Johnson 25 yd. pass from C. Palmer (C. Catanzaro kick)       8       75       4:05       23-31       4       1:56         12/1 @ARI       Kickoff       C. Sturgis 45 yd. Field Goal       10       53       5:36       0-6       2       10:29         12/11 @PHI       Missed Field Goal       C. Sturgis 41 yd. Field Goal									
11/24 @DAL       Kickoff       D. Prescott 6 yd. run (D. Bailey kick)       7       75       4:05       12-24       4       10:49         11/24 @DAL       Kickoff       E. Elliott 1 yd. run (D. Bailey kick)       8       53       2:53       19-31       4       6:29         12/4 @ARI       Kickoff       D. Johnson 1 yd. run (C. Catanzaro kick)       15       75       8:17       0-7       1       6:43         12/4 @ARI       Kickoff       C. Catanzaro 28 yd. Field Goal       12       65       1:45       6-10       2       0:07         12/4 @ARI       Fumble       M. Floyd 6 yd. pass from C. Palmer (C. Catanzaro kick)       3       10       0:51       13-17       3       4:10         12/4 @ARI       Kickoff       D. Johnson 25 yd. pass from C. Palmer (C. Catanzaro kick)       8       75       4:05       23-31       4       11:09         12/4 @ARI       Kickoff       J. Nelson 42 yd. pass from C. Palmer (C. Catanzaro kick)       8       75       4:05       23-31       4       1:56         12/11 @PHI       Kickoff       C. Sturgis 45 yd. Field Goal       10       45       5:14       0-3       1       9:46         12/11 @PHI       Kickoff       D. Sproles 4 yd. pass from C. Wentz (C. Sturgis kick) <td></td> <td></td> <td></td> <td></td> <td></td> <td></td> <td></td> <td></td> <td></td>									
11/24 @DALKickoffE. Elliott 1 yd. run (D. Bailey kick)8532:5319-3146:2912/4 @ARIKickoffD. Johnson 1 yd. run (C. Catanzaro kick)15758:170.7716:4312/4 @ARIKickoffC. Catanzaro 28 yd. Field Goal12651:456-1020:0712/4 @ARIFumbleM. Floyd 6 yd. pass from C. Palmer (C. Catanzaro kick)3100.51113.1734:1012/4 @ARIKickoffD. Johnson 25 yd. pass from C. Palmer (C. Catanzaro kick)10754:5720-24411:0912/4 @ARIKickoffJ. Nelson 42 yd. pass from C. Palmer (C. Catanzaro kick)10754:0523.3141:5612/1 @PHIKickoffC. Sturgis 45 yd. Field Goal10465:140.3319:4612/1 @PHIKickoffD. Sproles 4 yd. pass from C. Wentz (C. Sturgis kick)12773:437-1320:2812/11 @PHIKickoffD. Sproles 4 yd. pass from C. Newton (G. Gano kick)11376:2821-2244:5912/19 CARKickoffG. Gano 35 yd. Field Goal7582:200.3112:4012/19 CARKickoffT. Ginn Jr. 30 yd. pass from C. Newton (G. Gano kick)8844:483-1011:5012/19 CARKickoffG. Gano 23 yd. Field Goal6193:073-13212:2112/19 CARFumbleM. Tolbe									
12/4 @ARI       Kickoff       D. Johnson 1 yd. run (C. Catanzaro kick)       15       75       8:17       0-7       1       6:43         12/4 @ARI       Kickoff       C. Catanzaro 28 yd. Field Goal       12       65       1:45       6-10       2       0:07         12/4 @ARI       Fumble       M. Floyd 6 yd. pass from C. Palmer (C. Catanzaro kick)       3       10       0:51       13-17       3       4:10         12/4 @ARI       Kickoff       D. Johnson 25 yd. pass from C. Palmer (C. Catanzaro kick)       10       75       4:57       20-24       4       11:09         12/4 @ARI       Kickoff       J. Nelson 42 yd. pass from C. Palmer (C. Catanzaro kick)       10       75       4:57       20-24       4       11:09         12/4 @ARI       Kickoff       J. Nelson 42 yd. pass from C. Palmer (C. Catanzaro kick)       8       75       4:05       23-31       4       1:56         12/11 @PHI       Kickoff       C. Sturgis 45 yd. Field Goal       10       46       5:14       0-3       1       9:46         12/11 @PHI       Missed Field Goal       C. Sturgis 36 yd. Field Goal       10       53       5:36       0-6       2       10:29         12/11 @PHI       Punt       C. Sturgis 41 yd. Field Goal				8				4	
12/4 @ARIKickoffC. Catanzaro 28 yd. Field Goal12651:456-1020:0712/4 @ARIFumbleM. Floyd 6 yd. pass from C. Palmer (C. Catanzaro kick)3100:5113-1734:1012/4 @ARIKickoffD. Johnson 25 yd. pass from C. Palmer (C. Catanzaro kick)10754:5720-24411:0912/4 @ARIKickoffJ. Nelson 42 yd. pass from C. Palmer (C. Catanzaro kick)8754:0523-3141:5612/1 @PHIKickoffC. Sturgis 45 yd. Field Goal10465:140-319:4612/1 @PHIMissed Field GoalC. Sturgis 36 yd. Field Goal10535:360-66210:2912/11 @PHIKickoffD. Sproles 4 yd. pass from C. Wentz (C. Sturgis kick)12773:437-1320:2812/11 @PHIVintC. Sturgis 41 yd. Field Goal11376:2821-2244:5912/19 CARKickoffG. Gano 35 yd. Field Goal7582:200-3112:4012/19 CARKickoffT. Ginn Jr. 30 yd. pass from C. Newton (G. Gano kick)8844:483-1011:5012/19 CARKickoffM. Tolbert 1 yd. pass from C. Newton (G. Gano kick)210:499-20313:5812/19 CARPumbM. Tolbert 1 yd. pass from C. Newton (G. Gano kick)210:499-20313:5812/19 CARPumbM. To									
12/4 @ARIFumbleM. Floyd 6 yd. pass from C. Palmer (C. Catanzaro kick)3100.5113-1734:1012/4 @ARIKickoffD. Johnson 25 yd. pass from C. Palmer (C. Catanzaro kick)10754:5720-24411:0912/4 @ARIKickoffJ. Nelson 42 yd. pass from C. Palmer (C. Catanzaro kick)8754:0523-3141:5612/1 @PHIKickoffC. Sturgis 45 yd. Field Goal10465:140-319:4612/11 @PHIMissed Field GoalC. Sturgis 36 yd. Field Goal10535:360-6210:2912/11 @PHIKickoffD. Sproles 4 yd. pass from C. Wentz (C. Sturgis kick)12773:437-1320:2812/11 @PHIPuntC. Sturgis 41 yd. Field Goal11376:2821-2244:5912/19 CARKickoffG. Gano 35 yd. Field Goal7582:200-3112:4012/19 CARKickoffT. Ginn Jr. 30 yd. pass from C. Newton (G. Gano kick)8844:483·1011:5012/19 CARKickoffG. Gano 23 yd. Field Goal6193:073·13212:2112/19 CARFumbleM. Tolbert 1 yd. pass from C. Newton (G. Gano kick)210:499-20313:5812/19 CARFumbleM. Tolbert 1 yd. pass from C. Newton (G. Gano kick)210:499-20313:5812/19 CARFumbleM. Tolb									
12/4 @ ARIKickoffD. Johnson 25 yd. pass from C. Palmer (C. Catanzaro kick)10754:5720-24411:0912/4 @ ARIKickoffJ. Nelson 42 yd. pass from C. Palmer (C. Catanzaro kick)8754:0523-3141:5612/11 @PHIKickoffC. Sturgis 45 yd. Field Goal10465:140-319:4612/11 @PHIMissed Field GoalC. Sturgis 36 yd. Field Goal10535:360-6210:2912/11 @PHIKickoffD. Sproles 4 yd. pass from C. Wentz (C. Sturgis kick)12773:437-1320:2812/11 @PHIPuntC. Sturgis 41 yd. Field Goal11376:2821-2244:5912/19 CARKickoffG. Gano 35 yd. Field Goal7582:200-3112:4012/19 CARKickoffT. Ginn Jr. 30 yd. pass from C. Newton (G. Gano kick)8844:483-1011:5012/19 CARInterceptionG. Gano 23 yd. Field Goal6193:073-13212:2112/19 CARFumbleM. Tolbert 1 yd. pass from C. Newton (G. Gano kick)210:499-20313:5812/19 CARPuntG. Gano 23 yd. Field Goal8653:579-2335:07			•	3					
12/4 @ARIKickoffJ. Nelson 42 yd. pass from C. Palmer (C. Catanzaro kick)8754:0523-3141:5612/11 @PHIKickoffC. Sturgis 45 yd. Field Goal10465:140-319:4612/11 @PHIMissed Field GoalC. Sturgis 36 yd. Field Goal10535:360-6210:2912/11 @PHIKickoffD. Sproles 4 yd. pass from C. Wentz (C. Sturgis kick)12773:437-1320:2812/11 @PHIPuntC. Sturgis 41 yd. Field Goal11376:2821-2244:5912/19 CARKickoffG. Gano 35 yd. Field Goal7582:200-3112:4012/19 CARKickoffT. Ginn Jr. 30 yd. pass from C. Newton (G. Gano kick)8844:483-1011:5012/19 CARInterceptionG. Gano 23 yd. Field Goal6193:073-13212:2112/19 CARPuntM. Tolbert 1 yd. pass from C. Newton (G. Gano kick)210:499-20313:5812/19 CARPuntG. Gano 23 yd. Field Goal8653:579-2335:07				10	75				
12/11 @PHIKickoffC. Sturgis 45 yd. Field Goal10465:140-319:4612/11 @PHIMissed Field GoalC. Sturgis 36 yd. Field Goal10535:360-6210:2912/11 @PHIKickoffD. Sproles 4 yd. pass from C. Wentz (C. Sturgis kick)12773:437-1320:2812/11 @PHIPuntC. Sturgis 41 yd. Field Goal11376:2821-2244:5912/19 CARKickoffG. Gano 35 yd. Field Goal7582:200-3112:4012/19 CARKickoffT. Ginn Jr. 30 yd. pass from C. Newton (G. Gano kick)8844:483-1011:5012/19 CARInterceptionG. Gano 23 yd. Field Goal6193:073-13212:2112/19 CARPuntM. Tolbert 1 yd. pass from C. Newton (G. Gano kick)210:499-20313:5812/19 CARPuntG. Gano 23 yd. Field Goal8653:579-2335:07									
12/11 @PHIMissed Field GoalC. Sturgis 36 yd. Field Goal10535:360-6210:2912/11 @PHIKickoffD. Sproles 4 yd. pass from C. Wentz (C. Sturgis kick)12773:437-1320:2812/11 @PHIPuntC. Sturgis 41 yd. Field Goal11376:2821-2244:5912/19 CARKickoffG. Gano 35 yd. Field Goal7582:200-3112:4012/19 CARKickoffT. Ginn Jr. 30 yd. pass from C. Newton (G. Gano kick)8844:483-1011:5012/19 CARInterceptionG. Gano 23 yd. Field Goal6193:073-13212:2112/19 CARPuntM. Tolbert 1 yd. pass from C. Newton (G. Gano kick)210:499-20313:5812/19 CARPuntG. Gano 23 yd. Field Goal8653:579-2335:07								-	
12/11 @PHI       Kickoff       D. Sproles 4 yd. pass from C. Wentz (C. Sturgis kick)       12       77       3:43       7-13       2       0:28         12/11 @PHI       Punt       C. Sturgis 41 yd. Field Goal       11       37       6:28       21-22       4       4:59         12/19 CAR       Kickoff       G. Gano 35 yd. Field Goal       7       58       2:20       0-3       1       12:40         12/19 CAR       Kickoff       T. Ginn Jr. 30 yd. pass from C. Newton (G. Gano kick)       8       84       4:48       3-10       1       1:50         12/19 CAR       Interception       G. Gano 23 yd. Field Goal       6       19       3:07       3:13       2       12:21         12/19 CAR       Fumble       M. Tolbert 1 yd. pass from C. Newton (G. Gano kick)       2       1       0:49       9-20       3       13:58         12/19 CAR       Fumble       G. Gano 23 yd. Field Goal       8       65       3:57       9-23       3       5:07									
12/11 @PHI         Punt         C. Sturgis 41 yd. Field Goal         11         37         6:28         21-22         4         4:59           12/19 CAR         Kickoff         G. Gano 35 yd. Field Goal         7         58         2:20         0-3         1         12:40           12/19 CAR         Kickoff         T. Ginn Jr. 30 yd. pass from C. Newton (G. Gano kick)         8         84         4:48         3-10         1         1:50           12/19 CAR         Interception         G. Gano 23 yd. Field Goal         6         19         3:07         3-13         2         12:21           12/19 CAR         Fumble         M. Tolbert 1 yd. pass from C. Newton (G. Gano kick)         2         1         0:49         9-20         3         13:58           12/19 CAR         Punt         G. Gano 23 yd. Field Goal         8         65         3:57         9-23         3         5:07									
12/19 CAR       Kickoff       G. Gano 35 yd. Field Goal       7       58       2:20       0-3       1       12:40         12/19 CAR       Kickoff       T. Ginn Jr. 30 yd. pass from C. Newton (G. Gano kick)       8       84       4:48       3-10       1       1:50         12/19 CAR       Interception       G. Gano 23 yd. Field Goal       6       19       3:07       3-13       2       12:21         12/19 CAR       Fumble       M. Tolbert 1 yd. pass from C. Newton (G. Gano kick)       2       1       0:49       9-20       3       13:58         12/19 CAR       Punt       G. Gano 23 yd. Field Goal       8       65       3:57       9-23       3       5:07									
12/19 CAR       Kickoff       T. Ginn Jr. 30 yd. pass from C. Newton (G. Gano kick)       8       84       4:48       3-10       1       1:50         12/19 CAR       Interception       G. Gano 23 yd. Field Goal       6       19       3:07       3-13       2       12:21         12/19 CAR       Fumble       M. Tolbert 1 yd. pass from C. Newton (G. Gano kick)       2       1       0:49       9-20       3       13:58         12/19 CAR       Punt       G. Gano 23 yd. Field Goal       8       65       3:57       9-23       3       5:07									
12/19 CAR         Interception         G. Gano 23 yd. Field Goal         6         19         3:07         3-13         2         12:21           12/19 CAR         Fumble         M. Tolbert 1 yd. pass from C. Newton (G. Gano kick)         2         1         0:49         9-20         3         13:58           12/19 CAR         Punt         G. Gano 23 yd. Field Goal         8         65         3:57         9-23         3         5:07									
12/19 CAR       Fumble       M. Tolbert 1 yd. pass from C. Newton (G. Gano kick)       2       1       0:49       9-20       3       13:58         12/19 CAR       Punt       G. Gano 23 yd. Field Goal       8       65       3:57       9-23       3       5:07									
12/19 CAR         Punt         G. Gano 23 yd. Field Goal         8         65         3:57         9-23         3         5:07		-							
					-				
	12/19 CAR	Kickoff	G. Gano 41 yd. Field Goal		48	2:37	15-26	4	1:07

Returns of any kind for touchdowns are not included on this chart; they do not count as drives.

								DRIVE R REDS							
				FIELD	GOAL	PUI	NTS		OST DRIVE			DRIVE ENDS			
	Total	TD	FG	Missed	Blk	No.	Blk	Downs	Fumble	Int.	Safety	Half/Game	Pts.	Scoring %	1st Drive
9/12 PIT	10	1	3	0	0	1	0	2	0	2	0	1/0	16	40.0%	Punt
9/18 DAL	10	2	3	0	0	2	0	1	0	1	0	0/1	23	50.0%	Punt
9/25 @NYG	11	2	5	0	0	2	0	0	0	0	0	1/1	29	63.6%	Field Goal
10/2 CLE	9	4	1	0	0	3	0	0	0	1	0	0/0	31	55.6%	Touchdown
10/9 @BAL	13	1	1	1	0	6	0	1	1	1	0	0/1	16	15.4%	Punt
10/16 PHI	11	3	2	0	0	4	0	0	0	1	0	0/1	27	45.5%	Punt
10/23 @DET	9	2	1	1	0	2	0	0	2	0	0	0/1	17	33.3%	Punt
10/30 @CIN	14	3	2	2	0	3	0	2	0	1	0	1/0	27	35.7%	Touchdown
11/13 MIN	10	2	4	0	0	2	0	0	1	0	0	0/1	26	60.0%	Touchdown
11/20 GB	11	6	1	0	0	3	0	0	0	0	0	0/1	42	63.6%	Punt
11/24 @DAL	8	3	2	2	0	1	0	0	0	0	0	0/0	26	62.5%	Missed FG
12/4 @ARI	10	2	3	0	0	2	0	0	1	1	0	1/0	23	50.0%	Punt
12/11 @PHI	11	4	0	1	0	3	0	0	0	1	0	1/1	27	36.4%	Punt
12/19 CAR	12	1	3	0	0	6	0	0	2	1	0	1/0	15	33.3%	Punt
12/24 @CHI															
1/1 NYG															
TOTALS	149	36	31	7	0	40	0	6	7	10	0	6/8	345	45.0%	

								OPPO	NENTS						
				FIELD	GOAL	PU	NTS	I	LOST DRIVE	2		DRIVE ENDS			
	Total	TD	FG	Missed	Blk	No.	Blk	Downs	Fumble	Int.	Safety	Half/Game	Pts.	Scoring %	1st Drive
9/12 PIT	10	5	1	0	0	2	0	0	0	1	0	0/1	38	60.0%	Punt
9/18 DAL	10	3	2	0	0	3	0	0	1	0	0	1/0	27	50.0%	Field Goal
9/25 @NYG	11	3	2	0	0	3	0	0	1	2	0	0/0	27	45.5%	Punt
10/2 CLE	10	2	2	0	0	1	0	1	2	1	0	0/1	20	40.0%	Punt
10/9 @BAL	13	1	1	0	0	8	0	2	0	0	0	1/0	10	15.4%	Touchdown
10/16 PHI	10	1	2	0	0	6	0	0	0	0	0	1/0	20	30.0%	Punt
10/23 @DET	8	2	2	1	0	3	0	0	0	0	0	0/0	20	50.0%	Punt
10/30 @CIN	12	4	0	1	0	5	0	0	1	1	0	0/0	27	33.3%	Touchdown
11/13 MIN	10	3	0	0	0	5	0	1	0	1	0	0/0	20	30.0%	Punt
11/20 GB	11	3	1	1	0	3	0	0	1	1	0	1/0	24	36.4%	Punt
11/24 @DAL	9	4	1	0	0	2	0	0	0	0	0	1/1	31	55.6%	Touchdown
12/4 @ARI	10	4	1	1	0	3	0	0	0	0	0	0/1	31	50.0%	Touchdown
12/11 @PHI	9	1	3	0	0	2	0	1	1	1	0	0/0	22	44.4%	Field Goal
12/19 CAR	14	2	4	1	0	6	0	0	0	0	0	0/1	26	42.9%	Field Goal
12/24 @CHI															
1/1 NYG															
TOTALS	147	38	22	5	0	52	0	5	7	8	0	5/5	343	40.8%	

				OPENIN	G DRIVES				
		REDS	SKINS		_		OPPO	NENTS	
	PLAYS	YDS	TIME	RESULTS		PLAYS	YDS	TIME	RESULTS
9/12 PIT	7	35	3:44	Punt	9/12 PIT	3	8	1:56	Punt
9/18 DAL	5	37	2:33	Punt	9/18 DAL	13	76	5:35	Field Goal
9/25 @NYG	7	29	2:43	Field Goal	9/25 @NYG	3	4	1:37	Punt
10/2 CLE	12	75	7:20	Touchdown	10/2 CLE	6	20	2:59	Punt
10/9 @BAL	4	21	1:57	Punt	10/9 @BAL	9	75	4:47	Touchdown
10/16 PHI	6	24	3:10	Punt	10/16 PHI	6	17	3:43	Punt
10/23 @DET	9	26	5:19	Punt	10/23 @DET	3	9	1:07	Punt
10/30 @CIN	15	80	7:22	Touchdown	10/30 @CIN	7	36	3:47	Touchdown
11/13 MIN	10	68	4:19	Touchdown	11/13 MIN	3	4	1:37	Punt
11/20 GB	3	-3	1:09	Punt	11/20 GB	3	0	1:01	Punt
11/24 @DAL	11	50	6:45	Missed FG	11/24 @DAL	7	75	3:51	Touchdown
12/4 @ARI	3	-11	2:20	Punt	12/4 @ARI	15	75	8:17	Touchdown
12/11 @PHI	3	8	1:38	Punt	12/11 @PHI	10	46	5:14	Field Goal
12/19 CAR	3	6	0:56	Punt	12/19 CAR	7	58	2:20	Field Goal
12/24 @CHI					12/24 @CHI				
1/1 NYG					1/1 NYG				

				IN THE REI	O ZONE				
-				REDSK	INS				
	POSS	TD	FG	MISS/BLK FG	INT	FUM	DOWNS	HALF/GAME	AVG. POINTS
9/12 PIT	4	1	2	0/0	1	0	0	0/0	3.0
9/18 DAL	5	2	2	0/0	1	0	0	0/0	3.6
9/25 @NYG	4	0	3	0/0	0	0	0	1/0	2.3
10/2 CLE	5	4	1	0/0	0	0	0	0/0	5.4
10/9 @BAL	1	0	1	0/0	0	0	0	0/0	3.0
10/16 PHI	5	3	1	0/0	0	0	0	0/1	4.2
10/23 @DET	3	2	0	0/0	0	1	0	0/0	4.0
10/30 @CIN	4	1	1	1/0	0	0	1	0/0	2.3
11/13 MIN	4	1	3	0/0	0	0	0	0/0	3.8
11/20 GB	5	4	1	0/0	0	0	0	0/0	5.4
11/24 @DAL	5	2	2	1/0	0	0	0	0/0	3.6
12/4 @ARI	2	1	1	0/0	0	0	0	0/0	4.5
12/11 @PHI	1	1	0	0/0	0	0	0	0/0	6.0
12/19 CAR	3	1	2	0/0	0	0	0	0/0	4.0
12/24 @CHI									
1/1 NYG									
TOTALS	51	23	20	2/0	2	0	1	1/1	3.9

				OPPONE	NTS				
	POSS	TD	FG	MISS/BLK FG	INT	FUM	DOWNS	HALF/GAME	AVG. POINTS
9/12 PIT	3	3	0	0/0	0	0	0	0/0	6.0
9/18 DAL	5	3	2	0/0	0	0	0	0/0	4.8
9/25 @NYG	5	2	2	0/0	1	0	0	0/0	3.6
10/2 CLE	3	2	0	0/0	0	1	0	0/0	4.0
10/9 @BAL	3	1	1	0/0	0	0	1	0/0	3.0
10/16 PHI	1	0	1	0/0	0	0	0	1/0	3.0
10/23 @DET	3	2	1	0/0	0	0	0	0/0	5.0
10/30 @CIN	4	4	0	0/0	0	0	0	0/0	6.0
11/13 MIN	2	2	0	0/0	0	0	0	0/0	6.0
11/20 GB	4	2	1	1/0	0	0	0	0/0	3.8
11/24 @DAL	4	4	0	0/0	0	0	0	0/0	6.0
12/4 @ARI	3	2	1	0/0	0	0	0	0/0	5.0
12/11 @PHI	4	1	1	0/0	1	1	0	0/0	2.3
12/19 CAR	4	1	3	0/0	0	0	0	0/0	3.8
12/24 @CHI									
1/1 NYG									
TOTALS	48	29	13	1/0	2	2	1	1/0	4.4

													3	RD .		VN I			EN	CY														
															R	EDS	SKIN	NS																
	3	&	1	3	&	2	3	&	3	3	&	4	3	&	5	3	&	6	3	&	7	3	&	8	3	&	9	3	&	10+	CO	NV	/ATT	%
9/12 PIT	0	-	0	1	-	1	0	-	1	0	-	0	0	-	0	0	-	2	1	-	1	0	-	0	0	-	1	1	-	4	3	-	10	30.0%
9/18 DAL	0	-	1	1	-	1	1	-	1	1	-	2	0	-	0	0	-	1	1	-	3	0	-	0	0	-	0	1	-	3	5	-	12	41.7%
9/25 @NYG	1	-	1	0	-	2	0	-	1	3	-	6	0	-	1	1	-	1	0	-	1	0	-	0	0	-	0	2	-	3	7	-	16	43.8%
10/2 CLE	3	-	3	0	-	0	0	-	0	0	-	0	0	-	0	0	-	0	0	-	0	0	-	0	1	-	1	0	-	4	4	-	8	50.0%
10/9 @BAL	1	-	6	1	-	1	0	-	0	1	-	3	0	-	0	0	-	1	0	-	0	0	-	0	0	-	1	0	-	0	3	-	12	25.0%
10/16 PHI	1	-	1	0	-	2	0	-	0	0	-	0	2	-	2	0	-	0	2	-	2	1	-	2	1	-	1	0	-	3	7	-	13	53.8%
10/23 @DET	4	-	5	1	-	1	1	-	2	1	-	1	0	-	0	1	-	1	0	-	0	0	-	0	1	-	2	0	-	3	9	-	15	60.0%
10/30 @CIN	1	-	1	1	-	1	1	-	2	1	-	1	1	-	2	1	-	1	1	-	3	0	-	1	0	-	0	1	-	5	8	-	17	47.1%
11/13 MIN	1	-	1	1	-	2	0	-	0	2	-	3	0	-	0	1	-	2	0	-	0	1	-	1	0	-	0	0	-	3	6	-	12	50.0%
11/20 GB	0	-	0	2	-	3	1	-	1	1	-	2	2	-	2	1	-	2	1	-	1	0	-	0	0	-	1	1	-	2	9	-	14	64.3%
11/24 @DAL	2	-	2	3	-	4	0	-	0	1	-	1	0	-	0	0	-	1	1	-	1	0	-	2	0	-	0	1	-	4	8	-	15	53.3%
12/4 @ARI	1	-	2	1	-	1	0	-	0	1	-	2	1	-	1	0	-	0	0	-	0	0	-	0	0	-	1	1	-	4	5	-	11	45.5%
12/11 @PHI	2	-	3	0	-	1	0	-	0	0	-	0	0	-	0	0	-	2	0	-	0	0	-	1	0	-	0	0	-	0	2	-	7	28.6%
12/19 CAR	0	-	0	0	-	3	0	-	0	1	-	3	0	-	0	0	-	0	1	-	1	0	-	1	0	-	1	0	-	3	2	-	12	16.7%
12/24 @CHI																																		
1/1 NYG																																		
TOTALS	17	-	26	12	-	23	4	-	8	13	-	24	6	-	8	5	-	14	8	-	13	2	-	8	3	-	9	8	-	41	78	-	174	44.8%
		65.4%	6		52.29	%		50.09	%	-	54.29	6	7	/5.0%	6	3	5.7%	%	(	51.59	6	2	25.0%	ó	3	3.3%	6		19.5	%				
				3R	D &	1-3							3RI	)&(	4-6								3	3RD	& 7	+								
		33	-	57		5	7.9%	6			24	-	46		5	2.29	6				21	-	71			2	9.69	%						

															OP	POI	NEN	VTS																
	3	&	1	3	&	2	3	&	3	3	&	4	3	&	5	3	&	6	3	&	7	3	&	8	3	&	9	3	&	10+	CO	NV/	/ATT	%
9/12 PIT	3	-	3	0	-	1	2	-	3	1	-	2	1	-	2	0	-	0	0	-	0	1	-	2	0	-	0	1	-	1	9	-	14	64.3%
9/18 DAL	1	-	2	0	-	0	0	-	0	1	-	2	0	-	1	0	-	0	0	-	1	1	-	1	1	-	1	2	-	4	6	-	12	50.0%
9/25 @NYG	0	-	0	1	-	1	0	-	0	0	-	0	0	-	0	0	-	1	0	-	0	1	-	1	0	-	1	2	-	5	4	-	9	44.4%
10/2 CLE	1	-	1	0	-	0	1	-	1	0	-	0	0	-	1	0	-	1	1	-	2	1	-	1	2	-	2	2	-	3	8	-	12	66.7%
10/9 @BAL	1	-	2	1	-	2	1	-	1	0	-	1	0	-	0	0	-	1	0	-	0	0	-	2	0	-	1	0	-	5	3	-	15	20.0%
10/16 PHI	0	-	0	1	-	1	0	-	0	1	-	2	0	-	0	0	-	1	0	-	0	0	-	0	1	-	3	1	-	5	4	-	12	33.3%
10/23 @DET	0	-	1	0	-	1	0	-	0	0	-	0	0	-	0	1	-	2	0	-	0	0	-	2	1	-	1	1	-	2	3	-	9	33.3%
10/30 @CIN	0	-	1	1	-	1	2	-	2	2	-	2	0	-	0	0	-	0	1	-	1	0	-	3	1	-	2	1	-	3	8	-	15	53.3%
11/13 MIN	1	-	3	2	-	2	1	-	1	0	-	0	1	-	1	0	-	1	0	-	0	0	-	0	0	-	0	0	-	3	5	-	11	45.5%
11/20 GB	0	-	0	0	-	1	4	-	5	0	-	0	1	-	2	0	-	1	0	-	1	0	-	1	0	-	0	2	-	4	7	-	15	46.7%
11/24 @DAL	0	-	0	0	-	0	0	-	0	0	-	0	0	-	1	0	-	0	1	-	1	1	-	1	1	-	2	1	-	3	4	-	8	50.0%
12/4 @ARI	1	-	1	0	-	1	1	-	2	0	-	0	0	-	0	3	-	3	0	-	2	1	-	1	1	-	1	3	-	5	10	-	16	62.5%
12/11 @PHI	1	-	1	2	-	4	1	-	4	0	-	0	1	-	2	1	-	1	1	-	1	0	-	0	1	-	1	1	-	4	9	-	18	50.0%
12/19 CAR	1	-	1	0	-	0	0	-	1	2	-	3	1	-	1	0	-	1	0	-	0	0	-	1	0	-	2	0	-	5	4	-	15	26.7%
12/24 @CHI																																		
1/1 NYG																																		
TOTALS	10	-	16	8	-	15	13	-	20	7	-	12	5	-	11	5	-	13	4	-	9	6	-	16	9	-	17	17	-	52	84	-	181	46.4%
	62.5% 53.3% 65.0%						4	58.3% 45.5% 38.5%				44.4% 37.5% 52.9% 32.7%							%															
	3RD & 1-3							3RD & 4-6				3RD & 7+																						
	31 - 51 60.8%							17 - 36 47.2%				36 - 94 38.3%						88.39	%															

				REDS	SKINS			
		PASSING		RUS	HING	RECE	IVING	TACKLES
	Yards	Attempts	Completions	Yards	Attempts	Yards	Receptions	Total
9/12 PIT	K. Cousins (329)	K. Cousins (43)	K. Cousins (30)	M. Jones (24)	M. Jones (7)	D. Jackson (102)	J. Reed (7)	M. Foster (14)
9/18 DAL	K. Cousins (364)	K. Cousins (46)	K. Cousins (28)	M. Jones (61)	M. Jones (13)	J. Reed (70)	J. Crowder (6)	Multiple (10)
9/25 @NYG	K. Cousins (296)	K. Cousins (35)	K. Cousins (21)	M. Jones (65)	M. Jones (17)	D. Jackson (96)	Multiple (5)	D. Bruton Jr. (9)
10/2 CLE	K. Cousins (183)	K. Cousins (27)	K. Cousins (21)	M. Jones (117)	M. Jones (22)	J. Reed (73)	J. Reed (9)	W. Compton (11)
10/9 @BAL	K. Cousins (260)	K. Cousins (41)	K. Cousins (29)	M. Jones (31)	M. Jones (14)	P. Garçon (56)	J. Reed (8)	Multiple (9)
10/16 PHI	K. Cousins (263)	K. Cousins (34)	K. Cousins (18)	M. Jones (135)	M. Jones (16)	P. Garçon (77)	P. Garçon (6)	Multiple (6)
10/23 @DET	K. Cousins (301)	K. Cousins (39)	K. Cousins (30)	C. Thompson (73)	C. Thompson (12)	J. Crowder (108)	Multiple (7)	D. Whitner Sr. (8)
10/30 @CIN	K. Cousins (458)	K. Cousins (56)	K. Cousins (38)	R. Kelley (87)	R. Kelley (21)	J. Crowder (107)	Multiple (9)	W. Compton (10)
11/13 MIN	K. Cousins (262)	K. Cousins (33)	K. Cousins (22)	R. Kelley (97)	R. Kelley (22)	P. Garçon (81)	P. Garçon (6)	Multiple (9)
11/20 GB	K. Cousins (375)	K. Cousins (30)	K. Cousins (21)	R. Kelley (137)	R. Kelley (24)	P. Garçon (116)	P. Garçon (6)	D. Whitner Sr. (10)
11/24 @DAL	K. Cousins (449)	K. Cousins (53)	K. Cousins (41)	R. Kelley (37)	R. Kelley (14)	D. Jackson (118)	J. Reed (10)	Multiple (5)
12/4 @ARI	K. Cousins (271)	K. Cousins (37)	K. Cousins (21)	R. Kelley (63)	R. Kelley (14)	P. Garçon (78)	P. Garçon (7)	Multiple (6)
12/11 @PHI	K. Cousins (234)	K. Cousins (21)	K. Cousins (14)	R. Kelley (63)	R. Kelley (16)	D. Jackson (102)	P. Garçon (5)	M. Foster (12)
12/19 CAR	K. Cousins (315)	K. Cousins (47)	K. Cousins (32)	K. Cousins (11)	R. Kelley (9)	D. Jackson (111)	Multiple (7)	Multiple (13)
12/24 @CHI								
1/1 NYG								

				OPPO	NENTS			
		PASSING		RUS	HING	RECE	IVING	TACKLES
	Yards	Attempts	Completions	Yards	Attempts	Yards	Receptions	Total
9/12 PIT	B. Roethlisberger (300)	B. Roethlisberger (37)	B. Roethlisberger (27)	D. Williams (143)	D. Williams (26)	A. Brown (126)	A. Brown (8)	L. Timmons (8)
9/18 DAL	D. Prescott (292)	D. Prescott (30)	D. Prescott (22)	E. Elliott (83)	E. Elliott (21)	D. Bryant (102)	D. Bryant (7)	S. Lee (10)
9/25 @NYG	E. Manning (350)	E. Manning (38)	E. Manning (25)	S. Vereen (67)	S. Vereen (11)	O. Beckham Jr. (121)	O. Beckham Jr. (7)	D. Harrison (10)
10/2 CLE	C. Kessler (223)	C. Kessler (40)	C. Kessler (28)	I. Crowell (112)	I. Crowell (15)	G. Barnidge (57)	G. Barnidge (7)	Multiple (7)
10/9 @BAL	J. Flacco (210)	J. Flacco (46)	J. Flacco (30)	T. West (95)	T. West (11)	M. Wallace (63)	Multiple (7)	L. Webb (7)
10/16 PHI	C. Wentz (179)	C. Wentz (22)	C. Wentz (11)	R. Mathews (60)	R. Mathews (9)	J. Matthews (75)	Multiple (3)	R. McLeod (14)
10/23 @DET	M. Stafford (266)	M. Stafford (29)	M. Stafford (18)	J. Forsett (33)	Z. Zenner (9)	M. Jones (94)	G. Tate (6)	T. Whitehead (12)
10/30 @CIN	A. Dalton (284)	A. Dalton (42)	A. Dalton (27)	J. Hill (76)	J. Hill (20)	A. Green (121)	Multiple (9)	V. Burfict (10)
11/13 MIN	S. Bradford (307)	S. Bradford (40)	S. Bradford (31)	J. McKinnon (16)	M. Asiata (9)	S. Diggs (164)	S. Diggs (13)	Multiple (7)
11/20 GB	A. Rodgers (351)	A. Rodgers (41)	A. Rodgers (26)	A. Rodgers (33)	J. Starks (9)	J. Cook (105)	J. Cook (6)	L. Gunter (7)
11/24 @DAL	D. Prescott (195)	D. Prescott (24)	D. Prescott (17)	E. Elliott (97)	E. Elliott (20)	D. Bryant (72)	D. Bryant (5)	S. Lee (14)
12/4 @ARI	C. Palmer (300)	C. Palmer (46)	C. Palmer (30)	D. Johnson (84)	D. Johnson (18)	D. Johnson (91)	L. Fitzgerald (10)	D. Bucannon (7)
12/11 @PHI	C. Wentz (314)	C. Wentz (46)	C. Wentz (32)	R. Mathews (60)	R. Mathews (15)	Z. Ertz (112)	Z. Ertz (10)	B. Logan (6)
12/19 CAR	C. Newton (300)	C. Newton (37)	C. Newton (21)	J. Stewart (132)	J. Stewart (25)	G. Olsen (85)	G. Olsen (6)	K. Coleman (9)
12/24 @CHI								
1/1 NYG								

	_			OVE	RALL			
		PASSING		RUS	HING	RECE	IVING	TACKLES
	Yards	Attempts	Completions	Yards	Attempts	Yards	Receptions	Total
9/12 PIT	K. Cousins (329)	K. Cousins (43)	K. Cousins (30)	D. Williams (143)	D. Williams (26)	A. Brown (126)	A. Brown (8)	M. Foster (14)
9/18 DAL	K. Cousins (364)	K. Cousins (46)	K. Cousins (28)	E. Elliott (83)	E. Elliott (21)	D. Bryant (102)	D. Bryant (7)	Multiple (10)
9/25 @NYG	E. Manning (350)	E. Manning (38)	E. Manning (25)	S. Vereen (67)	M. Jones (17)	O. Beckham Jr. (121)	O. Beckham Jr. (7)	D. Harrison (10)
10/2 CLE	C. Kessler (223)	C. Kessler (40)	C. Kessler (28)	M. Jones (117)	M. Jones (22)	J. Reed (73)	J. Reed (9)	W. Compton (11)
10/9 @BAL	K. Cousins (260)	J. Flacco (46)	J. Flacco (30)	T. West (95)	T. West (11)	M. Wallace (63)	J. Reed (8)	Multiple (9)
10/16 PHI	K. Cousins (263)	K. Cousins (34)	K. Cousins (18)	M. Jones (135)	M. Jones (16)	P. Garçon (77)	P. Garçon (6)	R. McLeod (14)
10/23 @DET	K. Cousins (301)	K. Cousins (39)	K. Cousins (30)	C. Thompson (73)	C. Thompson (12)	J. Crowder (108)	Multiple (7)	T. Whitehead (12)
10/30 @CIN	K. Cousins (458)	K. Cousins (56)	K. Cousins (38)	R. Kelley (87)	R. Kelley (21)	A. Green (121)	Multiple (9)	Multiple (10)
11/13 MIN	S. Bradford (307)	S. Bradford (40)	S. Bradford (31)	R. Kelley (97)	R. Kelley (22)	S. Diggs (164)	S. Diggs (13)	Multiple (9)
11/20 GB	K. Cousins (375)	A. Rodgers (41)	A. Rodgers (26)	R. Kelley (137)	R. Kelley (24)	P. Garçon (116)	Multiple (6)	D. Whitner Sr. (10)
11/24 @DAL	K. Cousins (449)	K. Cousins (53)	K. Cousins (41)	E. Elliott (97)	E. Elliott (20)	D. Jackson (118)	J. Reed (10)	S. Lee (14)
12/4 @ARI	C. Palmer (300)	C. Palmer (46)	C. Palmer (30)	D. Johnson (84)	D. Johnson (18)	D. Johnson (91)	L. Fitzgerald (10)	D. Bucannon (7)
12/11 @PHI	C. Wentz (314)	C. Wentz (46)	C. Wentz (32)	R. Kelley (63)	R. Kelley (16)	Z. Ertz (112)	Z. Ertz (10)	M. Foster (12)
12/19 CAR	K. Cousins (315)	K. Cousins (47)	K. Cousins (32)	J. Stewart (132)	J. Stewart (25)	D. Jackson (111)	Multiple (7)	Multiple (13)
12/24 @CHI								
1/1 NYG								

		<b>REGULAR SEASON HIGHS /</b>	LOWS	
	R	EDSKINS	OP	PONENTS
	HIGH	LOW	HIGH	LOW
Points	42 vs. GB	15 vs. CAR	38 vs. PIT	10 @ BAL
First Downs	30 @ CIN	16 @ PHI	35 @ CIN	12 vs. PHI
Total Offense	546 @ CIN	301 vs. CLE	457 @ NYG	239 vs. PHI
Net Yards Rushing	230 vs. PHI	29 vs. CAR	163 (multiple), last @ DAL	47 vs. MIN
Net Yards Passing	449 @ DAL	156 vs. CLE	340 vs. GB	145 vs. PHI
Offensive Plays	88 @ CIN	46 @ PHI	81 @ CIN	48 vs. PHI
Rushing Attempts	31 @ CIN	12 vs. PIT	36 @ CIN	19 (multiple), last vs. GB
Pass Attempts	56 @ CIN	21 @ PHI	47 @ BAL	22 vs. PHI
Pass Completions	41 @ DAL	14 @ PHI	32 @ PHI	11 vs. PHI
Passes Had Intercepted	2 vs. PIT	0 (multiple), last @ DAL	2 @ NYG	0 (multiple), last vs. CAR
Sacks Allowed	3 vs. CLE	0 (multiple), last @ DAL	5 vs. PHI	1 (multiple), last @ DAL
Fumbles	3 (multiple), last @ DET	0 (multiple), last vs. GB	3 (multiple), last @ PHI	0 (multiple), last @ DAL
Fumbles Lost	2 (multiple), last vs. CAR	0 (multiple), last @ DAL	2 vs. CLE	0 (multiple), last vs. CAR
Total Turnovers	3 vs. CAR	0 (multiple), last @ DAL	3 (multiple), last vs. CLE	0 (multiple), last vs. CAR
Penalties	15 @ CIN	3 @ DAL	13 vs. PHI	3 @ DAL
Yards Penalized	106 @ CIN	20 @ DET	128 @ NYG	25 @ DAL
Time of Possession	39:42 @ CIN	23:22 @ PHI	36:38 @ PHI	25:01 @ DET
Defensive Interceptions	2 @ NYG	0 (multiple), last vs. CAR	2 vs. PIT	0 (multiple), last @ DAL
Total Takeaways	3 (multiple), last vs. CLE	0 (multiple), last vs. CAR	3 vs. CAR	0 (multiple), last @ DAL
Drive (plays)	15 (multiple), last @ DAL	1 (multiple), last vs. CAR	17 vs. GB	1 (multiple), last vs. CAR
Drive (yards)	91 vs. MIN	-13 @ ARI	94 vs. DAL	-10 vs. GB
Third Down Conversions	9 (multiple), last vs. GB	2 (multiple), last vs. CAR	10 @ ARI	3 (multiple), last @ DET

	REGULAR SEASON INDIVI	DUAL HIGHS
	REDSKINS	OPPONENTS
Yards Rushing	137 by Robert Kelley vs. GB	143 by DeAngelo Williams vs. PIT
Rushing Attempts	24 by Robert Kelley vs. GB	26 by DeAngelo Williams vs. PIT
Rushing TDs	3 by Robert Kelley vs. GB	2 (multiple), last by Ezekiel Elliott @ DAL
Receptions	10 by Jordan Reed @ DAL	13 by Stefon Diggs vs. MIN
Yards Receiving	118 by DeSean Jackson @ DAL	164 by Stefon Diggs vs. MIN
Receiving TDs	2 (multiple), last by Jordan Reed @ DAL	2 by Antonio Brown vs. PIT
Combined Yards (rush/rec)	138 by Matt Jones vs. CLE	175 by David Johnson @ ARI
All-Purpose Yards (rush/rec/ret)	138 by Matt Jones vs. CLE	175 by David Johnson @ ARI
Yards Passing	458 by Kirk Cousins @ CIN	351 by Aaron Rodgers vs. GB
Pass Attempts	56 by Kirk Cousins @ CIN	46 (multiple), last by Carson Wentz @ PHI
Pass Completions	41 by Kirk Cousins @ DAL	31 by Sam Bradford vs. MIN
TD Passes	3 (multiple), last by Kirk Cousins @ DAL	3 (multiple), last by Carson Palmer @ ARI
Interceptions Thrown	2 by Kirk Cousins vs. PIT	2 by Eli Manning @ NYG
Longest Run	66 by Robert Kelley vs. GB	35 by Terrance West @ BAL
Longest Pass Completion	80t from Kirk Cousins to DeSean Jackson @ PHI	54 from Carson Wentz to Jordan Matthews vs. PHI
Longest Kickoff Return	45 by Will Blackmon @ BAL	86t by Wendell Smallwood vs. PHI
Longest Punt Return	85t by Jamison Crowder @ BAL	19 by Ted Ginn Jr. vs. CAR
Longest Interception Return	26 by Bashaud Breeland vs. PIT	64t by Malcolm Jenkins vs. PHI
Longest Punt	61 by Tress Way @ BAL	68 by Sam Koch @ BAL
Longest Field Goal	53 by Dustin Hopkins @ ARI	51 by Cody Parkey vs. CLE
Touchdowns Scored	3 by Robert Kelley vs. GB	2 (multiple), last by David Johnson @ ARI
Points Scored	18 by Robert Kelley vs. GB	14 by Graham Gano vs. CAR

#### 20-YARD PLAYS FROM SCRIMMAGE

20-YARD PLAYS FROM SCRIMMAGE REDSKINS OPPONEN								
	YDS	PLAY		YDS	PLAY			
9/12 PIT	33	Kirk Cousins pass to DeSean Jackson	9/12 PIT	42	Ben Roethlisberger pass to Sammie Coates			
9/12 PIT	31	Kirk Cousins pass to DeSean Jackson	9/12 PIT	29t	Ben Roethlisberger pass to Antonio Brown			
9/12 PIT	20	Kirk Cousins pass to Vernon Davis	9/12 PIT	26t	Ben Roethlisberger pass to Antonio Brown			
9/18 DAL	57	Kirk Cousins pass to Josh Doctson	9/12 PIT	21	Ben Roethlisberger pass to Antonio Brown			
9/18 DAL	38	Kirk Cousins pass to Chris Thompson	9/12 PIT	20	Ben Roethlisberger pass to Eli Rogers			
9/18 DAL	32	Kirk Cousins pass to Vernon Davis	9/18 DAL	29	Dak Prescott pass to Jason Witten			
9/18 DAL	28	Kirk Cousins pass to DeSean Jackson	9/18 DAL	28	Dak Prescott pass to Cole Beasley			
9/18 DAL	25	Kirk Cousins pass to Jordan Reed	9/18 DAL	28	Dak Prescott pass to Geoff Swaim			
9/18 DAL	25	Kirk Cousins pass to Niles Paul (16) + PEN (9)	9/18 DAL	21	Ezekiel Elliott run			
9/25 @NYG	55t	Kirk Cousins pass to Jamison Crowder	9/18 DAL	21	Dak Prescott pass to Dez Bryant			
9/25 @NYG	44t	Kirk Cousins pass to DeSean Jackson	9/25 @NYG	37	Eli Manning pass to Victor Cruz			
9/25 @NYG	31	Kirk Cousins pass to DeSean Jackson	9/25 @NYG	33	Eli Manning pass to Sterling Shepard			
9/25 @NYG	31	Tress Way pass to Quinton Dunbar	9/25 @NYG	27	Eli Manning pass to Sterling Shepard			
9/25 @NYG	24	Kirk Cousins pass to Jordan Reed	9/25 @NYG	26	Eli Manning pass to Odell Beckham Jr.			
9/25 @NYG	20	Kirk Cousins pass to Pierre Garçon	9/25 @NYG	25	Shane Vereen run			
10/2 CLE	26	Kirk Cousins pass to Jordan Reed	9/25 @NYG	24	Eli Manning pass to Bobby Rainey			
10/2 CLE	25	Matt Jones run	9/25 @NYG	24	Eli Manning pass to Odell Beckham Jr.			
10/2 CLE	23	Kirk Cousins pass to Pierre Garçon	9/25 @NYG	24 23t	Eli Manning pass to Sterling Shepard			
10/2 CLE	20	Chris Thompson run	10/2 CLE		None			
10/9 @BAL	27	Kirk Cousins pass to DeSean Jackson	10/9 @BAL	35	Terrance West run			
10/9 @BAL	23	Kirk Cousins pass to Jamison Crowder	10/9 @BAL	27	Terrance West run			
10/9 @BAL	21t	Kirk Cousins pass to Pierre Garcon	10/16 PHI	54	Carson Wentz pass to Jordan Matthews			
10/16 PHI	57	Matt Jones run	10/16 PHI	23	Carson Wentz pass to Dorial Green-Beckham			
10/16 PHI	45	Robert Kelley run	10/16 PHI	22	Ryan Mathews run			
10/16 PHI	37	Kirk Cousins pass to Vernon Davis	10/16 PHI	22	Carson Wentz pass to Zach Ertz			
10/16 PHI	35	Kirk Cousins pass to DeSean Jackson	10/23 @DET	52	Matthew Stafford pass to Marvin Jones			
10/16 PHI	22	Matt Jones run	10/23 @DET 10/23 @DET	27	Matthew Stafford pass to Golden Tate			
10/16 PHI	22	Kirk Cousins pass to Pierre Garçon	10/23 @DET 10/23 @DET	23	Matthew Stafford pass to Marvin Jones			
10/16 PHI	21	Kirk Cousins pass to Jamison Crowder	10/23 @DET 10/23 @DET	22	Matthew Stafford pass to Golden Tate			
10/16 PHI	20	Kirk Cousins pass to Pierre Garçon	10/23 @DET 10/23 @DET	20	Matthew Stafford pass to Andre Roberts			
10/23 @DET	20	Kirk Cousins pass to Vernon Davis	10/23 @DE1 10/30 @CIN	40	Andy Dalton pass to A.J. Green			
10/23 @DET	26	Kirk Cousins pass to Jamison Crowder	10/30 @CIN	22	Andy Dalton pass to Tyler Eifert			
10/23 @DET 10/23 @DET	20	Kirk Cousins pass to Vernon Davis	10/30 @CIN	20	Giovani Bernard run (5) + PEN (15)			
10/23 @DE1 10/30 @CIN	44	Kirk Cousins pass to Vernon Davis	11/13 MIN	36	Sam Bradford pass to Stefon Diggs			
10/30 @CIN 10/30 @CIN	38	Kirk Cousins pass to DeSean Jackson	11/13 MIN	28	Sam Bradford pass to Stefon Diggs			
10/30 @CIN	33t	Kirk Cousins pass to Jamison Crowder	11/13 MIN	23	Sam Bradford pass to Stefon Diggs			
10/30 @CIN 10/30 @CIN	26	Kirk Cousins pass to Vernon Davis	11/13 MIN	20	Sam Bradford pass to Kyle Rudolph			
10/30 @CIN 10/30 @CIN	23	Kirk Cousins pass to Vernon Davis	11/13 MIN	20 20t	Sam Bradford pass to Kyle Rudolph			
10/30 @CIN	23 23t	Kirk Cousins pass to Jordan Reed	11/20 GB	47	Aaron Rodgers pass to Jared Cook			
10/30 @CIN 10/30 @CIN	231	Kirk Cousins pass to DeSean Jackson (6) + PEN (15)	11/20 GB	47	Aaron Rodgers pass to Fared Cook			
10/30 @CIN 10/30 @CIN	21	Kirk Cousins pass to Pierre Garçon (6) + PEN (15)	11/20 GB	37	Aaron Rodgers pass to Randan Cobb			
10/30 @CIN 10/30 @CIN	20	Kirk Cousins pass to Jamison Crowder	11/20 GB	31t	Aaron Rodgers pass to Davane Adams			
11/13 MIN	38t	Kirk Cousins pass to Vernon Davis	11/20 GB	29	Aaron Rodgers pass to Jared Cook			
11/13 MIN		Kirk Cousins pass to Jordan Reed	11/20 GB	29	Aaron Rodgers pass to Fared Cook Aaron Rodgers pass to Randall Cobb (22) + PEN (5)			
11/13 MIN 11/13 MIN	25 21	Robert Kelley run	11/20 GB 11/24 @DAL	27	Dak Prescott pass to Dez Bryant			
11/13 MIN 11/20 GB	70t	Kirk Cousins pass to Pierre Garçon	11/24 @DAL 11/24 @DAL	20 22	Dak Prescott pass to Dez Bryant Dak Prescott run			
11/20 GB 11/20 GB		Robert Kelley run	11/24 @DAL 11/24 @DAL	22	Dak Prescott run Dak Precott pass to Jason Witten			
11/20 GB 11/20 GB	66 53	Kobert Kelley run Kirk Cousins pass to Jamison Crowder	11/24 @DAL 11/24 @DAL	21 21	Ezekiel Elliott run			
11/20 GB 11/20 GB	53 44t	-	11/24 @DAL 11/24 @DAL	21 20				
11/20 GB 11/20 GB	44t 28	Kirk Cousins pass to Jamison Crowder Kirk Cousins pass to Jordan Reed	11/24 @DAL 12/4 @ARI	20 42t	Ezekiel Elliott run Carson Palmer pass to J.J. Nelson			
	28 26		12/4 @ARI 12/4 @ARI					
11/20 GB	-	Kirk Cousins pass to Jordan Reed		25t	Carson Palmer pass to David Johnson			
11/24 @DAL	67t	Kirk Cousins pass to DeSean Jackson	12/4 @ARI	23	Carson Palmer pass to Larry Fitzgerald			
11/24 @DAL	38	Kirk Cousins pass to Jamison Crowder	12/4 @ARI	23	Carson Palmer pass to David Johnson			
11/24 @DAL	33	Kirk Cousins pass to Jordan Reed	12/11 @PHI	29	Carson Wentz pass to Zach Ertz			
11/24 @DAL	27	Kirk Cousins pass to Pierre Garçon	12/11 @PHI	21	Ryan Mathews run			
11/24 @DAL	26	Kirk Cousins pass to DeSean Jackson						
11/24 @DAL	26	Kirk Cousins pass to Vernon Davis						
11/24 @DAL	22	Kirk Cousins pass to Vernon Davis						

(Continued on next page)

#### 20-YARD PLAYS FROM SCRIMMAGE

		REDSKINS			OPPONENTS
	YDS	PLAY		YDS	PLAY
12/4 @ARI	59	Kirk Cousins pass to DeSean Jackson	12/19 CAR	34	Jonathan Stewart run
12/4 @ARI	28	Kirk Cousins pass to Pierre Garçon	12/19 CAR	31	Cam Newton pass to Greg Olsen
12/4 @ARI	26t	Kirk Cousins pass to Jamison Crowder	12/19 CAR	30t	Cam Newton pass to Ted Ginn Jr.
12/4 @ARI	21	Kirk Cousins pass to Chris Thompson	12/19 CAR	28	Cam Newton pass to Ed Dickson
12/11 @ PHI	80t	Kirk Cousins pass to DeSean Jackson	12/19 CAR	27	Cam Newton pass to Greg Olsen
12/11 @ PHI	33	Kirk Cousins pass to Jamison Crowder	12/19 CAR	25	Cam Newton pass to Fozzy Whittaker
12/11 @ PHI	25t	Chris Thompson run	12/19 CAR	23	Jonathan Stewart run (13) + PEN (10)
12/11 @ PHI	22t	Robert Kelley run			
12/11 @ PHI	21	Kirk Cousins pass to DeSean Jackson			
12/19 CAR	23	Kirk Cousins pass to DeSean Jackson			
12/19 CAR	22	Kirk Cousins pass to Robert Kelley			
12/19 CAR	22	Kirk Cousins pass to DeSean Jackson			
12/19 CAR	21	Kirk Cousins pass to Chris Thompson			
12/19 CAR	20	Kirk Cousins pass to Pierre Garçon			

					INSTANT REPLAYS		
					CHALLENGE BY REDSKINS		
-	QT	TIME	DOWN	YDS	PLAY	RULING ON THE FIELD	<b>REVIEW RESULT</b>
9/12 PIT	2	11:01	2	8	Ben Roethlisberger incomplete pass to Antonio Brown	Incomplete, not Fumble	Upheld
9/18 DAL					None		
9/25 @NYG	3	6:40	3	11	Eli Manning incomplete pass	Incomplete pass	Upheld
10/2 CLE					None		
10/9 @BAL					None		
10/16 PHI					None		
10/23 @DET					None		
10/30 @CIN					None		
11/13 MIN					None		
11/20 GB					None		
11/24 @DAL					None		
12/4 @ARI					None		
12/11 @PHI	4	4:49	2	10	Kirk Cousins incomplete pass to Jamison Crowder	Incomplete pass	Reversed
12/19 CAR	3	4:38	2	4	Kirk Cousins incomplete pass to DeSean Jackson	Incomplete pass	Reversed
12/19 CAR	4	5:03	1	10	Kirk Cousins incomplete pass to DeSean Jackson	Incomplete pass	Reversed

#### CHALLENGE BY OPPONENTS

	QT	TIME	DOWN	YDS	PLAY	<b>RULING ON THE FIELD</b>	<b>REVIEW RESULT</b>
9/12 PIT					None		
9/18 DAL					None		
9/25 @NYG					None		
10/2 CLE					None		
10/9 @BAL					None		
10/16 PHI					None		
10/23 @DET					None		
10/30 @CIN	2	12:20	1	10	Kirk Cousins pass to Vernon Davis	Runner in bounds	Upheld
11/13 MIN					None		
11/20 GB					None		
11/24 @DAL					None		
12/4 @ARI					None		
12/11 @PHI	3	2:52	2	10	Kirk Cousins pass to DeSean Jackson	Completion	Upheld
12/11 @PHI	4	11:44	3	6	Kirk Cousins pass to Jamison Crowder	Completion	Reversed
12/19 CAR					None		

					CHALLENGE BY REVIEW ASSISTANT		
_	QT	TIME	DOWN	YDS	PLAY	<b>RULING ON THE FIELD</b>	<b>REVIEW RESULT</b>
9/12 PIT					None		
9/18 DAL	2	13:08	1	10	Matt Jones 14 yd. run	Touchdown	Upheld
9/25 @NYG	2	3:49	1	10	Kirk Cosuins pass to DeSean Jackson	Completion/Touchdown	Upheld
9/25 @NYG	2	1:18	2	27	Shane Vereen run and fumble	Fumble	Upheld
10/2 CLE					None		
10/9 @BAL	4	0:48	1	10	Joe Flacco pass to Mike Wallace	Completion	Upheld
10/9 @BAL	4	0:39	1	10	Joe Flacco pass to Breshad Perriman	Completion/Touchdown	Reversed
10/16 PHI					None		
10/23 @DET					None		
10/30 @CIN					None		
11/13 MIN					None		
11/20 GB	2	9:27	3	13	Aaron Rodgers pass to Jordy Nelson	Completion/Touchdown	Upheld
11/24 @DAL					None		

		TEAM TOTALS
Won in Overtime		
By Redskins:	12/20/14	at Dallas Cowboys, 20-17 OT (last score at 9:43 on 40-yard field goal by Kai Forbath)
By Opponent:	10/11/15	at Atlanta Falcons, 25-19 OT (last score at 12:15 on 59-yard interception return by Robert Alford)
Wan ha Saaning in the	I aat Taua Miu	utes of Deceletion
Won by Scoring in the By Redskins:	12/11/16	at Philadelphia Eagles, 27-22 (last score at 1:53 on 25-yard run by Chris Thompson)
By Opponent:	10/23/16	at Detroit Lions, 20-17 (last score at 1.6 on 18-yard touchdown pass to Anguan Boldin from Matthew Stafford)
5 11		
Tied Game by Scoring	in the Last Tw	vo Minutes of Regulation
By Redskins:	10/30/16	tie at Cincinnati Bengals, 27-27 OT (tied game, 27-27, at 1:07 on 40-yard field goal by Dustin Hopkins)
By Opponent:	11/3/13	win vs. San Diego Chargers, 30-24 OT (tied game at 24 with 0:03 by Nick Novak 19-yard field goal)
Shutout		
By Redskins:	9/30/91	vs. Philadelphia Eagles, 23-0
By Opponent:	12/7/14	vs. St. Louis Rams, 24-0
<b>v</b>		
Held Opponent withou		n
By Redskins:	11/18/12	win vs. Philadelphia Eagles, 31-6
By Opponent:	12/7/14	loss vs. St. Louis Rams, 24-0
Game Finished in a Tie		
Redskins Home:	11/23/97	vs. New York Giants, 7-7
Redskins Away:	10/30/16	at Cincinnati Bengals, 27-27
Scoreless First Half, Bo		
Redskins Home:	10/19/08	win vs. Cleveland Browns, 14-11
Redskins Away:		None since 1970
Held Opponent Scorele	ss in First Hal	f
By Redskins:	12/20/15	win vs. Buffalo Bills, 35-25 (led 21-0 at halftime)
By Opponent:	12/7/14	loss vs. St. Louis Rams, 24-0 (trailed 6-0 at halftime)
Won by 20 or More Po		
By Redskins:	11/15/15	vs. New Orleans Saints, 47-14
By Opponent:	9/12/16	vs. Pittsburgh Steelers, 38-16
Won After Trailing by	20 or More Po	oints
By Redskins:	10/25/15	vs. Tampa Bay Buccaneers, 31-30 (trailed 24-0 in 2nd quarter)
By Opponent:	9/12/99	vs. Dallas Cowboys, 41-35 OT (trailed 14-35 in 4th quarter)
Held a 28 or More Poir		nie m. Nau Oslane Sciete 47.14 (22)
By Redskins: By Opponent:	11/15/15 11/22/15	win vs. New Orleans Saints, 47-14 (33) loss at Carolina Panthers, 44-16 (28)
By Opponent:	11/22/15	
Held a 21 or More Poir	nt Lead	
By Redskins:	1/3/16	win at Dallas Cowboys, 34-23 (led 24-0 in the 2nd quarter)
By Opponent:	9/12/16	loss vs. Pittsburgh Steelers, 38-16 (trailed 38-16 in the 4th quarter)
S		
Scored 20 or More Poin By Redskins:	nts in a Quarte 11/24/16	er loss at Dallas Cowboys, 31-26 (20 points in 4th quarter)
By Opponent:	11/13/16	win vs. Minnesota Vikings, 26-20 (20 points in 2nd quarter)
2 - 11		
Scored 20 or More Poin	nts in a Half	
By Redskins:	12/11/16	win at Philadelphia Eagles, 27-22 (20 points in 2nd half)
By Opponent:	12/4/16	loss at Arizona Cardinals, 31-23 (21 points in 2nd half)
Touchdowns Soonad by	Offence and	Defense
Touchdowns Scored by By Redskins:	12/26/15	win at Philadelphia Eagles, 38-24 (4 offense, 1 defense)
By Opponent:	12/11/16	win at Philadelphia Eagles, 27-22 (1 offense, 1 defense)
v		
Touchdowns Scored by	Offense, Defe	ense and Special Teams
By Redskins:	12/7/97	win vs. Arizona Cardinals, 38-28 (3 offense, 1 defense, 1 special teams)
By Opponent:	9/5/88	loss at New York Giants, 27-20 (1 offense, 1 defense, 1 special teams)
Safety Scored		
By Redskins:	1/10/16	Preston Smith vs. Green Bay Packers (NFC Wild Card) (Sacked QB Aaron Rodgers in end zone)
By Opponent:	1/3/16	J.J. Wilcox and DeMarcus Lawrence at Dallas Cowboys (Alfred Morris tackled in end zone)
<b>Two-Point Conversion</b>		
By Redskins:	12/26/15	Kirk Cousins pass to Jamison Crowder at Philadelphia Eagles
By Opponent:	1/10/16	Aaron Rodgers pass to Jared Abbrederis vs. Green Bay Packers

		2016 WASHINGTON REDSKINS STATISTICS (THE LAST TIME)
		TEAM TOTALS
No Penalties in Game	11/1-5/00	
By Redskins:	11/16/03	loss at Carolina Panthers, 20-17
By Opponent:	11/5/89	loss vs. Dallas Cowboys, 13-3
50 or More Points Scor	red in a Game	
By Redskins:	10/23/05	win vs. San Francisco 49ers, 52-17
By Opponent:	11/15/10	loss vs. Philadelphia Eagles, 59-28
40 or More Points Scor	red in a Game	
By Redskins:	11/20/16	win vs. Green Bay Packers, 42-24
By Opponent:	11/22/15	loss at Carolina Panthers, 44-16
		OFFENSIVE TOTALS
500 or More Total Net	Yards of Offe	
By Redskins:	11/24/16	loss at Dallas Cowboys, 31-26 (505; 56 rushing, 449 passing)
By Opponent:	1/3/16	win at Dallas Cowboys, 34-23 (512; 100 rushing, 412 passing)
400 or More Total Net	Yards of Offe	nse
By Redskins:	11/24/16	loss at Dallas Cowboys, 31-26 (505; 56 rushing, 449 passing)
By Opponent:	12/19/16	loss vs. Carolina Panthers, 26-15 (438; 148 rushing, 290 passing)
300 or More Net Yards	s Rushing by T	leam
By Redskins:	11/3/85	win at Atlanta Falcons, 44-10 (307)
By Opponent:	11/29/59	loss at New York Giants, 45-14 (351)
200 or More Net Yards	. Ruching by T	<sup>r</sup> eam
By Redskins:	10/16/16	win vs. Philadelphia Eagles, 27-20 (230)
By Opponent:	12/20/15	win vs. Buffalo Bills, 35-25 (240)
Individual 200-Yard R	-	
By Redskins:	12/30/12	Alfred Morris (33-200-3 TDs) vs. Dallas Cowboys
By Opponent:	12/30/06	Tiki Barber (23-234-3 TDs) vs. New York Giants
Individual 150-Yard R	ushing Game	
By Redskins:	12/30/12	Alfred Morris (33-200-3 TDs) vs. Dallas Cowboys
By Opponent:	10/11/15	Devonta Freeman (27-153-1 TD) at Atlanta Falcons
Individual 100-Yard R	ushing Game	
By Redskins:	11/20/16	Robert Kelley (24-137-3 TDs) vs. Green Bay Packers
By Opponent:	12/19/16	Jonathan Stewart (25-132) vs. Carolina Panthers
T		
Two 100-Yard Rushers		
	12/4/05	Clinton Portis (27-136-2 TDs) & Rock Cartwright (9-118) at St. Louis Rams Darick Holmes (22-122-3 TDs) & Thurman Thomas (23-107-1 TD) at Buffalo Bills
By Opponent:	11/3/96	Darick Hollies (22-122-5 1Ds) & Hullian Hollias (25-10/-1 1D) at Bullato Bills
Consecutive 100-Yard	6	es (Same Season)
By Redskins:	9/13/15 - 9/20/15	Alfred Morris (25-121) vs. Miami Dolphins / Matt Jones (19-123-2 TDs) vs. St. Louis Rams
		Devente Freeman (27, 152, 1, TD) et Atlante Felenne / Chris Iver: (20, 146, 1, TD) et New Verle Lete /
By Opponent:	10/11/15 - 11/8/15	Devonta Freeman (27-153-1 TD) at Atlanta Falcons / Chris Ivory (20-146-1 TD) at New York Jets / Doug Martin (19-136-0) vs. Tampa Bay Buccaneers / LaGarrette Blount (29-129-1 TD) at New England Patriots
Combined 200-Yard R	ushing by Two	) Players
By Redskins:	12/30/12	263 by Alfred Morris (33-200-3 TDs) & Robert Griffin III (6-63-1 TD) vs. Dallas Cowboys

By Redskins: 12/30/12 263 by Alfred Morris (33-200-3 TDs) & Robert Griffin III (6-63-1 TD) vs. Dallas Cowboys By Opponent: 9/9/13 238/212 by LeSean McCoy (31-184-1 TD) & Michael Vick (9-54-1 TD)/Bryce Brown (9-28) vs. Philadelphia Eagles Individual with 30 or More Carries By Redskins: 12/30/12 Alfred Morris (33-200-3 TDs) vs. Dallas Cowboys By Opponent: 9/9/13 LeSean McCoy (31-184-1 TD) vs. Philadelphia Eagles Individual with 25 or More Carries By Redskins: 9/13/15 Alfred Morris (25-121) vs. Miami Dolphins By Opponent: 12/19/16 Jonathan Stewart (25-132) vs. Carolina Panthers **Rushing Play of 60 or More Yards** By Redskins: 11/20/16 66 by Robert Kelley vs. Green Bay Packers 12/20/15 60t by Mike Gillislee vs. Buffalo Bills By Opponent:

Rushing Play of 40 or	More Varde	OFFENSIVE TOTALS
By Redskins:	11/20/16	66 by Robert Kelley vs. Green Bay Packers
By Opponent:	12/20/15	60t by Mike Gillislee vs. Buffalo Bills
Individual with Two o		
By Redskins:	11/20/16	Robert Kelley (24-137-3 TDs) vs. Green Bay Packers
By Opponent:	11/24/16	Ezekiel Elliott (20-97-2 TDs) vs. Dallas Cowboys
400 Net Yards Passing	by Team	
By Redskins:	11/24/16	loss at Dallas Cowboys, 31-26 (449)
By Opponent:	1/3/16	win at Dallas Cowboys, 34-23 (412)
300 Net Yards Passing	by Team	
By Redskins:	12/19/16	loss vs. Carolina Panthers, 26-15 (306)
By Opponent:	11/20/16	win vs. Green Bay Packers, 42-24 (340)
Individual with 50 or 1	More Pass Atte	empts
By Redskins:	11/24/16	Kirk Cousins (53-41-449-3 TDs) at Dallas Cowboys
By Opponent:	12/26/15	Sam Bradford (56-37-380-1 TD-0 INT) at Philadelphia Eagles
Individual with 40 or 1		-
By Redskins:	12/19/16	Kirk Cousins (47-32-315-1 INT) vs. Carolina Panthers
By Opponent:	12/11/16	Carson Wentz (46-32-314-1 TD-1 INT) at Philadelphia Eagles
Individual with 30 or 1	More Pass Con	npletions
By Redskins:	12/19/16	Kirk Cousins (47-32-315-1 INT) vs. Carolina Panthers
By Opponent:	12/11/16	Carson Wentz (46-32-314-1 TD-1 INT) at Philadelphia Eagles
Individual with 25 or 1	More Pass Con	npletions
By Redskins:	12/19/16	Kirk Cousins (47-32-315-1 INT) vs. Carolina Panthers
By Opponent:	12/11/16	Carson Wentz (46-32-314-1 TD-1 INT) at Philadelphia Eagles
No Sacks Allowed		
By Redskins:	11/24/16	loss at Dallas Cowboys (53 attempts by Kirk Cousins)
By Opponent:	11/8/15	loss at New England Patriots (39 attempts by Tom Brady)
Individual 400-Yard P	assing Game	
By Redskins:	11/24/16	Kirk Cousins (53-41-449-3 TDs) at Dallas Cowbovs
By Opponent:	1/3/16	Kellen Moore (48-33-435-3 TDs-2 INTs) at Dallas Cowboys
Individual 300-Yard P	assing Game	
By Redskins:	12/19/16	Kirk Cousins (47-32-315-1 INT) vs. Carolina Panthers
By Opponent:	12/19/16	Cam Newton (37-21-300-2 TDs) vs. Carolina Panthers
Consecutive 300-Yard	Passing Came	es (Same Season)
	11/20/16 -	
By Redskins:	11/20/10 -	Kirk Cousins (30-21-375-3 TDs) vs. Green Bay Packers; Kirk Cousins (53-41-449-3 TDs) at Dallas Cowboys
By Opponent:	12/4/16-	Carson Palmer (46-30-300-3 TDs) at Arizona Cardinals; Carson Wentz (46-32-314-1 TD-1 INT) at Philadelphia Eagles; Carro
By Opponent:	12/19/16	Newton (37-21-300-2 TDs) vs. Carolina Panthers
Individual with Four o	or More Touch	idown Passes
By Redskins:	12/26/15	Kirk Cousins (46-31-365-4 TDs) at Philadelphia Eagles
By Opponent:	11/22/15	Cam Newton (34-21-246-5 TDs) at Carolina Panthers
Individual with Five o	r More Touch	down Passes
By Redskins:	11/10/91	Mark Rypien (31-16-442-6 TDs) vs. Atlanta Falcons
By Opponent:	11/10/91	Cam Newton (34-21-246-5 TDs) vs. Attaina Pattons
2, opponent.	11/22/13	
Individual with 10 and	More Receptio	ns
	-	
By Redskins: By Opponent:	11/24/16 12/11/16	Jordan Reed (10-96-2 TDs) at Dallas Cowboys Zach Ertz (10-112) at Philadelphia Eagles

#### Individual 200-Yard Receiving Game

By Redskins:	10/21/01	Rod Gardner (6-208-1 TD) vs. Carolina Panthers
By Opponent:	11/16/14	Mike Evans (7-209-2 TDs) vs. Tampa Bay Buccaneers

		OFFENSIVE TOTALS
Individual 150-Yard	<b>Receiving Game</b>	
By Redskins:	12/20/15	DeSean Jackson (6-153-1 TD) vs. Buffalo Bills
By Opponent:	11/13/16	Stefon Diggs (13-164) vs. Minnesota Vikings
Individual 100-Yard	-	
By Redskins: By Opponent:	12/19/16 12/11/16	DeSean Jackson (7-111) vs. Carolina Panthers Zach Ertz (10-112) at Philadelphia Eagles
Two 100-Yard Receiv		
By Redskins: By Opponent:	11/20/16 10/30/16	Pierre Garçon (6-116-1 TD) & Jamison Crowder (3-102-1 TD) vs. Green Bay Packers A.J. Green (9-121) & Tyler Eifert (9-102-1 TD) at Cincinnati Bengals
Consecutive 100 Ven	d Dessiving Com	nog (Somo Songan)
Consecutive 100-Yard	11/11/16 -	
By Redskins:	11/19/16	DeSean Jackson (3-102-1 TD) at Philadelphia Eagles; DeSean Jackson (7-111) vs. Carolina Panthers
By Opponent:	11/13/16- 11/20/16	Stefon Diggs (13-164) vs. Minnesota Vikings; Jared Cook (6-105-1 TD) vs. Green Bay Packers
Pass Play of 80 or Mo	ore Yards	
By Redskins:	12/11/16	80t by Kirk Cousins to DeSean Jackson at Philadelphia Eagles
By Opponent:	11/22/12	85t by Tony Romo to Dez Bryant at Dallas Cowboys
Pass Play of 60 or Mo	ore Yards	
By Redskins:	12/11/16	80t by Kirk Cousins to DeSean Jackson at Philadelphia Eagles
By Opponent:	11/15/15	60t by Drew Brees to Brandin Cooks vs. New Orleans Saints
Pass Play of 40 or Mo	ore Yards	
By Redskins:	12/11/16	80t by Kirk Cousins to DeSean Jackson at Philadelphia Eagles
By Opponent:	12/4/16	42t by Carson Palmer to J.J. Nelson at Arizona Cardinals
Individual with Four	or More Touchd	-
By Redskins: By Opponent:	11/18/07	Never Terrell Owens (8-173-4 TDs) at Dallas Cowboys
by opponent.	11/10/07	
Individual with Three		•
By Redskins:	10/1/06	Santana Moss (4-138-3 TDs) vs. Jacksonville Jaguars
By Opponent:	12/14/14	Odell Beckham (12-143-3 TDs) at New York Giants
Led Team in Both Ru	shing and Recei	ving Yards in the Same Game
By Redskins:	1/1/12	Evan Royster (20-113 rushing, 5-52 receiving) at Philadelphia Eagles
By Opponent:	12/4/16	David Johnson (18-84 rushing, 9-91 receiving) at Arizona Cardinals
100-Yard Rusher & 1	00-Yard Receive	er in the Same Game
By Redskins:	11/20/16	Robert Kelley (24-137-3 TDs) & Pierre Garçon (6-116-1 TD) & Jamison Crowder (3-102-1 TD) vs. Green Bay Packers
By Opponent:	9/12/16	DeAngelo Williams (26-143-2 TDs) & Antonio Brown (8-126) vs. Pittsburgh Steelers
100-Yard Rusher, 10	0-Yard Receiver	& 300-Yard Passer in the Same Game
By Redskins:	11/20/16	Kirk Cousins (30-21-375-3 TDs) Robert Kelley (24-137-3 TDs) Pierre Garçon (6-116-1 TD) Jamison Crowder (3-102-1 TD) vs. Green Bay Packers
By Opponent:	9/12/16	DeAngelo Williams (26-143-2 TDs) Antonio Brown (8-126-2 TDs) Ben Roethlisberger (32-27-300-3 TDs-1 INT) vs. Pittsburgh Steele
Individual with at Le	ast One Rushing	Touchdown and One Receiving Touchdown in the Same Game
Individual with at Lea By Redskins:	ast One Rushing 11/15/10	Touchdown and One Receiving Touchdown in the Same Game Keiland Williams (16-89-2 TDs rushing, 4-50-1 TD receiving) vs. Philadelphia Eagles
	-	
By Redskins: By Opponent:	11/15/10 12/4/16	Keiland Williams (16-89-2 TDs rushing, 4-50-1 TD receiving) vs. Philadelphia Eagles
By Redskins: By Opponent:	11/15/10 12/4/16	Keiland Williams (16-89-2 TDs rushing, 4-50-1 TD receiving) vs. Philadelphia Eagles David Johnson (18-84-1 TD rushing, 9-91-1 TD receiving) at Arizona Cardinals
By Redskins: By Opponent: Individual with at Le:	11/15/10 12/4/16 ast One Rushing	Keiland Williams (16-89-2 TDs rushing, 4-50-1 TD receiving) vs. Philadelphia Eagles David Johnson (18-84-1 TD rushing, 9-91-1 TD receiving) at Arizona Cardinals <b>Touchdown and One Touchdown Pass in the Same Game</b>
By Redskins: By Opponent: Individual with at Lea By Redskins:	11/15/10 12/4/16 ast One Rushing 12/4/16	<ul> <li>Keiland Williams (16-89-2 TDs rushing, 4-50-1 TD receiving) vs. Philadelphia Eagles David Johnson (18-84-1 TD rushing, 9-91-1 TD receiving) at Arizona Cardinals</li> <li>Touchdown and One Touchdown Pass in the Same Game Kirk Cousins (37-21-271-1 TD passing; 2-0-1 TD rushing) at Arizona Cardinals</li> </ul>
By Redskins: By Opponent: <b>Individual with at Le</b> By Redskins: By Opponent: <b>No Turnovers</b> By Redskins:	11/15/10 12/4/16 ast One Rushing 12/4/16 10/18/15 11/24/16	<ul> <li>Keiland Williams (16-89-2 TDs rushing, 4-50-1 TD receiving) vs. Philadelphia Eagles David Johnson (18-84-1 TD rushing, 9-91-1 TD receiving) at Arizona Cardinals</li> <li><b>Touchdown and One Touchdown Pass in the Same Game</b> Kirk Cousins (37-21-271-1 TD passing; 2-0-1 TD rushing) at Arizona Cardinals Ryan Fitzpatrick (26-19-253-2 TDs passing, 4-31-1 TD rushing) at New York Jets</li> <li>loss at Dallas Cowboys, 31-26</li> </ul>
By Redskins: By Opponent: <b>Individual with at Le</b> By Redskins: By Opponent: <b>No Turnovers</b>	11/15/10 12/4/16 ast One Rushing 12/4/16 10/18/15	<ul> <li>Keiland Williams (16-89-2 TDs rushing, 4-50-1 TD receiving) vs. Philadelphia Eagles David Johnson (18-84-1 TD rushing, 9-91-1 TD receiving) at Arizona Cardinals</li> <li><b>Touchdown and One Touchdown Pass in the Same Game</b> Kirk Cousins (37-21-271-1 TD passing; 2-0-1 TD rushing) at Arizona Cardinals Ryan Fitzpatrick (26-19-253-2 TDs passing, 4-31-1 TD rushing) at New York Jets</li> </ul>
By Redskins: By Opponent: <b>Individual with at Le</b> By Redskins: By Opponent: <b>No Turnovers</b> By Redskins:	11/15/10 12/4/16 ast One Rushing 12/4/16 10/18/15 11/24/16 12/4/16	<ul> <li>Keiland Williams (16-89-2 TDs rushing, 4-50-1 TD receiving) vs. Philadelphia Eagles David Johnson (18-84-1 TD rushing, 9-91-1 TD receiving) at Arizona Cardinals</li> <li><b>Touchdown and One Touchdown Pass in the Same Game</b> Kirk Cousins (37-21-271-1 TD passing; 2-0-1 TD rushing) at Arizona Cardinals Ryan Fitzpatrick (26-19-253-2 TDs passing, 4-31-1 TD rushing) at New York Jets</li> <li>loss at Dallas Cowboys, 31-26</li> </ul>
By Redskins: By Opponent: <b>Individual with at Le</b> By Redskins: By Opponent: <b>No Turnovers</b> By Redskins: By Opponent:	11/15/10 12/4/16 ast One Rushing 12/4/16 10/18/15 11/24/16 12/4/16	<ul> <li>Keiland Williams (16-89-2 TDs rushing, 4-50-1 TD receiving) vs. Philadelphia Eagles David Johnson (18-84-1 TD rushing, 9-91-1 TD receiving) at Arizona Cardinals</li> <li><b>Touchdown and One Touchdown Pass in the Same Game</b> Kirk Cousins (37-21-271-1 TD passing; 2-0-1 TD rushing) at Arizona Cardinals Ryan Fitzpatrick (26-19-253-2 TDs passing, 4-31-1 TD rushing) at New York Jets</li> <li>loss at Dallas Cowboys, 31-26</li> </ul>

	er 200 Net Yards	s of Total Offense
By Redskins:	9/14/14	win vs. Jacksonville Jaguars, 41-10 (148; 25 rushing, 123 passing)
By Opponent:	11/22/15	loss at Carolina Panthers, 44-16 (186; 14 rushing, 172 passing)
Held Opponent Und		
By Redskins:	10/16/16	win vs. Philadelphia Eagles, 27-20 (239; 94 rushing, 145 passing)
By Opponent:	12/7/15	loss vs. Dallas Cowboys, 19-16 (267; 74 rushing, 193 passing)
Held Opponent Und		-
By Redskins:	11/13/16	win vs. Minnesota Vikings, 26-20 (47)
By Opponent:	12/19/16	loss vs. Carolina Panthers, 26-15 (29)
Held Opponent Und		-
By Redskins:	11/13/16	win vs. Minnesota Vikings, 26-20 (47)
By Opponent:	12/19/16	loss vs. Carolina Panthers, 26-15 (29)
Held Opponent Und	er 100 Yards Ru	
By Redskins:	12/11/16	win at Philadelphia Eagles (95)
By Opponent:	12/19/16	loss vs. Carolina Panthers, 26-15 (29)
Held Opponent Und		
By Redskins:	11/23/08	win at Seattle Seahawks, 20-17 (89)
By Opponent:	11/23/14	loss at San Francisco 49ers, 17-13 (77)
Held Opponent Und	er 150 Net Yards	Passing
By Redskins:	10/16/16	win vs. Philadelphia Eagles, 27-20 (145)
By Opponent:	11/23/14	loss at San Francisco 49ers, 17-13 (77)
Interception Return	for a Touchdow	n
By Redskins:	11/15/15	Dashon Goldson vs. New Orleans Saints (35 yards)
By Opponent:	12/16/16	Leodis McKelvin vs. Philadelphia Eagles (29 yards)
		_
Individual with Three By Redskins:	ee or More Intero 10/24/10	ceptions DeAngelo Hall at Chicago Bears (4)
By Opponent:	10/16/11	Kurt Coleman vs. Philadelphia Eagles (3)
	<b>.</b>	
Individual with Two		-
By Redskins:	11/3/13	DeAngelo Hall at Denver Broncos (2)
By Opponent:	10/11/15	Robert Alford at Atlanta Falcons (2)
	s hv Team	
Seven or More Sack	-	
By Redskins:	9/14/14	win vs. Jacksonville Jaguars, 41-10 (10)
By Redskins:	-	win vs. Jacksonville Jaguars, 41-10 (10) loss at New York Giants, 24-13 (7)
By Redskins: By Opponent: Six or More Sacks b	9/14/14 12/14/14 <b>y Team</b>	loss at New York Giants, 24-13 (7)
By Redskins: By Opponent: <b>Six or More Sacks b</b> By Redskins:	9/14/14 12/14/14 <b>y Team</b> 9/14/14	loss at New York Giants, 24-13 (7) win vs. Jacksonville Jaguars, 41-10 (10)
By Redskins: By Opponent: <b>Six or More Sacks b</b> By Redskins:	9/14/14 12/14/14 <b>y Team</b>	loss at New York Giants, 24-13 (7)
By Redskins: By Opponent: <b>Six or More Sacks b</b> By Redskins: By Opponent:	9/14/14 12/14/14 y Team 9/14/14 1/10/16 by Team	loss at New York Giants, 24-13 (7) win vs. Jacksonville Jaguars, 41-10 (10)
By Redskins: By Opponent: <b>Six or More Sacks b</b> By Redskins: By Opponent:	9/14/14 12/14/14 <b>y Team</b> 9/14/14 1/10/16	loss at New York Giants, 24-13 (7) win vs. Jacksonville Jaguars, 41-10 (10) loss vs. Green Bay Packers (NFC Wild Card) (6) win vs. Philadelphia Eagles, 27-20 (5)
By Redskins: By Opponent: Six or More Sacks b By Redskins: By Opponent: Five or More Sacks By Redskins:	9/14/14 12/14/14 y Team 9/14/14 1/10/16 by Team	loss at New York Giants, 24-13 (7) win vs. Jacksonville Jaguars, 41-10 (10) loss vs. Green Bay Packers (NFC Wild Card) (6)
By Redskins: By Opponent: Six or More Sacks b By Redskins: By Opponent: Five or More Sacks By Redskins: By Opponent:	9/14/14 12/14/14 y Team 9/14/14 1/10/16 by Team 10/16/16 1/10/16	loss at New York Giants, 24-13 (7) win vs. Jacksonville Jaguars, 41-10 (10) loss vs. Green Bay Packers (NFC Wild Card) (6) win vs. Philadelphia Eagles, 27-20 (5)
By Redskins: By Opponent: Six or More Sacks b By Redskins: By Opponent: Five or More Sacks By Redskins: By Opponent: Individual with Fou	9/14/14 12/14/14 y Team 9/14/14 1/10/16 by Team 10/16/16 1/10/16	loss at New York Giants, 24-13 (7) win vs. Jacksonville Jaguars, 41-10 (10) loss vs. Green Bay Packers (NFC Wild Card) (6) win vs. Philadelphia Eagles, 27-20 (5)
By Redskins: By Opponent: Six or More Sacks b By Redskins: By Opponent: Five or More Sacks By Redskins: By Opponent: Individual with Four By Redskins:	9/14/14 12/14/14 y Team 9/14/14 1/10/16 by Team 10/16/16 1/10/16 r or More Sacks	loss at New York Giants, 24-13 (7) win vs. Jacksonville Jaguars, 41-10 (10) loss vs. Green Bay Packers (NFC Wild Card) (6) win vs. Philadelphia Eagles, 27-20 (5) loss vs. Green Bay Packers (NFC Wild Card) (6)
By Redskins: By Opponent: Six or More Sacks b By Redskins: By Opponent: Five or More Sacks By Redskins: By Opponent:	9/14/14 12/14/14 y Team 9/14/14 1/10/16 by Team 10/16/16 1/10/16 r or More Sacks 9/14/14 12/1/13	loss at New York Giants, 24-13 (7) win vs. Jacksonville Jaguars, 41-10 (10) loss vs. Green Bay Packers (NFC Wild Card) (6) win vs. Philadelphia Eagles, 27-20 (5) loss vs. Green Bay Packers (NFC Wild Card) (6) Ryan Kerrigan vs. Jacksonville Jaguars (4) Justin Tuck vs. New York Giants (4)
By Redskins: By Opponent: Six or More Sacks b By Redskins: By Opponent: Five or More Sacks By Redskins: By Opponent: Individual with Four By Redskins: By Opponent: Individual with Three	9/14/14 12/14/14 y Team 9/14/14 1/10/16 by Team 10/16/16 1/10/16 r or More Sacks 9/14/14 12/1/13	loss at New York Giants, 24-13 (7) win vs. Jacksonville Jaguars, 41-10 (10) loss vs. Green Bay Packers (NFC Wild Card) (6) win vs. Philadelphia Eagles, 27-20 (5) loss vs. Green Bay Packers (NFC Wild Card) (6) Ryan Kerrigan vs. Jacksonville Jaguars (4) Justin Tuck vs. New York Giants (4)
By Redskins: By Opponent: Six or More Sacks b By Redskins: By Opponent: Five or More Sacks By Redskins: By Opponent: Individual with Four By Redskins: By Opponent: Individual with Three By Redskins:	9/14/14 12/14/14 y Team 9/14/14 1/10/16 by Team 10/16/16 1/10/16 r or More Sacks 9/14/14 12/1/13 ee or More Sacks	loss at New York Giants, 24-13 (7) win vs. Jacksonville Jaguars, 41-10 (10) loss vs. Green Bay Packers (NFC Wild Card) (6) win vs. Philadelphia Eagles, 27-20 (5) loss vs. Green Bay Packers (NFC Wild Card) (6) Ryan Kerrigan vs. Jacksonville Jaguars (4) Justin Tuck vs. New York Giants (4)
By Redskins: By Opponent: Six or More Sacks b By Redskins: By Opponent: Five or More Sacks By Redskins: By Opponent: Individual with Four By Redskins: By Opponent: Individual with Three By Redskins: By Opponent:	9/14/14 12/14/14 y Team 9/14/14 1/10/16 by Team 10/16/16 1/10/16 r or More Sacks 9/14/14 12/1/13 ee or More Sacks 12/26/15 12/1/13	loss at New York Giants, 24-13 (7) win vs. Jacksonville Jaguars, 41-10 (10) loss vs. Green Bay Packers (NFC Wild Card) (6) win vs. Philadelphia Eagles, 27-20 (5) loss vs. Green Bay Packers (NFC Wild Card) (6) Ryan Kerrigan vs. Jacksonville Jaguars (4) Justin Tuck vs. New York Giants (4) Preston Smith at Philadelphia Eagles (3)
By Redskins: By Opponent: Six or More Sacks b By Redskins: By Opponent: Five or More Sacks By Redskins: By Opponent: Individual with Four By Redskins: By Opponent: Individual with Three By Redskins: By Opponent:	9/14/14 12/14/14 y Team 9/14/14 1/10/16 by Team 10/16/16 1/10/16 r or More Sacks 9/14/14 12/1/13 ee or More Sacks 12/26/15 12/1/13	loss at New York Giants, 24-13 (7) win vs. Jacksonville Jaguars, 41-10 (10) loss vs. Green Bay Packers (NFC Wild Card) (6) win vs. Philadelphia Eagles, 27-20 (5) loss vs. Green Bay Packers (NFC Wild Card) (6) Ryan Kerrigan vs. Jacksonville Jaguars (4) Justin Tuck vs. New York Giants (4) Preston Smith at Philadelphia Eagles (3)
By Redskins: By Opponent: Six or More Sacks b By Redskins: By Opponent: Five or More Sacks By Redskins: By Opponent: Individual with Four By Redskins: By Opponent: Individual with Three By Redskins: By Opponent: Individual with Three By Opponent: Individual with Three	9/14/14 12/14/14 y Team 9/14/14 1/10/16 by Team 10/16/16 1/10/16 r or More Sacks 9/14/14 12/1/13 ee or More Sacks 12/26/15 12/1/13 o or More Sacks	loss at New York Giants, 24-13 (7) win vs. Jacksonville Jaguars, 41-10 (10) loss vs. Green Bay Packers (NFC Wild Card) (6) win vs. Philadelphia Eagles, 27-20 (5) loss vs. Green Bay Packers (NFC Wild Card) (6) Ryan Kerrigan vs. Jacksonville Jaguars (4) Justin Tuck vs. New York Giants (4) Preston Smith at Philadelphia Eagles (3) Justin Tuck vs. New York Giants (4)
By Redskins: By Opponent: Six or More Sacks b By Redskins: By Opponent: Five or More Sacks By Redskins: By Opponent: Individual with Four By Redskins: By Opponent: Individual with Thro By Redskins: By Opponent: Individual with Thro By Redskins: By Opponent: Individual with Two By Redskins: By Opponent:	9/14/14 12/14/14 y Team 9/14/14 1/10/16 by Team 10/16/16 1/10/16 r or More Sacks 9/14/14 12/1/13 ee or More Sacks 12/26/15 12/1/13 o or More Sacks 11/13/16 10/2/16	loss at New York Giants, 24-13 (7) win vs. Jacksonville Jaguars, 41-10 (10) loss vs. Green Bay Packers (NFC Wild Card) (6) win vs. Philadelphia Eagles, 27-20 (5) loss vs. Green Bay Packers (NFC Wild Card) (6) Ryan Kerrigan vs. Jacksonville Jaguars (4) Justin Tuck vs. New York Giants (4) Preston Smith at Philadelphia Eagles (3) Justin Tuck vs. New York Giants (4) Preston Smith vs. Minnesota Vikings (2)
By Redskins: By Opponent: Six or More Sacks b By Redskins: By Opponent: Five or More Sacks By Redskins: By Opponent: Individual with Four By Redskins: By Opponent: Individual with Three By Redskins: By Opponent: Individual with Three By Redskins: By Opponent: Individual with Two By Redskins:	9/14/14 12/14/14 y Team 9/14/14 1/10/16 by Team 10/16/16 1/10/16 r or More Sacks 9/14/14 12/1/13 ee or More Sacks 12/26/15 12/1/13 o or More Sacks 11/13/16 10/2/16	loss at New York Giants, 24-13 (7) win vs. Jacksonville Jaguars, 41-10 (10) loss vs. Green Bay Packers (NFC Wild Card) (6) win vs. Philadelphia Eagles, 27-20 (5) loss vs. Green Bay Packers (NFC Wild Card) (6) Ryan Kerrigan vs. Jacksonville Jaguars (4) Justin Tuck vs. New York Giants (4) Preston Smith at Philadelphia Eagles (3) Justin Tuck vs. New York Giants (4) Preston Smith vs. Minnesota Vikings (2)

# ICS (THE LAST TIME)

		2016 WASHINGTON REDSKINS STATISTICS (THE LAST SPECIAL TEAMS TOTALS
Kickoff Return for	a Touchdown	STECTORE DAMA TOTAL
By Redskins:	11/22/15	Andre Roberts at Carolina Panthers (99 yards)
By Opponent:	10/16/16	Wendell Smallwood vs. Philadelphia Eagles (86 yards)
Punt Return for a T	Fouchdown	
By Redskins:	10/9/16	Jamison Crowder at Baltimore Ravens (85 yards)
By Opponent:	9/13/15	Jarvis Landry vs. Miami Dolphins (69 yards)
Blocked Punt		
By Redskins:	10/18/15	Jeron Johnson at New York Jets
By Opponent:	9/24/15	Rashad Jennings at New York Giants
Missed Extra Point	-	
By Redskins:	12/19/16	Dustin Hopkins vs. Carolina Panthers (wide left)
By Opponent:	11/13/16	Blair Walsh vs. Minnesota Vikings (wide right)
Blocked Field Goal	-	
By Redskins:	11/4/12	DeAngelo Hall vs. Carolina Panthers
By Opponent:	11/29/15	Jay Bromley vs. New York Giants
Blocked Field Goal	returned for a Tl	D
By Redskins:	9/24/72	Mike Bass vs. St. Louis Cardinals (32 yards)
By Opponent:	1/8/00	Ron Rice vs. Detroit Lions (94 yards)
Individual with Fiv		
By Redskins:	9/25/16	Dustin Hopkins at New York Giants (5)
By Opponent:	9/26/11	Dan Bailey at Dallas Cowboys (6)
Individual with Fou		
By Redskins:	11/13/16	Dustin Hopkins vs. Minnesota Vikings (4)
By Opponent:	12/7/15	Dan Bailey vs. Dallas Cowboys (4)
Individual with Th	ree or More Field	Goals
By Redskins:	12/19/16	Dustin Hopkins vs. Carolina Panthers (3)
By Opponent:	12/11/16	Caleb Sturgis at Philadelphia Eagles (3)
Individual with 70-	yard or More Pu	at
By Redskins:	9/25/14	Tress Way vs. New York Giants (77 yards)
By Opponent:	11/17/13	Donnie Jones at Philadelphia Eagles (70 yards)
Individual with 60-	yard or More Pu	at
By Redskins:	10/9/16	Tress Way at Baltimore Ravens (61 yards)
By Opponent:	10/30/16	Kevin Huber at Cincinnati Bengals (61 yards)
Individual with 50-	yard or More Fie	ld Goal
By Redskins:	12/4/16	Dustin Hopkins at Arizona Cardinals (53 yards)
By Opponent:	10/2/16	Cody Parkey vs. Cleveland Browns (51 yards)
Back to Back Kicko	off Returns for To	buchdowns
By Redskins:	9/23/73	Herb Mul-Key at St. Louis Cardinals (97 yards)
By Opponent:	9/23/73	Don Shy at St. Louis Cardinals (97 yards)
Blocked Punt, Retu	rned for Touchdo	own
By Redskins:	10/18/15	Rashad Ross at New York Jets (recovery in end zone)
By Opponent:	9/7/14	Alfred Blue at Houston (5 yards)
Successful Onside H	Kicks	
By Redskins:	10/25/15	vs. Tampa Bay Buccaneers (kicked by Dustin Hopkins, recovered by Trenton Robinson)
By Opponent:	11/8/15	at New England Patriots (kicked by Stephen Gostkowski, recovered by Jonathan Freeny)
No Punts		

NO I UIIIS		
By Redskins:	11/5/00	loss at Arizona Cardinals, 16-15
By Opponent:	9/30/62	win vs. St. Louis Cardinals, 24-14



# **REDSKINS BIOS**



JAY GRUDEN

#### HEAD COACH 13TH NFL SEASON // 3RD WITH REDSKINS

Jay Gruden enters his third season with the Washington Redskins in 2016 after being named the 29th head coach in franchise history on January 9, 2014.

Previously a decorated quarterback in the college and Arena Football League ranks and a successful NFL assistant, Gruden showcased his offensive acumen honed from his diverse football background in his first two years with the Redskins.

In 2015, Gruden led the Redskins to an NFC East Championship, posting a 9-7 record to complete the second "worstto-first" turnaround in team history. Gruden became the sixth coach in team history to lead the Redskins to a playoff berth within the first two years at the helm, joining Ray Flaherty, Dutch Bergman, Dudley DeGroot, George Allen and Joe Gibbs.

Under Gruden's guidance, the 2015 Redskins featured one of the most prolific passing attacks in franchise history. Quarterback Kirk Cousins, named the starter in the middle of the preseason, set single-season team records for attempts (543), completions (379), passing yards (4,166) and 300yard passing games (seven) while throwing 29 touchdown passes, including at least one in all 16 games. Cousins' success coincided with the emergence of third-year tight end Jordan Reed, who finished the season with 87 receptions for 952 yards (both team records for a tight end) with 11 receiving touchdowns.

Gruden assumed control of the Redskins in 2014 and guided the team through a campaign in which three different quarterbacks (Robert Griffin III, Kirk Cousins and Colt Mc-Coy) recorded victories as starters. He installed an offensive system that produced two Pro Bowlers in his first season as tackle Trent Williams and running back Alfred Morris earned repeat berths.

Excluding interim coaches, Gruden, 46 at the time of his hiring, became the team's youngest head coaching hire since hiring eventual Pro Football Hall of Famer Joe Gibbs at 40 years of age in 1981. He became the first Redskins head coach hired directly from an offensive coordinator role on another team since Norv Turner in 1994.

Before joining the Redskins, Gruden spent his previous three seasons as offensive coordinator for the Cincinnati Bengals. In his tenure in Cincinnati, the Bengals averaged 10 wins a season, making three consecutive playoff appearances and earning an AFC North championship in 2013. Members of the Bengals' offense accounted for seven Pro Bowl selections in his three seasons in Cincinnati.

Gruden was tasked with the development of quarterback Andy Dalton, a 2011 second-round pick. In three seasons together, Gruden helped Dalton to a 30-18 regular season record as a starter (.625), as Dalton's 30 wins in that time frame ranked tied for fifth-most among NFL quarterbacks. Dalton's 80 passing touchdowns rank third-most in NFL history for a quarterback in his first three seasons, trailing only Dan Marino (98) and Peyton Manning (85).

Prior to joining the Bengals, Gruden served two years with the Florida Tuskers of the United Football League from 2009-10. In 2009, Gruden served as offensive coordinator as the Tuskers compiled a 6-0 regular season record and earned a UFL championship game berth. In 2010, he assumed the roles of head coach and general manager and led the Tuskers to their second consecutive championship game appearance. Gruden coached for seven seasons (2002-08) with the Tampa Bay Buccaneers, earning a Super Bowl championship ring as an offensive assistant in 2002. There he worked under his brother, Jon (then the Bucs' head coach), and current Redskins President Bruce Allen (the Bucs' general manager from 2004-08). Gruden helped guide the Buccaneers to the team's first league championship, a 48-21 victory in Super Bowl XXXVII.

Gruden also ranks among the most outstanding players and coaches in the history of the Arena Football League, having won six combined league championships – four as a quarterback and two as a head coach. Gruden played quarterback (2002-03) and served as head coach (2004-08) of the AFL's Orlando Predators while simultaneously working as an offensive assistant with the Buccaneers. In all, Gruden served as head coach of the Predators for nine seasons (1998-2001 and 2004-08), leading the Predators to four championship game appearances and two league titles as a coach. During a two-year hiatus from coaching the Predators in 2002-03, he returned to the playing field as Orlando's quarterback, leading the Predators to playoff appearances in both seasons.

In his eight seasons as a player in the AFL, Gruden completed 1,673-of-2,775 passes (60.3 percent) for 21,578 yards with 398 touchdowns and 99 interceptions. In addition to his time with Orlando, he spent six seasons (1991-96) at quarterback for the Tampa Bay Storm, winning four AFL titles and being named MVP of ArenaBowl VII in 1993. He was also named the 1992 AFL Most Valuable Player and was honored with induction into the AFL Hall of Fame in 1999.

Gruden played quarterback for four seasons for former Redskins draft pick Howard Schnellenberger at the University of Louisville (1985-88) and was a two-time team MVP.

Gruden was born March 4, 1967, in Tiffin, Ohio. He and his wife, Sherry, have three sons - J.J., Joey and Jack - and a grandson, Trey.

#### **GRUDEN FOOTBALL HISTORY**

1985-88QuarterbackUniversity of Louisvil1989Student AssistantUniversity of Louisvil1990QuarterbackBarcelona Dragons (V1990QuarterbackSacramento Surge (V1990-91Graduate AssistantUniversity of Louisvil1991-96QuarterbackTampa Bay Storm (A1997Offensive CoordinatorNashville Kats (AFL)1998-2001Head CoachOrlando Predators (A2002-08*Offensive AssistantTampa Bay Buccane	le VLAF) VLAF) Ile FL)
2002-03*     Quarterback     Orlando Predators       2004-08*     Head Coach     Orlando Predators       2009     Offensive Coordinator     Florida Tuskers (UFL       2010     Head Coach     Florida Tuskers       2011-13     Offensive Coordinator     Cincinnati Bengals       2014-Pres.     Head Coach     Washington Redskin	ers )
2014-Pres. Head Coach Washington Redskin	S

\*Held jobs concurrently



#### THE GRUDEN FILE

#### **GRUDEN BY THE NUMBERS**

21,578

Career passing yards in the AFL

4,778 Career postseason passing yards in the AFL, third-most all-time

4.166

Passing yards by Kirk Cousins under Gruden in 2015, a Redskins franchise record

1999

Year of induction into the AFL Hall of Fame

398

Career AFL passing touchdowns

15 Redskins all-time division titles, including one secured by Gruden's 2015 squad

13

Combined years as a quarterback in the NCAA, WLAF and AFL

ArenaBowl championships (four as a player, two as a coach)

6

Number of coaches, including Gruden, to lead the Redskins to the playoffs within two years of taking the job (Ray Flaherty, Dutch Bergman, Dudley DeGroot, George Allen and Joe Gibbs)

5

NFL teams, including Gruden's Bengals, to make three playoff appearances from 2011-13

4

Ranking by the AFL on its 2012 list of the league's 25 Greatest Players

3

Number of different starting quarterbacks to earn victories during Gruden's debut season in Washington in 2014

#### **REDSKINS COACHING HISTORY**

The Washington Redskins have had 28 different head coaches preside over 29 head coaching tenures in team history.

1.	Lud Wray	
2.	Lone Star Dietz	
З.	Eddie Casey	
4.	Ray Flaherty	
5.	Arthur "Dutch" Bergman	
6.	Dudley DeGroot	
7.	A.G. "Turk" Edwards	1946-48
8.	John Whelchel	
9.	Herman Ball	
10.	Dick Todd	1951 (Interim)
11.	Earl "Curly" Lambeau	
12.	Joe Kuharich	
13.	Mike Nixon	
14.	Bill McPeak	
15.	Otto Graham	
16.	Vince Lombardi	
17		
17.	Bill Austin	
17. 18.	Bill Austin George Allen	
18.	George Allen	<b>1971-77</b> 
<b>18.</b> 19.	George Allen Jack Pardee	<b>1971-77</b> 
<b>18.</b> 19. <b>20.</b>	George Allen Jack Pardee Joe Gibbs**	<b>. 1971-77</b> 
<b>18.</b> 19. <b>20.</b> 21.	George Allen Jack Pardee Joe Gibbs** Richie Petitbon Norv Turner	
<b>18.</b> 19. <b>20.</b> 21. 22.	George Allen Jack Pardee Joe Gibbs** Richie Petitbon Norv Turner Terry Robiskie	
18. 19. 20. 21. 22. 23.	George Allen Jack Pardee Joe Gibbs** Richie Petitbon Norv Turner Terry Robiskie Marty Schottenheimer	
18. 19. 20. 21. 22. 23. 24.	George Allen Jack Pardee Joe Gibbs** Richie Petitbon Norv Turner Terry Robiskie	
19. 19. 20. 21. 22. 23. 24. 25.	George Allen Jack Pardee Joe Gibbs** Richie Petitbon Norv Turner Terry Robiskie Marty Schottenheimer Steve Spurrier Joe Gibbs**.	
19. 19. 20. 21. 22. 23. 24. 25. <b>26.</b>	George Allen Jack Pardee Joe Gibbs** Richie Petitbon Norv Turner Terry Robiskie Marty Schottenheimer Steve Spurrier Joe Gibbs** Jim Zorn	
<ol> <li>18.</li> <li>19.</li> <li>20.</li> <li>21.</li> <li>22.</li> <li>23.</li> <li>24.</li> <li>25.</li> <li>26.</li> <li>27.</li> </ol>	George Allen Jack Pardee Joe Gibbs** Richie Petitbon Norv Turner Terry Robiskie Marty Schottenheimer Steve Spurrier Joe Gibbs**.	

Pro Football Hall of Famers bolded and italicized.

\*\* Considered both the 20th and 26th head coach in franchise history

#### ARENA FOOTBALL LEAGUE HALL OF FAMER - CAREER STATS

					PASSING	;				RUSHING	1
Year	Team	Comp	Att	Pct	Yds	Rating	то	Int	Att	Yds	то
1991	Tampa Bay Storm	127	199	63.8	1504	96.4	26	11	17	55	2
1992	Tampa Bay Storm	188	305	61.6	2568	107.6	50	15	13	37	0
1993	Tampa Bay Storm	187	312	59.9	2526	99.9	41	14	15	15	1
1994	Tampa Bay Storm	206	368	56.0	2622	98.1	49	12	9	32	2
1995	Tampa Bay Storm	198	352	56.3	2787	100.2	45	11	20	7	0
1996	Tampa Bay Storm	274	443	61.9	3616	114.0	70	14	8	-14	0
2002	Orlando Predators	310	501	61.9	3621	101.1	68	20	7	-4	0
2003	Orlando Predators	183	295	62.0	2334	123.5	49	2	З	2	0
TOTAL		1673	2775	60.3	21578	105.7	398	99	92	130	5

**HONDRS:** Most Valuable Player (1992), First-Team All-Arena (1992), All-Star Game (1993), First-Team All-Arena (1995), 10th Anniversary Team (1996), AFL Hall of Fame Inductee (1999), All-ArenaBowl Team (1999), Second-Team 15th Anniversary Team (2001), 20 Greatest Players - No. 4 (2006), 25 Greatest Players - No. 4 (2012)

**ARENABOWL APPEARANCES:** ArenaBowl V Champion (Quarterback, Tampa Bay Storm, 1991), ArenaBowl VII Champion\* (Quarterback, Tampa Bay Storm, 1993), ArenaBowl XI Champion (Quarterback, Tampa Bay Storm, 1995), ArenaBowl X Champion (Quarterback, Tampa Bay Storm, 1996), ArenaBowl XII Champion (Head Coach, Orlando Predators, 1998), ArenaBowl XIII Runner-up (Head Coach, Orlando Predators, 1999), ArenaBowl XIV Champion (Head Coach, Orlando Predators, 2000), ArenaBowl XX Runner-up (Head Coach, Orlando Predators, 2006)

\* Named ArenaBowl VII Most Valuable Player

**AFL COACHING RECORD:** 93-61 (.604)

# STAFF BIOS



1989-90	Linebacker	Michigan
1991-93	Linebacker	Southern California
1995	Graduate Asst./DL Coach	Southern California
1996-98	Linebackers/DE Coach	Northern Arizona
1999	Linebackers Coach	Nevada-Las Vegas
2000	Defensive Quality Control	San Francisco 49ers
2001-06	Linebackers Coach	Tampa Bay Buccaneers
2007-08	Defensive Coordinator	Detroit Lions
2009	Linebackers Coach	Tampa Bay Buccaneers
2010-11	Linebackers Coach	Southern California
2012-14	Linebackers Coach	San Diego Chargers
2015-Pres.	Defensive Coordinator	Washington Redskins

Joe Barry enters his second season as the Redskins' defensive coordinator in 2016 after being named to the position on January 20, 2015.

Now in his 15th NFL season, including four as a defensive coordinator, Barry has been a member of a defensive staff that has finished in the Top 10 in total defense five times, including No. 1 overall units in 2002 and 2005. Under Barry, Tampa Bay Buccaneers Hall of Fame linebacker Derrick Brooks was named the 2002 NFL Defensive Player of the Year.

Barry's relentless enthusiasm and energy was present in his first season in Washington in 2015, as he and his staff seamlessly integrated draft picks, veteran additions, undrafted rookies and "off-the-street" free agents en route to a 9-7 record and an NFC East championship. Barry's "starters and starters-in-waiting" philosophy was evident during the season as 32 different players logged a defensive snap, 24 of whom started at least one game.

Barry's 2015 Redskins forced 27 takeaways, including 26 in the final 14 weeks of the season to tie for third-most in the NFL in that time frame. He and his staff adapted and thrived despite a rash of injuries throughout the unit, including moving DeAngelo Hall from cornerback to safety, splitting sixthround pick Kyshoen Jarrett's time between safety and nickelback, getting major contributions from midseason signing Will Blackmon and converting college free agent wide receiver Quinton Dunbar to cornerback during training camp.

Prior to joining the Redskins in 2015, Barry served as linebackers coach for the San Diego Chargers from 2012-14. Prior to his tenure in San Diego, he was the linebackers coach for Southern California from 2010-11. Barry helped mold linebacker Malcolm Smith into a 2011 draft selection who eventually went on to become the MVP of Super Bowl XLVIII.

Barry returned to Tampa Bay for his second stint with the team in 2009, again serving as the team's linebackers coach. During his first tenure with Tampa Bay from 2001-06, the defense allowed the fewest passing yards per game (177.2), the second-fewest yards per game (285.7) and the second-fewest points per game (17.4). In addition, Buccaneers linebackers were named to the Pro Bowl seven times in his first six seasons.

In 2002, Barry helped lead the Buccaneers to their first championship in franchise history with a 48-21 win against the Raiders in Super Bowl XXXVII. The title game featured the Buccaneers' top-ranked defense [252.8 yards per game] against the Raiders' top-ranked offense [389.8], but the Bucs' defense limited Oakland to 269 yards. Tampa Bay forced five interceptions, three of which were returned for touchdowns, including a game-sealing 44-yard interception return for touchdown by Brooks in the fourth quarter.

Barry served as the defensive coordinator for the Detroit Lions from 2007-08, where he led units that ranked tied for third in the NFL in takeaways (37) in 2007 and 10th in sacks per pass play in 2008. His NFL coaching career began in San Francisco in 2000, when he served as a defensive quality control coach.

Barry began his prep career at Ames (Iowa) H.S. before finishing at Fairview H.S. in Boulder, Colo. Barry played linebacker at Michigan from 1989-90 before transferring to USC in 1991, earning varsity letters in the 1992 and '93 seasons. He began his coaching career for the Trojans in 1995. In 1996, he joined the Northern Arizona staff, coaching linebackers and defensive ends for three seasons. Barry was then hired to coach linebackers at Nevada-Las Vegas in 1999.

Barry and his wife, Chris, have two daughters, Camryn and Lauren, and twin sons, Nick and Sam.



1993-96	Linebacker	U.S. Military Academy
1993-96 2005-06	Defensive Coordinator	USMA Prep School
2007-08	Quality Control – Def/ST	New York Jets
2009-12	Asst. Special Teams Coach	New York Jets
2013	Special Teams Coordinator	New York Jets
2014-Pres.	Special Teams Coordinator	Washington Redskins

Ben Kotwica enters his third season as the Redskins' special teams coordinator in 2016 after originally being named to the position on January 15, 2014.

Kotwica, now entering his 10th NFL season, spent the first seven years of his NFL career in various coaching capacities with the New York Jets. Before assuming the role of coordinator for the Jets in 2013, Kotwica assisted with the Jets' special teams in multiple roles across the 2007-12 seasons.

In 2015, Kotwica deftly commanded a unit that used 60 different players in a special teams capacity during the Redskins' 9-7 division-winning campaign. The Redskins allowed only 20.1 yards per kickoff return, the fourth-best average in the NFL. It marked the Redskins' first Top 5 finish in the category since 2011 when the team was in the midst of a stretch of six straight Top 5 seasons from 2006-11. Kotwica's game planning also helped the Redskins recover their first onside kick since 2007, as the Redskins successfully executed a surprise onside kick in the team's record-setting 24-point comeback win against Tampa Bay.

Kotwica's 2015 unit was directly responsible for three touchdowns, including tying a team record with two kickoff return touchdowns and adding a blocked punt recovery for a touchdown. Kotwica and the Redskins also signed kicker Dustin Hopkins in Week 2, and the first-year kicker converted 25-of-28 field goal attempts and posted the third-best field goal percentage in team history (89.3), trailing only Mark Moseley (95.2 in 1982) and Kai Forbath (94.4 in 2012).

In his first season in Washington in 2014, Kotwica's tutelage and eye for talent helped first-year punter Tress Way (47.5 yards per punt) become the first member of the Redskins to lead the NFL in punting for a season since Sam Baker in 1958. Way's average ranked fourth in team history, a feat he accomplished in a season in which he was given 10 days to earn the punting job after being claimed off waivers late in the preseason. Kotwica also helped kicker Kai Forbath successfully convert 24-of-27 field goals (88.9 percent) in

# STAFF BIOS

#### 2014.

Prior to Kotwica's arrival in Washington, the Jets accounted for 10 combined kick and punt return touchdowns during his time as an assistant in New York, tied for most in the AFC and tied for second-most in the NFL. The Jets averaged a league-best 24.6 yards per kick return in those six seasons and had a kick returner finish in the Top 5 in the NFL in kick return average four times (Joe McKnight, 2011 and 2012; Brad Smith, 2010; and Leon Washington, 2007). Kotwica helped Leon Washington earn his first career Pro Bowl berth as a kick returner following the 2008 season.

In addition to his football career, Kotwica's background includes his time as a decorated officer who spent eight years in the United States Army after graduating from the United States Military Academy at West Point. His military career included operations in Bosnia-Herzegovina, Korea and Iraq.

Kotwica was commissioned as a 2nd Lieutenant in the Aviation Branch of the Army and was selected to fly the AH-64 Apache Longbow, the world's best attack helicopter. He was an Attack Helicopter Platoon Leader in support of the 82nd Airborne Division from 1998-2001, where he was responsible for the health and welfare of 20 soldiers.

In 2000, Kotwica deployed to Bosnia-Herzegovina for eight months before returning to the states to attend the Aviation Captain Career course. He completed the course in the top 10 percent of his class. Two years later, he returned overseas to Camp Page, Korea where he served as a Military Intelligence Officer for six months. In early 2003, he was selected to serve as the Battalion Executive Officer for a unit comprised of more than 300 soldiers, 24 attack helicopters and more than \$400 million worth of equipment.

In January 2004, he briefly returned to Fort Hood, Texas, to serve as the Training Officer for the 1st Calvary Division. Two months later, he deployed in support of Operation Iraqi Freedom II, serving as a Combat Attack Helicopter Commander and flying more than 1,000 combat hours in support of five maneuver brigades within the 1st Calvary Division. His missions included convoy security operations; VIP escorts for former President George W. Bush, former Secretary of Defense Donald Rumsfeld and former Secretary of State Condoleezza Rice; and search and destroy missions to suppress insurgent activities.

During his service, Kotwica was awarded with the Army Achievement Medal, the Army Commendation Medal, the Meritorious Service Medal and the Bronze Star.

Kotwica played at Army from 1993-96 and was a threeyear starter at linebacker. He was the captain of the only 10-win team in Army history, leading the Black Knights to a 10-2 record and the program's most recent Commander-in-Chief's Trophy in 1996.

Kotwica and his wife, Christina, have four children: daughters, Analyssa and Arianna, and sons, Christian and Brayden.



Sean McVay enters his third season as the Redskins' of-

Washington Redskins

2014-Pres. Offensive Coordinator

fensive coordinator in 2016 after initially being promoted to the position on January 15, 2014. Prior to his promotion during the 2014 offseason, McVay spent three seasons as the team's tight ends coach (2011-13) and one as an offensive assistant (2010).

McVay's group posted a breakout campaign in his second year as Offensive Coordinator in 2015, including record-setting performances by quarterback Kirk Cousins and tight end Jordan Reed. McVay's scheme and tutelage helped Cousins break Redskins records for attempts (543), completions (379), passing yards (4,166) and 300-yard passing games (seven) in a single season. Reed has been a direct beneficiary of McVay's work, spending 2013 as a member of his unit during McVay's time as tight ends coach and being a focal point of the offense in 2015, as Reed recorded 87 receptions for 952 yards (both team records for a tight end) with 11 receiving touchdowns (one shy of the team record) in 2015.

Collectively, McVay's 2015 offense recorded Top 10 rankings in third down percentage (43.5, fifth in the NFL), red zone scoring percentage (61.2, eighth), yards per play (5.6, 10th) and points per game (24.3, 10th). The Redskins also led the NFL with a team-record 69.5 completion percentage in 2015, leading the league in the category for the 11th time in team history and the first time since 1970.

In his first season as Offensive Coordinator in 2014, Mc-Vay helped the offense to a Top 10 league ranking in yards per play (5.7) despite starting three different quarterbacks. His work with the three passers was instrumental in setting a team record for completion percentage (66.5 percent, later broken in 2015) and helping facilitate the explosive debut season of wide receiver DeSean Jackson. Jackson averaged a league-best 20.9 yards per reception and became only the fourth player in team history to lead the NFL in that category.

In 2013, McVay played a crucial role in Reed's development, as the then-rookie compiled 45 receptions for 499 yards – both Redskins' single-season rookie tight end records – despite Reed playing in only nine games. Under Mc-Vay's tutelage, Reed joined Chris Cooley (2004) as the only Redskins tight ends named to the PFWA All-Rookie Team. In addition, McVay helped tight end Logan Paulsen from an undrafted free agent into a 30-game starter from 2010-13, with Paulsen increasing his reception totals each season.

During Washington's NFC East championship season in 2012, McVay's unit produced despite losing starting tight end Fred Davis to a torn Achilles tendon in Week 7. Davis had led the team in both receptions (24) and receiving yards (325) through seven games before being placed on the Reserve/Injured list. McVay guided a unit that provided reliable receiving options on top of contributing significantly as blockers to the Redskins' league-leading 2,709 rushing yards.

In 2011, McVay played an integral role in Davis' emergence, as the then fourth-year tight end surpassed his previous career highs despite playing in only 12 games. Davis caught 59 passes for 796 yards, the second-highest total on the team in both categories. Before missing the final four games of the season, Davis was on pace to set a franchise record in receiving yards by a tight end and was on pace to post the first 1,000-yard receiving season by a tight end in Redskins history.

McVay served as an offensive assistant to the Redskins in 2010 in addition to working with the tight ends during the final four weeks of the season following coach Jon Embree's departure. The Redskins offense ranked eighth in the NFL in passing yards per game (244.6) and tight end Chris Cooley ranked second among NFL tight ends in receptions (77) and third in receiving yards (849). The offensive unit also set a franchise record for completions in a season (349), and registered a touchdown pass in 15 consecutive games for the first time in team history. The Redskins' offense led the NFL

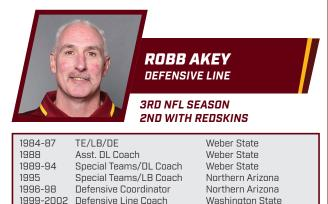
# STAFF BIOS

with nine completions of at least 50 yards, including one in four consecutive games for the first time since 1987.

McVay joined the Redskins prior to the 2010 season after an undefeated regular season with the Florida Tuskers of the United Football League (UFL). The Tuskers finished a perfect 6-0 before losing in the UFL's inaugural championship game. McVay served as the Tuskers' tight ends coach in addition to working closely with the team's running backs. McVay originally entered the National Football League as an offensive assistant with the Tampa Bay Buccaneers in 2008.

During his time in Tampa Bay, McVay worked closely with wide receiver Antonio Bryant, who recorded career highs in receptions (83), receiving yards (1,248), and touchdowns (seven), en route to winning The Sporting News Comeback Player of the Year Award.

McVay graduated from Miami University (Ohio) where he played wide receiver from 2004-07, earning Miami's Scholar-Athlete Award in 2007. His grandfather, John, served in various roles - including vice president/director of football operations from 1983-94 – for the San Francisco 49ers from 1979-95, overseeing five Super Bowl championship squads and earning induction into the 49ers Hall of Fame in 2013.



**Defensive Coordinator** Washington State Idaho Asst. DL Coach Minnesota Vikings 2015-Pres. Defensive Line Coach Washington Redskins

Robb Akey enters his second season as the Redskins' defensive line coach in 2016 after initially being named to the position on February 2, 2015.

2003-06

Head Coach

2007-12

2014

Akey oversaw a veteran unit in 2015 that returned 10thyear veteran Jason Hatcher and added strong, vocal presences in previous Super Bowl participants Terrance Knighton and Ricky Jean Francois. Akey's tutelage helped Chris Baker record career highs in games played (16), sacks (6.0), forced fumbles (three) and fumble recoveries (two). The unit was particularly stout when needed most, as the defense finished second in the NFL in opponents' percentage of conversions on third- and/or fourth-and-1 (50.0) in 2015.

Akey joined the Redskins in the 2015 offseason with 26 years of coaching experience, including serving as the assistant defensive line coach for the Minnesota Vikings in 2014. Akey assisted with a Vikings defensive line in 2014 that featured three new starters (defensive end Everson Griffen and defensive tackles Sharrif Floyd and Linval Joseph), helping Griffen post 12.0 sacks and rank second in the NFC and fourth in the NFL among defensive ends in that category. Under Akey's tutelage, Griffen was named NFC Defensive Player of the Month for October after posting an NFC-best six sacks in a four-game span.

Prior to entering the NFL with the Vikings, Akey was the Head Coach at the University of Idaho from 2007-12, leading the Vandals to their second bowl game in school history in 2009. That season, Akey led the second biggest turnaround in college football, improving the Vandals to 8-5 from 2-10

a year earlier. Akey's six-year stay at Idaho is tied for the third-longest tenure in Idaho history. In July 2009, Akey traveled overseas to show support for military installations in the Middle East with four other NCAA head football coaches.

Before his time at Idaho, Akey spent the previous eight seasons at Washington State, where he mentored the defensive line from 1999-2002 and served as Defensive Coordinator from 2003-06. While coaching the Cougars, Akey led defensive tackle Rien Long to 1st-Team All-America honors as well as the Outland Trophy, given annually to the nation's top interior lineman, in 2002. That season, Akey helped the Washington State defense set a school record for sacks with 55.

As the Cougars' defensive coordinator, Akey led one of the best defenses in school history. In 2003, Washington State led the nation in takeaways with 48 in addition to finishing fifth in pass efficiency defense and sixth in rush defense. While at Washington State, Akey helped the Cougars finish with three consecutive 10-win seasons and top-10 finishes from 2001-03, including winning the 2002 PAC-10 Championship and earning a trip to the 2003 Rose Bowl.

Akey spent four seasons (1995-98) at Northern Arizona, starting as Special Teams Coordinator and Linebacker Coach before being promoted to Defensive Coordinator in 1996.

Akey received his first coaching job in 1988 at his alma mater, Weber State. He started as an assistant defensive line coach for one season before being promoted to defensive line coach. Akey coached at Weber State from 1988-94, spending time as the defensive line coach, special teams coordinator and recruiting coordinator. From 1984-87, Akey appeared at tight end, outside linebacker and defensive end during his four-year playing career at Weber State. Akey finished his career as the Wildcat leader in sacks and was named first-team All-Big Sky as a senior in 1987 in addition to receiving honorable mention All-American honors.

A native of Colorado Springs, Colo., Akey is a 1984 graduate of Wasson H.S. Akey and wife, Molly, have two sons, Jack and Daniel.



2000	Tight End/Long Snapper	New York Jets
2001-03	Tight End/Long Snapper	Detroit Lions
2004	Tight End/Long Snapper	Buffalo Bills
2007	Tight Ends Coach	Tennessee-Chattanooga
2008-11	Asst. Special Teams Coach	Detroit Lions
2012-13	Asst. Linebackers Coach	Detroit Lions
2014-Pres.	Asst. Special Teams Coach	Washington Redskins

Bradford Banta was named the Redskins' assistant special teams coach on February 4, 2014. He is entering his third season with the team in 2016.

Along with Special Teams Coordinator Ben Kotwica and Special Projects/Assistant Special Teams Coach Bret Munsey, Banta contributed to the Redskins' special teams success in 2015 despite the unit having to use 60 different players (tied for seventh-most in the NFL) during its NFC East championship season. The unit posted a Top 5 ranking in kickoff coverage (20.1 yards allowed per return) and contrib-

uted three special teams touchdowns, including a team-record-tying two kickoff returns for touchdowns and a blocked punt recovery for a touchdown.

Prior to joining the Redskins, Banta spent six seasons with the Detroit Lions in various coaching capacities. From 2012-13, Banta served as the Lions' assistant linebackers coach. Under his guidance in 2012, the Lions linebacker corps of Stephen Tulloch, Justin Durant and DeAndre Levy led the Lions in total tackles, finishing with 112, 103 and 81, respectively. In 2013, he contributed to a breakout season for Levy, who led all NFL linebackers with six interceptions.

Banta served as the Lions' assistant special teams coach for four seasons from 2008-11. He helped John Wendling tie for first in the NFL in special teams tackles (51) across the 2010-12 seasons. Under Banta in 2011, kicker Jason Hanson finished with 126 points, the fourth-best single-season total in Lions history, and Hanson's five 50-yard field goals made him the first player in NFL history to kick 50 50-yard field goals in his career.

In 2010, the Lions' kick return unit was the third-most improved unit in the NFL in kickoff return average with 3.5 more yards per return than in 2009. Detroit also had the NFL's 10th-most significant improvement in punt return average in 2010 (8.8 avg. in 2009, 12.1 avg. in 2010). Detroit had the fourth-most improved kickoff coverage unit, allowing an average of 2.7 less yards per each kick return in 2010.

Before joining the Lions as a coach in 2008, Banta spent the 2007 season as a tight ends coach for the University of Tennessee-Chattanooga.

After being drafted by the Indianapolis Colts in the fourth round of the 1994 NFL Draft, Banta spent six seasons with the Colts and established himself as one of the league's best long snappers. He joined the New York Jets for the 2000 season before playing three seasons with the Detroit Lions from 2001-03. He finished his 11-year playing career with Buffalo in 2004.

Banta was a two-year starter at tight end at the University of Southern California (1989-93) as well as a four-time letter winner. He earned Honorable Mention All-Pac 10 Conference honors as a junior and senior and received his bachelor's degree in communications with a minor in sociology in 1993.

A native of Baton Rouge, La., Banta was a Parade All-American as a senior at University High School and helped them to the state championship (1988) while playing tight end and linebacker. He and his wife, Amy, have three children.



Malcolm Blacken enters his fourth season as the Director of Player Development in 2016 after being named to the position by the Redskins on March 13, 2013.

Blacken's hiring served to start his third stint with Washington after having previously served as a strength and conditioning coach for the Redskins on two occasions (1996-2000 and 2010). In his last season in Washington in 2010, Blacken was responsible for assisting with all aspects of the Redskins' strength and conditioning program.

From 2011-12, Blacken served as Director of Speed, Strength & Conditioning for the University of Colorado. He worked directly with the football program on a day-to-day basis while overseeing the speed, strength and conditioning needs of all 16 of Colorado's varsity programs. In between his first two stops in Washington, Blacken spent nine years as the Detroit Lions' strength and conditioning coach from 2001-09. Blacken was an assistant strength coach for the University of Virginia's football program in 1995 and worked with all other sports in the Cavaliers' athletic department as well. For three years (1992-94), Blacken served as the head strength and conditioning coach for George Mason University, where he oversaw the program for all of the university's varsity sports.

Blacken began his coaching career at the University of South Carolina in 1990-91 as the football program's assistant strength and conditioning coach.

Blacken graduated from Virginia Tech in 1989 with bachelor's degrees in art and physical education. He was a Hokies running back from 1984-88 and was a four-time letter winner. While at Virginia Tech, Blacken was a two-time winner of the Super Iron Hokie Award (1987-88), which is given yearly to the football program's strongest player at each position.

Off the field, Blacken is an accomplished artist whose paintings have been displayed across the country. Recently he participated in the 2015 NFLPA Smocks and Jocks art auction in San Francisco for Super Bowl 50, with proceeds donated to the retired players fund.. More about Blacken's art can be accessed by visiting ArtByMalcolm.com.

Blacken currently resides in Ashburn, Va., with his wife, Marcy, and two children, Maya and Bo.



1980-81	Associate Coach	Illinois
1982-83	Special Teams/TE Coach	Illinois
1984-85	Offensive Line Coach	Illinois
1986	Quarterbacks Coach	Illinois
1987-88	Offensive Line Coach	Northern Arizona
1989	Offensive Coordinator	Southern Illinois
1990-94	Offensive Line Coach	Wisconsin
1995-97	Offensive Line Coach	Philadelphia Eagles
1998	Off. Coordinator/TE Coach	Oakland Raiders
1999-2001	Off. Coordinator/OL Coach	Oakland Raiders
2002-03	Head Coach	Oakland Raiders
2004-07	Head Coach	Nebraska
2008-11	Asst. Head Coach/OL Coach	New York Jets
2012-14	Off. Coordinator/OL Coach	Dallas Cowboys
2015-Pres.	Offensive Line Coach	Washington Redskins

Bill Callahan enters his second season as the Redskins' offensive line coach in 2016 after initially being named to the position on January 15, 2015.

Callahan is entering his 18th NFL season in 2015 as part of a career that includes head coaching stints at both the pro and collegiate levels as well as the 2002 AFC Championship with the Oakland Raiders. Entering 2016, Callahan has been a member of an offensive staff that has finished in the Top 5 in the NFL in rushing or passing 10 times, including a No. 1 overall finish in rushing twice (2000, 2009) and passing once (2002). Callahan has had 11 offensive linemen combine for 23 Pro Bowl selections during his career.

In his first year in Washington in 2015, Callahan was frequently credited for the largest year-over-year decline in sacks allowed in team history. A year after allowing 58 sacks in 2014, the Redskins held opponents to 27 sacks in Callahan's debut campaign in 2015. The 31-sack turnaround was

the largest in team history since the NFL began recognizing sacks as an official statistic in 1982, surpassing the 3D-sack decrease between the 1998-99 seasons. The performance of the line as a unit helped garner individual honors for Pro Bowl tackle Trent Williams and PFWA All-Rookie guard Brandon Scherff.

Prior to joining the Redskins, Callahan served as offensive coordinator/offensive line coach for the Dallas Cowboys from 2012-14 and helped guide the franchise to its first NFC East title since 2009 in his final season. In 2014, the Cowboys finished second in the NFL in rushing (147.1) with running back DeMarco Murray leading the league in rushing and setting a Dallas franchise record with 1,845 yards. Callahan had two offensive linemen named to The Associated Press' 2014 All-Pro team (tackle Tyron Smith and guard Zack Martin) and had another (center Travis Frederick) selected with Smith and Martin to the Pro Bowl.

Callahan served as assistant head coach/offensive line coach of the New York Jets from 2008-11. During his fouryear tenure with the Jets, the offense ranked second in the NFL in rushing yards per game (137.9) across those four seasons and appeared in two consecutive AFC Championship games (2009-10). In his four seasons, Callahan coached three offensive linemen to nine Pro Bowl appearances (Nick Mangold, 4; D'Brickashaw Ferguson, 3; and Alan Faneca, 2) and helped Mangold earn AP All-Pro honors in the 2009-10 seasons.

Prior to his time in New York, Callahan served as head coach at the University of Nebraska from 2004-07, leading the Cornhuskers to a Big 12 Conference Championship Game appearance in 2006 and two bowl invitations in his four seasons.

Callahan spent six seasons with the Oakland Raiders from 1998-2003, serving as offensive coordinator for four years before becoming the 13th head coach in Raiders history from 2001-02. In 2002, Oakland's offense set a team record for total offense with an NFL-best 6,237 yards and led the NFL in passing yards (4,689) en route to an appearance in Super Bowl XXXVII. He became the fourth rookie head coach in NFL history to earn a Super Bowl berth.

Before joining the Raiders, Callahan coached the offensive line for the Philadelphia Eagles from 1995-97. His unit helped the Eagles rank second in the NFC in passing, fifth in rushing and third in total offense in 1997. Prior to joining the Eagles, Callahan accrued 15 seasons of coaching experience in various capacities at Illinois (1980-86), Northern Arizona (1987-88), Southern Illinois (1989) and Wisconsin (1990-94).

Callahan started at quarterback for three seasons (1975-77) at Illinois Benedictine (lisle, III.) where he earned honorable-mention All-America honors in 1976 and 1977 and graduated with a bachelor's degree in physical education in 1978. In 2004, he was inducted into the Benedictine University Athletics Hall of Fame.

Callahan was born in Chicago, where he attended Mendel Catholic H.S. He and his wife, Valerie, have four children: daughters Cathryn and Jaclyn, and sons Brian and Daniel. His son, Brian, now serves as the quarterbacks coach for the Detroit Lions.



2001-04	Defensive End	Ohio University
2005	Defensive End	Detroit Lions (P. Squad)
2006	Defensive Lineman	Berlin Thunder (NFL Europe)
	Varsity Assistant	St. Rita H.S. (III.)
2007-08	Defensive Lineman	NY Dragons/PHI Soul (AFL)
	Def. Coord./DL/LB Coach	St. Ignatius College Prep (III.)
2009-11	Defensive Graduate Asst.	Kansas
2012-13	Defensive Ends Coach	Stephen F. Austin
2014-15	Offensive Assistant	Dallas Cowboys
2016-Pres.	Asst. Offensive Line Coach	Washington Redskins

Kevin Carberry is entering his third NFL season and his first with the Redskins after being named the team's assistant offensive line coach on February 17, 2016.

Prior to joining the Redskins, Carberry spent the 2014-15 seasons as an offensive assistant for the Dallas Cowboys. During his time in Dallas, he coordinated the daily practice schedule and scripts, assisted with the weekly run game installation and and assisted the offensive staff with video analysis of opponent breakdowns and self-scouting. During practices, he coached the offensive scout teams and assisted with the offensive line in 2014 and tight ends in 2015.

Carberry spent the first five seasons of his coaching career at the collegiate level, serving as a defensive graduate assistant at the University of Kansas from 2009-11 and coaching defensive ends at Stephen F. Austin from 2012-13. He helped the defense lead the Southland Conference with 31.0 sacks in his first season in 2012. At Kansas, he worked with the defensive line and outside linebackers, helping the defense place 26th nationally in sacks per game in 2009.

Prior to entering the coaching ranks, Carberry attended training camps of the Cleveland Browns (2005) and Carolina Panthers (2006) and spent the 2005 season on the practice squad of the Detroit Lions. He also played for the Berlin Thunder of NFL Europe in the spring of 2006. From 2007-08, he played in the Arena Football League for the New York Dragons and Philadelphia Soul and was a member of the Soul's 2008 Arena Bowl Championship squad.

Carberry also coached during his playing career, serving as the defensive coordinator/defensive line and inside linebackers coach at St. Ignatius College Prep in Chicago, III., during his AFL years in 2007-08. In 2006, he was a varsity assistant for Illinois 7A State Champion St. Rita H.S., his alma mater.

Carberry, a four-year letterman at Ohio University, earned All-MAC honors as senior team captain. He graduated from Ohio in 2005 with a bachelor's degree in marketing and earned his Master's in sports administration in 2010 from Kansas.

Carberry is married to his wife, Emily.



# **MATT CAVANAUGH** QUARTERBACKS

33RD NFL SEASON 2ND WITH REDSKINS

1974-77	Quarterback	Pittsburgh
1978-82	Quarterback	New England Patriots
1983-85	Quarterback	San Francisco 49ers
1986-89	Quarterback	Philadelphia Eagles
1990-91	Quarterback	New York Giants
1993	Tight Ends Coach	Pittsburgh
1994-95	Quarterbacks Coach	Phoenix Cardinals
1996	Quarterbacks Coach	San Francisco 49ers
1997-98	Offensive Coordinator	Chicago Bears
1999-2004	Offensive Coordinator	Baltimore Ravens
2005-08	Off. Coordinator/QB Coach	Pittsburgh
2009-12	Quarterbacks Coach	New York Jets
2013-14	Quarterbacks Coach	Chicago Bears
2015-Pres.	Quarterbacks Coach	Washington Redskins

Matt Cavanaugh enters his second season as the Redskins' quarterbacks coach in 2016 after initially being named to the position on January 28, 2015.

Cavanaugh joined the Redskins in 2015 with 22 seasons of previous coaching experience across the professional and collegiate levels. His NFL background also includes 14 combined seasons as a quarterback for the New England Patriots, San Francisco 49ers, Philadelphia Eagles and New York Giants from 1978-91.

Cavanaugh made an immediate impact in his first season in Washington in 2015, helping guide quarterback Kirk Cousins to single-season team records in attempts [543], completions (379), passing yards (4,166) and 300-yard passing games (seven) despite not being named the starter until midway through the preseason. Cavanaugh's coaching helped Cousins post an interception percentage of 2.0, the second-lowest by a Redskins quarterback with at least 400 attempts in a season all-time. After the season, quarterback Colt McCoy called Cavanaugh the team's "MVP" for his work with Cousins in 2015.

Prior to joining the Redskins, Cavanaugh served as quarterbacks coach of the Chicago Bears from 2013-14. In 2013, under Cavanaugh's tutelage, the Bears' quarterbacks rewrote the franchise single-season record books setting team records in passer rating (96.9), passing yards (4,450), passing touchdowns (32) and completion percentage (64.4). It was his second stint in Chicago after having served as the team's offensive coordinator from 1997-98.

Cavanaugh spent four seasons working with quarterbacks for the New York Jets from 2009-12. During those four seasons, the Jets made two AFC Championship game appearances.

Cavanaugh joined the Jets after four seasons as the offensive coordinator and quarterbacks coach at his alma mater, the University of Pittsburgh, from 2005-08. It was his second stint at Pitt after making his coaching debut in 1993 working with the Panthers' tight ends. As offensive coordinator, Cavanaugh helped tutor future NFL running backs LeSean McCoy and LaRod Stephens-Howling.

Cavanaugh served as the Baltimore Ravens' offensive coordinator from 1999-2004, a tenure that included the franchise's 34-7 Super Bowl XXXV victory in 2000. During that season, the Ravens ground game churned out a franchise-record 2,199 yards, fifth most in the NFL.

Prior to his first tenure in Chicago from 1997-98, Cavanaugh served as quarterbacks coach for the San Francisco 49ers in 1996, helping Steve Young lead the NFL in passer rating (97.2) and completion percentage (67.7). He got his first taste of NFL coaching in 1994, working as the quarterbacks coach of the Arizona Cardinals, a position he held for two years.

Cavanaugh won two Super Bowl titles as a backup quarterback with the New York Giants (Super Bowl XXV) and the 49ers (Super Bowl XIX). He was a second-round selection (50th overall) of the Patriots in 1978 NFL Draft, spending five seasons with New England (1978-82) before stints with the 49ers (1983-85), Eagles (1986-89) and Giants (1990-91). He appeared in 112 career contests with 19 starts, completing 305-of-579 passes for 4,332 yards and 28 touchdowns.

As a collegiate quarterback, Cavanaugh guided Pitt to the 1976 National Championship and was named the Sugar Bowl MVP after a 27-3 victory over Georgia. He earned All-America honors as a senior in 1977. Cavanaugh earned his bachelor's degree from Pitt in administration of justice.

A native of Youngstown, Ohio, Cavanaugh attended Chaney H.S. He is married to his wife, Maria, and has three children: Amy, Andrew and Mollie.



1977-78	Graduate Assistant	Kansas
1979-80	Def, Coordinator/LB Coach	Topeka (Kan.) H.S.
1981	Strength & Conditioning Coach	Wyoming
1982	Strength & Conditioning Coach	Kansas
1983-87	Strength & Conditioning Coach	Oregon
1988-89	Strength & Conditioning Coach	Southern California
1990-2003	Strength & Conditioning Coach	Texas A&M
2004-09	Strength & Conditioning Coach	Seattle Seahawks
2010-12	Strength & Conditioning Coach	Kansas City Chiefs
2013-14	Strength & Conditioning Coord.	Chicago Bears
2015-Pres.	Head Strength & Conditioning	Washington Redskins

Mike Clark enters his second season as the Redskins' head strength and conditioning coach in 2016 after initially being named to the position on January 27, 2015.

Prior to joining the Redskins in 2015, Clark served as Strength and Conditioning Coordinator for the Chicago Bears from 2013-14. Before his tenure in Chicago, he spent three seasons (2010-12) as the strength and conditioning coach for the Kansas City Chiefs from 2010-12 after serving in the same capacity for six years with the Seattle Seahawks from 2004-09. He was named the NFL Strength and Conditioning Coach of the Year by American Football Monthly in 2005 and was a part of the Seahawks staff that advanced to Super Bowl XL under Head Coach Mike Holmgren.

Prior to joining the NFL ranks, Clark was inducted into the USA Strength and Conditioning Coaches Hall of Fame in 2003 after 25 years working at the collegiate level.

Clark served as the strength and conditioning coach for 14 seasons at Texas A&M (1990-2003), adding the duties of assistant athletic director in 2000. During his time with the Aggies, he was named the Strength Coach of the Year in 1993 and 2000 by the Collegiate Strength and Conditioning Coaches Association. Clark also served as president of the Collegiate Strength and Conditioning Coaches Association in 2000.

Before his time at Texas A&M, Clark served as the strength and conditioning coach at USC (1988-89), Oregon (1983-87), Kansas (1982) and Wyoming (1981).

The native of Wichita, Kan., was the defensive coordinator and linebackers coach at Topeka (Kan.) H.S. from 1979-80.

He originally entered the coaching ranks as a graduate assistant with Kansas (1977-78).

Clark played high school football at Oak Park H.S. in Kansas City and continued as a center at Ottawa (Kan.) University. He and his wife, Kris, have three children, Matthew, J.J. and Alicia.



2006	Head Strength & Conditioning	
2007	Head Strength & Conditioning	HS2 Ath. Performance (La.)
2008	Strength & Conditioning Dir.	Xcel Sports Performance (La.)
2009	Head Strength & Conditioning	Florida Tuskers (UFL)
2010-Pres.	Asst. Strength & Conditioning	Washington Redskins

Chad Englehart is entering his seventh season with the Redskins as the team's assistant strength and conditioning coach after being hired to the position on February 26, 2010.

Prior to joining the Redskins, Englehart served as the head strength and conditioning coach with the Florida Tuskers of the United Football League in 2009. During that time, he worked with Redskins Head Coach Jay Gruden, who served as the Tuskers' offensive coordinator that season. The Tuskers finished with a perfect 6-0 regular season record before losing in the UFL's inaugural championship game.

In 2008, Englehart served as director of strength and conditioning at Xcel Sports Performance in Louisiana. Before that, he was head strength and conditioning coach in 2007 at HS2 Athletic Performance in Mandeville, La., and at the University of New Orleans in 2006.

Englehart holds a Master's degree in human movement with a concentration in corrective exercise from A.T. Still University. He also holds a bachelor's degree in kinesiology with a concentration in exercise science from Southeastern Louisiana University. He is a certified strength and conditioning specialist with the National Strength and Condition Association and is a Performance Enhancement Specialist and Corrective Exercise Specialist with the National Academy of Sports Medicine (NASM). Englehart also holds certifications with USA Weightlifting and USA Track and Field, Functional Movement Screen and TRX Suspension Training certifications as well as a Fitness Nutrition Specialist certification from the NASM and a 3DMAPS (3D Movement Analysis and Performance System) certification from Gray Institute.

Englehart and his wife, Lyndsey, have two daughters, Blair and Elise.



\*Served as Interim Head Coach for final seven games of 2009

Defensive Coordinator

Defensive Coordinator

Defensive Backs Coach

2006-09\*

2015-Pres

2010-14

Perry Fewell enters his second season as the Redskins' defensive backs coach after initially being named to the position on January 27, 2015.

**Buffalo Bills** 

New York Giants

Washington Redskins

In his first season in Washington in 2015, Fewell skillfully guided a constantly changing unit that was besieged by injuries for most of the season. Fewell lost presumptive starting cornerbacks Chris Culliver and DeAngelo Hall for long stretches of the season but coached second-year corner Bashaud Breeland and midseason signing Will Blackmon to career years. He fostered the development of rookie Quinton Dunbar, a college free agent wide receiver who moved to cornerback out of a team necessity in training camp. He also developed rookie sixth-round pick Kyshoen Jarrett into a dual contributor at safety and nickelback and facilitated Hall's transition from corner to safety once he returned from injury late in the season.

Prior to joining the Redskins, Fewell spent the previous five seasons as defensive coordinator of the New York Giants, a stint that included a 21-17 victory over the New England Patriots in Super Bowl XLVI. In Fewell's five seasons in New York from 2010-14, his unit amassed 160 takeaways, second-most in the NFC and third-most in the NFL.

During the team's Super Bowl campaign in 2011, the Giants were fourth in the NFL in both takeaways (35) and turnover differential (plus-14). In four postseason victories that year, the Giants allowed an average of 14.0 points per game, joining the 2000 Baltimore Ravens as the only team since the turn of the century to allow 14 or fewer points per game in a postseason run requiring all four rounds.

Prior to joining the Giants, Fewell spent four seasons as the Buffalo Bills' defensive coordinator from 2006-09. He was the team's interim head coach for the final seven games of the 2009 season, earning three wins. In 2009, his guidance helped rookie safety Jairus Byrd tie for the NFL lead with nine interceptions in only 14 games and helped Byrd become the first Bills rookie to be selected to the Pro Bowl since Greg Bell in 1984.

Fewell coached defensive backs for the Chicago Bears in 2005 when the Bears led the NFC with 24 interceptions and cornerback Nathan Vasher and safety Mike Brown were both selected to the Pro Bowl. Fewell had previously served as secondary coach of the St. Louis Rams from 2003-04.

Fewell entered the NFL as the defensive backs coach for the Jacksonville Jaguars in 1998, a position he held through the 2002 season. Jacksonville's pass defense ranked third in the NFL during a 14-2 season in 1999.

Prior to entering the NFL, Fewell spent 13 years coach-

ing at the collegiate level. He began his coaching career as a graduate assistant at the University of North Carolina from 1985-86. He was the defensive backs coach at Army in 1987, and the following year, he began a four-year stint as the wide receivers coach at Kent State. In 1992, he returned to West Point, where he spent three seasons as the defensive line coach. Fewell's final college job was at Vanderbilt where he coached the secondary from 1995-97 and was also assistant head coach in his final season there.

Fewell lettered as a defensive back at Lenoir-Rhyne (N.C.) from 1980-83 and was part of the university's Hall of Fame class in 2011. A native of Gastonia, N.C., he was on the football and track teams at South Point H.S. in Belmont, N.C., and was inducted into the Belmont Sports Hall of Fame in 2001. He also earned induction into the Gaston County, N.C. Hall of Fame in June 2012.

Fewell and his wife, Kathleen, have two sons.



2003-06	Linebacker	Virginia Tech
2009-12	Offensive Quality Control	Arizona Cardinals
2013-14	Defensive Quality Control	San Diego Chargers
2015-Pres.	Defensive Quality Control	Washington Redskins

Chad Grimm enters his second season as a defensive quality control coach for the Redskins in 2016 after initially being named to the position on January 29, 2015.

Prior to joining the Redskins, Grimm spent two years in the same capacity with the San Diego Chargers. Grimm spent his first four NFL seasons with the Arizona Cardinals after entering the league in 2009 as an offensive quality control coach.

Grimm comes from a football pedigree. He is the son of Russ Grimm, a Pro Football Hall of Famer and three-time Super Bowl champion who stands as one of the most decorated players in Redskins history. Russ – a founding member of the franchise's famed "Hogs" – played 11 seasons in Washington from 1981-91 and served in various assistant roles for the team from 1992-2000. His brother, Cody, played at Virginia Tech, was a seventh-round draft pick by Tampa Bay in 2010 and played safety for the Buccaneers from 2010-12.

Grimm played collegiately as a linebacker and special teamer at Virginia Tech from 2003-06. The Fairfax native played both football and lacrosse at Oakton H.S. in Vienna, Va., helping the school reach the state finals in both sports for the first time in school history.



1994-96	Wide Receiver	Florida
1997-2004	Wide Receiver	New York Giants
2005-08	Wide Receiver	Tampa Bay Buccaneers
2009	Volunteer Coach	Florida Tuskers (UFL)
2010	Wide Receivers Coach	Florida Tuskers (UFL)
2011	Asst. Wide Receivers Coach	Miami Dolphins
2012	Wide Receivers Coach	Washington Redskins
2013	Wide Receivers Coach	Buffalo Bills
2014-Pres.	Wide Receivers Coach	Washington Redskins

Ike Hilliard returned for his second stint as the Redskins' wide receivers coach on January 20, 2014.

During the Redskins' NFC East championship season in 2015, Hilliard coached a group that prominently featured two prolific veterans (Pierre Garçon and DeSean Jackson) and two young players in their first or second NFL seasons (Jamison Crowder and Ryan Grant, respectively). Garçon posted 72 receptions, the second-highest total of his career, while Jackson recorded 528 receiving yards and four touchdowns despite being limited by injury to nine games. Hilliard's guidance also helped Crowder to a Redskins-rookie-record 59 receptions in 2015.

In his return to Washington in 2014, Hilliard oversaw the incorporation of Jackson into the team's offense after joining the team as a free agent. Jackson led the Redskins with 1,169 receiving yards on 56 receptions, becoming the fifth member of the Redskins to post 1,000 receiving yards in his first season in Washington (Bobby Mitchell in 1962, Henry Ellard in 1994, Laveranues Coles in 2003 and Santana Moss in 2005). Jackson averaged an NFL-best 20.9 yards per reception and was the first member of the Redskins to finish a season as the NFL leader in yards per reception since Henry Ellard (19.5 in 1996).

Hilliard served as wide receivers coach for the Buffalo Bills in 2013, helping mold a young group that included rookie second-round pick Robert Woods (40 receptions for 587 yards with three touchdowns) and rookie third-round pick Marquise Goodwin (17 receptions for 283 yards with three touchdowns).

In his first stint with the Redskins in 2012, Hilliard guided the team's receivers to the franchise's first division title since 1999. He incorporated free agents Pierre Garçon and Joshua Morgan into the offense, helping Garçon lead the team in receiving yards (633 in only 10 games) and helping Morgan lead the Redskins in receptions (48). Hilliard also oversaw the resurgence of veteran slot receiver Santana Moss, who caught 41 passes for 573 yards and eight touchdowns, his most since recording nine receiving touchdowns in his first season in Washington in 2005. The group's toughness on the perimeter also helped the offense rush for a league-best 2,709 yards, a franchise record.

In 2011, Hilliard served as the assistant wide receivers coach for the Miami Dolphins. He helped in the development of wide receiver Brandon Marshall, who was selected for his third Pro Bowl and first as a member of the Dolphins. Additionally, Marshall finished third in the AFC in receiving yards with 1,214 and recorded his fifth-consecutive 1,000-plus yard season.

Prior to joining the Dolphins, Hilliard spent two seasons coaching for the Florida Tuskers of the United Football League. Hilliard worked as a volunteer coach with the Tusk-

ers in 2009 and was elevated to the position of Receivers Coach for 2010 under current Redskins Head Coach Jay Gruden.

As a player, Hilliard was a first-round selection in the 1997 NFL Draft (No. 7 overall). He played 12 seasons, eight with the New York Giants (1997-2004) and four with the Tampa Bay Buccaneers (2005-08). In 161 career games (106 starts), Hilliard caught 546 passes for 6,397 yards and 35 touchdowns.

Hilliard played collegiately at the University of Florida from 1994-96, catching 126 passes for 2,214 yards and 26 touchdowns. He earned first-team All-SEC and All-American honors as a junior and, in the final game of the season, finished with seven catches for 150 yards and three touchdowns in leading the Gators to a 52-20 Sugar Bowl win to secure the school's first national championship.

Hilliard is a native of Patterson, La.



1989-92	Running Back	North Carolina
1993	Running Back	Los Angeles Raiders
1995-97	Running Back	Jacksonville Jaguars
1998-2002	Running Back	Oakland Raiders
2003	Special Teams Assistant	Oakland Raiders
2004-07	Running Backs Coach	Nebraska
2008-11	Running Backs Coach	Texas A&M
2012-13	Running Backs Coach	North Carolina
2014-Pres.	Running Backs Coach	Washington Redskins

Randy Jordan enters his third season as the Redskins' running back coach in 2016 after initially being named to the position on January 26, 2014.

Jordan is a veteran of nine NFL seasons as a player from 1993-2002, appearing in 122 career games with the Raiders and Jaguars. He was the recipient of the NFL Unsung Hero Award and the Ed Block Courage Award in 2001 and served as special teams captain for the Raiders' AFC Championship team in 2002.

In 2015, Jordan oversaw a rotating stable of backs that included workhorse Alfred Morris (202 carries for 751 yards with one touchdown), third-round pick Matt Jones (144 carries for 490 yards with three touchdowns) and third-down back Chris Thompson (gained 6.2 yards per carry on 35 attempts). The group also contributed heavily in pass protection, helping the Redskins decrease their sack total from 58 in 2014 to 27 in 2015.

In his first season in Washington in 2014, Jordan helped Morris earn his second consecutive Pro Bowl berth, making Morris the first Redskins running back selected to consecutive Pro Bowls since Stephen Davis in 1999-2000. Morris joined Davis as the only backs in team history to record three consecutive 1,000-yard rushing seasons. Jordan's work was also evident in the play of fullback Darrel Young, who matched his career highs in rushing touchdowns (three) and receiving touchdowns (two) en route to a career-high five total touchdowns in 2014.

Before joining the Redskins, Jordan spent two years as the running backs coach at the University of North Carolina. In his first season with UNC in 2012, Jordan's Tar Heels averaged 193.8 rushing yards per game, third-most in the Atlantic Coast Conference and the program's highest average since 1994. That season, he tutored tailback Giovani Bernard - who played for current Redskins Head Coach Jay Gruden in Cincinnati in 2013 - to one of the best seasons in UNC history, helping Bernard average 122.8 rushing yards per game, most in the ACC and 11th in the nation.

Jordan was part of an offensive staff that helped Carolina set more than 35 school records, including total points, points per game and total offense.

Jordan coached running backs at Texas A&M for four seasons from 2008-11. In 2011, the Aggies averaged 199.1 rushing yards per game, fourth-most in the Big 12 Conference, and had two different backs – Cyrus Gray and Christine Michael – finish among the top five in the conference in rushing yards per game. Under Jordan's tutelage, Gray was a three-time All-Big 12 performer and exited ranked third in conference history in all-purpose yards.

Jordan left for Aggieland from the University of Nebraska where he served as the running backs coach for the Cornhuskers from 2004-07. Jordan helped shape the I-back position, coaching two 1,000-yard rushers in Cody Ross in 2004 and Marlon Lucky in 2007. He oversaw a committee of backs in 2006 that produced nearly 2,400 rushing yards and 26 rushing touchdowns, as an improved effort on the ground helped NU move from 107th in 2005 to 23rd nationally in rushing offense in 2006.

Jordan began his coaching career with the Oakland Raiders as a special teams assistant midway through the 2003 season. He played nine years in the NFL as a running back, playing in 122 career games from 1993 through 2002. He began his career with the Los Angeles Raiders before joining the expansion Jacksonville Jaguars in 1995 and playing three seasons. Jordan holds the distinction of scoring the very first touchdown for the Jacksonville club, a 71-yard reception against Cincinnati in 1995.

After the 1997 season, Jordan rejoined the Raiders' organization where he played five more seasons. In 1998, Jordan rushed for 159 yards for the Raiders. He had a career-high 213 yards rushing and three touchdowns in helping the Raiders reach the AFC Championship Game in 2000. He also caught 27 passes for 299 yards and a touchdown that same season.

Jordan finished his career with 574 yards rushing and seven touchdowns, while making 58 catches for 596 yards and two touchdowns. Jordan was also a standout special teams player. He finished his career with 801 yards on 38 career kick returns, including a season best of 553 yards on 26 returns for Jacksonville in 1996. He also recorded 64 career tackles on special teams.

Jordan played for the University of North Carolina under coach Mack Brown from 1989-92. He earned three letters for the Tar Heels rushing for 1,134 yards and nine touchdowns in his career, including 618 yards and seven touchdowns in 1991.

Jordan earned his bachelor's degree in speech communication from North Carolina in 1993. He was born in Manson, N.C. Jordan and his wife, Romonda, have a daughter, Raven, and two sons, Jalen and Justin.



Paul Kelly enters his 18th NFL season and his seventh as the Redskins' Director of Football Operations in 2016. Kelly, who was named to the post on February 16, 2010, works directly with Head Coach Jay Gruden and is responsible for

coordinating the team's daily operations, including all travel and accommodations for home and away games, managing all football department budgets, coordinating training camp logistics and managing the year-round football schedule.

Additionally, Kelly serves as the coaching staff's liaison on all matters relating to the athletic training, equipment, video and the public relations departments, serving as the point of communication in administering every Redskins practice and team function, including all mini-camps, OTA days and training camp.

Kelly previously spent five seasons with the Tampa Bay Buccaneers (2004-08) and six seasons with the Oakland Raiders (1998-2003). He spent the 2009 season assisting the broadcast team of ESPN's Monday Night Football.

In his five seasons with the Buccaneers, Kelly worked directly with Head Coach Jon Gruden in organizing football operations for the club and directed many of the day-today operations of the team. During Kelly's five seasons as a member of the Buccaneers' staff, the Buccaneers captured NFC South titles in 2005 and 2007.

Kelly spent six seasons (1998-2003) as an assistant on the Oakland Raiders coaching staff, which included three consecutive Division Championships (2000, 2001 & 2002). In 2002, he helped Head Coach Bill Callahan guide Oakland to its first Super Bowl appearance in 19 years as the Raiders represented the AFC in Super Bowl XXXVII.

Kelly graduated with a bachelor's degree in business administration with an emphasis in new ventures and small business management from California State University Hayward in 1990. Prior to joining the Raiders, he owned and managed his own San Francisco Bay Area-based businesses.

Kelly and his wife, Catherine, have three children. His oldest, Colin, is a student at William & Mary. His daughter, Lauren, is a student and women's soccer player at the University of Florida. His son, Hunter, is a high school student and is a batboy for the Washington Nationals.

Linebacker	Colgate
Linebacker	Washington Redskins
Linebacker	Minnesota Vikings
Linebacker	Kansas City Chiefs
Training Camp Coach	Tampa Bay Buccaneers
Linebackers Coach	Washington Redskins
Linebackers Coach	San Diego Chargers
Defensive Coordinator	San Francisco 49ers
Defensive Coordinator	San Diego Chargers
Defensive Coordinator	Indianapolis Colts
Outside LInebackers Coach	Washington Redskins
	Linebacker Linebacker Linebacker Training Camp Coach Linebackers Coach Linebackers Coach Defensive Coordinator Defensive Coordinator Defensive Coordinator

Greg Manusky returns to the Redskins in 2016 for his fifth season with the organization including his second as a coach after being hired as the team's outside linebackers coach on January 22, 2016.

Manusky returned to the Redskins with 27 previous combined seasons of NFL experience, including 15 as a coach and 12 as a player. He entered the coaching ranks full-time with the Redskins in 2001 as the team's linebackers coach. During his 15 previous seasons as an NFL coach entering 2016, 11 different players earned a total of 17 Pro Bowl selections under his tutelage. Prior to his second coaching stint in Washington, Manusky served nine seasons as a defensive coordinator with the Indianapolis Colts (2012-15), San Diego Chargers (2011) and San Francisco 49ers (2007-10). The Colts won at least eight games in all four of Manusky's seasons in Indianapolis, earning three postseason berths including an AFC Championship appearance in 2014. The Colts recorded 10 interception returns for touchdowns during Manusky's four-year tenure, tied for second-most in the AFC and tied for fifth-most in the NFL in that time frame.

In 2014, Manusky guided a defense that helped record the team's third straight 11-5 regular season record and second consecutive AFC South Division Championship. From Weeks 4 through 7, the Colts only allowed one third down conversion in four straight games, marking the longest such streak by an NFL team since 1970. Safety Mike Adams, cornerback Vontae Davis and inside linebacker D'Qwell Jackson comprised the three defensive players to earn their first career Pro Bowl selection during the year.

Manusky spent the 2011 campaign as the defensive coordinator of the San Diego Chargers. Under his direction, the defense allowed an average of 224.4 net passing yards per game, and safety Eric Weddle tied for the NFL lead with seven interceptions and earned a trip to the 2012 Pro Bowl. Prior to joining the Chargers, Manusky spent four seasons (2007-10) as defensive coordinator of the San Francisco 49ers. His 2009 unit did not allow a touchdown in five separate games while forcing an NFL-best 21 fumbles, allowing just 3.6 yards per rush and recording 44.0 sacks.

Manusky's first tenure with the Chargers lasted four seasons (2002-06), during which time he served as the linebackers coach. In the 2006 campaign, San Diego linebackers accounted for 42.5 of the team's 61.0 regular season sacks. That season, linebacker Shawne Merriman tied the Chargers' franchise record with 17.0 sacks, becoming the first Charger to lead the league in sacks.

Manusky started his coaching career in 2000, working as a volunteer linebackers and special teams coach with the Tampa Bay Buccaneers during training camp. He then joined the Redskins staff in 2001 as the team's linebackers coach, helping guide LaVar Arrington to his first career Pro Bowl selection.

Throughout his career, Manusky has coached an impressive list of Pro Bowl players, including D'Owell Jackson, Vontae Davis, Mike Adams and Robert Mathis with the Colts; Eric Weddle, Shawne Merriman, Junior Seau and Donnie Edwards with the Chargers; Justin Smith and Patrick Willis with the 49ers and LaVar Arrington with the Redskins.

Manusky was a linebacker and special teams standout during his 12-year NFL playing career in Washington, Minnesota and Kansas City, recording a stretch in which he participated in 113 consecutive games. Manusky earned All-Madden Team honors in 1991 and retired from the NFL in 2000.

A native of Wyoming, Pa., Manusky attended Dallas (Pa.) H.S. before moving on to Colgate University, where he was a four-year letterman and an All-Colonial League selection. As a senior in 1987, Manusky was named the Colonial League's Defensive Player of the Year. He graduated with degrees in education and geology.

Manusky and his wife, Laurie, have two sons, Colton and Jake, and two daughters, Logan and Chandler.



#### **BRET MUNSEY** ASST. SPECIAL TEAMS/ SPECIAL PROJECTS

4TH NFL SEASON 3RD WITH REDSKINS

1991-95	Receiver/Defensive Back	Orlando Predators (AFL)
2000	Defensive Coordinator	Augusta Stallions (af2)
2001	Head Coach	Tenn. Valley Vipers (af2)
2002	Defensive Coordinator	Carolina Cobras (AFL)
2003-05	Personnel Dir./Secondary	Orlando Predators (AFL)
2006-08	Head Coach	Philadelphia Soul (AFL)
2009-10	Director of Personnel	Florida Tuskers (UFL)
2011-12	Director of Personnel	Virginia Destroyers (UFL)
2012	Head Coach	Orlando Predators (AFL)
2013	National Scout	Philadelphia Eagles
2013	National Scout	Philadelphia Eagles
2014-Pres.	Asst. ST/Special Projects	Washington Redskins

Bret Munsey enters his third season overseeing special projects and serving as a special teams assistant in 2016 after initially joining the team during the 2014 offseason.

Along with Special Teams Coordinator Ben Kotwica and Assistant Special Teams Coach Bradford Banta, Munsey contributed to the Redskins' special teams success in 2015 despite the unit having to use 60 different players (tied for seventh-most in the NFL) during its NFC East championship season. The unit posted a Top 5 ranking in kickoff coverage (20.1 yards allowed per return) and contributed three special teams touchdowns, including a team-record-tying two kickoff returns for touchdowns and a blocked punt recovery for a touchdown.

Prior to joining the Redskins, Munsey served as a national scout for the Philadelphia Eagles during the 2013 season. He spent the 2012 season as the head coach of the Orlando Predators of the Arena Football League. Prior to his stint in Orlando, he served two seasons as the director of player personnel for the Florida Tuskers of the UFL (2009-10), working with current Redskins head coach Jay Gruden. In 2011, the team moved to Virginia Beach, and as Director of Personnel, Munsey helped guide the Virginia Destroyers to the 2011 UFL Championship.

From 2006-08, Munsey served as head coach of the AFL's Philadelphia Soul. Munsey finished with a 35-20 overall record, including a 16-3 record and Arena Bowl title in 2008. In his first season with the Soul, Munsey led the team to their first postseason appearance in franchise history, finishing with a 9-7 record.

From 2003-05, Munsey served as the the secondary coach and director of player personnel for the Predators in his first stint in Orlando, working alongside Gruden, who was the team's head coach at the time. In 2002, Munsey was the head coach of the Tennessee Valley Vipers in the af2 league, where he was named the league's coach of the year. He spent one season with the Carolina Cobras of the AFL in 2001, after beginning his coaching career in 2000 as the defensive coordinator of the Augusta Stallions of af2.

A native of Winter Park, Fla., Munsey was a three-sport star at Winter Park H.S. He played collegiately at Concord University (W.Va.) and played professionally for the Predators from 1991-95.



KIRK OLIVADOTTI INSIDE LINEBACKERS

#### 14TH NFL SEASON 14TH WITH REDSKINS

1993-96 1997 1998-99 2000-03 2004-05 2006 2007-09 2010 2011-13	Wide Receiver WR/TE Coach Assistant Coach Def. Quality Control/DB Asst. Def. Quality Control/ST Asst. Def. Line Assistant/ST Asst. Linebackers Coach Defensive Assistant Inside Linebackers Coach	Purdue Maine Maritime Indiana State Washington Redskins Washington Redskins Washington Redskins Washington Redskins Georgia
2011-13	Inside Linebackers Coach	Georgia
2014-Pres.	Inside Linebackers Coach	Washington Redskins

Kirk Olivadotti enters his 14th NFL season – all with the Redskins – in 2016 after returning for his second stint with the team on January 16, 2014.

Olivadotti returned to the Redskins – with whom he spent 11 NFL seasons in various capacities from 2000-10 – in 2014 after three years coaching inside linebackers at the University of Georgia from 2011-13. Olivadotti is one of 11 members of the Redskins' assistant coach honor roll, which recognizes coaches with at least 10 seasons of service as an assistant in Washington.

In 2015, Olivadotti successfully coached a unit that helped guide the Redskins to a 9-7 record and an NFC East championship despite featuring a rotating cast of players as the result of injuries. The Redskins began the year with Keenan Robinson and Perry Riley, Jr. patrolling the inside linebacker positions, with the duo recording an interception off of former Super Bowl MVPs Tom Brady and Eli Manning, respectively. Olivadotti groomed and developed former 2013 college free agent Will Compton into a reliable starter during the team's season-ending four-game winning streak and effectively integrated midseason acquisition Mason Foster into the spot opposite Compton.

In his first season back in Washington in 2014, Olivadotti's tutelage helped Robinson blossom in his first season as a starter. Despite missing three games, Robinson led the Redskins with 108 total tackles (according to STATS, LLC), including a 14-tackle performance in a win vs. Tennessee in which Robinson earned NFC Defensive Player of the Week honors.

At Georgia, Olivadotti coached a linebacker corps that produced NFL draft picks Jarvis Jones and Alec Ogletree. The Bulldogs averaged 10 wins a season in Olivadotti's three years, including ending the 2012 season with a 12-2 record and a No. 5 national ranking.

During Olivadotti's initial 11-season stint with the Redskins, Washington finished in the top 10 in the NFL in overall defense on eight occasions. The Redskins allowed an average of 313.1 yards per game in Olivadotti's 11 years on staff, fourth-fewest in the NFC and seventh-fewest in the NFL in that time frame.

In 2009, he tutored a pair of linebackers to their first Pro Bowl in London Fletcher, who earned his initial trip in his 12th season, and Brian Orakpo, who was one of four NFL rookies selected. Fletcher led the Redskins in tackles with 172 and added two sacks, one interception and 10 passes defensed. He eclipsed the 100-tackle mark for the 11th consecutive season.

Orakpo became the first Redskins defensive rookie to make the Pro Bowl since the 1970 merger. He is only the second Redskins rookie to be chosen, joining kick returner Tony

Green (1978). Orakpo finished with 60 tackles, including three for loss, 11 sacks for 76 yards lost, one forced fumble and two passes defensed. He led all rookies in sacks and tied for most among NFC linebackers with Dallas' DeMarcus Ware. Orakpo's 11 sacks finished tied for seventh in the NFL and fourth in the NFC, and set the franchise rookie record, surpassing the previous mark of six by Dean Hamel (1985) and Andre Collins (1990).

In 2008, Olivadotti's linebackers played a pivotal role in Washington ranking fourth overall in yards allowed per game (288.8), sixth in points allowed per game (18.5) and eighth in rushing yards allowed per game (95.4 yards).

The previous year, in Olivadotti's first season as linebackers coach, Washington finished eighth in the NFL in overall defense (305.3 yards per game) and fourth in the league in rush defense (91.3 yards per game). The tandem of Fletcher (156 tackles) and Rocky McIntosh (105 tackles) finished as the team's top tacklers.

Throughout his NFL coaching career, Olivadotti has worked with some of the best defensive minds in the NFL, including Ray Rhodes, Marvin Lewis, Gregg Williams, Greg Blache and Jim Haslett. Olivadotti began his NFL coaching career with the Redskins in 2000 as a defensive quality control coach. He served in that role for four seasons and also helped coach the defensive backs.

He continued as quality control coach in 2004, but also took on a role assisting the Redskins' special teams units. In 2006, Olivadotti's role expanded to working with the Redskins' defensive line.

Olivadotti began his coaching career on the college level, working with wide receivers and tight ends at Maine Maritime for one season (1997). He moved to Indiana State as an assistant coach for two years (1998-99) before making the transition to Washington and the NFL.

Olivadotti was a four-year letter winner as a wide receiver at Purdue from 1993-96. He earned his bachelor's degree in education and his master's degree in education administration, both from Purdue. He is the son of Tom Olivadotti, a long-time defensive coach in the NFL with the Browns, Dolphins, Vikings, Giants and Texans. Kirk and his wife, Keely, have a daughter, Kasyn, and a son, Kruz.



1997-2001	Quarterback	UTEP
2002-03	Quarterback	San Diego Riptide (af2)
2003	Student Assistant	UTEP
2004-05	Quarterbacks Coach	West Texas A&M
2006	Quarterbacks Coach	Baylor
2007-10	Quality Control/Off. Asst.	Dallas Cowboys
2011-12	Asst. Offensive Line Coach	Dallas Cowboys
2013	Tight Ends Coach	Dallas Cowboys
2014-Pres.	Tight Ends Coach	Washington Redskins

Wes Phillips enters his third season as the Redskins' tight ends coach after initially being named to the position on January 17, 2014.

In 2015, Phillips presided over arguably the most prolific season by a tight end in Redskins history, as third-year pro Jordan Reed shattered team records for receptions (87) and receiving yards (952) by a tight end. Including a 24-yard touchdown reception in the NFC Wild Card Round vs. Green Bay, Reed tied a team record for combined regular season and postseason receiving touchdowns (12) in a single year. Reed's breakout campaign was supplemented by a rotating cast of tight ends, as Phillips effectively integrated preseason trade acquisition Derek Carrier, midseason signings Anthony McCoy and Alex Smith, waiver addition Marcel Jensen, first-year player Je'Ron Hamm and eligible-tackle Tom Compton after the unit lost two presumptive contributors (Niles Paul and Logan Paulsen) to injury in the preseason.

In his first season in Washington in 2014, Phillips guided Paul to a breakout campaign, as the special teams standout shattered career highs in receptions (39) and receiving yards (507) after entering the season with 14 career catches and 228 career receiving yards to his credit in his first three years in the league. Phillips also oversaw the development of Reed, who finished third on the team with a then-career-high 50 receptions in his sophomore campaign.

Prior to joining the Redskins, Phillips spent seven seasons in various capacities with the Dallas Cowboys. He joined Dallas in 2007 as the club's quality control/offensive assistant coach before relinquishing his role as a quality control coach in 2011 to become the club's assistant offensive line coach in addition to continuing to assist special teams. In 2013, Phillips was named the tight ends coach, helping Jason Witten post the second-most touchdowns in a season in his career (eight).

In 2012, Phillips assisted with an offensive line that helped the Cowboys finish with 5,994 net yards, the thirdmost in a season in franchise history, and set a single- season club record with 4,729 passing yards despite having Phil Costa, the team's starting center, for only three games. In 2011, the unit integrated new starters at four of the five positions, helping Tony Romo post his third career 4,000-yard season while rookie running back DeMarco Murray established a single-game team rushing record with a 253-yard performance against St. Louis.

In Phillips' four seasons as Dallas' quality control/offensive assistant coach from 2007-10, the Cowboys' offense posted total yardage numbers ranking in the Top 10 in team history three times, including setting single-season club records in 2010 that included 6,390 yards of total offense – marking the first time a Cowboys team topped 6,000 yards in a season in team history – and 4,287 passing yards. The offense as a whole finished second in the league in total offense, averaging 399.4 yards per game.

Before landing in Dallas, Phillips coached quarterbacks at Baylor in 2006. His work with quarterback Shawn Bell paid dividends as Bell established school single-season records despite missing the final three games with a knee injury.

Prior to his one-year stint at Baylor, Phillips spent two seasons as the quarterbacks coach at West Texas A&M University. The Buffaloes celebrated their most successful season in almost 55 years in 2005, finishing 10-2 to post their first winning season since 1998 and the program's first 10-win season since 1950.

WTAMU won the Lone Star Conference with an 8-1 record, its first league title since 1986 and advanced to the quarterfinals of the NCAA D-II Playoffs for the first time in school history. The school led the 2005 Division II ranks in passing offense, racking up 363.8 yards per game. He tutored quarterback Dalton Bell, a finalist for the Harlon Hill Trophy, which goes to the top Division II player.

Prior to joining the WTAMU staff, Phillips spent one season as a student assistant coach at his alma mater, UTEP, and played two seasons at quarterback for the San Diego Riptide of the af2.

A three-year letter winner at UTEP (1999-2001), Phillips was a member of the 2000 Miners team that shared the WAC title, posted the school's highest win total in more than a decade and played in the Humanitarian Bowl. Phillips left the collegiate ranks among the school's single-season leaders in both pass efficiency (ninth – 120.0 in 2001) and completion percentage (eighth – 55.6 in 2001).

Phillips received his bachelor's degree in philosophy from UTEP in 2001. Phillips and his wife, Anna, were married in 2009 and have one daughter, Ivy, and a son, Mac.



2003-08	Salety	WISCUNSIN
2010	Defensive Backs Coach	Grand Blanc H.S. (Mich.)
2011-12	Defensive Assistant	Michigan
2013	Offensive Assistant	Washington Redskins
2014-15	Defensive Quality Control	Washington Redskins
2016-Pres.	Asst. Defensive Backs	Washington Redskins

Aubrey Pleasant is entering his fourth season with the Redskins in 2016. He served as an offensive assistant in his first season in Washington in 2013 before transitioning to the defensive side of the ball prior to the 2014 season and working extensively with the team's defensive backs.

In 2015, Pleasant played a pivotal role in assisting Defensive Backs Coach Perry Fewell with a secondary that was besieged by injuries throughout the season. Pleasant aided in the transition of Quinton Dunbar, who joined the Redskins as a college free agent wide receiver before switching to cornerback in the middle of training camp. Dunbar played in 11 games, making one start and intercepting Giants quarterback Eli Manning in a crucial Week 12 victory during the Redskins' NFC East championship season. Pleasant also assisted in the midseason transition of 12-year NFL veteran DeAngelo Hall from cornerback to safety and the rapid development of sixth-round pick Kyshoen Jarrett, a safety who also contributed significantly at nickel after volunteering for the role in camp.

Pleasant transitioned to the defensive side of the ball in 2014 after spending his first season with the Redskins as an offensive assistant. In 2014, he assisted Defensive Backs Coach Raheem Morris and played a significant role in the development of fourth-round pick Bashaud Breeland. With Pleasant's guidance, Breeland started 15 games – thirdmost by a rookie cornerback in Redskins history behind only Champ Bailey (16 in 1999) and Pro Football Hall of Famer Darrell Green (16 in 1983) – and tied for the NFL rookie lead in passes defensed (14).

Pleasant was an offensive staff/head coach intern for the Cleveland Browns before joining the Redskins. Prior to his time in Cleveland, he spent two years with the University of Michigan as a defensive graduate assistant, helping the team appear in back-to-back bowl games. With Pleasant working specifically with the defensive backs in 2011, Michigan allowed 190.5 yards passing per game and 17.4 points per game, ranking No. 16 and sixth in the nation, respectively. Michigan's total defense improved to No. 17 in the nation (322.2 ypg.) after ranking No. 110 (450.8 ypg.) in the year prior to Pleasant's arrival. Michigan's defense allowed only 12 touchdown passes, led the Big Ten with 29 takeaways and tied for first in Football Bowl Subdivision (FBS) with 20 fumble recoveries.

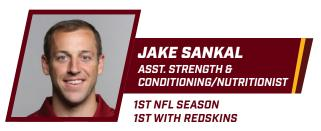
In 2012, Pleasant was promoted to Assistant Defensive Backs Coach, helping Michigan's total defense (320.0 ypg.) and passing yards allowed (169.5 ypg.) improve to No. 13 and No. 5 in the country, respectively. Following Michigan's 2012 season, Pleasant was one of 30 coaches nationwide invited to the NCAA Future Football Coaches Academy in San An-

#### tonio.

Pleasant coached defensive backs at Grand Blanc (Mich.) H.S. in 2010 and was a behavioral specialist/special needs teacher in the Flint (Mich.) Community School District. His duties included working directly with cognitively-impaired and academically-neglected adult students to help educate them within the Flint school district.

Pleasant was a three-year letterman at Wisconsin from 2005-08, appearing in 41 career games with 14 starts at safety. He finished his collegiate career with 80 tackles, 4.5 tackles for loss, two sacks, one forced fumble and appeared in four consecutive bowl games: Capital One (2005 and 2006), Outback (2007) and Champs Sports (2008). Pleasant received a master's degree in education while coaching at Michigan and earned his bachelor's degree in sociology from Wisconsin in 2009.

Pleasant is a native of Flint, Mich., where he graduated from the city's Montrose H.S., receiving Class B all-state honorable mention honor at safety his senior year. He attended Flint Northern H.S. and earned all-city running back honors as a sophomore.



Jake Sankal is entering his first NFL season with the Redskins after joining the team as an assistant strength and conditioning coach and team nutritionist during the 2016 offseason.

Prior to joining the Redskins, Sankal worked as a strength and conditioning coach in the Cleveland Indians organization. His tenure with the organization from 2010-15 included stints with the Mahoning Valley Scrappers (A), Kinston Indians (A), Carolina Mudcats (A) and three seasons with the Akron RubberDucks (AA).

Sankal is a Registered Dietitian with the Academy of Nutrition and Dietetics and holds certifications with USA Weightlifting and the National Strength and Conditioning Association as a Registered Strength and Conditioning Coach (RSCC) and Certified Strength and Conditioning Specialist (CSCS).

Sankal initially earned his bachelor's degree in history from the College of Wooster, where he played baseball and helped guide the program to the NCAA Division III Tournament in all four seasons of his collegiate career. In addition, he holds a bachelor's degree in dietetics from the University of Northern Colorado and a Master's degree in exercise science from Cleveland State University.

He is the son of Jill and Spark Sankal, the latter of whom is a 2009 Ohio High School Baseball Coaches Association Hall of Fame inductee.



# SHANE WALDRON OFFENSIVE QUALITY CONTROL

#### 6TH NFL SEASON 1ST WITH REDSKINS

Shane Waldron is entering his sixth NFL season and his first with the Redskins after being named the team's offensive quality control coach on February 17, 2016.

Prior to joining the Redskins, Waldron had most recently spent four seasons at UMass, serving as the Minutemen's Recruiting Coordinator/Tight Ends Coach from 2012-13 and Offensive Line Coach from 2014-15. Waldron helped guide tight end Rob Branchflower to a seventh-round selection by the Pittsburgh Steelers in the 2014 NFL Draft after Branchflower set the school record for most career receiving yards by a tight end.

In 2011, Waldron served as the offensive coordinator at the Buckingham Browne & Nichols H.S. (Mass.) and also as a Northeast Sports Consultant. A year earlier, he served as Wide Receivers Coach for the Hartford Colonials of the United Football League.

Before his stint in the UFL, Waldron worked with the New England Patriots in various capacities across two different stints with the franchise. Beginning in 2002, Waldron served as an operations intern for two seasons before being promoted to the title of an operations assistant in 2004, when he handled special teams quality control duties in addition to overseeing the completion of weekly game plans. After three years coaching at Notre Dame, Waldron returned to New England in 2008 to serve as an offensive quality control coach and later served as the tight ends coach in 2009.

Waldron spent the 2005-07 seasons as an offensive graduate assistant at Notre Dame. With the Irish, he helped guide two of the most explosive offenses in school history, as both the 2005 and 2006 units averaged at least 31 points per game.

A native of Portland, Ore., Waldron is a 2002 graduate of Tufts University, where he was a three-year letterman as a tight end and long snapper.

# COACHING LINEAGE

Head coaches under whom Redskins coaches served prior to their current tenure

Jay Gruden: Eddie Khayat (Nashville Kats), Jon Gruden (Buccaneers), Jim Haslett (Florida Tuskers), Marvin Lewis (Bengals)

Joe Barry: John Robinson (USC), Steve Axman (Northern Arizona), John Robinson (UNLV), Steve Mariucci (49ers), Tony Dungy (Buccaneers), Jon Gruden (Buccaneers), Rod Marinelli (Lions), Raheem Morris (Buccaneers), Lane Kiffin (USC), Norv Turner (Chargers), Mike McCoy (Chargers)

Ben Kotwica: Eric Mangini (Jets), Rex Ryan (Jets)

Sean McVay: Raheem Morris (Buccaneers), Jim Haslett (Florida Tuskers), Mike Shanahan (Redskins)

**Robb Akey:** Mike Price (Weber State), Dave Arslanian (Weber State), Steve Axman (Northern Arizona), Steve Axman (Northern Arizona), Mike Price (Washington State), Bill Doba (Washington State), Mike Zimmer (Vikings)

**Bradford Banta:** Rodney Allison (Tennessee-Chattanooga), Rod Marinelli (Lions), Jim Schwartz (Lions)

**Bill Callahan:** Mike White (Illinois), Larry Kentera (Northern Arizona), Bob Smith (Southern Illinois), Barry Alvarez (Wisconsin), Ray Rhodes (Eagles), Jon Gruden (Raiders), Eric Mangini (Jets), Rex Ryan (Jets), Jason Garrett (Cowboys)

Kevin Carberry: Mike Mangino (Kansas), Turner Gill (Kansas), J.C. Harper (Stephen F. Austin), Jason Garrett (Cowboys)

Matt Cavanaugh: Johnny Majors (Pittsburgh), Buddy Ryan (Cardinals), George Seifert (49ers), Dave Wannstedt (Bears), Brian Billick (Ravens), Dave Wannstedt (Pittsburgh), Rex Ryan (Jets), Marc Trestman (Bears)

Perry Fewell: Dick Crum (North Carolina), Jim Young (U.S. Military Academy), Dick Crum (Kent State), Pete Cordelli (Kent State), Bob Sutton (U.S. Military Academy), Ron Dowhower (Vanderbilt), Woody Widenhofer (Vanderbilt), Tom Coughlin (Jaguars), Mike Martz (Rams), Lovie Smith (Bears), Dick Jauron (Bills), Tom Coughlin (Giants)

Chad Grimm: Ken Whisenhunt (Cardinals), Mike McCoy (Chargers)

**Ike Hilliard:** Jim Haslett (Florida Tuskers), Jay Gruden (Florida Tuskers), Tony Sparano (Dolphins), Mike Shanahan (Redskins), Doug Marrone (Bills)

Randy Jordan: Bill Callahan (Raiders), Bill Callahan (Nebraska), Mike Sherman (Texas A&M), Larry Fedora (North Carolina)

**Greg Manusky:** Tony Dungy (Buccaneers), Marty Schottenheimer (Redskins), Marty Schottenheimer (Chargers), Mike Nolan (49ers), Mike Singletary (49ers), Norv Turner (Chargers), Chuck Pagano (Colts)

Bret Munsey: Mike Neu (Augusta Stallions), Mike Neu (Carolina Cobras), Fran Papasedero (Drlando Predators), Jay Gruden (Drlando Predators), Jim Haslett (Florida Tuskers), Jay Gruden (Florida Tuskers), Marty Schottenheimer (Virginia Destroyers), Kurt Schottenheimer (Virginia Destroyers), Chip Kelly (Eagles)

**Kirk Olivadotti:** Mike Hodgson (Maine Maritime), Tim McGuire (Indiana State), Terry Robiskie (Redskins), Marty Schottenheimer (Redskins), Steve Spurrier (Redskins), Joe Gibbs (Redskins), Jim Zorn (Redskins), Mike Shanahan (Redskins), Mark Richt (Georgia)

**Wes Phillips:** Gary Nord (UTEP), Ronnie Jones (West Texas A&M), Don Carthel (West Texas A&M), Guy Morriss (Baylor), Wade Phillips (Cowboys), Jason Garrett (Cowboys)

Aubrey Pleasant: Brady Hoke (Michigan), Mike Shanahan (Redskins)

Shane Waldron: Bill Belichick (Patriots), Charlie Weis (Notre Dame), Chris Palmer (Hartford Colonials), Charley Molnar (Massachusetts), Mark Whipple (Massachusetts)







# CHRIS BAKER

6-2 // 320 5th NFL Season // Hampton

#### DOB: Oct. 8, 1987 // Windsor (Conn.) H.S.

# MILESTONES

NFL debut: 11/9/09 (vs. PIT)... First NFL start: 12/15/13 (at ATL)... Redskins debut: 9/23/12 (vs. CIN)... First sack: 10/20/13 (vs. CHI, Jay Cutler)

# TRANSACTIONS

Originally entered the NFL with the Denver Broncos as a college free agent on April 27, 2009... Waived by the Broncos on Sept. 3, 2010... Signed by the Miami Dolphins to the practice squad on Oct. 7, 2010... Signed to the Dolphins active roster on Nov. 26, 2010... Waived by the Dolphins on July 31, 2011... Signed by the Washington Redskins to the practice squad on Sept. 5, 2011... Signed to Redskins active roster on Dec. 6, 2011.

## PRO

Enters 2016 credited by STATS, LLC with 134 tackles [74 solo], eight sacks, three forced fumbles, two fumble recoveries and two passes defensed in 62 career games played with 26 starts... Appeared in one game each for Denver [2009] and Miami [2010] before playing in 14 games with Washington in 2012... Led all Redskins defensive linemen with a career-high six sacks in 2015.

### YEAR-BY-YEAR

#### 2016 (REDSKINS)

Registered three tackles (one solo) vs. PIT (9/12)... Recorded five tackles (one solo) vs. DAL (9/18)... Posted three solo tackles including a sack-fumble in a win at NYG (9/25)... Made four tackles (two solo) in a win vs. CLE (10/2)... Defensed a pass in a win at BAL (10/9)... Made two tackles (one solo) in a win vs. PHI (10/16)... Tallied three tackles (two solo) at DET (10/23)... Recorded five tackles, a sack and a forced fumble in a tie against CIN (10/30) in London... Made two tackles (one solo) in a win vs. MIN (11/13)... Tallied three tackles (one solo) at DAL (11/24)... Contributed defensively at ARI (12/4)... Registered three tackles (two solo) and D.5 sacks in a win at PHI (12/11)... Compiled five solo tackles and a sack vs. CAR (12/19).

#### 2015 (REDSKINS)

Was one of the breakout stars of the Redskins' NFC East title-winning campaign, appearing in 16 games (11 starts) and posting career highs in total tackles (53), solo tackles (26), tackles for loss (10), sacks (six), forced fumbles (three) and fumbles recovered (two). Also started the team's postseason contest... Led all Redskins defensive linemen with six sacks... Recorded three assisted tackles and half a sack vs. MIA (9/13)... Registered an assisted tackle and created pressure on a game-sealing fourth down stop vs. STL (9/20)... Posted six tackles (five solo, one for loss) at NYG (9/24)... Recorded first career multi-sack game vs. PHI (10/4), registering two sacks among three his tackles (two solo)... Became the first member of the Redskins since Ryan Kerrigan in 2011 to record two forced fumbles at ATL (10/11). Also recorded two solo tackles and a sack... Made five tackles (two solo, two for loss) at NYJ (10/18)... Registered six tackles (one solo) and recorded his first career fumble recovery to seal the largest comeback in team history (24 points) vs. TB (10/25)... Tied career high with seven tackles (five solo) at NE (11/8)... Notched four assisted tackles including a half-sack in a win vs. NO (11/15)... Recorded six tackles (one solo) at CAR (11/22)... Recorded a sack in a win vs. NYG (11/29)... Posted four solo tackles (two for loss) and a forced fumble vs. DAL (12/7)... Made two solo tackles in a win at CHI (12/13)... Assisted on two tackles in a win vs. BUF (12/20)... Posted a solo tackle and a pass defensed in a division-clinching win at PHI (12/26)... Posted his career-high sixth sack and second fumble recovery of the season in regular season finale at DAL (1/3)... Tallied three solo tackles in his first career postseason start in the NFC Wild Card Round vs. GB (1/10).

#### 2014 (REDSKINS)

Started a career-high 12 games among his career-high-tying 15 games played. Posted career highs in total tackles (39), solo tackles (24) and added one sack... Started at left defensive end at HOU (9/7), contributing three tackles (two solo)... Started at nose tackle vs. JAX (9/14), making three solo tackles... Started at nose tackle and recorded two tackles (one solo) at PHI (9/21)... Made three tackles (one solo) vs. NYG [9/25]... Started at nose tackle and contributed three tackles (one solo) vs. SEA (10/6)... Added three solo tackles in a start at nose tackle at ARI (10/12)... Recorded a solo tackle vs. TEN (10/19)... Started in an overtime win at DAL (10/27), making two tackles (one solo)... Started and recorded three tackles (one solo) at MIN (11/2)... Started on defense vs. TB (10/16)... Inactive at SF (11/23)... Recorded three tackles (two solo) at IND (11/30)... Started at nose tackle and recorded five tackles (four solo, two for loss) and his first sack of the season vs. STL (12/7)... Started and made five tackles (two solo) at NYG (12/14)... Started at nose tackle and contributed two tackles (one solo) vs. PHI (12/20)... Started and contributed two solo tackles vs. DAL (12/28).

#### 2013 (REDSKINS)

Played in a career-high 15 games and made three starts... Had an assisted tackle in reserve action vs. PHI (9/9)... Saw action as a reserve at GB (9/15)... Inactive vs. DET (9/22)... Had three assisted tackles in reserve at OAK (9/29)... Had a solo tackle in reserve at DAL (10/13)... Registered three tackles (two solo), including his first career sack vs. CHI (10/20)... Had a solo tackle in reserve at DEN (10/27)... Contributed on defense and special teams vs. SD (11/3)... Had an assisted tackle at MIN (11/7)... Posted two tackles at PHI (11/17)... Had a career-high three solo tackles vs. SF (11/25)... Saw action in reserve vs. NYG (12/1)... Had an assisted tackle vs. KC (12/8)... Made his first NFL start at ATL (12/15), collecting four tackles (three solo) and a pass defensed... Started and made an assisted tackle vs. DAL (12/22)... Started at NYG (12/29), recording a career-high seven tackles (six solo), including three for loss.

#### 2012 (REDSKINS)

Appeared in 14 regular season games, registering 26 tackles (14 solo), four quarterback pressures and a pass defensed, all as credited by the coaching staff... Was inactive for the team's season-opening win at NO (9/9) and at STL (9/16)... Made his Redskins debut vs. CIN (9/23), making one solo tackle... Saw action on the defensive line in win at TB (9/30) and vs. ATL (10/7)... Had one solo tackle vs. MIN (10/14)... Had two tackles in reserve at NYG (10/21)... Had a solo tackle in reserve at PIT (10/28)... Had two tackles in reserve vs. CAR (11/4)... Had a pass defensed in a win vs. PHI (11/18)... Saw action in reserve in a Thanksgiving Day win at DAL (11/22)...

# 92 CHRIS BAKER

In a win vs. NYG (12/3) on Monday Night Football, registered three tackles (one solo) in reserve action... Had three tackles (one solo) in a win vs. BAL (12/9)... Had a solo tackle in a win at CLE (12/16)... Saw action on defense and special teams in a win at PHI (12/23)... Had an assisted tackle in a division-clinching win vs. DAL (12/30)... Had an assisted tackle in the NFC Wild Card Round vs. SEA (1/6).

#### 2011 (REDSKINS)

Added to the Redskins' practice squad on Sept. 5... Promoted to the active roster on Dec. 6, but was placed on the Reserve/Injured list a week later with a quadriceps injury.

#### 2010 (BRONCOS/DOLPHINS)

Joined the Dolphins' practice squad on Oct. 7... Saw action at OAK (11/28).

#### 2009 (BRONCOS/DOLPHINS)

Entered the NFL as a college free agent with the Broncos... Appeared in one game vs. PIT (11/9).

## COLLEGE

Posted 69 tackles (32 solo), 8.5 sacks (60 yds.) and one blocked kick in 11 games, with eight starts in one season at Hampton University in 2008 after transferring... In 2006-07, played for Penn State University and registered 43 tackles (21 solo) and 4.5 sacks (37 yds.) in 20 games (8 starts) in two seasons... Helped the Nittany Lions rank seventh in the nation against the run (87.9 ypg) in 2007... Led the defensive line with 37 tackles while posting 4.5 sacks in 2007... Saw action in eight games for Penn State as a redshirt freshman in 2006.

#### PERSONAL

Played two seasons of football at Windsor H.S. in Windsor, Conn... Voted senior class president in high school... Full name: Christopher Isaiah Baker... Married his wife, Jamila, in the 2015 offseason and the couple welcomed their first child, daughter Aria, in 2016... Born Oct. 8, 1987, in Windsor, Conn... Nicknamed "Swaggy."

# COMMUNITY

In 2015, promoted healthy lifestyle habits at the 136th annual White House Easter Egg Roll, greeted fans at the Draft Day Party, played alongside fans at the Inaugural Redskins Golf Classic and participated in the WOW Wives Runway Show and the All-Star Survivors Celebration. Also hosted his own football camp for middle school boys at Sage Park Middle School in Connecticut.... In 2014, attended Power Up to Read Celebrations at Oaklands Elementary School in Laurel, Md. and Winterpock Elementary in Chesterfield, Va. Also raised money for afterschool exercise and wellness programs with actor Matthew McConaughey and teammate Alfred Morris at the Movies with Morris event, and provided instruction for prospective student-athletes at the DBOA Football Camp... In 2013, helped the Washington Redskins Charitable Foundation and Macy's send 200 children back to school in style at the Macy's Back to School Shopping Spree. Also made a Play 60 Super School visit to Glebe Elementary School... In 2012, frequently participated in the team's 80th Anniversary Thank You Tour throughout Virginia, Maryland and Washington, D.C... Volunteered at the annual Redskins All-Star Survivors Celebration, an event that provides an afternoon of pampering for area women battling breast cancer... Was a featured panelist at the WRCF and Coca-Cola "4th & Life" program, an event for high school athletes that focuses on being successful on the field and in the classroom... Spoke to students about the importance of living a healthy lifestyle and led fitness stations at the WRCF and NFL's Play 60 Super School visit... Led exercise station at the WRCF Play 60 Mini-Combine.

# YEAR-BY-YEAR STATS

DEFEN	VSE								
Year	Team	G	GS	Tack	Solo	Sack	PD	FF	FR
2009	Den	1	0	D	0	0	0	0	0
2010	Mia	1	0	D	0	0	0	Ο	0
2012	Was	14	0	15	8	0	1	Ο	0
2013	Was	15	З	27	16	1	1	Ο	0
2014	Was	15	12	39	24	1	0	Ο	0
2015	Was	16	11	53	26	6	1	З	2
2016	Was	14	14	41	26	4.5	1	2	0
Career		76	40	175	100	12.5	4	5	2
*Tackle	stats ac	cordin <u>i</u>	g to ST	ATS, LL	С				
POSTS	SEASON	1							
Year	Team	G	GS	Tack	Solo	Sack	PD	FF	FR
2012	Was	1	0	1	0	0	0	0	0
2015	Was	1	1	З	З	0	0	0	0
Career		2	1	4	3	0	0	0	0

# CAREER HIGHS

#### SINGLE-GAME

Total Tackles:
Solo Tackles:
Sacks:
Forced Fumbles:
Fumble Recoveries:

7, twice, last at New England (11/8/15) 6, at New York Giants (12/29/13) 2, vs. Philadephia (10/4/15) 2, at Atlanta (10/11/15) 1, twice, last at Dallas (1/3/15)



# **HOUSTON BATES**

6-3 // 252 2nd NFL Season // Louisiana Tech

DOB: Dec. 20, 1991 // St. Paul's H.S. (Covington, La.)

# NFL debut: 9/13/15 (vs. MIA)

#### TRANSACTIONS

MILESTONES

Originally entered the NFL with the Washington Redskins as a college free agent on May 18, 2015... Waived on September 5, 2015... Signed to the Redskins' practice squad on September 6, 2015... Signed to the Redskins' active roster from the practice squad on September 12, 2015... Waived on September 14, 2015... Signed to the Redskins' practice squad on September 15, 2015... Signed to Redskins' active roster from the practice squad on November 7, 2015.

## PRO

Made NFL debut in 2015 after earning his way onto the team during a tryout in rookie minicamp... Enters 2016 credited by STATS, LLC with four career tackles (all solo) in 10 games.

#### YEAR-BY-YEAR

#### 2016 (REDSKINS)

Contributed on defense and special teams in Weeks 1-3... Posted an assisted tackle in a win vs. CLE (10/2)... Played on special teams in wins at BAL (10/9) and vs. PHI (10/16)... Contributed on special teams at DET (10/23)... Played on defense and special teams in a tie against CIN (10/30) in London... Contributed on special teams in a win vs. MIN (11/13)... Played on defense and special teams and one play as a fullback in a win vs. GB (11/20)... Contributed on special teams and played one snap at fullback at DAL (11/24)... Played on special teams plus one snap on defense and two snaps at fullback at ARI (12/4).... Played in all three phases in a win at PHI (12/11)... Exited early with a knee injury vs. CAR (12/19).

#### 2015 (REDSKINS)

Rookie minicamp tryout signing who appeared in 10 regular season games and one postseason game as a rookie, making four tackles... Signed to active roster from practice squad one day prior to season opener... Made NFL debut in Week 1 vs. MIA (9/13)... Spent Weeks 2-8 on the team's practice squad... Contributed on special teams at NE (11/8)... Played on defense and special teams in a win vs. NO (11/15)... Recorded a solo tackle and was credited with an intentional safety by the Panthers at CAR (11/22)... Contributed on special teams in a win vs. NYG (11/29)... Posted a solo tackle for loss vs. DAL (12/7)... Played on special teams in a win at CHI (12/13)... Contributed on defense and special teams in a win vs. BUF (12/20) and the division-clinching win at PHI (12/26)... Made a solo tackle in regular season finale at DAL (1/3)... Played on special teams in NFC Wild Card Round vs. GB (1/10).

## COLLEGE

Played collegiately at Illinois from 2010-13 before transferring to Louisiana Tech for the 2014 season... Started all 14 games as a defensive end at Louisiana Tech in 2014, finishing with 42 tackles (16 for loss) with 10 sacks, 13 hurries, two pass deflections, one forced fumble, one fumble recovery and one interception. Named Most Valuable Player in the Zaxby's Heart of Dallas Bowl after collecting 4.5 sacks and 5.5 tackles for loss against his former Illinois team... Was an Honorable Mention All-Big Ten selection at Illinois in 2013 after starting all 12 games and collecting 40 tackles (12 for loss) with 3.5 sacks, five hurries, two pass breakups, two forced fumbles, two fumble recoveries and a safety... Played in 10 games with two starts for Illinois in 2012, collecting 18 tackles, one forced fumble and one fumble recovery... Played in 13 games with two starts as a redshirt freshman in 2011. Collected 23 tackles (two for a loss) with a sack... Redshirted at Illinois in 2010.

#### PERSONAL

Attended St. Paul's H.S. in Covington, La., where he was named LHSAA 5A Defensive Player of the Year, All-State and New Orleans All-Metro in 2009... Led team to 10-2 record and a district title that season, racking up 12 sacks and 16 tackles for loss as a senior defensive end... Was rated a three-star prospect by both Rivals.com and Scout.com, and an All-region selection by Rivals.com... Also played baseball and ran track in high school... Received bachelor's degree in community health from Illinois before transferring to Louisiana Tech... Earned master's degree in Psychology from Louisiana Tech... Was a two-time Academic All-Big Ten Selection... Full name: William Houston Bates... Son of John and Fran Heaton... Born Dec. 20, 1991.

#### COMMUNITY

Quickly became active in the D.C. area as a rookie in 2015... Paid tribute to active duty members as well as veterans of the armed forces while touring Quantico Marine Base in Prince William County, Va... Played alongside fans at the Inaugural Redskins Golf Classic... Visited active-duty service members and Wounded Warriors at the USO Warrior and Family Center in Bethesda, Md., for the second annual Military Appreciation BBQ... Assembled care packages for domestic violence victims at the Fear 2 Freedom event at Redskins Park... Waited tables to raise money for Ryan Kerrigan's Blitz for the Better foundation... Presented the Play 60 Hometown Grant to Francis Key Scott Middle School in Springfield, Va... Participated in the All-Star Survivors Celebration with 31 breast cancer survivors in October... Gave advice to high school football players at the 4th & Life forum... Distributed hats and coats as part of the Share the Warmth event presented by Macy's... Welcomed 1,100 children into the Redskins locker room at FedExField to meet Santa and take home toys for Christmas at Skins Santa Shoppe.

# 96 HOUSTON BATES

# YEAR-BY-YEAR STATS

#### DEFENSE

Year 2015 2016 <b>Career</b>	<b>Team</b> Was Was	<b>G</b> 10 14 <b>24</b>	<b>GS</b> 0 0 <b>0</b>	<b>Tack</b> 4 1 <b>5</b>	<b>Solo</b> 4 0 <b>4</b>	Sack O O O	INT 0 0 0	PD 0 0 0		
*Tackle	*Tackle stats according to STATS, LLC									
	ADDITIONAL Safeties: 1 in 2015									
POSTS	<b>SEASON</b>									
Year 2015 Career	<b>Team</b> Was	G 1 1	<b>GS</b> 0 <b>0</b>	Tack O O	Solo O O	Sack O O	PD 0 0	FF 0 0	FR 0 0	

# WILL BLACKMON

6-0 // 212 <u>10th NFL</u> Season // Boston College

DOB: Oct. 27, 1984 // Bishop Hendricken H.S. (Warwick, R.I.)

## MILESTONES

NFL debut: 10/22/06 (at MIA)... Redskins debut: 9/20/15 (vs. STL)... First INT: 9/29/13 (vs. IND, Andrew Luck)... First FF: 9/21/08 (vs. DAL, Marion Barber)... First FR: 12/9/07 (vs. DAK, Tim Dwight)... First FR TD: 12/9/07 (vs. OAK, recovered Tim Dwight fumble in end zone)... First KR: 12/23/07 (at CHI, 3 yards)... First PR: 12/9/07 (vs. OAK, 7 yards)... First PR TD: 12/9/07 (vs. OAK, 57 yards)

# TRANSACTIONS

Originally selected by the Green Bay Packers in the fourth round (115th overall) of the 2006 NFL Draft... Re-signed with the Packers on March 17, 2010... Released by the Packers on September 5, 2010... Signed with the New York Giants on October 28, 2010... Released by the Giants on January 1, 2011... Signed with the Giants on November 23, 2011... Signed with the Seattle Seahawks on February 13, 2013... Released by the Seahawks on August 27, 2013... Signed with the Jacksonville Jaguars on August 28, 2013... Re-signed with the Jaguars on March 11, 2014... Released by the Jaguars on February 26, 2015... Signed with the Seattle Seahawks on March 9, 2015... Released by the Seahawks on September 5, 2015... Signed with the Washington Redskins on September 15, 2015... .Re-signed with the Redskins on March 15, 2016.

#### PRO

Joined the Redskins in Week 2 of the 2015 season... Enters 2016 having previously appeared in 81 regular season games with 24 starts, compiling 139 career tackles (110 solo), 20 passes defensed, eight fumble recoveries, eight forced fumbles, 3.0 sacks and three interceptions... Posted 72 punt returns for 636 yards (8.8 avg.) with three touchdowns and 81 kickoff returns for 1,674 yards (20.7 avg.) from 2006-14... Helped the Giants to a Super Bowl victory in Super Bowl XLVI in 2011... Two-time NFC Special Teams Player of the Week (Week 14 of 2007, Week 1 of 2008).

# YEAR-BY-YEAR

#### 2016 (REDSKINS)

Transitioned from cornerback to safety during the offseason... Recorded a 29-vard kickoff return vs. PIT (9/12), his first kickoff return since Dec. 11, 2011, with the Giants... Made an assisted tackle vs. DAL (9/18)... Recorded two tackles (one solo) and a forced fumble in a win at NYG (9/25)... Started in a win vs. CLE (10/2), making seven tackles (four solo)... Posted two solo tackles and tied a career long with a 45-yard kickoff return in a win at BAL (10/9)... Recorded a team-high six tackles (two solo) including a half-sack in a win vs. PHI (10/16)... Tallied four tackles (three solo) and two passes defensed at DET (10/23)... Contributed on defense and special teams in a tie against CIN (10/30) in London... Recorded four tackles (three solo) in a win vs. MIN (11/13)... Made two solo tackles in a win vs. GB (11/20)... Played on defense at DAL (11/24)... Added four solo tackles at ARI (12/4)... Inactive with a concussion at PHI (12/11)... Returned a kickoff 17 yards vs. CAR (12/19).

#### 2015 (SEAHAWKS/REDSKINS)

Signed with the Seahawks for his second tenure in Seattle on March 9, but was released during final cuts... Joined the Redskins in Week 2... Played in 15 regular season games with

10 starts for Washington and started one postseason contest. Posted career highs in tackles (46), solo tackles (37), forced fumbles (three) and interceptions (two) during the season... Made Redskins debut vs. STL (9/20)... Recorded three solo tackles at NYG (9/24)... Made a solo tackle vs. PHI (10/4)... Made his first start as a member of the Redskins at ATL (10/11), posting seven tackles (six solo), a pass defensed and a forced fumble... Started at NYJ (10/18), adding a solo tackle... Started and contributed two solo tackles and a pass defensed in a the largest comeback win (24 points) in team history vs. TB (10/25)... Recorded eight tackles (three solo), one forced fumble and one fumble recovery in a start at NE (11/8)... Contributed two tackles (one solo) in reserve in a win vs. NO (11/15)... Registered a solo tackle and a pass defensed at CAR (11/22)... Recorded three tackles (one solo) and his first interception as a member of the Redskins in a win vs. NYG (11/29)... Posted two solo tackles and his second fumble recovery of the season vs. DAL (12/7)... Made two solo tackles in a win at CHI (12/13)... Recorded four solo tackles and a sack in a win vs. BUF (12/20)... Registered three solo tackles in a division-clinching win at PHI (12/26)... Led team with seven tackles (all solo) and posted his career-high second interception of the season and his career-high third forced fumble in regular season finale at DAL (1/3)... Made his first career postseason start and recorded career-high eight tackles (six solo) in NFC Wild Card Round vs. GB (1/10).

#### 2014 (JAGUARS)

Appeared in eight games, making four starts. Accrued 28 tackles [21 solo] with one sack and one forced fumble... Saw extensive action at nickel and led secondary with four solo tackles at PHI [9/7]... Collected four tackles [two solo] at WAS [9/14]... Made three solo tackles vs. IND [9/21]... Started at SD [9/28] and posted season-high five tackles [one for loss]... Started vs. PIT [10/5] and produced five tackles (three solo]... Registered second career sack at TEN [10/12], forcing a Charlie Whitehurst fumble in the process... Finished with two solo tackles vs. CLE [10/19]... Started vs. MIA [10/26] and produced three tackles [two solo]... Inactive [finger] at CIN [11/2]... Placed on Reserve/Injured list on Nov. 4.

#### 2013 (SEAHAWKS/JAGUARS)

Spent the offseason with the Seahawks... Signed with the Jaguars on Aug. 28, a day after being released by Seattle... Played in career-best 15 games for Jacksonville with eight starts, finishing with 41 tackles (31 solo), 10 passes defensed, three tackles for loss, two forced fumbles, one fumble recovery and one interception... Produced three tackles (one solo stop) at OAK (9/15)... Registered a season-high seven tackles (four solo) along with one tackle for loss and one pass defensed at SEA (9/22)... Posted three tackles, his first career INT and a career-high four passes defensed vs. IND (9/29). Intercepted Andrew Luck on a tipped ball on the first drive of the game but an offsides penalty nullified the play. Intercepted Luck on the Colts' next series for his first career pick... Made six tackles (four solo) and forced a fumble at DEN (10/13)... Sealed a win vs. TEN (11/10) with a sack/forced fumble/fumble recovery of QB Ryan Fitzpatrick, returning it 21 yards for a touchdown... Inactive (shoulder) at HOU (11/24)... Finished with five solo tackles including one stop for loss vs. TEN (12/22)... Totaled five tackles (four solo) and one pass defensed at IND (12/29).

#### 2012 (GIANTS/AFL)

Released by the Giants on March 13, 2012... Signed with the

# 41 WILL BLACKMON

Arizona Rattlers of the Arena Football League but did not appear in game action for the team.

#### 2011 (GIANTS)

Appeared in six games, recording two solo tackles... Registered two solo tackles vs. GB (12/4)... Made one special teams tackle at DAL (12/11) and at NYJ (12/24) and made two special teams tackles vs. DAL (1/1)... Played in all four postseason games, helping the Giants to a title in Super Bowl XLVI.

#### 2010 (PACKERS/GIANTS)

Released by the Packers during final cuts... Signed with the Giants on Oct. 28... Contributed one solo tackle and one special teams tackle in five games for New York.

#### 2009 (PACKERS)

Appeared in three games: vs. CIN (9/20), at STL (9/27) and at MIN (10/5).

#### 2008 (PACKERS)

Played in all 16 games and made one start... Posted career highs in punt returns (36), punt return yards (398) and punt return touchdowns (two)... Became only the fourth player in Packers history to return multiple punts for TDs in the same season... Registered 19 tackles (16 solo) on the season and posted two forced fumbles and four fumbles recovered... Made four tackles (three solo) at DET (9/14)... Registered three special teams tackles vs. DAL (9/21)... Started and recorded four solo tackles vs. IND (10/19)... Recorded a season-high four special teams tackles at CHI (12/22).

#### 2007 (PACKERS)

Appeared in nine games with one start... Scored his first two NFL touchdowns in the same game in 2007, returning a punt 57 yards and recovering a fumble on a punt return vs. OAK (12/9)... Recorded one pass defense at STL (12/16)... Started at cornerback and recorded one tackle and one special teams tackle vs. DET (12/30).

#### 2006 (PACKERS)

Active for four games... Made NFL debut at MIA (10/22)... Also earned playing time vs. ARI (10/29), at BUF (11/5) and at MIN (11/12).

# COLLEGE

Played collegiately in 48 games, including 34 starts, at Boston College... Was a three-year starter from 2003-05, spending his first three years at cornerback (22 starts) before switching to wide receiver as a senior and leading team in catches and receiving yards... Earned all-conference distinction final three seasons... Finished career with 141 tackles, eight interceptions, 22 passes broken up, three forced fumbles, and two fumble recoveries... Recorded 3,995 all-purpose yards and six touchdowns as a WR and return specialist. Fell just 222 yards shy of the NCAA Division I-A kickoff return yardage record... Established school records in career kickoff-return yardage (2,700), career kickoff returns (110), single-season kickoff-return yardage (922) and single-season kickoff returns (36)... Started all 12 games at wide receiver as a senior but saw action on both sides of the ball. Earned All-ACC second-team honors at WR and led team in receptions (51) and receiving yards (763) with four touchdowns. Returned 22 kickoffs for 489 yards (22.2-yard average) and 15 punts for 132 yards (8.8-yard average)... Played in all 12 games as a junior, starting nine at cornerback, and becoming first player in school history to return both a punt and kickoff for a TD in the same season. Was a second-team All-Big East selection... Started all 13 games at cornerback as a sophomore and earned second-team All-Big East honors... Saw action in 11 games as a freshman, posting 29 tackles (22 solo), one interception among two passes broken up, one forced fumble and a fumble recovery.

# PERSONAL

Attended Bishop Hendricken H.S. in Warwick, R.I., where his No. 27 jersey was retired in 2008... Earned 2001 All-America first-team honors from USA Today, ESPN.com, SuperPrep and PrepStar as a senior... Three-year letterman... Selected to participate in the 2002 U.S. Army All-American Game... Named Gatorade Rhode Island Player of the Year after his senior season, in which he rushed for 1,618 yards and 24 TDs. Also had 100 tackles and three INTs... Chosen as the top player in New England by SuperPrep and PrepStar... Twotime all-state and three-time all-city honoree... Lettered in track three years, winning the 100-meter dash in the Rhode Island state meet (10.87)... Majored in English... Son of Wayne Blackmon... Married to his wife, Shauna, and has two children, a son, Ryder, and a daughter, Jade... Born Oct. 27, 1984.

# 41 WILL BLACKMON

# YEAR-BY-YEAR STATS

DEFEI	NSE							
Year	Team	G	GS	Tack	Solo	Sack	INT	PD
2006	GB	4	0	Ο	0	Ο	0	0
2007	GB	9	1	2	2	Ο	0	1
2008	GB	16	1	19	16	Ο	0	0
2009	GB	З	0	Ο	0	Ο	0	0
2010	NYG	5	0	1	1	Ο	0	0
2011	NYG	6	0	2	2	Ο	0	0
2013	Jax	15	8	41	31	1	1	11
2014	Jax	8	4	28	21	1	Ο	0
2015	Was	15	10	46	37	1	2	8
2016	Was	13	5	32	20	0.5	0	2
Career		94	29	171	130	3.5	3	22

\*Tackle stats according to STATS, LLC

#### KICK RETURN

Year	Team	KR	Yds	Avg	Lg	TD
2007	GB	1	З	З	З	0
2008	GB	55	1157	21	45	0
2009	GB	10	233	23.3	28	0
2010	NYG	13	238	18.3	42	0
2011	NYG	2	43	21.5	32	0
2013	Jax	0	Ο	-	-	0
2016	Was	4	109	27.3	45	0
Career	•	85	1783	21	45	0

#### PUNT RETURN

Year	Team	PR	Yds	Avg	Lg	TD
2007	GB	8	106	13.3	57t	1
2008	GB	36	398	11.1	76t	2
2009	GB	З	11	3.7	6	Ο
2010	NYG	14	94	6.7	22	Ο
2011	NYG	6	25	4.2	16	Ο
2013	Jax	5	2	0.4	5	Ο
2016	Was	1	16	16	16	Ο
Career		73	652	8.9	76t	3

## ADDITIONAL

**FF-FR:** 0-1 in 2007, 2-4 in 2008, 2-1 in 2013, 1-0 in 2014, 3-2 in 2015, 1-0 in 2016

FR TD: 1 in 2007, 1 in 2013

#### POSTSEASON

		-							
Year	Team	G	GS	Tack	Solo	Sack	INT	PD	
2011	NYG	4	Ο	Ο	0	Ο	0	0	
2015	Was	1	1	8	6	Ο	0	0	
Career		5	1	8	6	0	0	0	

# **CAREER HIGHS**

## SINGLE-GAME

Total Tackles:	8, vs. Green Bay (1/10/16)
Solo Tackles:	7, at Dallas (1/3/16)
Interceptions:	1, three times, last at Dallas (1/3/16)
Passes Defensed:	4, vs. Indianapolis (9/29/13)
Sacks:	1, three times, last vs. Buffalo (12/20/16)
Forced Fumbles:	1, nine times, last at NY Giants (9/25/16)
Fumble Recoveries:	1, eight times, last vs. Dallas (12/7/15)
Punt Return Yards:	78. vs. Minnesota (9/8/08)
Punt Return Average:	37.5, at Minnesota (11/9/08)
Punt Return TD:	1, three times, last at MIN (11/9/08)
Kick Return Yards:	159, at New Orleans (11/24/08)
Kick Return Average:	32.0, twice, last vs. GB (12/4/11)



5-11 // 200 3rd NFL Season // Clemson

DOB: Jan. 30, 1992 // Allendale-Fairfax H.S. (Allendale, S.C)

## HONOR ROLL

NFL.com All-Rookie Team (2014)

#### MILESTONES

NFL debut: 9/7/14 (at HOU)... First NFL start: 9/7/14 (at HOU)... First INT: 10/19/14 (vs. TEN, Charlie Whitehurst)... First FF: 9/21/14 (at PHI, Darren Sproles)... First FR: 10/18/15 (at NYJ, Brandon Marshall)

## TRANSACTIONS

Originally selected by the Washington Redskins in the fourth round (102nd overall) of the 2014 NFL Draft.

#### PRO

Enters 2016 credited by STATS, LLC with 143 career tackles (112 solo), 30 passes defensed, five forced fumbles, two fumble recoveries and four interceptions in 31 games with 29 starts... Played in all 16 games as a rookie in 2014, making 15 starts. His 15 starts were the third-most by a rookie cornerback in Redskins history, trailing only Champ Bailey (16 in 1999) and Pro Football Hall of Famer Darrell Green (16 in 1983)... Named to Gil Brandt's 2014 All-Rookie Team.

#### YEAR-BY-YEAR

#### 2016 (REDSKINS)

Made nine tackles (six solo) and recorded the fifth interception of his career vs. PIT (9/12)... Tied for a team-high with 10 tackles (nine solo) and added two passes defensed vs. DAL (9/18)... Exited at NYG (9/25) with an ankle injury... Inactive vs. CLE (10/2) and at BAL (10/9)... Returned to action in a win vs. PHI (10/16), recording four tackles (two solo)... Tallied three solo tackles and a pass defensed at DET (10/23)... Recorded three solo tackles in a tie against CIN (10/30) in London... Posted six tackles (five solo) in a win vs. MIN (11/13)... Notched eight tackles (seven solo) and a pass defensed in a win vs. GB (11/20)... Tallied four tackles (three solo) at DAL [11/24]... Recorded six tackles (five solo), a forced fumble and a pass defensed at ARI (12/4)... Recorded seven solo tackles, his first career sack and a forced fumble in a win at PHI (12/11)... Recorded four tackles (three solo) and a season-high three passes defensed vs. CAR (12/19).

#### 2015 (REDSKINS)

Appeared in 15 games with 14 starts, compiling career highs in tackles (81), solo tackles (59), passes defensed (16), forced fumbles (three) and fumble recoveries (two). Matched his career high with two interceptions... Also started his first career postseason contest... Missed Week 1 vs. MIA (9/13) while serving a suspension... Started and contributed a solo tackle in win vs. STL (9/20)... Added three tackles (two solo) and a pass defensed in a start at NYG (9/24)... Recorded five tackles (four solo) and a pass defensed vs. PHI (10/4)... Tied career high with four passes defensed at ATL (10/11), adding eight tackles (six solo) and the third interception of his career... Had a career day in a start at NYJ (10/18), recording two fumble recoveries, a forced fumble and an interception in addition to four tackles (three solo). Became the second NFL player this season to record two fumble recoveries and an interception in a single game (Darrelle Revis). Became the first member of the Redskins to recover two opponent

fumbles in a single game since LaVar Arrington on Dec. 29. 2002 vs. Dallas. Was also the first member of the Redskins to record interceptions in consecutive games since London Fletcher in three straight games across Weeks 14-16 of the 2012 season... Posted a career-high 13 tackles (eight solo) in a start vs. TB (10/25). His touchdown-saving tackle of Doug Martin helped force a field goal that allowed Washington to complete the largest comeback win (24 points) in team history vs. TB... Made one tackle at NE (11/8)... Started and recorded a team-high nine tackles (six solo) and a forced fumble in a win vs. NO (11/15)... Registered 11 tackles (eight solo) at CAR (11/22)... Notched five tackles (four solo) and tied his career high with four passes defensed in a win vs. NYG (11/29)... Posted five tackles (four solo) and a pass defensed vs. DAL (12/7)... Made five tackles (four solo) and recorded a crucial pass defensed late in a win at CHI (12/13)... Recorded five tackles (four solo) in a win vs. BUF (12/20)... Notched three solo tackles, his career-high 15th pass defensed of the season and his career-high third forced fumble of the season in a division-clinching win at PHI (12/26)... Posted four tackles (three solo) and a pass defensed in regular season finale at DAL (1/3)... Compiled seven tackles (five solo), a forced fumble and a fumble recovery in first career postseason game in NFC Wild Card Round vs. GB (1/10).

#### 2014 (REDSKINS)

Started 15 of the 16 games in which he appeared as a rookie, posting 62 total tackles (53 solo), 14 passes defensed, two forced fumbles and two interceptions. Became the first Redskins rookie to finish a season with sole possession for the team lead in interceptions since Fred Smoot in 2001... Made his NFL debut at HOU (9/7), starting as a third cornerback and registering a solo tackle... Started as a third cornerback vs. JAX (9/14)... Recorded three solo tackles and the first forced fumble of his career at PHI (9/21)... Started and made three solo tackles vs. NYG (9/25)... Registered three tackles (one solo) in a start vs. SEA (10/6)... Started and made five solo tackles at ARI (10/12)... Started and recorded his first career interception and a then-career-high five solo tackles vs. TEN (10/19)... Started and had a career day in an overtime win at DAL (10/27), recording career highs in tackles (six, all solo), passes defensed (four) and matching a career high in forced fumbles (one). Had two red zone passes defensed against Dez Bryant and secured the win by knocking down a Tony Romo pass on the final play of overtime... Started and notched five tackles (four solo) and two passes defensed at MIN (11/2)... Started and made three tackles (two solo) vs. TB (11/16)... Started and contributed five tackles (four solo) and a pass defensed at SF (11/23)... Started at IND (11/30) and notched four tackles (three solo)... Started and recorded two solo tackles and a pass defensed vs. STL (12/7)... Started and notched five solo tackles and a team-high three passes defensed at NYG [12/14]... Started and recorded four tackles (two solo) and a crucial late-game interception to set up the team's game-winning field goal drive vs. PHI (12/20)... Started and tied for the team lead with 10 tackles (eight solo) vs. DAL (12/28).

# 26 BASHAUD BREELAND

# COLLEGE

Played at Clemson from 2010-13, compiling 159 tackles (8.5 for loss), three sacks, six interceptions, 20 pass breakups and two forced fumbles across in 37 career games with 24 starts... Earned second-team All-ACC honors from the media as a junior in 2013, playing 13 games (with 12 starts) and adding 74 tackles, four picks, two sacks, a team-high 13 pass breakups 13 games (12 starts). Tied for fifth in the ACC in interceptions... Appeared in 10 games with five starts as a sophomore in 2012, finishing the year with 32 tackles, a sack and three pass breakups... Had 53 tackles, two interceptions (returned for 93 yards) and four pass breakups during a redshirt freshman campaign that saw him start seven of the 14 games in which he appeared in 2011. Recorded first career interception at Maryland, a one-handed pick with Clemson down 35-17 that sparked the Tigers' rally to a 56-45 victory... Redshirted in 2009.

# PERSONAL

Attended Allendale-Fairfax H.S. in Allendale, S.C., where he led his team to a 10-2 record as a senior. Rushed for 1,270 yards and 15 touchdowns that season and was an all-state selection by The State... Ranked as the No. 55 athlete in the nation and the No. 15 player in South Carolina by Rivals. com... Was also a starter on the basketball team and was one of the top track performers in South Carolina. Won a state title in the 400m hurdles as a sophomore and junior and helped his team to the state title in track as a junior... Majored in community recreation, sport, & camp management... Contributed to the Washington Redskins Charitable Foundation in 2014, stressing the importance of staying on the right path on a panel at the Fairfax Juvenile Detention Center, raising money for Redskins Read book drive and visiting hematology patients at a Washington, D.C. Ronald Mc-Donald House... Participated in the inaugural Redskins Golf Classic in 2015... Has a daughter, Jaelle Nicole Breeland... Born Jan. 30, 1992.

# YEAR-BY-YEAR STATS

#### DEFENSE

Year	Team	G	GS	Tack	Solo	Sack	INT	PD	
2014	Was	16	15	62	53	0	2	14	
2015	Was	15	14	81	59	0	2	16	
2016	Was	12	12	64	53	1	1	9	
Career		43	41	207	165	1	5	39	

\*Tackle stats according to STATS, LLC

#### ADDITIONAL

FF-FR: 2-0 in 2014, 3-2 in 2015, 2-0 in 2016

#### POSTSEASON

Year	Team	G	GS	Tack	Solo	Sack	INT	PD
2015	Was	1	1	7	5	0	0	0
Career		1	1	7	5	0	0	0

### ADDITIONAL POSTSEASON

FF-FR: 1-1 in 2015

# **CAREER HIGHS**

#### SINGLE-GAME

Total Tackles:	13, vs. Tampa Bay (10/25/15)
Solo Tackles:	9, vs. Dallas (9/18/16)
Interceptions:	1, five times, last vs. Pittsburgh (9/12/16)
Sacks:	1, at Philadelphia (12/11/16)
Passes Defensed:	4, three times, last vs. NYG (11/29/15)
Forced Fumbles:	1, six times*, last at Arizona (12/4/16)
	* Regular season
Fumble Recoveries:	2, at NY Jets (10/18/15)



# MACK BROWN

5-11 // 215 1st NFL Season // Florida

DOB: Sept. 24, 1991 // Martin Luther King, Jr. H.S. (Lithonia, Ga.)

# MILESTONES

NFL debut: 10/30/16 (at CIN in London)

# TRANSACTIONS

Originally entered the NFL with the Houston Texans as a college free agent on May 11, 2015... Waived by the Texans on June 2, 2015... Signed with the Washington Redskins on July 27, 2015... Waived by the Redskins on September 5, 2015... Signed to the Redskins' practice squad on October 20, 2015... Released from the Redskins' practice squad on November 19, 2015... Signed to the Redskins' practice squad on December 10, 2015... Waived on September 3, 2016... Signed to the Redskins' practice squad on September 4, 2016... Signed to the Redskins' active roster on October 28, 2016.

# YEAR-BY-YEAR

#### 2016 (REDSKINS)

Waived during final cuts but signed to the team's practice squad a day later... Promoted to the team's active roster in Week 8... Made NFL debut on special teams in a tie against CIN (10/30) in London... Contributed on special teams in a win vs. MIN (11/13)... Played on offense and special teams in a win vs. GB (11/20)... Appeared on special teams at DAL (11/24) and at ARI (12/4)... Played on special teams in a win at PHI (12/11)... Appeared on special teams vs. CAR (12/19).

#### 2015 (TEXANS/REDSKINS)

Joined the Redskins in training camp after entering the league as a college free agent with the Texans... Recorded two different stints on the Redskins' practice squad during the year.

# COLLEGE

Played collegiately at Florida from 2010-14, where he appeared in 49 games with two starts... Gained 805 career yards on 210 rushing attempts with four rushing touch-downs and served as a key member of the Gators' special teams unit... Played in all 12 games as a senior in 2014, gaining 95 yards on 22 carries including a career-long 47-yarder against Eastern Michigan. Earned the Rex Farrior Most Team Spirited Award... Led the Gators with 543 rushing yards in 2013, posting team highs in rushing yards in three games (Toledo, Tennessee, LSU)... In 2012, redshirt sophomore season was highlighted by critical carries late against Texas A&M to help run out the clock and preserve a win... Saw action on special teams as well, recording two tackles... Contributed at running back and on special teams in 2010.

# PERSONAL

Attended Martin Luther King, Jr. H.S. in Lithonia, Ga., where he rushed for more than 1,700 combined yards and 20 touchdowns across his junior and senior seasons... Named a four-star prospect by both Scout.com and Rivals.com... Ranked as the No. 12 running back in the country by Scout. com... Named to the Top 150 Dream Team by PrepStar Magazine... Participated in the 2010 Under Armour All-American Game... Born Sept. 24, 1991.

# YEAR-BY-YEAR STATS

RUSH	ING								
Year	Team	GP	GS	Att	Yds	Avg	Lg	TD	
2016	Was	7	Ο	Ο	Ο	-	-	0	
Career		7	0	0	0	-	-	0	
RECEI	VING								
Year	Team	GP	GS	Rec	Yds	Avg	Lg	TD	
2016	Was	7	0	D	0	-	-	0	
Career		7	0	0	0	-	-	0	



# DEREK CARRIER

6-4 // 248 4th NFL Season // Beloit

#### DOB: July 25, 1990 // Edgerton (Wisc.) H.S.

### MILESTONES

NFL debut: 11/17/13 (at NO)... Redskins debut: 9/13/15 (vs. MIA)... First NFL start: 9/21/14 (at ARI)... First reception: 9/14/14 (vs. CHI, 22 yards from Colin Kaepernick)... First receiving TD: 10/11/15 (at ATL, 7 yards from Kirk Cousins)

## TRANSACTIONS

Originally entered the NFL with the Oakland Raiders as a college free agent on May 11, 2012... Waived by the Raiders on August 31, 2012... Signed to the Philadelphia Eagles' practice squad on September 11, 2012... Re-signed with the Eagles on December 31, 2012... Waived by the Eagles on August 25, 2013... Signed to the San Francisco 49ers' practice squad on September 3, 2013... Signed to the 49ers' active roster on November 16, 2013... Traded to the Washington Redskins on August 21, 2015.

#### PRO

Joined the Redskins via trade during the 2015 preseason... Enters 2016 having previously caught 26 passes for 246 yards with one touchdown in 28 career games with 13 starts.

# YEAR-BY-YEAR

#### 2016 (REDSKINS)

Spent the first nine weeks of the season on Reserve/PUP... Activated in Week 10... Made season debut in a win vs. MIN (11/13)... Played on offense and special teams in a win vs. GB (11/20)... Caught a four-yard pass at DAL (11/24)... Made a six-yard catch at ARI (12/4)... Contributed on offense and special teams in a win at PHI (12/11)... Contributed on offense and special teams vs. CAR (12/19).

#### 2015 (49ERS/REDSKINS)

Joined the Redskins via trade during the preseason and started all 12 games in which he appeared. Finished the season with 17 receptions for 141 yards with one receiving touchdown... Made Redskins debut in Week 1 vs. MIA (9/13), catching two passes for eight yards... Earned second straight start in a two-tight-end set vs. STL (9/20), contributing to the team's 182 rushing yards... Started in a three-tight-end set and contributed on offense and special teams at NYG (9/24)... Caught two passes for 18 yards vs. PHI (10/4)... Started in place of an injured Jordan Reed at ATL (10/11), catching two passes for 27 yards including a seven-yard touchdown in the second guarter and a 20-yard gain on the game-tying drive at the end of regulation... Started in place of Reed at NYJ (10/18) and posted career highs in receptions (four) and receiving yards (39)... Caught two passes for 15 yards in the largest comeback win (24 points) in team history vs. TB (10/25)... Played on offense and special teams at NE (11/8)... Started and caught a 14-yard pass in a win vs. NO (11/15)... Recorded two receptions for seven yards at CAR (11/22)... Caught one pass for six yards in a win vs. NYG (11/29) prior to exiting the game with an Achilles injury... Inactive vs. DAL (12/7)... Caught one pass for seven yards in a win at CHI (12/13) before leaving the game with a knee injury... Placed on Reserve/Injured list on Dec. 15.

#### 2014 (49ERS)

Played in 11 games with one start, recording nine receptions for 105 yards and adding a two-yard rushing attempt... Notched his first career reception on a 22-yard pass from Colin Kaepernick vs. CHI (9/14). Finished the game with three receptions for 41 yards... Made first career start at ARI (9/21)... Placed on Reserve/Injured list on Nov. 27. **2013 (49ERS)** 

Played in five games, making his NFL debut at NO (11/17).

#### 2012 (RAIDERS/EAGLES)

Spent the offseason with the Raiders as a college free agent before being waived prior to the season... Spent the entire season on the Eagles' practice squad after signing with the team on Sept. 11.

# COLLEGE

Attended Beloit College in Wisconsin, where he played in 39 games for the Buccaneers, earning All-Midwest Conference honors twice... Named Wisconsin Football Coaches Association Private College Player as a senior... Set school records in receptions (189), receiving yards (3,111) and receiving touchdowns (29). Also added seven carries for 42 yards and two rushing touchdowns... As a senior, played in 10 games and notched 75 receptions for 1,250 yards and 12 touchdowns in addition to six carries for 39 yards and two rushing touchdowns... As a junior, appeared in 10 games and tallied 64 receptions for 1,044 yards and 12 touchdowns, breaking the school record for receiving touchdowns in a single season.... In 2009, played in 10 games and registered 34 receptions for 600 yards and four touchdowns... Played in nine games and recorded 16 receptions for 217 yards and one touchdown as a freshman... Played two years of basketball, starting in 21 games and averaging 8.3 points per game.

# PERSONAL

Attended Edgerton (Wisc.) H.S... Spent a summer in college interning with the Chicago Bulls' strength and conditioning department, with aspirations of one day working in physical therapy... Named to the Beloit College dean's list six straight semesters... Majored in health and society... Visited Haiti in conjunction with Convoy of Hope, working together to teach healthy eating habits and sustainable agriculture techniques to local families... Born July 25, 1990.

# YEAR-BY-YEAR STATS

#### RECEIVING

REGEI	VINU								
Year	Team	GP	GS	Rec	Yds	Avg	Lg	TD	
2013	SF	5	0	0	0	Ο	0	0	
2014	SF	11	1	9	105	11.7	23	0	
2015	Was	12	12	17	141	8.3	20	1	
2016	Was	6	0	2	10	5	6	0	
Career		34	13	28	256	9.1	23	1	
RUSH	ING								
Year	Team	GP	GS	Att	Yds	Avg	Lg	TD	
<b>Year</b> 2013	<b>Team</b> SF	<b>GP</b> 5	GS O	Att D	Yds O	Avg D	Lg O	<b>םד</b> 0	
						-	-		
2013	SF	5	D	D	0	ο	Ō	0	
2013 2014	SF SF	5 11	0 1	0 1	0 2	0 2.0	0 2	0 0	
2013 2014 2015	SF SF Was Was	5 11 12	0 1 12	0 1 0	0 2 0	0 2.0 0	0 2 0	0 0 0	



# WILL COMPTON

6-1 // 238 3rd NFL Season // Nebraska

### DOB: Sept. 19, 1989 // North County H.S. (Bonne Terre, Mo.)

#### MILESTONES

2016 Defensive Captain

## MILESTONES

NFL debut: 12/29/13 (at NYG)... First NFL start: 10/12/14 (at ARI)... First FF: 10/2/16 (vs. CLE, Malcolm Johnson)... First FR: 10/11/15 (at ATL, Matt Ryan)... First sack: 12/26/15 (at PHI, Sam Bradford)... First INT: 1/3/16 (at DAL, Kellen Moore)

# TRANSACTIONS

Originally entered the NFL with the Washington Redskins as a college free agent on May 2, 2013... Waived on August 31, 2013... Signed to the Redskins' practice squad on September 1, 2013... Signed to the Redskins' active roster on December 24, 2013... Re-signed with the Redskins on April 18, 2016.

# PRO

Former college free agent who made his NFL debut in Week 17 of the 2013 season, provided valuable depth in all 16 games in 2014 and blossomed into a productive starter in 2015... Enters 2016 credited by STATS, LLC with 145 tackles (86 solo), one sack, one interception and a fumble recovery in 33 career regular season games with 15 starts.

# YEAR-BY-YEAR

#### 2016 (REDSKINS)

Voted as a defensive captain prior to the season... Recorded 13 tackles (five solo) in a start vs. PIT (9/12)... Tied for team lead with 10 tackles (four solo) in addition to registering a pass defensed vs. DAL (9/18)... Made two tackles (one solo) and added a pass defensed in a win at NYG (9/25)... Led team with 11 tackles (five solo), a forced fumble and a fumble recovery in a win vs. CLE (10/2)... Tied for team lead with nine tackles (eight solo) and made the hit on the game-clinching fourth down incompletion in a win at BAL (10/9)... Tallied five tackles (three solo) and a pass defensed in a win vs. PHI (10/16)... Made seven tackles (five solo) and a pass defensed at DET (10/23)... Led Redskins with 10 tackles (eight solo) and recorded his second career interception in a tie against CIN (10/30) in London... Tied for team lead with nine tackles (one solo) in a win vs. MIN (11/13)... Notched nine tackles (six solo) and a fumble recovery in a win vs. GB (11/20)... Added four tackles (two solo) at DAL (11/24)... Posted six solo tackles at ARI (12/4)... Recorded four tackles (three solo) prior to exiting with a knee injury in a win at PHI (12/11)... Inactive with a knee injury vs. CAR (12/19).

#### 2015 (REDSKINS)

Played in all 16 regular season games, making 10 starts, and also started one postseason contest. Compiled 93 tackles (51 solo), one sack, one interception and a fumble recovery during the regular season... Made season debut vs. MIA (9/13)... Posted two tackles (one solo) in relief duty vs. STL (9/20)... Started in place of Perry Riley, Jr. at NYG (9/24), recording 11 tackles (eight solo)... Posted a team-high seven tackles (five solo) in a start vs. PHI (10/4)... Made two solo tackles and recorded his first career fumble recovery at ATL (10/11)... Registered an assisted tackle at NYJ (10/18)... Posted four tackles (two solo) in the largest comeback win (24 points) in team history vs. TB (10/25)... Led team with 10 tackles (four solo) at NE (11/8)... Started and contributed eight tackles (two solo) and a pass defensed in a win vs. ND (11/15)... Started and recorded nine tackles (two solo) and a pass defensed at CAR (11/22)... Led team with eight tackles (four solo) in a win vs. NYG (11/29)... Tied for team lead with seven tackles (four solo) vs. DAL (12/7)... Recorded four solo tackles in a win at CHI (12/13)... Posted five tackles (one solo) in a win vs. BUF (12/20)... Registered nine tackles (eight solo) and his first career sack in a division-clinching win at PHI (12/26)... Recorded five solo tackles and his first career interception in regular season finale at DAL (1/3)... Led Redskins with 12 tackles (five solo) in postseason debut in NFC Wild Card Round vs. GB (1/10).

#### 2014 (REDSKINS)

Appeared in all 16 games, making five starts. Compiled 52 tackles (35 solo) on the year... Played on special teams at HOU (9/7)... Recorded a solo tackle vs. JAX (9/14)... Made a key special teams tackle at PHI (9/21)... Contributed two tackles (one solo) vs. NYG (9/25)... Made two solo tackles vs. SEA (10/6)... Made first career start at ARI (10/12), recording two tackles (both solo)... Started vs. TEN (10/19) and registered six tackles (four solo)... Contributed on defense and special teams in an overtime win at DAL (10/27), adding an assisted tackle... Played on defense and special teams at MIN (11/2)... Contributed an assisted tackle vs. TB (11/16)... Played on special teams at SF (11/23)... Contributed on defense and special teams at IND (11/30)... Earned third start of the season and posted a then-career-high 14 tackles (nine solo) vs. STL (12/7)... Started at NYG (12/14), finishing second on the team with nine tackles (five solo)... Recorded a career-high 15 tackles (11 solo) in a start vs. PHI (12/20)... Played on defense and special teams vs. DAL (12/28).

#### 2013 (REDSKINS)

Spent the first 16 weeks of the season on the team's practice squad... Signed to the team's active roster in Week 17... Made NFL debut on special teams at NYG (12/29).

#### COLLEGE

Appeared in 50 games with 37 starts as a linebacker at Nebraska... Finished career with 247 tackles, ranking 12th at Nebraska all-time in that category... Two-time All-Big Ten selection... Finished career with four fumble recoveries, one interception returned for a touchdown, 5.0 sacks and 14.5 tackles for a loss... In 2012, named to the All-Big Ten team after recording a team-high three fumble recoveries and 110 tackles as a senior... Returned an interception 24 yards for a touchdown and had 3.0 sacks... In 2011, recorded 82 tackles and seven tackles for a loss, earning an All-Big Ten selection... In 2010, had 15 tackles and one sack in nine games... As a redshirt freshman in 2009, won the starting linebacker job and earned freshman All-Big 12 honors... Helped Nebraska lead the nation in scoring defense with 40 tackles and half a sack... Redshirted in 2008.

# 51 WILL COMPTON

# PERSONAL

Attended North County H.S. in Bonne Terre, Mo... Was a four-star recruit and ranked the No. 3 player in the state of Missouri by Rivals.com... Ranked the No. 13 middle linebacker in the nation by Scout.com... As a senior, registered 107 tackles, 4.0 sacks, two interceptions, one forced fumble and one recovered fumble... On offense, had 500 rushing yards, 1,000 all-purpose yard and 14 touchdowns... Received first-team all-state honors from Missouri Sportswriters and Broadcasters Association... As a junior, recorded 71 tackles and an interception, earning all-district and all-conference honors... Finishing with 455 rushing yards and 855 receiving yards, earning first-team all-state honors as a receiver... In 2015, participated in the Draft Day Party and the All-Star Survivors Celebration... In 2014, participated in the Get the Ball Rolling Flag Football Experience with 120 middle school students at Redskins Park and played video games with active military members stationed overseas during a Redskins Salute: Pros vs. GI Joes event... Was a business administration major... Born Sept. 19, 1989.

# YEAR-BY-YEAR STATS

#### DEFENSE

Year	Team	G	GS	Tack	Solo	Sack	INT	PD	
2013	Was	1	Ο	Ο	0	Ο	0	0	
2014	Was	16	5	52	35	Ο	0	0	
2015	Was	16	10	93	51	1	1	З	
2016	Was	13	13	99	57	Ο	1	5	
Career		46	28	244	143	1	2	8	

\*Tackle stats according to STATS, LLC

#### ADDITIONAL

FF-FR: 0-1 in 2015, 1-2 in 2016

#### POSTSEASON

Year	Team	G	GS	Tack	Solo	Sack	INT	PD	
2015	Was	1	1	12	5	0	0	0	
Career		1	1	12	5	0		0	

# CAREER HIGHS

#### SINGLE-GAME

15, vs. Philadelphia (12/20/14)
 11, vs. Philadelphia (12/20/14)
 1, at Philadelphia (12/26/15)
 1, twice, last at Cincinnati (10/30/16)
 1, multiple times, last vs. GB (11/20/16)



# KIRK COUSINS

6-3 // 210 5th NFL Season // Michigan State

DOB: Aug. 19, 1988 // Holland (Mich.) Christian H.S.

HONOR ROLL

2016 Offensive Captain 2015 PFWA Co-Most Improved Player NFL Top 100 Players (No. 85 in 2015)

# MILESTONES

NFL debut: 10/7/12 (vs. ATL)... First start: 12/16/12 (at CLE)... First win as starter: 12/16/12: (at CLE, 38-21)... First fourth-quarter comeback win: 12/9/12 (vs. BAL, 31-28 in OT)... First completion: 10/7/12 (vs. ATL, 4 yards to Joshua Morgan)... First passing TD: 10/7/12 (vs. ATL, 77 yards to Santana Moss)... First multi-passing TD game: 12/16/12 (at CLE, 2)... First 300-yard passing game: 12/16/12 (at CLE, 329 yards)... First 400-yard passing game: 9/21/14 (at PHI, 427 yards).

# TRANSACTIONS

Originally selected by the Washington Redskins in the fourth round (102nd overall) of the 2012 NFL Draft... Signed franchise tender on March 3, 2016.

# PRO

Enters 2016 having appeared in 30 regular season games (25 starts) and two postseason games (one start)... Breakout star of 2015 NFC East title-winning season who earned 2015 PFWA Co-Most Improved Player honors after setting single-season team records for attempts (543), completions (379), passing yards (4,166) and 300-yard passing games (seven)... Was part of quarterback duo in 2012 that made the Redskins the first team since the 1970 AFL-NFL merger to have two different rookie quarterbacks (Cousins and Robert Griffin III) lead fourth-quarter comeback wins in the same season and the first team in history with two rookie quarterbacks with 300-yard passing games in a single season.

# YEAR-BY-YEAR

#### 2016 (REDSKINS)

Voted as an offensive captain prior to the season... Earned NFC Offensive Player of the Month honors for November, posting an NFL-high 362.0 yards per game with an 8:0 touchdown-to-interception ratio in three games. The honor honor was the second of his career, joining linebacker Wilber Marshall as the only players in team history to win multiple Player of the Month awards... Completed 30-of-43 passes for 328 yards with two interceptions vs. PIT (9/12). With an interception on his 21st pass attempt of the game, snapped a streak of 252 consecutive regular season pass attempts at FedExField without an interception, dating back to Week 1 of the 2015 season. The streak - which extended to 298 consecutive attempts when including postseason play was the longest streak of consecutive home pass attempts without an interception in team history. Ended streak of consecutive games with a touchdown pass at 17, including postseason play, the second-longest in team history (23, Sonny Jurgensen)... Completed 28-of-46 passes for 364 yards with one touchdown and one interception vs. DAL (9/18). Snapped streak of nine consecutive regular season games with a completion percentage of 65.0 or better, dating back to 2015, tied for the second-longest in the NFL since 1960,

trailing only Joe Montana (10 in 1989)... Completed 21-of-35 passes for 296 yards with two touchdowns and no interceptions in a win at NYG (9/25). Was the fourth come-from-behind victory in the fourth guarter in his career. Became the eighth player in team history to record 50 career touchdown passes... Completed 21-of-27 passes for 183 yards with three touchdowns in a win vs. CLE (10/2)... Completed 29-of-41 passes for 260 yards with one touchdown in a win at BAL (10/9)... Completed 18-of-34 passes for 263 vards with two touchdowns and one interception in a win vs. PHI (10/16). Passed Jason Campbell (55) for seventh-most career passing touchdowns in team history... Completed 30-of-39 passes for 301 yards with one passing touchdown at DET (10/23). Also added a career-long 19-yard touchdown run in the fourth quarter... Completed 38-of-56 passes for 458 yards with two touchdowns and one interception in a tie against CIN (10/30) in London. His 38 completions temporarily set a team record, surpassing the previous mark of 33 set by Cousins (Oct. 25, 2015) and Jason Campbell (Nov. 18, 2007). his career-high 458 passing yards were the second-most in a single game in team history, trailing only Brad Johnson's 471-yard performance on Dec. 26, 1999. The game was the second 400-yard passing game of his career, tying him with Mark Rypien and Sonny Jurgensen for the most 400-yard passing games in team history... Completed 22-of-33 passes for 262 yards with two touchdowns and no interceptions in a win vs. MIN (11/13). Passed Gus Frerotte (9,769) for seventh-most passing yards in Redskins history during the game... Completed 21-of-30 passes for 375 yards and tied his season-high with three touchdown passes and no interceptions in a win vs. GB (11/20), earning NFC Offensive Player of the Week and FedEx Air Player of the Week honors. Set a team record with his 17th career 300-yard passing game, including postseason play. Marked his 16th career 300-yard regular season game, passing Sonny Jurgensen for the most in team history. Became the sixth quarterback in team history to record back-to-back 3,000-yard passing seasons and also became the seventh quarterback to record 10,000 career passing yards with the Redskins... Completed 41-of-53 passes for 449 yards with three touchdowns and no interceptions on Thanksgiving Day at DAL (11/24). Broke his own single-game team record with the 41 completions and also broke Doug Williams' team record for most pass attempts in a game without an interception. Claimed sole possession of the most career 400-yard passing games in team history with his third career 400-yard effort, passing Sonny Jurgensen and Mark Rypien (two each). Became the first player in team history to record multiple 400-yard passing games in a single season. Pushed his passing touchdowns total this season to 20, as his 2015-16 seasons marked the fifth time in team history a quarterback has produced back-to-back 20-touchdown seasons (Joe Theismann in 1983-84, Sonny Jurgensen in 1966-67 and 1969-70, and Sammy Baugh in 1947-48)... Completed 21-of-37 passes for 271 yards with one touchdown and one interception at ARI (12/4). Threw 36 consecutive pass attempts without an interception until his 37th and final attempt of the game, snapping a career-long streak of 187 consecutive pass attempts without an interception, dating back to Week 8 vs. Cincinnati in London, the second-longest streak in team history. Surpassed Jason Campbell (10,860) for sixth on the Redskins' career passing yardage list during the game... Completed 14-of-21 passes for 234 yards with two touchdowns and one interception for a passer rating of 116.0 in a win at PHI (12/11). Eclipsed 4,000 passing yards this season during the contest, becoming the first player in team history with multiple 4,000-yard pass-

# B KIRK COUSINS

ing seasons (2015 and 2016)... Completed 32-of-47 passes for 315 yards vs. CAR (12/19). Broke his own team record for passing yards in a single season (4,166, set in 2015) during the contest.

#### 2015 (REDSKINS)

Started all 16 games and one postseason game after being named the starter in late August. Completed 379-of-543 passes (69.8 percent) for 4,166 yards with 29 touchdowns and 11 interceptions for a passer rating of 101.6 in the 2015 regular season and set single-season team records for attempts (543), completions (379), passing yards (4,166) and 300-yard passing games (seven)... Shared PFWA Co-Most Improved Player honors with Panthers CB Josh Norman. Twice earned NFC Offensive Player of the Week honors (Weeks 7 and 10) and was named NFC Offensive Player of the Month in December... His 29 passing touchdowns tied Joe Theismann (29 in 1983) for the second-most in a season in team history. Became the first player in team history to throw a touchdown in all 16 games in a season since the adoption of the 16-game schedule in 1978 and was one of only two NFL quarterbacks to throw a touchdown pass in all 16 regular season games in 2015 (Russell Wilson)... Became the first Redskins quarterback to lead the NFL in completion percentage since Sonny Jurgensen in 1970. Also completed 74.7 percent of his pass attempts in home games, the highest home completion percentage in a season in NFL history, surpassing Jim Harbaugh's 74.3 percent with the Indianapolis Colts in 1997... 117.0 passer rating in home games was the best by a Redskins guarterback since at least 1950, surpassing the 111.8 mark set by Jurgensen in 1970... Became the 12th Redskins quarterback (and the first since 2009) to start all 16 games in a season since the NFL adopted the 16-game schedule in 1978... Started vs. MIA (9/13) and completed 21-of-31 passes for 196 yards with one touchdown... Started vs. STL (9/20), completing 23-of-27 passes for 203 yards and a touchdown in a Week 2 win... Started at NYG (9/24), completing 30-of-49 attempts for 316 yards with one touchdown... Recorded 31 completions on 46 attempts for 290 yards with one touchdown and no interceptions vs. PHI (10/4) in addition to scoring his first career rushing touchdown. Engineered a 15-play, 90-yard drive culminating with a four-yard touchdown pass to Pierre Garçon to complete his first fourth-quarter come-from-behind victory as a starter... Completed 21-of-32 passes for 219 yards with a touchdown and two interceptions at ATL (10/11), forcing overtime with a four-play, 46-yard drive in 24 seconds to set up a Dustin Hopkins game-tying field goal... Completed 25of-43 passes for 196 yards with one touchdown and two interceptions at NYJ (10/18)... Completed 33-of-40 passes for 317 yards with three touchdowns and no interceptions, and also rushed three times for 15 yards with a rushing touchdown in the largest comeback win (24 points) in team history vs. TB (10/25). Earned NFC Offensive Player of the Week honors for the performance, as his career-high 33 completions tied Jason Campbell's franchise record (Nov. 18, 2007 against Dallas). Became the first Redskins guarterback to record at least three passing touchdowns and at least one rushing touchdown in a single game since Trent Green on Nov. 22, 1998. Also became the first Redskins guarterback since 1960 to record three 30-completion games in a single season. According to the Elias Sports Bureau, became the first player to throw game-winning passes in the final 30 seconds of the fourth quarter twice in the same calendar month since Drew Bledsoe in December 2005... Completed 22-of-40 passes for 217 yards with one touchdown at NE (11/8)... Completed 20-of-25 passes for 324 yards with a career-high four touchdowns and no interceptions for a passer rating of 158.3 in a 47-14 rout vs. NO (11/15). Earned NFC Offensive Player of the Weeks honors, as his perfect passer rating was the Redskins' first among quarterbacks with at

least 20 attempts in records available dating back to 1950. Became the first Redskins quarterback to pass for at least 300 yards and post a rating of at least 150.0 in a game since Pro Football Hall of Famer Sammy Baugh on Oct. 31, 1948... Completed 22-of-30 passes (73.3 percent) for 207 yards with one touchdown and one interception at CAR (11/22)... Completed 20-of-29 passes for 302 yards with one touchdown and no interceptions for a passer rating of 114.4 in a win vs. NYG (11/29). Also added a rushing touchdown... Completed 22-of-31 passes for 219 yards with one touchdown and no interceptions for a passer rating of 101.4 vs. DAL (12/7)... Completed 24-of-31 passes for 300 yards with one passing touchdown, one rushing touchdown and one interception with a passer rating of 104.2 in a win at CHI (12/13)... Completed 22-of-28 passes for 319 yards and tied his career high with four passing touchdowns and added a 13-yard rushing touchdown in a win vs. BUF (12/20). His sixth 300yard passing game of the season broke team record (Sonny Jurgensen in 1967, Jay Schroeder in 1986 and Mark Rypien in 1989 all had five). With his 14th completion of the day broke the Redskins' franchise record for pass completions in a single season (327, Jason Campbell in 2009). Became only the fourth Redskins guarterback since 1950 to record at least four passing touchdowns and a rushing touchdown in a single game, joining Trent Green (Nov. 22, 1998 vs. Arizona), Rypien (Nov. 10, 1991 vs. Atlanta) and Norm Snead (Oct. 28, 1962 at the New York Giants). Finished regular season home slate having thrown 232 consecutive pass attempts at home without an interception dating back to Week 1, the longest such home streak in team history according to the Elias Sports Bureau... Completed 31-of-46 passes for 365 yards with four touchdowns and zero interceptions with a passer rating of 120.3 in a division-clinching win at PHI (12/26). Added to his single-season team records in 300-vard passing games (seven). Was his third four-touchdown game of the season, tying Jurgensen (three in 1964 and 1967) for the most in a single season by a Redskins guarterback since 1960. Tied Robert Griffin III for the longest streak of 100.0-plus passer rating games (five in 2012) by a Redskins quarterback since 1960... Completed 12-of-15 passes for 176 yards with three touchdowns and no interceptions for a passer rating of 155.1 in regular season finale at DAL (1/3) before exiting in the second quarter. Became the first player in team history to throw three touchdowns in the first quarter of a game. Broke Jay Schroeder's team record for passing yards in a single season (4,109 in 1986) on a 28-yard pass to wide receiver Jamison Crowder. Extended his streak of games with a touchdown pass to 16, passing Joe Theismann (15 in 1982-83) for sole possession of the second-longest streak in team history and becoming the first player in team history to throw a touchdown in all 16 games in a season since the adoption of the 16-game schedule in 1978. Was his sixth consecutive game with a passer rating of 100.0 or better, the longest streak by a Redskins quarterback in records available back to 1960. Earned NFC Offensive Player of the Month for December... Completed 29-of-46 passes for 329 yards with one passing touchdown and one rushing touchdown in his first postseason start in NFC Wild Card Round vs. GB (1/10). Became the first Redskins quarterback to throw for a touchdown and run for a touchdown in a single postseason game. Also tied Todd Collins' franchise record for completions in a postseason game (29, NFC Wild Card Round at Seattle on Jan. 5, 2008).

#### 2014 (REDSKINS)

Set career highs in games played (six), games started (five), pass attempts (204), completions (126), passing yards (1,710), passing touchdowns (10) and rushing attempts (seven) in 2014... Active but did not play at HOU (9/7)... Entered in relief vs. JAX (9/14) and completed 22-of-33 passes of 250 yards with two touchdowns and a 109.4 passer rating en

# 8 KIRK COUSINS

route to a 41-10 win. Completed his first 12 passes, the longest consecutive completion streak of his career, exceeding his 10 consecutive completions vs. DAL in 2013... Started at PHI (9/21) and completed 30-of-48 passes for 427 yards with three touchdowns and a passer rating of 103.4. Recorded career highs in completions (30), passing yards (427) and passing touchdowns (three). Was the first 400-yard passing day of his career and the first by a Redskins guarterback since Donovan McNabb vs. Houston on Sept. 19, 2010 (426). Earned FedEx Air Player of the Week honors for his performance... Completed 19-of-33 passes for 257 yards with one touchdown and four interceptions in a start vs. NYG (9/25)... Started vs. SEA (10/6) and completed 21-of-36 passes for 283 yards with two touchdowns and no interceptions with a passer rating of 102.0... Started and completed 24-of-38 passes for 354 yards with two touchdowns at ARI (10/12)... Started vs. TEN (10/19) and completed 10-of-16 passes for 139 yards in one half of action... Active but did not play at DAL (10/27)... Inactive at MIN (11/2), vs. TB (11/16), at SF (11/23), at IND (11/30), vs. STL (12/7) and at NYG (12/14)... Active but did not play vs. PHI (12/20) and vs. DAL (12/28).

#### 2013 (REDSKINS)

Appeared in five games, starting the final three of the season... Active but did not play vs. PHI (9/9), at GB (9/15), vs. DET (9/22), at OAK (9/29), at DAL (10/13) and vs. CHI (10/20)... Completed 5-of-9 passes for 48 yards with two interceptions in reserve at DEN (10/27)... Active but did not play vs. SD (11/3), at MIN (11/7), at PHI (11/17), vs. SF (11/25) and vs. NYG (12/1)... Completed 7-of-16 passes for 59 yards in reserve vs. KC (12/8)... Started at ATL (12/15), completing 29-of-45 passes for 381 yards and three touchdowns, all career highs. Became the first Redskins quarterback in the Super Bowl era to throw for 300 vards in each of his first two career starts, according to the Elias Sports Bureau. Threw for 248 yards in the first half, the most in a first half by a Redskins quarterback since Mark Rypien threw for 259 yards in the first two quarters vs. Atlanta on Nov. 10, 1991... Started and completed 21-of-36 passes for 197 yards with one touchdown and one interception vs. DAL (12/22). Also posted two rushing attempts for 10 yards... Started and completed 19-of-49 passes for 169 yards at NYG (12/29).

#### 2012 (REDSKINS)

Played in three regular season games with one start and saw his first postseason action... Was active but did not play as the second quarterback in a season-opening win at NO (9/9), at STL (9/16), vs. CIN (9/23) and at TB (9/30)... Saw his first action vs. ATL (10/7), entering in relief of the injured Robert Griffin III in the third guarter and completing 5-of-9 passes for 111 yards with a touchdown and two interceptions. His first career pass attempt was a four-yard completion to wide receiver Joshua Morgan. In the fourth quarter, he threw the first touchdown pass of his career, finding Santana Moss for a 77-yard touchdown. With the pass, the Redskins became the first team since the 1941 Chicago Cardinals to have two rookie quarterbacks each throw a touchdown pass of 75+ yards in the same season... Active but did not play vs. MIN (10/14), at NYG (10/21), at PIT (10/28), vs. CAR (11/4), vs. PHI (11/18), at DAL (11/22) and vs. NYG (12/3)... Led the first fourth-quarter comeback of his career, replacing Griffin III in the final two minutes of a win vs. BAL (12/9). Led an eight-point fourth-quarter comeback, making the Redskins the first team since the 1970 AFL-NFL merger to have two different rookie quarterbacks lead fourth-quarter comeback wins in the same season. Hit Pierre Garçon for an 11-yard touchdown and then converted the game-tying two-point conversion on a quarterback draw, marking the first time in team history that the Redskins had scored a two-point conversion to send a game to overtime. The comeback was named the NFL GMC Never Say Never Moment of the Week...

Made his first career start in a win at CLE (12/16), completing 26-of-37 passes for 329 yards with two touchdowns, all career highs. He and Griffin III became the first duo to each have started a game for the Redskins as rookies in the same season since Heath Shuler and Gus Frerotte in 1994. With Cousins' victory in Week 15 and Griffin III's win in Week 1, the Redskins became the first team in a non-strike season to have two different rookie guarterbacks win their first career starts in the same season since rookies John Elway and Gary Kubiak won their starting debuts with the Denver Broncos in 1983. The game was Cousins' first 300-yard passing performance, as the Redskins became the first team in NFL history to have two different rookie quarterbacks post 300yard passing games in the same season. Won Pepsi NFL Rookie of the Week and GMC Never Say Never Moment of the Week for his efforts... Active but did not play at PHI (12/23) and vs. DAL (12/30)... Completed three-of-10 passes for 31 yards in relief of an injured Griffin III in the NFC Wild Card Round vs. SEA (1/6).

#### COLLEGE

Appeared in 45 games, starting 39 of his last 40 contests, completing 723-of-1,128 passes (64.1 percent) for 9,131 yards, 66 touchdowns and 30 interceptions... Gained 9,004 yards on 1,239 plays, an average of 7.3 yards per snap and 200.1 yards per game... Graduated as the school record-holder with 66 career touchdown passes, topping the previous mark of 61 by Jeff Smoker (2000-03)... Exited Michigan State ranking tenth on the Big Ten Conference all-time touchdown passes list (66)... His 25 touchdown passes in 2011 broke the old school season record of 22 by Drew Stanton in 2005... Threw for at least two touchdowns in 19 starts... Set school record for career pass completions (723)... His 34 completions vs. Notre Dame in 2011 were one shy of Smoker's school single-game record (35 vs. Ohio State in 2003)... One of seven players in school history to complete at least 60 percent of his passes for MSU, as his pass completion percentage of 64.1 was second in school history and tied for seventh in Big Ten Conference history... Established a Michigan State career-record with a 146.1 pass efficiency rating, topping the old mark of 142.3 by Gene Glick (1946-49)... Broke school record with 9,004 yards in total offense for his career... Was only the second player in Spartan history to be named team captain as a sophomore and the first since 1949... Set the school career record with 26 games throwing for at least 200 yards... As of 2011, was one of only 16 players in the history of the university to earn Academic All-Big Ten Conference honors all four seasons.

# COMMUNITY


Has used his platform to improve the lives of people in the D.C. area and worldwide... Worked closely with International Justice Mission in 2015, selling "You LIke That!" T-shirts to benefit the human rights organization that rescues victims of violence, sexual exploitation, slavery and human trafficking. Proceeds from shirt sales resulted in more than \$40,000 for the organization... Distributed hats and coats as part of the Share the Warmth event presented by Macy's and acted as a celebrity waiter at a special dinner event to raise money for Ryan Kerrigan's Blitz for the Better foundation in 2015. Also played alongside fans at the inaugural Redskins Golf Classic... In 2014, volunteered at Tyler's Kids Outreach Football Camp and Extreme Recess events at Redskins Park... Waited tables at Ryan Kerrigan's 2014 Blitz for the Better Foundation fundraising events. Also helped raise funds for breast cancer research and services for the American Cancer Society at the SACK Cancer Gala in 2014... Frequently serves as a guest speaker at churches around the country... Has fosterered dogs from the "Doodle Rescue" and "Friends

# B KIRK COUSINS

of Homeless Animals" organizations, giving homeless dogs a home until they find permanent families... Annually holds a summer youth football camp in his hometown (more information at KirkCousins.org).

#### PERSONAL

In the 2013 offseason, published his first book, "Game Changer: Faith, Football, & Finding Your Way"... Attended Holland (Mich.) Christian H.S., where he lettered in football, baseball and basketball... Earned All-Ottawa-Kent Conference honors as a quarterback for the football team, as a pitcher for the baseball squad and as a shooting guard for basketball... Was a three-star prospect by Rivals.com, which rated him Michigan's 27th-best overall prospect... Finished prep



career completing 198-of-366 passes for 3,204 yards, 40 touchdowns and 18 interceptions in 16 games, with at least three touchdown passes in nine of those contests... In 2006, was an all-state and academic all-state honorable mention choice by the Michigan High School Football Coaches Association, as he went on to set 35 school game-, season- and career-records en route to garnering Area Player of the Year accolades... That season, he completed 130-of-231 throws (.563) for 2,088 yards, 28 touchdowns and 10 interceptions as a senior, leading the Maroons to a program-best 7-3 record while qualifying for the playoffs for the first time in school history... Graduated from Michigan State in December 2011 with a 3.68 grade point average, majoring in Kinesiology... Participated in the Spartan Buddies program, volunteering in the pediatric ward at Sparrow Hospital in Lansing and in the Athletes in Action sports ministry... Served as the color analyst on the Big Ten Network broadcast of Michigan State's Green-White Spring Game from 2013-15... Son of MaryAnn and Don Cousins... Father is a minister and mother is a flight attendant... Brother, Kyle, lettered four times as a pitcher at Calvin College (Grand Rapids, Mich.)... Married his wife, Julie, in the 2014 offseason... Born Aug. 19, 1988.

# 8 KIRK COUSINS

# YEAR-BY-YEAR STATS

PASSI	NG											
Year	Team	G	GS	Att	Comp	Pct	Yds	Yd/A	TD	Int	Lg	Rate
2012	Was	З	1	48	33	68.8	466	9.7	4	З	77t	101.6
2013	Was	5	3	155	81	52.3	854	5.5	4	7	32	58.4
2014	Was	6	5	204	126	61.8	1710	8.4	10	9	81t	86.4
2015	Was	16	16	543	379	69.8	4166	7.7	29	11	78t	101.6
2016	Was	14	14	542	366	67.5	4360	8	23	10	80t	98.3
Career		44	39	1492	985	66	11556	7.7	70	40	81t	93.8
RUSHI	NG											
Year	Team	Att	Yds	Avg	Lg	TD						
2012	Was	З	22	7.3	17	0						
2013	Was	4	14	3.5	6	0						
2014	Was	7	20	2.9	12	0						
2015	Was	26	48	1.8	13t	5						
	Was	29	66	2.3	19t	2						
2016	1140											

#### ADDITIONAL

Fumbles-Lost: 1-0 in 2012, 3-1 in 2015 300-Yard Passing Games: 1 (1 in 2015)

Record as Starter: 18-20-1 (0.474) career; 18-20-1 (0.474) with Redskins Fumbles-Lost: 1-0 in 2012, 3-2 in 2013, 2-2 in 2014, 9-3 in 2015, 9-3 in 2016 **300-Yard Passing Games:** 18 (1 in 2012, 1 in 2013, 2 in 2014, team-record 7 each in 2015 and 2016)

Fourth Quarter Comeback Wins: 6 (12/9/12 vs. BAL; 10/4/15 vs. PHI; 10/25/15 vs. TB; 9/25/16 at NYG; 10/2/16 vs. CLE; 12/11/16 at PHI] Overtime Wins: 1 (12/9/12 vs. BAL)

# **POSTSEASON STATS**

Year	Team	G	GS	Att	Comp	Pct	Yds	Yd/A	TD	Int	Lg	Rate
2012	Was	1	0	10	3	30.0	31	3.1	0	0	15	40.0
2015	Was	1	1	46	29	63.0	329	7.2	1	0	38	91.7
Career		2	1	56	32	57.1	360	6.4	1	0	38	82.4
RUSHII	VG											
Year	Team	Att	Yds	Avg	Lg	TD						
2012	Was	1	0	0.0	0	0						
2015	Was	2	2	1.0	Зt	1						
		3	2	0.7	3t	1						

# **CAREER HIGHS**

SINGLE-GAME	
Pass Attempts:	56, at Cincinnati (10/30/16)
Pass Completions:	41, at Dallas (11/24/16)
Yards Passing:	458, at Cincinnati (10/30/16)
Long (Passing):	81t, at Philadelphia (9/21/14)
Passing TD:	4, three times, last at PHI (12/26/15)
Passer Rating:	158.3, vs. New Orleans (11/15/15)
Carries:	4, at Chicago (12/13/15)
Rushing Yards:	22, at Cleveland (12/16/12)
Long (Rushing):	19t, at Detroit (10/23/16)
Rushing Touchdowns:	1, seven times*, last at Arizona (12/4/16)
	*Regular season

# SU'A CRAVENS



## DOB: July 7, 1995 // Vista Murrieta H.S. (Murrieta, Calif.)

#### MILESTONES

NFL debut: 9/12/16 (vs. PIT)... First INT: 9/25/16 (at NYG, Eli Manning)

# TRANSACTIONS

Originally selected by the Washington Redskins in the second round (53rd overall) of the 2016 NFL Draft.

## YEAR-BY-YEAR

#### 2016 (REDSKINS)

Made NFL debut vs. PIT (9/12), contributing four tackles (three solo)... Recorded three tackles (two solo) vs. DAL (9/18)... Notched three tackles (one solo), two passes defensed and the game-clinching interception in a win at NYG (9/25), earning NFL Castro Edge Clutch Performer honors for the week. At 21 years and 80 days old, became the youngest member of the Redskins to record an interception since Tom Carter on Nov. 14, 1993 (21 years, 70 days), according to Pro Football Reference... Made first career start as a linebacker/safety hybrid in a win vs. CLE (10/2). Recorded three tackles (two solo) and a pass defensed prior to exiting the game with a concussion... Inactive at BAL (10/9) and vs. PHI (10/16)... Recorded a solo tackle at DET (10/23)... Recorded two solo tackles including his first career sack and a pass defensed in a tie against CIN (10/30) in London... Tallied five tackles (two solo) in a win vs. MIN (11/13)... Posted five tackles (three solo) in a win vs. GB (11/20)... Added two solo tackles vs. DAL (11/24)... Registered four solo tackles at ARI (12/4)... Made one solo tackle prior to exiting with an injury in a win at PHI (12/11)... Inactive with an upper arm injury vs. CAR (12/19).

#### COLLEGE

Played collegiately at USC from from 2013-15, appearing in 40 games for the Trojans. Recorded 206 tackles (133 solo, 33.5 for loss), 16 pass breakups, 10.0 sacks, nine interceptions (one returned for a touchdown) and three forced fumbles during his collegiate career... Earned first-team All-Pac-12 honors at two different positions, being selected at defensive back as a sophomore in 2014 and as a linebacker in 2015... Transitioned to linebacker in 2015 and was a semifinalist for the Bednarik and Butkus awards after starting all 14 games as a 20-year-old team captain. Posted 86 tackles (46 solo, 15.0 for loss), six pass breakups, five sacks, two interceptions and two forced fumbles... Had 68 tackles (17 for loss), five sacks and a team-best three interceptions (with one touchdown) as a sophomore, earning third-team AP All-American honors... Started 13 games as a consensus Freshman All-American in 2013, posting 52 tackles, four interceptions, one forced fumble and one fumble recovery.

# PERS<u>ONAL</u>

Attended Vista Murrieta H.S. in Murrieta. Calif., where he was one of the most decorated high school athletes in the country as a linebacker, running back and wide receiver...Small sample of honors included USA Today All-USA Defensive Player of the Year, Parade All-American, ESPN 150, Rivals 100, Scout 100, Gatorade California Player of the Year, All-CIF Inland Division Defensive MVP and Los Angeles Times all-area team, among numerous others... Posted 97 tackles, eight sacks, three interceptions, two fumble recoveries, four forced fumbles and three blocked punts on defense as a senior and also caught 21 passes for 342 yards with eight touchdowns and ran for 200 yards on 17 carries with six touchdowns on offense, helping team to 13-1 record... Comes from an athletic family that includes his brother Siaki (former Hawaii defensive lineman), sister Malia (former women's basketball player at Hawaii and USC), cousin Jordan Cameron (NFL tight end), cousin Brynn Cameron (former women's basketball player at USC), cousin Colby Cameron (former Louisiana Tech quarterback), grandfather Jack Cameron (former basketball and baseball player at BYU) and distant cousin Manti Te'o (NFL linebacker)... Majored in policy, planning and development major at USC... Son of Kevin and Yolanda Cravens... Born July 7, 1995.

# YEAR-BY-YEAR STATS

DEFENSE										
Team	G	GS	Tack	Solo	Sack	INT	PD			
Was	11	З	33	23	1	1	5			
	11	з	33	23	1	1	5			
	Team	Team G Was 11	Team G GS Was 11 3	Team G GS Tack Was 11 3 33	TeamGGSTackSoloWas1133323	TeamGGSTackSoloSackWas11333231	TeamGGSTackSoloSackINTWas113332311			



# **JAMISON CROWDER**

R 5-8 // 182 2nd NFL Season // Duke

# DOB: June 17, 1993 // Monroe (N.C.) H.S.

## MILESTONES

NFL debut: 9/13/15 (vs. MIA)... First reception: 9/13/15 (vs. MIA, caught for no gain from Kirk Cousins)... First rush: 9/13/15 (vs. MIA, 2 yards)... First receiving TD: 11/15/15 (vs. ND, 11 yards from Kirk Cousins)... First 100-yard receiving game: 1/3/16 (at DAL, 109 yards)... First PR TD: 10/9/16 (at BAL, 85 yards)

# TRANSACTIONS

Originally selected by the Washington Redskins in the fourth round (105th overall) of the 2015 NFL Draft.

#### PRO

Enters 2016 having previously appeared in 16 games with six starts as a rookie in 2015, as he recorded 59 receptions for 604 yards with two receiving touchdowns in his first NFL season... Franchise record holder for receptions by a rookie (59 in 2015).

## YEAR-BY-YEAR

#### 2016 (REDSKINS)

Caught six passes for 58 yards vs. PIT (9/12)... Caught a team-high six passes for 39 yards with a touchdown and also recorded a career-long 21-yard punt return vs. DAL (9/18)... Gained 78 yards on four receptions in a win at NYG (9/25), including a career-long 55-yard touchdown reception to give him touchdowns in consecutive games for the first time in his career. Also recorded a career-long 50-yard punt return, the longest punt return by a member of the Redskins since Richard Crawford's 64-yard return on Dec. 9, 2012... Caught two passes for 21 yards in a win vs. CLE (10/2)... Gained 35 yards on three receptions and returned two punts for 89 yards, including a career-long 85-yard return for touchdown in a win at BAL (10/9). Earned NFC Special Teams Player of the Week for his performance, as his punt return for touchdown was the Redskins' first since Oct. 26, 2008 (Santana Moss, 80 yards at Detroit). Snapped a streak of 124 regular season games without a punt return for touchdown for the Redskins, which had been the longest active streak in the NFL. At 23 years and 114 days old, became the youngest member of the Redskins to return a punt for a touchdown since Brian Mitchell (23 years, 35 days) at Cincinnati on Sept. 22, 1991... Caught three passes for 52 yards and recorded his career-high third touchdown reception of the season in a win vs. PHI (10/16)... Recorded season highs with seven receptions for 108 yards at DET (10/23)... Caught a career-high nine receptions for 107 yards with one touchdown in a tie against CIN (10/30) in London. Became the first member of the Redskins with consecutive 100-yard receiving games since DeSean Jackson in Weeks 8-9 of the 2014 season... Recorded four receptions for 37 yards with a touchdown in a win vs. MIN (11/13). With his first catch - a four-yard touchdown reception - he became the sixth member of the Redskins to record 100 receptions across the first two seasons of an NFL career (Gary Clark, Rod Gardner, Art Monk, Charlie Brown and Chris Cooley]. He accomplished the feat in his 25th game, becoming the third-fastest in team history to catch 100 passes in the first two seasons of an NFL career (Clark, 22; Brown, 23). Also recorded a career-long seven-yard rushing attempt in the contest... Gained 102 yards on three receptions, including a

44-yard touchdown, in a win vs. GB (11/20). His 34.0-yard average set a career high and was the best by a member of the Redskins with at least three receptions since Matt Jones in Week 10 of the 2015 season (43.7). Helped the Redskins finish with two 100-yard receivers (Pierre Garçon and Jamison Crowder) and a 100-yard rusher (Robert Kelley) in a single game for the first time since Sept. 12, 1999 vs. Dallas (Michael Westbrook, Albert Connell and Stephen Davis)... Gained 88 yards on eight receptions at DAL (11/24)... Caught three passes for 42 yards with a 26-yard touchdown at ARI (12/4). Became the first member of the Redskins to post seven receiving touchdowns in a season within the first two years of an NFL career since Chris Cooley (seven in 2005)... Caught two passes for 37 yards in a win at PHI (12/11)... Caught four passes for 24 yards vs. CAR (12/19).

#### 2015 (REDSKINS)

Played in all 16 games as a rookie, making six starts. Set Redskins rookie record with 59 receptions on the season, gaining 604 yards with two receiving touchdowns... Also gained 158 yards on 30 punt returns during the year... Made NFL debut vs. MIA (9/13), returning two punts for 23 yards (11.5 avg.), rushing once for two yards and catching a pass for no gain... Caught one pass for seven yards vs. STL (9/20)... Recorded then-career highs in receptions (six) and receiving yards (45) at NYG (9/24)... Posted then-career highs in receptions (seven) and receiving yards (65) vs. PHI (10/4), becoming the first Redskins rookie to lead the team in receiving yards in a game since tight end Jordan Reed in Week 8 of the 2013 season... Earned first career start at ATL (10/11), notching career highs in receptions (eight) and receiving yards (87) for a third straight week... Caught four passes for 40 yards at NYJ (10/18)... Started and gained 48 yards on five receptions in the largest comeback win (24 points) in team history vs. TB (10/25)... Gained 50 yards on a team-high six receptions at NE (11/8)... Recorded his first career touchdown on an 11-yard pass from Kirk Cousins in win vs. NO (11/15). Finished the game with 60 yards on four receptions... Caught one pass for five yards at CAR (11/22)... Caught two passes for 12 yards and also recorded a career-long 16-yard punt return in a win vs. NYG (11/29)... Gained 29 yards on three receptions vs. DAL (12/7)... Caught one pass for 13 vards in a win at CHI (12/13)... Gained 21 yards on three receptions in a win vs. BUF (12/20)... Caught two passes for 13 yards in a division-clinching win at PHI (12/26). Also recorded his second two-point conversion of the season, tying Darnerien McCants (two in 2003) for the most in a single season in team history... Caught five passes for a career-high 109 receiving yards, his first career 100yard receiving game, in regular season finale at DAL (1/3). Finished season with 59 receptions, passing Art Monk (58 in 1980) for the most by a rookie in team history and the second-most by a member of the Redskins in his first NFL season, trailing Gary Clark (72 in 1985). Recorded his second receiving touchdown of the season in the first guarter, becoming the first Redskins rookie wide receiver with multiple receiving touchdowns in a season since Rod Gardner in 2001... Caught three passes for 15 yards in NFC Wild Card Round vs. GB (1/10).

# 80 JAMISON CROWDER

# COLLEGE

Played collegiately at Duke from 2011-14, catching 283 passes for 3,641 receiving yards and 23 receiving touchdowns in 52 games with 40 starts. Also rushed 21 times for 135 yards and one touchdown, returned 44 kickoffs for 930 yards and returned 65 punts for 869 yards and four punt return touchdowns... Amassed 5,575 career all-purpose yards and scored 168 points on 28 touchdowns... Earned firstteam All-ACC honors at both receiver and return specialist in 2013 and 2014... Was a six-time ACC Player of the Week selection... Finished career ranking second in Duke history in receiving yards, all-purpose yards, punt return yards, and third in touchdown receptions... Served as team captain as a senior in 2014, starting all 13 games and catching 85 passes for 1,044 yards with six receiving touchdowns and returning 22 punts for 280 yards with two punt return touchdowns... Set an ACC record with 108 receptions in 2013.

## PERSONAL

Attended Monroe (N.C.) H.S., where he helped Monroe to a three-year record of 29-10 with three state playoff berths... Rushed for 641 yards and 11 touchdowns as a senior, also catching 41 passes for 790 yards and nine touchdowns in addition to posting four returns for scores... Was a 2010 first-team all-state (1A) choice by NCPreps.com and the Rocky River Conference Offensive Player of the Year... Participated in the 74th annual Shrine Bowl of the Carolinas played in December 2010... Also participated in basketball and track and field. Helped Monroe to a 32-1 record and the 2010 1A state basketball championship... Graduated from Duke in December, 2014 with a degree in in sociology while minoring in African and African American studies... Son of Brenda and James Crowder... Born June 17, 1993.

# COMMUNITY

In 2015, visited active-duty service members and Wounded Warriors at the USD Warrior and Family Center in Bethesda, Md., for the second annual Military Appreciation BBQ... Assembled care packages for domestic violence victims at the Fear 2 Freedom event at Redskins Park... Played alongside fans at the inaugural Redskins Golf Classic... Welcomed 1,100 children into the Redskins locker room at FedExField to meet Santa and take home toys for Christmas at Skins Santa Shoppe... Played interactive games and had lunch with 500 children and teens at the TAPS Good Grief Camp over 2015 Memorial Day weekend.

# YEAR-BY-YEAR STATS

#### RECEIVING

Year	Team	GP	GS	Rec	Yds	Avg	Lg	TD	
2015	Was	16	6	59	604	10.2	44	2	
2016	Was	14	7	64	828	12.9	55t	7	
Career		30	13	123	1432	11.6	55t	9	
RUSHI	NG								
Year	Team	GP	GS	Att	Yds	Avg	Lg	TD	
2015	Was	16	6	2	2	1	2	0	
2016	Was	14	7	2	-2	-1	7	0	
Career		30	13	4	0	0	7	0	
PUNT	RETURI	V							
Year	Team	PR	Yds	Avg	Lg	TD			
2015	Was	30	158	5.3	16	0			
2016	Was	22	288	13.1	85t	1			
Career		52	446	8.6	85t	1			

#### KICK RETURN

		-				
Year	Team	KR	Yds	Avg	Lg	TD
2016	Was	D	Ο	-	-	0
Career		1	13	13	13	0

#### ADDITIONAL

Fumbles-Lost: 3-1 in 2015, 2-1 in 2016 Passing: 0-for-1 in 2015

# POSTSEASON STATS

RECEIVING										
Year	Team	GP	GS	Rec	Yds	Avg	Lq	TD		
2015	Was	1	1	З	15	5.0	6	Ο		
Career		1	1	3	15	5.0	6	0		
PUNT RETURN										
Year	Team	PR	Yds	Avg	Lg	TD				
2015	Was	1	5	5.0	5	D				
Career		1	5	5.0	5	0				

# CAREER HIGHS

#### SINGLE-GAME

R R R

Pi Pi Pi

eceptions:	9, at Cincinnati (10/30/16)
eceiving Yards:	109, at Dallas (1/3/16)
eceiving TD:	1, many times, last at Arizona (12/4/16)
unt Returns:	5, vs. St. Louis (9/20/15)
unt Return Yards:	89, at Baltimore (10/9/16)
unt Return TD:	1, at Baltimore (10/9/16)



# **VERNON DAVIS**

6-3 // 248 11th NFL Season // Maryland

### DOB: Jan. 31, 1984 // Dunbar H.S. (Washington, D.C.)

# HONOR ROLL

Two-time Pro Bowl selection (2009, 2013 seasons) Second-team All-Pro (2013) NFL Top 100 Players

>> No. 88 in 2010, 43 in 2011, 38 in 2012, 51 in 2013

## MILESTONES

NFL debut: 9/10/06 (at ARI)... First NFL start: 9/10/06 (at ARI)... Redskins debut: 9/12/16 (vs. PIT)... 100th career game: 12/2/12 (at STL)... 100th career start: 12/16/12 (at NE)... First reception: 9/10/06 (at ARI, 31-yard TD from Alex Smith)... First receiving TD: 9/10/06 (at ARI, 31 yards from Alex Smith)... First 100-yard receiving game: 11/8/09 (vs. TEN, 102 yards)... First multi-TD game: 9/27/09 (at MIN, two)... First postseason TD: 1/14/12 (vs. N0, 49 yards from Alex Smith)... First 100-yard postseason game: 1/14/12 (vs. ND)... 50th career receiving TD: 12/1/13 (vs. STL, 17 yards from Colin Kaepernick)

## TRANSACTIONS

Originally selected by the San Francisco 49ers in the first round (sixth overall) of the 2006 NFL Draft... Re-signed with the 49ers on September 11, 2010... Traded to the Denver Broncos on November 2, 2015... Signed with the Washington Redskins as an unrestricted free agent on March 31, 2016.

#### PRO

Enters 2016 having previously appeared in 148 regular season games with 140 starts from 2006-15... Recorded 461 receptions for 5,841 yards (12.7 avg.) with 55 receiving touchdowns with the 49ers and Broncos during his first 10 NFL seasons... Joined the Redskins in 2016 offseason with 11 playoff appearances to his credit with nine starts, recording 27 receptions for 600 yards (22.2 avg.) with seven receiving touchdowns in those contests... Enters 2016 ranked seventh all-time among NFL tight ends with 55 career touchdowns. Is also the only tight end in NFL history as of 2015 to post 13 or more receiving touchdowns in multiple seasons.... Departed San Francisco as the franchise's all-time tight end leader in receptions (441), receiving yards (5,640) and touchdowns (55).

# YEAR-BY-YEAR

#### 2016 (REDSKINS)

Made Redskins debut vs. PIT (9/12), catching one pass for 20 yards... Gained 51 yards on five receptions vs. DAL (9/18) in his 150th career regular season games... Contributed on offense in a win at NYG (9/25)... Gained eight yards on one reception in a win vs. CLE (10/2). .. Caught three passes for 15 yards in a win at BAL (10/9)... Caught two passes for 50 yards in a win vs. PHI (10/16), including a 13-yard touchdown reception and a 37-yard gain. The touchdown was his first with Washington and his first since Week 1 of the 2014 season... Set then-season highs with six catches for 79 yards at DET (10/23). Became the 13th tight end in NFL history to record 6,000 career receiving yards... Contributed five receptions for 93 yards in a tie against CIN (10/30) in London. Passed Jeremy Shockey (6,143) for 12th-most receiving yards by a tight end in NFL history... Caught three passes for 66 yards with a touchdown in a win vs. MIN (11/13). His 38-yard touchdown was his longest scoring play since a 52yard touchdown reception in Week 15 of the 2013 season as a member of the 49ers... Contributed in the team's win vs. GB (11/20)... Caught five passes for 68 yards at DAL (11/24)... Started his 150th career regular season game at ARI (12/4), recording five receptions for 47 yards. Passed Steve Jordan (6,307) for 11th-most receiving yards by a tight end in NFL history... Caught one pass in a win at PHI (12/11), tying Steve Jordan (498) for 14th on the NFL's list of career receptions by a tight end... Caught four passes for 23 yards vs. CAR (12/19), becoming the 12th tight end in NFL history to reach 500 career receptions.

#### 2015 (49ERS/BRONCOS)

Recorded 38 catches for 395 yards (10.4 avg.) in 15 games with nine starts with Denver and San Francisco... Caught 18 passes for 194 yards (10.8 avg.) in his first eight games of the season with the 49ers before being traded to Denver on Nov. 2... Made his Broncos debut at IND (11/8)... Started his first game with the Broncos and led with the team with 68 receiving yards on six catches (11.3 avg.) at CHI (11/22)... Tallied seven catches for 74 yards (10.6 avg.) vs. OAK (12/13)... Played in Denver's AFC Divisional Playoff Game vs. PIT (1/17) and AFC Championship Game vs. NE (1/24)... Started for the Broncos in Super Bowl 50 victory vs. CAR (2/7).

#### 2014 (49ERS)

Started all 14 games in which he played, tallying 26 catches for 245 yards (9.4 avg.) with two touchdowns... Posted season highs in receptions (four), receiving yards (44) and receiving touchdowns (two) in Week 1 win vs. DAL (9/7)... Passed Brent Jones for the most receptions by a tight end in 49ers' franchise history vs. WAS (11/23).

#### 2013 (49ERS)

Selected to second career Pro Bowl after starting all 15 games in which he played plus three postseason contests... Ended the regular season with 52 receptions for 850 yards (16.3 avg.) with 13 touchdowns... Became the only tight end in NFL history to post multiple seasons with 13-plus touchdowns... Named second-team All-Pro... Delivered a career-best receiving game with eight receptions for 180 yards with two touchdowns vs. ARI (10/13)... Posted a touchdown of 60-plus yards in consecutive games in Weeks 5-6 vs. HOU (10/6) and vs. ARI (10/13)... Recorded a career-long streak of consecutive games with a touchdown reception (five) in Weeks 11-15... Held without a touchdown in only four regular season games... Recorded five receptions for 54 yards (10.8 avg.) with two touchdowns in three playoff games, helping the 49ers return to the NFC Championship game for a third straight season.

#### 2012 (49ERS)

Played a key role in helping San Francisco to berth in Super Bowl XLVII... Finished the regular season with 41 catches for 548 yards (13.4 avg.) with five touchdowns in 16 starts... Caught four of his five touchdowns in the first three weeks of the season, including a two-touchdown performance vs. DET (9/16)... Tallied his 10th career 100-yard outing with five receptions for 106 yards vs. BUF (10/7)... Registered 12 receptions for 254 yards (21.2 avg.) with one touchdown in three postseason games... Posted six receptions for 104 yards (17.3 avg.) in Super Bowl vs. BAL.

#### 2011 (49ERS)

Finished the regular season with 67 catches for 792 yards

# 85 VERNON DAVIS

(11.8 avg.) with six touchdowns in 16 starts... Started two postseason games as the 49ers made an NFC Championship game berth... Notched three consecutive 100-yard receiving games in Week 17 and the first two rounds of the playoffs. Stretch included eight catches for 118 yards at STL (1/1), seven catches for 180 yards and two touchdowns in NFC Divisional Round vs. NO (1/14), and three receptions for 112 yards with two touchdowns in NFC Championship vs. NYG (1/22)... Posted 10 receptions for 292 yards (29.2) with four touchdowns in two postseason games – a receiving yardage total that was the most by a tight end in their first two postseason games in NFL history according to the Elias Stats Bureau.

#### 2010 (49ERS)

Led San Francisco in receptions (56), receiving yards (914), receiving average (16.3) and touchdowns (seven) during his 16 starts... Recorded season-high eight receptions at SEA (9/12)... Registered a touchdown reception in four straight games across Weeks 4-7... Posted a pair of 10D-yard outings vs. PHI (10/10) and at GB (12/5)... Registered 25th career touchdown vs. OAK (10/17).

#### 2009 (49ERS)

Selected to his first career Pro Bowl after posting career bests in receptions, yards and touchdowns... Ranked fifth amongst NFL tight ends with 78 receptions for 965 yards [12.4 avg.] with 13 touchdowns... His 13 receiving touchdowns led all tight ends and tied Larry Fitzgerald and Randy Moss for the most in the NFL that season... Opened all 16 games for a second consecutive season... Notched three 100-yard receiving games and finished with 78 total points... Logged a career-best three touchdowns on seven receptions for 93 yards at HOU [10/25]... Had a touchdown in four straight games in Weeks 11-14... Tied the then-NFL single-season record for touchdown receptions by a tight end at STL [1/3].

#### 2008 (49ERS)

Started all 16 games for the first time in his career and recorded 31 catches for 358 yards (11.5 avg.) with two touchdowns.

#### 2007 (49ERS)

Davis started all 14 games in which he played and finished the season with 52 receptions for 509 yards (9.8 avg.) with four touchdowns.

#### 2006 (49ERS)

Started 8-of-10 games played in his rookie season, missing six games with a knee injury... Finished his rookie campaign with 20 receptions for 265 yards (13.3 avg.) with three touchdowns... Made his first career start and recorded his first career touchdown on his first NFL touch (31-yard reception) at ARI (9/10).

# COLLEGE

Started 17-of-35 games at Maryland, totaling 83 receptions for 1,371 yards (16.5 avg.) with nine touchdowns... Chosen as a finalist for the Mackey Award (nation's top tight end) and named a consensus All-American and All-Atlantic Coast Conference selection following his junior campaign. Recorded 51 catches for 871 yards (17.1 avg.) with six touchdowns that season.

# PERSONAL

Attended Dunbar H.S. in Washington, D.C., where he started at tight end and safety and led his team to a 31-5 record... Chosen as a second-team All-USA selection by USA Today after catching 21 passes for 511 yards (24.3 avg.) with five touchdowns as a senior... Competed in the high jump... Opened an art gallery "Gallery 85" in 2012 and owns a Jamba Juice in Santa Clara... Named an honorary captain of the USA Curling Team at the 2010 Winter Olympics in Vancouver, B.C., attending the matches and serving as a team ambassador to help gain support for the sport.... Voted by teammates as the recipient of the Len Eshmont Award in 2009, the 49ers most prestigious annual honor, given to the player who best exemplifies the "inspirational and courageous play"... Younger brother, Vontae, is an NFL cornerback... Born Jan. 31, 1984, in Washington, D.C.

## COMMUNITY

During 2014 holiday season, teamed up with Capes4Heroes, a non-profit organization that designs capes for children with life threatening illnesses, at El Camino Hospital in Mountain View, Calif... Traveled to Afghanistan and Qatar with five fellow NFL players as part of the NFL-USO tour. Stopped at AI Udeid Air Force Base, 40 miles outside of Doha, Qatar, then traveled on to Bagram Air Force Base in Afghanistan... In March 2010, joined his younger brother, Vontae, and six other NFL players on a humanitarian trip to Uganda and Rwanda to distribute 22,000 hearing aids throughout African regions as part of the Pros for Africa organization... Hosted a football and mentoring clinic at Howard University with his brother in 2010... Founded the Vernon Davis Foundation for the Arts to promote art education and art appreciation among youth from disadvantaged backgrounds. The organization provides scholarships to dedicated art students and grants to deserving nonprofit programs.

# 85 VERNON DAVIS

# YEAR-BY-YEAR STATS

RECEIVING									
Year 2006 2007 2008 2010 2010 2011 2012 2013 2014 2015 2016 Career	Team SF SF SF SF SF SF SF SF/Den Was	GP 10 14 16 16 16 16 16 15 14 15 14 15 14 152	<b>GS</b> 8 14 16 16 16 15 14 9 12 <b>152</b>	Rec 20 52 31 78 56 67 41 52 26 38 41 <b>502</b>	Yds 265 509 358 965 914 792 548 850 245 395 521 <b>6362</b>	Avg 13.3 9.8 11.5 12.4 16.3 11.8 13.4 16.3 9.4 10.4 12.7 <b>12.7</b>	Lg 52t 31 57 73t 66t 44 53 64t 29t 43 44 73t	<b>TD</b> 3 4 2 13 7 6 5 13 2 0 2 <b>57</b>	
RUSHING									
Year 2006 2007 2008 2010 2011 2012 2013 2014 2015 2016 Career	Team SF SF SF SF SF SF SF SF SF/Den Was	GP 10 14 16 16 16 15 14 15 14 15 14 15	<b>GS</b> 8 14 16 16 16 16 15 14 9 12 <b>152</b>	<b>Att</b> 2 0 1 0 2 0 1 0 1 0 6	Yds 5 11 0 -5 0 4 0 15	Avg 2.5 11 0 -2.5 0 4 0 4 0 2.5	<b>Lg</b> 9 11 0 -2 0 4 0 4 0 11	<b>TD</b> 0 0 0 0 0 0 0 0 0 0 0 0 0 0 0 0 0 0 0	
<b>ADDITIONAL</b> <b>Fumbles-Lost:</b> 1-1 in 2006, 1-1 in 2007, 2-1 in 2008, 3-1 in 2011, 1-1 ir 2013 <b>FF-FR:</b> 0-1 in 2006, 0-1 in 2007, 0-1 in 2008									
POSTSEASON									
Year 2011 2012 2013 2015 Career	<b>Team</b> SF SF SF Den	<b>GP</b> 2 3 3 3 <b>11</b>	GS 2 3 1 9	Rec 10 12 5 0 <b>27</b>	Yds 292 254 54 0 <b>600</b>	Avg 29.2 21.2 10.8 0 <b>22.2</b>	Lg 73t 44 28t 0 <b>73t</b>	<b>TD</b> 4 1 2 0 <b>7</b>	

# **CAREER HIGHS**

#### SINGLE-GAME

Receptions: . Receiving Yards: Long (Receiving): Receiving TD:

10, vs. Tennessee (11/8/09) 180, vs. Arizona (10/13/13) 73t, at St. Louis (1/3/10) 3, at Houston (10/15/09) \* All listed career highs for regular season only



# **QUINTON DUNBAR**

**B** <sup>6</sup> 2

6-2 // 203 2nd NFL Season // Florida

### DOB: July 22, 1992 // Booker T. Washington H.S. (Miami, Fla.)

# MILESTONES

NFL debut: 10/4/15 (vs. PHI)... First INT: 11/29/15 (vs. NYG, Eli Manning)... First FF: 10/2/16 (vs. CLE, Malcolm Johnson)

# TRANSACTIONS

Originally entered the NFL with the Washington Redskins as a college free agent on May 11, 2015... Waived on September 5, 2015... Signed to the Redskins' practice squad on September 6, 2015... Signed to the Redskins' active roster on September 29, 2015.

# YEAR-BY-YEAR

#### 2016 (REDSKINS)

Contributed on special teams vs. PIT (9/12) and vs. DAL (9/18)... Recorded three solo tackles and an interception in a win at NYG (9/25). Also caught a 31-yard pass from punter Tress Way on a fake punt, the Redskins' first successful fake kick of any kind since Week 10 of the 2009 season. Became the first member of the Redskins to record a reception and an interception in the same game since Champ Bailey on Dec. 24, 2000... Started in a win vs. CLE (10/2), adding three tackles (two solo) and his first career fumble recovery... Tallied five solo tackles in a start in a win at BAL (10/9)... Added a solo tackle in a win vs. PHI (10/16)... Tallied three tackles (two solo) at DET (10/23)... Posted two solo tackles in a tie against CIN (10/30) in London... Added a solo tackle for loss in a win vs. MIN (11/13)... Contributed on defense and special teams in a win vs. GB (11/20)... Made a solo tackle at DAL (11/24)... Tied career high with two passes defensed at ARI (12/4)... Posted five solo tackles in a win at PHI (12/11)... Contributed a solo tackle, a sack and two passes defensed vs. CAR (12/19).

#### 2015 (REDSKINS)

Transitioned from wide receiver to cornerback in training camp, impressing coaches with his length and physicality... Appeared in 11 games with one start, recording 12 tackles (11 solo), five passes defensed and an interception. Also made his postseason debut... Spent first three weeks of the season on the practice squad... Signed to active roster in Week 4 and made his NFL debut on special teams vs. PHI (10/4)... Contributed on special teams at ATL (10/11)... Made defensive debut at NYJ (10/18), recording a pass defensed, in addition to contributing on special teams... Contributed on defense and special teams vs. TB (10/25)... Played on special teams vs. NE (11/8)... Inactive vs. NO (11/15)... Contributed on defense and special teams at CAR (11/22)... Recorded two solo tackles and the first interception of his career among his career-high two passes defensed in a win vs. NYG (11/29)... Posted two solo tackles vs. DAL (12/7) and in a win at CHI (12/13)... Registered a career-high four tackles (three solo) and a pass defensed in a win vs. BUF (12/20)... Notched two solo tackles and a pass defensed in a division-clinching win at PHI (12/26)... Inactive with quad injury at DAL (1/3)... Compiled a career-high five solo tackles and defensed two passes in NFC Wild Card Round vs. GB (1/10).

# COLLEGE

Played wide receiver collegiately at Florida from 2010-14, playing in 49 games with 33 starts and recording 111 career receptions for 1,500 yards with eight touchdowns... As a se-

nior in 2014, started eight of the 11 games in which he appeared, finishing second on the team with 21 receptions for 353 yards with two touchdowns... Started all 12 games as a junior in 2013, ranking second on the team with 40 catches for 548 yards... Played in 13 games, starting eight, as a sophomore in 2012, catching 36 passes for 383 yards and a team-high four touchdown receptions... As a freshman in 2011, started five of the 12 games in which he played, recording 14 receptions for 216 yards with two touchdowns... Made collegiate debut vs. Miami University in 2010 before redshirting.

# PERSONAL

Attended Booker T. Washington H.S. in Miami, where he was rated a four-star prospect and the No. 24 wide receiver in the country by Rivals.com... Recorded more than 500 receiving yards as a senior a year after catching 39 passes for 703 yards and seven touchdowns during his junior season... Named All-Dade First Team wide receiver in 2008... Received FSWA 4A All-State Honorable Mention in 2008... Son of Twanette Dunbar... Born July 22, 1992.

# COMMUNITY

Paid tribute to active duty members as well as veterans of the armed forces while touring Quantico Marine Base in Prince William County, Va. Visited active-duty service members and Wounded Warriors at the USO Warrior and Family Center in Bethesda, Md., for the second annual Military Appreciation BBQ... Assembled care packages for domestic violence victims at the Fear 2 Freedom event at Redskins Park... Played alongside fans at the inaugural Redskins Golf Classic.

# YEAR-BY-YEAR STATS

DEFENSE												
Year	Team	G	GS	Tack	Solo	Sack	INT	PD				
2015	Was	11	1	12	11	Ο	1	5				
2016	Was	14	2	25	23	1	1	5				
Career	Career 25 3 37 34 1 2 10											
*Tackle	stats acc	cording	to STA	ATS, LLC	;							
<b>ADDITIONAL</b> FF-FR: 0-1 in 2016 REC: 1 rec. for 31 yards (9/25/16 at NYG)												
POST	SEASON											

LAUUN								
Team	G	GS	Tack	Solo	Sack	INT	PD	
Was	1	0	5	5	Ο	0	2	
	1	0	5	5	0	0	2	
	Team	Team G Was 1	TeamGGSWas10	TeamGGSTackWas105	TeamGGSTackSoloWas1055	TeamGGSTackSoloSackWas10550	Team         G         GS         Tack         Solo         Sack         INT           Was         1         0         5         5         0         0           1         0         5         5         0         0	TeamGGSTackSoloSackINTPDWas1055002

# CAREER HIGHS

SINGLE-GAME	
Total Tackles:	5, twice, last at Philadelphia (12/11/16)
Solo Tackles:	5, twice, last at Philadelphia (12/11/16)
Interceptions:	1, twice, last at NY Giants (9/25/16)
Passes Defensed:	2, four times, last vs. Carolina (12/19/16)



# **DESHAZOR EVERETT**

6-0 // 198 2nd NFL Season // Texas A&M

DOB: Feb. 22, 1992 // DeRidder (La.) H.S.

MILESTONES

NFL debut: 10/4/15 (vs. PHI)

# TRANSACTIONS

Originally entered the NFL with the Tampa Bay Buccaneers as a college free agent on May 4, 2015... Waived by the Buccaneers on July 29, 2015... Signed with the Washington Redskins on August 1, 2015... Waived by the Redskins on September 7. 2015... Signed to the Redskins' practice squad on September 8, 2015... Signed to Redskins' active roster on October 3, 2015.

# YEAR-BY-YEAR

#### 2016 (REDSKINS)

Transitioned from cornerback to safety in the offseason... Played on special teams in Weeks 1-8... After a bye in Week 9, contributed on special teams in Weeks 10-13... Saw his first defensive action of the season in a win at PHI (12/11), recording a solo tackle and his first career interception, stopping a Philadelphia drive in the end zone... Made a solo tackle vs. CAR (12/19).

#### 2015 (BUCCANEERS/REDSKINS)

Signed with the Buccaneers as a college free agent but was waived on July 29... Signed with the Redskins during training camp... Appeared in 11 regular season games and one postseason game at cornerback in his rookie season, recording five tackles (three solo)... Made the Redskins' 53-man roster after final cuts but was waived a day later and signed to the practice squad... Signed to the Redskins' active roster in Week 4 and made his NFL debut on special teams vs. PHI (10/4)... Contributed on special teams at ATL (10/11), at NYJ (10/18) and vs. TB (10/25)... Played on defense and special teams at NE (11/8). Recorded three tackles (two solo) in a win vs. NO (11/15)... Contributed on defense and special teams at CAR (11/22)... Inactive with a hamstring injury vs. NYG (11/29) and vs. DAL (12/7)... Returned to action on special teams in a win at CHI (12/13)... Contributed on special teams in a win vs. BUF (12/20)... Made two special teams tackles in a division-clinching win at PHI (12/26)... Posted two tackles (one solo) in regular season finale at DAL (1/3)... Contributed on special teams in NFC Wild Card Round vs. GB (1/10).

# COLLEGE

Played collegiately at Texas A&M from 2011-14, appearing in 50 career games. Recorded 218 total tackles (123 solo), 26 passes defensed, five interceptions and a fumble recovery during his career with the Aggies... As a senior in 2014, ranked second on the team with 73 stops including a teamhigh 45 solo tackles while starting every game at cornerback... Started nine games as a junior in 2013, recording defensive touchdowns in back-to-back games with a 12-yard fumble recovery against SMU and a career-long 34-yard pick-six at Arkansas... As a sophomore in 2012, started in 12 of 13 games, seeing action at cornerback and safety but missing one game due to injury. Intercepted QB A.J. McCarron at the goal line to stop a late Tide rally in the Aggies' 29-24 upset win at No. 1 Alabama... Was a reserve and special teamer as a true freshman in 2011.. Majored in agricultural leadership and development.

# PERSONAL

Attended DeRidder [La.] H.S., where he was a two-time All-Louisiana selection... Posted 130 tackles (10 for loss), three sacks and an interception as a senior. Also amassed 618 rushing yards and seven touchdowns on 72 carries on offense... Named PrepStar All-region... Ranked No. 27 in Louisiana by SuperPrep and was a three-star recruit by Rivals.com... Full name: Deshazor Dontee' Everett... Guardians are Monica and Joseph Bolden... Born Feb. 22, 1992.

# YEAR-BY-YEAR STATS

DEFENSE											
Year	Team	G	GS	Tack	Solo	Sack	INT	PD			
2015	Was	11	0	5	З	Ο	0	Ο			
2016	Was	14	Ο	2	2	0	1	1			
Career		25	0	7	5	0	1	1			

\*Tackle stats according to STATS, LLC

#### POSTSEASON

		-						
Year	Team	G	GS	Tack	Solo	Sack	INT	PD
2015	Was	1	Ο	0	0	Ο	0	0
Career				0			0	0



# MASON FOSTER

6-1 // 250 6th NFL Season // Washington

#### DOB: March 1, 1989 // Seaside (Calif.) H.S.

## MILESTONES

NFL debut: 9/11/11 (vs. DET)... First NFL start: 9/18/11 (at MIN)... Redskins debut: 10/4/15 (vs. PHI)... First sack: 9/18/11 (at MIN, Donovan McNabb)... First FF: 9/18/11 (at MIN, Adrian Peterson)... First INT: 12/11/11 (at JAX, Blaine Gabbert)... First INT TD: 9/15/13 (vs. NO, Drew Brees, 85 yards)

# TRANSACTIONS

Originally selected by the Tampa Bay Buccaneers in the third round (84th overall) of the 2011 NFL Draft... Signed with the Chicago Bears as an unrestricted free agent on March 25, 2015... Released by the Bears on September 5, 2015... Signed with the Washington Redskins on September 29, 2015... Resigned with the Redskins on March 9, 2016.

## PRO

Initially joined the Redskins in Week 4 of the 2015 season... Enters 2016 previously appeared in 70 games with 59 starts... Compiled 375 tackles (264 solo), 12 passes defensed, six sacks, five interceptions (two returned for touchdowns), three forced fumbles and three fumble recoveries in his first five NFL seasons with Tampa Bay (2011-14) and Washington (2015).

## YEAR-BY-YEAR

#### 2016 (REDSKINS)

Recorded a career-high and team-high 14 tackles (nine solo, two for loss) in a start vs. PIT (9/12)... Tied for team-high with 10 tackles (four solo) vs. DAL (9/18)... Posted five solo tackles in a win at NYG (9/25)... Notched five tackles (three solo) in a win vs. CLE (10/2)... Recorded seven solo tackles in a win at BAL (10/9)... Tallied five tackles (three solo) in a win vs. PHI (10/16)... Posted five tackles (two solo) and a pass defensed at DET (10/23)... Recorded four tackles (three solo) and forced a fumble on special teams in a tie against CIN (10/30) in London... Tied for team lead with nine tackles (six solo) and a pass defensed in a win vs. MIN (11/13)... Made one assisted tackle in a win vs. GB (11/20)... Added five tackles (three solo) at DAL (11/24)... Recorded four tackles (two solo) at ARI (12/4)... Posted 12 solo tackles (three for loss) and a sack in a win at PHI (12/11)... Tied for team lead with 13 tackles (seven solo) vs. CAR (12/19).

#### 2015 (BEARS/REDSKINS)

Spent the offseason with the Bears after signing with Chicago as an unrestricted free agent on March 25... Released by the Bears during final cuts... Signed with the Redskins in Week 4 and played in 13 regular season games (with five starts), posting 34 tackles (24 solo), a forced fumble and a fumble recovery. Also started one postseason contest... Made Redskins debut vs. PHI (10/4)... Contributed on special teams at ATL (10/11) and at NYJ (10/18)... Played on defense and special teams vs. TB (10/25) and at NE (11/8)... Registered an assisted tackle vs. NO (11/15) and at CAR (11/22)... Contributed on special teams vs. NYG (11/29)... Made first start as a member of the Redskins vs. DAL (12/7), tying for the team lead with seven tackles (four solo) and recording a forced fumble and a fumble recovery... Tied for team lead with six solo tackles in a win at CHI (12/13)... Made six tackles (three solo) in a win vs. BUF (12/20)... Recorded seven tackles (six solo) in a division-clinching win at PHI (12/26)...

Posted five tackles (four solo) in regular season finale at DAL (1/3)... Compiled eight tackles (five solo, two for loss) in postseason debut in NFC Wild Card Round vs. GB (1/10).

#### 2014 (BUCCANEERS)

Started all 10 games in which he appeared, recording 62 tackles (40 solo) and two passes defensed... Opened season with nine tackles (five solo) vs. CAR (9/7)... Added two solo tackles vs. STL (9/14)... Missed Weeks 3-5 before recording eight tackles (five solo, one for loss) in his return vs. BAL (10/12)... Posted seven tackles (three solo) at CLE... Matched season high with nine tackles (six solo) vs. ATL (11/9)... Had five tackles (three solo) and a pass defensed vs. WAS (11/16)... Recorded eight tackles (seven solo) at CHI (11/23)... Made six tackles (four solo) vs. CIN (11/30)... Did not play in Weeks 14-15 or Week 17... Had a solo tackle and an assisted tackle vs. GB (12/21).

#### 2013 (BUCCANEERS)

Was one of 10 NFL players to have 90+ tackles, 2+ sacks and 3+ interceptions, and was one of two players in that group with two touchdowns... Tied for the NFL lead in interception return touchdowns (two). His 122 interception return yards were the sixth-most in the NFL and the second-most in a season by a Buccaneers linebacker, trailing only Derrick Brooks' 218 in 2002... Started at NYJ (9/8), recording eight tackles, including one for loss, a career-high two sacks and one forced fumble... Against NO (9/15), posted seven tackles, two passes defensed and an interception of Drew Brees, which he returned 85 yards for his first career touchdown... Recorded eight tackles at NE (9/22)... Posted five tackles, including one for loss, and a pass defensed vs. ARI (9/29)... Registered five tackles and a pass defensed vs. PHI (10/13)... Notched four tackles at ATL (10/20)... Recorded five tackles vs. CAR (10/24)... Registered four tackles at SEA (11/3)... Collected six tackles (two for loss) vs. MIA (11/11)... Intercepted Matt Ryan and returned it 37 yards for a touchdown vs. ATL (11/17)... Missed first game of his career at DET (11/24)... Returned to action at CAR (12/1) and notched nine tackles... Led team with nine tackles and recorded one interception vs. BUF (12/8)... Collected seven tackles vs. SF (12/15)... Notched seven tackles, including two for loss, at STL (12/22)... Tallied three tackles and a pass defensed at NO (12/29).

#### 2012 (BUCCANEERS)

Started all 16 contests, ranking second on the team with a career-high 104 tackles... Added one interception, one pass defensed, a career-high 13 tackles for loss and a fumble recovery... Recorded his first sack and fumble recovery of the season at MIN (10/25)... Registered another sack vs. SD (11/11).

#### 2011 (BUCCANEERS)

Played in all 16 contests with 15 starts during rookie season, collecting 83 tackles, two sacks, one interception, five tackles for loss, two passes defensed, one forced fumble and one fumble recovery... Made NFL debut vs. DET (9/11)... Recorded first career start a week later at MIN (9/18), posting his first career 10-tackle game including his first career sack and first career forced fumble. Finalist for Pepsi Rookie of the Week... Recorded a seven-yard sack among five tackles vs. ATL (9/25)... Recovered a fumble at SF (10/9)... Notched first career INT at JAX (12/11), picking off Blaine Gabbert.

# 54 MASON FOSTER

# COLLEGE

Started 41-of-50 games at Washington from 2007-10, totaling 378 career tackles, including 241 solo tackles, 38.5 TFL, 10.5 sacks, 15 passes defensed, eight forced fumbles, four fumble recoveries, one blocked kick, and four interceptions, including one for a touchdown... Served as a team captain in 2010, starting all 13 games. His 163 tackles in 2010 ranked first in the Pac-10 and second in the nation, and his career 378 tackles ranked eighth in school history... Named Defensive MVP of the 2010 Holiday Bowl win over Nebraska with 12 total tackles, including 3.0 tackles for loss and 2.0 sacks... Named first-team All-America by Scout.com and Rivals.com, in addition to being named first-team All-Pac-10 and Associated Press third-team honors his senior season... Set a school record and led the Pac-10 with six forced fumbles in 2009, the third-most in the nation... Named Huskies' Defensive MVP as a sophomore, after leading the Pac-10 in tackles per game (8.75) and earning Washington defensive player of the week honors four times... One of seven true freshmen to see action in 2007, playing in all 13 games and starting four... Invited to play in the 2011 Senior Bowl.

# PERSONAL

Attended Seaside (Calif.) H.S., where he played linebacker and quarterback and was named the Monterey County Player of the Year by the Monterey Herald... Named an All-Central Coast Section first-team linebacker by the San Jose Mercury News and was also an all-league first-teamer as a junior... Led Seaside to a 12-1 overall record, a 5-0 league record, a Monterey Bay league title and the CIF Central Coast Section small school championship in 2006... Was a first-team allstate honoree at linebacker... Completed 68-of-105 passes for 951 yards and 12 touchdowns, carried the ball 105 times for 657 vards and 11 touchdowns, notched one receiving touchdown and had 158 total tackles, eight sacks and five interceptions, two of which he returned for touchdowns that season. Also scored on kickoff returns of 95 and 97 yards... Ranked the No. 68 linebacker recruit in the country by Rivals... Majored in American ethnic studies... Son of William and Margarette Foster... Born March 1, 1989.

# COMMUNITY

In June 2013, participated in Tampa Bay's "Cut for a Cure" charity challenge, having his head shaved by pediatric cancer patients to support the Pediatric Cancer Foundation... Led students through football drills and promoted the importance of health and fitness for the opening of the BUCS CARE School Fitness Zone at Sulphur Springs Elementary in December 2012... Signed autographs and interacted with fans during the team's annual Kickoff Party, presented by Miller Lite, in September 2011... Joined Buccaneers teammates and more than 100 UnitedHealthcare employees to pack food boxes at Feeding America Tampa Bay in September 2011 and December 2012... Helped teach football drills and spoke on the importance of living a healthy lifestyle to South London school students in October 2011... Greeted fans at the International Series Fan Rally event at Trafalgar Square, London in October 2011... Distributed candy, signed autographs and played games with over 700 underprivileged children at Lowry Park Zoo for the Buccaneers' annual Halloween Celebration in October 2011... Visited patients at All Children's Hospital and sang Christmas carols to residents of Westminster Palms Retirement Home in December 2011.

# YEAR-BY-YEAR STATS

#### DEFENSE

Year	Team	G	GS	Tack	Solo	Sack	INT	PD	
2011	ТВ	16	15	83	57	2	1	2	
2012	ТВ	16	16	104	80	2	1	1	
2013	ТВ	15	13	92	63	2	З	7	
2014	ТВ	10	10	62	40	Ο	0	2	
2015	Was	13	5	34	24	0	0	0	
2016	Was	14	11	98	66	1	0	2	
Career		84	70	473	330	7	5	14	

\*Tackle stats according to STATS, LLC

#### ADDITIONAL

FF-FR: 1-1 in 2011, 0-1 in 2012, 1-0 in 2013, 1-1 in 2015, 1-0 in 2016 INT TD: 2 in 2013

#### POSTSEASON

Year	Team	G	GS	Tack	Solo	Sack	INT	PD	
2015	Was	1	1	8	5	Ο	0	0	
Career		1	1	8	5	0	0	0	

# CAREER HIGHS

SINGLE-GAME	
Total Tackles:	14, vs. Pittsburgh (9/12/16)
Solo Tackles:	12, at NY Giants (9/16/12)
Interceptions:	1, five times, last vs. Buffalo (12/8/13)
Interception TD:	1, twice, last vs. Atlanta (11/17/13)
Passes Defensed:	2, vs. New Orleans (9/15/13)
Forced Fumbles:	1, four times, last at Cincinnati (10/30/16
Fumble Recoveries:	1, three times, last vs. Dallas (12/7/15)



# **KENDALL FULLER**

5-11 // 196 Rookie // Virginia Tech

#### DOB: Feb. 13, 1995 // Our Lady of Good Counsel H.S. (Olney, Md.)

#### MILESTONES

NFL debut: 10/2/16 (vs. CLE)... First NFL start: 10/2/16 (vs. CLE)

# TRANSACTIONS

Originally selected by the Washington Redskins in the third round (84th overall) of the 2016 NFL Draft.

## YEAR-BY-YEAR

#### 2016 (REDSKINS)

Inactive in Weeks 1-3... Made NFL debut in a win vs. CLE (10/2), adding eight tackles (seven solo). Became the fourth brother in his family (Vincent, Corey and Kyle) to appear in the NFL, helping the Fullers join the Browners – Ross, Jim, Joey and Keith – as only the second set of four brothers to all play in the NFL... Recorded three solo tackles and a pass defensed in a win at BAL (10/9)... Posted three tackles (one solo) in a win vs. PHI (10/16)... Contributed on defense and special teams at DET (10/23)... Made a career-high seven tackles (all solo) in a tie against CIN (10/30) in London... Tallied five tackles (four solo) and a pass defensed in a win vs. MIN (11/13)... Added three tackles (two solo) in a win vs. GB (11/20)... Tied for team lead with five tackles (all solo) at DAL (11/24)... Recorded three tackles (two solo) at ARI (12/4)... Contributed on special teams in a win at PHI (12/11)... Played on defense and special teams vs. CAR (12/19).

#### COLLEGE

Played collegiately at Virginia Tech from 2013-15, starting 28 of the 29 games in which he appeared. Compiled 119 career tackles (73 solo, 8.0 for loss), 27 pass breakups, eight interceptions (one returned for a touchdown), two forced fumbles and two fumbles recovered... Limited by a knee injury to three games as a junior in 2015, posting seven tackles with one sack... Earned second-team All-American honors from the Football Writers Association of America and USA Today, among others, as a sophomore in 2014. Posted 54 tackles (32 solo, 4.5 for loss), two sacks and two interceptions in 13 games (all starts) and was a first-team All-ACC selection... Was named the ACC Defensive Rookie of the Year as a freshman in 2013 after posting 58 tackles (38 solo, 2.5 for loss), six interceptions, a forced fumble and one fumble recovery. Earned first-team freshman All-American selections from the FWAA, Sporting News, 247Sports and College Football News.

# PERSONAL

Attended Our Lady of Good Counsel in Olney, Md., where he was a Parade All-American and earned Gatorade Player of the Year honors for the state of Maryland... Selected to the U.S. Army All-American Game and was the U.S. Army All-American Defensive Player of the Year... Graduated high school as the No. 9 overall prospect in the country, the No. 2 cornerback in the nation and the No. 1 prospect in Maryland by Rivals.com... Named All-Met Offensive Player of the Year by the Washington Post, posting 44 receptions for 695 yards and seven touchdowns on offense, including three in the WCAC championship game against rival DeMatha. Posted three interceptions, eight pass breakups and 28 tackles, including a sack, on defense and was selected first-team All-WCAC... Was an All-Met selection at defensive back as a junior... Majored in finance... Son of Vincent Fuller and Nina Dorsey-Fuller... Has three older brothers, all of whom played — Vincent, Corey and Kyle — all of whom have played in the NFL. With Kendall's debut, the Fuller family joined the Browners - Ross, Jim, Joey and Keith - as the only set of four brothers to all play in the NFL... Born Feb. 13, 1995, in Baltimore. Md.

# YEAR-BY-YEAR STATS

DEFENSE											
Year	Team	G	GS	Tack	Solo	Sack	INT	PD			
2016	Was	11	6	37	31	0	0	2			
Career		11	6	37	31	0	0	2			

\*Tackle stats according to STATS, LLC



# PIERRE GARÇON

#### DOB: Aug. 8, 1986 // John I. Leonard H.S. (Greenacres, Fla.)

# HONOR ROLL

Redskins Walter Payton Man of the Year (2016) USA Today All-Joe Team (2013) NFL Top 100 Players [No. 80 in 2013]

# MILESTONES

NFL debut: 9/14/08 (at MIN)... Redskins debut: 9/9/12 (at ND)... First reception: 11/9/08 (at PIT, 2 yards from Peyton Manning)... 500th career reception: 10/2/16 (vs. CLE, Kirk Cousins)... First receiving TD: 9/21/09 (at MIA, 48 yards from Peyton Manning)... First multi-TD game: 12/9/10 (at TEN, 2)... First 100-yard receiving game: 11/22/09 (at BAL, 108 yards)... First 150-yard receiving game: 12/4/11 (at NE, 150 yards)... First Super Bowl TD: 2/7/10 (SB XLIV, vs. NO, 19 yards from Peyton Manning)... First 150-yard receiving postseason game: 1/24/10 (vs. NYJ, 151 yards)... First FR TD: 9/30/12 (at TB)

# TRANSACTIONS

Originally selected by the Indianapolis Colts in the sixth round (No. 205 overall) of the 2008 NFL Draft... Signed with the Washington Redskins as an unrestricted free agent on March 13, 2012.

# PRO

Enters 2016 having played in 116 regular season games with 99 starts... Amassed 485 career receptions for 6,027 yards and 34 touchdowns through the conclusion of the 2015 season... Tenacious perimeter blocker who contributed to the Redskins' 6,564 rushing yards across the 2012-14 seasons, third-most in the NFL... In 2013, caught 113 passes to break Art Monk's team record for receptions in a season... Became one of the offense's key components in 2012, leading Washington with 633 receiving yards in only 10 games and going 9-1 in games in which he played... Has appeared in six postseason games, starting all six... Has 35 career postseason receptions for 483 yards with three touchdowns.

# YEAR-BY-YEAR

#### 2016 (REDSKINS)

Made 100th career regular season start vs. PIT (9/12), catching six passes for 51 yards... Caught two passes for 25 yards vs. DAL (9/18)... Gained 59 yards on a team-hightying five receptions in a win at NYG (9/25)... Gained 39 yards on four receptions in a win vs. CLE (10/2). Reached 500 career receptions with his second catch of the game, joining Andre Johnson, Larry Fitzgerald, Jason Witten, Anquan Boldin, Steve Smith Sr., Brandon Marshall, Antonio Gates, Greg Olsen, Antonio Brown and Vincent Jackson as the only active players with 500 career receptions... Caught five passes for 56 yards, including a 21-yard touchdown, in a win at BAL (10/9)... Gained a season-high 77 yards on a team-high six receptions in a win vs. PHI (10/16)... Caught two passes for 22 yards at DET (10/23)... Recorded six receptions for 67 yards in a tie against CIN (10/30) in London... Led Redskins with six receptions for 81 yards in a win vs. MIN (11/13)... Recorded a season-high 116 yards on six receptions with one touchdown in a win vs. GB (11/20). Recorded a 70-yard touchdown reception, becoming the 15th player in Redskins history to post 20 touchdown receptions with the team. The 70-vard touchdown pass was the Redskins' longest play from scrimmage this season was Garcon's longest since a 70-yard touchdown vs. Tennessee in Week 7 of the 2014 season. Helped the Redskins finish with two 100yard receivers (Pierre Garcon and Jamison Crowder) and a 100-yard rusher (Robert Kelley) in a single game for the first time since Sept. 12, 1999 vs. Dallas (Michael Westbrook, Albert Connell and Stephen Davis)... Caught four passes for 43 yards at DAL (11/24)... Caught season-high seven passes for 78 yards at ARI (12/4)... Posted fi ve receptions for 59 yards with a touchdown in a win at PHI (12/11). Passed Michael Westbrook (4,280) for 10th-most career receiving yards in team history... Tied for the team lead with seven receptions vs. CAR (12/19), gaining 78 yards. With his first reception of the game, tied Art Monk (four, 1988-91) for the most consecutive 65-catch seasons in team history. Marked his 100th consecutive regular season game with a reception.

#### 2015 (REDSKINS)

Appeared in all 16 games for a third consecutive season, starting all 16 regular season games and a postseason contest. Finished the year with 72 receptions for 777 yards and tied his career high with six receiving touchdowns... Opened the season with a team-high six receptions for 74 yards (12.0 avg.) vs. MIA (9/13)... Caught six passes for 23 yards and recorded his first receiving touchdown of the year vs. STL (9/20)... Caught five passes for 64 yards at NYG (9/24)... Caught seven passes for 55 yards including a game-winning four-yard touchdown reception from Kirk Cousins with 26 seconds remaining vs. PHI (10/4). The touchdown was the 30th of his career... Gained 51 yards on three receptions at ATL (10/11)... Caught five passes for 28 yards including a two-yard touchdown at NYJ (10/18)... Gained 55 yards on five receptions in the largest comeback win (24 points) in team history vs. TB (10/25)... Caught four passes for 70 yards at NE (11/8) and passed Roy Jefferson for 13th-most receiving yards in team history... Caught two passes for 10 yards in a win vs. NO (11/15)... Gained 43 yards on three receptions at CAR (11/22)... Caught three passes for 35 yards in a win vs. NYG (11/29). Moved past Hugh Taylor (272) into the Top 10 in career receptions in team history... Gained 54 yards on five receptions vs. DAL (12/7), moving past Michael Westbrook (277) for ninth-most receptions in team history during the game... Caught five passes for 52 yards in a win at CHI (12/13)... Gained 34 yards on three receptions including an 18-yard catch on third-and-16 to extend a drive he later finished with a five-yard touchdown catch in a win vs. BUF (12/20)... Caught seven passes for a season-high 80 yards with a touchdown in a division-clinching win at PHI (12/26), recording touchdowns in consecutive games for the first time since Weeks 6-7 of the 2014 season... Recorded three receptions for 49 yards with a touchdown in regular season finale at DAL (1/3). Recorded a 39-yard touchdown reception, his sixth of the season, tying his career high set in 2010 and 2011. Recorded a receiving touchdown in three consecutive games for the first time since Weeks 12-14 of the 2012 season... Caught five passes for 70 yards in NFC Wild Card Round vs. GB (1/10).

#### 2014 (REDSKINS)

Played in all 16 games with 14 starts, compiling 752 receiving yards and three touchdowns on a team-high 68 receptions... Started at HOU (9/7) and posted 77 receiving yards while leading the team in receptions (10). Tied Alvin Garrett (9/5/83) and Joe Washington (9/6/81) for the most by a member of the Redskins in a season opener in records

# 88 PIERRE GARÇON

dating back to 1960... Started and caught one pass for 12 yards vs. JAX (9/14), concluding a franchise-record streak of 17 consecutive games with 5+ receptions... Started at PHI (9/21) and caught 11 passes for 138 yards and a touchdown to record the 14th 100-yard game of his career and his eighth with the Redskins. Matched career-high with 11 receptions. Combined with DeSean Jackson to become the first two Redskins receivers to accumulate 100 receiving yards in the same game for the first time since Laveranues Coles (180) and Rod Gardner (118) accomplished the feat at Atlanta on Sept. 13, 2003... Caught two passes for 28 yards vs. NYG (9/25)... Started and caught two passes for 23 yards vs. SEA (10/6)... Gained 31 yards on four receptions with a touchdown in a start at ARI (10/12)... Started vs. TEN (10/19) and recorded five receptions for 87 yards including a 70-yard touchdown from Colt McCoy. The 70-yard reception was his longest since an 88-yard touchdown reception in Week 1 of the 2012 season (at NO)... Caught four passes for 47 yards (11.8 avg.) in an overtime win at DAL (10/27)... Caught three passes for 15 yards in a start at MIN (11/2)... Started vs. TB (11/16), catching one pass for six yards... Started and caught three passes for 34 yards (11.3 avg.) at SF (11/23)... Started and recorded three receptions for nine yards at IND (11/30)... Started and caught nine passes for 95 yards (10.6 avg.) vs. STL (12/7), surpassing 400 career receptions with the performance... Caught four passes for 36 yards in a start at NYG (12/14)... Started and caught four passes for 61 yards including a 23-yarder on the team's late game-winning drive vs. PHI (12/20)... Played in his 100th career regular season game and gained 53 yards on two receptions in a start vs. DAL (12/28).

#### 2013 (REDSKINS)

Started at wide receiver vs. PHI (9/9) and caught a teamhigh seven passes for 64 yards (9.1 avg.)... Started and posted his ninth career 100-yard receiving game at GB (9/15), catching eight passes for 143 yards (17.9) and a touchdown... Started vs. DET (9/22) and caught a team-high eight passes for 73 yards (9.1 avg.) and also added a 10-yard rush in the first quarter... Started and posted a team-high six receptions for 59 yards (9.8 avg.) and a touchdown at OAK (9/29)... Started at DAL (10/13) and had game highs in receptions (six) and receiving yards (69)... Started and caught five passes for 58 yards (11.6 avg.) vs. CHI (10/20)... Started and registered seven receptions for 46 yards (6.6 avg.) at DEN (10/27)... Started vs. SD (11/3), recording a career-high 172 yards on seven receptions... Started at MIN (11/7) and recorded seven receptions for 119 yards and a touchdown. Surpassed 100 receiving yards in consecutive games for the first time since Weeks 4-5 of the 2011 season as a member of the Indianapolis Colts... Started and caught six passes for 68 yards at PHI (11/17)... Started and caught a game-high eight passes for 48 yards (6.0 avg.) vs. SF (11/25)... Started and tied his career high with nine receptions vs. NYG (12/1), gaining 61 yards and setting a new career high for receiving yards in a season... Started and gained 37 yards on five receptions (7.4 avg.) vs. KC (12/8)... Started vs. ATL (12/15), catching seven passes for 129 yards including a 53-yard touchdown from Kirk Cousins... Started and caught a career-high 11 receptions, recording 144 receiving yards and a receiving touchdown vs. DAL (12/22). Broke Pro Football Hall of Famer Art Monk's team record for receptions in a single season (106 in 1984) and joined Monk as the only players in team history to record triple-digit catches in a season... Started and caught six passes for 56 yards (9.3 avg.) at NYG (12/29), becoming the third player in NFL history to record at least five receptions in every game of a season since the adoption of the 16-game schedule in 1978 (Jimmy Smith in 2001, Antonio Brown in 2013).

#### 2012 (REDSKINS)

Fought through injury the entire season, starting all 10 regular season games in which he played and leading the Redskins with 633 receiving yards... Finished the year with 44 receptions (14.4 avg.) and four receiving touchdowns... Made his Redskins debut at NO (9/9), and caught four passes for 109 yards (the seventh 100-yard game of his career) and a touchdown before leaving the game in the first half with an foot injury. Caught the first pass attempt (for no gain) and first touchdown (88 yards) in the career of Robert Griffin III. His 88-yard reception was the longest pass play by the Redskins since Ed Rubbert's 88-yard touchdown pass to Anthony Allen in a strike game vs. the St. Louis Cardinals on Oct. 4, 1987, a span of 397 regular season games... Inactive (foot) at STL (9/16) and vs. CIN (9/23)... Returned to action at TB (9/30), starting at wide receiver, catching one pass for 20 yards, and recovering a Robert Griffin III fumble in the end zone for a touchdown... Started and caught three passes for 24 yards (8.0 avg.) vs. ATL (10/7)... Inactive (foot) vs. MIN (10/14), at NYG (10/21), at PIT (10/28) and vs. CAR (11/4)... Returned to action as a starter in a win vs. PHI (11/18), catching three passes for five yards (1.7 avg.)... Started in a Thanksgiving Day win at DAL (11/22), catching four passes for 86 yards (21.5 avg.) and scoring on a 59-yard catch and run in the second quarter. He was originally credited with five catches before a scoring change credited him with one run for seven yards... Started in a win vs. NYG on Monday Night Football (12/3), finishing with a season-high eight receptions for 106 receiving yards with one touchdown. Marked the first time he had receiving touchdowns in consecutive games for the first time since Weeks 4-5 of the 2011 season as a member of the Colts... Started in a win vs. BAL (12/9) and had five receptions for 87 yards (17.4 avg.) including an 11-yard touchdown from Kirk Cousins in the final minute to help force overtime. The touchdown reception was the 20th of his career... Started and had a team-high six receptions for 65 yards (10.8 avg.) in a win at CLE (12/16)... Started and posted team highs in receptions (seven) and receiving yards [87] in a win at PHI (12/23)... Started and had team highs in receptions (three) and receiving yards (46) for a 15.3 average in a division-clinching win vs. DAL (12/30)... Started and led the Redskins in receptions (four) and receiving yards (50) in the NFC Wild Card Round vs. SEA (1/6).

#### 2011 (COLTS)

Played in 16 games, starting all 16... Caught a career-high 70 passes for a career-best 947 yards and tied a career high in touchdowns with six... Had three games of 100+ receiving yards (at TB, vs. KC and at NE). In each of those games, he also had two touchdown receptions... Caught a then-career-long 87-yard touchdown pass at TB (10/3).

#### 2010 (COLTS)

Started 14 games at wide receiver... Was inactive at DEN (9/26) and at JAX (10/3)... Set career-highs with 60 receptions for 784 yards and six touchdowns... Caught four passes for 103 yards and a score at WAS (10/17)...Caught seven passes for 78 yards vs. HOU (11/1)... Caught five passes for 62 yards at NE (11/21) and five passes for 72 yards vs. SD (11/28)... Caught eight passes for 56 yards and a touchdown and added an 11-yard rush vs. DAL (12/5)... Caught six passes for 93 yards and registered his first multi-touchdown game with two touchdowns at TEN (12/9)... Caught five passes for 35 yards and a touchdown at ouchdown at OAK (12/26)... Caught seven passes for 78 yards and a touchdown vs. TEN (1/2)... Started in Wild Card Playoffs vs. NYJ (1/8), recording five receptions for 112 yards and a 57-yard touchdown.

#### 2009 (COLTS)

Started 13 of 14 games at wide receiver, opening games 2-14... Inactive vs. NYJ (12/27) and was active but did not

# 88 | PIERRE GARÇON

play at BUF (1/3)... Finished season with 47 receptions for 765 yards and four receiving touchdowns... Gained 24 yards on three receptions in reserve role vs. JAX (9/13)... Caught game-winning 48-yard touchdown pass vs. MIA (9/21) in first career start... Gained 64 yards on three receptions, including a 53-yard touchdown at ARI (9/27). Also added a 17-yard rush... Caught three passes for 50 yards and a touchdown vs. NE (11/15)... Had a 66-yard reception among his six catches for 108 yards at BAL (11/22), his first career 100-yard game... Caught five passes for 63 yards and a touchdown at HOU (11/29)... Recorded six receptions for 136 yards vs. TEN (12/6)... Started three postseason games at wide receiver, compiling 21 receptions for 251 yards with two touchdowns... Caught five passes for 34 yards vs. BAL (1/16) in Divisional Playoffs and also forced a fumble after chasing down a defender on an interception return... Recorded 151 yards and a touchdown on 11 receptions vs. NYJ (1/24) in AFC Championship Game, posting the fourth 10-plus-reception game in franchise history (Raymond Berry, Joseph Addai, Reggie Wayne). Was the third-most receiving yards in team postseason history (221, Wayne; 178, Berry)... Caught five passes for 66 yards and a 19-yard touchdown vs. NO (2/7) in Super Bowl XLIV.

#### 2008 (COLTS)

Appeared in 14 games... Inactive vs. CHI (9/7) and vs. DET (12/14)... Caught four passes for 23 yards on the season, also contributing 21.6 yards per return on 22 kickoff returns... Also ranked third on team with 15 special teams tackles (12 solo)... Had season-high three special teams tackles in first NFL appearance at MIN (9/14)... Returned six kickoffs and average of 25.0 yards at TEN (10/27)... Recorded his first career reception for two yards at PIT (11/9)... Recorded two special teams tackles and posted a 32-yard kickoff return at JAX (12/18)... Caught three passes for 21 yards, returned a kickoff 22 yards and had one special teams tackle vs. TEN (12/28)... Inactive in Wild Card Playoffs at SD (1/3).

# COLLEGE

Four-year player who saw action in 51 games at Norwich (Vt.) and Mount Union... Played one year at Norwich before transferring to Mount Union as sophomore... Was combined 246-4,380, 60 TDs receiving and 19-176, 4 TDs rushing... Also was 20-24.6, 1 TD KOR and 10-10.0 PR... 60 TD receptions rank 2nd in NCAA Division III history... Also became sixth player in Division III history to surpass 4,000+ yards receiving... Started 39 of 41 games in three seasons with Mount Union and led team to two national titles... Set school records with 202 receptions and 47 TD receptions... Ranked 2nd in school history with 3,363 receiving yards... Saw action in 14 games as senior... Was 67-955, 14 TDs receiving and 19-176, 4 TDs rushing... Was First-Team All-Ohio Athletic Conference choice and Ed Sherman Award winner as league's most outstanding receiver for second consecutive year... Was 7-119, 1 TD vs. Marietta and had two three-touchdown games... Appeared in 15 games as junior... was 67-1,212, 17 TDs receiving and 7-106, 2 TDs rushing... Also had 18-yard touchdown pass... Saw action in 12 games as sophomore... was 68-1,196, 16 TDs receiving and 10-24.1, 1 TD KOR... Was Second-Team All-OAC choice... Appeared in 10 games and was 44-1,017, 13 TDs as freshman at Norwich... Holds degree in communications.

# PERSONAL

Attended John I. Leonard (Greenacres, Fla.) H.S.... Earned two letters in football, while also competing in track and soccer... In 2014, invested and became a partner for Ashburn's SpinFire Pizza, which offers made-to-order individual pizzas and salads... Full name is Pierre Andre Garçon... Born in Carmel, N.Y... Is the son of two Haitian emigrants and identifies himself as Haitian-American... Born Aug. 8, 1986.

# COMMUNITY

Founded the Pierre Garcon Helping Hands Foundation to provide resources for Haitians affected by the January 2010 earthquake. Flew to Haiti on mission trips and worked with three other charitable organizations to assist the region... In Spring 2016, awarded \$10,000 in scholarships to students at his alma mater, John I. Leonard H.S. in Florida... Since 2013, has annually hosted charity events that have raised a combined total of more than \$300,000 for the Boys & Girls Clubs of Greater Washington... In 2014, participated in the 136th annual White House Easter Egg Roll, attended the Power Up to Read Celebration at Oaklands Elementary School in Laurel, Md and was a presenter at the Cinderella Ball for D.C.-area students with life-threatening illnesses or disabilities... Helped with the Smashing Walnuts Foundation fundraiser honoring the memory of Gabriella Miller in 2013... Helped Russell Athletic donate new football jerseys to Theodore Roosevelt H.S. in Washington, D.C., Thomas Jefferson H.S. in Virginia and Springbrook H.S. in Maryland.

# 88 PIERRE GARÇON

# YEAR-BY-YEAR STATS

								_
RECEI	VING							
Year 2008 2009 2010 2011 2012 2013 2014 2015 2016 <b>Career</b>	Team Ind Ind Ind Ind Was Was Was Was Was	<b>GP</b> 14 14 16 10 16 16 16 14 <b>130</b>	<b>GS</b> 0 13 14 16 10 16 14 16 14 14 <b>113</b>	<b>Rec</b> 4 47 67 70 44 113 68 72 71 <b>556</b>	Yds 23 765 784 947 633 1346 752 777 851 <b>6878</b>	Avg 5.8 16.3 11.7 13.5 14.4 11.9 11.1 10.8 12 12.4	Lg 12 66 57t 87t 88t 53t 70t 39t 70t <b>88t</b>	<b>TD</b> 0 4 6 4 5 3 6 3 <b>37</b>
RUSH	ING							
Year 2008 2009 2010 2011 2012 2013 2014 2015 2016 <b>Career</b>	Team Ind Ind Ind Ind Was Was Was Was	GP 14 14 16 10 16 16 16 16 14 <b>130</b>	<b>GS</b> 0 13 14 16 10 16 14 16 14 14 11 <b>3</b>	Att 2 2 4 2 0 0 12	Yds 0 10 28 9 19 0 0 0 0 72	Avg - 5 3 7 4.5 9.5 0 0 0 0 6	Lg - 17 11 18 7 10 0 0 0 <b>18</b>	<b>TD</b> 0 0 0 0 0 0 0 0 0 0 0 0 0 0 0 0 0 0 0
PUNT	RETUR	N						
<b>Year</b> 2008 2011 <b>Career</b>	<b>Team</b> Ind Ind	<b>PR</b> 1 16 <b>17</b>	<b>Yds</b> 5 44 <b>49</b>	<b>Avg</b> 5 2.8 <b>2.9</b>	<b>Lg</b> 5 20 <b>20</b>	<b>TD</b> 0 0 <b>0</b>		
кіск і	RETURI	v						
	Team Ind Ind TONAL	KR 22 0 22	Yds 475 0 <b>475</b>	Avg 21.6 - <b>21.6</b>	39 - <b>39</b>	TD 0 0 0		
	<b>:s-Lost:</b> 1 in 2012				011, 1-1	in 2013	3	

# POSTSEASON STATS

#### RECEIVING

<b>NLULI</b>	VIIIU								
Year	Team	GP	GS	Rec	Yds	Avg	Lg	TD	
2009									
2010	Ind	1	1	5	112	22.4	57t	1	
2012	Was	1	1	4	50	12.5	30	0	
2015	Was	1	1	5	70	14.0	21	0	
2012 2015 <b>Career</b>		6	6	35	483	13.8	57t	3	

# CAREER HIGHS

# SINGLE-GAME

Receptions: Receiving Yards: Long (Receiving): Receiving TD: Carries: Rushing Yards: Long (Rushing): 11, twice, last at Philadelphia (9/21/14) 172, vs. San Diego (11/3/13) 88t, at New Orleans (9/9/12) 2, four times, last at TEN (12/9/10) 2, vs. Carolina (11/27/11) 18, at Jacksonville (11/13/11) 18, at Jacksonville (11/13/11)



# TERENCE GARVIN



4th NFL Season // West Virginia

#### DOB: Jan. 1, 1991 // Loyola Blakefield H.S. (Baltimore, Md.)

## MILESTONES

NFL debut: 9/8/13 (vs. TEN)... First NFL start: 12/22/13 (at GB)... Redskins debut: 9/12/16 (vs. PIT)

# TRANSACTIONS

Originally entered the NFL with the Pittsburgh Steelers as a college free agent on May 6, 2013... Waived by the Steelers on August 31, 2013... Signed to the Steelers' practice squad on September 1, 2013... Signed to the Steelers' active roster on September 3, 2013... Re-signed with the Steelers on January 9, 2015... Signed with the Washington Redskins on March 18, 2016.

## PRO

Joined the Redskins in free agency during the 2016 offseason... Enters 2016 having previously appeared in 43 regular season games with one start for the Steelers from 2013-15.

# YEAR-BY-YEAR

#### 2016 (REDSKINS)

Made Redskins debut on special teams vs. PIT [9/12]... Played on defense and special teams vs. DAL (9/18]... Contributed on special teams in a win at NYG (9/25]... Played on defense and special teams in a win vs. CLE (10/2]... Posted two tackles (one solo) and the first half-sack of his career in a win at BAL (10/9)... Added a tackle in a win vs. PHI (10/16)... Contributed on defense and special teams at DET (10/23)... Played on special teams in a tie against CIN (10/30) in London... Appeared on defense and special teams in wins vs. MIN (11/13) and vs. GB (11/20)... Played on special teams and one defensive snap at DAL (11/24)... Contributed on special teams at ARI (12/4) and in a win at PHI (12/11)... Played on defense and special teams vs. CAR (12/19).

#### 2015 (STEELERS)

Appeared in 12 regular season games and two postseason contests... Inactive in Weeks 7-10 with a knee injury.

#### 2014 (STEELERS)

Saw action on special teams in all 16 regular season games... Made postseason debut in the AFC Wild Card Game vs. BAL (1/3).

#### 2013 (STEELERS)

Appeared in 15 games with one start as a rookie... Made first career start at GB (12/22)... Inactive with a knee injury vs. CLE (12/29).

# COLLEGE

Played in 47 games for the Mountaineers, making 37 starts and seeing action at both safety and outside linebacker... Finished career with 235 tackles, 10.5 sacks, 11 passes defensed, three forced fumbles and four fumbles recovered...As a senior in 2012, started all 13 games and led team with six sacks. His 77 total tackles placed him third on the squad... Started 11 games in 2011, missing one game with a head injury and one game with a knee injury. Registered 72 tackles and finished fourth on the team with 3.5 sacks and tied for second on the squad with a pair of interceptions... In 2012, started all 13 games and was named a third-team AllBig East selection by Phil Steele. Finished the season with 76 tackles, and one sack. Also posted a forced fumble, a pair of fumble recoveries and four passes defensed... Saw action in ten games as a freshman in 2009, tallying 10 tackles.

# PERSONAL

Attended Loyola Blakefield H.S. in Baltimore, where he was an all-state selection at defensive back... Selected to play in the Maryland Crab Bowl, the state's all-star game, after finishing his senior season with 32 tackles and two interceptions... Majored in interdisciplinary studies... Son of Terry and Pat Garvin... Full name: Terence Damian Garvin... Born Jan. 1, 1991.

# YEAR-BY-YEAR STATS

#### DEFENSE

Year	Team	G	GS	Tack	Solo	Sack	INT	PD	
2013	Pit	15	1	2	2	Ο	0	0	
2014	Pit	16	Ο	0	0	Ο	0	0	
2015	Pit	12	0	0	0	Ο	0	0	
2016	Was	14	Ο	З	1	0.5	0	0	
Career		57	1	5	3	0.5	0	0	

\*Tackle stats according to STATS, LLC

#### POSTSEASON

		-						
Year	Team	<b>G</b> 1 2 <b>3</b>	GS	Tack	Solo	Sack	INT	PD
2014	Pit	1	Ο	Ο	0	Ο	0	0
2015	Pit	2	Ο	Ο	0	Ο	0	0
Career		3	0	0	0	0	0	0



RYAN GRANT

#### DOB: Dec. 19, 1990 // West Brook H.S. (Beaumont, Texas)

#### MILESTONES

NFL debut: 9/7/14 (at HOU)... First NFL start: 10/27/14 (at DAL)... First reception: 9/14/14 (vs. JAX, 3 yards from Kirk Cousins)... First receiving TD: 10/25/15 (vs. TB, 3 yards from Kirk Cousins)

# TRANSACTIONS

Originally selected by the Washington Redskins in the fifth round (142nd overall) of the 2014 NFL Draft.

#### PRO

Enters his third NFL season in 2016 having previously recorded 30 receptions for 336 yards with two receiving touchdowns in 32 games across the 2014-15 seasons.

# YEAR-BY-YEAR

#### 2016 (REDSKINS)

Contributed on offense and special teams vs. PIT (9/12)... Caught a five-yard pass vs. DAL (9/18)... Played on offense and special teams in wins at NYG (9/25), vs. CLE (10/2), at BAL (10/9) and vs. PHI (10/16)... Caught one pass for five yards at DET (10/23)... Recorded a 17-yard reception in a tie against CIN (10/30) in London... Played on offense and special teams in a win vs. MIN (11/13)... Caught a four-yard pass in a win vs. GB (11/20)... Contributed on offense and special teams at DAL (11/24)... Caught two passes for 20 yards at ARI (12/4)... Played on offense and special teams in a win at PHI (12/11)... Played on offense and special teams vs. CAR (12/19).

#### 2015 (REDSKINS)

Posted career highs with 23 receptions for 268 yards with two touchdowns while appearing in all 16 regular season games (with a career-high five starts) and one postseason contest... Caught one pass for 15 yards in season opener vs. MIA (9/13)... Recorded three receptions for 45 yards in a start vs. STL (9/20), including a career-long 35-yarder... Gained nine yards on two receptions at NYG (9/24)... Posted five receptions for 45 yards in a start vs. PHI (10/4)... Caught one pass for four yards at ATL (10/11)... Gained 22 yards on two receptions at NYJ (10/18)... Caught three passes for 54 yards including the first touchdown of his career in the largest comeback win (24 points) in team history vs. TB (10/25)... Played on offense and special teams at NE (11/8), vs. NO (11/15) and at CAR (11/22)... Recorded a 19-yard reception in a win vs. NYG (11/29)... Played on offense and special teams vs. DAL (12/7) and at CHI (12/13)... Added a 13-yard catch in a win vs. BUF (12/20)... Recorded a 24-yard reception in a division-clinching win at PHI (12/26)... Caught three passes for 18 yards with a touchdown in regular season finale at DAL (1/3)... Contributed on offense and special teams in NFC Wild Card Round vs. GB (1/10).

#### 2014 (REDSKINS)

Played in all 16 games as a rookie with two starts, catching seven passes for 68 yards on the year... Made NFL debut on offense and special teams at HOU (9/7)... Caught five passes for 57 yards vs. JAX (9/14)... Contributed on offense and special teams at PHI (9/21), vs. NYG (9/25), vs. SEA (10/6) and at ARI (10/12)... Saw action on offense vs. TEN (10/19)... Made first NFL start at DAL (10/27)... Played on offense and special teams at MIN (11/2) and vs. TB (11/16)... Started in a four-receiver set at SF (11/23)... Played on offense and special teams at IND (11/30)... Caught one pass for four yards vs. STL (12/7)... Contributed on offense and special teams at NYG (12/14) and vs. PHI (12/20)... Caught one pass for seven yards vs. DAL (12/28).

## COLLEGE

Played at Tulane from 2009-13, starting 31 of the 47 games in which he appeared and finishing his career with 196 receptions for 2,769 yards and 21 touchdowns. His receptions and yardage figures finished fifth in school history... As a senior in 2013, led the Green Wave for the second consecutive year with 77 receptions for 1,039 yards and nine touchdowns in 13 games with 12 starts... Earned All-Conference USA honors from the league's coaches as a junior in 2012, starting all 12 games and recording 76 passes for 1,149 yards and six touchdowns. Led C-USA in receiving yards per game (95.8) that season... Redshirted in 2011 with a sports hernia... Started six of 12 games played in 2010, compiling 515 receiving yards with four touchdowns on 33 receptions... Played in nine games as a true freshman in 2009 and caught nine passes for 39 yards.

#### PERSONAL

Attended West Brook H.S. in Beaumont, Texas, where he lettered three times and helped the Bruins to a combined 27-8 record during his career... Won a District 21-5A title as a senior and advanced to the state playoffs all three seasons... Named first-team all-district as a senior after catching 42 passes for 717 yards and seven touchdowns... Named a twostar recruit by Rivals.com and Scout.com... Majored in business management and minored in marketing... Distributed hats and coats as part of the Share the Warmth event presented by Macy's and distributed sporting goods and toys to youth at D.C.'s Johnson Middle School in 2015... Visited hematology patients at a Washington, D.C. Ronald McDonald House and also stressed the importance of staying on the right path on a panel at the Fairfax Juvenile Detention Center in 2014... Son of Greta Roberts and Reginald Grant... Full name: Ryan Joseph Grant... Born Dec. 19, 1990 in Beaumont, Texas.



# YEAR-BY-YEAR STATS

RECE	IVING								
Year	Team	GP	GS	Rec	Yds	Avg	Lg	TD	
2014	Was	16	2	7	68	9.7	21	0	
2015	Was	16	5	23	268	11.7	35	2	
2016	Was	14	1	6	51	8.5	17	0	
Career	•	46	8	36	387	10.8	35	2	
POST	SEASON	1							
Year	Team	GP	GS	Rec	Yds	Avg	Lg	TD	
2015	Was	1	0	Ο	0	0	0	0	
Career		1	0	0	0	0	0	0	
Guicci									

# CAREER HIGHS

#### SINGLE-GAME

Receptions: Receiving Yards: Long (Receiving): Receiving TD: 5, twice, last vs. Philadelphia (10/4/15) 57, vs. Jacksonville (9/14/14) 35, vs. St. Louis (9/20/15) 1, twice, last at Dallas (1/3/15)



# **MAURICE HARRIS**

6-3 // 200 Rookie // California

DOB: Nov. 11, 1992 // Northern Guilford H.S. (Greensboro, N.C.)

# MILESTONES

NFL debut: 10/23/16 (at DET)... First reception: 11/13/16 (vs. MIN, eight yards from Kirk Cousins)

# TRANSACTIONS

Originally entered the NFL with the Washington Redskins as a college free agent on May 6, 2016... Waived on September 3, 2016... Signed to the Redskins' practice squad on September 4, 2016... Signed to Redskins' active roster on October 21, 2016.

# YEAR-BY-YEAR

#### 2016 (REDSKINS)

Spent the first six weeks on the team's practice squad... Signed to active roster in Week 7... Made NFL debut at DET (10/23)... Played on offense and special teams in a tie against CIN (10/30) in London... Caught three passes for 28 yards in a win vs. MIN (11/13)... Recorded a 14-yard thirddown conversion in a win vs. GB (11/20)... Gained 11 yards on two receptions at DAL (11/24)... Caught a pass for a twoyard loss at ARI (12/4)... Contributed on offense and special teams in a win at PHI (12/11)... Played on offense and special teams vs. CAR (12/19).

# COLLEGE

Played collegiately at Cal from 2012-15, appearing in 46 career games with 14 starts and catching 81 career passes for 1,009 yards with 10 touchdowns... Posted career highs of 40 receptions, 558 receiving yards and six touchdown catches as a senior, playing in all 13 games with seven starts in 2015... Played in 12 games with six starts as a junior in 2014, totaling 25 receptions, 252 receiving yards and two touchdown receptions... Appeared in 10 games including his first career start at UCLA in 2013, and finished the season with seven receptions and 100 receiving yards... Played in seven games as a redshirt freshman in 2012... Redshirted in 2011.

# PERSONAL

Attended Northern Guilford H.S. in Greensboro, N.C., where he played wide receiver and cornerback during an all-state and SuperPrep all-regional campaign as a senior... Led the 3-A Mid-State League in receiving (54 receptions for 1,104 yards receiving with 12 touchdowns) and interceptions (10) to earn Prepstar and SuperPrep all-region honors... Was a A four-star recruit according to ESPN while garnering three stars from both Rivals and Scout... Majored in African American studies... Son of Lynell Harris and Carmen Maynard. Cousin of NFL receiver Keenan Allen... Born Nov. 11, 1992.

# YEAR-BY-YEAR STATS

RECEI	VING								
Year	Team	GP	GS	Rec	Yds	Avg	Lg	TD	
2016	Was	8	Ο	7	51	7.3	15	0	
Career		8	0	7	51	7.3	15	0	
Fumble	<b>FIONAL</b> es-Lost: <sup>-</sup> <b>RETURN</b>		016						
Year	Team	KR	Yds	Avq	Lq	то			
2016	Was	3	47	15.7	26	0			
Career		3	47	15.7	26	0			

# ZIGGY HOOD

6-3 // 305 8th NFL Season // Missouri

# DOB: Feb. 16, 1987 // Palo Duro H.S. (Amarillo, Texas)

## MILESTONES

NFL debut: 9/10/09 (vs. TEN)... First NFL start: 10/31/10 (at NO)... Redskins debut: 9/12/16 (vs. PIT)... First sack: 12/27/09 (vs. BAL, Joe Flacco)... First FF: 10/2/16 (vs. CLE, Duke Johnson Jr.)... First FR: 12/27/09 (vs. BAL, Joe Flacco)... First postseason sack: 1/15/11 (vs. BAL, Joe Flacco)... First Super Bowl sack: 2/6/11 (vs. GB, Aaron Rodgers)

#### TRANSACTIONS

Originally selected by the Pittsburgh Steelers in the first round (32nd overall) of the 2009 NFL Draft... Signed with the Jacksonville Jaguars as an unrestricted free agent on March 13, 2014... Released by the Jaguars on October 20, 2015... Signed with the Chicago Bears on October 22, 2015... Waived by the Bears on December 15, 2015... Signed with the Washington Redskins on February 3, 2016.

## PRO

Joined the Redskins in the 2016 offseason having previously appeared in 98 career regular season games with 46 starts across the 2009-15 seasons... Enters 2016 having previously been credited by STATS, LLC with 164 tackles (107 solo), 12.5 sacks, seven passes defensed and five fumble recoveries... Started all 16 regular season games on Pittsburgh's AFC title-winning team in 2010, earning a berth in Super Bowl XLV.

# YEAR-BY-YEAR

#### 2016 (REDSKINS)

Made two tackles (one solo) in his Redskins debut vs. PIT (9/12)... Recorded a solo tackle vs. DAL (9/18) in his 100th career regular season game... Added two assisted tackles in a win at NYG (9/25)... Posted a solo tackle and his first career forced fumble in a win vs. CLE (10/2)... Made two tackles (one solo) including his first sack as a member of the Redskins in a win at BAL (10/9)... Added a tackle and a pass defensed in a win vs. PHI (10/16)... Tallied two tackles (one solo) at DET (10/23)... Posted two tackles (one solo) at DET (10/23)... Posted two tackles (one solo) in a win vs. MIN (11/13)... Added a solo tackle in a win vs. GB (11/20)... Contributed two tackles (one solo) at DAL (11/24)... Recorded five solo tackles and a pass defensed at ARI (12/4)... Posted four tackles (two solo) in a win at PHI (12/11)... Added two tackles vs. CAR (12/19).

#### 2015 (JAGUARS/BEARS)

Spent the offseason with the Jaguars and was placed on Reserve/Injured on Sept. 5... Passed physical and was released off of Reserve/Injured on Oct. 20... Joined the Bears prior to Week 7... Active but did not play vs. MIN (11/1)... Inactive at SD (11/9), at STL (11/15) and vs. DEN (11/22)... Made Bears debut vs. GB (11/26) and played vs. SF (12/6)... Inactive vs. WAS (12/13).

#### 2014 (JAGUARS)

Played in all 16 games, contributing 24 tackles (17 solo, two for loss) and a sack... Also recovered a Nick Foles fumble in his Jaguars debut at PHI (9/7)... Recorded a sack of Titans quarterback Charlie Whitehurst at TEN (10/12)... Posted season highs with three tackles at IND (11/23), vs. HOU (12/7) and at HOU (12/28).

#### 2013 (STEELERS)

Played in all 16 games with seven starts... Totaled 40 tackles (27 solo), 3.0 sacks, one pass defensed and one fumble recovery... Made six tackles vs. TEN (9/8)... Contributed four tackles at CIN (9/16)... Registered first sack of the season at NYJ (10/13) when he took down Geno Smith for a two-yard loss... Started at defensive end vs. DET (11/17) and sacked Matthew Stafford for a seven-yard loss... Started at defensive end vs. CIN (12/15) and posted his third sack of the season on an eight-yard takedown of Andy Dalton.

#### 2012 (STEELERS)

Started at defensive end in all 16 games... Matched career high with three sacks and 40 tackles. Tied for the team lead with two fumble recoveries... Had a career-high two passes defensed at CIN (10/21)... Blocked a PAT vs. WAS (10/28)... Sacked Joe Flacco at BAL (12/2)... Had a career-high nine tackles, including a sack of Philip Rivers vs. SD (12/9).

#### 2011 (STEELERS)

Played in all 16 regular season games, starting 14 at defensive end... Totaled 36 tackles, 1.5 sacks, 20 quarterback pressures and one pass defensed... Started the lone postseason contest and added two tackles and one quarterback pressure... Registered three tackles and one pressure at CIN (11/13)... Posted a season-high five tackles vs. CIN (12/4)... Tied season-high with five tackles at SF (12/19)... Started at defensive end and had two tackles and in AFC Wild Card game at DEN (1/8).

#### 2010 (STEELERS)

Played in all 16 regular season games with nine starts... Totaled 20 tackles, three sacks, 18 quarterback pressures and two passes defensed... Started all three postseason contests, including Super Bowl XLV... Made his first career start at defensive end and the first of nine consecutive starts in place of injured Aaron Smith at NO (10/31), recording two tackles... Posted a six-yard sack on the Ravens' first drive of the game at BAL (12/5), his first of the season and second of his career... Recorded a seven-yard sack in the fourth quarter vs. CAR (12/23), his second sack of the season... Played in his first postseason contest in AFC Divisional Round vs. BAL (1/15), starting at defensive end and recording five tackles including his first postseason sack ... Started at defensive end and notched four tackles in AFC Championship vs. NYJ (1/23)... Saw significant action but did not start in Super Bowl XLV vs. GB (2/6) as the Steelers opened the game in nickel. Recorded a four-yard sack of Aaron Rodgers.

#### 2009 (STEELERS)

Played in all 16 games as a reserve defensive end and saw action on special teams as a rookie... Totaled seven tackles, including one sack, and added one fumble recovery... Made his NFL debut vs. TEN (9/10)... Made his first career tackle vs. CIN (11/15)... Registered a season-high three tackles (two solo) vs. OAK (12/6)... Posted the first sack of his career and recovered a fumble vs. BAL (12/27).

# 90 ZIGGY HOOD

# COLLEGE

Played collegiately at Missouri, where he started 35 (including the final 31) of the 50 games in which he played... Finished career with 170 tackles (98 solos), 15.5 sacks, 22.5 tackles for loss and 22 guarterback pressures. Also forced five fumbles and had three fumble recoveries... Was named team captain en route to a first-team All-Big 12 selection in 2008. Eamed Mizzou Defensive Lineman of the Year honors after starting all 14 games and posting a career-high 62 tackles (31 solo) while finishing second on the team with five sacks... Was an honorable mention All-Big 12 selection in 2007 after totaling 49 tackles, 5.0 sacks, eight tackles for loss and forcing three fumbles... Played in 10 games as a sophomore in 2006, making seven starts after missing action due to a broken foot... Saw action in all 12 games in 2005 and totaled 23 tackles, including 1.5 sacks and 2.5 tackles for loss.

# PERSONAL

Attended Palo Duro H.S. in Amarillo, Texas, where he was named 3-4A Defensive Player of the Year after making 93 tackles, including 13.0 sacks, and scoring three defensive touchdowns as a senior... Earned All-District honors his junior and senior seasons... As a junior, made 76 tackles, including 5.0 sacks and returned an interception for a touchdown... Also threw the shot put and discus for the school's track team... Majored in biology... Son of Mary Payne and Charles Hood... Legal first name is Evander. Received the nickname "Ziggy" from his grandmother when he was a child... Born Feb. 16, 1987.

# YEAR-BY-YEAR STATS

#### DEFENSE

UEFER	15E								
Year	Team	G	GS	Tack	Solo	Sack	PD	FF	FR
2009	Pit	16	0	8	5	1	2	0	1
2010	Pit	16	9	20	15	З	1	0	0
2011	Pit	16	14	31	19	1.5	1	0	0
2012	Pit	16	16	42	25	З	З	0	2
2013	Pit	16	7	39	26	З	0	0	1
2014	Jax	16	0	24	17	1	0	0	1
2015	Chi	2	0	Ο	0	0	0	0	0
2016	Was	14	12	29	16	1	2	1	0
Career		112	58	193	123	13.5	9	1	5

\*Tackle stats according to STATS, LLC

#### POSTSEASON

Year Tean	n G	GS	Tack	Solo	Sack	PD	FF	FR	
2010 Pit	З	2	10	8	2	0	0	0	
2011 Pit	1	1	4	4	0	0	0	0	
Career	4	з	14	12	2	0	0	0	

# CAREER HIGHS

#### SINGLE-GAME

Total Tackles:	8, last vs. San Diego (12/9/12)
Solo Tackles:	5, three times, last vs. Arizona (12/4/16)
Sacks:	1, many times, last at Baltimore (10/9/16)
Forced Fumbles:	1, vs. Cleveland (10/2/16)
Fumbles Recovered:	1, five times, last at Philadelphia (9/7/14)





### DOB: Oct. 1, 1990 // Clear Lake H.S. (Houston, Texas)

### MILESTONES

NFL debut: 9/20/15 (vs. STL)... Redskins debut: 9/20/15 (vs. STL)... First FG: 9/20/15 (vs. STL, 46 yards).

# TRANSACTIONS

Originally selected by the Buffalo Bills in the sixth round (177th overall) of the 2013 NFL Draft... Waived by the Bills on August 25, 2014... Signed to the New Orleans Saints' practice squad on December 17, 2014... Waived by the Saints on September 5, 2015... Signed with the Washington Redskins on September 14, 2015.

# YEAR-BY-YEAR

#### 2016 (REDSKINS)

Named the NFC's Special Teams Player of the Month for September after opening the season 11-for-11 on field goal attempts, becoming the first Redskins kicker to earn the honor. His 11 field goals were the most through three games in team history... Converted 3-of-3 field goal attempts and his lone PAT vs. PIT (9/12)... Added another 3-for-3 performance on field goals vs. DAL (9/18)... Tied a team record by converting a career-high five field goals on five attempts in a win at NYG (9/25), earning his first career NFC Special Teams Player of the Week honor... Made a 49-yard field goal and four PATs in a win vs. CLE (10/2). Extended career-long streak of consecutive regular season field goals to 16, dating back to 2015... Had his streak of consecutive field goal attempts end at 16 in a win at BAL (10/9) when his 56-yard attempt into 30 mph wind gusts fell short... Went 2-for-2 on field goal attempts including a 50-yarder in a win vs. PHI (10/16)... Went 1-for-2 on field goals at DET (10/23)... Helped force overtime with a 40-yard field goal in the fourth guarter but finished 2-for-4 on field goals in a tie against CIN (10/30) in London... Converted 4-of-4 field goal attempts and 2-of-2 PATs in a win vs. MIN (11/13). In the process, became the 29th player in team history to record 200 career points with the Redskins. Passed Scott Blanton (44) for 10th-most career field goals in franchise history... Made a 37-yard field goal and was 3-for-4 on PATs in exceedingly windy conditions in a win vs. GB (11/20)... Went 2-for-4 on field goals at DAL (11/24). Also added two PATs to reach 100 points on the season, becoming the first member of the Redskins to accomplish the feat in consecutive seasons since Graham Gano in 2010-11... Went 3-for-3 on field goal attempts at ARI (12/4), including a season-long 53-yarder. Set a new single-season career high and passed Brett Conway (52) for ninth on the team's all-time career field goals list... Had a streak of 15 consecutive games with a field goal snapped in a win at PHI (12/11). Was one game shy of tying Mark Moseley (16 consecutive games across the 1976-77 seasons) for the second-longest streak in team history... Converted all three field goal attempts vs. CAR (12/19). Entered the Top 10 in points in a single season in franchise history (including both kickers and position players). Pushed his field goal total this season to 31, tying Graham Gano (31 in 2011) and Chip Lohmiller (31 in 1991) for second-most in team history. Passed Sam Baker and John Hall (54 each) for seventh on the team's all-time made field goals list.

#### 2015 (SAINTS/REDSKINS)

Completed first season 25-of-28 on field goal attempts for Washington. His 89.3 field goal percentage in 2015 marked

the third-best single-season percentage in Redskins history... Spent the offseason with the Saints before being waived during final cuts... Signed with the Redskins in Week 2... Made NFL debut in win vs. STL (9/20), converting a 46-yard field goal and three PATs... Went 2-for-2 on field goal attempts at NYG (9/24)... Made a career-high three field goals in a 3-for-3 performance vs. PHI (10/4), also converting on two PATs... Went 2-for-3 on field goals at ATL (10/11), including a then-career-long 52-varder with no time remaining to force overtime. Became the first Redskins kicker to force overtime with a game-tying field goal in the final minute of regulation since John Hall vs. the New York Giants on Sept. 21, 2003... Recorded a career-long 54-yard field goal at NYJ (10/18), the longest Redskins field goal since Graham Gano's team-record 59-yard field goal on Nov. 6, 2011. Became the first Redskins kicker to record a field goal of 50 yards or more in consecutive games since John Hall in Weeks 5-6 of the 2003 season... Converted a 35-yard field goal and also kicked the NFL's first successful onside kick of the season in the largest comeback win (24 points) in team history vs. TB (10/25)... Hit a 23-yard field goal at NE (11/8)... Converted a career-high four field goals on four attempts against his former team vs. NO (11/15), pushing his career-best streak of consecutive made field goals to 10... Was 2-for-2 on PATs at CAR (11/22)... Went 2-for-3 on field goals and 2-for-2 on PATs in a win vs. NYG (11/29)... Converted three-of-four field goal attempts vs. DAL (12/7)... Converted his only field goal attempt - a 47-yarder into the wind at Solider Field - early in the fourth quarter in a three-point win at CHI (12/13)... Went 5-for-5 on PATs in a win vs. BUF (12/20)... Converted a 28-yard field goal and went 4-for-5 on PATs in a division-clinching win at PHI (12/26). Exceeded the 100-point mark for the season during the game, posting the 25th 100-point season in team history... Converted two field goal attempts in regular season finale at DAL (1/3)... Hit a 25-yard field goal in NFC Wild Card Round vs. GB (1/10).

#### 2014 (BILLS/SAINTS)

Signed to the Saints' practice squad on Dec. 17 after spending the offseason with the Bills.

#### 2013 (BILLS)

Inactive for each of the first five games with a groin injury before being placed on Injured Reserve on Oct. 7.

#### COLLEGE

Played collegiately at Florida State, setting a new NCAA career scoring record for kickers (466 points) during a storied four-year career... Also established new NCAA, ACC and Florida State records with 88 career field goals... His 88th career field goal in the Orange Bowl over Northern Illinois pushed him past Georgia's Billy Bennett (87, 2000-03)... Kicked at least one field goal in 46 career games to set the all-time NCAA record... AP All-American (Second Team) as a senior when he posted 140 points to set a new conference all-time single season scoring mark, as he made 25-of-30 field goal attempts and was a first-team All-ACC selection.

# B DUSTIN HOPKINS

# PERSONAL

Attended Clear Lake H.S. in Houston, where he was a twotime Texas 5A all-state selection and USA Today first-team All-American as a senior... Participated in the Under Armour All-America game... Also started in the secondary for Clear Lake... Boasted better than a 4.0 weighted GPA... Son of Jim and Karen Hopkins... Born Oct. 1, 1990.

# COMMUNITY

Immediately made his presence felt in the D.C. area upon his arrival in September 2015... Spoke to the male population about life goals during Males Make a Difference Day at Capital Heights Elementary School... Played in a flag football tournament with 120 middle school students at the team's indoor training facility... Served as a celebrity waiter to raise money for Ryan Kerrigan's Blitz for the Better foundation... Welcomed 1,100 children into the Redskins locker room at FedExField to meet Santa and take home toys for Christmas at Skins Santa Shoppe... Distributed hats and coats as part of the Share the Warmth event presented by Macy's.

# YEAR-BY-YEAR STATS

#### KICKING

<b>NIGNII</b>								
Year	Team	G	FG	Pct.	Lg	PAT	Pct.	Pts.
2015	Was	15	25/28	89.3	54	39/40	97.5	114
2016	Was	14	31/38	81.6	53	30/33	90.9	123
Career		29	56/66	84.8	54	69/73	94.5	237
KICKO	IFFS							
Year	Team	КО	ТВ	Pct	Yc	ds Av	g	
2015	Was	76	52	68.4	48	91 64	.4	
2016	Was	79	57	72.2	50	56 64	.0	
Career		155	109	70.3	99	47 64	.2	

#### ADDITIONAL

Game-Winning FGs: 1 (9/25/16 at NYG) Career-Best Streak: 16\* (Wk. 14 2015-Wk. 4 2016) \*Regular season only

#### POSTSEASON

2015: 1-of-1 on FG, 1-for-2 on PAT

# DUKE IHENACHO

6-1 // 208 4th NFL Season // San Jose State

#### DOB: June 16, 1989 // Serra H.S. (Gardena, Calif.)

#### MILESTONES

NFL debut: 9/30/12 (vs. DAK)... First NFL start: 9/5/13 (vs. BAL)... Redskins debut: 9/7/14 (at HOU)... First FF: 10/13/13 (vs. JAX, Justin Forsett)... First FR: 10/6/13 (at DAL, Dez Bryant)... First Super Bowl start: 2/2/14 (Super Bowl XLVIII vs. Seattle)

# TRANSACTIONS

Originally signed by the Denver Broncos as a college free agent on May 3, 2012... Waived by the Broncos on August 31, 2013... Signed to the Broncos' practice squad on September 1, 2012... Signed to the Broncos' active roster on September 29, 2012... Waived by the Broncos on October 11, 2012... Signed to the Broncos' practice squad on October 13, 2012... Signed to the Broncos' active roster on October 30, 2012... Waived by the Broncos on November 13, 2012... Signed to the Broncos on November 13, 2012... Signed to the Broncos on November 13, 2012... Signed futures contract with the Broncos on January 15, 2013... Resigned with the Broncos on April 21, 2014... Waived by the Broncos on August 30, 2014... Claimed off waivers by the Washington Redskins on August 31, 2014... Re-signed with the Redskins as an exclusive rights free agent on March 4, 2015... Re-signed with the Redskins on March 9, 2016.

## PRO

Joined the Redskins via waiver claim after final cuts prior to the 2014 season... Spent the first two years of his career with the Denver Broncos, appearing in 17 regular season games with 14 starts and amassing 72 tackles (55 solo), six passes defensed, three forced fumbles and two fumbles recovered in his time there... Started all three postseason games for the Broncos following the 2013 season, including a start in Super Bowl XLVIII.

#### YEAR-BY-YEAR

#### 2016 (REDSKINS)

Inactive vs. PIT (9/12)... Contributed on special teams vs. DAL (9/18)... Recorded three solo tackles in a win at NYG (9/25)... Added two solo tackles in a win vs. CLE (10/2)... Tied for team lead with nine tackles (eight solo) and a pass defensed in a win at BAL (10/9)... Tallied four tackles (three solo) in a win vs. PHI (10/16)... Posted a solo tackle at DET (10/23)... Recorded four solo tackles and a pass defensed in a tie against CIN (10/30) in London... Made two solo tackles in a win vs. MIN (11/13)... Added a solo tackle in a win vs. GB (11/20)... Tied for team lead with five tackles (three solo) at DAL (11/24)... Tied for team lead with six solo tackles at ARI (12/4)... Posted seven solo tackles in a win at PHI (12/11)... Made three tackles (one solo) vs. CAR (12/19).

#### 2015 (REDSKINS)

Made three tackles (one solo) vs. MIA (9/13) before leaving the game with a wrist injury... Placed on Reserve/Injured list on Sept. 15.

#### 2014 (REDSKINS)

Claimed by the Redskins on waivers following final cuts... Played on special teams in Redskins debut at HOU (9/7)... Contributed an assisted tackle vs. JAX (9/14)... Played on special teams at PHI (9/21) before exiting the game with a foot injury.

#### 2013 (BRONCOS)

Started 14 of the 15 regular season games in which he played, ranking third on the team and second among defensive backs with 72 tackles. while adding six passes defensed... Tied for the team lead with three forced fumbles and recovered a team-best two fumbles... Started all three postseason games and finished with 15 tackles... Made his first career start and led the team with 12 tackles (11 solo), including one for a loss and added his first three career pass breakups vs. BAL (9/5)... Recovered his first career fumble and broke up a pair of passes at DAL (10/6)... Ranked second on the team with five tackles in Denver's AFC Championship Game vs. NE (1/19).

#### 2012 (BRONCOS)

Spent four weeks on the Broncos' active roster as a rookie, seeing action in two games and recording one special teams tackle... Saw action vs. OAK (9/30) and at CIN (11/4)... Spent the remainder of the 2012 campaign on the club's practice squad.

#### COLLEGE

Played collegiately at San Jose State from 2007-11, totaling 268 tackles (142 solo), seven interceptions, 23 passes defensed, three forced fumbles and four fumble recoveries in his 47 games... Scored three defensive touchdowns, two off interceptions and one resulting from a fumble recovery... Became the first Spartan to earn first-team All-Western Athletic Conference honors three times... Recorded 73 tackles his senior year to rank third on the team... Named to the preseason Jim Thorpe Award Watch List in 2009 and went on to return an interception for a touchdown in back-to-back games as one of only two players in the country to accomplish that feat... Tallied the Spartans' only blocked punt as a freshman as the youngest player on the squad.

#### PERSONAL

Attended Serra H.S. in Gardena, Calif., where he played just two seasons of prep football... Made 73 tackles on defense along with 17 receptions for 335 yards (19.7 avg.) and a touchdown on offense as a senior... Majored in business marketing at San Jose State... Participated in the Draft Day Party at FedExField and the inaugural Redskins Golf Classic in 2015... In 2014, distributed winter coats and Redskins knit hats and scarves to over 300 children from the Maryland, D.C. and Virginia areas at the team's annual Covered for the Holidays event. Also welcomed and distributed toys for 1,100 children at the team's annual Skins Santa Shoppe... His older brother, Carl, played at San Jose State from 2006-10, and appeared in three games for the Oakland Raiders in 2012... Majored in communications at San Jose State... Last name is pronounced "EE-ah-NAH-cho"... Born June 16, 1989, in Torrance, Calif.

# 29 DUKE IHENACHO

# YEAR-BY-YEAR STATS

#### DEFENSE

Year	Team	G	GS	Tack	Solo	Sack	INT	PD	
2012	Den	2	0	Ο	0	Ο	0	0	
2013	Den	15	14	72	55	0	0	6	
2014	Was	З	0	1	0	Ο	0	0	
2015	Was	1	1	З	1	Ο	0	0	
2016	Was	13	8	46	40	Ο	0	2	
Career		34	23	122	96	0	0	8	
*Tackle	e stats ac	cording	to STA	ATS, LLC	,				

ADDITIONAL FF-FR: 3-2 in 2013

#### POSTSEASON

Year	Team	G	GS	Tack	Solo	Sack	INT	PD	
2012	SF	З	З	15	10	Ο	0	0	
Career		3	3	15	10	0	0	0	

# CAREER HIGHS

#### SINGLE-GAME

Total Tackles:	12, vs. Ba
Solo Tackles:	11, vs. Balt
Passes Defensed:	2, at Dalla
Forced Fumbles:	1, three tii
Fumble Recoveries:	1, twice, la

12, vs. Baltimore (9/5/13) 11, vs. Baltimore (9/5/13) 2, at Dallas (10/6/13) 1, three times, last at NE (11/24/13) 1, twice, last at Indianapolis (10/20/13)



# MATT IDANNIDIS

6-3 // 308 Rookie // Temple

DOB: Jan. 11, 1994 // Hunterdon Central Regional H.S. (Flemington, N.J.)

NFL debut: 9/25/16 (at NYG)

## TRANSACTIONS

MILESTONES

Originally selected by the Washington Redskins in the fifth round (152nd overall) of the 2016 NFL Draft... Waived on September 3, 2016... Signed to the Redskins' practice squad on September 4, 2016... Signed to the Redskins' active roster on September 19, 2016.

# YEAR-BY-YEAR

#### 2016 (REDSKINS)

Waived during final cuts but signed to the practice squad a day later... Promoted to the Redskins' active roster in Week 3... Made NFL debut in his home state of New Jersey, appearing on special teams in a win at NYG (9/25)... Played on defense and special teams in a win vs. CLE (10/2)... Added two tackles (one solo) in a win at BAL (10/9)... Posted a solo tackle in a win vs. PHI (10/16)... Made a solo tackle at DET (10/23)... Inactive at CIN (10/30), vs. MIN (11/13), vs. GB (11/20) and at DAL (11/24)... Contributed on defense and special teams at ARI (12/4)... Added two solo tackles in a win at PHI (12/11)... Contributed a solo tackle vs. CAR (12/19).

# COLLEGE

Played collegiately at Temple from 2012-15, appearing in 43 career games for the Owls... Posted 118 career tackles (77 solo, 30.0 for loss), 10.0 sacks, eight pass breakups and a forced fumble... Two-time team captain... Started every game in 2015, earning first-team All-AAC honors and being named a third-team All-American by Phil Steele... Led all Temple defensive linemen with 47 tackles and led the entire defense with 11.0 tackles for loss. Named second-team All-AAC... Changed his number from No. 95 to No. 9 in keeping with school tradition that dictates single-digit numbers be given to the toughest players on the team... Played in every game as a sophomore in 2013, tying for the Owls lead with 3.0 sacks and finishing as the defensive line's leading tackler (26)... Played in six games as a true freshman in 2012.

# PERSONAL

Attended Hunterdon Central Regional H.S. in Flemington, N.J., where he was a team captain and three-year letterwinner... Was a 2011 Newark Star-Ledger second-team all-state selection, a first-team all-state Group 4 honoree, and all-West Jersey honoree... Helped the Red Devils to three consecutive Mid-State 39 Delaware Division Conference championships from 2009-11... As a senior, posted 101 tackles (65 solo, 14 for loss), 8.0 sacks, three fumble recoveries, a blocked punt and a touchdown... Majored in communication studies... Son of Betsy Ioannidis. Has two brothers, Andrew and Kevin... Last name pronounced "eye-an-NYE-dis"... Born Jan. 11, 1994 in Marlton, N.J.

# YEAR-BY-YEAR STATS

DEFEI	NSE								
Year	Team	G	GS	Tack	Solo	Sack	PD	FF	FR
2016	Was	8	0	7	5	0	Ο	Ο	0
Career		8	0	7	5	0	0	0	0

\*Tackle stats according to STATS, LLC



R 5-10 // 175 9th NFL Season // California

DOB: December 1, 1986 // Long Beach (Calif.) Polytechnic H.S.

# MILESTONES

Three-time Pro Bowler (2009, 2010, 2013 seasons) The Sporting News All-Pro First Team (2009) Associated Press All-Pro Second Team (2009) NFL Top 100 Players >> No. 29 in 2010, 71 in 2011, 63 in 2013, 50 in 2014

## MILESTONES

NFL debut: 9/7/08 (vs. STL)... First NFL start: 9/7/08 (vs. STL)... Redskins debut: 9/7/14 (at HOU)... 100th NFL game: 12/14/14 (at NYG)... First reception: 9/7/08 (vs. STL, 47 yards from Donovan McNabb)... First receiving TD: 9/28/08 (at CHI, 22 yards from Donovan McNabb)... First multi-receiving TD game: 10/13/13 (at TB, 2)... First 100-yard receiving game: 19/7/08 (vs. STL, 106 yards)... First 150-yard receiving game: 12/13/09 (at NYG, 178 yards)... First 200-yard receiving game: 12/12/10 (at DAL, 210 yards)... First rushing attempt: 9/21/08 (vs. PIT, one yard)... First PR TD: 10/5/08 (68 yards)... First KR: 9/21/08 (vs. PIT, 12 yards)

# TRANSACTIONS

Originally selected by the Philadelphia Eagles in the second round (49th overall) of the 2008 NFL Draft... Designated Eagles' franchise player on March 1, 2012... Re-signed with the Eagles on March 14, 2012... Released by the Eagles on March 28, 2014... Signed with the Washington Redskins on April 2, 2014.

# PRO

One of the league's most explosive playmakers... Three-time Pro Bowler in 2009, 2010 and 2013 who became the first player in NFL history to earn a Pro Bowl berth at two positions in 2009... In his first season in Washington in 2014, averaged 20.9 yards per reception on 56 catches, becoming the first member of the Redskins to finish a season as the NFL leader in yards per reception since Henry Ellard in 1996... Joined the Redskins as a free agent in the 2014 offseason after having previously appeared in 87 regular season games with 86 starts... In his first six seasons with Philadephia, amassed 356 receptions for 6,117 yards (17.2 avg.) with 32 receiving touchdowns and 57 rushing attempts for 373 yards (6.5 avg.) and three rushing touchdowns. Also returned 131 punts for 1,294 yards (9.9 avg.) with four touchdowns and added 29 yards on four kick returns in that span... Became one of only two players in NFL history to have recorded a rushing touchdown, receiving touchdown and punt return touchdown in each of his first three seasons, joining Dick Todd, who accomplished the feat with the Redskins from 1939-41.

# YEAR-BY-YEAR

#### 2016 (REDSKINS)

Recorded six receptions for a team-high 102 yards vs. PIT (9/12), his eighth 100-yard game as a member of the Redskins... Gained 40 yards on three receptions vs. DAL (9/18)... Led the Redskins with 96 receiving yards on a teamhigh-tying five receptions with one touchdown in a win at NYG (9/25). Scored on a 44-yard reception. On the play, surpassed 8.000 career receiving vards in regular season play, becoming the ninth active player to reach the mark, joining Andre Johnson, Steve Smith Sr., Larry Fitzgerald, Anquan Boldin, Brandon Marshall, Jason Witten, Antonio Gates and Vincent Jackson... Caught one pass for five yards but drew two pass interference penalties covering 71 yards in a win vs. CLE (10/2)... Gained 35 yards on three receptions in a win at BAL (10/9)... Caught four passes for 55 yards in a win vs. PHI (10/16)... Gained 35 yards on five receptions at DET (10/23)... Recorded three receptions for 48 yards in a tie against CIN (10/30) in London... Inactive with a shoulder injury vs. MIN (11/13)... Caught four passes for 51 yards including a 17-yard touchdown in a win vs. GB (11/20). The 17-yard touchdown was the second-shortest score of his 12 receiving touchdowns as a member of the Redskins... Gained 118 yards on four receptions, including a 67-yard touchdown, at DAL (11/24)... Recorded a 59-vard reception at ARI (12/4). giving him a 50-yard catch in back-to-back games for the first time since Weeks 11-12 of the 2015 season... Caught three passes for 102 yards including an 80-yard touchdown in a win at PHI (12/11). The touchdown was his 22nd career 60-plus-yard touchdown, moving past Devin Hester (21) for sole possession of second-most total touchdowns of 60 yards or more in NFL history and one shy of tying Jerry Rice (23) for the most in NFL history. The touchdown was also his 26th career 50-plus-yard touchdown, tying Steve Smith, Sr. (26) for fourth in total touchdowns of 50 vards or more in the NFL since the 1970 merger. Recorded a reception of 50 yards or more in a third consecutive game for the first time since Weeks 6-8 of the 2009 season. Recorded his 10th 100-yard receiving game as a member of the Redskins, tying Henry Ellard (10) for ninth-most in team history... Led team with 111 yards on seven receptions vs. CAR (12/19). Recorded his 11th 100-yard receiving game with the Redskins, tying Ricky Sanders for eighth-most in team history. Recorded back-to-back 100-yard receiving games for the first time since Weeks 8-9 of the 2014 season.

#### 2015 (REDSKINS)

Started all nine regular season games in which he played and one postseason game. Recorded 30 regular season receptions for 528 yards with four receiving touchdowns despite missing the majority of the first eight weeks of the season... Made 100th career start in season opener vs. MIA (9/13) but exited game early with a hamstring injury... Inactive in Weeks 2-7... Returned in Week 9 at NE (11/8), catching three passes for 15 yards... Caught two passes for 44 yards vs. NO (11/15)... Gained 87 yards on five receptions including a 56-yard touchdown at CAR (11/22)... Caught two receptions for 66 yards including a 63-yard touchdown in a win vs. NYG (11/29). Moved past Joev Gallowav (22) into sole possession of fifth-most total touchdowns of 50 yards or more since the 1970 merger. Also tied Lance Alworth for fourth-most total touchdowns of 60 yards or more all-time... Gained 80 yards on six receptions vs. DAL (12/7), including a 28-yard touchdown in the final minute... Gained 43 yards on two receptions in a win at CHI (12/13)... Gained a season-high 153 receiving yards on six receptions including a 77-vard touchdown in a win vs. BUF (12/20). The touchdown was his 20th career total touchdown of 60 yards or longer, tying Pro Football Hall of Famer Bobby Mitchell for thirdmost in NFL history... Caught four passes for 40 yards in a division-clinching win at PHI (12/26)... Active but did not play at DAL (1/3)... Caught two passes for 17 yards in NFC Wild Card Round vs. GB (1/10).

#### 2014 (REDSKINS)

Played in 15 games with 13 starts, leading the Redskins with 1,169 receiving yards on 56 receptions and a team-high six receiving touchdowns... Led NFL with 20.9 yards per catch, becoming the fourth player in team history to accomplish the feat (Henry Ellard in 1996, Jim Podoley in 1957 and Hugh Taylor in 1950)... Posted the ninth season in team history with at least 20.0 yards per reception, joining Hugh Taylor (1950, 1952, 1953), Charlie Brown (1982), Bill Anderson (1959), Bobby Mitchell (1963), Jim Podoley (1957) and Clint Didier (1986)... Became the fifth member of the Redskins to post 1,000 receiving yards in his first season in Washington (Bobby Mitchell in 1962, Henry Ellard in 1994, Laveranues Coles in 2003 and Santana Moss in 2005)... Became the first player in team history to post 1,100 receiving yards on fewer than 60 receptions and was the first NFL player to accomplish the feat since Vincent Jackson in 2011... Started in his Redskins debut at HOU (9/7), catching eight passes for 62 yards (7.8 avg.)... Started and caught one pass for 19 yards vs. JAX (9/14) before exiting with an injury... Started in his return to PHI (9/21) and posted a then-season-high 117 receiving yards on four receptions including an 81-yard bomb for a touchdown. The 100-yard receiving game was the 21st of his career and his first with the Redskins. Combined with Pierre Garçon to become the first two Redskins receivers to accumulate 100 receiving yards in the same game for the first time since Laveranues Coles (180) and Rod Gardner (118) accomplished the feat at Atlanta on Sept. 13, 2003... Caught one pass for nine yards vs. NYG (9/25)... Posted a season-high 157 receiving yards on five receptions with a 60-yard touchdown vs. SEA (10/6)... Started and caught three passes for 115 yards including a 64-yard touchdown at ARI (10/12). Was his 20th career total touchdown of 50 vards or more, passing teammate Santana Moss for sole possession of the 10th-most total touchdowns of 50-plus yards in the NFL since the 1970 merger, joining Jerry Rice, Randy Moss, Terrell Owens, Steve Smith, Joey Galloway, Ken Burrough, Devin Hester, Mel Gray and Stanley Morgan as the only players to score 20 total touchdowns of 50 yards or more since the merger. Became the first member of the Redskins to record three 50-plus-yard total touchdowns in a season since Santana Moss in 2008... Started vs. TEN (10/19), catching three passes for 49 yards (16.3 avg.) and drawing a fourth quarter pass interference call to set up Kai Forbath's game-winning 22-yard field goal... Caught six passes for a game-high 136 yards in an overtime win vs. DAL (10/27)... Started and recorded a game-high 120 receiving yards on four receptions and caught one receiving touchdown at MIN (11/2). Became the first member of the Redskins to record five 100-yard receiving games in the first nine games of a season since Pro Football Hall of Famer Bobby Mitchell in 1962. Recorded four 100-yard games in a five-game span for the first time in his career... Started and caught four passes for 35 yards and added a two-yard rush vs. TB (11/16)... Caught two passes for 39 yards at SF (11/23)... Started and recorded 84 yards and a touchdown on five receptions (16.8 avg.) at IND (11/30)... Inactive vs. STL (12/7)... Started and caught three passes for 15 yards and added a nine-yard rush at NYG (12/14)... Recorded four receptions for 126 yards (31.5 avg.) in a win vs. his former team vs. PHI (12/20). Broke 1,000 yards on the season, becoming the fifth member of the Redskins to post 1,000 receiving yards in his first season in Washington (Bobby Mitchell in 1962, Henry Ellard in 1994, Laveranues Coles in 2003 and Santana Moss in 2005). Registered his sixth 100-yard receiving game, the fourth time a Redskins receiver has done so since 1960 (Bobby Mitchell, 7 in 1962 and 6 in 1963; Art Monk, 6 in 1985)... Caught two passes for 86 yards with a touchdown in a start vs. DAL (12/28) and became the first player in team history to post 1,100 receiving yards on fewer than 60 receptions in a single season. Scored on a 69-yard

touchdown reception from Robert Griffin III, his fourth of the season of 50 yards or more, the most by a member since Santana Moss in 2005.

#### 2013 (EAGLES)

Earned Pro Bowl honors for the third time in his career after logging career highs in receptions (82), yards (1,332), touchdowns (9) and 100-yard games (five). Played in all 16 games, starting all 16 for the first time in his career... Ranked ninth in the NFL in both yardage and yards per catch (16.2)... Marked his third 1,000-yard season... His 82 catches were fourth-most in team history... Grabbed seven passes for 104 yards, including a 25-yard TD pass from Vick at WAS (9/9)... Snagged nine passes vs. SD (9/15) for 193 yards and a touchdown, tying Tommy McDonald (five) for the most 150+ yard receiving games in team history... Earned NFC Offensive Player of the Week honors with a seven-catch, 132-yard and one-touchdown performance at NYG (10/6)... Posted a career-high two TD receptions at TB (10/13), both from Nick Foles... Led team with 150 yards on five catches at DAK (11/3), including a 46-yard touchdown from Foles and a 59-yard grab to set up another touchdown... Grabbed a 55vard touchdown pass from Foles at GB (11/10) after the ball deflected off the hands of two Packers defensive backs... Recorded a 19-yard touchdown reception from Foles vs. DET (12/8)... Recorded a career-high 10 catches for 195 yards and a touchdown at MIN (12/15).

#### 2012 (EAGLES)

Played in 11 games, starting all 11... Caught 45 passes for 700 yards with two touchdowns... Recorded seven receptions for 114 yards, including a 49-yarder vs. BAL (9/16)... Hauled in six passes for 99 yds. vs. NYG (9/30), including a 19-yard touchdown... Snared a 77-yard touchdown pass from Michael Vick at NO (11/5) as part of a 100-yard night.

#### 2011 (EAGLES)

Played in 15 games, starting all 15... Led the Eagles with 961 receiving yards and teamed with Jeremy Maclin and Brent Celek to become the first trio of Eagles to each post 800+ yards in team history... Posted 102 receiving yards on six catches at STL (9/11), including a six-yard touchdown from Vick... Racked up a season-high 171 yards on six catches vs. SF (10/2), including grabs of 61 and 45 yards from Vick... At NYG (11/20), set up a FG with a 32-yard catch from Vince Young, set up a touchdown with a 51-yard punt return, and set up the game-winning touchdown with a 10-yard catch and run from Young on 3rd-and-4... Hauled in a 34-yard touchdown pass from Vick at MIA (12/11)... 62-yard touchdown from Michael Vick vs. WAS (1/1) was his longest of the season, as he totaled four catches for 86 yards in the game.

#### 2010 (EAGLES)

Started all 14 games in which he appeared... Led the Eagles with 1,056 receiving yards and led the NFL with a 22.5 yards per catch average... Grabbed a 45-yard touchdown pass from Vick at DET (9/19) as part of a 135-yard receiving day. Also caught a 53-yard bomb from Vick to set up another touchdown... Racked up 153 receiving yards (five catches) at JAX (9/26), including a 61-yard catch and run for a touchdown from Vick... Scored on a 31-yard rush and a 34-yard reception in the first quarter vs. ATL (10/17). Became the first WR to post a rushing and receiving touchdown in each of his first three NFL seasons since Jerry Rice (1985-87) ... Piled up 109 receiving yards (seven catches) vs. IND (11/7), including a nine-yard touchdown and a 58-yard grab from Vick... Snagged an 88-yard touchdown from Vick on first play at WAS (11/15), the longest opening play from scrimmage in team history... Broke a fourth quarter tie in consecutive games at DAL (12/12) and at NYG (12/19).

#### 2009 (EAGLES)

Played in 15 games, starting all 15... Averaged 52.8 yards per score in 2009, the highest in NFL history among players with at least 10 touchdowns in a season, breaking a record set by Chicago's Harlon Hill (50.6 in 1956)... Led the NFL with a 15.2 punt return average, the fourth-highest single-season average in team history. Also returned two punts for touchdowns, tying Brian Westbrook for the most by an Eagle in a season... His 18.6 yards per catch average finished second in the NFL among players with 30+ receptions... Posted a then-career high in receiving yards (1,156), fourth-most in the NFC... His nine touchdowns and 1,156 receiving yards were the highest totals by an Eagle since Terrell Owens' 14 touchdowns and 1,200 yards in 2004... Garnered five NFC honors in the regular season: NFC Special Teams Player of the Week at CAR (9/13) and at NYG (12/13), NFC Offensive Player of the Week at WAS (10/26) and NFC Special Teams Player of the Month in September and December... Had five 100-yard games in 2009... Garnered NFC Special Teams Player of the Month honors in December with a 14.4-yard punt return average and a 72-yard punt return for a touchdown at NYG (12/13)... Notched NFC Special Teams Player of the Month honors in Sept. with a 22.2 punt return average and an 85-yard punt return for a touchdown vs. CAR (9/13)... Earned NFC Special Teams Player of the Week honors at NYG (12/13) when he had a 72-yard punt return for a touchdown, his second of the season and the third of his career to set a new team record. Also had a 60-yard touchdown reception and posted a career-high 178 yards... Earned NFC Offensive Player of the Week honors at WAS (10/26) with a career-long 67-yard rushing touchdown on the game's opening drive. Also caught a 57-yard touchdown pass from Donovan McNabb, becoming the second player in team history to have a rushing and receiving touchdown of 50+ vards in the same game (Bosh Pritchard vs. WAS on 10/23/49]... Earned NFC Special Teams Player of the Week honors for his performance at CAR (9/13) when he broke an 85-yard punt return for a touchdown, the second of his career and the second-longest in team history (Vai Sikahema, 87 yards on 11/22/92 at NYG). His 106 punt return yards that day was the 3rd-highest total in franchise history behind Vai Sikahema (111) and Reno Mahe (108).

#### 2008 (EAGLES)

Played in all 16 games, starting 15... Led the team and finished second among all NFL rookie receivers in receptions (62) and receiving yards (912) in 2008... Scored touchdowns via rushing, receiving and punt return in 2008, becoming the 12th player in Eagles history to achieve that feat and the first since RB Brian Westbrook in 2003... Started in his NFL debut vs. STL (9/7) and recorded six catches for 106 yards - the second-highest total in team history for a rookie... Eclipsed the 100-yard receiving mark in each of his first two games (9/7 vs. STL., 9/15 at DAL), making him only the second player in NFL history to start a career with two consecutive 100yard games (Eagles WR Don Looney, 1940)... Snagged his first-career touchdown, a 22-yarder from Donovan McNabb, to go along with five receptions for 71 yards at CHI (9/28)... Scored his first-career punt return touchdown on a 68yard return in the first quarter vs. WAS (10/5)... Scored his first-career rushing touchdown on a nine-yard direct snap vs. NYG (11/9)... Recorded a 21.8-yard average on five punt returns, including returns of 62 and 30 yards in a playoff win in the NFC Wild Card Round at MIN (1/4). His 109 punt return yards were the most ever in an Eagles postseason game and his 62-yard return was the second-longest in Eagles postseason history... Scored his first-career postseason touchdown on a 62-yard pass from Donovan McNabb in the NFC Championship game at ARI (1/18).

# COLLEGE

Played collegiately at California from 2005-07, appearing in 36 games with 34 starts... Recorded 162 career receptions for 2,423 yards (15.0 avg.) with 22 receiving touchdowns and added 24 rushing attempts for 199 yards (8.3 avg.) and one rushing touchdown. Also returned 38 career punts for 633 yards (16.7 avg.) with six touchdowns... As a junior in 2007, caught 65 passes for 762 yards (11.7 avg) and six touchdowns en route to first-team AFCA All-American honors. Added All-Pac-10 Conference second-team honors as a receiver and punt returner... Captured the inaugural Randy Moss Award as the top return man in the nation and earned consensus All-American honors as a returner in 2006, leading the NCAA with an 18.2-yard average and school and league season-records with four touchdowns on 25 punt returns for a school-record 455 yards... Was named firstteam All-Pac 10 Conference as a receiver and punt returner after starting all 13 games at receiver, hauling in 59 passes for a career-high 1,060 yards (18.0 avg) and nine touchdowns... As a true freshman in 2005, started 10 of 11 games at receiver, finishing with 38 catches for 601 yards (15.8 avg) and seven touchdowns.

# PERSONAL

Attended Long Beach (Calif.) Polytechnic H.S, where he received the 2004 Glenn Davis Award from the Los Angeles Times as Southern California's Player of the Year... Registered 60 receptions for 1,075 yards and scored 15 total touchdowns as a senior in leading his team to a CIF Southern Section championship. Also played emergency defensive back in section title game against Los Alamitos H.S. and recorded two interceptions, including one he returned 68 yards for a touchdown... Earned U.S. Army All-American Bowl Most Valuable Player honors in San Antonio after he caught seven passes for 141 yards and passed for a 45-yard touchdown... Created The DeSean Jackson Foundation for Pancreatic Cancer in honor of his father, Bill, who passed away from pancreatic cancer in 2009. The foundation raises money and awareness and also works to improve the quality of life for patients and their immediate family members... In his first season in Washington in 2014, he hosted 50 children from Horton's Kids youth organization for Shop with a Jock event, spoke to Dogwood Elementary students about the importance of preventing bullying and participated in teammate Robert Griffin III's Friday Night Lights camp for 300 boys and girls at Anacostia (D.C.) High School... In 2011, when then-13-year-old Nadin Khoury made a brave appearance on "The View" to tell his story of being beaten by six older students to a national TV audience, Jackson made it a point to visit him on set and lift his spirits. Jackson regularly speaks with Nadin and took him to the ESPYs as a special guest... Graced the cover of EA Sports NCAA Football 2009... In 2011, took part in a Nike and Foot Locker TV ad along with NBA stars Amar'e Stoudemire and Chris Bosh. Also appeared with Ray Lewis, Shawne Merriman and Tony Gonzalez on a Funny or Die web show entitled "Field of Dreams2: NFL Lockout with Taylor Lautner"... In 2010, was joined by Dwight Howard, Chris Johnson, Tyson Gay, Maurice Greene and Shaquille O'Neal in a relay race on an episode of ABC's "Shaq Vs."... Majored in social welfare... Is the founder and CEO of Jaccpot Records and has five artists in that record label company as of the 2014 offseason... Has four older brothers who all played football in college - Byron (San Jose St.), Derrick (Idaho St.), Travis (Utah St.) and Jay (Santa Monica Junior College). Also has an older sister, Adreea... Born Dec. 1, 1986.

# YEAR-BY-YEAR STATS

RECEI	VING							
Year 2008 2009 2010 2011 2012 2013 2014 2015 2016 <b>Career</b>	Team Phi Phi Phi Phi Phi Was Was Was	<b>GP</b> 16 15 14 15 11 16 15 9 13 <b>124</b>	<b>GS</b> 15 14 15 14 15 11 16 13 9 13 121	Rec 62 62 47 58 45 82 56 30 49 <b>491</b>	Yds 912 1156 1056 961 700 1332 1169 528 857 8671	Avg 14.7 18.6 22.5 16.6 15.6 16.2 20.9 17.6 17.5 17.7	Lg 60 71t 91t 62t 77t 61t 81t 77t 80t <b>91t</b>	<b>TD</b> 2 9 6 4 2 9 6 4 9 6 4 4 <b>46</b>
RUSH	ING							
Year 2008 2010 2011 2012 2013 2014 2015 2016 Career		<b>GP</b> 16 15 14 15 11 16 15 9 13 <b>124</b>	<b>GS</b> 15 14 15 11 16 13 9 13 <b>121</b>	Att 17 11 16 7 3 3 4 0 0 <b>61</b>	Yds 96 137 104 41 -7 2 7 0 0 <b>380</b>	Avg 5.6 12.5 6.5 5.9 -2.3 0.7 1.8 0 0 <b>6.2</b>	Lg 21 67t 31t 18 5 8 9 0 0 0 <b>67t</b>	<b>TD</b> 1 1 1 0 0 0 0 0 <b>3</b>
	RETUR	-						
<b>Year</b> 2008	<b>Team</b> Phi	<b>PR</b> 50	<b>Yds</b> 440 441	<b>Avg</b> 8.8 15.2	<b>Lg</b> 68t 85t	<b>TD</b> 1 2		
2009 2010 2011 2012 2013 2014 2015 <b>Career</b>	Phi Phi Phi Phi Was Was	29 20 17 1 14 1 2 <b>134</b>	231 114 -3 71 0 -5 <b>1289</b>	11.6 6.7 -3 5.1 0 -2.5 <b>9.6</b>	65t 51 -3 32 0 2 <b>85t</b>	1 0 0 0 <b>4</b>		
2009 2010 2011 2012 2013 2014 2015 <b>Career</b>	Phi Phi Phi Phi Was Was	20 17 14 1 2 <b>134</b>	231 114 -3 71 0 -5	6.7 -3 5.1 0 -2.5	51 -3 32 0 2			
2009 2010 2011 2012 2013 2014 2015 <b>Career</b> <b>KICK I</b> <b>Year</b> 2008 2009 2011 2013 2015 <b>Career</b>	Phi Phi Phi Phi Was Was <b>RETURN</b> Phi Phi Phi Phi Phi Was	20 17 14 1 2 <b>134</b>	231 114 -3 71 0 -5	6.7 -3 5.1 0 -2.5	51 -3 32 0 2			

Fumbles-Lost: 4-2 in 2008, 3-1 in 2009, 4-1 in 2010, 1-1 in 2011, 1-0 in 2012, 1-0 in 2013, 1-1 in 2015

# POSTSEASON STATS

#### RECEIVING

Year	Team	GP	GS	Rec	Yds	Avg	Lg	TD					
2008	Phi	З	3	11	207	18.8	62t	1					
2009	Phi	1	1	З	14	4.7	6	1					
2010	Phi	1	1	2	47	23.5	28	0					
2013	Phi	1	1	3	53	17.7	40	0					
2015	Was	1	1	2	17	8.5	14	0					
Career		7	7	21	338	16.1	62t	2					
PUNT	RETUR	N											
Year	Team	PR	Yds	Avg	Lg	TD							
2008	Phi	7	122	17.4	62	Ο							
2009	Phi	2	9	4.5	8	Ο							
2010	Phi	1	14	14	14	Ο							
2013	Phi	1	29	29	29	0							
Career		11	174	15.8	62	0							

# ADDITIONAL

Fumbles-Lost: 1-1 in 2008 Rushing: 1 rush for 2 yards (2.0 avg.) in 2008

# CAREER HIGHS

#### SINGLE-GAME

i
1
i
;
1

10, at Minnesota (12/15/13) 210, at Dallas (12/12/10) 91t, at Dallas (12/12/10) 2, at Tampa Bay (10/13/13) 3, three times, last vs. IND (11/7/10) 67, at Washington (10/26/09) 67t, at Washington (10/26/09) 1, three times, last vs. Atlanta (10/17/10) 8, vs. St. Louis (9/7/08) 106, at Carolina (9/13/09) 85t, at Carolina (9/13/09) 1, four times, last at NY Giants (12/19/10)

# **RICKY JEAN FRANCOIS**

6-3 // 313 8th NFL Season // LSU

#### DOB: Nov. 23, 1986 // Carol City H.S. (Miami Gardens, Fla.)

#### MILESTONES

NFL debut: 12/20/09 (at PHI)... Redskins debut: 9/13/15 (vs. MIA)... First NFL start: 10/9/11 (vs. TB)... First sack: 10/17/10 (vs. OAK, Jason Campbell)... First multi-sack game: 11/24/13 (at ARI, 2)... First FF: 10/17/10 (vs. OAK, Jason Campbell)... First FR: 9/28/14 (vs. TEN, Kendall Wright)... First postseason sack: 1/4/14 (vs. KC, Alex Smith)

#### TRANSACTIONS

Originally selected by the San Francisco 49ers in the seventh round (224th overall) of the 2009 NFL Draft... Signed with the Indianapolis Colts as an unresricted free agent on March 14, 2013... Released by the Colts on February 23, 2015... Signed with the Washington Redskins on February 27, 2015.

#### PRO

Leader and locker room presence who joined the Redskins as a free agent in the 2015 offseason... Enters 2016 having previously appeared in 93 career regular season games with 29 starts, compiling 120 tackles (73 solo), 10.5 sacks, 10 passes defensed, one forced fumble and one fumble recovery across the 2009-15 seasons... Brought track record of team success to Washington, having played for five consecutive division winners (2011-12 49ers, 2013-14 Colts, 2015 Redskins) in the last five years... Played in 11 postseason games with two starts from 2011-15, including an appearance in Super Bowl XLVII... Was drafted in San Francisco by current Redskins General Manager Scot McCloughan.

#### YEAR-BY-YEAR

#### 2016 (REDSKINS)

Contributed on defense and special teams vs. PIT [9/12]... Amassed five tackles (one solo) and a half-sack vs. DAL (9/18)... Added two tackles (one solo) in a win at NYG (9/25)... Recorded a solo tackle in wins vs. CLE (10/2) and at BAL (10/9)... Tallied three tackles (two solo) including a sack on the Eagles' final possession in a win vs. PHI (10/16)... Played in his 100th career regular season game at DET (10/23)... Made a solo tackle in a tie against CIN (10/30) in London... Contributed three tackles in a win vs. MIN (11/13)... Added two tackles (one solo) in a win vs. GB (11/20)... Contributed an assisted tackle at DAL (11/24)... Recorded two tackles and a pass defensed at ARI (12/4)... Posted two solo tackles in a win at PHI (12/11)... Added a tackle vs. CAR (12/19).

#### 2015 (REDSKINS)

Played in all 16 regular season games (with one start) and one postseason game in his debut season in Washington, adding 25 tackles (nine solo) and two sacks... Made Redskins debut vs. MIA (9/13)... Added a solo tackle in win vs. STL (9/20)... Notched four tackles (one solo) at NYG (9/24)... Contributed an assisted tackle vs. PHI (10/4)... Made two tackles (one solo, including one for loss) at ATL (10/11)... Posted two tackles (one solo) at NYJ (10/18)... Assisted on two tackles in the largest comeback win (24 points) in team history vs. TB (10/25)... Contributed four tackles (one solo) at NE (11/8)... Added two tackles (one solo) in a win vs. NO (11/15)... Recorded two assisted tackles at CAR (11/22)... Added two assisted tackles in a win vs. NYG (11/29)... Posted an assisted tackle and a pass defensed vs. DAL (12/7)... Played on defense and special teams in a win at CHI (12/13)... Recorded two tackles (one solo) including his first sack as a member of the Redskins in a win vs. BUF (12/20)... Recorded two solo tackles (both for loss) including a sack in a division-clinching win at PHI (12/26). Marked back-to-back contests with a full sack for the first time since Weeks 6-7 of the 2014 season... Started regular season finale at DAL (1/3)... Made a solo tackle in NFC Wild Card Round vs. GB (1/10).

#### 2014 (COLTS)

Appeared in all 16 games, posting career highs in starts (13), tackles (28), tackles for loss (seven), passes defensed (four), sacks (3.0) and fumble recoveries (one)... Started at defensive tackle vs. PHI (9/15), tallying three tackles (one for loss) and one pass defensed... Started in a Week 4 victory vs. TEN (9/28) and finished the contest with one tackle and one fumble recovery, the first of his career... At HOU (10/9), started and collected five solo tackles, one pass defensed and tallied his first sack of the season when he brought down Texans guarterback Ryan Fitzpatrick in the second quarter... Compiled three tackles and a sack in a Week 7 start vs. CIN (10/19)... Recovered a blocked punt at PIT (10/26)... Notched two tackles and a sack in a Week 15 victory vs. HOU (12/14). Set a new single-season career-high with 3.0 sacks, surpassing his previous best of 2.5 sacks set in 2013... Compiled one tackle and half of a sack in the team's AFC Wild Card Playoff win against CIN (1/4) ... In the team's AFC Divisional Playoff victory at DEN (1/11), finished with one tackle and was part of a defensive unit that held the Broncos to 288 net yards... Added two tackles in the AFC Championship Game at NE (1/18).

#### 2013 (COLTS)

Started all 10 games in which he participated and finished the season with 19 tackles (13 solo), 2.5 sacks and two passes defensed... Started his first game in a Colts uniform in regular season opener vs. OAK (9/8). Contributed with four solo tackles in the victory... Notched three tackles and split a sack — his first as a member of the Colts — vs. DEN (10/20)... Posted with his first career multiple-sack game when he brought down Cardinals quarterback Carson Palmer vs. ARI (11/24). Also added five solo tackles and one pass defensed... Started his first career postseason dame at defensive tackle during the team's Wild Card Playoff win vs. KC (1/4). Compiled three tackles and recorded his first career postseason sack when he brought down Chiefs quarterback Alex Smith in the third guarter... Started at defensive tackle in the Divisional Playoff at NE (1/11) and finished with two tackles (one for loss).

#### 2012 (49ERS)

Played in all 16 games for the third consecutive season, making three starts and totaling a then-career-high in tackles (51, according to the coaching staff) while adding 2.0 sacks... Capped the regular season registering 21 tackles (13 solo) and 2.0 sacks in the final three games... Added five tackles (three solo) in three postseason games... Posted seven tackles (four solo) at MIN (9/23)... In his first start of the season, was part of defense that held NYJ (9/30) to 145 total yards on offense in 34-0 road win... Notched his second career sack at NE (12/16)... Registered a career-high 10 tackles (six solo) at SEA (12/23)... Notched his second sack of the season vs. ARI (12/30).... Competed in NFC Divisional Playoff game vs. GB (1/12) and the NFC Championship game at ATL (1/20)... Totaled two tackles in a Super Bowl XLVII loss vs. BAL (2/3).

# 99 RICKY JEAN FRANCOIS

#### 2011 (49ERS)

Appeared in all 16 games for a second consecutive season, making two starts and totaling 32 tackles (14 solo) according to the coaching staff and two passes defensed... Made two tackles (one solo) and one pass defensed in two postseason games... Made his first NFL career start vs. TB (10/9) and posted six tackles... Helped limit the Rams to just 31 yards rushing without allowing a rushing first down vs. STL (12/4). The game marked the first time the 49ers defense did not allow a rushing first down since Nov. 29, 2010 at ARI... Set a then-career-high with eight tackles and one pass defensed in the regular season finale at STL (1/1)... Posted two tackles (one solo) and a pass defensed in NFC Divisional Playoff game vs. ND (1/14).

#### 2010 (49ERS)

Played in all 16 games and posted 23 tackles (13 solo) according to the coaching staff, one sack and a forced fumble... Recorded four tackles (three solo) at KC (9/26)... Registered his first career sack and forced fumble on quarterback Jason Campbell vs. OAK (10/17)... Saw extended action at GB (12/5) and tallied four tackles... Made four tackles (one solo) vs. ARI (1/2).

#### 2009 (49ERS)

Appeared in three games late in his rookie season... Made his NFL debut at PHI (12/20) on special teams... Saw his first action on defense vs. DET (12/27).

#### COLLEGE

Played at LSU from 2005-08, appearing in 25 games with nine starts and posting 56 tackles, 5.5 sacks, three passes defensed, three fumble recoveries and a forced fumble during his career... As a junior in 2008, played in 11 games with six starts at defensive tackle, recording 20 tackles, 2.0 sacks, two passes defensed and a fumble recovery... As a sophomore in 2007, started two games and was named Defensive Most Outstanding Player in the BCS National Championship Game, registering six tackles, a half of a sack and a blocked field goal, in LSU's win over Ohio State... As a redshirt freshman in 2006, played in 12 games (one start) and tallied 27 tackles, 5.5 tackles for loss, 3.0 sacks, one pass defensed, one forced fumble, and one fumble recovery... Redshirted in 2005.

#### PERSONAL

Attended Carol City H.S. in Miami Gardens, Fla., where he was rated the No.1 defensive line prospect in Florida by Rivals.com... Named the Dade (Fla.) County Male Athlete of the Year in both 2004 and 2005, becoming the first two-time winner of the award in its 49-year history... Named to the prep All-America team by both Riddell and Tom Lemming... Member of the Orlando Sentinel Top 100 for Florida... As a senior, named first-team all-state with 93 tackles, 15.0 sacks, six forced fumbles, three fumble recoveries and three interceptions, while setting the Florida state record for sacks in a game (6.5).... Won state championships in the shot put and discus as both a junior and senior. Recorded the nation's third-best toss in the shot put with a throw of 65-5 in 2005... Majored in general studies with an emphasis in communication studies and sports studies.... Full name: Ricky Barkley Jean Francois... Son of Zora Jones... Last name pronounced "zhan fran-SWAH"... Born in Carol City, Fla on Nov. 23, 1986.

# COMMUNITY

Assisted his family and fellow countrymen following the earthquake that left nearly one million people homeless in Haiti. He first worked to obtain donations, getting GMC to donate 50 brand new 2010 trucks... In October 2016, traveled to Haiti with Pierre Garçon on owner Dan Snyder's plane to deliver medical supplies to areas ravaged by Hurricane Matthew... Became a fan favorite during Training Camp in Richmond in 2015. On the final day of camp, provided all children in attendance with free shaved ice snow cones from Kona Ice... Participated in the inaugural WOW Wives Runway Show to benefit the Washington Redskins Charitable Foundation... Distributed hats and coats as part of the Share the Warmth event presented by Macy's.

## YEAR-BY-YEAR STATS

DEFEI	DEFENSE													
Year	Team	G	GS	Tack	Solo	Sack	PD	FF	FR					
2009	SF	З	0	0	0	0	0	0	0					
2010	SF	16	0	11	9	1	0	1	0					
2011	SF	16	2	15	12	0	2	0	0					
2012	SF	16	З	22	12	2	0	0	0					
2013	Ind	10	10	19	13	2.5	2	0	0					
2014	Ind	16	13	28	18	З	4	0	1					
2015	Was	16	1	25	9	2	1	0	0					
2016	Was	14	5	24	12	1.5	1	0	0					
Career		107	34	144	85	12	11	1	1					

\*Tackle stats according to STATS, LLC

POSTS	POSTSEASON													
Year	Team	G	GS	Tack	Solo	Sack	PD	FF	FR					
2011	SF	2	0	0	0	0	1	0	0					
2012	SF	З	0	1	1	0	0	Ο	0					
2013	Ind	2	2	З	3	1	0	0	0					
2014	Ind	З	0	0	0	0.5	0	0	0					
2015	Was	1	0	1	1	0	0	0	0					
Career		11	2	5	5	1.5	1	0	0					

# **CAREER HIGHS**

SINGLE-GAME Total Tackles: 5 Solo Tackles: 5 Sacks: 6 Passes Defensed: 7 Forced Fumbles: 7 Fumble Recoveries: 1

6, twice, last vs. Arizona (12/30/12) 5, at Arizona (11/24/13) 2, at Arizona (11/24/13) 1, several times, last at Arizona (12/4/16) 1, vs. Oakland (10/17/10) 1, vs. Tennessee (9/28/14)

# **CULLEN JENKINS**

6-2 // 305 13th NFL Season // Central Michigan

DOB: Jan. 20, 1981 // Belleville (Mich.) H.S.

# MILESTONES

NFL debut: 9/13/04 (at CAR)... First NFL start: 9/26/04 (at IND)... Redskins debut: 9/18/16 (vs. DAL)... First full sack: 10/31/04 (at WAS, Mark Brunell)... First INT: 10/18/09 (vs. DET, Daunte Culpepper)... First FF: 12/5/04 (at PHI, Donovan McNabb)... First FR: 12/5/04 (at PHI, Donovan McNabb)... First Super Bowl appearance: 2/6/11 (vs. PIT, Super Bowl XLV)

# TRANSACTIONS

Originally entered the NFL with the Green Bay Packers as a college free agent on May 2, 2003... Waived by the Packers on August 26, 2003... Re-signed with the Packers on January 16, 2004... Re-signed with the Packers on March 29, 2005... Re-signed with the Packers on February 26, 2007... Signed with the Philadelphia Eagles as an unrestricted free agent on July 30, 2011... Released by the Eagles on February 25, 2013... Signed with the New York Giants on March 11, 2013... Signed with the Washington Redskins on August 29, 2016... Released by the Redskins on September 3, 2016... Signed with the Redskins on September 14, 2016.

# PRO

Joined the Redskins in the 2016 preseason having previously appeared in 169 career regular season games with 137 starts... Compiled 332 tackles (232 solo), 47.5 sacks, 20 passes defensed, nine fumbles recovered, eight forced fumbles and an interception with the Packers, Eagles and Giants from 2004-15... Veteran of eight career postseason contests (three starts) including his contribution in Green Bay's Super Bowl XLV victory against Pittsburgh.

# YEAR-BY-YEAR

#### 2016 (REDSKINS)

Signed with the Redskins on Aug. 29 but was released during final cuts... Signed with the team again in Week 2 and made a solo tackle in his Redskins debut vs. DAL (9/18)... Recorded two solo tackles including one for loss in a win at NYG (9/25)... Added a solo tackle in a win vs. CLE (10/2)... Contributed on defense and special teams in a win at BAL (10/9)... Made two tackles (one solo) in a win vs. PHI (10/16)... Played in his 175th career regular season game at DET (10/23), making two tackles (one solo)... Added an assisted tackle in a tie against CIN (10/30) in London... Played on defense and special teams at win vs. MIN (11/13)... Made two assisted tackles in a win vs. GB (11/20)... Contributed on defense and special teams at DAL (11/24)... Made a solo tackle at ARI (12/4)... Played on defense and special teams in a win at PHI (12/11)... Made a solo tackle vs. CAR (12/19).

#### 2015 (GIANTS)

Played in all 16 games, recording 13 starts. Compiled 26 tackles (15 solo, three for loss), 3.0 sacks and two passes defensed... Posted a six-yard sack of Matt Ryan vs. ATL (9/20)... Sacked Tyrod Taylor in win at BUF (10/4)... Sacked Ryan Fitzpatrick for a loss of eight yards vs. NYJ (12/6).

#### 2014 (GIANTS)

Played in 12 games with 11 starts, the first seven at tackle and the final four games at end... Missed four games with a calf injury... Did not start at SEA [11/9]... Finished with 15 tackles (seven solo), one sack, a fumble recovery and a pass defensed... Had two solo tackles in season opener at DET (9/8)... Twice had a season-high four tackles – vs. HOU (9/21) and vs. ATL (10/5)... Recovered fumble at WAS (9/25)... Sacked Robert Griffin III for an 8-yard loss vs. WAS (12/14).

#### 2013 (GIANTS)

Appeared in all 16 games for a third consecutive season. the fourth time in five years... Started 15 games at defensive tackle... Finished with 49 tackles (33 solo), 5.0 sacks, 21 quarterback hurries, 12 quarterback hits, a pass defensed, two forced fumbles and two fumble recoveries... Played his first game for the Giants at DAL (9/8), recording four tackles (three solo)... Forced a fumble and had two tackles vs. DEN (9/15)... Did not start vs. PHI (10/6) because of knee and Achilles injuries but contributed three solo tackles and a half-sack... Posted five tackles (four solo) and recovered a fumble vs. OAK (11/10)... Finished with four solo tackles including 2.0 sacks vs. DAL (11/24)... Made a season-high five solo stops, including a sack, at WAS (12/1)... Had two tackles and a fumble recovery at SD (12/8)... Recorded four tackles (three solo) and a half-sack vs. SEA (12/15) and five tackles (four solo), a full sack and a forced fumble vs. WAS (12/29).

#### 2012 (EAGLES)

Started all 16 games at defensive tackle for Philadelphia... Finished season with 51 tackles (28 solo), 4.0 sacks, a forced fumble and a fumble recovery... Recovered a fumble vs. BAL (9/16), which led to an Eagles touchdown... Tied a career high with seven tackles vs. NYG (9/30)... Sacked Matt Ryan vs. ATL (10/28) and Tony Romo vs. DAL (11/11)... Had a sack in back-to-back games in December, dropping Josh Freeman at TB (12/9) and Andy Dalton vs. CIN (12/13).

#### 2011 (EAGLES)

Started all 16 games and finished with a career-high 61 tackles (40 solo), 5.5 sacks, a team-high seven tackles for loss and a fumble recovery... Registered a sack of A.J. Feeley at STL (9/11)... Twice sacked Matt Ryan at ATL (9/18), his fifth career multi-sack game... Sacked Eli Manning vs. NYG (9/25), becoming just the second Eagles defensive tackle to open a season with a sack in his first three games (Jerome Brown, 1991)... Had a half-sack and added six hurries at NYG (11/20).

#### 2010 (PACKERS)

Played in 11 regular season games with eight starts and in all four postseason games for the Super Bowl-champion Packers... Ranked second on the team with a career-high 7.0 sacks. Tallied 29 tackles (20 solo), three for loss... After breaking his left hand in the second quarter of the season opener at PHI (9/12), returned with it casted and wrapped and posted a sack of Michael Vick... Sacked Trent Edwards vs. BUF (9/19) and Jay Cutler at CHI (9/27)... Sacked Shaun Hill vs. DET (10/3), marking the first time he recorded a sack in four straight games... Sacked Matt Ryan for a nine-yard loss at ATL (11/28)... Posted two sacks of Troy Smith vs. SF (12/5)... Had a half-sack of Jay Cutler in the NFC Championship game at CHI (1/23).

#### 2009 (PACKERS)

Started all 16 regular season games for the first time and the Packers' NFC Wild Card Game at Arizona... Finished with 50 tackles (33 solo), 4.5 sacks, a career-high three forced fumbles and his first career interception... Helped Green Bay

# 73 CULLEN JENKINS

finish first in the NFL in rushing defense, holding opponents to a franchise-record 83.3 yards per game on the ground... Sacked Jay Cutler and matched a career high with seven tackles vs. CHI (9/13)... Sacked Carson Palmer and forced a fumble by tight end Daniel Coats vs. CIN (9/20)... Forced a fumble by Steven Jackson at STL (9/27)... Picked off Daunte Culpepper for his first interception, which he returned four yards vs. DET (10/18)... Registered a sack and forced fumble by Derek Anderson at CLE (10/25)... Sacked Alex Smith vs. SF (11/22).

#### 2008 (PACKERS)

Started all four games in which he played before suffering a season-ending pectoral injury at TB (9/28)... Posted 18 tackles (13 solo), 2.5 sacks and a forced fumble... Sacked Jon Kitna at DET (9/14)... Recorded 1.5 sacks and a forced fumble of Tony Romo and tied a career high with seven tackles vs. DAL (9/21).

#### 2007 (PACKERS)

Played in 16 regular season games with 15 starts and started two postseason games, including the NFC Championship vs. NYG (1/20)... Finished with 49 tackles (31 solo), 1.0 sacks and nine passes defensed, the most by a Green Bay defensive lineman since the team began recording the statistic in 1980... Added 10 tackles and 1.5 sacks in the postseason... Sacked Jason Campbell vs. WAS (10/14)... Had 1.5 sacks of Matt Hasselbeck in the NFC Divisional Playoff Game vs. SEA (1/12).

#### 2006 (PACKERS)

Played in 14 games with five starts and had 48 tackles (28 solo) and 6.5 sacks... Sacked Donovan McNabb at PHI (10/2)... Notched a half-sack at MIN (11/12) and at SF (12/10)... Recorded career-high totals of seven tackles and three sacks of Kitna vs. DET (12/17).

#### 2005 (PACKERS)

Played in all 16 regular season games with 12 starts and registered 49 tackles (28 solo), 3.0 sacks and one fumble recovery... Also led the NFL with three blocked kicks, joining Chicago's Alfonso Boone (two) as one of just two players with multiple blocks that year... Blocked a Phil Dawson PAT vs. CLE (9/18)... Blocked a PAT attempt by John Kasay and recovered a fumble at CAR (10/3)... Blocked a 51-yard field goal attempt by Jeff Reed in the fourth quarter vs. PIT (11/6).

#### 2004 (PACKERS)

In his debut season, played in all 16 regular season games with six starts and played in the team's postseason game... Contributed 28 tackles (18 solo), 4.5 sacks, a forced fumble and a fumble recovery... Recorded a sack of McNabb, a forced fumble and a recovery on the Eagles' first drive at PHI (12/5).

#### 2003 (PACKERS)

Spent the offseason with the team but was waived prior to the start of the regular season.

#### COLLEGE

Played collegiately at Central Michigan from (1999-2002), where he started his final three seasons... Finished career with 137 tackles, 11.5 sacks and 17 tackles for a loss... As a senior, recorded 40 tackles (20 solo), seven tackles for losses and 4.5 sacks... As a junior, had 48 tackles (28 solo), 10 stops for losses and 5.0 sacks.

# PERSONAL

Attended Belleville (Mich.) H.S., where he earned all-conference honors in football on top of all-conference accolades in track... Competed in the 100-meter dash and 300-meter hurdles and also earned two letters in basketball... Married to his high school sweetheart, Pashun, with whom he has two children, Jasmin and Ashanti... Younger brother of former All-Pro DT Kris Jenkins... Majored in elementary education... Son of Darome Jenkins, a middle school teacher who played college football at Eastern Michigan... Is an active supporter of "Reaching the Stars," which raises money for cystic fibrosis... Born Jan. 21, 1981.

#### YEAR-BY-YEAR STATS

SE								
Team	G	GS	Tack	Solo	Sack	PD	FF	FR
GB	16	6	18	12	4.5	1	1	1
GB	16	12	37	23	З	5	0	1
GB	14	5	32	23	6.5	1	0	2
GB	16	15	44	26	1	6	0	0
GB	4	4	13	10	2.5	1	1	0
GB	16	16	32	23	4.5	1	З	0
GB	11	8	18	13	7	1	0	0
Phi	16	16	40	33	5.5	0	0	1
Phi	16	16	26	22	4	1	1	1
NYG	16	15	31	25	5	0	2	2
NYG	12	11	15	7	1	1	0	1
NYG	16	13	26	15	З	2	0	0
Was	13	Ο	13	8	0	0	0	0
	182	137	345	240	47.5	20	8	9
	GB GB GB GB GB GB Phi Phi NYG NYG NYG	GB         16           GB         18           GB         14           GB         16           GB         4           GB         16           GB         11           Phi         16           NYG         16           NYG         12           NYG         16           Was         13	GB       16       6         GB       16       12         GB       14       5         GB       16       15         GB       4       4         GB       16       16         GB       11       8         Phi       16       16         NYG       16       15         NYG       12       11         NYG       16       13         Was       13       0	GB         16         6         18           GB         16         12         37           GB         14         5         32           GB         16         15         44           GB         4         4         13           GB         16         16         32           GB         16         16         32           GB         16         16         32           GB         11         8         18           Phi         16         16         26           NYG         16         15         31           NYG         12         11         15           NYG         16         13         26           Was         13         0         13	GB         16         6         18         12           GB         16         12         37         23           GB         14         5         32         23           GB         16         15         44         26           GB         4         4         13         10           GB         16         16         32         23           GB         16         16         26         33           Phi         16         16         26         22           NYG         16         15         31         25           NYG         12         11         15         7           NYG         16         13         26         15           Was         13         0         13         8	GB         16         6         18         12         4.5           GB         16         12         37         23         3           GB         14         5         32         23         6.5           GB         14         5         32         23         6.5           GB         16         15         44         26         1           GB         4         4         13         10         2.5           GB         16         16         32         23         4.5           GB         16         16         32         23         4.5           GB         11         8         18         13         7           Phi         16         16         26         22         4           NYG         16         15         31         25         5           NYG         12         11         15         7         1           NYG         12         11         15         7         1           NYG         16         13         26         15         3           Was         13         0         13         8<	GB       16       6       18       12       4.5       1         GB       16       12       37       23       3       5         GB       14       5       32       23       6.5       1         GB       14       5       32       23       6.5       1         GB       16       15       44       26       1       6         GB       4       4       13       10       2.5       1         GB       16       16       32       23       4.5       1         GB       16       16       32       23       4.5       1         GB       16       16       32       23       4.5       1         GB       11       8       18       13       7       1         Phi       16       16       26       22       4       1         NYG       16       15       31       25       5       0         NYG       12       11       15       7       1       1         NYG       16       13       26       15       3       2         Wa	GB       16       6       18       12       4.5       1       1         GB       16       12       37       23       3       5       0         GB       14       5       32       23       6.5       1       0         GB       14       5       32       23       6.5       1       0         GB       16       15       44       26       1       6       0         GB       16       16       32       23       4.5       1       3         GB       16       16       32       23       4.5       1       3         GB       16       16       32       23       4.5       1       3         GB       11       8       18       13       7       1       0         Phi       16       16       26       22       4       1       1         NYG       16       15       31       25       5       0       2         NYG       12       11       15       7       1       1       0         NYG       16       13       26       15

\*Tackle stats according to STATS, LLC

ADDITIONAL

INT: 1-0 in 2009

### POSTSEASON

Year	Team	G	GS	Tack	Solo	Sack	PD	FF	FR
2004	GB	1	0	2	0	0	0	0	Ο
2007	GB	2	2	8	6	1.5	1	0	Ο
2009	GB	1	1	З	З	Ο	0	0	Ο
2010	GB	4	0	4	4	0.5	0	0	Ο
Career		8	3	17	13	2	1	0	0

# CAREER HIGHS

SINGLE-GAME	
Total Tackles:	6, three times, last time at BUF (10/09/11)
Solo Tackles:	4, many times, last time vs. OAK (11/10/13)
Sacks:	3, vs. Detroit (12/17/06)
Interceptions:	1, vs. Detroit (10/18/09)
Forced Fumbles:	1, many times, last time vs. WAS (12/29/13)
Fumble Recoveries:	1, nine times, last time at WAS (09/25/14)



6-2 // 232 2nd NFL Season // Florida

# DOB: March 7, 1993 // Armwood H.S. (Seffner, Fla.)

### MILESTONES

NFL debut: 9/13/15 (vs. MIA)... First rushing attempt: 9/13/15 (vs. MIA, no gain)... First rushing TD: 9/20/15 (vs. STL, 39 yards)... First 100-yard rushing game: 9/20/15 (vs. STL)... First multi-TD game: 9/20/15 (vs. STL)... First receiving TD: 11/15/15 (vs. NO, 78 yards from Kirk Cousins)

# TRANSACTIONS

Originally selected by the Washington Redskins in the third round (95th overall) of the 2015 NFL Draft.

#### YEAR-BY-YEAR

#### 2016 (REDSKINS)

Rushed seven times for 24 yards and caught a nine-yard pass in a start vs. PIT (9/12)... Gained 61 yards on 13 carries with a touchdown vs. DAL (9/18). Also added a four-yard reception... Gained 65 yards on 17 carries and caught two passes for 14 yards in a win at NYG (9/25)... Gained 117 yards on 22 carries with a touchdown in a win vs. CLE (10/2), his second career 100-yard rushing game... Gained 31 yards on 14 carries and caught two passes for 25 yards in a win at BAL (10/9)... Recorded a career-high 135 yards on 16 carries with one touchdown in a win vs. PHI (10/16), including a career-long 57-yard run to seal the victory. His 135 rushing yards were the most by a member of the Redskins since Alfred Morris posted 139 yards at Minnesota on Nov. 7, 2013... Rushed 10 times for 27 yards at DET (10/23)... Inactive with a knee injury at CIN (10/30)... Inactive in Weeks 10-15.

#### 2015 (REDSKINS)

Played in 13 games as a rookie, finishing the year with 490 rushing yards on 144 carries with three rushing touchdowns and 304 receiving yards on 19 receptions with one receiving touchdown... Gained 28 yards on six carries (4.7 avg.) in NFL debut vs. MIA (9/13)... Recorded then-career highs in rushing attempts (19), rushing yards (123) and rushing touchdowns (two) in win vs. STL (9/20), earning FedEx Ground Player of the Week honors. The 100-yard rushing game was the first by a Redskins rookie since Alfred Morris on Dec. 30, 2012. Scored a 39-yard touchdown on his first carry, the Redskins' longest rush since Morris' 45-yard touchdown run at Dallas in Week 6 of the 2013 season, a span of 30 games... Gained 38 yards on a team-high 11 carries at NYG (9/24)... Carried seven times for 11 yards vs. PHI (10/4)... Led team with 11 carries for 20 yards at ATL (10/11), including a two-yard rushing touchdown. Also caught one pass for 17 yards... Inactive with a toe injury at NYJ (10/18)... Gained 29 yards on nine carries and caught three passes for 22 yards in the largest comeback win (24 points) in team history vs. TB (10/25)... Rushed 11 times for 27 yards and caught two passes for 17 yards at NE (11/8)... Rushed 11 times for 56 yards and caught three passes for 151 yards with a touchdown in a win vs. NO (11/15). His 78-yard touchdown reception marked the longest by a Redskins running back since Larry Brown on Nov 5, 1972 (89 yards). His 131 receiving yards were the most by a Redskins running back since Dec. 16, 1962 (Dick James, 140 yards)... Gained 12 yards on two receptions and carried the ball five times at CAR (11/22)... Rushed eight times for 19 yards and added a 45-yard reception in a win vs. NYG (11/29). Became the first Redskins running back since at least 1994 to record a reception of 45 yards or more in multiple games in a single season... Rushed 18 times for 49 yards and added a

five-yard reception vs. DAL (12/7)... Gained 62 yards on 18 carries and added two receptions for 24 yards, including a crucial 18-yard catch on a deflected ball on the team's penultimate drive at CHI (12/13)... Rushed 10 times for 28 yards and caught an eight-yard pass vs. BUF (12/20)... Inactive with a hip injury at PHI (12/26) and at DAL (1/3)... Inactive for NFC Wild Card Round vs. GB (1/10).

#### COLLEGE

Played collegiately at Florida from 2012-14, starting 15 of the 28 games in which he played, recording 297 career carries for 1,431 yards (4.8 avg.) with 11 rushing touchdowns and 19 receptions for 100 yards with one receiving touchdown... Started 10 of the 11 games in which he played in 2014, finishing with a team-high 817 rushing yards on 166 carries (4.9 avg.) with seven total touchdowns (six rushing). Had a career-high 192 yards and two touchdowns in upset win against Georgia... Suffered a season-ending knee injury in 2013 after compiling 339 rushing yards on 79 carries (4.3 avg.) and two touchdowns through five games. Had 176 yards rushing at Kentucky, the most by a Gator running back since Ciatrick Fason had 210 vs. Kentucky in 2004.. Played in 12 games in 2012, recording 52 carries for 275 yards and three touchdowns in addition to three receptions for 10 yards.

#### PERSONAL

Attended Armwood H.S. in Seffner, Fla., where he helped lead his team to a 15-0 record and the FHSAA Class 6A Championship his senior year... Rushed for 896 yards and 10 touchdowns as a senior despite missing four games... Earned honorable mention all-state honors... Rated a fourstar prospect by ESPN, Scout.com and Rivals.com... Visited active-duty service members and Wounded Warriors at the USD Warrior and Family Center in Bethesda, Md., for the second annual Military Appreciation BBQ in 2015. Also assembled care packages for domestic violence victims at the Fear 2 Freedom event at Redskins Park that season. Native of Tampa, Fla... Son of Barbara Singleton... Born March 7, 1993.

# 31 MATTJONES

# YEAR-BY-YEAR STATS

<b>RUSH</b> Year 2015 2016	<b>ING</b> Team Was Was	<b>GP</b> 13 7	<b>GS</b> 0 7	<b>Att</b> 144 99	<b>Yds</b> 490 460	<b>Avg</b> 3.4 4.6	<b>Lg</b> 39t 57	<b>TD</b> 3 3
Career		20	7	243	950	3.9	57	6
RECEI Year	Team	GP	GS	Rec	Yds	Avg	Lg	TD
2015 2016 <b>Career</b>	Was Was	13 7 <b>20</b>	0 7 <b>7</b>	19 8 <b>27</b>	304 73 <b>377</b>	16 9.1 <b>14</b>	78t 16 <b>78t</b>	1 0 <b>1</b>
	<b>rional</b> es-Lost: :	5-4 in 2	2015, 3	3-2 in 2	016			

# CAREER HIGHS

### SINGLE-GAME

Carries:	
Rushing Yards:	
.ong (Rushing):	
Rushing TD:	
Receptions:	
Receiving Yards:	
Long (Receiving):	
Receiving TD:	

22, vs. Cleveland (10/2/16) 135, vs. Philadelphia (10/16/16) 57, vs. Philadelphia (10/16/16) 2, vs. St. Louis (9/20/15) 3, three times, last vs. N0 (11/15/15) 131, vs. New Orleans (11/15/15) 78t, vs. New Orleans (11/15/15) 1, vs. New Orleans (11/15/15)



# **ROBERT KELLEY**

6-0 // 228 Rookie // Tulane

### DOB: Oct. 3, 1992 // O. Perry Walker H.S. (New Orleans, La.)

#### MILESTONES

NFL debut: 9/18/16 (vs. DAL)... First rushing TD: 10/30/16 (at CIN)... First 100-yard rushing game: 11/20/16 (vs. GB)... First receiving TD: 10/23/16 (at DET)

## TRANSACTIONS

Originally entered the NFL with the Washington Redskins as a college free agent on May 6, 2016.

## YEAR-BY-YEAR

#### 2016 (REDSKINS)

Made the active roster as an undrafted free agent... Active but did not play vs. PIT (9/12)... Made NFL debut on special teams vs. DAL (9/18)... Rushed four times for seven yards in a win at NYG (9/25)... Gained four yards on one carry in a win vs. CLE (10/2)... Rushed three time for 18 yards in a win at BAL (10/9)... Gained 59 yards on five carries in a win vs. PHI (10/16). His 45-yard run in the game was the longest by a Redskins rookie since Robert Griffin III's 46-yard run against the New York Giants on Dec. 3, 2012... Rushed four times for 15 yards and caught a one-yard touchdown pass at DET (10/23). Became the first Redskins rookie back to score his first career touchdown via reception since fullback Darrel Young vs. Philadelphia on Nov. 15, 2010... Recorded then-career highs in rushing attempts (21), rushing yards (87) and rushing touchdowns (one) in his first career start in a tie against CIN (10/30) in London... Set then-career highs with 22 carries for 97 rushing yards in a win vs. MIN (11/13)... Recorded career highs in rushing attempts (24), rushing yards (137) and tied a team record with three rushing touchdowns in a win vs. GB (11/20), earning FedEx NFL Ground Player of the Week honors. His performance marked the 25th time a member of the Redskins has recorded three rushing touchdowns in a single game and the first since Darrel Young on Nov. 3, 2013. Became the first Redskins rookie to rush for three touchdowns since Alfred Morris on Dec. 30, 2012, coincidentally the team's last victory on Sunday Night Football. Helped seal the game with a 66-yard run, the team's longest run from scrimmage since a 76-yard rush by Robert Griffin III on Oct. 14, 2012. It also marked the longest run by a Redskins rookie since that same Griffin run. Helped the Redskins finish with two 100-yard receivers (Pierre Garçon and Jamison Crowder) and a 100-yard rusher (Robert Kelley) in a single game for the first time since Sept. 12, 1999 vs. Dallas (Michael Westbrook, Albert Connell and Stephen Davis)... Gained 37 yards on 14 carries at DAL (11/24)... Rushed 14 times for 63 yards at ARI (12/4)... Rushed 16 times for 63 vards with a 22-yard touchdown at PHI (12/11) and added two catches for 25 yards. His 22-yard rushing touchdown was the longest rushing touchdown by the member of the Redskins since a 39-yard touchdown run by Matt Jones in Week 2 of the 2015 season... Gained eight yards on nine carries with a touchdown and recorded career highs in receptions (four) and receiving yards (47) vs. CAR (12/19). Recorded his sixth rushing touchdown of the season on a five-yard touchdown run, tying Andy Farkas (six in 1938) for fifth-most by a rookie in franchise history.

## COLLEGE

Played collegiately at Tulane from 2011-15, appearing in 50 career games with 12 starts... Recorded 318 career rushing attempts for 1,295 yards with six rushing touchdowns in addition to catching 86 career passes for 727 yards with six receiving touchdowns... As a senior in 2015, rushed 65 times for 252 yards and one touchdown in 12 games with six starts. Also gained 33 yards on six receptions with a receiving touchdown... Redshirted in 2014... Played in all 13 games with two starts as a junior in 2013, finishing second on the team in rushing attempts (98), rushing yards (420) and rushing touchdowns (three). Added 18 receptions for 176 yards with one receiving touchdown... Saw action in all 12 games with four starts as a sophomore, gaining 286 yards on 81 carries and catching 46 passes for 340 yards with four receiving touchdowns... Played in all 13 games as a true freshman, setting Tulane single-season records in kick returns (64) and kick return yardage (1,305). Also gained 332 rushing yards on 74 carries with two rushing touchdowns and added 16 receptions for 178 receiving yards.

## PERSONAL

Attended O. Perry Walker H.S. in New Orleans, where he ran 404 times for 2,347 yards with 25 touchdowns and recorded 28 receptions for 242 yards with three receiving touchdowns during his prep career... Named first-team All-District 10-4A as a junior and senior... As a senior, named honorable-mention all-state and first-team all-metro after running for 947 yards and 10 touchdowns despite being plagued by a back injury... Ran for 1,400 yards and 15 touchdowns while catching 18 passes for 156 yards and a score as a junior en route to earning first-team all-state honors... Majored in homeland security... Son of Robert Thompson and Darriel Kelley. Has one brother, Fred, and four sisters: Johnqul, Kevijon, Yonnie and Nigal... Full name: Robert John Kelley... Born Oct. 3, 1992, in New Orleans.

# YEAR-BY-YEAR STATS

RUSHING											
Year	Team	GP	GS	Att	Yds	Avg	Lg	TD			
2016	Was	13	7	137	595	4.3	66	6			
Career		13	7	137	595	4.3	66	6			
RECE	IVING										
Year	Team	GP	GS	Rec	Yds	Avg	Lg	TD			
2016	Was	13	7	10	76	7.6	22	1			
Career		13	7	10	76	7.6	22	1			

# CAREER HIGHS

SINGLE-GAME Carries: Rushing Yards: Long (Rushing): Rushing TD: Receiving TD:

24, vs. Green Bay (11/20/16) 137, vs. Green Bay (11/20/16) 66, vs. Green Bay (11/20/16) 3, vs. Green Bay (11/20/16) 1, at Detroit (10/23/16)



6-4 // 265 6th NFL Season // Purdue

#### DOB: Aug. 16, 1988 // Muncie (Ind.) Central H.S.

# HONOR ROLL

Pro Bowl selection (2012 season) PFW/PFWA All-Rookie Team (2011) NFLPA Community MVP (Week 3, 2014) Media Good Guy Award (2014) Redskins Walter Payton Man of the Year (2015) NFL Top 100 Players [No. 70 in 2014]

#### **MILESTONES**

NFL debut: 9/11/11 (vs. NYG)... First sack: 9/18/11 (vs. ARI, Kevin Kolb)... First multi-sack game: 11/13/11 (at MIA, 2)... First INT: 9/11/11 (vs. NYG, Eli Manning)... First TD: 9/11/11 (vs. NYG, 9 yard INT return, Eli Manning)... First FF: 9/26/11 (at DAL, Laurent Robinson)... First FR: 11/18/12 (vs. PHI, Le-Sean McCoy)

# TRANSACTIONS

Originally selected by the Washington Redskins in the first round (16th overall) of the 2011 NFL Draft... Signed multiyear contract extension on July 29, 2015.

# PRO

Enters 2016 having started all 80 regular season games in which he has appeared... Credited by STATS, LLC with 290 tackles (215 solo), 47.5 sacks, two interceptions (both returned for touchdowns), 17 forced fumbles and two fumbles recovered through the 2015 season... Ranked third on the Redskins' all-time sack list (47.5) after his first five seasons... Became only the third member of the Redskins to start all 16 games in a season in each of his first five NFL seasons, joining Champ Bailey (1999-2003) and Jon Jansen (1999-2003)... Named to the Pro Bowl following the 2012 season and to the 2011 PFW/PFWA All-Rookie Team... Was the only NFL player to accumulate 10 sacks and two interception return touchdowns from 2011-12... Scored a touchdown in his NFL debut, intercepting a pass from Eli Manning and returning it nine yards... Set a Redskins' rookie franchise record with four forced fumbles in 2011.

# YEAR-BY-YEAR

#### 2016 (REDSKINS)

Reached 10 sacks for the second time in his career, becoming the fifth member of the Redskins to post multiple 10-sack seasons since the NFL adopted sacks as an official statistic in 1982 (Dexter Manley, 4; Charles Mann, 4; Andre Carter, 2; Brian Orakpo, 2]... Recorded two solo tackles including a sack-fumble of QB Ben Roethlisberger vs. PIT (9/12)... Made three solo tackles including a half-sack vs. DAL (9/18)... Recorded four solo tackles, including two for loss, in a win at NYG (9/25)... Started vs. CLE (10/2) but exited the game early with an elbow injury... In a win at BAL (10/9), became the third Redskins player to record 50 career sacks since the NFL adopted sacks as an official statistic in 1982, joining Dexter Manley and Charles Mann... Posted four tackles (three solo) including 2.5 first-quarter sacks in a win vs. PHI (10/16), his ninth career multi-sack game... Recorded a sack at DET (10/23)... Recorded three solo tackles, a sack and a pass defensed in a tie against CIN (10/30) in London. Recorded a sack in a fourth consecutive game for the first time since a five-game stretch in Weeks 12-16 of the

2014 season... Made three tackles (one solo) in a win vs. MIN (11/13)... Posted a sack in a win vs. GB (11/20). Pushed his season sack total to 8.0, joining Jared Allen, Derrick Thomas, DeMarcus Ware and Reggie White as the only players to register at least 7.5 sacks in each of the first six seasons of an NFL career since the NFL adopted sacks as an official statistic in 1982... Made five tackles (two solo) including a five-yard sack at DAL (11/24)... Recorded two solo tackles, a sack and a pass defensed at ARI (12/4)... Made two solo tackles including a game-winning sack-fumble of Carson Wentz. The sack was his 11th of the season, tying him for the 10th-most in a single season in team history. Also marked the second time he had posted a sack in four consecutive games in the 2016 season (Weeks 5-8)... Made two tackles (one solo) vs. CAR (12/19).

#### 2015 (REDSKINS)

Named the team's 2015 Walter Payton Man of the Year for his play on the field and work in the Washington, D.C. metro area community... Started all 16 regular season games for a fifth straight season and started his second career postseason contest... Became only the third member of the Redskins to start all 16 games in a season in each of his first five NFL seasons since the NFL adopted the 16-game format in 1978, joining Champ Bailey (1999-2003) and Jon Jansen (1999-2003)... Accrued 42 tackles (33 solo), 9.5 sacks, three passes defensed and two forced fumbles during the year... Recorded two tackles (one solo), a pass defensed and a half-sack vs. MIA (9/13)... Made four tackles (two solo) and was credited with a forced fumble in a win vs. STL (9/20)... Registered a solo tackle at NYG (9/24)... Recorded four solo tackles (two for loss) including a sack vs. PHI (10/4)... Posted two sacks among his three solo tackles, passing Brian Orakpo (40.0) for fifth on the Redskins all-time sack list. The multi-sack game was his first since Week 14 of 2014... Added an assisted tackle at NYJ (10/18)... Made one solo tackle vs. TB (10/25) prior to exiting the game with a hand injury... Contributed two tackles (one solo) in contests at NE (11/8) and vs. NO (11/15)... Recorded three tackles (two solo) including a sack at CAR (11/22), moving into sole possession of fourth place in career sacks in team history... Registered three solo tackles, two sacks and a pass defensed in a win vs. NYG (11/29). Moved past Monte Coleman (43.5) for third-most sacks in franchise history since 1982... Posted two solo tackles (one for loss) and a pass defensed vs. DAL (12/7)... Recorded five tackles (four solo) including an eightyard sack in a win at CHI (12/13). Became only the fifth NFL player since 1982 to record 7.5 sacks in each of his first five seasons (Jared Allen, Derrick Thomas, DeMarcus Ware and Reggie White)... Recorded three solo tackles and a sack in a win vs. BUF (12/20). On the sack, he forced the 17th fumble of his career... Made three solo tackles in a division-clinching win at PHI (12/26)... Recorded two tackles (one solo) including a sack in regular season finale at DAL (1/3)... Posted two tackles (one solo) and a pass defensed in NFC Wild Card Round vs. GB (1/10).

#### 2014 (REDSKINS)

Started all 16 games for the fourth consecutive season and posted a career-high 13.5 sacks... Tied for the league lead in forced fumbles (five), becoming the first member of the Redskins to finish atop league rankings in that category since LaVar Arrington in 2003 (six)... Started at HOU (9/7), recording three tackles (two solo) and the 11th forced fumble of his career... Started vs. JAX (9/14), tying a team record with four sacks among the Redskins' team-record-tying 10

sacks on the day. Tied Phillip Daniels (12/18/05), Ken Harvey (11/23/97), Dexter Manley (10/2/88) and Brian Orakpo (12/13/2009). Pushed past Darryl Grant (27.0) for ninth on the Redskins' all-time sack list... Started and added a solo tackle at PHI (9/21)... Started and recorded a sack among his three solo tackles vs. NYG (9/25) to move past Bruce Smith (28.5) for eighth in sacks in franchise history... Started and registered five tackles (two solo) including a sack vs. SEA (10/6)... Recorded a career-high nine tackles (seven solo) with a half-sack and a forced fumble in a start at ARI (10/12)... Made four tackles (two solo) in a start vs. TEN (10/19)... Started and recorded six tackles (five solo) with a sack in an overtime win at DAL (10/27)... Started and made three solo tackles at MIN (11/2)... Started and made three tackles (two solo, two for loss) vs. TB (11/16)... Started and recorded three tackles (two solo) including a sack to tie his single-season career high (8.5) at SF (11/23)... Started at IND (11/30) and recorded a sack-fumble on the game's first offensive play to establish a new career high in sacks (9.5) and tie Ken Harvey for the most forced fumbles by a member of the Redskins since 1994 (13). Led the team with five tackles (all solo)... Started vs. STL (12/7) and improved upon his single-season career high in sacks, collecting two sacks to push his season total to 11.5 and to pass Andre Carter (34.0) and Dave Butz (35.5) on the team's all-time sack list. The multi-sack game was the sixth of his career. Also forced the 14th fumble of his career, passing Ken Harvey (13) for most by a member of the Redskins since 1994... Started and recorded two solo tackles including a sack at NYG (12/14). Pushed career-high sack total to 12.5 and tied Marco Coleman (12.5 in 2000) for the sixth-most sacks in a single season in team history... Started and posted six solo tackles, a sack, a forced fumble and a fumble recovery in a win vs. PHI (12/20). Pushed career-high sack total to 13.5. tving Ken Harvey (1994) and Dexter Manley (1984) for fourth in team history, tying Harvey for the most sacks by a Redskins linebacker in a single season. Notched a full sack in five consecutive games for the first time in his career, becoming the first member of the Redskins to accomplish the feat since Fred Stokes in Weeks 1-5 of the 1991 season... Recorded two tackles (one solo) in a start vs. DAL (12/28).

#### 2013 (REDSKINS)

Started vs. PHI (9/9) and had a career-high eight tackles (seven solo), one sack and was credited with a forced fumble on a Michael Vick lateral that DeAngelo Hall returned 75 yards for a touchdown... Started at GB (9/15), collecting five tackles (all solo) and matching his then-career high with two sacks... Started vs. DET (9/22) and posted seven tackles (three solo) and a pass defensed... Started at DAK (9/29), and added four tackles (two solo), including a career-high-matching two sacks and a forced fumble. The multi-sack game was the fourth of his career... Started and registered two solo tackles at DAL (10/13)... Started and posted two tackles (one solo) vs. CHI (10/20)... Started at DEN (10/27), registering two solo tackles, a sack and a forced fumble... Started and added three tackles (two solo) vs. SD (11/3)... Started and contributed four tackles (three solo) and a pass defensed at MIN (11/7)... Started and had two solo tackles at PHI (11/17)... Started and added three tackles (two solo) including two for loss vs. SF (11/25)... Started and recorded four solo tackles vs. NYG (12/1)... Started and had a team-high eight tackles (seven solo), including three for loss, vs. KC (12/8)... Started and registered four tackles (one solo) including a 10-yard sack of Matt Ryan at ATL (12/15)... Started and notched five tackles (two solo), including a sack... Started and made three tackles (one solo) vs. NYG (12/29).

#### 2012 (REDSKINS)

Started all 16 regular season games for the second straight

year... Credited by the coaching staff with 62 tackles (32 solo), 25 quarterback pressures and 11 passes defensed... Added a career-high 8.5 sacks and had his second career interception return touchdown... Started and played every snap in the team's season-opening win at NO (9/9), registering two tackles (both solo), two quarterback hurries and a sack... Started at STL (9/16) and finished with two tackles... Started vs. CIN (9/23), registering a four tackles, three quarterback hits, two passes defensed and a half-sack. Also hit Bengals QB Andy Dalton on the pass interecpted by Rob Jackson for a touchdown... Started at TB (9/30) and registered three tackles, including two tackles for loss, a sack and a pass defensed... Started vs. ATL (10/7) and scored the second touchdown of his career, intercepting a Matt Ryan pass and returning it 28 yards for a touchdown in the second guarter. He became the first Redskin since the 1970 AFL-NFL merger to have an interception return for touchdown in each of his first two NFL seasons... Started and had two tackles vs. MIN (10/14)... Started and had one tackle at NYG (10/21)... Started and registered a sack, a pass defensed and four tackles (all solo) at PIT (10/28)... Started and had one tackle vs, CAR (11/4)... Started in a win vs. PHI (11/18) and had three tackles, one sack, one forced fumble and a fumble recovery. Had his consecutive snaps played streak to start his career end at 1,751 via coaches' decision in the fourth quarter... Started and had four tackles (all solo), one pass defensed and one sack in a Thanksgiving Day win at DAL (11/22)... In a win vs. NYG (12/3) on Monday Night Football, started at outside linebacker and registered four tackles (two solo)... Started and had four solo tackles in a win vs. BAL (12/9)... Started and had three solo tackles and two passes defensed in a win at CLE (12/16)... Started and had five solo tackles, two sacks and a forced fumble in a win at PHI (12/23)... Started and had six tackles (three solo) in a division-clinching win vs. DAL (12/30)... Started and had four tackles in the NFC Wild Card Round vs. SEA (1/6).

#### 2011 (REDSKINS)

Started in all 16 games and played every defensive snap despite not having the luxury of a traditional offseason program... Finished with 70 tackles, nine tackles for loss, 7.5 sacks, and team-highs in forced fumbles (four) and guarterback pressures (42)... Four forced fumbles were a Redskins rookie record... Started vs. NYG (9/11) in his first career game and recorded six tackles (one solo) and returned his first career interception nine yards for a touchdown... Started vs. ARI (9/18) and finished with three tackles (two solo), his first career sack and two passes defensed ... Started at DAL (9/26) and recorded four tackles (four solo), one sack and one forced fumble... Named NFL Defensive Rookie of the Month for September... Started at STL (10/2) and recorded six tackles (five solo), one sack and a forced fumble... Started vs. PHI (10/16) and recorded six tackles (two solo), and one pass defensed... Started at CAR (10/23) and recorded three tackles (two solo)... Started at BUF (10/30) and recorded five solo tackles... Started vs. SF (11/6) and recorded six tackles (four solo) and one sack ... Started at MIA (11/13) and recorded six tackles (five solo), two sacks and two forced fumbles... Started vs. DAL (11/20) and recorded four tackles (one solo), one sack and one pass defensed... Started at SEA (11/27) and recorded five tackles (two solo)... Started vs. NYJ (12/4) and recorded seven tackles (four solo) and one pass defensed... Started vs. NE (12/11) and recorded one solo tackle... Started at NYG (12/18) and recorded three tackles (two solo) and one sack... Started vs. MIN (12/24) and recorded three tackles (two solo)... Started at PHI (1/1/12) and recorded two solo tackles.

# COLLEGE

Played collegiately at Purdue from 2007-10 and finished career tied for the all-time Football Bowl Subdivision record with 14 fumbles forced (Big Ten record), tied for second all-time at Purdue with 33.5 sacks and fifth in Purdue history in tackles for loss with 57.0... As a senior, was a team co-captain and received team's Most Valuable Player Award for defense... Was the first unanimous All-American at Purdue since 1980 and merely the seventh in school history... Named first team All-America by the American Football Coaches Association, The Walter Camp Football Foundation, the Football Writers Association of America, the Associated Press and The Sporting News... Also earned SI.com first team All-American, Rivals.com first team All-American, Big Ten Defensive Player of the Year (coaches and media votes), Big Ten Defensive Lineman of the Year (coaches), first team All-Big Ten (coaches and media), Academic All-Big Ten... Runner up for the Ted Hendricks Award (nation's outstanding defensive end), semifinalist for Chuck Bednarik Award, Rotary Lombardi Award and Ronnie Lott IMPACT Trophy... Led the Football Bowl Subdivision in tackles for loss in the regular season (26.0), tied for second in fumbles forced (5), third in the FBS in sacks (12.5) and led the Big Ten in all three categories... Started all 12 games and totaled 70 tackles (50 solo), 26 tackles for a loss, 12.5 sacks, five forced fumbles and two fumble recoveries... As a junior, was named to Ted Hendricks Award watch list (nation's outstanding defensive end)... Earned second team All-American by Rivals.com, honorable mention All-American by College Football Insiders and SI.com, first team All-Big Ten by media and second team by coaches, second team Academic All-American, Academic All-District V and Academic All-Big Ten... Received team's Most Valuable Player Award for defense... Started all 12 games and led nation with school-record-tying seven forced fumbles, which were second-most in Big Ten history... Topped Big Ten and ranked third nationally with 13.0 sacks... Ranked fourth on team with 66 tackles (41 solo, 25 assists), and had two pass breakups and one fumble recovery... As a sophomore, named honorable mention All-Big Ten by media and Academic All-Big Ten honors... Appeared in all 12 games, including 11 starts and ranked seventh in Big Ten in sacks (7.0) and 10th in tackles for loss (11.5)... Totaled 56 tackles (31 solo), four passes defensed, one interception and two forced fumbles... As a freshman, appeared in 12 games and totaled 18 tackles (12 solo) and one sack.

# PERSONAL

Attended Muncie (Ind.) Central H.S. and lettered four times in football and baseball, starting in each of his last three seasons on the gridiron... Also lettered twice in basketball (freshman and junior years)... Received a threestar prospect rating and was rated the 88th-best player in the nation by Scout.com... Lined up at defensive end and tight end, earning Defensive Lineman of the Year in Mr. Football voting, adding All-State, All-Division 4A and All-North Central League honors in 2006... Recorded 90 tackles and led the state with 19.0 quarterback sacks as a senior... On offense, he pulled down 40 passes for 789 yards (19.73 avg.) and six touchdowns, as the team compiled a 7-6 record... On the basketball court, he was a reserve on the Muncie Central team that lost to future NBA draft picks Greg Oden and Mike Conley at Lawrence North in the 2006 Class 4A title game... Threw out a first pitch with former MLB player Javy Lopez at opening night of the AA Richmond Flying Squirrels of the Eastern League in 2013... Born Patrick Ryan Kerrigan... Father, Brendan, played football at Ball State... Brother, Kyle, was a member of the DePauw swim team.

# COMMUNITY

In 2013, launched Ryan Kerrigan's Blitz for the Better Foundation, which provides opportunities, support and resources to children and families in need in the Greater Washington, D.C. area. Served as a waiter with several teammates at Ruth's Chris Steak House at the organization's launch fundraiser, raising more \$100,000



for seriously ill, special needs and physically challenged children in each of the last three years... Has dedicated multiple "Kerrigan's Korner" hubs at local children's hospitals to provide children who are battling various serious illnesses with an electronic center full of games and movies to keep their minds stimulated during recovery... Named the Redskins Walter Payton Man of the Year in 2015 for his efforts in the community... Attended the Smashing Walnuts Foundation Gala to help raise awareness for childhood brain cancer, promoted the importance of eating breakfast to Guilford Elementary students in Sterling, Va., participated in the 136th annual White House Easter Egg Roll, walked in the inaugural WOW Wives Runway Show to benefit the Washington Redskins Charitable Foundation, welcomed 1,100 children into the Redskins locker room at FedExField to meet Santa and take home toys for Christmas at Skings San Shoppe, met and congratulated children who won their Redskins Read Across Richmond summer challenge and brought 25 children from INOVA Children's Hospital to the Redskins cafeteria to eat, play games and create their own Build-A-Bear in 2015... In 2014, raised money for after-school exercise and wellness programs with actor Matthew McConaughey and teammate Alfred Morris at the Movies with Morris event and raised money for pediatric cancer research at the Make-A-Wish Foundation Evening of Wishes Gala in 2014... Participated in the Smashing Walnuts Foundation fundraiser in honor of Gabriella Miller in 2013 among his other charitable endeavors... In 2012, participated in the team's 80th Anniversary Thank You Tour throughout Virginia, Maryland and Washington, D.C... Brought smiles to hospital patients by dressing up in costume and visiting with children at the WRCF Pediatric Halloween Party... In 2011, helped the Washington Redskins Charitable Foundation and the U.S. Marine Corps provide 1,100 youth in need with a toy at the annual Skins Santa Shoppe... Participated in the 4th & Life program, a program for high school athletes focusing on what it takes to be successful on the field, in the classroom, and in the workplace... Led kids in fitness activities as part of NFL's PLAY 60 campaign, helping kids get 60 minutes of exercise a day.

# YEAR-BY-YEAR STATS

#### DEFENSE

Year	Team	G	GS	Tack	Solo	Sack	INT	PD	
2011	Was	16	16	64	42	7.5	1	4	
2012	Was	16	16	54	42	8.5	1	8	
2013	Was	16	16	66	47	8.5	0	З	
2014	Was	16	16	64	51	13.5	0	1	
2015	Was	16	16	42	33	9.5	0	З	
2016	Was	14	14	33	26	11	0	2	
Career		94	94	323	241	58.5	2	21	

\*Tackle stats according to STATS, LLC

#### ADDITIONAL

**FF-FR:** 4-0 in 2011, 2-1 in 2012, 4-0 in 2013, 5-1 in 2014, 2-0 in 2015, 2-0 in 2016

INT TD: 1 in 2011, 1 in 2012

#### POSTSEASON

Year	Team	G	GS	Tack	Solo	Sack	INT	PD	
2012	Was	1	1	4	2	Ο	0	0	
2015	Was	1	1	2	1	Ο	0	1	
Career		2	2	6	3	0	0	1	

# CAREER HIGHS

#### SINGLE-GAME

Total Tackles:	9, at Arizona (10/12/14)
Solo Tackles	7, last at Arizona (10/12/14)
Interceptions:	1, twice, last vs. Atlanta (10/7/12)
Sacks:	4, vs. Jacksonville (9/14/14)
Passes Defensed:	2, three times, last at CLE (12/16/12)
Forced Fumbles:	2, at Miami (11/13/11)
Fumbles Recovered:	1, twice, last vs. Philadelphia (12/20/14)



6-5 // 325 2nd NFL Season // Alabama

# DOB: April 23, 1992 // DeMatha Catholic H.S. (Hyattsville, Md.)

#### MILESTONES

NFL debut: 10/4/15 (vs. PHI)... First NFL start: 10/2/16 (vs. CLE)

# TRANSACTIONS

Originally selected by the Washington Redskins in the fourth round (112th overall) of the 2015 NFL Draft.

#### YEAR-BY-YEAR

#### 2016 (REDSKINS)

Inactive in Weeks 1-3... Made first career start at left guard in a win vs. CLE (10/2)... Active but did not play at BAL (10/9) and vs. PHI (10/16)... Played on offense and special teams at DET (10/23)... Inactive at CIN (10/30), vs. MIN (11/13), vs. GB (11/20) and at DAL (11/24)... Played on offense and special teams at ARI (12/4)... Started at left guard in a win at PHI (12/11)... Active but did not play vs. CAR (12/19).

#### 2015 (REDSKINS)

Appeared in three games as a rookie... Inactive vs. MIA (9/13), vs. STL (9/20) and at NYG (9/24)... Made NFL debut on special teams vs. PHI (10/4)... Inactive at ATL (10/11)... Active but did not play at NYJ (10/18)... Contributed on special teams vs. TB (10/25)... Played on offense and special teams at NE (11/8)... Inactive vs. NO (11/15), at CAR (11/22), vs. NYG (11/29), vs. DAL (12/7), at CHI (12/13), vs. BUF (12/20) and at PHI (12/26)... Active but did not play at DAL (1/3)... Inactive for NFC Wild Card Round vs. GB (1/10).

#### COLLEGE

Played collegiately at Alabama from 2010-14, appearing in 40 games with 27 starts and helping the Crimson Tide to two SEC championship titles and two BCS National Championships... Started all 14 games as a senior in 2014, earning first-team All-SEC and second-team All-American honors from the Associated Press. Also earned first-team All-SEC honors from the league's coaches... As a junior in 2013, started all 13 games at left guard, blocking for an offense that produced Alabama's second-highest total yardage figure in a single season in school history... Appeared in 11 games as a sophomore in the 2012... Played in two games prior to injury as a redshirt freshman in 2011... Redshirted in 2010.

#### PERSONAL

Attended DeMatha Catholic H.S. in Hyattsville, Md., less than 10 miles from FedExField... Was a U.S. Army All-American in high school, ranking as the No. 13 offensive tackle in the nation by Rivals.com and 117th overall prospect as a fourstar recruit in the Rivals250... Ranked second in the Rivals. com Maryland Postseason Top 20... Brother, Cyrus, played at Alabama from 2011-13 and was drafted by the Buffalo Bills in the 2014 NFL Draft... Son of Jean-Claude and Georgette Kouandjio... Emigrated from Cameroon in 1999... Name pronounced "R-ree" "KWAN-joe"... Born April 23, 1992.

#### COMMUNITY

D.C.-area native immediately started giving back to the community upon being drafted by the team in 2015... Paid tribute to active duty members as well as veterans of the armed forces while touring Quantico Marine Base in Prince William County, Va... Visited active-duty service members and Wounded Warriors at the USO Warrior and Family Center in Bethesda, Md., for the second annual Military Appreciation BBQ... Assembled care packages for domestic violence victims at the Fear 2 Freedom event at Redskins Park... Distributed hats and coats as part of the Share the Warmth event presented by Macy's... Welcomed 1,100 children into the Redskins locker room at FedExField to meet Santa and take home toys for Christmas at Skins Santa Shoppe... Spoke with students about leading active lives and making healthy choices at Roosevelt High School in northwest Washington, D.C... Visited his former elementary school in Beltsville, Md., to promote reading among fourth and fifth grade students.

# YEAR-BY-YEAR STATS

#### **GAMES/STARTS** Vear G GS Team 2015 Was З Π 2016 Was 4 1 7 Career 1



## SHAWN LAUVAD

6-3 // 326 7th NFL Season // Arizona State

## DOB: Oct. 26, 1987 // Farrington H.S. (Honolulu, Hawaii)

## MILESTONES

NFL debut: 10/24/10 (at NO)... First NFL start: 11/21/10 (at JAX)... Redskins debut: 9/7/14 (at HOU)

## TRANSACTIONS

Originally selected by the Cleveland Browns in the third round (92nd overall) of the 2010 NFL Draft... Signed with the Washington Redskins as an unrestricted free agent on March 12, 2014.

## PRO

Agreed to terms with the Redskins on the first day of free agency in 2014... Enters the 2016 season having previously appeared in 71 games with 62 starts.

## YEAR-BY-YEAR

#### 2016 (REDSKINS)

Started at left quard vs. PIT (9/12) and helped the Redskins hold the Steelers without a sack on 43 team pass attempts... Started at left guard vs. DAL (9/18), helping the offense post 432 yards of offense... Started at left guard in a win at NYG (9/25), contributing to a 403-yard effort before exiting the game with an ankle injury... Inactive vs. CLE (10/2)... Returned to action in a win at BAL (10/9), starting at left guard... Started at left guard in a win vs. PHI (10/16), guiding the offense to 230 rushing yards, its highest total since 2012... Started at left guard in a 413-yard offensive performance at DET (10/23)... Started at left guard in a tie against CIN (10/30) in London, helping the offense record 546 yards of offense, the team's largest offensive output since a 559yard effort vs. Atlanta on Nov. 10, 1991... Started at left guard in a win vs. MIN (11/13)... Started at left quard in a win vs. GB (11/20), helping the Redskins post 515 total yards, the team's most in a non-overtime game since Week 11 of the 1991 season... Started at left guard at DAL (11/24), holding the Cowboys without a sack and helping the offense to consecutive 500-yard performances for the first time in team history... Started at left guard at ARI (12/4)... Inactive with a groin injury at PHI (12/11)... Started at left guard and helped Kirk Cousins throw for 315 yards vs. CAR (12/19).

#### 2015 (REDSKINS)

Started three games before having his season prematurely ended by injury... Started at left guard and helped the Redskins rush for 161 yards vs. MIA (9/13)... Helped the Redskins post 182 rushing yards in a start at left guard vs. STL (9/20)... Started at left guard at NYG (9/24)... Placed on Reserve/Injured list on Sept. 29.

#### 2014 (REDSKINS)

Started all 15 games in which he appeared in his debut season in Washington... Made his Redskins debut at HOU (9/7), starting at left guard... Started at left guard vs. JAX (9/14)... Started at left guard and blocked for Kirk Cousins' 427-yard passing day at PHI (9/21)... Inactive with a knee injury vs. NYG (9/25)... Returned and started at left guard vs. SEA (10/6)... Started at left guard at ARI (10/12)... Started at left guard in a comeback win vs. TEN (10/19)... Started at left guard in an overtime win at DAL (10/27), helping Colt McCoy and the Redskins to 409 total yards... Started at left guard at MIN (11/2) and vs. TB (11/16)... Started at left guard and helped Alfred Morris post 125 rushing yards at SF (11/23)... Started at left guard and helped protect for Colt McCoy's career-high 392 passing yards at IND (11/30)... Started at left guard vs. STL (12/7), at NYG (12/14), vs. PHI (12/20) and vs. DAL (12/28).

#### 2013 (BROWNS)

Started 11 games at right guard, logging 741 offensive snaps... Inactive first four games after sustaining ankle injury at practice Aug. 5 and inactive Week 17 with a thigh injury... Missed his first NFL games since Oct. 24, 2010, snapping streaks of 42 consecutive games played and 32 consecutive starts... Made season debut vs. BUF (10/3) in 37-24 prime time win.

#### 2012 (BROWNS)

Started all 16 games at right guard and did not miss an offensive snap... Part of a line that helped pave the way for Trent Richardson to rush for 950 yards, 11 touchdowns and 1,317 total yards from scrimmage – all of which were Browns rookie records.

#### 2011 (BROWNS)

Started all 16 games at right guard... Part of an offensive line that led the way for 100-yard rushing performances by Chris Ogbonnaya (115 yards vs. JAX 11/20) and Peyton Hillis (112 yards at BAL 12/24).

#### 2010 (BROWNS)

Appeared in 10 games with one start at right guard... Inactive for the first six contests with an ankle injury... Made NFL debut playing in a reserve role on offense at NO (10/24)... Made first NFL start at JAX (11/21).

## COLLEGE

Appeared in 42 games at Arizona State from 2006-09, finishing his career with 33 consecutive starts... Saw action at both guard and tackle with 17 starts at left guard, 12 at left tackle and four at right tackle... Started all 12 games at left tackle as a senior and earned second-team All-Pac-10 honors... Served as a team captain and helped the Sun Devils reduce their number of sacks allowed from 34 in 2008 to 27 in 2009... Started the first eight games at left guard and the last four at right tackle en route to an honorable mention All-Pac-10 selection in 2008... Played in all 13 games, with nine starts as a sophomore... Appeared in five games as a redshirt freshman... Graduated with a degree in interdisciplinary studies.

## PERSONAL

Attended Farrington H.S. in Honolulu, Hawaii, where he was a two-time Scholar-Athlete of the Year... As a senior, earned first-team all-state honors... Was a two-time team captain... Selected to play in the Hawaii Classic All-Star football game and served as captain of the East team... Cousin, Saute Sapolu, played defensive end at ASU from 1985-88... Placed second in the Hawaii Strong Man Competition when he was 16 (16-18-year-old age bracket) and won the 2005 Hawaii Strongest Teen competition... Full name: Shawn Sisifo Lauvao (pronounced luh-VOW)... Born Oct. 26, 1987 in Honolulu, Hawaii.

# 77 SHAWN LAUVAO

## COMMUNITY

Was extremely active with the Washington Redskins Chartiable Foundation and his teammates' initiatives in his first season in Washington in 2014... Participated in Robert Griffin III's Friday Night Lights camp for 300 boys and girls at Anacostia (D.C.) High School... Served as a celebrity waiter at Ruth's Chris Steak House to benefit teammate Ryan Kerrigan's Blitz for the Better foundation... Taught children the importance of exercising for 60 minutes a day at Andrews Air Force Base for the Redskins Salute to Play 60 event... Encouraged students at Dumfries (Va.) Elementary to exercise for 60 minutes and read for 20 minutes every day... Helped bring joy to 31 women battling breast cancer at the team's annual All-Star Survivors Celebration... Reminded high school football players of the importance of pursing an education and staying out of trouble at the Redskins 4th and Life forum... Coached women through football drills at Redskins Park on WOW Ladies Night Out... Participated in the Get the Ball Rolling Flag Football Experience with 120 middle school students at Redskins Park... Visited pediatric patients at Georgetown Hospital in a full Rick James costume with teammates Alfred Morris and Darrel Young... Helped raise \$10,000 and donated holiday food baskets for servicemen and women at the USO Turkeys for Troops event... Distributed Thanksgiving food to 3,000 Prince George's County residents in need at the team's annual Harvest Feast... Helped renovate Leckie Elementary School's library in Washington, D.C.... Distributed winter coats and Redskins knit hats and scarves to over 300 children from the Maryland, D.C. and Virginia areas at the Covered for the Holidays event... In 2015, visited Redskins Read Challenge winners from Roscoe R. Nix elementary school and also interacted with nearly 400 children who competed in drills and activities at the Play 60 Military Challenge at Fort Belvoir, Va.

## YEAR-BY-YEAR STATS

## GAMES/STARTS

O/11/16	0/ 0 ///// / O		
Year	Team	G	GS
2010	Cle	10	1
2011	Cle	16	16
2012	Cle	16	16
2013	Cle	11	11
2014	Was	15	15
2015	Was	З	З
2016	Was	12	12
Career		83	74



## KORY LICHTENSTEIGER



8th NFL Season // Bowling Green

## DOB: March 22, 1985 // Crestview H.S. (Convoy, Ohio)

## HONOR ROLL

Redskins Ed Block Courage Award (2012)

## MILESTONES

NFL debut: 9/8/08 (at OAK)... First start: 9/26/10 (at STL)... Redskins debut: 9/12/10 (vs. DAL)

## TRANSACTIONS

Originally selected by the Denver Broncos in the fourth round (108th overall) of the 2008 NFL Draft... Waived by the Broncos on September 4, 2009... Claimed off waivers by the Minnesota Vikings on September 6, 2009... Waived by the Vikings on September 29, 2009... Signed with the Washington Redskins as a free agent on January 11, 2010... Re-signed with the Redskins as a restricted free agent on March 20, 2012... Re-signed with the Redskins on March 11, 2013.

## PRO

Versatile interior lineman who has seen action at both the guard and center positions during his career... Enters 2016 having played in 90 career regular season games with 72 starts... Named the team's Ed Block Courage Award recipient in 2012 after returning from a season-ending knee injury in 2011.

## YEAR-BY-YEAR

#### 2016 (REDSKINS)

Started at center vs. PIT (9/12) and helped the Redskins hold the Steelers without a sack on 43 team pass attempts... Started at center vs. DAL (9/18), helping the offense post 432 yards of offense... Started at left quard in a win at NYG (9/25), contributing to a 403-yard effort but exiting the game in the second half with a calf injury... Spent Weeks 4-13 on the team's Reserve/Injured list... Designated for return in Week 14 and was activated on Dec. 10... Active but did not play at PHI (12/11)... Inactive vs. CAR (12/19).

#### 2015 (REDSKINS)

Started five regular season games and one postseason game during a 2015 season in which he was limited by injury... Started at center and helped the Redskins rush for 161 yards vs. MIA (9/13)... Helped the Redskins post 182 rushing yards in a start at center vs. STL (9/20)... Started at center at NYG (9/24)... Started at center vs. PHI (10/4), helping the offense go 90 yards on its final drive for a come-from-behind victory... Started at center at ATL (10/11)... Inactive with multiple injuries at NYJ (10/18) and vs. TB (10/25)... Inactive at NE (11/8)... Placed on Reserve/Injured list on Nov. 10 with a designation to return... Activated during NFC Wild Card week on Jan. 5... Started at center in NFC Wild Card Round vs. GB (1/10).

#### 2014 (REDSKINS)

Started all 16 games at center. As of the end of the season, had started each of the Redskins' last 48 regular season contests at either center or guard dating back to 2012... Started at center at HOU (9/7)... Started at center vs. JAX (9/14), helping the Redskins to 41 points and 449 net yards... Started at center and blocked for Kirk Cousins' 427-yard passing day at PHI (9/21)... Started at center vs.

NYG (9/25), vs. SEA (10/6) and at ARI (10/12)... Started at center in a comeback win vs. TEN (10/19)... Started at center in an overtime win at DAL (10/27), helping Colt McCoy and the Redskins to 409 total yards... Started at center at MIN (11/2) and vs. TB (11/16)... Started at center and helped Alfred Morris post 125 rushing yards at SF (11/23)... Started at center and helped protect for Colt McCoy's career-high 392 passing yards at IND (11/30)... Started at center vs. STL (12/7), at NYG (12/14), vs. PHI (12/20) and vs. DAL (12/28).

#### 2013 (REDSKINS)

Started at left guard and helped guarterback Robert Griffin III pass for 329 yards vs. PHI (9/9)... Started at left quard and helped the Redskins produce a 300-yard passer and 100-yard rusher at GB (9/15)... Started at left guard vs. DET (9/22) and helped Griffin III throw for 300 yards for a third consecutive week... Started at left quard at OAK (9/29) and helped the team to its first win of the season... Started at left quard at DAL (10/13), helping Washington post more than 200 yards both rushing and passing... Started at left guard vs. CHI (10/20), helping the Redskins post 499 yards and 45 points... Started at left guard at DEN (10/27)... Started at left guard vs. SD (11/3) as the Redskins posted 500 yards of offense... Started at left guard and helped the Redskins to 191 rushing yards at MIN (11/7)... Started at left guard in another 400-yard offensive performance at PHI (11/17)... Started at left quard vs. SF (11/25), vs. NYG (12/1) and vs. KC (12/8)... Started at left guard at ATL (12/15) and helped Kirk Cousins throw for 381 yards... Started at left guard vs. DAL (12/22), his 50th career NFL start... Started at left guard at NYG (12/29).

## 2012 (REDSKINS)

One season after suffering a season-ending knee injury, returned to start all 16 regular season games at left guard... Named the recipient of the team's Ed Block Courage Award... Started at left guard in a season-opening win at NO (9/9), returning to action for the first time since his knee injury and helping Robert Griffin III pass for 320 yards... Started at left quard and helped the Redskins rush for 176 rushing vards at STL (9/16)... Started at left guard vs. CIN (9/23) and at TB (9/30)... Started and helped Alfred Morris to a second consecutive 100-vard rushing day vs. ATL (10/7)... Started and helped the Redskins rush for 183 yards vs. MIN (10/14)... Started at NYG (10/21), contributing to the team's 248 rushing yards and 480 yards of total offense... Started at PIT (10/28) and vs. CAR (11/4)... Started in a win vs. PHI (11/18) and helped Griffin III post a perfect passer rating... Started at left guard in a Thanksgiving Day win at DAL (11/22), helping Griffin III become the first player in team history to throw four touchdown passes in consecutive games... Started at left guard and helped the Redskins rush for 207 yards in a win vs. NYG (12/3) on Monday Night Football... Started at left quard and helped Washington rush for 172 yards in a win vs. BAL (12/9)... Started and blocked for Kirk Cousins' 329-yard starting debut in a win at CLE (12/16)... Started in a win at PHI (12/23)... Started and helped Morris break the single-season team record for rushing yardage with a 200-yard effort in a division-clinching win vs. DAL (12/30)... Started at left guard in the NFC Wild Card Round vs. SEA (1/6), his first career playoff game.

## 2011 (REDSKINS)

Started in all five games in which he played before suffering a knee injury... Started at left guard vs. NYG (9/11) in helping the Redskins to a season-opening win... Started at left guard

# 78 KORY LICHTENSTEIGER

vs. ARI (9/18) and helped pave the way for a running attack that totaled 35 carries for 172 yards (4.9 avg.)... Started at left guard at DAL (9/26) and helped protect quarterback Rex Grossman, who passed for 250 yards...Started at left guard at STL (10/2) and helped block for a rushing attack that totaled 196 yards, a season-high... Started at left guard vs. PHI (10/16) before suffering a first-half knee injury... Placed on Reserve/Injured List on Oct. 17.

#### 2010 (REDSKINS)

Played in all 16 regular season games and made a thencareer-high 14 starts... Saw action at left guard vs. DAL (9/12)... Rotated at left guard vs. HOU (9/19)... Made his first career start, opening the game at left guard at STL (9/26) and helped open holes for Washington's backs to gain 116 yards on the ground. Cleared the way for running backs Ryan Torain and Clinton Portis to average 6.6 and 6.3 yards per carry, respectively... Started at left guard at PHI (10/3) and opened holes for the team to rush for a season-high 169 yards (4.8 avg.). Limited the Eagles to one sack... Opened the game at left guard vs. GB (10/10). Provided protection for Donovan McNabb to throw for 357 yards and one touchdown... Started at left guard vs. IND (10/17) and opened holes for Ryan Torain to gain the first 100-yard rushing game of his career... Started at left guard at CHI (10/24). Cleared the way for Ryan Torain to rush for a career-high 125 yards and average six yards per carry... Opened the game at left guard at DET (10/31)... Started at left guard vs. PHI (11/15). Opened at left quard at TEN (11/21). Played both quard positions due to injuries on the offensive line. Provided protection for quarterback Donovan McNabb to complete 30-of-50 passing attempts for 376 yards and one touchdown... Started at left guard vs. MIN (11/28)... Opened the game at left guard at NYG (12/5). Provided protection for quarterback Donovan McNabb to complete 26-of-44 passing attempts for 296 yards and one touchdown... Started at left guard vs. TB (12/12) and opened holes for running back Ryan Torain to set a career high with 172 yards on 24 carries (7.2 avg.), including 158 yards in the first half and 121 in the first guarter. Provided protection for Donovan McNabb to complete 22-of-35 passing attempts for 228 yards, two touchdowns and have a 100.7 passer rating... Started at left guard at DAL (12/19). Provided protection for quarterback Rex Grossman to complete 25-of-43 passing attempts for 322 yards and a career-high four touchdowns... Opened at left guard at JAX (12/26)... Started at left guard vs. NYG (1/2). Provided protection for quarterback Rex Grossman to complete 26-of-44 passing attempts for 336 yards and two touchdowns.

#### 2009 (VIKINGS)

Claimed off waivers by the Vikings on September 6, 2009... Was inactive at CLE (9/13), at DET (9/20) and vs. SF (9/27)... Waived by the Vikings on September 29, 2009.

#### 2008 (BRONCOS)

Played in all 16 regular season games... Primarily played on special teams and also saw action as an H-Back in goal-line situations.

## COLLEGE

Received All-MAC honors during each of his four seasons at Bowling Green State (2003-07)... Named a finalist for the Rimington Trophy (nation's best center) as a senior... Earned first-team All-MAC honors at center in each of his final two seasons... Posted the highest blocking consistency (85.6 percent) of any center in the country during his time at Bowling Green State according to NFLDraftScout.com... Played guard his first two seasons.

## PERSONAL

Attended Crestview H.S. in Convoy, Ohio, where he was named All-Northwest Conference Lineman of the Year as well as an all-state selection during his junior and senior seasons... First-team all-conference pick as an offensive and defensive lineman after posting 125 tackles and eight sacks during his senior year. Registered 100 tackles and six sacks his junior year... Earned four letters in basketball... Has been active with the Washington Redskins Charitable Foundation, participating in Redskins Youth Fitness Zone at the Boys & Girls Clubs of Loudoun County, the Mickey Steele Memorial Golf Outing, DC101 Chili Cook-Off benefiting the National Kidney Foundation, Hometown Huddle, Harvest Feast and more throughout his seasons in Washington... Participated in the team's 80th Anniversary Thank You Tour throughout Virginia, Maryland and Washington, D.C. in 2012... Volunteered his time to read "A Little Skins Football Story" to the Redskins Kids Club in April 2013... In 2013, participated in the Redskins' Kids Club Reading Combine, helped with the Adopt a Child Shopping Spree and participated in Cakes Against Cancer at INOVA hospital, which provides cakes to children undergoing treatment for cancer... In 2014, assisted teammate Tyler Polumbus at Tyler's Kids Outreach Extreme Recess, a football camp for children with physical and developmental disabilities. Also raised money and awareness for diabetes research in the JDRF Walk For the Cure and participated in Robert Griffin III's Friday Night Lights camp for 300 boys and girls at Anacostia (D.C.) High School... Has one older brother, Kirk, and one younger brother, Luke... Earned a bachelor's degree in criminal justice... Married to his wife, Mandi, and has four sons: Ayden, Kale, Beau and Mack... Born on March 22, 1985, in Van Wert, Ohio.

GAMES	/STARTS			
Year	Team	G	GS	
2008	Den	16	0	
2010	Was	16	14	
2011	Was	5	5	
2012	Was	16	16	
2013	Was	16	16	
2014	Was	16	16	
2015	Was	5	5	
2016	Was	З	З	
Career		93	75	
POSTSE	ASON			
Year	Team	G	GS	
2012	Was	1	1	
2015	Was	1	1	
Career		2	2	



## SPENCER LONG

6-5 // 324 3rd NFL Season // Nebraska

#### DOB: Nov. 8, 1990 // Elkhorn (Neb.) H.S.

## MILESTONES

NFL debut: 9/21/14 (at PHI)... First NFL start: 10/4/15 (vs. PHI)

## TRANSACTIONS

Originally selected by the Washington Redskins in the third round (78th overall) of the 2014 NFL Draft.

## PRO

Enters 2016 having previously appeared in 18 regular season games with 13 starts in his first two seasons from 2014-15.

## YEAR-BY-YEAR

#### 2016 (REDSKINS)

Played on special teams vs. PIT (9/12) and vs. DAL (9/18)... Contributed extensively at center following an injury to Kory Lichtensteiger in a win at NYG (9/25)... After starting 13 games at guard in 2015, made his first start at center in a win vs. CLE (10/2)... Started at center in a win at BAL (10/9)... Started at center in a win vs. PHI (10/16), guiding the offense to 230 rushing yards, its highest total since 2012... Started at center in a 413-yard offensive performance at DET (10/23)... Started at center in a tie against CIN (10/30) in London, helping the offense record 546 yards of offense, the team's largest offensive output since a 559-yard effort vs. Atlanta on Nov. 10, 1991... Started at center in a win vs. MIN (11/13)... Started at center in a win vs. GB (11/20), helping the Redskins post 515 total yards, the team's most in a non-overtime game since Week 11 of the 1991 season... Started at center at DAL (11/24), holding the Cowboys without a sack and helping the offense to consecutive 500-yard performances for the first time in team history... Started at center at ARI (12/4)... Inactive with a concussion at PHI (12/11)... Started at center and helped Kirk Cousins throw for 315 yards vs. CAR (12/19).

#### 2015 (REDSKINS)

Started all 13 regular season games in which he appeared and started his first career postseason contest... Inactive vs. MIA (9/13), vs. STL (9/20) and at NYG (9/24)... Made first NFL start at left guard vs. PHI (10/4), helping the offense go 90 yards on its final drive for a come-from-behind victory... Started at left guard at ATL (10/11) and at NYJ (10/18)... Started at left quard in the largest comeback win (24 points) in team history vs. TB (10/25)... Started at left guard at NE (11/8)... Started at left guard vs. NO (11/15), blocking for the Redskins' first combined 300-yard passing game/200-yard rushing game since Super Bowl XXII... Started at left guard at CAR (11/22)... Started at left guard and helped Kirk Cousins throw for his fourth 300-yard game of the season in a win vs. NYG (11/29)... Started at left guard vs. DAL (12/7)... Started at left quard in a win at CHI (12/13)... Started at left guard for Cousins' team-record-setting sixth 300-yard passing game of the season in a win vs. BUF (12/20)... Started at left guard in a division-clinching win at PHI (12/26)... Started at left guard in regular season finale at DAL (1/3)... Started at left guard in NFC Wild Card Round vs. GB (1/10).

#### 2014 (REDSKINS)

Played in five games as a rookie... Inactive at HOU (9/7) and vs. JAX (9/14)... Made NFL debut on special teams at

PHI (9/21)... Played on offense and special teams vs. NYG (9/25)... Inactive vs. SEA (10/6), at ARI (10/12), vs. TEN (10/19), at DAL (10/27), at MIN (11/2) and vs. TB (11/16)... Active but did not play at SF (11/23)... Inactive at IND (11/30)... Active but did not play vs. STL (12/7)... Appeared on special teams at NYG (12/14)... Contributed on offense and special teams vs. PHI (12/20) and vs. DAL (12/28).

## COLLEGE

Played at Nebraska from 2009-13, blossoming from a walkon into starting all 33 career games in which he played for the Huskers... As a senior in 2013, started the first six games at right guard before suffering a knee injury at Purdue... In 2012, was a consensus first-team All-Big Ten honoree after starting every game at right guard for a second straight season and helping the Nebraska offense lead the Big Ten in both rushing offense and total offense. Earned second-team All-American honors from the Associated Press and Walter Camp... Started every game in 2011, helping the Huskers top 200 rushing yards seven times, including a trio of 300-yard rushing games (Washington, Wyoming and a season-high 346 yards at Minnesota). Earned second-team All-Big Ten honors from the media... Redshirted as a walk-on in 2009 and did not appear in game action in 2010... One of 16 football student-athletes to earn prestigious National Football Foundation Scholar-Athlete Awards, which carries an \$18,000 postgraduate scholarship, which he intends to put toward medical school.

## PERSONAL

Attended Elkhorn (Neb.) H.S., where he helped the Antlers to a 7-3 record in their first season of Class A participation in 2008... Was an honorable-mention all-area selection... Was also a member of the Antlers' 2008 state championship baseball team. Thrice named an Academic All-Big Ten selection and was a Capital One/CoSIDA First-Team Academic All-American in 2013... Son of Doug and Ann Long. Brother, Jake, was his teammate at Nebraska... Born Nov. 8, 1990.

## COMMUNITY

Quickly became involved in the community as a rookie in 2014... Raised money for Redskins Read book drive to help promote literacy... Assisted teammate Tyler Polumbus at Tyler's Kids Outreach Extreme Recess, a football camp for children with physical and developmental disabilities... Stressed the importance of staying on the right path on a panel at the Fairfax Juvenile Detention Center... Visited hematology patients at a Washington, D.C. Ronald McDonald House... Welcomed Richmond children to training camp at the Bon Secours training camp facility in Richmond... Greeted fans before a cooking demonstration and Q&A about healthy eating habits at Fit Fest in Richmond... Participated in the Draft Day Party and inaugural Redskins Golf Classic in 2015.

# 61 SPENCER LONG

GAMES/	STARTS		
Year	Team	G	GS
2014	Was	5	D
2015	Was	13	13
2016	Was	13	10
Career		31	23
POSTSE	ASON		
Year	Team	G	GS
2015	Was	1	1
Career		1	1

COLT McCOY

6-1 // 215 7th NFL Season // Texas

## DOB: Sept. 5, 1986 // Jim Ned H.S. (Tuscola, Texas)

## MILESTONES

NFL debut: 10/17/10 (at PIT)... First NFL start: 10/17/10 (at PIT)... Redskins debut: 10/19/14 (vs. TEN)... First win as starter: 10/24/10 (at NO, 30-17)... First fourth-quarter comeback win: 9/25/11 (at MIA, 17-16)... First completion: 10/17/10 (at PIT, 8 yards to Brian Robiskie)... First passing TD: 10/17/10 (at PIT, 12 yards to Benjamin Watson)... First multi-passing TD game: 12/19/10 (at CIN, 2)... First 300 yard passing game: 10/2/11 (vs. TEN, 350)... First rushing touchdown: 11/7/10 (vs. NE, 16 yards)

## TRANSACTIONS

Originally selected by the Cleveland Browns in the third round (85th overall) of the 2010 NFL Draft... Traded to the San Francisco 49ers on April 1, 2013... Signed with the Washington Redskins as an unrestricted free agent on April 3, 2014... Re-signed with the Redskins on March 19, 2015... Re-signed with the Redskins on March 9, 2016.

## PRO

Enters 2016 having previously appeared in 35 regular season games with 25 starts, completing 508-of-842 passes (60.3 percent) for 5,586 yards with 26 touchdowns as of the conclusion of the 2015 season.

## YEAR-BY-YEAR

2016 (REDSKINS) Active but did not play in Weeks 1-15.

#### 2015 (REDSKINS)

Appeared in two regular season games in reserve, completing 7-of-11 passes for 128 yards and a touchdown... Active but did not play in Weeks 1-9... Saw action in reserve vs. ND (11/15)... Active but did not play in Weeks 11-16... Completed 7-of-11 passes for 128 yards with a touchdown in a little more than two quarters of play at DAL (1/3). Completed a 71-yard touchdown pass to Rashad Ross, the longest completion of his career... Active but did not play in NFC Wild Card Round vs. GB (1/10).

#### 2014 (REDSKINS)

Appeared in five games with four starts, completing 91-of-128 passes (71.7 percent) for 1,057 yards with four touchdowns and a team-high passer rating of 96.4... Inactive at HOU (9/7), vs. JAX (9/14). Active but did not play at PHI (9/21), vs. NYG (9/25), vs. SEA (10/6) and at ARI (10/12)... Entered in relief vs. TEN (10/19) and completed 11-of-12 passes for 128 yards with one touchdown and a passer rating of 138.9. Engineered the second fourth-quarter comeback win of his career and his first since Sept. 25, 2011 vs. Miami as a member of the Cleveland Browns. With a 70-yard touchdown pass to Pierre Garcon on his first attempt, became the first Redskins player to throw a touchdown pass on his first pass attempt with the team since wide receiver Brandon Banks (Dec. 11, 2011 vs. NE)... Made his first start as a member of the Redskins in overtime win at DAL (10/27), his first NFL start since Dec. 8, 2011 as a member of the Cleveland Browns. Completed 25-of-30 passes for 299 yards and a passer rating of 94.3. Completion percentage of 83.3 was the highest of his career among games he has started and was the fourth-highest completion percentage

by a Redskins quarterback with at least 20 attempts since the 1970 AFL-NFL merger. Scored on a seven-yard run in the third quarter, the second rushing touchdown of his career and his first since Nov. 7, 2010 as a member of the Browns. Earned GMC Never Say Never Moment of the Week for his performance... Active but did not play at MIN (11/2), vs. TB (11/16) and at SF (11/23)... Started at IND (11/30) and completed 31-of-47 passes with a passer rating of 113.1 and set career highs in passing vards (392) and passing touchdowns (three). The 300-yard passing effort was the second of his career and his first since Oct. 2, 2011... Started and completed 20-of-32 passes for 199 yards with two interceptions vs. STL (12/7)... Started and completed four-of-seven passes for 39 yards at NYG (12/14) before exiting the game with a neck injury. Also recorded a 19-yard run, his longest rush since posting a career-long 20-yarder as a member of the Cleveland Browns on Nov. 27. 2011.

#### 2013 (49ERS)

Appeared in relief in four games, throwing one pass — a 13yard completion to Bruce Miller at JAX (10/27).

#### 2012 (BROWNS)

Saw action in three games... Completed 9-of-17 attempts for 79 yards and one touchdown in an appearance at DEN [12/23].

#### 2011 (BROWNS)

Started all 13 games in which he appeared... Completed 265-of-463 passes for 2,733 yards with 14 touchdowns and 11 interceptions... Threw a touchdown pass in each of the Browns' first five games, the first Brown to do so since Derek Anderson in 2007... Completed 19-of-39 passes for 210 yards and two touchdowns vs. MIA (9/25), as he completed a 14-yard touchdown pass to WR Mohamed Massaquoi with :43 remaining in regulation to lift the Browns to a 17-16 victory. Connected on 9-of-13 passes for 75 yards on the game-winning drive... Set Browns single-game records with 40 completions and 61 attempts for a career-high 350 yards vs. TEN (10/2). His 350 yards passing were the most by a Brown since Derek Anderson threw for 364 yards in November 2007... Tied his career-high for touchdown passes in a game with two in four contests.

#### 2010 (BROWNS)

Played in eight games, starting all eight... Completed 135of-222 passes for 1,576 yards and six touchdowns, setting a Browns rookie record with a 60.8 completion percentage and 74.5 passer rating. Led all NFL rookies in completion percentage... Made NFL debut at PIT (10/17), completing 23of-33 passes for 281 vards and one touchdown. Also added 22 yards rushing on four carries... Earned his first win as an NFL starter at NO (10/24), as he completed 9-of-16 passes for 74 yards in a 30-17 victory. Also caught his first career pass for a 13-yard gain from RB Peyton Hillis... Recorded a 101.6 QB rating vs. NE (11/7), completing 14-of-19 passes for 174 yards while adding his first career rushing touchdown, a 16-yard scamper, to help beat the Patriots... Threw for 241 yards on 17-of-28 passing with a touchdown and carried four times for a career-high 39 yards at JAX (11/21)... Completed 19-of-25 passes for 243 yards with two touchdowns, resulting in a career-high passer rating of 132.6 at CIN (12/19).

# 16 COLT McCOY

## COLLEGE

Starred at Texas from 2006-09, earning 45 victories in 53 career starts to finish as the winningest guarterback in NCAA history at the time... Completed 1,157-of-1,645 passes for 13,253 yards with 112 touchdowns and 45 interceptions, while adding 447 rushes for 1,571 yards and 20 touchdowns... At the time, was the only quarterback in college annals to win at least 10 or more games in each of his four seasons... Finished his collegiate career owning 47 school records... Career pass completion percentage of 70.33 ranked second in NCAA history behind Colt Brennan (70.39)... His 13,253 passing yards ranked sixth in college football annals and his 112 passing touchdowns ranked seventh all-time in NCAA history... As a senior in 2009, received the Maxwell Award, Davey O'Brien Award and Johnny Unitas Golden Arm Award. Also was named the Big-12 Player of the Year... Completed 332-of-470 passes for 3,521 yards, 27 touchdowns and 12 interceptions in 2009... In 2008, completed a school-record 332 completions on 433 attempts, setting an NCAA season-record with his completion percentage of 76.67 and threw for a career-high 3,859 yards and 34 touchdowns... Completed 276-of-424 passes for 3,303 yards, 22 touchdowns and a passer rating of 139.16 in 2007... Named Big 12 Offensive Freshman of the Year and All Big-12 Second Team, completing 217-of-318 passes for 2,570 yards and 29 touchdowns in 2006.

## PERSONAL

Attended Jim Ned H.S. in Tuscola, Texas, where his father, Brad, served as head coach of the football team. Was a twotime Associated Press 2A Offensive MVP and first-team allstate pick... Finished his prep career as the all-time leading passer in Texas 2A history and sixth overall across all size classifications in Texas history, completing 536-of-849 pass attempts for 9,344 yards. and 116 touchdowns... Was also a four-year starter in basketball and was an all-state selection as a junior... Was a three-time regional qualifier in track, including the mile relay and 110M hurdles. His wife, Rachel, was a middle-distance track and field athlete for Baylor University... Grandfather, Burl McCoy, is a member of

300-Yard Passing Games: 2 (1 in 2011, 1 in 2014)

the Abilene Christian University Sports Hall of Fame for his exploits both as an athlete and as the former women's basketball coach... Brother, Case, played quarterback at Texas as well... Graduated with a degree in sports management... Born Daniel Colt McCoy on Sept. 5, 1986 in Hobbs, N.M.

## COMMUNITY

Participated in the inaugural WOW Wives Runway Show to benefit the Washington Redskins Charitable Foundation... Engaged with the Redskins community to celebrate the organization at the Burgundy & Gold Banquet... Played alongside fans at the inaugural Redskins Golf Classic... Met with a select group of high school football players in the Washington, D.C., area to watch the movie 'My All American'... Ate dinner with 31 women battling breast cancer during the All-Star Survivors Celebration... In 2014, participated in Robert Griffin III's Friday Night Lights camp for 300 boys and girls at Anacostia (D.C.) High School, volunteered at the Redskins' annual All-Star Survivors Celebration, participated in the Get the Ball Rolling Flag Football Experience with 120 middle school students at Redskins Park and distributed Thanksgiving food to 3,000 Prince George's County residents in need at the team's annual Harvest Feast.

## CAREER HIGHS

#### SINGLE-GAME

Pass Attempts: Pass Completions: Yards Passing: Long (Passing): Passing TD: Passer Rating: Carries: Rushing Yards: Long (Rushing): Rushing TD: 61, vs. Tennessee [10/2/11] 40, vs. Tennessee [10/2/11] 392, at Indianapolis [11/30/12] 71t, at Dallas [1/3/16] 3, at Indianapolis [11/30/12] 138.9, vs. Tennessee [12 att., 10/19/14] 9, vs. Seattle [10/23/11] 39, at Jacksonville [11/21/10] 20, at Cincinnati [11/27/11] 1, twice, last at Dallas [10/27/14]

PASSIN	IG											
Year	Team	G	GS	Att	Comp	Pct	Yds	Yd/A	TD	Int	Lg	Rate
2010	Cle	8	8	222	135	60.8	1576	7.1	6	9	47	74.5
2011	Cle	13	13	463	265	57.2	2733	5.9	14	11	56	74.6
2012	Cle	З	0	17	9	52.9	79	4.6	1	0	21	85.2
2013	SF	4	0	1	1	100.0	13	13	0	0	13	118.8
2014	Was	5	4	128	91	71.1	1057	8.3	4	З	70t	96.4
2015	Was	2	0	11	7	63.6	128	11.6	1	0	71t	133.9
Career		35	25	842	508	60.3	5586	6.6	26	23	71t	78.9
RUSHII	NG											
Year	Team	Att	Yds	Avg	Lg	TD						
2010	Cle	28	136	4.9	18	1						
2011	Cle	61	212	3.5	20	0						
	01-					~						
2012	Cle	4	15	3.8	15	0						
2012 2013	SF	4 6	15 -6	3.8 -1	15 -1	U O						
2013	SF	6	-6	-1	-1							



## NICK MOODY

6-1 // 245 4th NFL Season // Florida State

DOB: Jan. 29, 1990 // Roman Catholic H.S. (Philadelphia, Pa.)

### MILESTONES

NFL debut: 9/8/13 (vs. GB)

## TRANSACTIONS

Originally selected by the San Francisco 49ers in the sixth round (180th overall) of the 2013 NFL Draft... Waived by the 49ers on September 5, 2015... Signed to the Seattle Seahawks' practice squad on September 12, 2015... Signed to the Seahawks' active roster from the practice squad on October 14, 2015... Signed with the Washington Redskins on December 13, 2016.

## YEAR-BY-YEAR

#### 2016 (REDSKINS)

Signed with the Redskins in Week 15... Made Redskins debut on special teams vs. CAR (12/19).

#### 2015 (49ERS/SEAHAWKS)

Waived by the 49ers during final cuts... Signed to the Seahawks' practice squad a week later... Promoted to active roster in Week 6... Appeared in three games, contributing at DAL (11/1), vs. ARI (11/15) and vs. SF (11/22)... Placed on Reserve/Injured list with a hamstring injury on Nov. 24.

#### 2014 (49ERS)

Played in all 16 games, making two starts. Finished campaign with 18 tackles (13 solo)... Made his first career start vs. SD (12/20) and registered a career-high nine tackles in the contest.

#### 2013 (49ERS)

Appeared in four games as a rookie... Made NFL debut vs. GB (9/8)... Registered his first two career special teams tackles at WAS (11/25)... Tallied his first career tackle on defense vs. STL (12/1).

## COLLEGE

Played collegiately in 49 games at Florida State, registering 155 tackles, 2.0 sacks, one interception, one forced fumble and one fumble recovery... As a senior, played in all 14 games and tallied 20 tackles and 1.0 sack. Was the recipient of the Don Powell Award for the unsung hero on defense and was the co-recipient of the Defensive Warrior Award, given by the strength and conditioning staff... In 2011, played in nine games and notched 23 tackles... As a sophomore, played in 13 games and registered a career-high 79 tackles, 0.5 sacks, one interception, one forced fumble and one fumble recovery... In 2009, appeared in all 13 games and recorded 33 tackles and 0.5 sacks... Redshirted in 2008.

## PERSONAL

Attended Roman Catholic H.S. in Philadelphia, where he helped lead his team to the league championship as a senior... Contributed at cornerback, safety and linebacker... Was a four-star prospect and a top-five player in the state of Pennsylvania, according to Rivals.com... Played in the Offense-Defense All-American Bowl... Born Jan. 29, 1990 in Wyncote, Pa.

## YEAR-BY-YEAR STATS

									_
DEFEN	ISE								
Year	Team	G	GS	Tack	Solo	Sack	INT	PD	
2013	SF	4	Ο	1	1	0	0	0	
2014	SF	16	2	18	13	0	0	0	
2015	Sea	З	Ο	Ο	0	Ο	0	0	
2016	Was	1	Ο	Ο	0	Ο	0	0	
Career		24	2	19	14	0	0	0	

\*Tackle stats according to STATS, LLC



## **MORGAN MOSES**

6-6 // 335 3rd NFL Season // Virginia

### DOB: March 3, 1991 // Meadowbrook H.S. (Richmond, Va.)

## HONOR ROLL

Redskins Ed Block Courage Award (2015)

## **MILESTONES**

NFL debut: 9/14/14 (vs. JAX)... First NFL start: 11/24/14 (at SF)

### TRANSACTIONS

Originally selected by the Washington Redskins in the third round (66th overall) of the 2014 NFL Draft.

## PRO

Enters 2016 having previously appeared in 24 regular season games with 17 starts across his first two seasons from 2014-15.

## YEAR-BY-YEAR

#### 2016 (REDSKINS)

Started at right tackle vs. PIT (9/12) and helped the Redskins hold the Steelers without a sack on 43 team pass attempts... Started at right tackle vs. DAL (9/18), helping the offense post 432 yards of offense... Started at right tackle in a win at NYG (9/25), contributing to a 403-yard effort... Started at right tackle in wins vs. CLE (10/2) and at BAL (10/9)... Started at right tackle in a win vs. PHI (10/16), guiding the offense to 230 rushing yards, its highest total since 2012... Started at right tackle in a 413-yard offensive performance at DET (10/23)... Started at right tackle in a tie against CIN (10/30) in London, helping the offense record 546 yards of offense, the team's largest offensive output since a 559-yard effort vs. Atlanta on Nov. 10, 1991... Started at right tackle in a win vs. MIN (11/13)... Started at right tackle in a win vs. GB (11/20), helping the Redskins post 515 total yards, the team's most in a non-overtime game since Week 11 of the 1991 season... Started at right tackle at DAL (11/24), holding the Cowboys without a sack and helping the offense to consecutive 500-yard performances for the first time in team history... Started at right tackle at ARI (12/4)... Started at right tackle in a win at PHI (12/11)... Started at right tackle and helped Kirk Cousins throw for 315 yards vs. CAR (12/19).

#### 2015 (REDSKINS)

Earned the Redskins' 2015 Ed Block Courage Award, earning the starting right tackle role a year after a Lisfranc injury prematurely ended his rookie season... Started all 16 regular season games and one postseason game at right tackle... Rapid recovery and progression in training camp allowed the team to move No. 5 overall pick Brandon Scherff to right guard and create a young, promising right side of the offensive line... Started at right tackle and helped the Redskins rush for 161 yards vs. MIA (9/13) ... Helped the Redskins post 182 rushing yards in a start at right tackle vs. STL (9/20)... Started at right tackle vs. NYG (9/24)... Started at right tackle vs. PHI (10/4), helping the offense go 90 yards on its final drive for a come-from-behind victory... Started at right tackle at ATL (10/11) and at NYJ (10/18)... Started at right tackle in the largest comeback win (24 points) in team history vs. TB (10/25)... Started at right tackle at NE (11/8)... Started at right tackle vs. NO (11/15), blocking for the Redskins' first combined 300-yard passing game/200-yard

rushing game since Super Bowl XXII... Started at right tackle at CAR (11/22)... Started at right tackle and helped Kirk Cousins throw for his fourth 300-yard game of the season in a win vs. NYG (11/29)... Started at right tackle vs. DAL (12/7)... Started at right tackle in a win at CHI (12/13)... Started at right tackle for Cousins' team-record-setting sixth 300yard passing game of the season in a win vs. BUF (12/20)... Started at right tackle and fought through an ankle injury in a division-clinching win at PHI (12/26)... Started at right tackle in regular season finale at DAL (1/3)... Started at right tackle in NFC Wild Card Round vs. GB (1/10).

#### 2014 (REDSKINS)

Played in eight games and made one start as a rookie... Inactive at HOU (9/7)... Made NFL debut vs. JAX (9/14)... Inactive at PHI (9/21)... Contributed on special teams vs. NYG (9/25)... Saw action on offense and special teams vs. SEA (10/6)... Inactive at ARI (10/12) and vs. TEN (10/19)... Played on special teams at DAL (10/27) and at MIN (11/2)... Saw significant action in relief of an injured Trent Williams vs. TB (11/16)... Made first career NFL start at left tackle and helped Alfred Morris post 125 rushing yards at SF (11/23)... Contributed on special teams at IND (11/30)... Active but did not play vs. STL (12/7)... Placed on Reserve/Injured list on Dec. 11.

#### COLLEGE

Played at Virginia from 2010-13, starting 43 of the 48 career games in which he played — 30 at right tackle and 12 at left tackle... Received All-ACC third-team honors as a senior in 2013 while helping Kevin Parks become the Cavaliers' first 1,000-yard rusher in a season since 2004... Was a Coaches All-ACC honorable mention selection as a junior in 2012, starting 11 of 12 games and helping UVA amass more than 500 yards of total offense multiple times in a season for the first time since 2004... Was one of 13 players to start all 13 games for the Cavaliers in 2011... Appeared in 11 of Virginia's 12 games as a freshman, making his collegiate debut against Richmond. Made first collegiate start against UNC, becoming the seventh true freshman nationally to start at offensive tackle in 2010 when he started at right tackle against the Tar Heels.

## PERSONAL

Attended Meadowbrook H.S. in Richmond, Va., and also played prep football at Fork Union Military Academy in 2009... Two-time all-state, all-region and all-district selection... Multiple-time Richmond Times-Dispatch first-team All-Met selection... Was a Parade and SuperPrep All-American who was rated as a four-star prospect by Rivals.com and Scout.com... Listed as the No. 2 player in Virginia for the class of 2009 by Rivals.com... Visited hematology patients at a Washington, D.C. Ronald McDonald House and also stressed the importance of staying on the right path on a panel at the Fairfax Juvenile Detention Center in 2014... Son of Marion and Morris Moses... Has three children, Isaiah Moses, Jerimah Moses and Natalia Carter... Born March 3, 1991.

# 76 MORGAN MOSES

GAMES/	STARTS			
Year	Team	G	GS	
2014	Was	8	1	
2015	Was	16	16	
2016	Was	14	14	
Career		38	31	
POSTSE	ASON			
Year	Team	G	GS	
2015	Was	1	1	
Career		1	1	





TRENT MURPHY

6-5 31

## 6-5 // 290 3rd NFL Season // Stanford

## DOB: Dec. 22, 1990 // Brophy College Prep (Phoenix, Ariz.)

## MILESTONES

NFL debut: 9/7/14 (at HOU)... First NFL start: 10/27/14 (at DAL)... First sack: 11/2/14 (at MIN, Teddy Bridgewater)

## TRANSACTIONS

Originally selected by the Washington Redskins in the second round (47th overall) of the 2014 NFL Draft.

## PRO

Enters 2016 having appeared in 31 regular season games with 23 starts from 2014-15, being credited by STATS, LLC with 64 tackles (34 solo), 6.0 sacks, three forced fumbles and three fumble recoveries in his first two seasons.

## YEAR-BY-YEAR

### 2016 (REDSKINS)

Contributed on defense and special teams vs. PIT (9/12)... Recorded six tackles (three solo) including a career-high 2.0 sacks and a forced fumble vs. DAL (9/18)... Posted four tackles (one solo) and notched a sack-fumble in a second straight game in a win at NYG (9/25)... Recorded five solo tackles and posted a sack for a third consecutive game for the first time in his career in a win vs. CLE (10/2)... Registered three tackles (two solo) including a half-sack in a win at BAL (10/9)... Made two tackles including a half-sack in a win vs. PHI (10/16)... Recorded two solo tackles including a sack-fumble at DET (10/23)... Posted two solo tackles in a tie against CIN (10/30) in London. Snapped a streak of six consecutive games with at least half a sack... Tallied three tackles (two solo) including a key fourth-quarter sack in a win vs. MIN (11/13)... Added two assisted tackles in a win vs. GB (11/20)... Made two tackles (one solo) at DAL (11/24)... Posted three tackles (two solo) including a third-down sack that led to a missed field goal at ARI (12/4)... Recorded two tackles and sealed a win at PHI (12/11) by recovering a Carson Wentz fumble on the Eagles' final offensive play... Added five tackles (two solo) vs. CAR (12/19).

#### 2015 (REDSKINS)

Recorded career highs in games played (16), starts (15), sacks (3.5) and fumble recoveries (two). Also started his first career playoff game... Contributed three assisted tackles in a start vs. MIA (9/13)... Recorded two tackles (one solo) in a win vs. STL (9/20)... Added three assisted tackles at NYG (9/24)... Notched two tackles (one solo) vs. PHI (10/4), also adding a sack and a fumble recovery on a last-ditch crossfield lateral to end the game... Posted four tackles (two solo) at ATL (10/11)... Added an assisted tackle at NYJ (10/18) and vs. TB (10/25)... Recorded three tackles at NE (11/8)... Registered five tackles (one solo) and a half-sack in a win vs. NO (11/15)... Recorded three tackles (two solo) at CAR (11/22)... Contributed on defense and special teams in a win vs. NYG (11/29)... Posted two solo tackles and a sack vs. DAL (12/7)... Set a new single-season career high by pushing his sack total to 3.5 with a 10-yard sack in a win at CHI (12/13). Forced and recovered a fumble on the play... Posted a solo tackle in a win vs. BUF (12/20)... Contributed on defense and special teams in a division-clinching win at PHI (12/26)... Recorded a solo tackle for loss at DAL (1/3)... Made a solo stop in NFC Wild Card Round vs. GB (1/10).

#### 2014 (REDSKINS)

Played in 15 games with eight starts as a rookie, compiling 32 tackles (22 solo), 2.5 sacks, two forced fumbles and a fumble recovery as a rookie... Contributed on defense and special teams in NFL debut at HOU (9/7) and vs. JAX (9/14)... Made one solo tackle at PHI (9/21)... Recorded a career-high four tackles (one solo) vs. NYG (9/25)... Added a solo tackle vs. SEA (10/6)... Contributed on defense at ARI (10/12)... Made three tackles (one solo) vs. TEN (10/19)... Made first career start in an overtime win at DAL (10/27), adding a solo tackle and the first fumble recovery and pass defensed of his career... Started and contributed four tackles (three solo) including his first NFL sack at MIN (11/2)... Started and recorded a sack for a second consecutive game among his two tackles vs. TB (11/16)... Started and registered five tackles (four solo) and a forced fumble at SF (11/23)... Started and made three solo tackles at IND (11/30)... Started and added three tackles (two solo) including a split-sack with Jason Hatcher... Started and posted six tackles (four solo) at NYG (12/14)... Started and exited the game with an injury vs. PHI (12/20)... Made three assisted tackles at NE (11/8).

## COLLEGE

Played at Stanford from 2009-13, starting 42 of the 44 career games in which he appeared... Finished career with 32.5 career sacks (third in Stanford history) and 52.5 career tackles for loss (fifth)... Was a consensus All-American as a redshirt senior in 2013, earning first-team honors from Walter Camp, AFCA, FWAA, SI.com, ESPN.com, Phil Steele and The Sporting News, as well as second-team honors from the Associated Press, USA Today, Athlon Sports and CBSSports, com after leading the nation with 15.0 sacks. Team captain recorded 62 tackles (37 solo), two forced fumbles, six pass breakups and one blocked kick in addition to adding a 30yard interception return for touchdown against Washington State... Was an All-Pac-12 performer at defensive end in 2012, starting all 14 games and leading the Cardinal with 10.0 sacks, the program's most since 2004. Notched his first career interception at Washington and returned it 40 yards for a touchdown... Started all 13 games and posted 40 tackles and 6.5 sacks in 2011... Limited by injury to two games in 2010 after not appearing in game action in 2009... Also participated in track and field in spring 2011, throwing a 158-5 in discus at the Payton Jordan Invitational.

## PERSONAL

Attended Brophy College Preparatory in Phoenix, where he was the Arizona Republic All-State Defensive Player of the Year in 2008... Posted 59 tackles. 9.5 sacks. three fumble recoveries and two blocked field goals as a team captain as a senior... Helped team to runner-up Arizona Division 5A1 finish as a senior one year after winning a state title as a junior... Also lettered in basketball and track. Was a state champion in discus after throwing 193, a school record... Rated as the nation's 41st-best strong side defensive end and 19th-best recruit in Arizona by Rivals.com... Majored in science, technology and society and minored in political science... Full name: Trenton Allen Murphy... Son of Jerry and Laurie Murphy... Has five sisters and one brother. Older sister, Kayli, played basketball at Arizona State and played professionally in Germany. His younger brother, Connor, is committed to play football at USC... Born Dec. 22, 1990.

# 93 TRENT MURPHY

## COMMUNITY

In 2015, met with and congratulated winners of the Redskins Read School Challenge, welcomed 1,100 children into the Redskins locker room at FedExField to meet Santa and take home toys for Christmas at Skins Santa Shoppe, played alongside fans at the inaugural Redskins Golf Classic and interacted with children during training camp at the Redskins All-Star Experience... Was active with the Washington Redskins Charitable Foundation as a rookie in 2014... Raised money for Redskins Read book drive to help promote literacy... Stressed the importance of staying on the right path on a panel at the Fairfax Juvenile Detention Center... Visited hematology patients at a Washington, D.C. Ronald McDonald House... Greeted fans before a cooking demonstration and Q&A about healthy eating habits at Fit Fest in Richmond... Welcomed Richmond children to training camp at the Bon Secours training camp facility in Richmond... Helped provide school supplies and clothes to hundreds of kids in Richmond for the Back to School Shopping Spree presented by Macy's... Taught children the importance of exercising for 60 minutes a day at Andrews Air Force Base for the Redskins Salute to Play 60 event... Coached women through football drills at Redskins Park on WOW Ladies Night Out... Welcomed and distributed toys for 1,100 children in the Redskins' locker room at FedExField at the team's annual Skins Santa Shoppe.

## YEAR-BY-YEAR STATS

#### DEFENSE

Year	Team	G	GS	Tack	Solo	Sack	INT	PD	
2014	Was	15	8	32	22	2.5	0	1	
2015	Was	16	15	32	12	3.5	0	Ο	
2016	Was	14	0	41	24	8	0	1	
Career		45	23	105	58	14	0	2	

\*Tackle stats according to STATS, LLC

#### ADDITIONAL

FF-FR: 2-1 in 2014, 1-2 in 2015, 3-1 in 2016

#### POSTSEASON

		-							
Year	Team	G	GS	Tack	Solo	Sack	INT	PD	
2015	Was	1	1	1	1	Ο	0	0	
Career		1	1	1	1	0	0	0	

## CAREER HIGHS

#### SINGLE-GAME

Total Tackles: Solo Tackles: Sacks: Forced Fumbles: Fumble Recoveries: 6, twice, last vs. Dallas (9/18/16) 4, twice, last at NY Giants (12/14/14) 2, vs. Dallas (9/18/16) 1, six times, last at Detroit (10/23/16) 1, four times, last at PHI (12/11/16)

## JOSH NORMAN

6-0 // 200 5th NFL Season // Coastal Carolina

DOB: Dec. 15, 1987 // Greenwood (S.C.) H.S.

## HONOR ROLL

Pro Bowl selection (2015 season) First-team Associated Press All-Pro (2015) PFWA All-NFL and All-NFC Team (2015) 2015 PFWA Co-Most Improved Player NFL Top 100 Players [No. 11 in 2015]

## MILESTONES

NFL debut: 9/9/12 (at TB)... First NFL start: 9/9/12 (at TB)... Redskins debut: 9/12/16 (vs. PIT)... First INT: 10/28/12 (at CHI, Jay Cutler)... First INT TD: 9/13/15 (at JAX, Blake Bortles)... First FF: 12/7/14 (at NO, Mark Ingram)

## TRANSACTIONS

Originally selected by the Carolina Panthers in the fifth round (143rd overall) of the 2012 NFL Draft... Received franchise tag from Panthers on March 1, 2016... Became unrestricted free agent after rescission of the franchise tag by the Panthers on April 20, 2016... Signed with the Washington Redskins as an unrestricted free agent on April 22, 2016.

## PRO

Joined the Redskins during the 2016 offseason having previously appeared in 53 regular season games with 38 starts from 2012-15... Recorded 178 tackles (136 solo), 36 passes defensed, seven interceptions (two returned for touchdowns), four forced fumbles and three fumbles recovered in four seasons with Carolina... Signed with Washington having also started all five previous career postseason contests in which he has appeared, including Super Bowl 50.

## YEAR-BY-YEAR

#### 2016 (REDSKINS)

Made Redskins debut vs. PIT (9/12), posting six tackles (three solo) and two passes defensed... Posted five tackles, a forced fumble and a career-high-tying three passes defensed vs. DAL (9/18)... Recorded six tackles (five solo) and two passes defensed in a win at NYG (9/25)... Notched six tackles (four solo) and his first interception as a member of the Redskins in a win vs. CLE (10/2)... Recorded one solo tackle while fighting through a wrist injury in a win at BAL (10/9)... Added two tackles in a win vs. PHI (10/16)... Made one solo tackle prior to exiting with a concussion at DET (10/23)... Tallied six solo tackles and tied a career high with three passes defensed in a tie against CIN (10/30) in London... Made three tackles (two solo) in a win vs. MIN (11/13)... Recorded three tackles and a forced fumble in a win vs. GB (11/20)... Contributed four solo tackles at DAL (11/24)... Posted five solo tackles and a pass defensed at ARI (12/4)... Recorded two tackles (one solo) and broke up a pass on a two-point conversion attempt in a win at PHI (12/11)... Recorded seven tackles (five solo) and a pass defensed vs. CAR (12/19).

#### 2015 (PANTHERS)

Started 16 games at cornerback, earning first-team AP and PFWA All-Pro honors and sharing Co-Most Improved Player honors with Redskins QB Kirk Cousins... Established career highs with four interceptions, including two returned for touchdowns (tied for NFL lead), 16 passes defensed, three forced fumbles and two fumble recoveries. Added 55 tackles... Key member of unit that finished in the top 10 in the NFL in total defense for the fourth consecutive year. Helped Carolina lead the NFL in interceptions (24), takeaways (39), points off turnovers (148) and turnover differential (+20) and opponent passer rating (73.5)... Named NFC Defensive Player of the Month for September, tying for the NFL lead with two interceptions and posting 15 tackles, three passes defensed, one forced fumble and one fumble recovery as the Panthers finished the month 3-0. Became the first defensive back in team history to be named Defensive Player of the Month... Scored first career touchdown at JAX (9/13) when he intercepted a pass by Jaquars quarterback Blake Bortles and returned it 30 yards for the score. Also forced and recovered a fumble by Jaguars wide receiver Allen Hurns, becoming only player in the 25 seasons to have an interception return touchdown, forced fumble and fumble recovery on Kickoff Weekend... Intercepted a pass by Saints quarterback Luke McCown vs. NO (9/27) in the end zone with 1:09 left in the game to seal the victory... Earned first career NFC Defensive Player of the Week honor after intercepting Buccaneers quarterback Jameis Winston twice at TB (10/4). Returned first interception 46 yards for a touchdown and established a career high with three passes defensed... Became the first player in franchise history to record four interceptions in first four games of a season and first NFL cornerback with two interception return touchdowns in the first four games of a season since Charles Woodson in 2008... Matched career high with three passes defensed vs. IND (11/2)... Forced a fumble vs. WAS (11/22)... Forced a fumble by Giants wide receiver Odell Beckham, Jr. at NYG (12/20)... Recovered a fumbled snap by Falcons quarterback Matt Ryan at ATL (12/27)... Started at cornerback in NFC Divisional Playoff vs. SEA (1/17), NFC Championship vs. ARI (1/24) and Super Bowl 50 vs. DEN (2/7), recording 10 tackles, one sack and four passes defensed in the postseason... Sacked Seahawks quarterback Russell Wilson for a 14-yard loss in NFC Divisional Round vs. SEA (1/10).

## 2014 (PANTHERS)

Played in 14 games with 10 starts and was inactive for two games for Carolina... Tied for second on the team with two interceptions and finished second with 11 passes defensed... Posted 38 tackles and one forced fumble... Started vs. CHI (10/5) before being inactive with a concussion at CIN (10/12) and at GB (10/19)... Started the final nine games of the regular season... Thwarted Seahawks scoring threat with interception of quarterback Russell Wilson in the end zone vs. SEA (10/26)... Punched the ball away from Saints running back Mark Ingram at NO (12/7)... Intercepted a pass by Browns quarterback Brian Hover vs. CLE (12/21)... Started NFC Wild Card game vs. ARI (1/3) and NFC Divisional Playoff at SEA (1/10)... Recorded five tackles and one pass defensed in the postseason... Part of defense that set an NFL record for the fewest yards allowed in a postseason game with 78 vs. ARI.

#### 2013 (PANTHERS)

Played in seven games and was inactive for nine games... Recorded five tackles... Inactive for NFC Divisional game vs. SF [1/12].

#### 2012 (PANTHERS)

Played in 16 games with starts in the first 12 as a rookie... Posted 74 tackles, one interception and a team-leading eight passes defensed... Joined fellow rookies Luke Kuechly and

# 24 JOSH NORMAN

Amini Silatolu as opening day starters at TB (9/9)... Compiled a single-game career-high 11 tackles vs. NO (9/16)... Notched first career interception, picking off Bears quarterback Jay Cutler at CHI (10/28). Leaped in front of Bears wide receiver Brandon Marshall to snag the ball at the Panthers' three-yard line.

## COLLEGE

Played in 46 games with 39 starts at Coastal Carolina, earning a scholarship after his sophomore season after joining the program as a walk-on... Was a two-time All-American and three-time All-Big South Conference honoree... Finished career first in conference and school history with 48 passes defensed and second with 13 interceptions. Also totaled 196 tackles and four forced fumbles and tied school record with four blocked kicks... As a senior in 2011, earned first-team All-American and first-team All-Big South Conference honors and became the first player from Coastal Carolina and only the second from the Big South Conference to play in the Senior Bowl. Played in 11 games with 10 starts, leading the team with 62 tackles and 14 passes defensed and tying for first with two interceptions... Was a first-team All-Big South Conference choice in 2010, posting 56 tackles, one forced fumble, one interception and a team-high 10 passes defensed in 12 games with 11 starts... As a sophomore in 2009, was a third-team All-American and first-team All-Big South Conference selection, setting conference and school records with eight interceptions in 11 starts. Paced the conference with 15 passes defensed... Played in 12 games with seven starts as a freshman in 2008. Collected 35 tackles, two interceptions and nine passes defensed.

## PERSONAL

Attended Greenwood (S.C.) H.S., where he earned All-State honors on defense... Was also to named All-Lakeland Region 4A team on offense... Selected to play in the North-South All-Star Game... Was a member of the basketball, baseball and track teams throughout high school... Founded Starz 24, a non-profit committed to enriching the lives of the youth in Greenwood and other cities facing financial hardships and educational and community deficits... Majored in general studies... Son of Roy and Sandra Norman... Born Dec. 15, 1987.

## YEAR-BY-YEAR STATS

#### DEFENSE

Year	Team	G	GS	Tack	Solo	Sack	INT	PD	
2012	Car	16	12	71	50	0	1	7	
2013	Car	7	0	4	З	0	0	0	
2014	Car	14	10	47	35	0	2	11	
2015	Car	16	16	56	48	0	4	18	
2016	Was	14	14	57	44	0	1	14	
Career		67	52	235	180	0	8	50	

\*Tackle stats according to STATS, LLC

#### ADDITIONAL

**FF-FR:** 1-1 in 2014, 3-2 in 2015, 2-0 in 2016 **INT TD:** 2 in 2015

#### POSTSEASON

Year	Team	G	GS	Tack	Solo	Sack	INT	PD	
2014	Car	2	2	6	4	0	0	0	
2015	Car	З	З	9	6	1	0	4	
Career		5	5	15	10	1	0	4	

## CAREER HIGHS

#### SINGLE-GAME

Total Tackles:	11, vs. NY Glants (9/20/12)
Solo Tackles:	8, vs. NY Glants (9/20/12)
Interceptions:	2, at Tampa Bay (10/4/15)
Passes Defensed:	3, three times, at Cincinnati (10/30/16)
Forced Fumbles:	1, six times, last vs. Green Bay (11/20/16)
Fumbles Recovered:	1, three times, last at Atlanta (12/27/15)



ry nsekhe

6-8 // 335 2nd NFL Season // Texas State

## DOB: Oct. 27, 1985 // Bowie H.S. (Arlington, Texas)

## MILESTONES

NFL debut: 9/16/12 (vs. WAS)... First NFL start: 10/18/15 (at NYJ)... Redskins debut: 9/13/15 (vs. MIA)

## TRANSACTIONS

Originally entered the NFL with the Indianapolis Colts as a free agent on August 1, 2012... Waived by the Colts on September 1, 2012... Claimed off waivers by the St. Louis Rams on September 2, 2012... Waived by the Rams on September 27, 2012... Signed to the Rams' practice squad on September 30, 2012... Waived by the Rams on September 3, 2013... Signed with the New Orleans Saints on January 6, 2014... Waived by the Saints on September 9, 2014... Signed with the Washington Redskins on February 10, 2015... Waived by the Redskins on May 4, 2015... Signed with the Redskins on May 11, 2015.

## YEAR-BY-YEAR

#### 2016 (REDSKINS)

Contributed on special teams vs. PIT (9/12) and vs. DAL (9/18)... Played extensively at left tackle in a win at NYG (9/25) following a rash of injuries that forced Trent Williams to left guard... Contributed on offense and special teams in wins vs. CLE (10/2) and at BAL (10/9)... Had a key block as a sixth lineman on the Redskins' game-clinching 57-yard run vs. PHI (10/16)... Played on offense and special teams at DET (10/23)... Played on offense and special teams in a tie against CIN (10/30) in London... Started at left tackle in a win vs. MIN (11/13)... Started at left tackle in a win vs. GB (11/20), helping the Redskins post 515 total yards, the team's most in a non-overtime game since Week 11 of the 1991 season... Started at right tackle at DAL (11/24), holding the Cowboys without a sack and helping the offense to consecutive 500yard performances for the first time in team history... Started at left tackle at ARI (12/4)... Played on offense and special teams in a win at PHI (12/11)... Contributed on offense and special teams vs. CAR (12/19).

#### 2015 (REDSKINS)

Played in a career-high 13 regular season games with two starts and also made his postseason debut... Contributed in reserve vs. MIA (9/13)... Active but did not play vs. STL (9/20)... Played on special teams at NYG (9/24)... Active but did not play vs. PHI (10/4) and at ATL (10/11)... Made first NFL start at NYJ (10/18), opening the game at left tackle in place of an injured Trent Williams... Played on offense and special teams in the largest comeback win (24 points) in team history vs. TB (10/25)... Contributed on special teams at NE (11/8)... Played on offense and special teams in a win vs. NO (11/15)... Played on offense and special teams at CAR (11/22), vs. NYG (11/29), vs. DAL (12/7)... Saw extended action following various injuries to Morgan Moses in wins at CHI (12/13) and vs. BUF (12/20)... Contributed on offense and special teams in a division-clinching win at PHI (12/26)... Started at left tackle in place of Williams in regular season finale at DAL (1/3)... Contributed on special teams in NFC Wild Card Round vs. GB (1/10).

#### 2014 (CFL/SAINTS)

Joined the Saints on Reserve/Future contract before eventually being waived after Week 1... Also spent part of the 2014 season on the practice roster of the CFL's Montreal Alouettes.

#### 2013 (RAMS)

Spent the offseason with the team but was waived on Sept. 3.

#### 2012 (AFL/COLTS/RAMS)

Signed with the San Antonio Talons of the AFL on April 26... Recorded one tackle and five receptions for 32 yards in 11 games with 10 for San Antonio... Entered the NFL as a free agent with the Colts on Aug. 1... Waived by Indianapolis on Sept. 1 but claimed a day later by St. Louis... Appeared in two games for St. Louis, making his NFL debut vs. WAS (9/16)... Waived by the Rams on Sept. 27 but signed to the team's practice squad on Sept. 30.

### COLLEGE

Played at Texas State and Tarleton State during his collegiate career spanning 2003-06.

## PERSONAL

Attended Bowie H.S. in Arlington, Texas, where he earned first-team all-area honors in 2002 and 2003... Last name pronounced "en-SECK-he"... Son of Diane Nsekhe... Born Oct. 27, 1985.

GAMES/	STARTS		
Year	Team	G	GS
2012	Stl	2	D
2015	Was	13	2
2016	Was	14	4
Career		29	6
POSTSE	ASON		
Year	Team	G	GS
2015	Was	1	0
Career		1	0



## **VINSTON PAINTER**

6-4 // 322 2nd NFL Se

2nd NFL Season // Virginia Tech

## DOB: Oct. 11, 1989 // Maury H.S. (Norfolk, Va.)

## MILESTONES

NFL debut: 10/12/14 (vs. PIT)... Redskins debut: 11/13/16 (vs. MIN)

## TRANSACTIONS

Originally selected by the Denver Broncos in the sixth round (173rd overall) of the 2013 NFL Draft... Waived by the Broncos on August 31, 2013... Signed to the Broncos' practice squad on September 1, 2013... Signed to the Broncos' active roster on January 14, 2014... Waived by the Broncos on August 30, 2014... Signed to the Broncos' practice squad on August 31, 2014... Signed to the Cleveland Browns' active roster on September 2, 2014... Waived by the Cleveland Browns on September 5, 2015... Signed to the New York Giants' practice squad on September 16, 2015... Released from the Giants' practice squad on September 29, 2015... Signed to the Miami Dolphins' practice squad on October 6, 2015... Waived by the Miami Dolphins on August 27, 2016... Claimed off waivers by the Washington Redskins on August 29, 2016... Waived on September 3, 2016... Signed to the Redskins' practice squad on September 4, 2016... Signed to the Redskins' active roster from the practice squad on September 27, 2016.

## YEAR-BY-YEAR

#### 2016 (DOLPHINS/REDSKINS)

Spent the offseason with the Dolphins before being claimed by the Redskins off waivers in the final week of the preseason... Signed to active roster on Sept. 27... Inactive in Weeks 4-8... Made Redskins debut on offense and special teams in wins vs. MIN (11/13)... Played offensively and on special teams vs. GB (11/20), at DAL (11/24) and at ARI (12/4)... Contributed on special teams in a win at PHI (12/11)... Inactive vs. CAR (12/19).

#### 2015 (GIANTS/DOLPHINS)

Spent two weeks on the Giants' practice squad in September before joining the Dolphins' practice squad in October.

#### 2014 (BRONCOS/BROWNS)

Played in three games in a reserve role for Cleveland... Made NFL debut vs. PIT (10/12)... Also appeared at JAX (10/19) and at BAL (12/28)... Spent training camp with Denver.

#### 2013 (BRONCOS)

Spent the majority of the season on Denver's practice squad... Elevated to the active roster for the final two games, but did not play.

## COLLEGE

Played collegiately at Virginia Tech from 2008-12, appearing in 32 career games with 13 starts... Started all 13 games as a senior in 2012. Earned honorable mention All-Atlantic Coast Conference by the league's coaches... Played in 11 contests as a junior in 2011... Played in four games as a sophomore in 2010... Played in three games at right guard during his redshirt freshman season in 2009... Practiced at defensive tackle during his redshirt season in 2008.

## PERSONAL

Attended Maury H.S. in Norfolk, Va., where he was named first-team Group AAA all-state at offensive tackle by the Associated Press... Also received second-team all-district honors at defensive tackle... Earned first-team All-Tidewater and first-team All-Eastern District honors on the offensive line as both a junior and senior... Ranked the No. 14 offensive tackle in the country and the No. 5 player in the state of Virginia by Rivals.com... Graduated with a degree in apparel, housing and resource management (residential property management)... Son of Inez Painter... Born Oct. 11, 1989.

## YEAR-BY-YEAR STATS

## GAMES/STARTS

UANED,	CANLO, CIANTO								
Year	Team	G	GS						
2014	Cle	З	Ο						
2016	Was	5	0						
Career		8	0						



## JORDAN REED

6-2 // 246 4th NFL Season // Florida

## DOB: July 3, 1990 // New London H.S. (New London, Conn.)

HONOR ROLL

PFWA All-Rookie Team (2013) NFL Top 100 Players [No. 77 in 2015]

## MILESTONES

NFL debut: 9/9/13 (vs. PHI)... First NFL start: 10/27/13 (at DEN)... First reception: 9/9/13 (vs. PHI, 11 yards from Robert Griffin III)... First rec. TD: 9/15/13 (at GB, 3 yards from Robert Griffin III)... First 100-yard receiving game: 10/20/13 (vs. CHI)... First multi-TD game: 10/25/15 (vs. TB)

## TRANSACTIONS

Originally selected by the Washington Redskins in the third round (85th overall) of the 2013 NFL Draft... Signed multiyear contract extension on May 5, 2016.

## PRO

Enters 2016 having appeared in 34 regular season games with 14 starts in his first three NFL seasons, gaining 1,916 yards on 182 receptions with 14 receiving touchdowns from 2013-15... Was the fastest tight end in NFL history to reach 20D career receptions, reaching the mark in 38 games and surpassing the mark set by Pro Football Hall of Famer Kellen Winslow (39 games)... One of the league's top emerging tight ends who set Redskins records in receptions (87) and receiving yards (952) by a tight end in 2015... Named to PFWA All-Rookie Team in 2013 after setting team records in receptions (45) and receiving yards (499) by a rookie tight end.

## YEAR-BY-YEAR

#### 2016 (REDSKINS)

Caught seven passes for 64 yards vs. PIT (9/12)... Gained 70 yards on five receptions vs. DAL (9/18). Became the sixth tight end in Redskins history to surpass 2,000 career receiving yards with the team, joining Jerry Smith, Chris Cooley, Bill Anderson, Don Warren and Fred Davis... Caught four passes for 56 yards in a win at NYG (9/25)... Gained 73 yards on nine receptions with two first-quarter touchdown receptions in a win vs. CLE (10/2). Recorded his 200th career regular season reception on his second catch of the game, an eight-yard touchdown pass. Became the fastest tight end in NFL history to reach 200 career receptions, reaching the milestone in 38 career games and surpassing the mark set by Pro Football Hall of Famer Kellen Winslow (39 games)... Posted a team-high eight receptions for 53 yards in a win at BAL (10/9)... Inactive with a concussion in Weeks 6-7... Posted season highs of nine receptions and 99 receiving yards and added a 23-yard touchdown reception in a tie against CIN (10/30) in London. The 23-yard touchdown was the longest scoring play of his career, surpassing a 22-yard touchdown catch at Philadelphia in Week 16 of the 2015 season... Gained 41 yards on two receptions in a win vs. MIN (11/13)... Caught five passes for 79 yards in a win vs. GB (11/20). Passed Rod Gardner (227) for 15th on the Redskins' all-time receptions list... Gained 95 yards on a team-high 10 receptions with two receiving touchdowns at DAL (11/24). Tied Clint Didier (19) for fourth-most by a tight end in Redskins history and passed Don Warren (2,536) for fourth-most career receiving yards by a tight end in team history. The game was the sixth of his career with multiple receiving touchdowns, tying Santana Moss for sixth-most by a member of the Redskins since 1960... Inactive with a shoulder injury at ARI (12/4)... Caught a 10-yard pass in a win at PHI (12/11)... Made one catch for six yards vs. CAR (12/19) prior to exiting the game in the third quarter.

## 2015 (REDSKINS)

Appeared in 14 regular season games with eight starts and started the team's postseason contest. Recorded 87 receptions for 952 yards (both team records for a tight end) with 11 receiving touchdowns. Led all Redskins players in receptions, receiving yards and receiving touchdowns this season, becoming the first Redskins tight end to lead the team in all three categories since Jean Fugett in 1977... Finished second among NFL tight ends in receptions, tied for second in touchdowns and fifth in receiving vards... Posted a team-high seven receptions for 63 yards (9.0 avg.) with a four-yard touchdown in season opener vs. MIA (9/13)... Gained a team-high 82 receiving yards on six receptions in a win vs. STL (9/20)... Led team with 96 receiving yards on six receptions at NYG (9/24). Led team in receiving yards in back-to-back weeks for the first time since Weeks 7-8 of his rookie season in 2013... Caught five passes for 37 yards vs. PHI (10/4)... Inactive with a concussion at ATL (10/11) and at NYJ (10/18)... Recorded career highs in receptions (11) and receiving touchdowns (two), gaining 72 receiving yards and scoring with 24 seconds remaining to seal the largest comeback win (24 points) in team history vs. TB (10/25). His 11-catch performance was the 22nd by a member of the Redskins since 1950. Became the first member of the Redskins to record multiple receiving touchdowns in a game since Leonard Hankerson in Week 1 of the 2013 season and the first Redskins tight end to do so since Fred Davis on Dec. 13, 2009 at Oakland... Caught three passes for 18 yards with a touchdown at NE (11/8)... Notched his second career multi-touchdown game in a win vs. NO (11/15), scoring twice and gaining 29 yards on three receptions. Became the first Redskins tight end to post multiple two-touchdown games in a single season since Jerry Smith in 1970. Became the first member of the Redskins to record a touchdown reception in three straight games since Pierre Garçon in Weeks 12-14 of the 2012 season and was the first Redskins tight end to do so since Fred Davis in Weeks 12-15 of the 2009 season... Gained 46 yards on a team-high six receptions at CAR (11/22)... Broke career highs for receptions and receiving yards in a single season after compiling team highs in receptions (eight) and receiving yards (98) in a win vs. NYG (11/29)... Caught three passes for 33 yards vs. DAL (12/7)... Led the Redskins with nine receptions for 120 yards with a touchdown in a win at CHI (12/13). Registered his first 100yard game of the season, the third of his career... Posted a team-high seven receptions, gaining 84 yards with two receiving touchdowns in a win vs. BUF (12/20)... Caught a team-high nine passes for a season-high 129 yards with two receiving touchdowns in a division-clinching win at PHI (12/26). Broke the Redskins' single-season tight end receiving yardage record of 849 (Chris Cooley in 2008 and 2010, Jerry Smith in 1967) with the performance and tied the single-season receptions mark by a tight end (Chris Cooley, 83 in 2010). Tied Pro Football Hall of Famer Bobby Mitchell (11 in 1962) for the fifth-most receiving touchdowns in a single season in team history. Marked only eighth time a member of the Redskins has recorded 10 receiving touchdowns in a season in team history, joining Smith (12 in 1967) as the only Redskins tight ends to accomplish the feat. Tied Smith

# 86 JORDAN REED

for the most multiple-touchdown games in a single season by a Redskins tight end in team history (four). Became the third Redskins player since 1960 to record multiple receiving touchdowns in consecutive games (Smith in 1967, Mitchell in 1962). Became the first member of the Redskins to record 10 receiving touchdowns in a single season since Gary Clark in 1991... Caught four passes for 45 yards at DAL (1/3), finishing the season with 87 receptions for 952 yards (both team records for a tight end) with 11 receiving touchdowns... In NFC Wild Card Round vs. GB (1/10), caught nine passes for 120 yards, including a 24-yard touchdown reception. Set single-game franchise postseason record for receptions by a tight end and receiving yards by a tight end. Became the first Redskins tight end to record a 100-yard receiving game in postseason play, the first by a member of the Redskins at any position in a postseason contest since WR Santana Moss (103 receiving yards, NFC Divisional Round at SEA on Jan. 14, 2006).

#### 2014 (REDSKINS)

Played in 11 games with two starts, recording a career-high 50 receptions for 465 yards... Caught one pass for four vards at HOU (9/7) before exiting with an injury... Inactive vs. JAX (9/14), at PHI (9/21), vs. NYG (9/25) and vs. SEA (10/6)... Returned at ARI (10/12), catching eight passes for 92 yards... Tied for the team lead with five receptions vs. TEN (10/19), gaining 54 yards... Caught a game-high seven passes for 40 yards in an overtime win at DAL (10/27)... Made one reception for 17 yards at MIN (11/2)... Started and caught two receptions for 22 yards vs. TB (11/16)... Inactive at SF (11/23)... Tied a then-career high in receptions (nine) and gained 123 yards at IND (11/30)... Started and caught three passes for 25 yards vs. STL (12/7)... Recorded three receptions for 13 vards at NYG (12/14)... Caught two passes for five vards vs. PHI (12/20)... Tied season high with nine receptions for 70 yards vs. DAL (12/28).

#### 2013 (REDSKINS)

Appeared in nine games with four starts before an injury ended his season prematurely... Registered 45 receptions for 499 yards, both franchise records by a rookie tight end... Made his NFL debut vs. PHI (9/9), catching five passes for 38 yards (7.6 avg.)... Caught three passes for 18 yards (6.0 avg.) at GB (9/15), recording his first career touchdown on a three-yard pass from Robert Griffin III in the fourth quarter... Caught five passes for a career-high 50 yards (10.0 avg.) vs. DET (9/22) before leaving the game with a quad contusion... Inactive at OAK (9/29)... Compiled four receptions for a thencareer-high 58 yards at DAL (10/13), including a career-long 29-yard reception in the second guarter... Set career highs in receptions (nine) and receiving yards (134) and had a touchdown reception vs. CHI (10/20), setting the Redskins' mark for receiving yards in a game by a rookie tight end. The record was previously held by Jerry Smith, who registered 78 receiving yards on six catches vs. Dallas on Nov. 28, 1965. Was targeted nine times and caught all nine passes, becoming the first Redskin to be targeted at least nine times and catch every pass in records available dating back to 1991... Made his first NFL start at DEN (10/27), catching eight passes for 90 yards (11.3 avq.). His 90 yards pushed his season total past Stephen Alexander (383 in 1998) for the most yards by a rookie tight end in team history... Started in a three-tight-end set vs. SD (11/3), catching four passes for 37 yards. With his fourth reception, broke Alexander and Chris Cooley's team season record for receptions by a rookie tight end (37 in 1998 and 2004, respectively). Also added his first career NFL rushing attempt, gaining 18 yards... Started and caught six passes for 62 yards (10.3 avg.) and a touchdown at MIN (11/7)... Started and had one catch for 12 yards at PHI (11/17) before exiting the game with an injury... Inactive vs. SF (11/25), vs. NYG (12/1), vs. KC (12/8) and at ATL (12/15)... Placed on the Reserve/Injured list on Dec. 20.

## COLLEGE

Started 26-of-36 games played at Florida – 25 as a tight end and one at quarterback... Caught 79 passes for 945 yards (12.0 avg.) with six receiving touchdowns in his career and also gained 328 yards with five rushing touchdowns on 77 carries... Amassed 35 yards on a kickoff return and completed 26-of-47 passes for 252 yards, three touchdowns and one interception... Dressed as a quarterback for nine games... In 2012, was named All-SEC first-team by the Associated Press and second-team by the league's coaches after leading the team with a career-high 45 receptions for 559 yards with three touchdowns... His 45 receptions were the most by a Florida tight end since Aaron Hernandez set the school position season-record with 68 catches in 2009... Twenty-three of his grabs resulted in first downs, and 23 of his catches were for at least 10 yards, including 11 for 20 yards or longer... In 2011, appeared in 11 games, finishing second on the team with 28 receptions for 307 yards and a pair of touchdowns... Caught his first receiving touchdown of the season when he nabbed a 31-yard catch from John Brantley on fourth-and-19 vs. the Bulldogs... Played in 12 games in 2010, including starting at quarterback against Penn State in the Outback Bowl... Recorded six catches for 79 yards with one touchdown, gained 335 rushing yards on 77 attempts (4.3 avg.) with five touchdowns, and completed 26-of-46 passes (56.3 percent) for 252 yards, three touchdowns and one interception... Saw action for the first time as a Gator and had a two-yard touchdown reception for his first career catch vs. South Florida... Rushed for a team-high 68 yards on 24 carries and completed eight-of-13 passes for 60 yards in the Gators' win over Penn State in the Outback Bowl.

## PERSONAL

Attended New London (Conn.) H.S., where he was a threeyear starter at guarterback for the Whalers and led the team to an undefeated regular season record in 2007... Completed 122-of-222 passes for 1,706 yards and 28 touchdowns while throwing just two interceptions as a junior... Also rushed for 370 yards and eight touchdowns on 53 carries... Was a finalist for the 2008 Joe Montana High School Quarterback of the Year Award... Rated the nation's 10th-best dual-threat quarterback and the second-best prospect from the state of Connecticut by Rivals.com... Member of the ESPNU Top 150 squad in 2008... Participated in several community service events at Florida through the Goodwill Gators program, including twice assembling and distributing food during Thanksgiving and a video game challenge with a local youth club... Was a religion major at Florida... Born July 3, 1990 in New London, Conn.

# 86 JORDAN REED

## YEAR-BY-YEAR STATS

#### RECEIVING

Year 2013 2014 2015 2016 <b>Caree</b>	<b>Team</b> Was Was Was Was	<b>GP</b> 9 11 14 11 <b>45</b>	<b>GS</b> 4 2 8 8 8	<b>Rec</b> 45 50 87 61 <b>243</b>	Yds 499 465 952 646 <b>2562</b>	Avg 11.1 9.3 10.9 10.6 <b>10.5</b>	Lg 38 30 32 33 38	<b>TD</b> 3 0 11 5 <b>19</b>	
Fumble Rushir	FIONAL es-Lost: 1 ng: 1-1 in 2 SEASON	2014, 3 <sup>,</sup>			)14				
Year 2015 Career	Team Was	<b>GP</b> 1 <b>1</b>	<b>GS</b> 1 <b>1</b>	Rec 9 9	Yds 120 120	Avg 13.3 13.3	<b>Lg</b> 24t <b>24t</b>	TD 1 1	

## CAREER HIGHS

## SINGLE-GAME

Receptions: Receiving Yards: Long (Receiving): Receiving TD: Rushing Yards: 11, vs. Tampa Bay (10/25/15) 134, vs. Chicago (10/20/13) 38, vs. Chicago (10/20/13) 2, six times, last at DAL (11/24/16) 18, vs. San Diego (11/3/13)



RASHAD ROSS

R 6-0 // 180 2nd NFL Season // Arizona State

## DOB: Feb. 2, 1990 // Vallejo (Calif.) H.S.

## MILESTONES

NFL debut: 9/22/14 (at NYJ)... Redskins debut: 9/20/15 (vs. STL)... First reception: 9/24/15 (at NYG, 7 yards from Kirk Cousins)... First KR TD: 9/24/15 (at NYG, 101 yards)

## TRANSACTIONS

Originally entered the NFL with the Tennessee Titans as a college free agent on May 9, 2013... Waived by the Titans on August 31, 2013... Signed to the Titans' practice squad on September 1, 2013... Waived by the Titans on October 29, 2013... Signed to the Kansas City Chiefs' practice squad on November 12, 2013... Waived by the Chiefs on May 12, 2014... Signed by the Washington Redskins on May 23, 2014... Waived by the Redskins on August 26, 2014... Signed to the Chicago Bears' practice squad on September 1, 2014... Signed to the Bears' active roster on September 16, 2014... Waived by the Bears on September 30, 2014... Signed to the Bears' practice squad on October 2, 2014... Released from the Bears' practice squad on October 7, 2014... Signed to the Redskins' practice squad on October 14, 2014... Released from the Redskins' practice squad On November 17, 2014... Signed to the Redskins' practice squad on December 8, 2014.

## PRO

Enters 2016 having previously appeared in 15 regular season games from 2014-15, posting eight catches for 184 yards with a receiving touchdown and recording 790 yards and a touchdown on 33 kickoff returns in his first two seasons.

## YEAR-BY-YEAR

## 2016 (REDSKINS)

Inactive in Weeks 1-2... Made season debut on offense in a win at NYG (9/25)... Played an offensive snap in a win vs. CLE (10/2)... Caught an eight-yard pass in a win at BAL (10/9)... Contributed on offense in a win vs. PHI (10/16)... Inactive in Weeks 7-8... Returned a kickoff 22 yards in a win vs. MIN (11/13)... Inactive in Weeks 11-15.

#### 2015 (REDSKINS)

Appeared in 13 regular season games and one postseason contest... Gained 184 yards on eight receptions with a receiving touchdown, and also added 684 yards on 28 kickoff returns, including a 101-yard kickoff return for touchdown. Also scored on a blocked punt recovery... Inactive vs. MIA (9/13)... Recorded a 23-yard kickoff return in Redskins debut vs. STL (9/20)... Scored his first career kickoff return touchdown at NYG (9/24) on a 101-yard return in the fourth quarter. The kickoff return touchdown was the Redskins' first since Oct. 31, 2010 (Brandon Banks, 96 yards at DET), and the return tied Brian Mitchell for the second-longest in team history (vs. SD on Dec. 6, 1998). Also recorded first career NFL reception, gaining seven yards on a pass from Kirk Cousins in the fourth quarter and adding another reception for 20 yards later in the game... Caught a career-long 43-yard pass vs. PHI (10/4)... Returned two kickoffs an average of 26.5 yards and drew a 42-yard pass interference penalty on offense at ATL (10/11)... Returned five kickoffs for 96 yards (19.2 avg.), caught one pass for 16 yards and recovered a blocked punt in the end zone at NYJ (10/18) for his second touchdown of the year. The blocked punt returned for touchdown was the Redskins' first since Nov. 7. 2004 vs. Detroit (Walt Harris)... Averaged 24.0 yards on two kickoff returns vs. TB (10/25)... Inactive at NE (11/8)... Gained 29 yards on two kickoff returns vs. NO (11/15)... Inactive at CAR (11/22)... Returned a kickoff 25 yards vs. NYG (11/29)... Gained 117 yards on four kickoff returns including a 41-yarder to set up a game-tying score late in the fourth quarter vs. DAL (12/7)... Caught two passes for 47 yards and averaged 22 vards on two kickoff returns in a win at CHI (12/13)... Averaged 16.7 yards on three kickoff returns in a win vs. BUF (12/20)... Returned a kickoff 19 yards in a division-clinching win at PHI (12/26)... Caught two passes for 71 yards including his first career receiving touchdown on a 71-yard pass from Colt McCoy at DAL (1/3)... Averaged 19.2 yards on five kickoff returns and caught a two-yard pass in NFC Wild Card Round vs. GB (1/10).

### 2014 (BEARS/REDSKINS)

Spent the offseason with the Redskins before being waived on Aug. 26... Signed to the Chicago Bears' practice squad and signed to the active roster in Week 3... Made his NFL debut in Week 3 at NYJ and also saw playing time a week later vs. GB... Re-signed with the Redskins on Oct. 14, joining the team's practice squad before being released on Nov. 17... Re-joined the Redskins' practice squad on Dec. 8.

### 2013 (TITANS/CHIEFS)

Signed with the Titans as a college free agent on May 9... Released during preseason roster cuts but signed to Titans' practice squad a day later... Spent the first eight weeks of the season with Titans before being released on Oct. 29... Signed to the Chiefs' practice squad in Week 10.

## COLLEGE

Appeared in 26 career games with 14 starts at Arizona State from 2011-12 and caught 55 receptions for 864 yards and seven touchdowns over two seasons... Also added 28 kickoff returns for 779 yards and two touchdowns, including a 100-yarder against Colorado and a 98-yarder against Boise State in the MAACO Las Vegas Bowl... As a senior in 2012, played in 13 games and hauled in 37 receptions for 610 yards with six touchdowns and returned 15 kickoffs for 384 yards with a touchdown... As a junior in 2011, saw action in 13 contests and collected 254 receiving yards and a touchdown on 18 catches... Attended Butte College as a sophomore in 2010, totaling 368 receiving yards on 17 receptions with three touchdowns and added 180 rushing yards, 498 kickoff return yards and 195 punt return yards... As a freshman at Butte, caught 11 passes for 246 yards (22.4 avg.) and two touchdowns... As a member of the Arizona State outdoor and indoor track teams, set a career best in the 200m (21.01 seconds) at the Pac-12 Championships. Was a member of the Pac-12 Championship first place 4x100m relay and 200m indoor teams... Earned a degree in criminal justice.

# 19 RASHAD ROSS

## PERSONAL

Attended Vallejo (Calif.) H.S.... Caught 21 passes for 323 yards with a touchdown and rushed 48 times for 268 yards with two touchdowns as senior in 2008... Added 30 tackles, five interceptions, three pass deflections, one forced fumble and one fumble recovery on defense... Participated in the DeSean Jackson Golf Tournament to benefit the Sol Goldman Pancreatic Cancer Center at Johns Hopkins and anti-bullying initiatives around the Washington, D.C., area in 2015... Born Feb. 2, 1990.

## YEAR-BY-YEAR STATS

#### RECEIVING

INEUE!									
<b>Year</b> 2014 2015 2016		<b>GP</b> 16 9 5	<b>GS</b> 4 0	<b>Rec</b> 36 11 1	<b>Yds</b> 453 135 8		<b>Lg</b> 61 38 8	<b>TD</b> 2 0	
Career		20	0	9	192	21.3	71t	1	
<i>KICK  </i> Year 2014 2015		I KR 30 7	<b>Yds</b> 710 231	<b>Avg</b> 23.7 33	45	0			
2016		1	22						
Career		34	812	23.9	101t	1			
Blocke	T <b>IONAL</b> d Punt R SEASON		<b>y TD:</b> 1	in 2015	i (at N)	/J, 10/1	8/15)		
Year 2015 Career	<b>Team</b> Was	<b>GP</b> 1 <b>1</b>	<b>GS</b> 0 <b>0</b>	<b>Rec</b> 1 <b>1</b>	<b>Yds</b> 2 <b>2</b>	<b>Avg</b> 2.0 <b>2.0</b>	-	TD 0 0	
POSTS	SEASON	і кіск	RETU	RN					
Year	Team	KR	Yds	Avg	Lg	TD			

## CAREER HIGHS

19.2

96 19.2 26

26

Ο

0

## SINGLE-GAME

2015 Was

Career

5

5

96

Receptions:	
Receiving Yards:	
Receiving TD:	
Kick Returns:	
Kick Return Yards:	
Kick Return TD:	

2, three times, last at Dallas (1/3/16) 71, at Dallas (1/3/16) 1, last at Dallas (1/3/16) 5 (reg. season), at NY Jets (10/18/15) 158, at NY Giants (9/24/15) 1, at NY Giants (9/24/15)



## **BRANDON SCHERFF**

6-5 // 323 2nd NFL Season // Iowa

### DOB: Dec. 26, 1991 // Denison (Iowa) H.S.

HONOR ROLL

2015 PFWA All-Rookie Team

### MILESTONES

NFL debut: 9/13/15 (vs. MIA)

## TRANSACTIONS

Originally selected by the Washington Redskins in the first round (fifth overall) of the 2015 NFL Draft.

## PRO

Enters 2016 having previously started 16 regular season and one postseason game as a PFWA All-Rookie performer in 2015.

## YEAR-BY-YEAR

#### 2016 (REDSKINS)

Started at right guard vs. PIT (9/12) and helped the Redskins hold the Steelers without a sack on 43 team pass attempts... Started at right guard vs. DAL (9/18), helping the offense post 432 yards of offense... Started at right guard in a win at NYG (9/25), contributing to a 403-yard effort... Started at right guard in wins vs. CLE (10/2) and at BAL (10/9)... Started at right guard in a win vs. PHI (10/16), guiding the offense to 230 rushing yards, its highest total since 2012... Started at right guard in a 413-yard offensive performance at DET (10/23)... Started at right guard in a tie against CIN (10/30) in London, helping the offense record 546 yards of offense, the team's largest offensive output since a 559-yard effort vs. Atlanta on Nov. 10, 1991... Started at right guard in a win vs. MIN (11/13)... Started at right guard in a win vs. GB (11/20), helping the Redskins post 515 total yards, the team's most in a non-overtime game since Week 11 of the 1991 season... Started at right guard at DAL (11/24), holding the Cowboys without a sack and helping the offense to consecutive 500-yard performances for the first time in team history... Started at right guard at ARI (12/4)... Started at right guard in a win at PHI (12/11)... Started at right guard and helped Kirk Cousins throw for 315 yards vs. CAR (12/19).

#### 2015 (REDSKINS)

Started all 16 regular season games and one postseason game played by the organization, earning PFWA All-Rookie honors. Missed only one offensive snap on the year, exiting the field momentarily after losing his shoe... Became only the third rookie offensive lineman to start 16 games for Washington (Jon Jansen in 1999 and Chris Samuels in 2000)... Started at right guard in NFL debut and helped the Redskins rush for 161 yards vs. MIA (9/13)... Helped the Redskins post 182 rushing yards in a start at right guard vs. STL (9/20)... Started at right guard at NYG (9/24)... Started at right guard vs. PHI (10/4), helping the offense go 90 yards on its final drive for a come-from-behind victory... Started at right guard at ATL (10/11) and at NYJ (10/18)... Started at right guard in the largest comeback win (24 points) in team history vs. TB (10/25)... Started at right guard at NE (11/8)... Started at right guard vs. NO (11/15), blocking for the Redskins' first combined 300-yard passing game/200-yard rushing game since Super Bowl XXII... Started at right guard at CAR (11/22)... Started at right guard and helped Kirk Cousins throw for his fourth 300-yard game of the season in a win vs. NYG (11/29)... Started at right guard vs. DAL (12/7)... Started at right guard in a win at CHI (12/13)... Started at right guard for Cousins' team-record-setting sixth 300-yard passing game of the season in a win vs. BUF (12/20)... Started at right guard in a division-clinching win at PHI (12/26)... Started at right guard in regular season finale at DAL (1/3)... Started at right guard in NFC Wild Card Round vs. GB (1/10).

## COLLEGE

Played collegiately at Iowa from 2011-14, appearing in 43 games with 36 starts after a redshirt year in 2010... Returned for his senior season in 2014 and started all 13 games, receiving the Outland Trophy, which is awarded annually to the nation's most outstanding interior lineman. Earned unanimous consensus All-American honors and was named first-team All-Big Ten for the second consecutive season. Also won the Rimington-Pace Offensive Lineman of the Year award in the Big Ten Conference... Started in all 13 games in which he appeared as a junior in 2013, earning second-team All-American honors from the Football Writers Association of America and earned first-team All-Big Ten honors from league coaches, Sporting News, Phil Steele and others... As a sophomore in 2012, started in all seven games in which he appeared and played every offensive snap in six games... Started in three of the 10 games in which he appeared as a freshman in 2011... Redshirted in 2010.

## PERSONAL

Attended Denison (Iowa) H.S., where he was a five-sport athlete who competed in football, basketball, baseball, tennis and track and field... Played offensive and defensive lineman in his final two seasons after playing guarterback as a sophomore... Earned first team all-state honors on offense as a senior and was second team all-state on defense as a junior... Collected 31 solo tackles and 51 assists with 16 tackles for loss as a team captain as a senior. Recorded 200 receiving vards and five touchdown receptions at tight end as a junior a year after passing for 1,200 yards as a sophomore... Earned first team all-district, all-conference and all-state honors in baseball... Holds school shot put record and won state title in the event as a sophomore, while placing third as a freshman and second as a junior... Is an avid fisherman and hunter... Earned degree in Sports Studies and intends to be a coach following his playing career... Son of Cindy and Bob Scherff... Born Dec. 26, 1991.

# 75 BRANDON SCHERFF

## COMMUNITY

Active in the D.C. area as a rookie in 2015... Attended Youth For Tomorrow's Burgundy & Golf Banquet to support local teenage boys and girls experiencing traumatic circumstances with their families... Led elementary students through drills to promote physical fitness, healthy lifestyle habits and proper nutrition at the Fuel Up to Play 60 Mini-Combine... Participated in a Marine Corps Quantico tour to experience Marine life while stationed on base... Participated in the inaugural Redskins Charity Golf Classic to benefit children in the community... Attended the Rookie Community Club's Military Appreciation BBQ to honor active duty service members and their families, as well as Wounded Warriors... Assembled care packages for victims of domestic violence in collaboration with the Fear 2 Freedom and Rookie Community Club... Ate dinner with 31 women battling breast cancer at the All-Star Survivors Celebration.

GAMES/STARTS								
Year	Team	G	GS					
2015	Was	16	16					
2016	Was	14	14					
Career		30	30					
POSTSEA	SON							
Year	Team	G	GS					
2015	Was	1	1					
Career		1	1					

## PRESTON SMITH

6-5 // 268 2nd NFL Season // Mississippi State

#### DOB: Nov. 17, 1992 // Stephenson H.S. (Stone Mountain, Ga.)

## **MILESTONES**

NFL debut: 9/13/15 (vs. MIA)... First sack: 9/13/15 (vs. MIA, Ryan Tannehill)... First FF: 9/13/15 (vs. MIA, Ryan Tannehill)... First FR: 9/13/15 (vs. MIA, Ryan Tannehill)... First INT: 11/13/16 (vs. MIN, Sam Bradford)

## TRANSACTIONS

Originally selected by the Washington Redskins in the second round (38th overall) of the 2015 NFL Draft.

## PRO

Enters 2016 having appeared in all 16 regular season games and one postseason game for the Redskins in 2015, compiling 30 regular season tackles (20 solo), 8.0 sacks, four passes defensed, three forced fumbles and a fumble recovery as a rookie... Scored the first points of his career in the 2015 postseason, sacking Aaron Rodgers for a safety in the NFC Wild Card Round.

## YEAR-BY-YEAR

#### 2016 (REDSKINS)

Recorded three assisted tackles vs. PIT (9/12)... Made an assisted tackle vs. DAL (9/18)... Contributed five tackles (four solo) and a pass defensed in a win at NYG (9/25)... Recorded four tackles (three solo, two for loss) in a win vs. CLE (10/2)... Made one solo tackle in a win at BAL (10/9)... Posted two tackles (one solo) including a half-sack in a win vs. PHI (10/16)... Recorded two solo tackles including a sack at DET (10/23)... Tallied three solo tackles in a tie against CIN (10/30) in London... Tallied four tackles (two solo), two sacks and the first interception of his career in a win vs. MIN (11/13). Became only the fourth member of the Redskins to record two sacks and an interception in a single game since 1982, joining Marcus Washington (Dec. 18, 2005), Shawn Springs (Dec. 26, 2004) and Monte Coleman (Dec. 19, 1993)... Made two tackles (one solo) in a win vs. GB (11/20)... Contributed on defense and special teams at DAL (11/24)... Added two solo tackles at ARI (12/4)... Recorded two tackles (one solo) and 0.5 sacks in a win at PHI (12/11)... Contributed three tackles (one solo) and a pass defensed vs. CAR (12/19).

#### 2015 (REDSKINS)

Played in all 16 regular season games and one postseason game for the Redskins, earning a number of platitutdes for his play in his rookie season including inclusion on Gil Brandt's NFL.com All-Rookie squad. Posted 30 tackles (20 solo), 8.0 sacks, four passes defensed, three forced fumbles and a fumble recovery in the regular season... Led all NFL rookies in sacks, becoming the first member of the Redskins to do so since Brian Orakpo in 2009... Made NFL debut vs. MIA (9/13), recording his first career sack, forced fumble and fumble recovery on a single play when he jarred the ball loose from Dolphins quarterback Ryan Tannehill and recovered the ball 25 yards downfield. Also forced a fumble on special teams... Registered a pass defensed in a win vs. STL (9/20)... Played on defense and special teams at NYG (9/24)... Recorded three solo tackles including a sack vs. PHI (10/4)... Made two solo tackles at ATL (10/11)... Added an assisted tackle at NYJ (10/18)... Recorded four tackles (two solo) in the largest comeback win (24 points) in team history vs. TB (10/25)... Registered a solo tackle at NE (11/8)... Added an assisted tackle in a win vs. NO (11/15)... Made three tackles (two solo) including a sack at CAR (11/22)... Recorded three tackles (one solo) and a pass defensed in a win vs. NYG (11/29)... Posted a solo tackle vs. DAL (12/7)... Made a solo tackle in a win at CHI (12/13)... Recorded four tackles (two solo) including a five-yard sack in a win vs. BUF (12/20)... Posted four tackles (three solo), three sacks and a forced fumble in a division-clinching win at PHI (12/26), the first multi-sack game of his career. His three sacks were the most in a game by a Redskins rookie since Dec. 13, 2013 (Brian Orakpo, four at Oakland)... Recorded a sack at DAL (1/3) to push his season sack total to 8.0, the second-most by a Redskins rookie since sacks became an official statistic in 1982 (11.0, Orakpo in 2009). Became the first member of the Redskins to lead all NFL rookies in sacks in a season since Orakpo in 2009. Posted a sack in three consecutive dames for the first time in his career... In NFC Wild Card Round vs. GB (1/10), tallied three tackles (two solo) including a fiveyard sack of Aaron Rodgers for a safety. The safety was the Redskins' first in the postseason since recording a team safety in the NFC Divisional Round vs. the Chicago Bears on Dec. 30, 1984.

## COLLEGE

Played collegiately at Mississippi State from 2011-14, playing in 47 games with 24 starts... Recorded 134 career tackles (27 for loss), 16 sacks, five forced fumbles and two interceptions.... As a senior in 2014, started all 13 games and became the first player in SEC history to be named SEC Defensive Lineman of the Week for three consecutive weeks. Recorded nine sacks and posted at least one tackle for loss in 12 of the team's 13 games en route to first-team All-SEC honors as selected by the league's coaches... Started 11 of the 12 games in which he played as a junior in 2013, compiling 44 tackles (29 solo, 6.5 for loss) with 2.5 sacks. Named Most Outstanding Defensive Player of the Liberty Bowl... As as sophomore in 2012, played in all 13 games and led team with 4.5 sacks... Played in the final eight games of the season as a freshman in 2011.

## PERSONAL

Attended Stephenson H.S. in Stone Mountain, Ga., where he was credited with 68 total tackles including nine sacks as a senior for the 9-2 Jaguars... As a junior, played on an 11-1 squad that won the Region 2 crown... Rated a three-star prospect by Rivals.com... Played for Stephenson team that had 29 of 32 senior players sign a college scholarship... Participated in the 2015 Senior Bowl... Majored in interdisciplinary studies... Born Nov. 17, 1992.

# 94 PRESTON SMITH

## COMMUNITY

Active in the D.C. area as a rookie in 2015... Attended Youth For Tomorrow's Burgundy & Golf Banquet to support local teenage boys and girls experiencing traumatic circumstances with their families... Led elementary students through drills to promote physical fitness, healthy lifestyle habits and proper nutrition at the Fuel Up to Play 60 Mini-Combine... Participated in a Marine Corps Quantico tour to experience Marine life while stationed on base... Participated in the inaugural Redskins Charity Golf Classic to benefit children in the community... Attended the Rookie Community Club's Military Appreciation BBQ to honor active duty service members and their families, as well as Wounded Warriors... Assembled care packages for victims of domestic violence in collaboration with the Fear 2 Freedom and Rookie Community Club.

## YEAR-BY-YEAR STATS

#### DEFENSE

Year	Team	G	GS	Tack	Solo	Sack	INT	PD	
2015	Was	16	1	30	20	8	0	4	
2016	Was	14	14	34	21	4	1	З	
Career		30	15	64	41	12	1	7	
*Tackle	stats acc	ording	to STA	TS, LLC	;				

#### ADDITIONAL

FF-FR: 3-1 in 2015

Safeties: 1 (2015 Postseason)

#### POSTSEASON

Year	Team	G	GS	Tack	Solo	Sack	INT	PD	
2015	Was	1	Ο	З	2	1	0	0	
Career		1	0	3	2	1	0	0	

## CAREER HIGHS

#### SINGLE-GAME

Total Tackles:5, alSolo Tackles:4, alSacks:3, alForced Fumbles:2, vaFumble Recoveries:1, vsSafeties:1, vs

5, at NY Giants (9/25/16) 4, at NY Giants (9/25/16) 3, at Philadelphia (12/26/15) 2, vs. Miami (9/13/15) 1, vs. Miami (9/13/15) 1, vs. Green Bay (1/10/16)



## **MARTRELL SPAIGHT**

6-0 // 238 2nd NFL Season // Arkansas

DOB: Aug. 5, 1993 // North Little Rock (Ark.) H.S.

## MILESTONES

NFL debut: 9/13/15 (vs. MIA)... First INT: 11/20/16 (vs. GB, Brett Hundley)

## TRANSACTIONS

Originally selected by the Washington Redskins in the fifth round (141st overall) of the 2015 NFL Draft.

## YEAR-BY-YEAR

#### 2016 (REDSKINS)

Contributed on special teams vs. PIT (9/12)... Inactive as the result of concussion symptoms vs. DAL (9/18) and at NYG (9/25)... Played on defense and special teams in a win vs. CLE (10/2)... Contributed on special teams in a win at BAL (10/9)... Played on defense and special teams in a win vs. PHI (10/16)... Contributed on special teams at DET (10/23) and in a tie against CIN (10/30) in London... Played on special teams in a win vs. MIN (11/13)... Recorded his first career interception and added an assisted tackle in a win vs. GB (11/20)... Contributed on special teams at DAL (11/24) and at ARI (12/4)... Made a solo tackle in a win at PHI (12/11)... Made first career start and tied for the team lead with 13 tackles (nine solo) vs. CAR (12/19).

#### 2015 (REDSKINS)

Made NFL debut vs. MIA (9/13)... Inactive vs. STL (9/20)... Placed on Reserve/Injured list on Sept. 22.

## COLLEGE

Played collegiately at Arkansas from 2013-14 after spending two seasons at Coffeyville [Kan.] Community College from 2011-12... Played in 21 career games at Arkansas with 15 starts... As a senior in 2014, started all 13 games and recorded an SEC-leading 128 tackles en route to becoming a consensus first-team All-SEC selection. Also recorded 10.5 tackles for loss, two forced fumbles, one fumble recovery and an interception he returned for 30 yards... Played in nine games for the Razorbacks in 2013, starting twice. Recorded 22 tackles with a sack... Was a two-time junior college All-American at Coffeyville, being named a first-team NJ-CAA All-American and the Jayhawk Community College Conference's Defensive Player of the Year as a sophomore in 2012... Recorded 130 tackles as a sophomore and 101 tackles as a freshman.

## PERSONAL

Attended North Little Rock (Ark.) H.S., where he was a 7A Central all-state selection as a senior... Participated in the 2015 Senior Bowl... Son of Mark and Tela Spaight... Last name pronounced "SPAYT"... Born Aug. 5, 1993.

## COMMUNITY

Active in the community as a rookie in 2015... Led elementary students through drills to promote physical fitness, healthy lifestyle habits and proper nutrition at the Fuel Up to Play 60 Mini-Combine... Participated in the Yellow Ribbons United Playfield in the Park event to support children and teens who have lost or are missing a family member in the military... Participated in a Marine Corps Quantico tour to experience Marine life while stationed on base... Participated in the inaugural Redskins Charity Golf Classic to benefit children in the community. Attended the Rookie Community Club's Military Appreciation BBQ to honor active duty service members and their families, as well as Wounded Warriors... Assembled care packages for victims of domestic violence in collaboration with the Fear 2 Freedom and Rookie Community Club... Waited tables to raise money for Ryan Kerrigan's Blitz for the Better Foundation.

## YEAR-BY-YEAR STATS

#### DEFENSE Tack Solo Sack INT PN Year Team G GS 2015 Was 1 Ο Π Ο Π 0 Π 0 2016 Was 12 1 15 10 1 1 Career 13 15 10 0 1 1 1 \*Tackle stats according to STATS, LLC

2016 REDSKINS BIOS



## NATE SUDFELD

6-6 // 235 Rookie // Indiana

## DOB: Oct. 7, 1993 // Modesto (Calif.) Christian High School

## TRANSACTIONS

Originally selected by the Washington Redskins in the sixth round (187th overall) of the 2016 NFL Draft.

## YEAR-BY-YEAR

#### 2016 (REDSKINS)

Inactive in Weeks 1-15.

## COLLEGE

Played collegiately at Indiana from 2012-15, appearing in 37 games with 26 starts.... Exited Indiana ranked first in passing touchdowns (61), passing yards (7,879), 350-yard games (6), 300-yard games (11), four-touchdown games (5) and three-touchdown games (10), tied for first in 400-yard games (1), second in completion percentage (60.3) and completions (593), third in total offense (8,011) and fourth in attempts (983) on the school's career lists... Was a third-team All-Big Ten selection as a senior in addition to being a finalist for the Wuerffel Trophy and Senior CLASS Award, both of which recognize student-athletes for their commitment to their communities... Led the Big Ten in passing yards per game (297.8), passing yards (3,573), touchdowns (27) and passing efficiency (151.0) and TD-INT ratio as a senior. Led the Hoosiers to the Pinstripe Bowl, the program's first bowl berth in seven years and only its second in a 22-year span... Passed for 1,151 yards on 101-of-167 (60.5 percent) with six touchdowns, three interceptions and a 126.6 pass efficiency rating in six starts as a junior in 2014... Completed 194-of-322 (60.2 percent) for 2,523 yards with 21 touchdowns in 12 games with eight starts as a sophomore in 2013... Threw for 632 yards, completed 51-of-82 (62.2 percent) and tossed seven touchdowns with just one interception in seven games as a freshman in 2011, becoming only the third true freshman to play quarterback in school history.

## PERSONAL

Attended Modesto (Calif.) Christian High School, where he was named the team's most valuable player and also earned Trans Valley League Offensive MVP, second team all-state and first team all-district honors as a senior... Threw for 2,332 yards with 31 total touchdowns (two rushing) and six interceptions. Set school single-season records in passing yards, passing touchdowns and passing yards per game (233.2)... Rated the No. 14 guarterback nationally and the No. 23 prospect in California by ESPN... Was a two-year football letterwinner also played basketball... Was a liberal studies major at Indiana... Gave keynote speech at 2015 BIG Kickoff Luncheon and said he studied Kirk Cousins' 2011 keynote speech "probably 100 times" during his preparation... Has completed multiple mission trips in Uganda with Assist International, an aid organization started by his maternal grandfather, Bob Pagett... Son of Ralph and Michelle Sudfeld. His brothers, twins Matthew and Zach, played college football, as Matthew was a wide receiver at Brown (2007-11) and Zach was a tight end at Nevada (2007-12) and is currently a tight end with the New York Jets... Full name: Nathan Michael Sudfeld... Born Oct. 7, 1993.



## JOHN SULLIVAN

6-4 // 310 9th NFL Season // Notre Dame

## DOB: Aug. 8, 1985 // Greenwich (Conn.) H.S.

## HONOR ROLL

2013 Vikings Walter Payton Man of the Year PFWA First-Team All-Pro (2012)

## MILESTONES

NFL debut: 9/8/08 (at GB)... First NFL start: 9/13/09 (at CLE)... Redskins debut: 10/2/16 (vs. CLE)

## TRANSACTIONS

Originally selected by the Minnesota Vikings in the sixth round (187th overall) of the 2008 NFL Draft... Signed contract extension with the Vikings on December 17, 2011... Signed contract extension with the Vikings on April 7, 2015... Released by the Vikings on August 30, 2016... Signed with the Washington Redskins on September 27, 2016.

## YEAR-BY-YEAR

### 2016 (VIKINGS/REDSKINS)

Spent the offseason with the Vikings but was released on Aug. 30... Signed with the Redskins in Week 4 and made his Redskins debut on special teams in a win vs. CLE (10/2)... Played on special teams in a wins at BAL (10/9) and vs. PHI (10/16)... Contributed on special teams at DET (10/23) and in a tie against CIN (10/30) in London... Played on special teams in a win against his former team vs. MIN (11/13) and in a win vs. GB (11/20)... Contributed on special teams at DAL (11/24)... Saw extensive action at center following Spencer Long's injury at ARI (12/4)... Started at center in a win at PHI (12/11)... Contributed on special teams vs. CAR (12/19).

#### 2015 (VIKINGS)

Missed entire season with back injury suffered in preseason... Placed on Reserve/Injured list on Sept. 14.

#### 2014 (VIKINGS)

Started all 16 games for the third consecutive season, joining Matt Kalil as the only Vikings to start all 16 games each season from 2012-14... Anchored offensive line that allowed RB Matt Asiata to score a career-high nine rushing touchdowns, tied for third-most in the NFL... Aided WR Cordarrelle Patterson in Week 1 at STL (9/7) where he rushed for 102 yards, the most rushing yards by a WR in team history... Protected rookie QB Teddy Bridgewater in his first NFL start vs. ATL (9/28)... Helped rookie Jerick McKinnon to career-day vs. ATL (9/28) with 135 rushing yards on 18 carries... Helped Vikings have three different leading rushers in their first four games (Patterson, Asiata, McKinnon).

#### 2013 (VIKINGS)

Helped Adrian Peterson rush for 1,266 yards and 10 touchdowns, his sixth career 1,000-yard campaign... Snapped to three different starting quarterbacks during season... Helped backup Matt Asiata tie Vikings record with three rushing touchdowns in a game vs. PHI (12/15) when Peterson and Toby Gerhart were inactive for the game with injuries... Blocked for 100-yard game by Peterson at CHI (9/15)... Helped Vikings rush for 232 yards at GB (11/24), paving way for Peterson to post 146.

#### 2012 (VIKINGS)

Earned postseason honors from Pro Football Weekly as an All-Pro choice... Garnered votes in Associated Press All-Pro balloting... Opened all 16 games and Wild Card playoff matchup... Helped Peterson run for 2,097 yards, the second-best total in NFL history en route to Peterson earning NFL MVP honors and Offensive Player of the Year... Part of offensive line that earned the Madden Most Valuable Protectors Award for three games during the season- vs. DET (11/11), vs. CHI (12/9) and vs. GB (12/30)... Helped Peterson tie his own team record with 10 games with 100+ rushing yards and set team record with two games of 200+... Peterson was named NFC Offensive Player of the Week vs. ARI (10/21), vs. CHI (12/9) and NFC Offensive Player of the Month for December when he set an NFL record for most rushing yards in a month... Helped team rush for 2,634 yards on the season to tie franchise record.

#### 2011 (VIKINGS)

Started the 15 games in which he played... Helped Adrian Peterson break the 100-yard mark twice during the season, Toby Gerhart record his first career 100-yard rushing game and QB Joe Webb rush for 100+ yards... Paved way for Vikings rushing offense to rank No. 4 in the NFL, averaging 144.9 yards per game... Helped Peterson break Vikings' career rushing touchdowns record.

#### 2010 (VIKINGS)

Battled back from injuries to start 14 games... Snapped to three different starting quarterbacks during the season — Brett Favre, Tarvaris Jackson and Joe Webb... Missed game at NYJ (10/11) and vs. DAL (10/17)... Fought through calf injury during preseason and early season, but rebounded to start final 12 games of season... Helped Peterson rush for 1,298 yards.

#### 2009 (VIKINGS)

Started every game during the regular season and playoffs... Helped Vikings offense rank fifth in the NFL and rank eighth in passing offense, a 17-position jump from the previous season... Paved the way for Adrian Peterson to rush for 1,383 yards and set a Vikings record with 18 rushing touchdowns... Protected Brett Favre, who joined the team following training camp, to post his best statistical season.

#### 2008 (VIKINGS)

Played in all 16 regular season games and the Wild Card Playoff contest vs. PHI (1/4/09)... Saw time on special teams as part of kickoff return unit.

## COLLEGE

Played collegiately at Notre Dame, appearing in 47 games with 43 starts for the Irish... Starter in BCS bowl games as a sophomore and junior, opening the Sugar Bowl vs. LSU as a junior and Fiesta Bowl vs. Ohio State as a sophomore... Helped Irish to 10-3 mark in 2006 and 9-3 record in 2005... Served as one of five Irish captains as a senior...Started all 12 games as a sophomore.

# 56 JOHN SULLIVAN

## PERSONAL

Attended Greenwich (Conn.) H.S., where he earned Gatorade's Connecticut Player of the Year honors as a senior... Named All-American by SuperPrep and Parade while earning second-team notice by USA Today and ESPN.com... Selected to U.S. Army All-America Bowl... Helped team to 12-1-1 mark as a senior and a berth in the state title game... Excelled in wrestling, winning heavyweight state titles as a sophomore, junior and senior and placed seventh in national meet. Posted 138-6 record in wrestling, winning three state titles... Named 2013 Vikings Man of the Year for his community works... Donated generously for a new playground in spring 2013 and was consistently active in the Twin Cities community with visits to the University of Minnesota Masonic Children's Hospital during his time as a Viking. His Sully's Playground at the hospital had ribbon-cutting in June 2013... Graduated with degree in marketing in spring 2007 and played his senior season at Notre Dame in graduate studies... Born Aug. 8, 1985.

		-		
AM	ES/	S1	AR	TS
	/			

GAMES,	/STARTS			
Year	Team	G	GS	
2008	Min	16	0	
2009	Min	16	16	
2010	Min	14	14	
2011	Min	15	15	
2012	Min	16	16	
2013	Min	16	16	
2014	Min	16	16	
2016	Was	11	1	
Career		120	94	
POSTSE	ASON			
Year	Team	G	GS	
2008	Min	1	D	
2009	Min	2	2	
2012	Min	1	1	
Career		4	3	



## NICK SUNDBERG

6-0 // 245 7th NFL Season // California

## DOB: July 29, 1987 // North Canyon H.S. (Phoenix, Ariz.)

MILESTONES

NFL debut: 9/12/10 (vs. DAL)

## TRANSACTIONS

Originally entered the NFL with the Carolina Panthers as a college free agent on May 1, 2009... Waived by the Panthers on August 7, 2009... Signed to the Baltimore Ravens' practice squad on December 23, 2009... Signed with the Washington Redskins as a free agent on January 28, 2010... Re-signed with the Redskins as a restricted free agent on March 11, 2013.

### PRO

Enters 2016 having appeared in 77 career regular season games, all with Washington... Became a cult hero in 2012 after snapping an entire half with a broken arm during the team's season-opening win at NO... Had an 8-0 record in regular season games in which he played in 2012.

## YEAR-BY-YEAR

#### 2016 (REDSKINS)

Snapped for Dustin Hopkins' 3-for-3 games on field goal attempts both vs. PIT (9/12) and vs. DAL (9/18)... Snapped for Hopkins' team-record-tying five field goals in a win at NYG (9/25). Was integral to Hopkins' selection as NFC Special Teams Player of the Month for October... Snapped in wins vs. CLE (10/2), at BAL (10/9) and vs. PHI (10/16)... Snapped at DET (10/23) and in a tie against CIN (10/30) in London... Snapped for Hopkins' 4-for-4 effort on field goals in a win vs. MIN (11/13)... Inactive with a back injury vs. GB (11/20) and at DAL (11/24)... Returned to action for Hopkins' 3-for-3 day at ARI (12/4)... Snapped in a win at PHI (12/11)... Snapped for Hopkins' 3-for-3 effort on field goals vs. CAR (12/19).

#### 2015 (REDSKINS)

Played in all 16 regular season games and one postseason contest... Snapped in season opener vs. MIA (9/13)... Snapped for Dustin Hopkins' NFL debut vs. STL (9/20)... Snapped at NYG (9/24)... Snapped for Hopkins' career-high three field goals vs. PHI (10/4)... Snapped for Hopkins' then-career-long 52-yard game-tying field goal with no time remaining in regulation at ATL (10/11)... Snapped for Hopkins' second consecutive game with a field goal of 50+ yards at NYJ (10/18)... Snapped in the largest comeback win (24 points) in team history vs. TB (10/25)... Snapped at NE (11/8)... Snapped for Hopkins' career-high four field goals in a win vs. NO (11/15)... Snapped at CAR (11/22)... Snapped in a win vs. NYG (11/29)... Snapped for Hopkins' three field goals vs. DAL (12/7)... Snapped in a win at CHI (12/13), including Hopkins' eventual 47-yard game-winner early in the fourth quarter... Played in his 75th career game while snapping for Hopkins' five PATs in a win vs. BUF (12/20)... Snapped in a division-clinching win at PHI (12/26)... Snapped in regular season finale at DAL (1/3)... Snapped in the NFC Wild Card Round vs. GB (1/10).

#### 2014 (REDSKINS)

Played in all 16 games... Handled long-snapping duties at HOU (9/7) and vs. JAX (9/14)... Snapped for kicks and punts at PHI (9/21) and helped kicker Kai Forbath push his career-long streak to 18 consecutive field goal attempts...

Handled long snapping duties vs. NYG (9/25)... Snapped vs. SEA (10/6), including for punter Tress Way's eight punts for 399 yards.... Handled long snapping duties at ARI (10/12)... Snapped for Kai Forbath's career-high four field goals including a game-winning 22-yarder at the end of regulation vs. TEN (10/19)... Snapped for Kai Forbath's two field goals including a 40-yard game-winner in an overtime win at DAL (10/27)... Handled long snapping duties at MIN (11/2) and vs. TB (11/16)... Snapped for eight Tress Way punts and three successful kicks (two field goals, one PAT) for Kai Forbath at SF (11/23)... Snapped for six Tress Way punts and five successful Kai Forbath kicks (two field goals, three PATs) at IND (11/30)... Snapped vs. STL (12/7) and at NYG (12/14)... Snapped vs. PHI (12/20), including on the 26-yard game-winning field goal by Kai Forbath with five seconds remaining... Snapped vs. DAL (12/28).

#### 2013 (REDSKINS)

Played in five games before suffering a season-ending injury... Snapped for all kicks and punts vs. PHI (9/9)... Snapped for all kicks and punts at GB (9/15), including the first point of kicker John Potter's career on a third-quarter PAT... Snapped for all kicks and punts, including Potter's first career made field goal vs. DET (9/22)... Snapped for all kicks and punts at OAK (9/29)... Snapped at DAL (10/13) before leaving the game with a knee injury... Placed on the Reserve/ Injured list on Oct. 15.

#### 2012 (REDSKINS)

Appeared in eight regular season games, with the Redskins finishing the regular season 8-0 in games in which he served as long snapper... Was the long snapper during the Redskins' 40-32 win at NO (9/9), snapping for all 16 points scored by kicker Billy Cundiff (4/4 FG, 4/4 PAT) despite playing with a broken arm for the entire second half... Placed on Reserve/ Injured list following the game but was designated for return... Returned to action in Week 11 in a win vs. PHI (11/18)... Snapped in a Thanksgiving Day win at DAL (11/22), including snapping on Kai Forbath's fourth-quarter field goal that pushed Forbath to 10-for-10 in his career... Snapped in a win vs. NYG (12/3) on Monday Night Football... Snapped in a win vs. BAL (12/9)... Snapped in a win at CLE (12/16)... Snapped in a win at PHI (12/23), including for the 17th consecutive made field goal to open kick Kai Forbath's career, setting an NFL record... Snapped in a division-clinching win vs. DAL (12/30)... Made his postseason debut in the NFC Wild Card Round vs. SEA (1/6).

#### 2011 (REDSKINS)

Appeared in all 16 games at long snapper... Snapped for kicker Graham Gano's 4-for-4 performance on PATs vs. NYG (9/11)... Snapped for Gano's 3-for-4 field goal attempts and 1-for-1 PATs vs. ARI (9/18)... Snapped for Gano's 3-for-4 field goal attempts and 1-for-1 PATs at DAL (9/26)... Snapped for Gano's 1-for-1 on field goal attempts and 2-for-2 PATs at STL (10/2)... Snapped for Gano's 2-for-2 on field goal attempts and 1-for-1 PATs vs. PHI (10/16)... Snapped for Gano's 2-for-2 on field goal attempts and 2-for-2 PATs at CAR (10/23)... Snapped for Gano's O-for-1 field goal attempts at BUF (10/30)... Snapped for Gano's 1-for-1 field goal attempts vs. SF (11/6)... Snapped for Gano's 3-for-5 field goal attempts at MIA (11/13)... Snapped for Gano's 1-for-2 field goal attempts at SEA (11/27)... Snapped for Gano's 4-for-4 field goal attempts vs. NYJ (12/4)... Snapped for Gano's 2-for-2 field goal attempts vs. NE (12/11)... Snapped for Gano's 3-for-3 field goal attempts at NYG (12/18)... Snapped for Ga-

# 57 NICK SUNDBERG

no's 4-for-4 field goal attempts vs. MIN (12/24)... Snapped for Gano's 1-for-2 field goal attempts at PHI (1/1/12)... Also spent the season snapping for punter Sav Rocca, who had the third-best net punting season in team history (39.0 net yards per punt).

#### 2010 (REDSKINS)

Appeared in all 16 regular season games... Made his NFL debut vs. DAL (9/12) while handling all long snapping duties. ... Handled all long snapping duties vs. HOU (9/19), at STL (9/26) and at PHI (10/3). ... Handled long snapping duties vs. GB (10/10). Snapped for kicker Graham Gano's game-tying and game-winning field goals. ... Handled all long snapping duties vs. IND (10/17), at CHI (10/24), at DET (10/31), vs. PHI (11/15), at TEN (11/21), vs. MIN (11/28), at NYG (12/5), vs. TB (12/12), at DAL (12/19) and at JAX (12/26)... Handled long snapping duties vs. NYG (1/2) and had one special teams tackle.

#### 2009 (RAVENS)

Spent the final two weeks of the regular season and two playoff games as a member of the Baltimore Ravens' practice squad.

## COLLEGE

Played in 52 consecutive games as the long snapper at California... Started at long snapper all four years at California.

## PERSONAL

Attended North Canyon H.S. in Phoenix, serving as a team captain and earning all-region honorable mention his senior season. Also participated in track and wrestling... Majored in legal studies at California.

## COMMUNITY

Has been active with the Washington Redskins Charitable Foundation throughout his tenure with the Redskins... In 2015, delivered a charity prize pack to a Hamilton Elementary School student who used football to overcome early learning disabilities, attended IIIB's Pink Tie Gala to support breast cancer survivors, attended the 136th annual Easter Egg Roll on the White House South Lawn, played video games online with active serving military members stationed overseas as a part of the Salute: Pros vs GI Joes, led students through exercise stations and Redskins Play 60 activities to promote a healthy lifestyle at the Recess with the Redskins Powered by United Way event, attended the Draft Day Party and Redskins Golf Classic, treated Steuart Weller Elementary to a Play 60 celebration, assembled care packages for victims of domestic violence in collaboration with the Fear 2 Freedom and Rookie Community Club, interacted with children during training camp at Redskins All-Star Experience, participated in the WOW Wives Fashion Show, met with 31 women battling breast cancer at the All-Star Survivors Celebration, played in a flag football tournament with 120 middle school students, hosted seven TAPS families for a military appreciation event at Top Golf in Ashburn, Va., attended Capitol File's 10th Anniversary Celebration at the House of Sweden and welcomed 1,100 children into the Redskins locker room at FedExField to meet Santa and take home toys for Christmas at Skins Santa Shoppe... In 2014, led elementary students through drills to promote physical fitness, healthy lifestyle habits and proper nutrition at the Fuel Up to Play 60 Mini-Combine, greeted fans at the team's annual Draft Day Party, assisted teammate Tyler Polumbus at Tyler's Kids Outreach Extreme Recess for children with physical and developmental disabilities, raised money for afterschool exercise and wellness programs with actor Matthew McConaughey and teammate Alfred Morris at the Movies with Morris event, welcomed Richmond children to training camp at the Bon Secours training camp facility in Richmond, encouraged students at Dumfries Elementary to exercise for 60 minutes and read for 20 minutes every day, helped provide school supplies and clothes to hundreds of kids in Richmond for the Back to School Shopping Spree presented by Macy's, brought joy to 31 women battling breast cancer at the team's annual All-Star Survivors Celebration, helped raise funds for breast cancer research and services for the American Cancer Society at the SACK Cancer Gala, coached women through football drills at Redskins Park on WOW Ladies Night Out and played video games online with active serving military members stationed overseas during a Redskins Salute: Pros vs. Gl Joes event... In 2013, helped with the Recess at Guilford Elementary School event, attended the annual Harvest Feast event and volunteered at the Adopt a Child Shopping Spree... In 2012, volunteered at the annual Redskins All-Star Survivors Celebration, an event that provides an afternoon of pampering for area women battling breast cancer... In 2011, worked with the Washington Redskins Charitable Foundation and the U.S. Marine Corps to provide 1,100 youth in need with a toy during the holiday season at the annual Skins Santa Shoppe... Helped distribute 3,500 whole turkeys and Thanksgiving food baskets at FedExField to Prince George's County residents in need at the team's annual Harvest Feast... Participated in Pros vs. GI Joes video game competition between Redskins players and troops stationed in Kandahar, Afghanistan... Was active with the Washington Redskins Charitable Foundation in 2010, participating in the PLAY 60 Challenge Mini-Combine, Hometown Huddle, Rehabbing with the Troops, Harvest Feast, Renaldo Wynn's Adopt a Child for the Holidays and Skins Santa Shoppe.

GAMES/STARTS							
Year	Team	G	GS				
2010	Was	16	0				
2011	Was	16	0				
2012	Was	8	D				
2013	Was	5	0				
2014	Was	16	0				
2015	Was	16	D				
2016	Was	12	0				
Career		89	0				
POSTSE	ACON						
		_					
Year	Team	G	GS				
2012	Was	1	O				
2015	Was	1	0				
Career		2	0				



## CHRIS THOMPSON

RB

5-8 // 195 3rd NFL Season // Florida State

### DOB: Oct. 20, 1990 // Madison County H.S. (Madison, Fla.)

## MILESTONES

NFL debut: 9/9/13 (vs. PHI)... First PR: 9/9/13 (vs. PHI, 5 yards)... First KR: 9/9/13 (vs. PHI, 14 yards)... First receiving TD: 12/14/14 (at NYG, 9 yards from Robert Griffin III)

## TRANSACTIONS

Originally selected by the Washington Redskins in the fifth round (154th overall) of the 2013 NFL Draft... Waived by the Redskins on August 30, 2014... Signed to the Redskins' practice squad on August 31, 2014... Signed to the Redskins' active roster on December 11, 2014... Re-signed with the Redskins on March 17, 2016.

## PRO

Third down back who enters 2016 having previously appeared in 19 career regular season games... In first three seasons (2013-15), rushed 38 times for 228 yards and caught 41 passes for 267 yards with three rushing touch-downs.

## YEAR-BY-YEAR

#### 2016 (REDSKINS)

Caught two passes for 16 yards and added four carries for 23 yards, including his first career rushing touchdown, vs. PIT (9/12)... Caught three passes for 57 yards and gained one yard on two carries vs. DAL (9/18)... Gained 23 yards on six carries and added a 25-yard kick return in a win at NYG (9/25)... Rushed three times for 24 yards, caught two passes for 16 yards and had a 26-yard kick return in a win vs. CLE (10/2), catching a go-ahead five-yard touchdown pass in the fourth quarter... Gained 12 yards on two carries and caught four passes for 33 yards in a win at BAL (10/9)... Gained 37 yards on nine carries and added 29 receiving yards on three catches in a win vs. PHI (10/16)... Led Redskins with 73 yards on 12 carries and added seven catches for 40 yards at DET (10/23)... Rushed seven times for 14 yards and caught five passes for 27 yards in a tie against CIN (10/30) in London... Gained 25 yards on four carries, caught three passes for 11 yards and added a 27-yard kickoff return in a win vs. MIN (11/13)... Rushed twice for 10 yards and made a nine-yard catch in a win vs. GB (11/20)... Gained 17 yards both rushing and receiving on four carries and five catches, respectively, at DAL (11/24)... Rushed twice for 24 yards and caught a 21yard pass at ARI (12/4)... Rushed three times for 38 yards including a game-winning 25-yard touchdown run at PHI (12/11). Including a 22-yard touchdown run by Robert Kelley earlier in the game, the Redskins had multiple players score rushing touchdowns of 20 yards or longer in a single game for the first time since Week 7 of the 1991 season (Ricky Ervins, 65; Earnest Byner, 21)... Rushed twice for 10 yards and gained 26 yards on five receptions vs. CAR (12/19).

#### 2015 (REDSKINS)

Played in a career-high 13 games, rushing 35 times for 216 yards (6.2 avg.) and recording 35 receptions for 240 yards (6.9 avg.) with two receiving touchdowns, all career highs. Also played in one postseason contest... Recorded a career-long 36-yard kick return and added 11 rushing yards on three carries. vs. MIA (9/13)... Converted a crucial third down in the fourth of a win vs. STL (9/20), recording his only catch of the day for 10 yards... Caught team-high eight passes for

57 vards with a touchdown and rushed twice for 29 vards at NYG (9/24). Marked first time since Week 11 of 2014 that a running back led the team in receptions in a game (Roy Helu, Jr.). Became the first member of the Redskins to record a receiving touchdown in consecutive road games against the Giants since Santana Moss across the 2011-12 seasons... Recorded career high in rushing attempts (six) and a then-career-high in rushing yards (53) vs. PHI (10/4). Recorded a career-long 42-yard run on third-and-19 in the first quarter... Rushed three times for 15 yards and caught six passes for 33 yards at ATL (10/11)... Rushed five times for 12 yards and led the team in receptions with six for 26 yards at NYJ (10/18)... Inactive with a back injury vs. TB (10/25)... Caught two passes for 21 yards and recorded an 18-yard kickoff return at NE (11/8)... Rushed twice for a career-high 54 yards and caught one pass for 23 yards vs. NO (11/15)... Gained 10 vards on four carries and caught three passes for seven yards at CAR (11/22)... Rushed twice for seven yards, caught a nine-yard pass and returned a kickoff nine yards in a win vs. NYG (11/29)... Caught four passes for 18 yards and added a six-yard carry vs. DAL (12/7)... Inactive with a shoulder injury at CHI (12/13) and vs. BUF (12/20)... Recorded a 12-yard touchdown reception in a division-clinching win at PHI (12/26)... Rushed seven times for 19 yards in regular season finale at DAL (1/3)... Recorded eight receptions for 89 receiving yards in NFC Wild Card Round vs. GB (1/10). His eight receptions were the most by a running back in a postseason game in team history. Also gained 25 yards on his first career postseason carry.

#### 2014 (REDSKINS)

Spent the first 14 weeks of the season on the team's practice squad before being promoted to the active roster on Dec. 11... Made season debut at NYG (12/14), recorded three rushes for 12 yards and three receptions for 22 yards and a touchdown. Scored a touchdown on the first reception of his career on a nine-yard pass from Griffin III, becoming the first member of the Redskins to score a touchdown on his first career reception since Darrel Young vs. Philadelphia on Nov. 15, 2010... Caught three passes for five yards vs. PHI (12/20)... Inactive vs. DAL (12/28).

#### 2013 (REDSKINS)

Appeared in four games as a rookie as a kick and punt returner. Returned eight kickoffs for 160 yards (20.0 avg.) and seven punts for 36 yards (5.1 avg.)... Made his NFL debut vs. PHI (9/9), returning three kickoffs for 56 yards (18.7 avg.) and one punt for five yards... Returned three kicks for 59 yards (19.7 avg.) and two punts for nine yards (4.5 avg.) at GB (9/15)... Vs. DET (9/22), had two punt returns for 11 yards (5.5 avg.) and recorded two kickoff returns for 45 yards (22.5 avg.)... Had two punt returns for 11 yards at DAK (9/29)... Inactive at DAL (10/13), vs. CHI (10/20), at DEN (10/27), vs. SD (11/3) and at MIN (11/7)... Placed on the Reserve/Injured list on Nov. 12.

## CHRIS THOMPSON 25

## COLLEGE

Appeared in 38 games with eight starts at Florida State, rushing 277 times for 1,735 yards with 14 rushing touchdowns as well as compiling 45 receptions for 430 yards with one receiving touchdown... As a senior in 2012, carried 91 times for 687 yards and five touchdowns in only eight games before suffering a season-ending knee injury. Before injury, was on pace to become FSU's first 1,000-yard back since Warrick Dunn in 1996... Was a co-winner of the ACC's Brian Piccolo Award as the Most Courageous player in 2012 after returning from two broken vertebrae in his back suffered at Wake Forest in early October of 2011... Earned All-ACC second team honors from the media and coaches... Turned in three 100-yard rushing performances in 2012, highlighted by his career-best 197 yards against Wake Forest, which included TD runs of 74 and 80 yards... Was given the Leadership Award on offense at the team's annual banquet... Played in the first five games and started twice in 2011... Was fourth on the team in carries (29) and yards (83)... In 2010, led the Seminoles in rushing with 845 yards on 134 carries, including six rushing touchdowns...Appeared in 14 games with six starts that season and was a home run threat, scoring on runs of 90, 83 and 70 yards. Named Chick-fil-A Bowl Offensive MVP after logging 147 yards on a career-high 25 carries against South Carolina.

## PERSONAL

Ranked as the nation's second best all-purpose player coming out of Madison County (Fla.) H.S... Was a four-star prospect who earned PrepStar and Under Armour All-American honors... Battled ankle injuries throughout his senior season... Rushed for 2,300 yards and 33 TDs in leading his team to the state championship... Ran for 203 yards and two TDs in the 2007 state championship game... Born on Oct. 20, 1990.

## YEAR-BY-YEAR STATS

#### RUSHING

Year	Team	GP	GS	Att	Yds	Avg	Lg	TD	
2013	Was	4	0	0	0	0	0	0	
2014	Was	2	0	З	12	4	7	0	
2015	Was	13	D	35	216	6.2	42	Ο	
2016	Was	14	D	62	331	5.3	25t	2	
Career		33	0	100	559	5.6	42	2	
RECEI	VING								
Year	Team	GP	GS	Rec	Yds	Avg	Lg	TD	
2013	Was	4	0	Ο	0	0	Ō	0	
2014	Was	2	0	6	27	4.5	9t	1	
2015	Was	13	0	35	240	6.9	23	2	
2016	Was	14	0	42	295	7	38	1	
Career		33	0	83	562	6.8	38	4	
кіск і	RETURN								
Year	Team	KR	Yds	Avq	Lg	тр			
2013	Was	8	160	20	28	D			
2015	Was	З	63	21	36	0			
2016	Was	17	360	21.2	28	0			
Career		28	583	20.8	36	0			
DUNT	RETURN								
		-	¥4-			-			
Year	Team	KR	Yds	Avg	Lg	TD			

## ADDITIONAL

Was

2013

Career

Fumbles-Lost: 2-0 in 2015, 1-1 in 2016

7

7

## POSTSEASON STATS

5.1

5.1

36

36

11

11

Ο

0

RUSHING									
Year	Team	GP	GS	Att	Yds	Avg	Lg	TD	
2015	Was	1	0	1	25	25.0	25	0	
Career		1	0	1	25	25.0	25	0	
RECE	VING								
Year	Team	GP	GS	Rec	Yds	Avg	Lg	TD	
2015	Was	1	0	8	89	11.1	38	0	
Career		1	0	8	89	11.1	38	0	

## CAREER HIGHS

#### SINGLE-GAME

Carries:	12, at Detroit (10/23/16)
Rushing Yards:	73, at Detroit (10/23/16)
Long (Rushing):	42, vs. Philadelphia (10/4/15)
Rushing TD:	1, twice, last at Philadelphia (12/11/16)
Receptions:	8, twice, last vs. Green Bay (1/10/16)
Receiving Yards:	89, vs. Green Bay (1/10/16)
Receiving TD:	1, five times, last vs. CLE (10/2/16)
Kick Returns:	3, several times, last at CIN (10/30/16)
Kick Return Yards:	59, at Green Bay (9/15/13)
Punt Returns:	2, twice, last at Oakland (9/29/13)
Punt Return Yards:	11, twice, last at Oakland (9/29/13)

GREG TOLER

6-0 // 180 8th NFL Season // Saint Paul's

## DOB: Jan. 2, 1985 // Northwestern H.S. (Hyattsville, Md.)

## **MILESTONES**

NFL debut: 9/20/09 (at JAX)... First NFL start: 9/12/10 (at STL)... Redskins debut: 9/12/16 (vs. PIT)... First INT: 12/27/09 (vs. STL, Keith Null)... First sack: 10/3/10 (at SD, Philip Rivers)... First INT TD: 12/25/10 (vs. DAL, Jon Kitna)... First FF: 9/12/10 (at STL, Billy Bajema)... First FR: 9/19/10 (at ATL, Matt Ryan)

## TRANSACTIONS

Originally selected by the Arizona Cardinals in the fourth round (131st overall) of the 2009 NFL Draft... Re-signed with the Cardinals on April 16, 2012... Signed with the Indianapolis Colts as an unrestricted free agent on March 12, 2013... Signed with the Washington Redskins as an unrestricted free agent on April 13, 2016.

## PRO

Joined the Redskins in the 2016 offseason having previously appeared in 72 regular season games with 47 starts, amassing 251 tackles (221 solo), 47 passes defensed, eight interceptions, four forced fumbles, two sacks and one fumble recovery with the Cardinals and Colts from 2009-15.

## YEAR-BY-YEAR

#### 2016 (REDSKINS)

Played on defense and special teams in Redskins debut vs. PIT (9/12) and vs. DAL (9/18)... Started as a third cornerback in a win at NYG (9/25), recording a solo tackle and a fumble recovery, his first recovery since Sept. 19, 2010, as a member of the Arizona Cardinals... Contributed on defense and special teams in a win vs. CLE (10/2)... Tallied four solo tackles in a win at BAL (10/9)... Played on special teams in a win vs. PHI (10/16)... Defensed a pass at DET (10/23)... Played on special teams in a tie against CIN (10/30) in London... Contributed on special teams in a win vs. GB (11/20)... Contributed on special teams at DAL (11/24) and at ARI (12/4)... Added a solo tackle in a win at PHI (12/11)... Contributed three solo tackles vs. CAR (12/19).

#### 2015 (COLTS)

Started all 10 games in which he participated at cornerback and totaled 47 tackles (40 solo), one forced fumble and 10 passes defensed... Started vs. NE (10/18) and finished with five tackles (three solo) and three passes defensed... Started vs. ND (10/25) and recorded seven tackles (five solo), one pass defensed and one forced fumble... Posted seven tackles (six solo) and one pass defensed at CAR (11/2)... Compiled nine tackles (seven solo) and one pass defensed at ATL (11/22).

#### 2014 (COLTS)

Started all 15 games in which he played at cornerback and compiled 62 tackles (53 solo), two interceptions (one returned for a touchdown), 1.0 sack, one forced fumble and 10 passes defensed. Also started all three postseason games and totaled 18 tackles (16 solo) and four passes defensed... At DEN (9/7), totaled four solo tackles and led the team with three passes defensed... Started at cornerback and finished with one tackle, one interception and one pass defensed vs. PHI (9/15). Marked back-to-back home openers with a pick [Oakland, 2013]... Totaled five tackles, one tackle for loss, one interception and two passes defensed at JAX (9/21). Posted the team's fifth touchdown of the game when he returned an interception 47 yards for a score. The interception return for a touchdown was the third of his career and his first since Dec. 16, 2012 against Detroit... Compiled a season-high eight solo tackles at PIT (10/26)... Finished with eight tackles (six solo) vs. NE (11/16)... Contributed five tackles, 1.0 sack and one forced fumble vs. WAS (11/30)... In AFC Wild Card win vs. CIN (1/4), led team with three passes defensed in AFC Divisional win at DEN (1/11)... Compiled 10 tackles (nine solo) in AFC Championship at New England (1/18).

#### 2013 (COLTS)

Competed in nine games with seven starts, posting 24 tackles (17 solo), one interception and seven passes defensed... Made his first start as a member of the Colts at cornerback in the regular season opener vs. OAK (9/8). Intercepted his first pass of the season in the first quarter and added a team-leading two passes defensed and three solo tackles... Finished with five tackles (four solo) and a team-leading two passes defensed vs. MIA (9/15)... Ranked third on the team with seven tackles (two solo) while adding two passes defensed in the team's vs. SEA (10/6)... Started his first career postseason contest during AFC Wild Card victory vs. KC (1/4). Finished with two tackles prior to leaving the game with a groin injury... Placed on Reserve/Injured list on Jan. 6.

#### 2012 (CARDINALS)

Played in 11 games with two starts, totaling 27 tackles [25 solo], nine passes defensed and two interceptions, including one returned for a touchdown... Notched seven solo tackles, two passes defensed and his first interception of the season vs. MIA [9/30]... Started at ATL (11/18] and posted four tackles and one pass defensed... Totaled two tackles and one pass defensed in back-to-back games at NYJ (12/2) and at SEA (12/9)... Intercepted a Matthew Stafford pass in the Arizona end zone vs. DET (12/16) and established a new franchise record when he returned it 102 yards for a touchdown. The return tied for the fourth-longest in NFL history and was the longest since safety Ed Reed returned an interception 107 yards for a touchdown on Nov. 23, 2008.

#### 2011 (CARDINALS)

Suffered a left knee injury during a preseason contest vs. SD (8/27) and missed the entire season after being placed on the Reserve/Injured list on Aug. 29.

#### 2010 (CARDINALS)

Started a career-best 13-of-14 dames played, missing two games with a foot injury... Tallied 64 tackles (60 solo), nine passes defensed, two interceptions, including one returned for a touchdown, two forced fumbles, one fumble recovery and 1.0 sack... Made his first career start and registered a team-high 11 solo tackles and one forced fumble in season opener at STL (9/12)... Recorded a team-high two special teams tackles to go with six solo tackles and his first career fumble recovery at ATL (9/19)... Registered three tackles and two passes defensed vs. OAK (9/26)... Tallied his first career sack as well as seven tackles, a team-high two passes defensed and one forced fumble at SD (10/3). The fumble was returned 42 yards for a touchdown by safety Kerry Rhodes... Intercepted a Drew Brees pass at the Arizona 39-yard line vs. NO (10/10)... Recorded six tackles and his first career touchdown on a 66-yard interception return against DAL

# 20 GREG TOLER

(12/25). The 66-yard interception return for a touchdown was Arizona's longest since Dominique Rodgers-Cromartie's 99-yard return on Dec. 7, 2008.

#### 2009 (CARDINALS)

Saw action in 13 regular season games and was inactive for three contests... Totaled nine tackles (eight solo), two passes defensed and one interception in the regular season. Added nine tackles (five solo) and one pass defensed in two postseason games... Played in his first career game at JAX (9/20)... Registered his first special teams tackle of his career vs. IND (9/27)... Recorded two tackles and his first career interception vs. St. Louis (12/27)... Notched seven tackles and one pass defensed in the regular season finale vs. GB (1/3)... Played in his first career postseason game, but did not register any statistics in an NFC Wild Card contest vs. GB (1/10)... Led all Arizona defensive backs with nine tackles in NFC Divisional game at NO (1/16).

## COLLEGE

Started 40 collegiate games and established school records with 16 interceptions and 38 passes defensed at St. Paul's... Was a three-time First Team All-CIAA selection, earning the award as a freshman, sophomore and senior... Established school and CIAA records with eight blocked kicks during his career, returning a blocked field goal 82 yards for a touchdown... Earned first-team HBCU All-America honors as a senior in 2008 after establishing career highs with 51 tackles, six interceptions and 13 passes defensed. Was named the Virginia Small School Defensive Player of the Year... As a senior, tied for ninth in the nation and second in the league with seven interceptions and set the school record with three blocked kicks, returning one blocked punt for a touchdown... Was the only player from the school ever taken in the NFL Draft prior to the discontinuation of the football program in July 2011.

## PERSONAL

Attended Northwestern H.S. in Hyattsville, Md., where he was a two-time All-Metro choice while playing at cornerback, wide receiver and return specialist... After graduating from Northwestern, played semi-pro football for the D.C. Explosion before getting a chance to play at St. Paul's... Returned to St. Paul's in 2011 and graduated with a degree in criminal justice and a minor in sociology in May of 2012... Born Jan. 2, 1985 in Washington, D.C.

## YEAR-BY-YEAR STATS

#### DEFENSE

DEFENSE									
Year	Team	G	GS	Tack	Solo	Sack	INT	PD	
2009	Ari	13	0	7	7	0	1	2	
2010	Ari	14	13	87	79	1	2	9	
2011	Ari		Injured Reserve						
2012	Ari	11	2	26	25	0	2	9	
2013	Ind	9	7	23	17	0	1	7	
2014	Ind	15	15	57	49	1	2	10	
2015	Ind	10	10	51	44	0	0	10	
2016	Was	14	1	9	9	0	0	1	
Career		86	48	260	230	2	8	48	

\*Tackle stats according to STATS, LLC

#### ADDITIONAL

**FF-FR:** 2-1 in 2010, 1-0 in 2014, 1-0 in 2015, 0-1 in 2016 **INT TD:** 1 in 2010, 1 in 2012, 1 in 2014

#### POSTSEASON

Year	Team	G	GS	Tack	Solo	Sack	INT	PD	
2009	Ari	2	0	6	5	0	0	1	
2013	Ind	1	1	2	2	0	0	0	
2014	Ind	З	З	18	16	0	0	4	
Career		6	4	26	23	0	0	5	

## CAREER HIGHS

#### SINGLE-GAME

Total Tackles:	
Solo Tackles:	
Passes Defensed:	
Sacks:	
Forced Fumbles:	
Fumble Recoveries:	

13, at St. Louis (9/12/10) 13, at St. Louis (9/12/10) 3, four times, last vs. NE (10/18/15) 1, twice, last vs. Washington (11/30/14) 1, four times, last vs. NO (10/25/15) 1, twice, last at NY Giants (9/25/16)



TRESS WAY

6-1 // 225 3rd NFL Season // Oklahoma

#### DOB: April 18, 1990 // Union H.S. (Tulsa, Okla.)

HONOR ROLL

Special Teams Captain (2015)

### MILESTONES

#### NFL debut: 9/7/14 (at HOU)

#### TRANSACTIONS

Originally entered the NFL with the Chicago Bears as a college free agent on April 28, 2013... Waived by the Bears on August 25, 2013... Signed with the Bears on January 1, 2014... Waived by the Bears on August 18, 2014... Claimed on waivers by the Washington Redskins on August 20, 2014... Signed multi-year contract extension on March 12, 2016.

#### YEAR-BY-YEAR

#### 2016 (REDSKINS)

Punted once vs. PIT (9/12), pinning the Steelers inside the 20-yard line with a 27-yard punt... Averaged 37.5 yards on two punts vs. DAL (9/18), downing one inside the 20... Punted twice with an average of 45.5 yards per punt in a win at NYG (9/25). Also completed his first career pass attempt, a 31-yard gain to Quinton Dunbar on a fake punt. The fake punt was the Redskins' first successful fake kick of any kind since Week 10 of the 2009 season vs. Denver, when punter Hunter Smith connected with fullback Mike Sellers for a 35-yard touchdown... Posted then-season highs in punts (three), punting average (48.7), punts downed inside the 20 (two) and longest punt (59) in a win vs. CLE (10/2)... Punted six times for an average of 42.2 yards with two downed inside the 20 in a win at BAL (10/9)... Averaged 52.8 yards on four punts in a win vs. PHI (10/16)... Punted twice for an average of 43.0 yards at DET (10/23)... Averaged 42.7 yards per punt on three punts in a tie against CIN (10/30) in London... Punted twice for an average of 46.0 yards in a win vs. MIN (11/13)... Averaged 38.0 yards on three punts in a win vs. GB (11/20)... Punted once for 37 yards at DAL (11/24)... Averaged 44.5 yards on two punts including a 59-yarder at ARI (12/4)... Averaged 47.0 yards on three punts with a net average of 45.3 yards in a win at PHI (12/11)... Averaged 47.7 yards on a season-high six punts vs. CAR (12/19).

#### 2015 (REDSKINS)

Appeared in all 16 regular season games and one postseason contest. Punted 70 times in the regular season for an average of 46.1 yards per punt, the fifth-best average in a season in team history. Averaged 38.8 net yards per punt, the second-best single-season average in team records available back to 1976... Averaged 41.3 yards per punt on three punts vs. MIA (9/13)... Punted six times for 244 yards (40.7 avg.) with one downed inside the 20 vs. STL (9/20)... Punted once for 36 yards and had a 50-yard kickoff following a safety at NYG (9/24)... Punted five times for an average of 44.2 yards per punt vs. PHI (10/4). Recorded a then-season-long 63yard punt in the second quarter, his longest punt since registering a career-long 77-yarder in Week 4 in 2014... Averaged 50.3 yards per punt on four punts at ATL (10/11), his best since Sept. 25, 2014 (58.3 vs. NYG) ... Punted six times for 48.0 yards per punt with a long of 53 yards at NYJ (10/18)... Averaged 47.3 yards on four punts vs. TB (10/25)... Punted four times for an average of 47.0 yards with a long of 55 at NE (11/8)... Punted twice for an average of 43.5 yards in a

win vs. NO (11/15)... Posted season highs in gross punting average (53.2) and net punting average (53.0) at CAR (11/22)... Punted six times for an average of 44.7 yards per punt, including three downed inside the 20 and a long of 60 in a win vs. NYG (11/29)... Punted six times for 253 yards (42.4 average) with one downed inside the 20 vs. DAL (12/7)... Averaged 43.0 yards per punt on four punts against his former team at CHI (12/13), including a season-long 64-yarder... Punted three times for an average of 46.7 vards in a win vs. BUF (12/20)... Averaged 49.6 yards on a season-high seven punts in a division-clinching win at PHI (12/26)... Averaged 50.0 yards on four punts, including three downed inside the 20 in the regular season finale at DAL (1/3)... In NFC Wild Card Round vs. GB (1/10), averaged 50.6 yards per punt on five punts, the third-best single-game postseason average in team history. Recorded a 60-yard punt in the first quarter, the third-longest punt in franchise postseason history.

#### 2014 (REDSKINS)

Joined the Redskins via waiver claim in the preseason and punted in all 16 games, averaging 47.5 yards on 77 punts (40.0 net) with 22 punts downed inside the 20... Became the first member of the Redskins to lead the NFL in punting for a season since Sam Baker in 1958... Finished with the fourth-best gross average in team history, trailing only Sammy Baugh's full-season NFL record (51.4 yards per punt in 1940) and Baugh's 1941 and 1942 campaigns (48.7 and 48.2)... 40.0-yard net punting average was the highest by a Redskins punter in records dating back to 1976, surpassing Matt Turk's mark of 39.2 net yards set in both 1996 and 1997... Made NFL debut at HOU (9/7), punting five times with an average of 49.2 yards with two downed inside the 20 and a long of 61... Punted four times for an average of 49.8 yards with a long of 61 vs. JAX (9/14)... Averaged 56.7 yards on three punts with a net of 41.0 yards per punt and a long of 65 at PHI (9/21)... Averaged a career-high 58.3 yards per punt on four punts vs. NYG (9/25), falling 1.1 yards shy of matching Pro Football Hall of Famer Sammy Baugh's team record for punting average in a single game (59.4 at Detroit on Oct. 27, 1940). Recorded a career-long 77-yard punt in the third quarter, tying Steve Cox for the third-longest punt in franchise history (Nov. 1, 1987 at Buffalo)... Punted eight times with an average of 49.9 vards per punt and a long of 59 vs. SEA (10/6)... Punted five times for an average of 47.4 yards with a long of 58 yards at ARI (10/12)... Punted three times with an average of 41.3 yards per punt vs. TEN (10/19)... Averaged 46.2 yards per punt on five punts and had three punts downed inside the 20 in an overtime win at DAL (10/27)... Punted three times at MIN (11/2), averaging 45.3 yards per punt with a long of 51... Punted four times with an average of 44.3 vards per punt and a long of 55 vs. TB (11/16)... Matched career highs in punts (eight) and punts downed inside the 20 (three) at SF (11/23), accumulating 373 yards for an average of 46.6 yards per punt... Averaged 46.5 yards on six punts at IND (11/30), placing three inside the 20... Averaged 45.8 yards on six punts and added a two-yard rushing attempt vs. STL (12/7)... Punted six times with an average of 45.2 yards per punt at NYG (12/14)... Punted three times with an average of 44.3 vards per punt vs. PHI (12/20). Placed all three punts inside the 20... Punted four times with an average of 44.0 yards per punt. Recorded a 60-yard punt in the third quarter, becoming the first Redskins punter to post a 60yard punt in five games in a single season since Matt Turk in 1998.

## 5 TRESS WAY

#### 2013 (BEARS)

Spent the offseason with the Bears before being released on Aug. 25.

#### COLLEGE

Appeared in 53 games at Oklahoma from 2008-12, punting 250 times for 10,988 yards (44.0 avg) with 36 touchbacks and 91 punts downed inside the 20... Had 71 punts of 50-plus yards during his career with a long of 85... Exited OU ranking No. 1 in school history with a 44.0 yards-per-punt average... Set Oklahoma career record with 71 punts of 50-plus yards... Named All-Big 12 Honorable Mention by coaches as a senior, placing 22 of his 53 punts inside the opponents' 20-yard line with just eight touchbacks... Named honorable mention All-Big 12 by AP and coaches as a junior after placing 34 of his 63 punts inside the opponents' 20-yard line with just six touchbacks... Was honorable mention All-American by Sports Illustrated, All-Big 12 second team by Phil Steele and All-Big 12 honorable mention by AP and the coaches as a sophomore. Rotated with kickoff duties as well and had nine touchbacks on 70 kickoffs while averaging 63.0 yards per kick... Named Sporting News third-team All-American and first-team All-Big 12 by the Waco Tribune Herald and second-team by AP, coaches, Dallas Morning News and Fort Worth Star-Telegram as a redshirt freshman. Led the Big 12 and ranked No. 3 nationally in punting average that season.

#### PERSONAL

Attended Union H.S. in Tulsa, Okla., where he was a member of all-state teams for both The Oklahoman and Tulsa World... Named district special teams player of the year as a senior... Handled kicking duties, converting all 42 extra point attempts and 14-of-19 field goal attempts... Selected to play in the 2008 Oil Bowl... Wife, Brianna Way (neé Turang), was an All-American and national champion softball player at Oklahoma... Son of Debra and Leo Way... Born on April 18, 1990.

#### YEAR-BY-YEAR STATS

PUNT	ING							
Year	Team	No.	Yds	Avq.	Lg	In 20	ТВ	Net
2014	Was	77	3659	47.5	77	22	7	40.0
2015	Was	70	3224	46.1	64	21	7	39.8
2016	Was	40	1778	44.5	61	12	4	38.1
Career		187	8661	46.3	77	55	18	39.5
						2.2		
кіско	FES							
		1/0	-	Det	,	(d. )		
Year	Team	KO	ТВ	Pct	-		lvg	
2014	Was	18	9	50			5.2	
2015	Was	2	0	0			50 . <b>-</b>	
Career		20	9	45	12	294 6	4.7	
ΑΠΠ	IONAL							
Passin	<b>g:</b> 1-for-1,	31 vds.	(2016)					
	<b>q:</b> 1 att. fr							
	-	,						
POSTS	SEASON	I PUNT	ING					
Year	Team	No.	Yds	Avg.	Lg	In 20	тв	Net
2015	Was	5	253	50.6	60	З	0	44.8
Career		5	253	50.6	60	3	0	44.8

#### COMMUNITY

Has been active in the D.C. area since joining the team in 2014... In 2015, attended the Draft Day Party and inaugural Redskins Golf Classic, treated Steuart Weller Elementary to a Play 60 celebration to reward them for winning the Draft Day Dash Challenge, assembled care packages for victims of domestic violence in collaboration with the Fear 2 Freedom and Rookie Community Club, interacted with children during training camp at the Redskins All-Star Experience, participated in the WOW Wives Fashion Show, provided Fuel Up to Play 60 Hometown Grant money to help school districts and/or individual schools facilitate sustainable physical activity and healthy eating improvements, gave advice to high school football players at the 4th & Life High School Football Forum, provided winter coats and hats to students from elementary schools in the surrounding metro area, hosted seven TAPS families for a military appreciation event at Top Golf in Ashburn, Va. and welcomed 1,100 children into the Redskins locker room at FedExField to meet Santa and take home toys for Christmas at Skins Santa Shoppe... In 2014, encouraged students at Dumfries Elementary to exercise for 60 minutes and read for 20 minutes every day, brought joy to 31 women battling breast cancer at the team's annual All-Star Survivors Celebration, led elementary students through drills at the Fuel Up to Play 60 Mini-Combine, distributed Thanksgiving food to 3,000 Prince George's County residents in need at the team's annual Harvest Feast, distributed winter coats and Redskins knit hats and scarves to over 300 children from the Maryland, D.C. and Virginia areas at the Covered for the Holidays event, coached women through football drills at Redskins Park on WOW Ladies Night Out, and played video games online with active serving military members stationed overseas during a Redskins Salute: Pros vs. GI Joes event... Involved in local Fellowship of Christian Athletes with his wife. Brianna.

#### **CAREER HIGHS**

# SINGLE-GAME Punts: 8, twice, last at San Francisco (11/23/14) Punting Yards: 399, vs. Seattle (10/6/14) Punting Average: 58.3, vs. NY Giants (9/25/14) Punting Long: 77, vs. NY Giants (9/25/14) Downed Inside 20: 3, many times, last vs. Green Bay (1/10/16) Net Punting Average: 55.5, vs. NY Giants (9/25/14)



## DONTE WHITNER SR.

5-10 // 208 11th NFL Season // Ohio State

#### DOB: July 24, 1985 // Glenville H.S. (Cleveland, Ohio)

#### HONOR ROLL

Three-time Pro Bowl selection (2012-14 seasons) PFWA All-Rookie Team (2006)

#### MILESTONES

NFL debut: 9/10/06 (at NE)... First NFL start: 9/17/06 (at MIA)... Redskins debut: 10/9/16 (at BAL)... First INT: 9/10/06 (at NE, Tom Brady)... First FF: 11/18/07 (vs. NE, Kevin Faulk)... First FR: 10/10/10 (vs. JAX, David Garrard)... First sack: 9/28/08 (at STL, Trent Green)

#### TRANSACTIONS

Selected by the Buffalo Bills in the first round (eighth overall) of the 2006 NFL Draft... Signed with the San Francisco 49ers as an unrestricted free agent on August 4, 2011... Signed with the Cleveland Browns as an unrestricted free agent on March 12, 2014... Released by the Browns on April 2, 2016... Signed with the Washington Redskins on October 5, 2016.

#### PRO

Decorated veteran safety who joined the Redskins in Week 5 of the 2016 season... Entered 2016 having previously compiled 855 tackles (618 solo), 53 passes defensed, 11 interceptions (two returned for touchdowns), 11 forced fumbles, six fumble recoveries and 3.0 sacks in 146 career games with 143 starts in Buffalo (2006-10), San Francisco (2011-13) and Cleveland (2014-15)... Accounted for eight starts in eight career postseason games with San Francisco from 2011-13, adding 31 tackles (23 solo), three passes defensed, a forced fumble and an interception in those contests... Started at safety in Super Bowl XLVII.

#### YEAR-BY-YEAR

#### 2016 (REDSKINS)

Released by the Browns in early April... Signed with the Redskins in Week 5... Made Redskins debut in a win at BAL [10/9]... Recorded four tackles (all solo) in a win vs. PHI [10/16]... Led Redskins with eight tackles (four solo) at DET [10/23]... Made nine tackles (eight solo) in a tie against CIN [10/30] in London in his 150th career regular season game... Posted eight tackles (six solo) in a win vs. MIN [11/13]... Led Redskins with 10 tackles (eight solo) in a win vs. GB [11/20]... Posted four solo tackles at DAL [11/24]... Contributed two assisted tackles at ARI [12/4]... Recorded eight tackles (seven solo) and made his 150th career start in a win at PHI [12/11]... Registered six tackles (four solo) and a forced fumble vs. CAR [12/19].

#### 2015 (BROWNS)

Contributed 81 tackles (58 solo), four passes defensed, 1.5 sacks and a forced fumble in 14 games (all starts)... Notched a half-sack of Marcus Mariota vs. TEN (9/20)... Added a full sack of Blaine Gabbert in a win against his former team vs. SF (12/13).

#### 2014 (BROWNS)

Started all 16 games for a third consecutive season and was named to his third straight Pro Bowl... Recorded 106 tackles (69 solo), four passes defensed, two forced fumbles and one interception... Made 14 tackles (13 solo) in his Browns debut at PIT (9/7)... Returned an interception of Mike Glennon 54 yards vs. TB (11/2).

#### 2013 (49ERS)

Selected to his second Pro Bowl... Started all 16 games for the third time in his career... Credited with 100-plus tackles for the fifth time in career... Registered a career-high 12 passes defensed... Registered three tackles, one interception and two passes defensed at STL (9/26)... Recorded his second interception of the season and 10th of his career at WAS (11/25)... Started all three postseason games and notched his first career postseason interception in the divisional round at CAR (1/12).

#### 2012 (49ERS)

Selected to his first Pro Bowl, making the NFC roster as a starter... Started all 16 games and credited by the coaches with 119 tackles... Added two forced fumbles, one fumble recovery, one interception and five passes defensed... Returned an interception 42 yards for a touchdown at NO (11/25), marking his second career score... Recovered a fumble in his 100th NFL game vs. ARI (12/30)... Started all three postseason games, including starting at safety in Super Bowl XLVII vs. BAL (2/3). Posted eight tackles (seven solo) in his Super Bowl debut.

#### 2011 (49ERS)

Started all 15 games played... Credited by the coaching staff with 91 tackles, two interceptions, three fumble recoveries and one forced fumble... Notched his first interception as a 49er vs. DAL (9/18)... Credited by the coaches with 14 tackles and one pass defensed vs. NYG (11/28)... Started both postseason games, contributing a forced fumble in dramatic divisional win vs. NO (1/14).

#### 2010 (BILLS)

Started all 16 games... Credited by the coaching staff with a career-high 140 tackles... Added one interception, one forced fumble, one fumble recovery and seven passes defensed... Posted a career-high 18 tackles, according to the coaching staff, vs. PIT (11/28).

#### 2009 (BILLS)

Started eight of the 10 games in which he played... Tallied 57 tackles, two interceptions, five passes defensed and his first defensive score... Returned an interception 76 yards for his first career touchdown vs. TB (9/20).

#### 2008 (BILLS)

Started all 13 games in which he played... Credited by the coaches with 63 tackles, one sack and a forced fumble... Recorded first career sack at STL (9/28).

#### 2007 (BILLS)

Credited by the coaching staff with 102 tackles, one interception and one forced fumble, starting all 15 games in which he appeared... Was the only Bills defender to take every snap (999) through the first 15 games... Streak came to an end in Week 17 due to illness.

#### 2006 (BILLS)

Selected to the PFW/PFWA All-Rookie Team... Started 14 of 15 games played in his rookie campaign, finishing second on the team in tackles with 107 (according to the coaching staff), while posting five passes defensed and one intercep-

## 39 DONTE WHITNER SR.

tion... Named NFL Defensive Rookie of the Month for September... Recorded an interception in his first professional game at NE (9/10)... Made his first career start at safety at MIA (9/17).

#### COLLEGE

Started 18 of 35 games for Ohio State, registering 164 tackles, five sacks, 13 tackles for loss, nine passes defensed, five interceptions, two forced fumbles and one blocked punt returned for a touchdown... Earned first-team All-Big Ten Conference honors as a senior in 2005 after starting every game at safety and totaling 73 tackles, four sacks, nine tackles for loss, six passes defensed, one forced fumble and two interceptions (one returned for touchdown)... Helped team rank fifth in the nation in total defense (281.33 ypg.)... Played in 10 games (six starts) as a junior, sitting out contests after undergoing arthroscopic knee surgery.

#### PERSONAL

Attended Glenville H.S. in Cleveland, where he played defensive back and wide receiver... Finished career with 13 touchdowns... Graduated early to attend Ohio State... Played in the U.S. Army All-America Bowl... Run over by a car at the age of six after darting into the middle of the street to chase a ball; after suffering multiple fractures to both legs, was forced to wear a body cast, with doctors cautioning his mother, Deborah, that he might never walk normally again... Full name: Donte Demetrius Whitner... Has two children, Donte Jr. and D'aira Denise... Born in Cleveland on July 24, 1985.

#### COMMUNITY

Heavily involved with United Way programs throughout his NFL career... Donated school supplies in West Africa through the teen movement initiative...Recognized "Do Right Dads" by hosting a special event for active single fathers in the Cleveland area... Also hosted events for single mothers in the Ohio and New York area providing winners with spa days... The event honors both his mother and grandmother who both helped raised him.

#### YEAR-BY-YEAR STATS

#### DEFENSE

UEFER	15E								
Year	Team	G	GS	Tack	Solo	Sack	INT	PD	
2006	Buf	15	14	106	68	0	1	5	
2007	Buf	15	15	89	68	0	1	1	
2008	Buf	13	13	61	50	1	0	1	
2009	Buf	10	8	57	42	0	2	5	
2010	Buf	16	16	138	95	0.5	1	7	
2011	SF	15	15	62	49	0	2	10	
2012	SF	16	16	82	61	Ο	1	4	
2013	SF	16	16	73	58	Ο	2	12	
2014	Cle	16	16	106	69	0	1	4	
2015	Cle	14	14	81	58	1.5	0	4	
2016	Was	10	8	59	45	Ο	0	0	
Career		156	151	914	663	3	11	53	

\*Tackle stats according to STATS, LLC

#### ADDITIONAL

**FF-FR:** 1-0 in 2007, 1-0 in 2008, 1-1 in 2010, 1-3 in 2011, 2-1 in 2012, 2-1 in 2013, 2-0 in 2014, 1-0 in 2015, 1-0 in 2016 **INT TD:** 1 in 2009, 1 in 2012

#### POSTSEASON DEFENSE

Year	Team	G	GS	Tack	Solo	Sack	INT	PD
2011	SF	2	2	8	7	0	0	0
2012	SF	З	3	14	11	0	0	0
2013	SF	З	З	9	5	0	1	З
Career		8	8	31	23	0	1	3

ADDITIONAL POSTSEASON

FF-FR: 1-0 in 2011

#### CAREER HIGHS

#### SINGLE-GAME

Total Tackles:	18, vs. Pittsburgh (11/28/10)
Solo Tackles:	13, at Pittsburgh (9/7/14)
Interceptions:	1, many times, last vs. Tampa Bay (11/2/14)
Passes Defensed:	3, twice, last vs. Dallas (9/18/11)
Sacks:	1, twice, last vs. San Francisco (12/13/15)
Forced Fumbles:	1, many times, last vs. Carolina (12/19/16)
Fumble Recoveries:	1, six times, last vs. Houston (10/6/13)



6-5 // 320 7th NFL Season // Oklahoma

#### DOB: July 19, 1988 // Longview (Texas) H.S.

#### HONOR ROLL

Offensive Captain (2011-16) Four-time Pro Bowl selection (2012-15 seasons) Second-team Associated Press All-Pro (2015) 2015 PFWA All-NFC Team NFL Top 100 Players >> No. 99 in 2012, 60 in 2013, 47 in 2014, 45 in 2015

#### MILESTONES

NFL debut: 9/12/10 (vs. DAL)

#### TRANSACTIONS

Originally selected by the Washington Redskins in the first round (fourth overall) of the 2010 NFL Draft... Signed multiyear contract extension on August 30, 2015.

#### PRO

One of the game's preeminent left tackles who enters 2016 having played in 85 career regular season games with 84 starts... Earned his first career Pro Bowl selection following the 2012 season and followed it up with berths in 2013, 2014 and 2015... With his fourth Pro Bowl selection in 2015, joined Chris Samuels and Joe Jacoby as the only Redskins tackles to make four consecutive trips to the Pro Bowl since the merger... Was the first offensive tackle selected by the Redskins in the first round of the NFL Draft since Samuels in 2000 (third overall).

#### YEAR-BY-YEAR

#### 2016 (REDSKINS)

Started at left tackle vs. PIT (9/12) and helped the Redskins hold the Steelers without a sack on 43 team pass attempts... Started at left tackle vs. DAL (9/18), helping the offense post 432 yards of offense... Started at left tackle in a win at NYG (9/25), contributing to a 403-yard effort. Played extensively at left guard in the second half after the team lost center Kory Lichtensteiger and left guard Shawn Lauvao to injury. Took out two Giants defenders on a single block on receiver Jamison Crowder's 55-yard screen pass touchdown... Started at left tackle in wins vs. CLE (10/2) and at BAL (10/9)... Started at left tackle in a win vs. PHI (10/16), guiding the offense to 230 rushing yards, its highest total since 2012... Started at left tackle in a 413-yard offensive performance at DET (10/23)... Started at left tackle in a tie against CIN (10/30) in London, helping the offense record 546 yards of offense, the team's largest offensive output since a 559yard effort vs. Atlanta on Nov. 10, 1991... Served a four-game suspension in Weeks 10-13... Returned to action in a win at PHI (12/11), starting at left tackle and providing a key block on Chris Thompson's game-winning 25-yard touchdown run... Started at left tackle and helped Kirk Cousins throw for 315 yards vs. CAR (12/19).

#### 2015 (REDSKINS)

Started all 14 regular season games in which he appeared and started one postseason contest... Earned his fourth consecutive Pro Bowl selection, joining Chris Samuels and Joe Jacoby as the only Redskins tackles to make four consecutive trips to the Pro Bowl since the merger... Earned second-team AP All-Pro honors and once again served as the team's offensive captain... Started at left tackle and helped the Redskins rush for 161 yards vs. MIA (9/13)... Helped the Redskins post 182 rushing yards in a start at left tackle vs. STL (9/20)... Started at left tackle at NYG (9/24)... Started at left tackle vs. PHI (10/4), helping the offense go 90 yards on its final drive for a come-from-behind victory... Started at left tackle at ATL (10/11)... Inactive with multiple injuries at NYJ (10/18)... Started at left tackle in the largest comeback win (24 points) in team history vs. TB (10/25)... Started at left tackle at NE (11/8)... Started at left tackle vs. NO (11/15), blocking for the Redskins' first combined 300-yard passing game/200-yard rushing game since Super Bowl XXII... Started at left tackle at CAR (11/22)... Started at left tackle and helped Kirk Cousins throw for his fourth 300-yard game of the season in a win vs. NYG (11/29)... Started at left tackle vs. DAL (12/7)... Started at left tackle in a win at CHI (12/13)... Started at left tackle for Cousins' team-record-setting sixth 300-yard passing game of the season in a win vs. BUF (12/20)... Started at left tackle in a division-clinching win at PHI (12/26)... Inactive at DAL (1/3)... Started at left tackle in NFC Wild Card Round vs. GB (1/10).

#### 2014 (REDSKINS)

Named offensive captain by his teammates prior to the season... Started all 15 games in which he played and earned his third consecutive Pro Bowl selection... Started at left tackle at HOU (9/7)... Started at left tackle vs. JAX (9/14), helping the Redskins to 41 points and 449 net yards... Started at left tackle and blocked for Kirk Cousins' 427-yard passing day at PHI (9/21)... Started at left tackle vs. NYG (9/25), vs. SEA (10/6) and at ARI (10/12)... Started at left tackle in a comeback win vs. TEN (10/19)... Started at left tackle in an overtime win at DAL (10/27), helping Colt McCoy and the Redskins to 409 total yards... Started at left tackle at MIN (11/2)... Started but exited the game with an injury vs. TB (11/16)... Inactive with knee and ankle injuries at SF (11/23)... Started at left tackle and helped protect for Colt McCoy's career-high 392 passing yards at IND (11/30)... Started at left tackle vs. STL (12/7) and at NYG (12/14)... Started at left tackle and fought through injury in a win vs. PHI (12/20)... Started at left tackle vs. DA

#### L (12/28).

#### 2013 (REDSKINS)

Made his second consecutive Pro Bowl after starting all 16 games for the second straight seasons... Voted by his teammates as an offensive captain prior to the start of the season... Started at left tackle and helped quarterback Robert Griffin III pass for 329 yards vs. PHI (9/9)... Started at left tackle and helped the Redskins produce a 300-yard passer and 100-vard rusher at GB (9/15)... Started at left tackle vs. DET (9/22) and helped Griffin III throw for 300 yards for a third consecutive week... Started at left tackle at OAK (9/29) and helped the team to its first win of the season... Started at left tackle at DAL (10/13), helping Washington post more than 200 yards both rushing and passing... Started at left tackle vs. CHI (10/20), helping the Redskins post 499 yards and 45 points... Started at left tackle at DEN (10/27)... Started at left tackle vs. SD (11/3) as the Redskins posted 500 yards of offense... Started at left tackle and helped the Redskins to 191 rushing yards at MIN (11/7)... Started at left tackle in another 400-yard offensive performance at PHI (11/17)... Started at left tackle vs. SF (11/25), vs. NYG (12/1) and vs. KC (12/8)... Started at left tackle at ATL (12/15) and helped Kirk Cousins throw for 381 yards... Started at left tackle vs. DAL (12/22) and at NYG (12/29).

# 71 TRENT WILLIAMS

#### 2012 (REDSKINS)

Started all 16 regular season games and earned his first career Pro Bowl nod for his performance at left tackle all season... Was named by his teammate as an offensive captain prior to the start of the season... Started at left tackle and helped Robert Griffin III throw for 320 yards in a season-opening win at NO (9/9)... Started at left tackle and helped the Redskins rush for 176 yards at STL (9/16) ... Started at left tackle at CIN (9/23) and eventually left the game with a bone bruise in his knee... Started at left tackle at TB (9/30) and was specifically praised by Mike Shanahan for his toughness and his play in playing the entire game despite missing most of the week of practice with a bone bruise in his knee... Started at left tackle and helped Alfred Morris to his second consecutive 100-yard rushing game vs. ATL (10/7)... Started and helped the Redskins rush for 183 yards vs. MIN (10/14)... Started at NYG (10/21), contributing to the team's 248 rushing yards and 480 yards of total offense... Started at PIT (10/28) and vs. CAR (11/4)... Started in a win vs. PHI (11/18) and helped Robert Griffin III post a perfect passer rating... Started at left tackle in a Thanksgiving Day win at DAL (11/22), helping Griffin III become the first player in team history to throw four touchdown passes in consecutive games... Despite playing with a thigh bruise that significantly limited him during the week, started at left tackle in a win vs. NYG (12/3) on Monday Night Football and helped the Morris rush for a career-high 124 yards while also anchoring a unit that did not allow a sack... Started at left tackle and helped the Redskins rush for 172 yards in a win vs. BAL (12/9)... Started and blocked for Kirk Cousins' 329-yard starting debut in a win at CLE (12/16)... Started in a win at PHI (12/23)... Started and helped Morris to the single-season team record for rushing yardage with a 200-yard effort in a division-clinching win vs. DAL (12/30)... Started his first career postseason game in the NFC Wild Card Round vs. SEA [1/6].

#### 2011 (REDSKINS)

Started 10 games at left tackle... Started at left tackle in a season-opening win vs. NYG (9/11)... Started at left tackle vs. ARI (9/18) and helped pave the way for a running attack that totaled 35 carries for 172 yards (4.9 avg.)... Started at left tackle at DAL (9/26) and helped protect quarterback Rex Grossman, who passed for 250 yards... Started at left tackle at STL (10/2) and helped blocked for a rushing attack that totaled 196 yards, a season high... Started at left tackle vs. PHI (10/16) before exiting with a knee injury... Was inactive at CAR (10/23) and at BUF (10/30)... Started at left tackle vs. SF (11/6) and at MIA (11/13)... Started at left tackle vs. DAL (11/20) and protected guarterback Rex Grossman, who passed for 292 yards and two touchdowns for a quarterback rating of 95.5... Started at left tackle at SEA (11/27) in a comeback road win. Blocked for Grossman, who passed for a season-high 314 yards, as well as running back Roy Helu, who rushed for 108 yards and a touchdown... Started at left tackle vs. NYJ (12/4), blocking for Helu, who rushed for more than 100 yards for the second consecutive game... Placed on Reserve/Suspended by Commissioner List on Dec. 6...

#### 2010 (REDSKINS)

Appeared in 14 games, making 13 starts... Made his NFL debut at left tackle vs. DAL (9/12) and helped hold the Dallas defense to only one sack... Opened the game at left tackle vs. HOU (9/19) and helped provide protection for Donovan McNabb to throw for 426 yards... Declared inactive at STL (9/26) and at PHI (10/3) with a knee/toe injury... Started at left tackle vs. GB (10/10) and provided protection for Donovan McNabb to throw for 357 yards and one touchdown... Started at left tackle vs. IND (10/17) and opened holes for Ryan Torain to gain the first 100-yard rushing game of his career. Held defensive end Dwight Freeney without a sack...

Started at left tackle at CHI (10/24). Cleared the way for Ryan Torain to rush for 125 yards and average six yards per carry. Held Julius Peppers without a sack... Started at left tackle at DET (10/31)... Started at left tackle vs. PHI (11/15). Opened holes for running back Keiland Williams to set career highs with 16 rushes for 89 yards (5.6 avg.) and two touchdowns. Provided protection for Donovan McNabb to complete 17-of-31 passing attempts for 295 yards and a season-high two touchdowns... Started at left tackle at TEN (11/21). Provided protection for quarterback Donovan Mc-Nabb to complete 30-of-50 passing attempts for 376 yards and one touchdown... Started at left tackle vs. MIN (11/28)... Played at left tackle at NYG (12/5) and provided protection for quarterback Donovan McNabb to complete 26-of-44 passing attempts for 296 yards and one touchdown. Was limited by a shoulder injury... Started at left tackle vs. TB (12/12). Opened holes for running back Ryan Torain to set a career high with 172 yards on 24 carries (7.2 avg.), including 158 yards in the first half and 121 in the first quarter. Provided protection for Donovan McNabb to complete 22-of-35 passing attempts for 228 yards, two touchdowns and have a 100.7 passer rating... Started at left tackle at DAL (12/19) and provided protection for quarterback Rex Grossman to complete 25-of-43 passing attempts for 322 yards and a career-high four touchdowns... Opened the game at left tackle at JAX (12/26)... Started at left tackle vs. NYG (1/2). Provided protection for quarterback Rex Grossman to complete 26-of-44 passing attempts for 336 yards and two touchdowns.

#### COLLEGE

Started 39-of-50 games during his Oklahoma career, including 12 at left tackle and 27 on the right side... Was named first-team All-American as a senior in 2009, a thirdteam All-American as a junior in 2008 and a second-team Freshman All-American in 2006... Also earned first-team All-America honors by The NFL Draft Report, American Football Coaches Association, Walter Camp Football Foundation, Associated Press, Dallas Morning News, Fort Worth Star-Telegram, Kansas City Star and Waco Herald Tribune as a senior... Earned consensus first-team All-Big 12 Conference honors after he shifted to left tackle in his final season and allowed just two quarterback sacks... Played in 11 games as a senior before sustaining a concussion. As the lone returning starter along the offensive line as a senior, the Sooners ranked 16th nationally in fewest sacks allowed per game (1.15)... As a junior, started all 14 games, the first contest at left tackle and the remaining 13 games at right tackle. Earned All-Big 12 first-team honors by the coaches, second-team honors from Dallas Morning News and San Antonio Express News and was an honorable mention selection by Associated Press as a junior. Allowed just a half-sack and two pressures in 517 pass plays while being penalized only twice. Instrumental member of an offensive line that helped Oklahoma finish third in the nation in passing (349.4 ypg), total offense (547.9 ypg) and fewest sacks allowed (0.93 spg), while leading the country in scoring (51.1 ppg)... As a sophomore, saw action in all 14 games and had seven starts at right tackle... Helped the Sooners rank fifth in the nation in scoring (42.3 ppg) and fewest sacks allowed (1.0 spg), while averaging 448.9 yards per game... As a freshman, played in 11 games at right tackle and moved into the starting lineup his final six contests... Part of the unit that led the Big 12 and finished 11th in the nation in fewest sacks allowed per game (1.2)... Paved the way for a Sooners rushing attack to average 177.1 yards per game, while the offense averaged 30.3 points, the 19th-best mark in the country.

## 71 TRENT WILLIAMS

#### PERSONAL

Honored in his hometown of Longview, Texas, with "Trent Williams Day" on May 12, 2010 to celebrate his selection in the NFL Draft... Ran a 4.88 40-yard dash at the NFL Combine and boasts a personal best time of 4.78 seconds. Attended Longview H.S., where he played with former Redskins Malcolm Kelly and Robert Henson... Was a unanimous first-team All-District selection as a senior... Earned first-team All-East Texas and second-team Texas all-state... Served as an ambassador for the American Diabetes Association in 2014 and 2015, helping raise awareness after losing his grandfather, John L. Hawkins, to type 2 diabetes as a child... Played in the Max Emfinger All-Star game... Was a second-team all-district 12-5A as a junior... Considered a three-star recruit by Rivals.com as he was rated the 28th-best offensive guard prospect in the nation and also placed 63rd on its Texas Top 100 squad... In 2014, participated in Robert Griffin III's Friday Night Lights camp for 300 boys and girls at Anacostia (D.C.) High School... Played video games online with active serving military members stationed overseas during a Redskins Salute: Pros vs. GI Joes event... Participated in Pros vs. GI Joes video game competition between Redskins players and troops stationed in Kandahar, Afghanistan in 2011... In his first season with the Redskins in 2010, participated in the Draft Day Fan Party and the Skins Santa Shoppe... Parents are Freddie and Veronica Williams... Born July 19, 1988 in Longview, Texas.

GAMES/	STARTS		
Year	Team	G	GS
2010	Was	14	13
2011	Was	10	10
2012	Was	16	16
2013	Was	16	16
2014	Was	15	15
2015	Was	14	14
2016	Was	10	10
Career		95	94
POSTSE	ASON		
Year	Team	G	GS
2012	Was	1	1
2015	Was	1	1
Career		2	2





### A.J. FRANCIS

<u>6-5 // 330</u> 3rd NFL Season // Maryland

DOB: May 7, 1990 // Gonzaga College H.S. (Washington, D.C.)

#### MILESTONES

NFL debut: 9/27/15 (vs. BUF)

#### TRANSACTIONS

Originally entered the NFL with the Miami Dolphins as a college free agent on May 3, 2013... Waived by the Dolphins on August 31, 2013... Claimed off waivers by the New England Patriots on September 1, 2013... Waived by the Patriots on September 7, 2013... Signed to the Patriots' practice squad on September 10, 2013... Signed to the Dolphins' active roster from the Patriots' practice squad on November 26, 2013... Re-signed with the Dolphins on March 7, 2015... Waived by the Dolphins on November 14, 2015... Claimed off waivers by the Seattle Seahawks on November 16, 2015... Waived by the Seahawks on November 24, 2015... Signed to the Seahawks' practice squad on November 26, 2015... Signed to the Seahawks' active roster from the practice squad on November 30, 2015... Waived by the Seahawks on May 9, 2016... Signed with the Tampa Bay Buccaneers on May 17, 2016... Waived by the Buccaneers on September 3, 2016... Signed to the Washington Redskins' practice squad on October 12, 2016... Signed to the Redskins' active roster from the practice squad on November 29, 2016... Waived by the Redskins on December 10, 2016... Signed to the Redskins' practice squad on December 13, 2016.

#### YEAR-BY-YEAR

#### 2016 (BUCCANEERS/REDSKINS)

Signed with the Buccaneers in May after being waived by the Seahawks during the offseason program... Waived by the Buccaneers during final cuts... Signed to the Redskins' practice squad in Week 6 and was promoted to the active roster in Week 13... Inactive at ARI (12/4).

#### 2015 (DOLPHINS/SEAHAWKS)

Played in three games (one with Miami, two with Seattle), registering two tackles.... Recorded one tackle vs. BUF (9/27) while with the Dolphins... Played at MIN (12/6) and tallied one tackle at BAL (12/13), both as a member of the Seahawks.

#### 2014 (DOLPHINS)

Spent the season on Miami's Reserve/Injured list.

#### 2013 (DOLPHINS/PATRIOTS/DOLPHINS)

Waived by the Dolphins during final cuts and was claimed by the Patriots... Re-joined the Dolphins on Nov. 26, signing to Miami's active roster from New England's practice squad.

#### COLLEGE

Played at Maryland from 2009-12, starting 35-of-49 games played and recording 149 tackles (19.5 for loss), 9.5 sacks, seven passes defensed, four fumble recoveries, three blocked kicks and one forced fumble... Was a three-time Academic All-ACC selection.... Started all 12 games as a senior in 2012, totaling 42 tackles (8.5 for loss), five pass defensed, 3.5 sacks, one fumble recovery and a blocked kick... Played in all 12 games as a junior in 2011 with four starts, tallying 31 tackles (3.0 for loss), 2.0 sacks, one fumble recovery and one pass defensed... As a sophomore in 2010, started 9-of-13 games played, notching a career-high 44 tackles (7.0 for loss) and 2.5 sacks... Played in all 12 games as a redshirt freshman in 2009, starting 10, posting 31 tackles (1.5 for loss), 1.0 sack, one fumble recovery and one pass defensed earning him an honorable mention freshman All-America selection from College Football News... Redshirted in 2008.

#### PERSONAL

Attended Gonzaga College H.S. in Washington, D.C., where he was named to the All-Washington Catholic Athletic Conference, All-Met, and All-Pigskin Club first teams... Played in the 2007 U.S. Army All-American Bowl... Graduated with a bachelor's degree in government and politics. Earned a Master's degree in the 2016 offseason... Married to the former Tatiana Uruburo... Son of Michael and Carrie Francis.... Full name: Anthony Joseph Francis... Born May 7, 1990 in Washington, D.C.

DEFEN	ISE									
Year	Team	G	GS	Tack	Solo	Sack	PD	FF	FR	
2015	Mia/Sea	З	Ο	З	2	0	0	Ο	0	
Career		3	0	з	2	0	0	0	0	
*Tacklo	stats acc	ordin	a ta ST	ATS II	r					



## MATT HAZEL

DOB: Jan. 23, 1992 // North Augusta (S.C.) H.S.

#### MILESTONES

NFL debut: 12/6/15 (vs. BAL)... First NFL start: 12/20/15 (at SD)

#### TRANSACTIONS

Originally selected by the Miami Dolphins in the sixth round (190th overall) of the 2014 NFL Draft... Waived by the Dolphins on August 30, 2014... Signed to the Dolphins' practice squad on September 1, 2014... Signed to the Dolphins' active roster from the practice squad on December 20, 2014... Resigned with the Dolphins on April 11, 2016... Waived by the Dolphins on August 27, 2016... Signed to the Buffalo Bills' practice squad on September 5, 2016... Signed to the Bills' practice squad on October 4, 2016... Signed to the Washington Redskins' practice squad on October 25, 2016.

#### YEAR-BY-YEAR

#### 2016 (DOLPHINS/BILLS/REDSKINS)

Waived by the Dolphins in late August... Spent Weeks 1-4 on the Bills' practice squad... Signed to the Redskins' practice squad in Week 8.

#### 2015 (DOLPHINS)

Played in five games with one start... Inactive for 11 contests... Made his NFL debut playing in a reserve role on offense in victory vs. BAL (12/6)... Made first career start at SD (12/20).

#### 2014 (DOLPHINS)

Signed to Miami's active roster from the practice squad on Dec. 20... Inactive for the final two games of the season vs. MIN (12/21) and vs. NYJ (12/28).

#### COLLEGE

Four-year letterman (2010-13) and three-year starter at Coastal Carolina... Played in 49 career games with 39 starts... Recorded career totals of 183 receptions for 2,553 yards and 28 touchdowns. Added three rushes for 20 yards and a touchdown... Started 14 games as a senior in 2013 and was a first-team All-Big South Conference selection. Recorded a school-record 70 receptions for 990 yards with nine touchdowns. Also added two carries for 25 yards and a touchdown... Started 13 games as a junior in 2012 and was named first-team All-Big South. Recorded 61 receptions for 799 yards with a long of 55 yards and eight touchdowns... Played in 11 games with nine starts as a sophomore in 2011. Named second-team All-Big South. Recorded 32 receptions for 488 yards and six touchdowns... Played in 11 games with three starts as a freshman in 2010. Recorded 20 catches for 276 yards and five touchdowns.

#### PERSONAL

Attended North Augusta (S.C.) H.S., where he recorded 75 catches for 1,193 receiving yards with 18 touchdowns as a senior... Named to the 2009 Shrine Bowl squad, representing South Carolina... Born Jan. 23, 1992.

RECEIVIN	IG						
Year Te	am GP	GS	Rec	Yds	Avg	Lg	TD
2015 Mi	a 5	1	Ο	Ο	-	-	0
Career	5	1	0	0	-	-	0



JOEY MBU

6-3 // 310 2nd NFL Season // Houston

DOB: March 28, 1993 // Foster H.S. (Richmond, Texas)

#### MILESTONES

NFL debut: 12/13/15 (at CAR)

#### TRANSACTIONS

Originally entered the NFL with the Atlanta Falcons as a college free agent on May 6, 2015... Waived by the Falcons on September 5, 2015... Signed to the Falcons' practice squad on September 8, 2015... Signed to the Falcons' active roster from their practice squad on December 11, 2015... Waived by the Falcons on September 3, 2016... Signed to the Falcons' practice squad on September 4, 2016... Released from the Falcons' practice squad on September 7, 2016... Signed to the Washington Redskins' practice squad on October 11, 2016.

#### YEAR-BY-YEAR

#### 2016 (FALCONS/REDSKINS)

Waived during final cuts and re-signed to Falcons' practice squad a day later but was released from the Falcons' practice squad on Sept. 7... Signed to the Redskins' practice squad in Week 6.

#### 2015 (FALCONS)

Spent the majority of the season on the team's practice squad after being waived during final cuts... Signed to Falcons' active roster on Dec. 11... Made NFL debut at CAR (12/13), contributing two tackles (one solo)... Also appeared in season finale vs. ND (1/3), adding two tackles.

#### COLLEGE

Played at Houston from 2011-14, appearing in 50 games for the Cougars with 34 starts... Posted 92 career tackles (38 solo), 10.5 tackles for loss, four sacks and two interceptions... First-team All-AAC selection as a team captain in 2014, starting all 13 games at defensive tackle and tallying 32 tackles, 4.5 for loss, 2.5 sacks and one interception... Started all 13 games in 2013, leading all defensive tackles for the second straight year with 29 stops and adding three pass breakups... Started eight games at defensive tackle while playing in all 12 in 2012, posting 27 tackles, a sack and an interception... Played in 12 games as a true freshman in 2011.

#### PERSONAL

Attended Foster H.S. in Richmond, Texas, where he received first-team all-area honors in both 2009 and 2010 and second-team accolades in 2008... Had 67 tackles, two sacks and two blocked field goals as a senior... Three-time All-District performer and three-year starter on both the offensive and defensive lines... Was also a member of the track team in discus and shot put, winning the discus district championship in 2010 and advancing to the regional championship... Majored in kinesiology... Son of Charles Nzams and Helen Nso... Father, Charles, is a FIFA soccer scout... Last name pronounced "Emm-Boo"... Born March 28, 1993.

#### YEAR-BY-YEAR STATS

DEFEI									
Year	Team	G	GS	Tack	Solo	Sack	PD	FF	FR
2015	Atl	2			1		0	0	0
Career		2	0	4	1	0	7	0	0

\*Tackle stats according to STATS, LLC

## **RONALD PATRICK**

6-1 // 310 1st NFL Season // South Carolina

#### DOB: Nov. 1, 1991 // Cocoa (Fla.) H.S.

#### TRANSACTIONS

Originally entered the NFL with the Dallas Cowboys as a college free agent on May 12, 2014... Released by the Cowboys on August 30, 2014... Signed to the Cowboys practice squad on August 31, 2014... Released from the Cowboys' practice squad on September 30, 2014... Signed to the Pittsburgh Steelers' practice squad on December 17, 2014... Signed with the Carolina Panthers on May 11, 2015... Waived by the Panthers on June 17, 2015... Signed with the Cowboys on July 28, 2015... Waived by the Cowboys on September 5, 2015... Signed to the Cowboys' practice squad on September 16, 2015... Released from the Cowboys' practice squad on September 29, 2015... Signed to the Cleveland Browns' practice squad on October 3, 2015... Released from the Browns' practice squad on December 1, 2015... Signed to the Buffalo Bills' practice squad on December 9, 2015... Re-signed with the Bills on January 5, 2016... Waived by the Bills on May 2, 2016... Signed with the Tennessee Titans on July 29, 2016... Waived by the Titans on September 2, 2016... Signed to the Titans' practice squad on September 5, 2016... Released from the Titans' practice squad on September 13, 2016... Signed to the Washington Redskins' practice squad on September 21, 2016.

#### YEAR-BY-YEAR

#### 2016 (BILLS/TITANS/REDSKINS)

Waived by the Bills in May... Signed with the Titans during training camp but was waived during final cuts... Spent a week on the Titans' practice squad... Signed to the Redskins' practice squad in Week 3.

#### 2015 (PANTHERS/COWBOYS/BROWNS/BILLS)

Spent a month with the Panthers in the offseason... Joined the Cowboys early in training camp... Completed stints on the practice squads of the Cowboys, Browns and Bills during the season.

#### 2014 (COWBOYS/STEELERS)

Waived by the Cowboys during final cuts... Spent a month on the Cowboys' practice squad early in the season... Signed to the Steelers' practice squad on Dec. 17.

#### COLLEGE

Played collegiately at South Carolina from 2010-13, appearing in 38 games with 25 starts... Was a second-year starter at right guard as a senior, starting all 12 games in which he played... Moved into the starting lineup for the first time in his career as a junior and started 13 games at right guard, joining senior center T.J. Johnson as the only two offensive lineman to start every game... As a sophomore, moved back to guard in the spring after spending the 2010 season as the backup center. Played in 10-of-13 games.... Saw limited action as a reserve offensive lineman as a freshman, playing in three contests.

#### PERSONAL

Attended Cocoa (Fla.) H.S., where he was a three-year starter at guard... Helped his team to a 14-0 record and the 3A title as a senior and earned All-Space Coast first-team honors and was named first-team all-state by SunStateFootball. com... As a junior, helped his team to the 3A state title and a 14-1 season and was named to the first-team All-Space Coast and was a third-team all-state selection... Rated as the nation's 136th-best offensive guard by Scout.com and as the nation's 136th-ranked offensive guard by ESPN.com... Was on the school's basketball squad that went 30-3 and claimed the 4A state title as a junior... Earned degree in criminal justice from South Carolina... Born Nov. 1, 1991.



## **DASHAUN PHILLIPS**

5-11 // 190 2nd NFL Season // Tarleton State

DOB: Jan. 3, 1991 // Duncanville (Texas) H.S.

#### MILESTONES

NFL debut: 11/29/15 (vs. NYG)

#### TRANSACTIONS

Originally entered the NFL with the Dallas Cowboys as a college free agent on May 12, 2014... Waived by the Cowboys on August 28, 2014... Signed to the New York Jets' practice squad on October 7, 2014... Waived by the Jets on September 5, 2015... Signed to the Washington Redskins' practice squad on September 15, 2015... Signed to the Redskins' active roster on November 27, 2015... Waived by the Redskins on November 12, 2016... Signed to the Redskins' active roster on December 15, 2016... Signed to the Redskins active roster on December 2, 2016... Waived by the Redskins on December 5, 2016... Signed to the Redskins on December 7, 2016... Signed to the Redskins on December 7, 2016... Signed to the Redskins' practice squad on December 7, 2016... Signed to the Redskins' practice squad on December 7, 2016... Signed to the Redskins' practice squad

#### YEAR-BY-YEAR

#### 2016 (REDSKINS)

Recorded two tackles (one solo) in a start at nickel corner vs. PIT (9/12)... Posted a career-high four tackles (three solo) and registered his first career fumble recovery vs. DAL (9/18)... Contributed on defense and special teams in a win at NYG (9/25)... Inactive in Weeks 4-8... Waived in Week 10 but signed to the practice squad the following week... Promoted to active roster in Week 13... Inactive at ARI (12/4).

#### 2015 (JETS/REDSKINS)

Appeared in six regular season games and one postseason game, all with Washington... Spent the offseason with the Jets before being waived on Sept. 5... Signed to the Redskins' practice squad in Week 2... Signed to the Redskins' active roster in Week 12 and made his NFL debut on special teams in a win vs. NYG (11/29)... Made a special teams tackle vs. DAL (12/7)... Contributed on special teams at CHI (12/13), vs. BUF (12/20) and at PHI (12/26)... Made a solo tackle at DAL (1/3) prior to exiting the game with a neck injury... Played on special teams in NFC Wild Card Round vs. GB (1/10).

#### 2014 (COWBOYS/JETS)

Joined the Cowboys as a college free agent... Waived Aug. 28... Signed to the Jets' practice squad in October.

#### COLLEGE

Played collegiately at Division II Tarleton State from 2010-13, compiling 175 career tackles (110 solo), 12 interceptions (including one returned for touchdown) and three forced fumbles... Earned First-Team All-Lone Star Conference honors as a senior, posting 50 tackles and seven pass breakups... Was a Don Hansen First Team All-Super Region Four selection... Recorded 32 tackles and an interception as a junior in 2012... Led the conference and team with seven interceptions and 15 passes defensed during his redshirt sophomore season in 2011... Registered three interceptions, including one he returned for a touchdown, as a redshirt freshman in 2010.

#### PERSONAL

Attended Duncanville (Texas) H.S., where he was named the school's Most Valuable Player as a defensive back... Led team in interceptions as a junior with six... Named academic all-district... Named first team all-district as a junior and senior... Tabbed as Defensive Back of the Year in District 8-5A in 2008... Member of District Championship team in 2008... Lettered three years in both football and track... Named team captain as a senior... Son of Cassandra Phillips... Has four siblings, Zion, Asia, Tara, and Jack... Majored in kinesiology... Born Jan. 3, 1991.

#### YEAR-BY-YEAR STATS

#### DEFENSE

Year	Team	G	GS	Tack	Solo	Sack	INT	PD	
2015	Was	6	0	1	1	0	0	0	
2016	Was	З	2	6	4	0	0	0	
Career		9	2	7	5	0	0	0	

\*Tackle stats according to STATS, LLC

ADDITIONAL

FF-FR: 0-1 in 2016

POSTS	EASON	1							
Year	Team	G	GS	Tack	Solo	Sack	INT	PD	
2015	Was	1	0	Ο	0	Ο	0	0	
Career		1	0	0	0	0	0	0	

## SHAK RANDOLPH

6-3 // 213 Rookie // SMU

#### DOB: Feb. 14, 1994 // Midway H.S. (Waco, Texas)

#### TRANSACTIONS

Originally entered the NFL with the Kansas City Chiefs on May 6, 2016... Waived by the Chiefs on September 3, 2016... Signed to the Chiefs' practice squad on September 5, 2016... Released from the Chiefs' practice squad on September 6, 2016... Signed to the Washington Redskins' practice squad on December 13, 2016.

#### YEAR-BY-YEAR

#### 2016 (CHIEFS/REDSKINS)

Spent the offseason with the Chiefs as a college free agent... Waived on Sept. 3... Signed to the practice squad on Sept. 5 but was released a day later... Joined the Redskins' practice squad in Week 15.

#### COLLEGE

Played in 40 games with 27 starts in four seasons at SMU. Recorded 100 tackles and 15 passes defensed as a Mustang... Compiled 39 tackles as a senior in 2015... Amassed 17 tackles and eight passes defensed in 2014... Second-best season at SMU came in 2013, when he recorded 37 tackles, three passes defensed and and one tackle for loss... Named to the C-USA All-Freshman Team in 2012, a year in which he had 17 tackles and four passes defensed as well as two fumble recoveries.

#### PERSONAL

Attended MIdway H.S. in Waco, Texas, where he earned allstate honorable mention as a senior... Notched 71 tackles, two interceptions and two forced fumbles as a senior... A two-time All-District pick... Team captain... Named a threestar recruit by three different publications coming out of high school... Two-time Academic All-State selection... A two-year basketball letterwinner and three-year track letterman... Three-time Regional qualifier in the triple jump and 2011 UIL State Bronze Medalist in the triple jump... Born Feb. 14, 1994.



## WES SAXTON

6-4 // 235 1st NFL Sea<u>son // South Alabama</u>

DOB: Aug. 13, 1993 // Hueytown (Ala.) H.S.

#### MILESTONES

NFL debut: 10/4/15 (at MIA)

#### TRANSACTIONS

Originally entered the NFL with the New York Jets as a college free agent on May 8, 2015... Waived by the Jets on September 5, 2015... Signed to the Jets' practice squad on September 6, 2015... Signed to the Jets' active roster on October 2, 2015... Waived by the Jets on October 12, 2015... Signed to the Jets' practice squad on October 14, 2015... Waived by the Jets on September 3, 2016... Signed to the Washington Redskins' practice squad on September 5, 2016.

#### YEAR-BY-YEAR

#### 2016 (JETS/REDSKINS)

Spent the offseason with the Jets but was waived during final cuts... Signed to the Redskins' practice squad prior to Week 1.

#### 2015 (JETS)

Signed to the Jets' practice squad after final cuts... Signed to the active roster on Oct. 2 and made his NFL debut at MIA (10/4)... Waived on Oct. 12 and spent the rest of the season on the team's practice squad.

#### COLLEGE

Finished his collegiate career at South Alabama after playing at Itawamba (Miss.) Community College... Caught 2D passes for 155 yards in 12 games as a senior in 2014... Named firstteam All-Sun Belt Conference as a junior in 2013. Started all 12 games, tying for the team lead with 5D catches while recording 635 yards, both career highs... Played all 12 games with six starts as a sophomore in 2012. Led Jaguar tight ends with 26 receptions, ranking fifth on the team overall, and gained 336 receiving yards... In his only season at Itawamba, caught 10 passes for 137 yards and a touchdown to earn second-team Mississippi Association of Community and Junior Colleges (MACJC) all-state honors.

#### PERSONAL

Attended Hueytown (Ala.) H.S., where he helped the Golden Gophers to the quarterfinals of the state 5A playoffs en route to a 10-2 finish... Majored in interdisciplnary studies... Son of William Sr. and Aretha Saxton... Cousin of former Alabama running back Tony Nathan, who played with the Miami Dolphins from 1979-87... Born Aug. 13, 1993, in Birmingham, Ala.

RECE	VING							
Year	Team	GP	GS	Rec	Yds	Avg	Lg	TD
2015	LYN	1	0	0	0	-	-	0
Career		1	0	0	0	-	-	0



'YE SMITH

6-0 // 195 2nd NFL Season // Towson

DOB: May 3, 1993 // Wakefield H.S. (Raleigh, N.C.)

MILESTONES

NFL debut: 9/27/15 (vs. CHI)

#### TRANSACTIONS

Originally selected by the Seattle Seahawks in the fifth round (170th overall) of the 2015 NFL Draft... Waived by the Seahawks on September 3, 2016... Signed to the Seahawks' practice squad on September 8, 2016... Released from the Seahawks' practice squad on September 20, 2016... Signed to the Washington Redskins' practice squad on September 27, 2016.

#### YEAR-BY-YEAR

#### 2016 (SEAHAWKS/REDSKINS)

Spent the offseason with the Seahawks but was waived during final cuts... Spent two weeks on the Seahawks' practice squad... Joined the Redskins' practice squad in Week 4.

#### 2015 (SEAHAWKS)

Played in four games in his rookie season... Made NFL debut in Week 3 vs. CHI (9/27)... Also saw time vs. DET (10/5), vs. CLE (12/20) and vs. STL (12/27).

#### COLLEGE

Played collegiately at Towson from 2011-14, starting 42 of the 50 career games in which he played... Recorded 312 tackles, fifth most in school history. Also recorded five interceptions, including one returned for a touchdown, along with 28 pass break-ups, four sacks, five forced fumbles and two fumble recoveries... Started all 12 games as a senior, recording 85 tackles and earning first-team All-CAA and AP FCS All-American honors... Named second-team All-CAA as a junior, starting 15-of-16 games and recording 103 tackles, one sack, two interceptions, 12 pass breakups, two forced fumbles and one fumble recovery... Started all 11 games as a sophomore and was named third-team All-CAA with 75 tackles and an interception... Appeared in 11 games as a freshman and started in four games.

#### PERSONAL

Attended Wakefield H.S. in Raleigh, N.C., where he helped the Wolverines post a 10-3 record and reach the second round of the playoffs as a senior... Played wide receiver and cornerback and served as a kick returner, earning first-team All-Cap 8 honors... Made 88 tackles with four interceptions in 2010. Also broke up eight passes and made three tackles for loss... Caught 16 passes for 307 yards and three touchdowns. Accumulated 515 yards as kick and punt return specialist... Majored in sports management... Son of Willie Frederick and Keyya Frederick. Has one brother and two sisters... Born on May 3, 1993.

#### YEAR-BY-YEAR STATS

DEFE	NSE								
Year	Team	G	GS	Tack	Solo	Sack	INT	PD	
2015	Sea	4	D	0	0	O	0	0	
Career		4	0	0	0	0	0	0	

\*Tackle stats according to STATS, LLC



## **KENDAL THOMPSON**

WR 6-2 // 192 Rookie // Utah

#### DOB: May 14, 1992 // Southmoore H.S. (Oklahoma City, Okla.)

#### TRANSACTIONS

Originally entered the NFL with the Washington Redskins as a college free agent on July 27, 2016... Waived on September 3, 2016... Signed to the Redskins' practice squad on September 4, 2016.

#### COLLEGE

Played collegiately at Utah (2014-15) and Oklahoma (2011-13), appearing in 13 career games primarily as a quarterback at the two schools.. Played three games at quarterback and lined up at receiver in the Las Vegas Bowl as a senior at Utan in 2015. Went 28-of-36 passing for a 132.7 passing efficiency with one touchdown in addition to adding 19 rushes for 55 yards and two touchdowns... Played in seven games with two starts at Utah in 2014 before a season-ending injury. Completed 32-of-52 pass attempts for 324 yards and two touchdowns while also rushing 56 times for 192 yards and one touchdown... Spent first three seasons at Oklahoma. Played in two games for Oklahoma in 2013 after returning from a preseason foot injury, completing 4-of-13 passes for 64 yards and a touchdown... Did not play in 2012 and redshirted in 2011.

#### PERSONAL

Attended Southmoore H.S. in Oklahoma City, Okla., where he earned Under Armour All-American honors... Earned the 2011 Franklin D. Watkins Memorial Trophy Award, recognizing outstanding achievement in athletics, scholastics and community service by an African-American male high school senior... Limited by injury to three games as a senior... Threw for 2,793 yards (166-of-259) and 29 touchdowns as a junior in 2009. Also rushed for 466 yards and 10 touchdowns (134 carries) as a junior... Second-team all-state honoree by The Oklahoman... Rated the No. 3 player in Oklahoma by Rivals. com and the No. 21 quarterback in the country... Attended the Elite 11 Quarterback Camp and won the award for Best Attitude... Received bachelor's degree in communications from Oklahoma in 2014 and a second degree in educational psychology from Utah in December 2015... Son of Charles and Kori Thompson. Father played guarterback at Oklahoma from 1987-88... Member of the Kiowa Tribe of Oklahoma (mother, Kori, is half-Kiowa)... Born May 14, 1992.

## ISAIAH WILLIAMS

6-3 // 295 Rookie // Akron



DOB: May 5, 1993 // John Adams H.S. (Cleveland, Ohio)

#### TRANSACTIONS

Originally entered the NFL with the Washington Redskins as a college free agent on August 3, 2016... Waived on September 3, 2016... Signed to the Redskins' practice squad on September 4, 2016.

#### COLLEGE

Played collegiately at Akron from 2011-15, appearing in 45 career games for the Zips... Appeared in 10 games on the offensive line as a senior in 2015, helping the offense average 164.2 rushing yards per game... Played in 12 contests on the offensive line as a junior in 2014... Played in one game in 2013 before taking a redshirt. Spent the year transitioning from the defensive line to the offensive line... Appeared in 11 games as a defensive lineman as a sophomore in 2012. Recorded 13 tackles... Played in 11 games on the defensive line as a freshman in 2011 and was credited with 13 tackles.

#### PERSONAL

Attended John Adams H.S. in Cleveland, where he was a three-year starter and an all-state team selection... As a senior, posted 30 tackles (18 solo), seven tackles for loss and five sacks... Named to the East-West All Star Game... Also participated in basketball and track... Son of Michael Williams and Peppi Johnson. Has two siblings, Aiesha and Rajah... Born May 5, 1993.

# 2016 GAME SUMMARIES

#### STEELERS 38, REDSKINS 16

LANDOVER, Md. – The Washington Redskins fell to the Pittsburgh Steelers, 38-16, in front of an announced crowd of 79,124 people at FedEx-Field in Week 1.

The Redskins opened the season on Monday Night Football for the 11th time since the introduction of the broadcast package in 1970. It was also the team's third straight opener against an AFC opponent, marking the first time the team opened with AFC opponents in three straight seasons since the formation of conferences following the 1970 AFL-NFL merger.

Washington ran out to an early 6-0 lead on two field goals by kicker Dustin Hopkins in the first quarter. Facing a fourth-and-1 at the Washington 29-yard line early in the second quarter, Steelers Head Coach Mike Tomlin opted to go for it, as quarterback Ben Roethlisberger connected with Antonio Brown for a 29-yard score to take the lead.

The Steelers added two more passing touchdowns and a field goal before the Redskins responded with 10 points on a Hopkins field goal and a one-yard Chris Thompson touchdown run in the second half to cut the Steelers' lead to eight points. However, the Steelers put the game away with two fourth quarter drives culminating in rushing touchdowns by running back DeAngelo Williams.

The game marked the end of a couple of noteworthy streaks for quarterback Kirk Cousins. With a third quarter interception on his 21st pass attempt of the game, Cousins snapped a streak of 252 consecutive regular season pass attempts at FedExField without an interception, dating back to Week 1 of the 2015 season. The streak – which extends to 298 consecutive attempts when including postseason play – was the longest streak of consecutive home pass attempts without an interception in team history.

The game was also Cousins' first without a passing touchdown since assuming the starting role prior to the 2015 season. His streak of consecutive games with a touchdown pass ended at 17, including postseason play, which ranked as the second-longest in team history (23, Sonny Jurgensen).

TEAM	<b>QTR</b>	TIME	SCORING PLAY	DRIVE	PIT	WAS
WAS	1	5:56	D. Hopkins 31 yd. Field Goal	9-54, 3:24	0	3
WAS	1	1:08	D. Hopkins 40 yd. Field Goal	5-14, 2:38	0	6
PIT	2	10:10	A. Brown 29 yd. pass from B. Roethlisberger (C. Boswell kick)	11-75, 5:58	7	6
PIT	2	0:27	E. Rogers 3 yd. pass from B. Roethlisberger (C. Boswell kick)	14-67, 5:52	14	6
PIT	3	11:18	C. Boswell 46 yd. Field Goal	8-47, 3:42	17	6
PIT	3	7:01	A. Brown 26 yd. pass from B. Roethlisberger (C. Boswell kick)	5-75, 2:04	24	6
WAS	3	2:01	D. Hopkins 34 yd. Field Goal	9-52, 5:00	24	9
WAS	4	13:01	C. Thompson 1 yd. run (D. Hopkins kick)	7-77, 2:18	24	16
PIT	4	5:48	D. Williams 15 yd. run (C. Boswell kick)	13-73, 7:13	31	16
PIT	4	1:54	D. Williams 6 yd. run (C. Boswell kick)	6-45, 2:23	38	16

#### PASSING

Sept. 12, 2016

WAS: K. Cousins 30-43 329, 1 INT PIT: B. Roethlisberger 27-37 300, 3 TD, 1 INT

#### RUSHING

WAS: M. Jones 7-24, C. Thompson 4-23, K. Cousins 1-8 PIT: D. Williams 26-143 2 TD, F. Toussaint 3-6, B. Roethlisberger 1--2

#### RECEIVING

WAS: J. Reed 7-64, D. Jackson 6-102, J. Crowder 6-58, P. Garçon 6-51, C. Thompson 2-16, V. Davis 1-20, M. Jones 1-9, J. Doctson 1-9 PIT: A. Brown 8-126, E. Rogers 6-59, D. Williams 6-28, J. James 5-31, S. Coates 2-56

#### PUNT RETURNS

WAS: J. Crowder 1-17 PIT: None

#### **KICKOFF RETURNS**

WAS: W. Blackmon 1-29 PIT: F. Toussaint 1-18

#### SACKS

WAS: R. Kerrigan 1-12 PIT: None

#### COWBOYS 27, REDSKINS 23

LANDOVER, Md. – The Washington Redskins fell to the Dallas Cowboys, 27-23, in front of an announced crowd of 80,612 people at FedEx-Field in Week 2.

After facing an early 10-0 deficit, the Redskins rallied back to take a 17-13 lead on the first drive of the third quarter when quarterback Kirk Cousins connected witih wide receiver Jamison Crowder for an 11-yard touchdown. Ths score was the first of four lead changes in the second half.

The Cowboys responded with a six-yard touchdown run by quarterback Dak Prescott to take a 20-17 lead, but kicker Dustin Hopkins responded with two field goals in the third quarter to give Washington a 23-20 lead entering the fourth quarter. However, the Cowboys retook the lead for good on an 11-play, 80-yard drive culminating in a touchdown by former Redskins running back Alfred Morris.

For the game, Cousins completed 28-of-46 passes for 364 yards with one touchdown and one interception. The 300-yard game was the 14th of Cousins' career, including postseason play, tying him with Joe Theismann (14) for second-most in team history. The game snapped Cousins' streak of nine consecutive regular season games with a completion percentage of 65.0 or better, dating back to 2015. The streak was tied for the second-longest in the NFL since 1960, trailing only Joe Montana (10 in 1989).

Running back Matt Jones recorded his first rushing touchdown of the season, the fourth of his career, on a 14-yard run in the second quarter. The rushing touchdown was his first since Week 5 of the 2015 season at Atlanta.

The contest was safety DeAngelo Hall's 100th career regular season game with the Redskins, joining Darrell Green (295), Brig Owens (158), Pat Fischer (126), Ken Houston (112), Mark Murphy (109), Reed Doughty (107), Fred Smoot (101) and Todd Bowles (100) as the only defensive backs to play 100 regular season games for the team.

TEAM	<b>QTR</b>	TIME	SCORING PLAY	DRIVE	DAL	WAS
DAL	1	9:25	D. Bailey 22 yd. Field Goal	13-76, 5:35	3	0
DAL	1	1:39	E. Elliott 1 yd. run (D. Bailey kick)	9-94, 5:13	10	0
WAS	2	13:08	M. Jones 14 yd. run (D. Hopkins kick)	8-75, 3:31	10	7
DAL	2	4:34	D. Bailey 31 yd. Field Goal	10-43, 4:31	13	7
WAS	2	0:26	D. Hopkins 36 yd. Field Goal	12-56, 4:08	13	10
WAS	3	11:16	J. Crowder 11 yd. pass from K. Cousins (D. Hopkins kick)	8-75, 3:44	13	17
DAL	3	5:41	D. Prescott 6 yd. run (D. Bailey kick)	10-75, 5:35	20	17
WAS	3	2:06	D. Hopkins 29 yd. Field Goal	7-27, 3:35	20	20
WAS	3	0:04	D. Hopkins 22 yd. Field Goal	5-30, 1:35	20	23
DAL	4	4:45	A. Morris 4 yd. run (D. Bailey kick)	11-80, 5:50	27	23

#### PASSING

Sept. 18, 2016

WAS: K. Cousins 28-46 364, 1 TD, 1 INT DAL: D. Prescott 22-30 292

#### RUSHING

WAS: M. Jones 13-61 1 TD, K. Cousins 2-20, C. Thompson 2-1 DAL: E. Elliott 21-83 1 TD, 1 FUM, A. Morris 5-7 1 TD, L. Dunbar 3-6, D. Prescott 1-6 1 TD

#### RECEIVING

WAS: J. Crowder 6-39 1 TD, J. Reed 5-70, V. Davis 5-51, C. Thompson 3-57, D. Jackson 3-40, P. Garçon 2-25, J. Doctson 1-57, N. Paul 1-16, R. Grant 1-5, M. Jones 1-4

DAL: D. Bryant 7-102, C. Beasley 5-75, J. Witten 3-51, G. Swaim 2-29, L. Dunbar 2-26, E. Elliott 2-4, K. Smith 1-5

#### PUNT RETURNS

WAS: J. Crowder 2-30 DAL: L. Whitehead 1-7

#### **KICKOFF RETURNS**

WAS: C. Thompson 1-28, N. Paul 1-14 DAL: L. Whitehead 1-33, R. Smith 1-19

#### SACKS

WAS: T. Murphy 1.5-7.5, P. Smith 0.5-2.5, R. Kerrigan 0.5-1, R. Jean Francois 0.5-1 DAL: T. Crawford 1-8, J. Crawford 1-6

MetLife Stadium (East Rutherford, N.J.)

#### GAME 3 REDSKINS 29, GIANTS 27

**EAST RUTHERFORD**, N.J. – The Washington Redskins earned their first victory of the 2016 season with a 29-27 win against the New York Giants in front of an announced crowd of 78,368 people at MetLife Stadium in Week 3.

The back-and-forth affair featured six lead changes, including five in the second half alone. The Giants stormed out to a 14-3 first quarter lead, but three Dustin Hopkins field goals and a 44-yard touchdown pass from Kirk Cousins to DeSean Jackson allowed the Redskins to cut the score to 21-16 at halftime. On his touchdown reception, Jackson surpassed 8,000 career receiving yards in regular season play, becoming the ninth active player to reach the mark.

The Redskins took their first lead of the game in the third quarter when wide receiver Jamison Crowder took a screen pass 55 yards for a touchdown on third-and-15. On the play, Pro Bowl left tackle Trent Williams — who spent the majority of the second half at left guard following a rash of injuries to the Redskins' offensive line — erased two Giants defenders with a single block. As the two teams traded field goals and exchanged the lead, the Redskins made a number of key momentum-shifting plays in the second half.

Punter Tress Way hit cornerback Quinton Dunbar for a 31-yard gain on a fake punt on fourth-and-12, leading to a Hopkins field goal. Early in the fourth quarter, Dunbar later came up with a highlight reel, one-handed interception in the red zone to deny the Giants points. In doing so, Dunbar became the first member of the Redskins to record a reception and an interception in the same game since cornerback Champ Bailey on Dec. 24, 2000, vs. Arizona.

Trailing by one in the fourth quarter, the Redskins engineered a 10-play, 56-yard scoring drive featuring eight runs and culminating in a 37-yard go-ahead field goal by Hopkins, his team-record-tying fifth of the day. On the Giants' final possession, Su'a Cravens picked off Eli Manning, securing the win for Washington.

TEAM	<b>QTR</b>	TIME	SCORING PLAY	DRIVE	WAS	NYG
NYG	1	12:18	S. Vereen 1 yd. run (J. Brown kick)	3-29, 1:05	0	7
WAS	1	9:35	D. Hopkins 49 yd. Field Goal	7-29, 2:43	3	7
NYG	1	6:10	S. Shepard 23 yd. pass from E. Manning (J. Brown kick)	8-75, 3:25	3	14
WAS	1	0:25	D. Hopkins 33 yd. Field Goal	11-60, 5:45	6	14
WAS	2	8:34	D. Hopkins 45 yd. Field Goal	7-9, 3:58	9	14
NYG	2	4:12	0. Darkwa 2 yd. run (J. Brown kick)	8-75, 4:22	9	21
WAS	2	3:40	D. Jackson 44 yd. pass from K. Cousins (D. Hopkins kick)	2-75, 0:32	16	21
WAS	3	9:45	J. Crowder 55 yd. pass from K. Cousins (D. Hopkins kick)	3-50, 1:17	23	21
NYG	3	6:29	J. Brown 29 yd. Field Goal	9-64, 3:16	23	24
WAS	4	14:57	D. Hopkins 25 yd. Field Goal	15-68, 6:32	26	24
NYG	4	7:53	J. Brown 30 yd. Field Goal	9-58, 3:07	26	27
WAS	4	1:51	D. Hopkins 37 yd. Field Goal	10-56, 6:02	29	27

#### PASSING

WAS: K. Cousins 21-35 296 2 TD, T. Way 1-1 31 NYG: E. Manning 25-38 350 1 TD, 2 INT

#### RUSHING

WAS: M. Jones 17-65, C. Thompson 6-23, R. Kelley 4-7, K. Cousins 3-(-5) NYG: S. Vereen 11-67 1 TD, 1 FUM, O. Darkwa 10-53 1 TD

#### RECEIVING

WAS: D. Jackson 5-96 1 TD, P. Garcon 5-59, J. Crowder 4-78 1 TD, J. Reed 4-56, M. Jones 2-14, Q. Dunbar 1-31, C. Thompson 1-(-7) NYG: O. Beckham Jr. 7-121, S. Shepard 5-73 1 TD, V. Cruz 3-70, W. Tye 3-14, L. Donnell 3-11, S. Vereen 2-28, B. Rainey 1-24, O. Darkwa 1-9

#### PUNT RETURNS

WAS: J. Crowder 2-58, Q. Dunbar 1-0 1 FUM NYG: D. Harris 1-14

#### **KICKOFF RETURNS**

WAS: C. Thompson 1-25 NYG: D. Harris 1-14

#### SACKS

WAS: C. Baker 1-12, T. Murphy 1-1 NYG: D. Vernon 1-8, J. Pierre-Paul 1-6

Sept. 25, 2016

#### **REDSKINS 31, BROWNS 20**

LANDOVER, Md. – The Washington Redskins defeated the Cleveland Browns, 31-20, and earned their first home win of the season in front of an announced crowd of 76,249 people at FedExField in Week 4.

The Redskins shot out to an early 14-0 lead, capping each of the team's first two offensive possessions with touchdown passes to tight end Jordan Reed. The first touchdown pass of the game, an eight-yard pass from quarterback Kirk Cousins to Reed, came on Reed's 200th career reception. With the catch, Reed became the fastest tight end in NFL history to reach 200 career receptions, reaching the milestone in 38 career games and surpassing the mark set by Pro Football Hall of Famer Kellen Winslow, who did so in 39 career games.

The Browns responded in the second quarter, tying the game at 14-14 with a rushing touchdown by running back Isaiah Crowell and a passing touchdown from quarterback Cody Kessler to wide receiver Terrelle Pryor Sr. Kickers Dustin Hopkins and Cody Parkey traded field goals at the end of the second quarter, evening the score at 17-17 at the half.

The Redskins defense responded in the second half with three takeaways, the franchise's first three-takeaway second half since forcing four turnovers at Denver on Oct. 27, 2013. The Redskins trailed 20-17 entering the fourth quarter, but running back Chris Thompson scored on a five-yard reception and running Matt Jones capped a 117-yard rushing day with a one-yard touchdown plunge.

With the comeback, the Redskins recorded come-from-behind victories in the fourth quarter in consecutive games for the first time since Weeks 13-14 of the 2012 season.

TEAM	<b>QTR</b>	TIME	SCORING PLAY	DRIVE	CLE	WAS
WAS	1	7:40	J. Reed 8 yd. pass from K. Cousins (D. Hopkins kick)	12-75, 7:20	0	7
WAS	1	0:27	J. Reed 9 yd. pass from K. Cousins (D. Hopkins kick)	8-80, 4:14	0	14
CLE	2	9:33	I. Crowell 2 yd. run (C. Parkey kick)	12-81, 5:54	7	14
CLE	2	7:55	T. Pryor 9 yd. pass from C. Kessler (C. Parkey kick)	3-12, 1:25	14	14
WAS	2	2:29	D. Hopkins 49 yd. Field Goal	10-32, 5:26	14	17
CLE	2	0:00	C. Parkey 51 yd. Field Goal	7-42, 2:29	17	17
CLE	3	9:25	C. Parkey 45 yd. Field Goal	11-48, 5:35	20	17
WAS	4	10:39	C. Thompson 5 yd. pass from K. Cousins (D. Hopkins kick)	10-91, 5:28	20	24
WAS	4	4:25	M. Jones 1 yd. run (D. Hopkins kick)	4-39, 2:03	20	31

#### PASSING

Oct. 2. 2016

WAS: K. Cousins 21-27 183, 3 TD, 1 INT CLE: C. Kessler 28-40 223, 1 TD, 1 INT

#### RUSHING

WAS: M. Jones 22-117 1 TD, C. Thompson 3-24, R. Kelley 1-4 CLE: I. Crowell 15-112 1 TD, D. Johnson 9-53 1 FUM, C. Kessler 2-2, M. Johnson 1-2 1 FUM, T. Pryor 1-(-6)

#### RECEIVING

WAS: J. Reed 9-73 2 TD, P. Garçon 4-39, J. Crowder 2-21, M. Jones 2-21, C. Thompson 2-16 1 TD, V. Davis 1-8, D. Jackson 1-5 CLE: G. Barnidge 7-57, D. Johnson 6-31, T. Pryor 5-46, R. Louis 3-28, A. Hawkins 3-28, I. Crowell 3-22, M. Johnson 1-11

#### PUNT RETURNS

WAS: None CLE: D. Johnson 1-18, J. Poyer 1-2

#### KICKOFF RETURNS

WAS: C. Thompson 1-26 CLE: G. Atkinson 1-17

#### SACKS

WAS: T. Murphy 1-6 CLE: C. Johnson 2-17, B. Boddy-Calhoun 1-10

## GAME SUMMARIES

#### M&T Bank Stadium (Baltimore)

#### GAME 5 REDSKINS 16, RAVENS 10

**BALTIMORE** – The Washington Redskins defeated the Baltimore Ravens, 16-10, in front of an announced crowd of 71,318 people at M&T Bank Stadium in Week 5.

With the victory, the Redskins improved to 3-2 on the season and earned their first regular season win in the city of Baltimore since defeating the Baltimore Colts, 14-13, at Memorial Stadium on Oct. 23, 1955.

The Ravens opened the game with a nine-play, 75-yard touchdown drive to take a 7-0 lead less than five minutes into the contest. However, the Redskins' defense would stiffen the rest of way, holding the Ravens to 10 points during the contest, the Redskins' fewest points allowed since Week 2 of the 2015 season.

Wide receiver Jamison Crowder scored his first career punt return for touchdown on an 85-yard return in the first quarter. The punt return for touchdown was the Redskins' first since Oct. 26, 2008, when Santana Moss returned a punt 80 yards for a touchdown at Detroit. Crowder's touchdown snapped a streak of 124 regular season games without a punt return for touchdown for the Redskins, which had been the longest active streak in the NFL. However, swirling winds resulted in a missed PAT, leaving the score at 7-6 in favor of the Ravens.

After a 21-yard touchdown pass from Kirk Cousins to Pierre Garcon gave the Redskins the lead early in the second half, the game swung in later in the third quarter when Ravens linebacker C.J. Mosley intercepted a pass by quarterback Kirk Cousins and raced toward the end zone, only to fumble the ball for a touchback at the goal line. The Redskins responded with an 11-play field goal drive to pushed their lead to six.

The Ravens mounted a final drive that appeared to end with receiver Breshad Perriman hauling in a 23-yard touchdown pass with 30 seconds remaining. However, an official review revealed that Perriman's second foot landed out of bounds, erasing the score and allowing the Redskins to force a game-winning turnover on downs three plays later.

TEAM	<b>QTR</b>	TIME	SCORING PLAY	DRIVE	WAS	BAL
BAL	1	10:13	C. Gillmore 7 yd. pass from J. Flacco (J. Tucker kick)	9-75, 4:47	0	7
WAS	1	4:52	J. Crowder 85 yd. punt return (kick failed)	-	6	7
BAL	2	14:56	J. Tucker 31 yd. Field Goal	12-71, 4:56	6	10
WAS	3	8:28	P. Garçon 21 yd. pass from K. Cousins (D. Hopkins kick)	3-50, 1:33	13	10
WAS	З	0:14	D. Hopkins 37 yd. Field Goal	11-72, 5:55	16	10

#### PASSING

WAS: K. Cousins 29-41 260, 1 TD, 1 INT BAL: J. Flacco 30-46 210, 1 TD, J. Tucker 0-1

#### RUSHING

WAS: M. Jones 14-31, R. Kelley 3-18, C. Thompson 2-12 BAL: T. West 11-95, J. Allen 4-18, K. Dixon 1-6, J. Flacco 3-(-1)

#### RECEIVING

WAS: P. Garçon 5-56 1 TD, J. Reed 8-53, D. Jackson 3-35, J. Crowder 3-35, C. Thompson 4-33, M. Jones 2-25, V. Davis 3-15, R. Ross 1-8 BAL: M. Wallace 7-63, D. Pitta 7-59, S. Smith 3-29, C. Gillmore 4-28 1 TD, K.Juszczyk 3-20, B. Perriman 2-11, K. Dixon 1-6, J. Allen 1-0, T. West 2-(-6)

#### **PUNT RETURNS**

WAS: J. Crowder 2-89 1 TD BAL: D. Hester 1-0

#### KICKOFF RETURNS

WAS: W. Blackmon 1-45 BAL: D. Hester 1-19

SACKS

WAS: Z. Hood 1-8, R. Kerrigan 1-6, T. Garvin 0.5-4, T. Murphy 0.5-4 BAL: T. Suggs 1-10

#### Oct. 16, 2016

#### GAME 6

FedExField (Landover, Md.)

#### **REDSKINS 27, EAGLES 20**

**LANDOVER, Md.** – The Washington Redskins earned their fourth consecutive victory with a 27-20 win against the Philadelphia Eagles in front of an announced crowd of 78,934 people at FedExField in Week 6. With the victory, the Redskins improved to 4-2 through six games for the first time since 2008.

The Redskins dominated the Eagles in total yardage, 493-239. The Redskins took an early 14-0 lead on touchdown passes from Kirk Cousins to Jamison Crowder and Kirk Cousins. However, the Eagles tied the game at 14-14 without the benefit of an offensive play, scoring on an 86-yard kickoff return for touchdown by Wendell Smallwood and a 64-yard interception return for touchdown by Malcolm Jenkins.

The two Philadephia scores led to an odd stretch in which the Redskins ran 39 consecutive plays from scrimmage across the second and third quarters without Philadelphia running an offensive play (excluding a kneeldown to end the first half). According to the Elias Sports Bureau, it was the first such streak of 35-plus plays (excluding kneeldowns) in the last 25 years. One hour and 16 minutes of real time elapsed between offensive snaps for Philadelphia.

The Redskins asserted their will offensively throughout the contest. Washington gained a season-high 493 yards, the team's most since accruing 510 yards vs. New Orleans in Week 10 of the 2015 season. The team tallied 230 rushing yards, its largest rushing total since Week 17 of the 2012 season vs. Dallas (274). Running back Matt Jones recorded a career-high 135 yards on 16 carries with one touchdown, sealing the victory with a career-long 57-yard run on the game's final drive.

Washington got to Eagles rookie quarterback Carson Wentz early and often, sacking him on the game's first offensive play as part of the team's five sacks on the day. In total, the Redskins held the Eagles to 239 yards, the fewest allowed by the Redskins since holding St. Louis to 213 yards in Week 2 of the 2015 season. The Redskins also held the Eagles to 94 rushing yards, snapping a streak of five consecutive games allowing 100-plus rushing yards this season.

With the win, the Redskins earned a fourth consecutive victory against the Eagles, their first four-game winning streak in the series since the 1985-87 seasons. They also secured their first three-game home winning streak vs. Philadelphia since the 1997-99 seasons.

TEAM	<b>QTR</b>	TIME	SCORING PLAY	DRIVE	PHI	WAS
WAS	1	0:51	J. Crowder 16 yd. pass from K. Cousins (D. Hopkins kick)	3-71, 1:31	0	7
WAS	2	7:48	V. Davis 13 yd. pass from K. Cousins (D. Hopkins kick)	9-90, 5:31	0	14
PHI	2	7:37	W. Smallwood 86 yd. kickoff return (C. Sturgis kick)	-	7	14
PHI	2	3:55	M. Jenkins 64 yd. interception return (C. Sturgis kick)	-	14	14
WAS	2	0:06	M. Jones 1 yd. run (D. Hopkins kick)	13-75, 3:49	14	21
WAS	3	8:40	D. Hopkins 32 yd. Field Goal	12-65, 6:20	14	24
PHI	4	12:56	C. Sturgis 38 yd. Field Goal	9-70, 3:50	17	24
WAS	4	9:43	D. Hopkins 50 yd. Field Goal	7-58, 3:13	17	27
PHI	4	5:20	C. Sturgis 28 yd. Field Goal	8-69, 4:23	20	27

#### PASSING

WAS: K. Cousins 18-34 263, 2 TD, 1 INT PHI: C. Wentz 11-22 179

#### RUSHING

WAS: M. Jones 16-125 1 TD, R. Kelley 5-59, C. Thompson 9-37, K. Cousins 2-8, J. Crowder 1-[-9] PHI: R. Mathews 9-60, D. Sproles 4-20, W. Smallwood 4-6, K. Barner 2-6, C. Wentz 2-2

#### RECEIVING

WAS: P. Garçon 6-77, D. Jackson 4-55, J. Crowder 3-52 1 TD, C. Thompson 3-29, V. Davis 2-50 1 TD PHI: J. Matthews 3-75, N. Agholor 3-34, D. Green-Beckham 1-23, Z. Ertz 1-22, W. Smallwood 1-14, T. Burton 1-7, D. Sproles 1-4

#### PUNT RETURNS

WAS: J. Crowder 3-13 PHI: D. Sproles 3-31

#### **KICKOFF RETURNS**

WAS: C. Thompson 2-34, W. Blackmon 1-18 PHI: W. Smallwood 1-86 1 TD, J. Huff 1-25

#### SACKS

WAS: R. Kerrigan 2-12, R. Jean Francois 1-9, W. Blackmon 1-4, T. Murphy 0.5-4.5, P. Smith 0.5-4.5 PHI: None

#### LIONS 20, REDSKINS 17

**DETROIT** – The Washington Redskins lost to the Detroit Lions, 20-17, in front of an announced crowd of 60,461 people at Ford Field in Week 7.

The defeat snapped a four-game winning streak this season and also marked the team's first road loss since Week 11 of the 2015 season. The Redskins gained 417 yards of offense in the contest, exceeding 400 yards for a second straight game.

The teams entered halftime tied, 3-3. Halfway through the third quarter, the Lions scored the first touchdown of the game on a 1-yard touchdown run by running back Zach Zenner. The touchdown snapped the Redskins' streak of nine consecutive quarters without allowing an offensive touchdown. The Redskins went 152:53 between offensive touchdowns allowed (55:13 at Baltimore, 60:00 vs. Philadelphia and 37:40 at Detroit). The touchdown was also the first allowed by the Redskins in the second half of a game since Week 3 against the New York Giants.

After a Matt Prater field goal early in the fourth quarter pushed the Lions' lead to 10 points, the Redskins responded with running back Robert Kelley's first career touchdown on a 1-yard reception. Late in the quarter, quarterback Kirk Cousins kept the ball on a read option and scampered a career-long 19 yards for a go-ahead touchdown with 1:05 remaining. However, Lions quarterback Matthew Stafford engineered a six-play, 75-yard drive in the final minute, hitting wide receiver Anguan Boldin for an 18-yard touchdown with 0:16 to play.

Wide receiver Jamison Crowder recorded seven receptions for 108 yards, both season highs. The 100-yard receiving performance was the second of Crowder's career and his first since Week 17 of the 2015 season. Tight end Vernon Davis (6,064) became the 13th tight end in NFL history to record 6,000 career receiving yards on a 22-yard reception in the first quarter.

TEAM	QTR	TIME	SCORING PLAY	DRIVE	WAS	DET
DET	2	9:37	M. Prater 43 yd. Field Goal	10-55, 5:43	0	3
WAS	2	0:00	D. Hopkins 38 yd. Field Goal	10-51, 3:17	3	3
DET	3	7:20	Z. Zenner 1 yd. run (M. Prater kick)	7-86, 2:53	3	10
DET	4	13:10	M. Prater 27 yd. Field Goal	10-53, 5:12	3	13
WAS	4	8:20	R. Kelley 1 yd. pass from K. Cousins (D. Hopkins kick)	9-75, 4:50	10	13
WAS	4	1:05	K. Cousins 19 yd. run (D. Hopkins kick)	9-76, 4:15	17	13
DET	4	0:16	A. Boldin 18 yd. pass from M. Stafford (M. Prater kick)	6-75, 0:49	17	20

#### PASSING

Oct. 23. 2016

WAS: K. Cousins 30-39 301, 1 TD DET: M. Stafford 18-29 266, 1 TD

#### RUSHING

WAS: C. Thompson 12-73, M. Jones 10-27 1 FUM, K. Cousins 3-19 1 TD, 1 FUM, R. Kelley 4-15 DET: J. Forsett 8-33, M. Stafford 2-32, Z. Zenner 9-29 1 TD

#### RECEIVING

WAS: J. Crowder 7-108, C. Thompson 7-40, V. Davis 6-79, D. Jackson 5-35, P. Garçon 2-22, N. Paul 1-11, R. Grant 1-5, R. Kelley 1-1 1 TD DET: G. Tate 6-93, M. Jones 4-94, A. Boldin 3-28 1 TD, C. Harbor 2-16, J. Forsett 2-15, A. Roberts 1-20

#### PUNT RETURNS

WAS: W. Blackmon 1-16 DET: None

#### **KICKOFF RETURNS**

WAS: None DET: None

SACKS

WAS: R. Kerrigan 1-8, P. Smith 1-6, T. Murphy 1-2 DET: A. Bryant 1-9, R. Bush 1-9

#### **REDSKINS 27, BENGALS 27**

**LONDON** – The Washington Redskins tied the Cincinnati Bengals, 27-27, in front of an announced crowd of 84,488 people at Wembley Stadium in London in Week 8. The game marked the Redskins' European regular season debut. It was the Redskins' second regular season game outside the United States all-time, joining the team's 2011 contest against the Buffalo Bills in Toronto.

The international stage illuminated an entertaining contest between cross-conference foes, albeit one that ended without resolution. The tie was the Redskins' 28th all-time but only their second since the NFL adopted overtime in 1974. The game marked the Redskins' first tie since Nov. 23, 1997, when the team tied the New York Giants, 7-7.

Washington opened the game with a methodical 15-play, 80-yard drive culminating in the first touchdown run of running back Robert Kelley's career. The Redskins outgained the Bengals, 226-82, in the first half but led only 10-7 at the break.

The Bengals scored the first 14 points of the second half to take a 10-point lead late in the third quarter. However, Cousins connected on touchdown passes to Jordan Reed and Jamison Crowder to retake the lead. Cincinnati responded with a six-play touchdown drive of their own. Eventually, the Redskins would send the game to overtime with a 40-yard field goal by Dustin Hopkins with 1:07 remaining and a late stop of the Bengals.

The seesaw affair continued in overtime. The teams traded punts on their first possessions of the extra frame. Cousins then drove the Redskins 62 yards in eight plays, but after a Cincinnati timeout, a potential game-winning field goal for the Redskins sailed wide left. However, with the Bengals driving with a chance to win, defensive lineman Chris Baker forced an Andy Dalton fumble that was recovered by defensive end Anthony Lanier II, who was making his NFL debut. A Redskins hail mary attempt on the final play landed out of bounds, sealing the 27-27 draw overseas.

The Redskins recorded 546 yards of offense, the fourth-most by the team in records dating back to 1950. It was the team's largest offensive output since a 559-yard effort vs. Atlanta on Nov. 10, 1991. The Redskins tied a team record by reaching 400 yards of offense for a third consecutive game.

Cousins completed 38-of-56 passes for 458 yards with two touchdowns and one interception. Cousins' 38 completions set a team record, and his career-high 458 passing yards were the second-most in a single game in team history, trailing only Brad Johnson's 471-yard performance on Dec. 26, 1999. The game was the second 400-yard passing game of Cousins' career, tying him with Mark Rypien and Sonny Jurgensen for the most 400-yard passing games in team history.

TEAM	<b>QTR</b>	TIME	SCORING PLAY	DRIVE	WAS	CIN
WAS	1	7:38	R. Kelley 4 yd. run (D. Hopkins kick)	15-80, 7:22	7	0
CIN	1	3:51	G. Bernard 8 yd. run (M. Nugent kick)	7-36, 3:47	7	7
WAS	2	8:16	D. Hopkins 20 yd. Field Goal	9-77, 4:04	10	7
CIN	3	10:42	T. Eifert 15 yd. pass from A. Dalton (kick failed)	11-75, 4:18	10	13
CIN	3	5:15	A. Dalton 1 yd. run (M. Nugent kick)	10-64, 3:58	10	20
WAS	3	3:02	J. Reed 23 yd. pass from K. Cousins (D. Hopkins kick)	5-91, 2:13	17	20
WAS	4	9:30	J. Crowder 33 yd. pass from K. Cousins (D. Hopkins kick)	7-83, 4:18	24	20
CIN	4	6:54	J. Hill 1 yd. run (M. Nugent kick)	6-75, 2:36	24	27
WAS	4	1:07	D. Hopkins 40 yd. Field Goal	10-45, 2:08	27	27

#### PASSING

WAS: K. Cousins 38-56 458, 2 TD, 1 INT CIN: A. Dalton 27-42 284, 1 TD, 1 INT

#### RUSHING

WAS: R. Kelley 21-87 1 TD, C. Thompson 7-14, K. Cousins 3-(-1) CIN: J. Hill 20-76 1 TD, G. Bernard 11-52 1 TD, A. Dalton 4-21 1 TD, 1 FUM, T. Boyd 1-3

#### RECEIVING

WAS: J. Crowder 9-107 1 TD, J. Reed 9-99 1 TD, P. Garçon 6-67, V. Davis 5-93, C. Thompson 5-27, D. Jackson 3-48, R. Grant 1-17 CIN: A. Green 9-121, T. Eifert 9-102 1 TD, T. Boyd 5-38, G. Bernard 1-14, B. LaFell 1-6, T. Kroft 1-6, J. Hill 1-(-3)

#### PUNT RETURNS

WAS: J. Crowder 2-23 CIN: A. Jones 2-2, A. Erickson 1-7

#### **KICKOFF RETURNS**

WAS: C. Thompson 3-53, M. Harris 1-17 CIN: A. Erickson 1-65

#### SACKS

WAS: C. Baker 1-9, R. Kerrigan 1-8, S. Cravens 1-4 CIN: G. Atkins 1-12 Nov. 13, 2016

#### GAME 9

FedExField (Landover, Md.)

#### **REDSKINS 26, VIKINGS 20**

LANDOVER, Md. – The Washington Redskins defeated the Minnesota Vikings, 26-20, in front of an announced crowd of 78,216 people at FedExField in Week 10. With the victory, the Redskins improved to 5-3-1 in 2016 and earned their third consecutive home win.

After the Redskins defense opened the game with a three-and-out, the Washington offense ran out to a quick 14-0 lead with Kirk Cousins completing passing touchdowns to wide receiver Jamison Crowder and tight end Vernon Davis on the team's first two possessions. However, Minnesota's dormant offense awoke in the second quarter, scoring three touchdowns in the final six minutes. After tying the game at 14-14, a Chris Thompson fumble in the final minute of the half allowed the Vikings the field position to take the lead on the final play of the first half. A missed extra point by Blair Walsh left the Vikings' halftime lead at 20-14.

The Redskins' defense was the story of the game's second half, posting their second second-half shutout of the season. Offensively, the Redskins had four offensive possessions in the second half (excluding a kneeldown to end the game), capping all four drives with field goals from kicker Dustin Hopkins.

Trailing 26-20, the Vikings received the ball with 2:31 remaining and promptly drove to the Redskins' 21-yard line. However, a sack by linebacker Trent Murphy on second down and a sack by linebacker Preston Smith on fourth down sealed the victory by giving the Redskins the ball on downs.

Smith tallied four tackles (two solo), two sacks and his first career interception during the game. Since the NFL adopted sacks as an official statistic in 1982, Smith became only the fourth member of the Redskins to record two sacks and an interception in a single game, joining Marcus Washington (Dec. 18, 2005 vs. Dallas), Shawn Springs (Dec. 26, 2004 at Dallas) and Monte Coleman (Dec. 19, 1993 vs. Atlanta).

The game was the culmination of the team's 2016 Alumni Homecoming Weekend. Not including staff and coaches, players in attendance during the weekend represented more than 650 combined seasons of Redskins service, 110 combined Super Bowl appearances, 69 combined Super Bowl titles, 34 members of the 80 Greatest Redskins, 23 Redskins Ring of Famers and nine Pro Football Hall of Famers. The Redskins have now won their last four Alumni Homecoming Weekend contests.

TEAM	QTR	TIME	SCORING PLAY	DRIVE	MIN	WAS
WAS	1	9:04	J. Crowder 4 yd. pass from K. Cousins (D. Hopkins kick)	10-68, 4:19	0	7
WAS	2	14:18	V. Davis 38 yd. pass from K. Cousins (D. Hopkins kick)	9-91, 4:58	0	14
MIN	2	5:39	M. Asiata 1 yd. run (B. Walsh kick)	8-67, 3:52	7	14
MIN	2	0:58	K. Rudolph 20 yd. pass from S. Bradford (B. Walsh kick)	7-75, 2:40	14	14
MIN	2	0:00	A. Thielen 3 yd. pass from S. Bradford (kick failed)	4-33, 0:50	20	14
WAS	3	8:53	D. Hopkins 30 yd. Field Goal	12-55, 6:07	20	17
WAS	3	0:38	D. Hopkins 37 yd. Field Goal	11-49, 5:16	20	20
WAS	4	9:33	D. Hopkins 50 yd. Field Goal	7-60, 3:21	20	23
WAS	4	2:31	D. Hopkins 28 yd. Field Goal	8-32, 3:13	20	26

#### PASSING

WAS: K. Cousins 22-33 262, 2 TD MIN: S. Bradford 31-40 307, 2 TD, 1 INT

#### RUSHING

WAS: R. Kelley 22-97, C. Thompson 4-25 1 FUM, J. Crowder 1-7, K. Cousins 1-(-1) MIN: J. McKinnon 6-16, M. Asiata 9-13 1 TD, A. Thielen 1-11, Z. Line 1-5, R. Hillman 4-2

#### RECEIVING

WAS: P. Garçon 6-81, J. Crowder 4-37 1 TD, V. Davis 3-66 1 TD, M. Harris 3-28, C. Thompson 3-11, J. Reed 2-41, R. Kelley 1-(-2) MIN: S. Diggs 13-164, K. Rudolph 5-69 1 TD, A. Thielen 3-21 1 TD, J. McKinnon 3-17, C. Patterson 3-17, R. Ellison 2-8, J. Wright 1-9, M. Asiata 1-2

#### **PUNT RETURNS**

WAS: J. Crowder 2-6 MIN: S. Diggs 1-5

#### **KICKOFF RETURNS**

WAS: C. Thompson 1-27, R. Ross 1-22 MIN: C. Patterson 2-44

#### SACKS

WAS: P. Smith 2-16, T. Murphy 1-7 MIN: D. Hunter 1-2

#### **REDSKINS 42, PACKERS 24**

LANDOVER, Md. – The Washington Redskins defeated the Green Bay Packers, 42-24, in front of an announced crowd of 77,137 people at FedExField on Sunday Night Football in Week 11.

The Redskins' 42 points were the second-most by the team since the arrival of Head Coach Jay Gruden in 2014, trailing only a 47-point performance in Week 10 of the 2015 season vs. New Orleans. The 42 points were also the second-most scored by the Redskins in the 36-game all-time series between the Redskins and Packers, trailing a 47-point game on Oct. 17, 1983.

The Redskins gained 515 yards of offense. It was the team's second 500-yard game of the season, tying the most 500-yard games in a single season in records dating back to 1950 (accomplished previously in 1950, 1981, 1989 and 1999). The 515 yards were the Redskins' most in a game that did not require overtime since a 559-yard effort in Week 11 of the 1991 season against Atlanta. The Redskins recorded a 546-yard game in Week 8 this season, a game that required a full 15-minute overtime period.

The Redskins finished with two 100-yard receivers (Pierre Garçon and Jamison Crowder) and a 100-yard rusher (Robert Kelley) in a single game for the first time since Sept. 12, 1999 vs. Dallas when receivers Michael Westbrook and Albert Connell and running back Stephen Davis accomplished the feat.

Quarterback Kirk Cousins completed 21-of-30 passes for 375 yards and tied his season high with three touchdown passes and no interceptions. Cousins set a team record with his 17th career 300-yard passing game, including postseason play. Sixteen of his 17 career 300-yard games to date had come in regular season play, passing Sonny Jurgensen for the most in team history. He also became the sixth quarterback in team history to record back-to-back 3,000-yard passing seasons (Sonny Jurgensen, 1966-67; Joe Theismann, 1983-84; Mark Rypien, 1991-92; Jason Campbell, 2008-09; Robert Griffin III, 2012-13).

Running back Robert Kelley recorded career highs in rushing attempts (24), rushing yards (137) and tied a team record with three rushing touchdowns. Kelley's performance marked the 25th time a member of the Redskins has recorded three rushing touchdowns in a single game and was the first since Darrel Young on Nov. 3, 2013.

TEAM	<b>QTR</b>	TIME	SCORING PLAY	DRIVE	GB	WAS
WAS	1	2:56	D. Jackson 17 yd. pass from K. Cousins (D. Hopkins kick)	8-55, 3:52	0	7
GB	2	9:27	J. Nelson 13 yd. pass from A. Rodgers (M. Crosby kick)	17-75, 8:29	7	7
GB	2	3:37	M. Crosby 36 yd. Field Goal	9-38, 5:22	10	7
WAS	2	0:39	R. Kelley 10 yd. run (Two-Point failed)	8-75, 2:58	10	13
WAS	3	9:23	D. Hopkins 37 yd. Field Goal	9-53, 5:37	10	16
WAS	3	2:00	J. Crowder 44 yd. pass from K. Cousins (Two-Point failed)	7-74, 3:34	10	22
GB	4	14:51	J. Starks 31 yd. pass from A. Rodgers (M. Crosby kick)	6-75, 2:09	17	22
WAS	4	14:25	P. Garçon 70 yd. pass from K. Cousins (D. Hopkins kick)	2-75, 0:26	17	29
GB	4	10:04	J. Cook 6 yd. pass from A. Rodgers (M. Crosby kick)	8-82, 4:21	24	29
WAS	4	3:54	R. Kelley 1 yd. run (Kick failed)	11-81, 6:10	24	35
WAS	4	2:26	R. Kelley 4 yd. run (D. Hopkins kick)	3-72, 0:33	24	42

#### PASSING

Nov. 20. 2016

WAS: K. Cousins 21-30 375 3 TD GB: A. Rodgers 26-41 351 3 TD, B. Hundley 1-3 9 1 INT

#### RUSHING

WAS: R. Kelley 24 137 3 TD, C. Thompson 2-10, K. Cousins 4-4 GB: A. Rodgers 3-33, J. Starks 9-25, T. Montgomery 4-17, A. Ripkowski 2-9, B. Hundley 1-0

#### RECEIVING

WAS: P. Garçon 6-116 1 TD, J. Reed 5-79, D. Jackson 4-51 1 TD, J. Crowder 3-102 1 TD, M. Harris 1-14, C. Thompson 1-9, R. Grant 1-4 GB: J. Cook 6-105 1 TD, 1 FUM, J. Starks 5-46 1 TD, R. Rodgers 4-28, R. Cobb 3-84, D. Adams 3-42, J. Nelson 3-28 1 TD, T. Montgomery 3-27

#### PUNT RETURNS

WAS: J. Crowder 1-8 GB: R. Cobb 1-10

#### KICKOFF RETURNS

WAS: C. Thompson 2-40 GB: T. Montgomery 2-25, J. Janis 1-7, R. Rodgers 1-0

#### SACKS

WAS: C. Baker 1-10, R. Kerrigan 1-10 GB: N. Perry 1-7, J. Peppers 1-4

AT&T Stadium (Arlington, Texas)

#### GAME 11

#### **COWBOYS 31, REDSKINS 26**

**ARLINGTON, Texas** – The Washington Redskins fell to the Dallas Cowboys, 31-26, in front of an announced crowd of 93,099 people at AT&T Stadium in Week 12. The game was the Redskins' ninth Thanksgiving Day contest all-time, joining Thanksgiving Day games in 1968, 1973, 1974, 1978, 1990, 1996, 2002 and 2012.

The Redskins gained 505 yards of offense and, in doing so, recorded 500 yards of offense in consecutive games for the first time in team history. The Redskins set a team record by recording their third 500-yard game of the season, passing the two 500-yard games recorded in each of the 1950, 1981, 1989 and 1999 campaigns.

Quarterback Kirk Cousins completed 41-of-53 passes for 449 yards with three touchdowns and no interceptions. His 41 completions broke his own team record set earlier in the season.

The 449 passing yards were the second-most in a game in Cousins' career, trailing only a 458-yard overtime game against Cincinnati in Week 8. He claimed sole possession of the most career 400-yard passing games in team history with his third career 400-yard effort, passing Sonny Jurgensen and Mark Rypien (two each). Cousins also became the first player in team history to record multiple 400-yard passing games in a single season.

Tight end Jordan Reed gained 95 yards on a team-high 10 receptions with two receiving touchdowns. During the contest, Reed passed Don Warren (2,536) for fourth-most career receiving yards by a tight end in team history and tied Clint Didier (19) for fourth-most receiving touchdowns by a tight end in Redskins history.

Wide receiver DeSean Jackson finished the game with a season-high 118 yards on four receptions, including a 67-yard touchdown. The touchdown was Jackson's 21st career total touchdown of 60 yards or more, tying Devin Hester for second-most total touchdowns of 60 yards or more in NFL history.

TEAM	<b>QTR</b>	TIME	SCORING PLAY	DRIVE	WAS	DAL
DAL	1	11:09	E. Elliott 4 yd. run (D. Bailey kick)	7-75, 3:51	0	7
WAS	2	14:04	D. Hopkins 24 yd. Field Goal	10-75, 4:10	3	7
DAL	2	7:57	D. Bailey 46 yd. Field Goal	12-47, 6:07	3	10
DAL	2	1:45	T. Williams 10 yd. pass from D. Prescott (D. Bailey kick)	6-55, 2:06	3	17
WAS	2	0:03	D. Hopkins 20 yd. Field Goal	11-73, 1:42	6	17
WAS	4	14:54	J. Reed 5 yd. pass from K. Cousins (Two-Point Failed)	14-90, 7:55	12	17
DAL	4	10:49	D. Prescott 6 yd. run (D. Bailey kick)	7-75, 4:05	12	24
WAS	4	9:22	D. Jackson 67 yd. pass from K. Cousins (D. Hopkins kick)	3-75, 1:27	19	24
DAL	4	6:29	E. Elliott 1 yd. run (D. Bailey kick)	8-53, 2:53	19	31
WAS	4	1:53	J. Reed 8 yd. pass from K. Cousins (D. Hopkins kick)	15-75, 4:36	26	31

#### PASSING

Nov. 24, 2016

WAS: K. Cousins 41-53 449, 3 TD DAL: D. Prescott 17-24 195, 1 TD

#### RUSHING

WAS: R. Kelley 14-37, C. Thompson 4-17, K. Cousins 1-2 DAL: E. Elliott 20-97 2 TD, D. Prescott 8-39 1 TD, L. Whitehead 1-15, A. Morris 1-12

#### RECEIVING

WAS: J. Reed 10-95 2 TD, J. Crowder 8-88, V. Davis 5-68, C. Thompson 5-17, D. Jackson 4-118 1 TD, P. Garçon 4-43, M. Harris 2-11, R. Kelley 2-5, D. Carrier 1-4 DAL: D. Bryant 5-72, C. Beasley 5-56, J. Witten 3-33, E. Elliott 2-23, T. Williams 1-10 1 TD, L. Dunbar 1-1

#### PUNT RETURNS

WAS: None DAL: None

#### **KICKOFF RETURNS**

WAS: None DAL: R. Davis 1-0

**SACKS** WAS: R. Kerrigan 1-5 DAL: None

## GAME SUMMARIES

University of Phoenix Stadium (Glendale, Ariz.)

#### GAME 12 CARDINALS 31, REDSKINS 23

**GLENDALE**, Ariz. – The Washington Redskins fell to the Arizona Cardinals, 31-23, in front of an announced crowd of 64,939 people at University of Phoenix Stadium in Week 13.

The Redskins fell in an early hole following a 15-play, 75-yard touchdown drive by Arizona on the game's first possession. Field goals of 47 and 20 yards by kicker Dustin Hopkins would be Washington's only six points of the first half.

The Redskins took their first lead of the game on a one-yard touchdown run by quarterback Kirk Cousins in the third quarter. The score was set up by a 59-yard bomb from Cousins to wide receiver DeSean Jackson. On the play, Cousins surpassed Jason Campbell (10,860) for sixth on the Redskins' career passing yardage list.

After Arizona regained the lead on a short touchdown drive following a Cousins sack-fumble, the Redskins engineered an eight-play, 75-yard drive that culminated with a 26-yard touchdown pass to wide receiver Jamison Crowder. Up one late in the game, the Cardinals converted a key fourth-and-one to extend a drive that ended with a 42-yard touchdown pass at the two-minute warning. A last ditch Redskins drive ended with an interception by Arizona's Patrick Peterson to seal the victory for the Cardinals.

Cousins threw 36 consecutive pass attempts in the game without an interception until his 37th and final attempt of the game. The interception snapped a career-long streak of 187 consecutive pass attempts without an interception, dating back to Week 8 vs. Cincinnati in London. Cousins' 187 consecutive pass attempts without an interception surpassed Joe Theismann (162 in 1983) for the second-longest streak in team history, trailing only Jason Campbell's stretch of 271 passes without an interception across the 2007-08 campaigns.

Linebacker Ryan Kerrigan recorded his 10th sack of the season in the contest to become the fifth member of the Redskins to post multiple 10-sack seasons since the NFL adopted sacks as an official statistic in 1982 (Dexter Manley, 4; Charles Mann, 4; Andre Carter, 2; Brian Orakpo, 2).

TEAM	<b>QTR</b>	TIME	SCORING PLAY	DRIVE	WAS	ARI
ARI	1	6:43	D. Johnson 1 yd. run (C. Catanzaro kick)	15-75, 8:17	0	7
WAS	2	9:48	D. Hopkins 47 yd. Field Goal	7-40, 3:33	3	7
WAS	2	1:52	D. Hopkins 20 yd. Field Goal	11-47, 5:26	6	7
ARI	2	0:07	C. Catanzaro 28 yd. Field Goal	12-65, 1:45	6	10
WAS	3	12:36	K. Cousins 1 yd. (D. Hopkins kick)	5-74, 2:24	13	10
ARI	3	4:10	M. Floyd 6 yd. pass from C. Palmer (C. Catanzaro kick)	3-10, 0:51	13	17
WAS	3	1:06	J. Crowder 26 yd. pass from K. Cousins (D. Hopkins kick)	8-75, 3:04	20	17
ARI	4	11:09	D. Johnson 25 yd. pass from C. Palmer (10-75, 4:57)	10-75, 4:57	20	24
WAS	4	6:01	D. Hopkins 53 yd. Field Goal	10-40, 5:08	23	24
ARI	4	1:56	J. Nelson 42 yd. pass from C. Palmer (C. Catanzaro kick)	8-75, 4:05	23	31

#### PASSING

WAS: K. Cousins 21-37 271, 1 TD, 1 INT ARI: C. Palmer 30-46 300, 3 TD

#### RUSHING

WAS: R. Kelley 14-63, C. Thompson 2-24, K. Cousins 2-0, 1 TD ARI: D. Johnson 18-84 1 TD, A. Ellington 5-5, C. Palmer 1-[-1]

#### RECEIVING

WAS: P. Garçon 7-78, V. Davis 5-47, J. Crowder 3-42 1 TD, R. Grant 2-20, D. Jackson 1-59, C. Thompson 1-21, D. Carrier 1-6, M. Harris 1-[-2] ARI: L. Fitzgerald 10-78, D. Johnson 9-91 1 TD, J. Gresham 5-52, M. Floyd 3-18 1 TD, J. Nelson 1-42 1 TD, A. Ellington 1-10, D. Fells 1-9

#### **PUNT RETURNS**

WAS: J. Crowder 2-17 ARI: P. Peterson 1-13

#### **KICKOFF RETURNS**

WAS: M. Harris 2-30, C. Thompson 1-26 ARI: None

#### SACKS

WAS: T. Murphy 1-10, R. Kerrigan 1-9 ARI: C. Campbell 1-15, K. Minter 1-10

Dec. 4, 2016

Lincoln Financial Field (Philadelphia)

#### GAME 13 REDSKINS 27, EAGLES 22

**PHILADELPHIA** – The Washington Redskins defeated the Philadelphia Eagles, 27-22, in front of an announced crowd of 69,596 people at Lincoln Financial Field in Week 14.

With the win, the Redskins earned a fifth straight victory against the Eagles for the first time since a six-game winning streak in the series across the 1981-84 seasons. It also marked consecutive road wins against the Eagles for the first time since the 2007-08 seasons. The contest feature five lead changes, as the Eagles held leads at various points in all four quarters. A touchdown in the final minute of the second quarter gave the Eagles a 13-7 halftime lead.

In the third quarter, quarterback Kirk Cousins connected with wide receiver DeSean Jackson for an 80-yard touchdown. The touchdown was Jackson's 22nd career 60-plus-yard touchdown, moving past Devin Hester [21] for sole possession of second-most total touchdowns of 60 yards or more in NFL history. It was also Jackson's 26th career 50-plus-yard touchdown, tying Steve Smith, Sr. [26] for fourth in total touchdowns of 50 yards or more in the NFL since the 1970 merger. The pass from was the longest by members of the Redskins since the duo connected for an 81-yard touchdown pass at Philadelphia in Week 3 of the 2014 season.

After a 15-yard touchdown pass from Cousins to Pierre Garçon appeared to give the Redskins control of the contest, Eagles cornerback Leodis McKelvin returned an interception of Cousins 29 yards to cut the Washington lead to two points after a failed two-point conversion. A 41-yard field goal by the Eagles gave Philadelphia a one-point lead with less than five minutes remaining.

Cousins engineered an eight-play, 77-yard touchdown drive that culminated in a 25-yard touchdown run by running back Chris Thompson. After the Eagles drove down to the Redskins' 14-yard line, linebacker Ryan Kerrigan sealed the victory with his 11th sack of the season, forcing a Carson Wentz fumble that was recovered by linebacker Trent Murphy.

With a 334-yard day, the Redskins tied a team record by exceeding 300 yards of offense for a 17th consecutive regular season game, dating back to last season, matching the mark set across the 1987-88 seasons.

TEAM	<b>QTR</b>	TIME	SCORING PLAY	DRIVE	WAS	PHI
PHI	1	9:46	C. Sturgis 45 yd. Field Goal	10-46, 5:14	0	3
PHI	2	10:29	C. Sturgis 36 yd. Field Goal	10-53, 5:36	0	6
WAS	2	4:11	R. Kelley 22 yd. run (D. Hopkins kick)	10-69, 6:18	7	6
PHI	2	0:28	D. Sproles 4 yd. pass from C. Wentz (C. Sturgis kick)	12-77, 3:43	7	13
WAS	3	9:14	D. Jackson 80 yd. pass from K. Cousins (D. Hopkins kick)	2-81, 0:43	14	13
WAS	3	0:07	P. Garçon 15 yd. pass from K. Cousins (D. Hopkins kick)	6-54, 3:14	21	13
PHI	4	13:11	L. McKelvin 29 yd. interception return (Two-point failed)	-	21	19
PHI	4	4:59	C. Sturgis 41 yd. Field Goal	11-37, 6:28	21	22
WAS	4	1:53	C. Thompson 25 yd. run (Two-point failed)	8-77, 3:06	27	22

#### PASSING

Dec. 11. 2016

WAS: K. Cousins 14-21 234, 2 TD, 1 INT PHI: C. Wentz 32-46 314, 1 TD, 1 INT

#### RUSHING

WAS: R. Kelley 16-63 1 TD, C. Thompson 3-38 1 TD, K. Cousins 4-6 PHI: R. Mathews 15-60, D. Sproles 5-27, C. Wentz 2-5, W. Smallwood 3-3, D. Jones 1-0

#### RECEIVING

WAS: P. Garçon 5-59 1 TD, D. Jackson 3-102 1 TD, J. Crowder 2-37, R. Kelley 2-25, J. Reed 1-10, V. Davis 1-1

PHI: Z. Ertz 10-112, J. Matthews 8-79, T. Burton 7-65, N. Agholor 2-22, D. Sproles 2-13 1 TD, B. Celek 2-7, P. Turner 1-16

#### PUNT RETURNS

WAS: J. Crowder 2-13 PHI: D. Sproles 1-5

#### KICKOFF RETURNS

WAS: C. Thompson 4-85 PHI: N. Agholor 2-27, W. Smallwood 1-27, P. Turner 1-11

#### SACKS

WAS: R. Kerrigan 1-13 1 FF, B. Breeland 1-3, M. Foster 1-1, C. Baker 0.5-4.5, P. Smith 0.5-4.5 PHI: F. Cox 1.5-4, B. Logan 0.5-3

#### PANTHERS 26, REDSKINS 15

LANDOVER, Md. – The Washington Redskins lost to the Carolina Panthers, 26-15, in front of an announced crowd of 76,689 people at FedEx-Field in Week 15.

The Redskins gained 335 yards of offense, breaking a team record by exceeding 300 yards of offense in an 18th consecutive regular season game, dating back to last season. The stretch surpassed the 17-game mark set across 1987-88 seasons. The Redskins opened a season with 14 consecutive 300-yard games for the second time in team history (1987).

Quarterback Kirk Cousins completed 32-of-47 passes for 315 yards. On a 17-yard third down conversion to wide receiver DeSean Jackson, Cousins broke his own team record for passing yards in a single season of 4,166, set in 2015. In the process, Cousins tied his team record (seven in 2015) for 300-yard passing games in a single season.

Despite strong statistical advantages for the Panthers in the first half, the Redskins entered halftime trailing by only four points. However, the Panthers forced and recovered a Cousins fumble on the first play from scrimmage in the second half and promptly turned the turnover into seven points.

The Redskins cut the Panthers' advantage to a one-score deficit with a pair of second-half field goals by Dustin Hopkins, but the Panthers iced the contest with a late 41-yard field goal and a fumble recovery on the Redskins' subsequent possession.

Tight end Vernon Davis caught four passes for 23 yards. On his second reception of the game, an 11-yard gain, Davis became the 12th tight end in NFL history to record 500 career receptions. Davis (502) also passed Ben Coates and Todd Heap (499 each) for 12th on the NFL's list of career receptions by a tight end during the contest.

TEAM	QTR	TIME	SCORING PLAY	DRIVE	CAR	WAS
CAR	1	12:40	G. Gano 35 yd. Field Goal	7-58, 2:20	3	0
WAS	1	6:18	D. Hopkins 43 yd. Field Goal	8-38, 3:52	3	3
CAR	1	1:50	T. Ginn Jr. 30 yd. pass from C. Newton (G. Gano kick)	8-84, 4:48	10	3
CAR	2	12:21	G. Gano 23 yd. Field Goal	6-19, 3:07	13	3
WAS	2	3:43	R. Kelley 5 yd. run (kick failed)	7-89, 4:54	13	9
CAR	3	13:58	M. Tolbert 1 yd. pass from C. Newton (G. Gano kick)	2-1, 0:49	20	9
CAR	3	5:07	G. Gano 23 yd. Field Goal	8-65, 3:57	23	9
WAS	4	14:08	D. Hopkins 26 yd. Field Goal	13-67, 5:59	23	12
WAS	4	3:44	D. Hopkins 34 yd. Field Goal	9-56, 1:53	23	15
CAR	4	1:07	G. Gano 41 yd. Field Goal	7-48, 2:37	26	15

#### PASSING

Dec. 19. 2016

WAS: K. Cousins 32-47 315, 1 INT CAR: C. Newton 21-37 300, 2 TD

#### RUSHING

WAS: K. Cousins 2-11, C. Thompson 2-10, R. Kelley 9-8 1 TD CAR: J. Stewart 25-132, M. Tolbert 2-13, F. Whittaker 3-3, C. Newton 3-0

#### RECEIVING

WAS: D. Jackson 7-111, P. Garçon 7-78, C. Thompson 5-26, R. Kelley 4-47, J. Crowder 4-24, V. Davis 4-23, J. Reed 1-6 CAR: G. Olsen 6-85, T. Ginn 4-64 1 TD, C. Brown 3-42, M. Tolbert 3-28 1 TD, K. Benjamin 2-20, E. Dickson 1-28, F. Whittaker 1-25, J. Stewart 1-8

#### PUNT RETURNS

WAS: J. Crowder 3-14 CAR: T. Ginn Jr. 5-59

#### **KICKOFF RETURNS**

WAS: W. Blackmon 1-17, C. Thompson 1-16 CAR: J. Webb 1-16, F. Whittaker 1-15

#### SACKS

WAS: C. Baker 1-10, Q. Dunbar 1-0 CAR: W. Horton 1-9



# REDSKINS RECORDS

## RECORD BOOK: TEAM

#### \*Asterisks indicate NFL records

#### CHAMPIONSHIPS

#### League Championships 5......1937, 42, 82, 87, 91 NFC Championships

5......1972, 82-83, 87, 91

#### Division Championships

#### GAMES WON

11 11	
Most Consecutive Games Wit	hout Defeat 1942-43 (includes playoffs)
11 (all wins)	
Most Games Won, Season 14	
14	
Most Games Won, Season (In	
16 14	
Most Consecutive Games Wo	n, Season 1991
9	
7 5	n, Start of Season 
Most Consecutive Games Wo 9 9	
Most Consecutive Games Wit	
7 (6 wins, 1 tie)	
9 (all wins)	hout Defeat, End of Season 1983 1942 2012

#### Most Consecutive Home Games Won

11	939-40
11	990-91
10	

. . . . . . . .

#### Most Consecutive Home Games Without Defeat

14 (won 2, tied 1, won	11)1938-40
11 (all wins)	
10 (all wins)	

#### Most Consecutive Road Games Won

9	
7	
7	
7	

#### Most Consecutive Road Games Without Defeat

9	(all wins)	
8	(7 wins, 1 tie)	
7.	Three times	(Last: 1991)

#### Most Shutout Games Won or Tied, Season

4 (all wins)	
3 Four times	íLast: 1991)

#### Most Consecutive Shutout Games Won or Tied

2 ..... Multiple times (Last: 12/23/89 and 09/09/90)

#### Largest Margin of Victory

45 vs. Lions	
44 vs. Rams	
42 vs. Bears	
42 vs. Dodgers	

#### Overtime Games, Played, Season

4	
3 Two times	íLast: 1999)

#### Overtime Games, Won, Season

#### **GAMES LOST**

#### 

#### **Most Consecutive Games Without Victory**

23 (20 losses, 3 ties)	
9	
8 (all losses)	
8 (all losses)	

#### Most Games Lost, Season

13.	 2013
13.	 994

#### Most Consecutive Games Lost, Season

9.	
8.	
8.	
8.	

#### Most Consecutive Games Lost, Start of Season

9	
7	
5 Three times	(Last: 1981)

#### Most Consecutive Games Lost, End of Season

8	2013
8	
5 Three times	(Last: 1978)

Most Consecutive Games Without Victory, Season           13         [lost 9, tied 1, lost 3]         1961           8         [all losses]         2013           8         [all losses]         1950           8         [all losses]         1935
Most Consecutive Games Without Victory, Start of Season13137[lost 9, tied 1, lost 3]7[all losses]5Multiple times
Most Consecutive Games Without Victory, End of Season82013819605Three times
Most Consecutive Home Games Lost         1960-61           9         1993-94           8         2011-12           8         1963-64
Most Consecutive Home Games Without Victory           11
Most Consecutive Road Games Lost         2014-15           9         2013-14           9         2008-09           9         1960-61
Most Consecutive Road Games Without Victory           18
Most Shutout Games Lost or Tied, Season           5
Most Consecutive Shutout Games Lost or Tied 2 Multiple times
Largest Margin of Defeat 73 vs. Bears
TIE GAMES
Most Tie Games, Season 3
Most Consecutive Tie Games 2 Multiple times[Last: 10/15/67 and 10/22/67]
SCORING
Seasons Leading League, Scoring 31940, 1983, 1991
Most Consecutive Seasons Leading League, Scoring 11940, 1983, 1991

# POINTS Most Points, Season Fewest Points, Season Most Points, Game 56.....vs. Falcons ......11/10/91 Most Points, Both Teams, Game 95...... Redskins (47) vs. Packers (48) ......10/17/83 87..... Redskins (42) vs. Cards (45)..... 11/22/98 87..... Redskins (42) vs. Eagles (45)...... 09/28/47 Fewest Points, Both Teams, Game 0 ..... Four times ...... (Last: vs. Giants 10/01/39) Most Points, Shutout Victory, Game 42..... vs. Bears...... 12/15/74 Most Consecutive Games Scoring Including Playoffs Most Consecutive Games Scoring, Regular Season Fewest Points. Shutout Victory. Game 7..... Five times ...... [Last: vs. 49ers, 11/13/55] Most Points Overcome to Win Game 24.. vs. Buccaneers (trailed 24-0, won 31-30)....10/25/15 21... vs. Panthers (trailed 0-21, won 38-36).......10/03/99 21... vs. Lions (trailed 35-13, won 41-38 in OT) .... 11/04/90 21... vs. Cowboys (trailed 0-21, won 34-31) ....... 11/28/65 Most Points Overcome to Tie Game 21.....vs. Eagles (trailed 14-35, tied 35-35).12/03/67 Most Points. One Half 38......vs. Rams (1st).....01/01/84 38.....vs. Giants (2nd) ......11/27/66 38..... vs. Cardinals (1st)......11/09/58 Most Points, Both Teams, One Half 65...... Redskins (38) vs. Giants (27), 2nd ...... .11/27/66 55...... Redskins (13) vs. Bears (42), 2nd ........10/26/47 52..... Redskins (14) vs. Broncos (38), 2nd .....10/27/13 52..... Redskins (28) vs. Panthers (24), 1st...10/03/99 52...... Redskins (31) vs. Eagles (21), 2nd....... 10/01/55 52 ...... Redskins (14) vs. Cardinals (38), 1st ... 10/22/50 Most Points, One Quarter

#### Most Points, Each Quarter

		t: at Cowboys, 01/03/16)
Q2: 35 vs. Bro	oncos	01/31/88
Q3: 28 at Eag	Jes	
Q4: 27 vs. Lio	ins	

#### Most Points, Both Teams, Each Quarter

, 11/22/15]
11/27/83
10/01/55
11/27/66

#### Most Points, Both Teams, One Quarter

- 42..... Redskins (21) vs. Eagles (21), 2nd.......11/27/83
- 42..... Redskins (28) vs. Eagles (14), 3rd ...... 10/01/55
- 38..... Redskins (17) vs. Falcons (21), 2nd.....09/14/03

# TOUCHDOWNS

Seasons Leading League, Touchdowns	
2	0, 83

# Most Touchdowns, Season

. Iouciiuowiis, aeasoii	
63	
56	
54	
52	

#### Fewest Touchdowns, Season

8	
9	
14	

#### Most Touchdowns, Game

10* vs. Giants	11/27/66
8 vs. Falcons	11/10/91
8vs. Yanks	10/31/48

#### Most Touchdowns, Both Teams, Game

16*	Redskins (10) vs. Giants	(6)11/27/66
12	Redskins (4) vs. Eagles	(8)11/15/10
12	Redskins (6) vs. Eagles	(6) 09/28/47

#### Most Consecutive Games Scoring Touchdowns

# POINTS AFTER TOUCHDOWNS

Most (One-Point) PATs, Season	
62	
56	
50	
Fewest (One-Point) PATs. Season	
8	

12	1938
13	1933

Most (One-Point)	PATs, Game	
9 vs.	Giants	11/27/66
8 vs.	Falcons	11/10/91
8 vs.	Yanks	

Most (One-Point) PATs, Both Teams, Game	
14*	

# Most Two-Point Conversions, Season

Ν

U	
2	Seven times (Last: 2015)

1994

#### Most Two-Point Conversions, Game

2	VS.	Philadelphia	11/17/13
2	VS.	Dallas	12/19/10
2	vs.	San Francisco	11/06/94

#### Most Two-Point Conversions, Both Teams, Game

2 ...... Multiple times .. (Last: vs. Philadelphia, 11/17/13)

# FIELD GOALS

- Seasons Leading League, Field Goals 8.....Last: 1992

#### Most Field Goals Attempted, Season

49	
47	
43	

#### Fewest Field Goals Attempted, Season

7
7
7

#### Most Field Goals Attempted, Game

7 vs. Oilers	
6 Multiple times	(Last: vs. Titans. 11/21/10)

#### Most Field Goal Attempts, Both Teams, Game

11* Redskins (6) vs. Giants (5)	11/14/76
11* Redskins (6) vs. Bears (5)	11/14/71
10 Redskins (7) vs. Oilers (3)	10/10/71

#### Most Field Goals, Season

33	
31	
31	
31	1991

#### Fewest Field Goals, Season

U	1935
0	. 1932

#### Most Field Goals, Game

5 ..... Multiple times ......... (Last: at Giants, 09/25/16)

#### Most Field Goals, Both Teams, Game

9 Redskins (3) vs. Cowboys (6)	09/26/11
8 Redskins (3) vs. Bills (5)	
8 Redskins (5) vs. Bears (3)	11/14/71

#### Most Consecutive Games, Scoring Field Goals

# 

FIRST DOWNS	M
Seasons Leading League, First Downs	
11	999
Most First Downs, Season	F
3531	983
341	
3391	984
Fewest First Downs, Season	Ν
95	
112	
1331	944
Most First Downs, Game	_
39 vs. Lions (14 rush/25 pass)	
35vs. Bears (9 rush/22 pass/4 pen)	
33vs. Packers (12 rush/21 pass)10/17 33vs. Browns (9 rush/22 pass/2 pen) 11/26	
JJ	,,,,,,,,,,,,,,,,,,,,,,,,,,,,,,,,,,,,,,,
Fewest First Downs, Game	
4 vs. Browns (2 rush/1 pass/1 pen)11/07	734
Most First Downs, Both Teams, Game	F
65 Redskins (30) vs. Bengals (35)10/30	
57	
56	
30 Reuskins (33) vs. Packers (23)10/ 1/	703
Fewest First Downs, Both Teams, Game	Ν
10 Redskins (6) vs. Giants (4)	/60
Most First Downs, Rushing, Season	
1651	
1541	
147 1	985
Fewest First Downs, Rushing, Season	
551	
551	
59	
JJ	
Most First Downs, Rushing, Game	F
17vs. Cowboys	J/12
15 vs. Bengals	
15 vs. Colts	00
	, ==
Fewest First Downs, Rushing, Game	0 /11
0at Bills10/3 0vs. Giants12/13	
0 vs. Cowboys	1/ 3/
0 vs. Dolphins	
0 vs. Saints	3/73
1 Multiple times (Last: at Panthers, 11/22	/15) 5
Most First Downs, Rushing, Both Teams, Game	3
36* Redskins (11) vs. Eagles (25)	
31 Redskins (13) vs. Lions (18)	
Fewest First Downs, Rushing, Both Teams, Game	
(since 1991)	
4	
4	,,,,,
5 Redskins (0) vs. Bills (5) 10/3 5 Redskins (3) vs. Cowboys (2) 09/2	
5 Redskins (2) vs. Earles (3) 10/26	

5 ..... Redskins (2) vs. Eagles (3) ..... 10/26/09

Most First Downs	, Passing, Season
------------------	-------------------

217	
204	
204	

#### Fewest First Downs, Passing, Season

49	. 1943
62	1951
64	1941

#### Most First Downs, Passing, Game

25	vs. Lions		/04/90
24	vs. Bengals	10	3/30/16
	vs. Titans		
22	Two times	(Last: vs. Bears, 11/	/26/89)

#### Fewest First Downs, Passing, Game

#### Most First Downs, Passing, Both Teams, Game

41 Redskins	(24) vs. Bengals (17	')10/30/16
40 Redskins	(17) vs. Texans (23)	
39 Redskins	(21) vs. Lions (18)	09/22/13

# Fewest First Downs, Passing, Both Teams, Game (since 1991)

8 Redskins (3) vs. C	owboys (5)12/14/03
9 Redskins (7) vs. E	agles (2) 11/25/11
10 Three times	(Last: vs. Bears, 10/17/04)

#### Most First Downs, Penalty, Season

2	
3	
3	

0014

#### Fewest First Downs, Penalty, Season

419	44
619	45
7	64

#### Most First Downs, Penalty, Game

ici il ac Dowlla, Fellaity, Dallie	
7 vs. Buccaneers	
6 Multiple times (	Last: vs. Eagles, 12/20/14)

#### Fewest First Downs, Penalty, Game

0......Multiple times ......(Last: at Cowboys, 01/03/16)

#### Most First Downs, Penalty, Both Teams, Game

12 Redskins	(4) vs. Bengals (8) .	10/30/16
12 Redskins	(4) vs. Cowboys (8)	
10 Redskins	[6] vs. Packers (4) .	

#### Fewest First Downs, Penalty, Both Teams, Game

0 ...... Multiple times ...... (Last: vs. 49ers, 11/25/13)

# NET YARDS GAINED RUSHING & PASSING

Seasons Leading League, Net Yards Gained	
1	1945

#### Most Yards Gained, Season

6,253	
6,139	
6,131	

#### Fewest Yards Gained, Season

1,432	1932
2,038	1935
2,127	1934

Most Yards Gained, Game	Most Yards Gaine
676 vs. Lions	420 vs
625 vs. Yanks	352 vs
602 vs. Broncos	307 vs
Fewest Yards Gained, Game	Fewest Yards Ga
64 vs. Browns	5 vs
82 vs. Giants	10 vs
85 vs. Steelers	14 2 (
Most Yards Gained, Both Teams, Game	Most Yards Gaine
1,045 Redskins (504) vs. Cowboys (541) 09/12/99	558 Re
1,031 Redskins (416) vs. Cardinals (615)11/10/96	531 Re
1,027 Redskins (676) vs. Lions (351)11/04/90	
	Fewest Yards Ga
Fewest Yards Gained, Both Teams, Game	(since 1950)
154 Redskins (103) vs. Giants (51)12/11/60	64 Re
Mast Consecutive Comes 400 or Mars Verda Coined	65 Re
Most Consecutive Games, 400 or More Yards Gained (since 1940)	76 Re
3	
3	RU
3	Highest Average
3	5.2
3	4.8
3	4.8
0-0-0	4.0
Most Consecutive Games, 300 or More Yards Gained	Lowest Average
(since 1950)	2.6
18	2.7
	2.8
RUSHING - ATTEMPTS	
	RU
Seasons Leading League, Rushing Attempts	
4 1951, 58, 83, 91	Seasons Leading 4
Maat Buching Attompto Season	тт
Most Rushing Attempts, Season	
629	Most Touchdown
629	Most Touchdown 30
629	Most Touchdown 30 27
629	Most Touchdown 30 27 23
629	Most Touchdown 30 27
629	Most Touchdown 30 27 23
629	Most Touchdown 30 27 23 23
629	Most Touchdown 30 27 23 23 Fewest Touchdov 4 4
629	Most Touchdown 30 27 23 23 Fewest Touchdow 4
629	Most Touchdown 30 27 23 23 Fewest Touchdow 4 5
629	Most Touchdown 30 27 23 23 Fewest Touchdov 4 4
629       1983         609       1979         588       1984         Fewest Rushing Attempts, Season         304       1932         315       1982         320       1943         Most Rushing Attempts, Game       12/25/51         64       vs. Rams       12/25/51         62       vs. Packers       10/24/48	Most Touchdown 30 27 23 23 Fewest Touchdow 4 5 Most Touchdown 6vs
629       1983         609       1979         588       1984         Fewest Rushing Attempts, Season         304       1932         315       1982         320       1943         Most Rushing Attempts, Game       12/25/51         62       vs. Packers       10/24/48         Most Rushing Attempts, Both Teams, Game       10/24/48	Most Touchdown 30 27 23 23 Fewest Touchdow 4 5
629       1983         609       1979         588       1984         Fewest Rushing Attempts, Season         304       1932         315       1982         320       1943         Most Rushing Attempts, Game       12/25/51         64       vs. Rams       12/25/51         62       vs. Packers       10/24/48	Most Touchdown 30 27 23 23 Fewest Touchdow 4 5Mu Most Touchdown 6vs 5vs
629       1983         609       1979         588       1984         Fewest Rushing Attempts, Season         304       1932         315       1982         320       1943         Most Rushing Attempts, Game       12/25/51         64       vs. Rams       12/25/51         62       vs. Packers       10/24/48         Most Rushing Attempts, Both Teams, Game       99       10/24/48	Most Touchdown           30
629       1983         609       1979         588       1984         Fewest Rushing Attempts, Season         304       1932         315       1982         320       1943         Most Rushing Attempts, Game       64 vs. Rams         64 vs. Rams       12/25/51         62	Most Touchdown 30 27 23 23 Fewest Touchdow 4 5 Most Touchdown 6vs 5vs Most Touchdown 7Re
629       1983         609       1979         588       1984         Fewest Rushing Attempts, Season         304       1932         315       1982         320       1943         Most Rushing Attempts, Game       12/25/51         64       vs. Rams       12/25/51         62       vs. Packers       10/24/48         Most Rushing Attempts, Both Teams, Game       99       10/24/48	Most Touchdown 30 27 23 23 Fewest Touchdow 4 5Mu Most Touchdown 6vs 5vs
629       1983         609       1979         588       1984         Fewest Rushing Attempts, Season         304       1932         315       1982         320       1943         Most Rushing Attempts, Game       12/25/51         64       vs. Rams       12/25/51         62       vs. Packers       10/24/48         Most Rushing Attempts, Both Teams, Game       99         99       Redskins (62) vs. Packers (37)       10/24/48         Fewest Rushing Attempts, Both Teams, Game         36       Redskins (21) vs. Lions (15)       12/05/99	Most Touchdown 30 27 23 23 Fewest Touchdow 4 5 Most Touchdown 6vs 5vs Most Touchdown 7Re
629       1983         609       1979         588       1984         Fewest Rushing Attempts, Season         304       1932         315       1982         320       1943         Most Rushing Attempts, Game       64 vs. Rams         64 vs. Rams       12/25/51         62	Most Touchdown 30 27 23 23 Fewest Touchdow 4 5 Most Touchdown 6vs 5vs Most Touchdown 7Re
629       1983         609       1979         588       1984         Fewest Rushing Attempts, Season         304       1932         315       1982         320       1943         Most Rushing Attempts, Game       12/25/51         64       vs. Rams       12/25/51         62       vs. Packers       10/24/48         Most Rushing Attempts, Both Teams, Game       99         99       Redskins (62) vs. Packers (37)       10/24/48         Fewest Rushing Attempts, Both Teams, Game         36       Redskins (21) vs. Lions (15)       12/05/99         RUSHING - YARDS GAINED	Most Touchdown 3027 2323 Fewest Touchdow 44
629       1983         609       1979         588       1984         Fewest Rushing Attempts, Season         304       1932         315       1982         320       1943         Most Rushing Attempts, Game       12/25/51         64       vs. Rams       12/25/51         62       vs. Packers       10/24/48         Most Rushing Attempts, Both Teams, Game       99       10/24/48         Fewest Rushing Attempts, Both Teams, Game       36       12/05/99         RUSHING - YARDS GAINED       12/05/99         RUSHING - YARDS GAINED       Seasons Leading League, Yards Gained, Rushing	Most Touchdown 30 27 23 23 Fewest Touchdow 4 5 Most Touchdown 6vs 5vs Most Touchdown 7Re
629       1983         609       1979         588       1984         Fewest Rushing Attempts, Season         304       1932         315       1982         320       1943         Most Rushing Attempts, Game       12/25/51         64       vs. Rams       12/25/51         62       vs. Packers       10/24/48         Most Rushing Attempts, Both Teams, Game       99         99       Redskins (62) vs. Packers (37)       10/24/48         Fewest Rushing Attempts, Both Teams, Game         36       Redskins (21) vs. Lions (15)       12/05/99         RUSHING - YARDS GAINED	Most Touchdown           30
629       1983         609       1979         588       1984         Fewest Rushing Attempts, Season         304       1932         315       1982         320       1943         Most Rushing Attempts, Game       12/25/51         64       vs. Rams       12/25/51         62       vs. Packers       10/24/48         Most Rushing Attempts, Both Teams, Game       99       10/24/48         Fewest Rushing Attempts, Both Teams, Game       36       12/05/99         RUSHING - YARDS GAINED       12/05/99         RUSHING - YARDS GAINED       Seasons Leading League, Yards Gained, Rushing	Most Touchdown           30
629       1983         609       1979         588       1984         Fewest Rushing Attempts, Season         304       1932         315       1982         320       1943         Most Rushing Attempts, Game       12/25/51         62       vs. Rams       12/25/51         62       vs. Packers       10/24/48         Most Rushing Attempts, Both Teams, Game       10/24/48         99       Redskins (62) vs. Packers (37)       10/24/48         Fewest Rushing Attempts, Both Teams, Game         36       Redskins (62) vs. Packers (37)       12/05/99         Redskins (21) vs. Lions (15)         Redskins (21) vs. Lions (15)         RUSHING - YARDS GAINED         Seasons Leading League, Yards Gained, Rushing         2       1933, 2012	Most Touchdown           30
629       1983         609       1979         588       1984         Fewest Rushing Attempts, Season         304       1932         315       1982         320       1943         Most Rushing Attempts, Game       12/25/51         62       vs. Rams       12/25/51         62       vs. Packers       10/24/48         Most Rushing Attempts, Both Teams, Game       10/24/48         99       Redskins (62) vs. Packers (37)       10/24/48         Fewest Rushing Attempts, Both Teams, Game         36       Redskins (62) vs. Packers (37)       10/24/48         Fewest Rushing Attempts, Both Teams, Game         36       Redskins (21) vs. Lions (15)       12/05/99         RUSHING - YARDS GAINED       Seasons Leading League, Yards Gained, Rushing       2       1933, 2012         Most Yards Gained Rushing, Season       1933, 2012       1933, 2012	Most Touchdown           30
629       1983         609       1979         588       1984         Fewest Rushing Attempts, Season         304       1932         315       1982         320       1943         Most Rushing Attempts, Game       12/25/51         62       vs. Rams       12/25/51         62       vs. Packers       10/24/48         Most Rushing Attempts, Both Teams, Game       10/24/48         99       Redskins (62) vs. Packers (37)       10/24/48         Fewest Rushing Attempts, Both Teams, Game         36       Redskins (62) vs. Packers (37)       12/05/99         RUSHING - YARDS GAINED         Seasons Leading League, Yards Gained, Rushing         2       1933, 2012         Most Yards Gained Rushing, Season       2,709       2012	Most Touchdown           30
629       1983         609       1979         588       1984         Fewest Rushing Attempts, Season         304       1932         315       1982         320       1943         Most Rushing Attempts, Game       1943         64       vs. Rams       12/25/51         62       vs. Packers       10/24/48         Most Rushing Attempts, Both Teams, Game       10/24/48         99       Redskins (62) vs. Packers (37)       10/24/48         Fewest Rushing Attempts, Both Teams, Game         36       Redskins (62) vs. Packers (37)       10/24/48         Fewest Rushing Attempts, Both Teams, Game         36       Redskins (21) vs. Lions (15)       12/05/99         RUSHING - YARDS GAINED       Seasons Leading League, Yards Gained, Rushing       2         2       1933, 2012       Most Yards Gained Rushing, Season       2,709       2012         2,625       1983       2,523       1983       2,523       1985	Most Touchdown           30
629       1983         609       1979         588       1984         Fewest Rushing Attempts, Season         304       1932         315       1982         320       1943         Most Rushing Attempts, Game       1943         64       vs. Rams       12/25/51         62       vs. Packers       10/24/48         Most Rushing Attempts, Both Teams, Game       10/24/48         99       Redskins (62) vs. Packers (37)       10/24/48         Fewest Rushing Attempts, Both Teams, Game         36       Redskins (62) vs. Packers (37)       10/24/48         Fewest Rushing Attempts, Both Teams, Game         36       Redskins (21) vs. Lions (15)       12/05/99         RUSHING - YARDS GAINED       Seasons Leading League, Yards Gained, Rushing       2         2,709       2012       2,625       1933         2,709       2012       2,625       1983         2,523       1985       1985         Fewest Yards Gained Rushing, Season	Most Touchdown           30
629       1983         609       1979         588       1984         Fewest Rushing Attempts, Season         304       1932         315       1982         320       1943         Most Rushing Attempts, Game       1943         64       vs. Rams       12/25/51         62       vs. Packers       10/24/48         Most Rushing Attempts, Both Teams, Game       10/24/48         99       Redskins (62) vs. Packers (37)       10/24/48         Fewest Rushing Attempts, Both Teams, Game         36       Redskins (62) vs. Packers (37)       10/24/48         Fewest Rushing Attempts, Both Teams, Game         36       Redskins (21) vs. Lions (15)       12/05/99         RUSHING - YARDS GAINED       Seasons Leading League, Yards Gained, Rushing       2         2	Most Touchdown           30
629       1983         609       1979         588       1984         Fewest Rushing Attempts, Season         304       1932         315       1982         320       1943         Most Rushing Attempts, Game       19/24/48         64       vs. Rams       12/25/51         62       vs. Packers       10/24/48         Most Rushing Attempts, Both Teams, Game       10/24/48         99       Redskins (62) vs. Packers (37)       10/24/48         Fewest Rushing Attempts, Both Teams, Game         36       Redskins (62) vs. Packers (37)       10/24/48         Fewest Rushing Attempts, Both Teams, Game         36       Redskins (21) vs. Lions (15)       12/05/99         RUSHING - YARDS GAINED       Seasons Leading League, Yards Gained, Rushing       2         2       1933, 2012       Most Yards Gained Rushing, Season       2         2       2,625       1983       2         2       2,625       1983       2         2       2,625       1983       2         2       2,625       1983       1985         Fewest Yards Gained Rushing, Season       1944       1	Most Touchdown           30
629       1983         609       1979         588       1984         Fewest Rushing Attempts, Season         304       1932         315       1982         320       1943         Most Rushing Attempts, Game       1943         64       vs. Rams       12/25/51         62       vs. Packers       10/24/48         Most Rushing Attempts, Both Teams, Game       10/24/48         99       Redskins (62) vs. Packers (37)       10/24/48         Fewest Rushing Attempts, Both Teams, Game         36       Redskins (62) vs. Packers (37)       10/24/48         Fewest Rushing Attempts, Both Teams, Game         36       Redskins (21) vs. Lions (15)       12/05/99         RUSHING - YARDS GAINED       Seasons Leading League, Yards Gained, Rushing       2         2	Most Touchdown           30
629       1983         609       1979         588       1984         Fewest Rushing Attempts, Season         304       1932         315       1982         320       1943         Most Rushing Attempts, Game       19/24/48         64       vs. Rams       12/25/51         62       vs. Packers       10/24/48         Most Rushing Attempts, Both Teams, Game       10/24/48         99       Redskins (62) vs. Packers (37)       10/24/48         Fewest Rushing Attempts, Both Teams, Game         36       Redskins (21) vs. Lions (15)       12/05/99         RUSHING - YARDS GAINED       Seasons Leading League, Yards Gained, Rushing       2         2       1933, 2012       Most Yards Gained Rushing, Season       2,709       2012         2,625       1983       2,523       1985       1985         Fewest Yards Gained Rushing, Season         904       1944       1,037       1965	Most Touchdown           30

#### Most Yards Gained Rushing, Game

it laius ballieu Nusillig, ballie	
420 vs. Giants	
352 vs. Rams	
307 vs. Falcons	

#### Fewest Yards Gained Rushing, Game

5.	vs. Bears	
10	vs. Buccaneers	
14		.(Last: at Panthers, 11/22/15)

#### Most Yards Gained Rushing, Both Teams, Game

558	Redskins	(420) vs.	Giants (1	138)	10/08/33
531	Redskins	(255) vs.	Browns	(276)	11/15/59

# Fewest Yards Gained Rushing, Both Teams, Game (since 1950)

ICE 1930J					
64	. Redskins	(48) vs.	Bears (	16).	10/25/64
65	. Redskins	(77) vs.	Eagles	(-12	)
76	. Redskins	(18) vs.	Texans	[58]	

# RUSHING - AVERAGE GAIN

Highest Average Gain, Rushing, Season

5.2	
4.8	
4.8	

#### Lowest Average Gain, Rushing, Season

oc Avorago bann, Nabining, Be	100011
2.6	
2.7	

# RUSHING - TOUCHDOWNS

Seasons Leading League, Touchdowns, Rushing 41983, 91, 96, 99
Most Touchdowns, Rushing, Season         1983           30
Fewest Touchdowns, Rushing, Season 4
Most Touchdowns, Rushing, Game 6vs. Steelers10/14/34 5vs. Browns10/13/91
Most Touchdowns, Rushing, Both Teams, Game 7Redskins (2) at Bills (5)11/03/96 7Redskins (4) vs. Giants (3)11/27/66

# PASSING - ATTEMPTS

Seasons Leading League, Passing Attempts
61937-38, 43-44, 47, 67
Consecutive Seasons Leading League, Passing Attempts
2 1937-38, 43-44
Most Passes Attempted, Season

#### 

Fewest Passes Attempted, Season 92	Most
Most Passes Attempted, Game 63vs. Lions (43 comp.)11/04/90 63vs. Raiders (32)10/29/89 60vs. Giants (28)11/23/97	Fewe
Fewest Passes Attempted, Game 7 Three times(Last: vs. Giants, 12/11/60) 10 vs. Cowboys	Most
Most Pass Attempts, Both Teams, Game           100	Fewe
Most Consecutive Passes Attempted, No Interceptions (reg. season) 379	Most
PASSING - COMPLETIONS	Fewe
Seasons Leading League, Passing Completions 9	(sinc
Consecutive Seasons Leading League, Passing Completions 31943-45, 47-49	
Most Passes Completed, Season         2015           386         2016           367         2016           364         2014	Seas (sinc
Fewest Passes Completed, Season 331933 441934	Most
Most Passes Completed, Game           43vs. Lions	Fewe
Fewest Passes Completed, Game Ovs. Giants12/11/60	M
Most Passes Completed, Both Teams, Game           68	Most Most
Fewest Passes Completed, Both Teams, Game (since 1950) 6Redskins (0) vs. Giants (6)12/11/60 8Redskins (5) vs. Steelers (3)11/18/51 11Redskins (3) vs. Steelers (8)10/18/59	
PASSING - YARDS GAINED	Seas
Seasons Leading League, Passing Yardage 8	Cons
Most Consecutive Seasons Leading League, Passing Yardage	age
2 1947-48	High

# Most Net Yards Gained, Passing, Season

4,349	1989
4,242	2016
4,136	1000

#### Fewest Net Yards Gained, Passing, Season

216	
459	
514	

#### Most Net Yards Gained, Passing, Game

501 vs. Yanks	
482 vs. Lions	
454 vs. 49ers	

#### Fewest Yards Gained, Passing, Game

-32 vs. Steelers	11/27/55
-28 vs. Steelers	12/07/58
-13 vs. Steelers	10/18/59

#### Most Yards Gained, Passing, Both Teams, Game

871	Redskins	(403) vs.	Texans	(468)	09/19/10
849	Redskins	(378) vs.	Vikings	[471]	11/02/86
821	Redskins	(316) vs.	Giants (S	505)	.10/28/62

#### Fewest Yards Gained, Passing, Both Teams, Game

(since 1950)

52 Redskins (0) vs. Giants (52)	
95 Redskins (50) vs. Steelers (45)	11/18/51
100 Redskins (23) vs. Steelers (77)	10/18/59

#### PASSING - TIMES SACKED

# sons Leading League, Fewest Times Sacked

since 1982)

1
---

#### Most Times Sacked, Season

61	
58	
52	
52	

#### Fewest Times Sacked, Season

9	
11	
17	

Most Times Sacked, Game	
10 vs. Bills	
9vs. Cardinals	11/19/78
9 vs. Cardinals	10/04/64

#### Most Times Sacked, Both Teams, Game

13 Redskins (10) vs. Jaguars (3)	09/14/14
13 Redskins (4) vs. Cardinals (9)	
13 Redskins (8) vs. Chiefs (5)	09/18/83

#### PASSING - COMPLETION PCT.

Seasons Leading	League, Completion Percentage
11	1937, 39-40, 42-45, 47-48, 69-70, 2015

Consecutive Seasons Leading League, Completion Percentage

#### 

### lighest Completion Percentage, Season

69.5 (555 atts/386	comp)	2015
66.5 (547 atts/364	comp)	2014
65.8 (442 atts/291	comp)	2012

Lowest Completion Percentage, Season	
18.5 (92 att./17 comp.)	
25.4 (138 att./35 comp.)	
27.4 (175 att./48 comp.)	

### PASSING - TOUCHDOWNS

Most Touchdowns, Passing, Season	
33	
31	
30	
30	

Fewest Touchdows, Passing, Season	
1	3
1	2

#### Most Touchdowns, Passing, Game

Mos

6 vs. Falcons	
6 vs. Cardinals	
6 vs. Brooklyn	10/31/43

#### Most Touchdowns Passes, Both Teams, Game

11 Redskins (4) vs. Giants (7)	
9 Redskins (5) vs. Bears (4)	
9 Redskins (3) vs. Rams (6)	12/11/49

# PASSING - HAD INTERCEPTED

st Pass	es Had Int	ercepted, Seasc	n
35			
34			
32			

#### Fewest Passes Had Intercepted, Season

6	
8	
9	

#### Most Passes Had Intercepted, Game

8 vs. Bears	
7 vs. Eagles	
7 vs. Giants	
7 vs. Steelers	12/03/50

#### Most Passes Had Intercepted, Both Teams, Game

2/08/63
12/01/35
11/03/35

### PUNTING

Seasons Leading League (Average Distance) 7	st: 2014)
Most Consecutive Seasons Leading League (Average Distance)	3
4*	940-43
<b>Most Punts, Season</b> 113 112 103 103	1935 2004
Fewest Punts, Season (since 1940)	
33	1945
45	1946

#### Most Punts, Game

14 vs. Eagles	
13 vs. Giants	
12 vs. Eagles	

#### Fewest Punts, Game

0 ..... Many times ...... (Last: vs. Cardinals, 11/05/00)

#### Most Punts, Both Teams, Game

28...... Redskins (14) vs. Eagles (14)...... 11/05/39

#### Fewest Punts, Both Teams, Game

2 Redskins (1) vs. Saints (1)	11/18/90
2 Redskins (1) vs. Packers (1)	10/17/83
2 Redskins (1) vs. Eagles (1)	09/17/67

### **PUNTING - AVERAGE DISTANCE**

Highest Average Distance, Punting	, Season (since 1939)
46.9	
45.9	
45.5	

#### Lowest Average Distance, Punting, Season (since 1939)

34.5	
37.3	
37.5	

# **PUNT RETURNS**

# 

61	
57	
56	

#### Fewest Punt Returns, Season

15	
22	
23	

#### Most Punt Returns, Game

11 vs.	Buccaneers	
10 vs.	Saints	12/26/82

#### Most Punt Returns, Both Teams, Game

# PUNT RETURNS - FAIR CATCHES

#### Fewest Fair Catches, Season 2......1984

2	
4	
4	

### Most Fair Catches, Season

28	
27	
24	

#### Most Fair Catches, Game

5at Cardinals	
5 vs. Steelers	
5 vs. Cardinals	09/14/97

# PUNT RETURNS - YARDS GAINED

Most Yards, Punt Returns, Season	
6881976 6751941 6151987	
Fewest Yards, Punt Returns, Season	Μ
45	
119	Ν
Most Yards, Punt Returns, Game	
155 vs. Rams	
142 vs. Giants	N
Fewest Yards, Punt Returns, Game	
-28* vs. Cowboys	
-9 vs. Eagles	
Most Yards, Punt Returns, Both Teams, Game	F
177	
177	
Fewest Yards, Punt Returns, Both Teams, Game Isince 1941)	Ν
-9	
-8Redskins (-2) at Eagles (-6)10/05/80 -8 Redskins (-8) vs. Giants (0)	
	Ν
PUNT RETURNS - AVERAGE YARDS	
Highest Average, Punt Returns, Season (since 1941)	
15.0	
13.3	Н
Lowest Average, Punt Returns, Season (since 1941)	
1.7	
4.0	L
	-
PUNT RETURNS - TOUCHDOWNS	
PUNT RETURNS - TOUCHDOWNS Most Touchdowns, Punt Returns, Season 3	
Most Touchdowns, Punt Returns, Season 3	N
Most Touchdowns, Punt Returns, Season	M
Most Touchdowns, Punt Returns, Season 3	M
Most Touchdowns, Punt Returns, Season 3	Μ
Most Touchdowns, Punt Returns, Season 3	

Mo

st Kickoff Returns, Season	
78	
74	
73	
73	
71	

#### Fewest Kickoff Returns, Season

23	
26	
29	
29	

#### Most Kickoff Returns, Game

y	VS. Packers			10/1//83
8	Multiple times	íLast: vs	. Chiefs.	12/08/131

#### Most Kickoff Returns, Both Teams, Game

19*	Redskins (7) \	/s. Giants (12)	11/27/66
17	Redskins (9) v	/s. Packers (8	]10/17/83

# KICK RETURNS - YARDS GAINED

#### Most Yards, Kickoff Returns, Season

1,720	1962
1,718	1963
1,685	1994

#### Fewest Yards, Kickoff Returns, Season (since 1941)

580	. 1941
616	1943
628	10.45

#### Most Yards, Kickoff Returns, Game

239 vs. Giants	
236 vs. Browns	
236 vs. Eagles	

#### Most Yards, Kickoff Returns, Both Teams, Game

453....... Redskins (236) vs. Eagles (217)....... 09/28/47 401....... Redskins (193) vs. Packers (208)......10/17/83

### KICK RETURNS - AVERAGE YARDS

#### Highest Average, Kickoff Returns, Season (since 1941)

-	28.2		. 1962
		(23 returns/640 yds.)	
		(64 returns/1718 yds.)	

#### Lowest Average, Kickoff Returns, Season (since 1941)

18.0 (62 returns/1113 yds.)	
18.3 (74 returns/1355 yds.)	
18.4 (37 returns/682 yds.)	

### **KICK RETURNS - TOUCHDOWNS**

# Most Touchdowns, Kickoff Returns, Season

#### Most Touchdowns, Kickoff Returns, Game 1...... Multiple times ..... (Last: vs. Panthers, 11/22/15)

# FUMBLES

#### Fewest Fumbles, Season

13	
14	
15	

#### Most Fumbles, Season

36	
35	
35	

10/00/00

Most Fumbles, Game

8vs. Raiders	
7vs. Chargers	
Most Fumbles, Both Teams, Game 13 Redskins (4) vs. Cardinals (9) 10/25/76	F
13	м
FUMBLES LOST	н
Most Fumbles Lost, Season 23	
Fewest Fumbles Lost, Season	L
6	
Most Fumbles Lost, Game 5 vs. Falcons	
5vs. Oilers10/30/88	S
FUMBLES RECOVERED	м
Most Fumbles Recovered, Season, Own and Opponents' 40 (own 18, opponents 22)	al
35 (own 13, opponents 22)1976	S
Fewest Fumbles Recovered, Season, Own and Opponents' 12 (6 own, 6 opp)1994	F
Most Fumbles Recovered, Game, Own and Opponents' 10*vs. Cardinals (2 own, 8 opp)10/25/76	
Fewest Own Fumbles Recovered, Season 21958	М
Most Own Fumbles Recovered, Season 26	
Fewest Opponents' Fumbles Recovered, Season (since 1945)	F
52008	м
Most Opponents' Fumbles Recovered, Season 261983	
FUMBLES - RECOVERED FOR TOUCHDOWN	
Most Touchdowns, Fumbles Recovered, Season, Own and Opponents'	F
3Five times (Last: 2012)	
Most Touchdowns, Fumbles Recovered, Game, Own and Opponents'	м
2 at Vikings	
TURNOVERS	S
Most Turnovers, Season 461988	
46	м

### 

# Most Turnovers, Game 10.....vs. Giants......12/04/38 9.....vs. Bears......12/08/40 Fewest Turnovers, Game 0 ...... Multiple times ...... (Last: vs. Cowboys, 11/24/16) Most Turnovers, Both Teams, Game lighest Turnover/Takeaway Ratio, Season owest Turnover/Takeaway Ratio, Season PENALTIES Seasons Leading League, Fewest Penalties Most Consecutive Seasons Leading League, Fewest Penalties Seasons Leading League. Most Penalties Fewest Penalties. Season Most Penalties. Season Fewest Penalties, Game O..... Multiple times ......... [last vs. Panthers, 11/16/03] **Most Penalties. Game** 17.....vs. Steelers ......10/10/48 16..... vs. Yanks...... 11/11/45 Fewest Penalties, Both Teams, Game 2 ...... Redskins (0) vs. Vikings (2) ...... 12/22/73 Most Penalties, Both Teams, Game YARDS PENALIZED Seasons Leading League, Fewest Yards Penalized

10......1935, 53-54, 56-58, 70, 85, 95, 97

Most Consecutive Seasons Leading League, Fewest Yards
Penalized
3

#### Fewest Yards Penalized, Season

166	
275	
321	
Most Yards Penalized, Season	

1,130	
1,110	
1,047	

#### **Fewest Yards Penalized, Game**

O..... Multiple times ..... (Last: vs. Panthers, 11/16/03)

#### Most Yards Penalized, Game

178 vs. Giants	
160 vs. Steelers	
142 vs. Giants	

#### Most Yards Penalized, Both Teams, Game

226 ........... Redskins (142) vs. Cardinals (124) ........11/08/53

# **DEFENSIVE RECORDS**

#### SCORING

Most Seasons Leading League, Fewest Points Allowed 21943, 82
Fewest Points Allowed, Season         1932           79
Fewest Points Allowed, Game O Multiple times
Most Points Allowed, Season         2013           478         2014           438         2014           432         1954
Most Points Allowed, Game         12/08/40           73vs. Bears         11/07/54           62vs. Browns         11/07/54           59vs. Eagles         11/15/10
Most Points Allowed, One Half           45vs. Eagles (1st)           45vs. Bears (2nd)           42vs. Bears (2nd)           10/26/47
Most Points Allowed, One Quarter           31vs. Broncos (4th)10/27/13           31vs. Bears (2nd)09/29/85           28vs. Eagles (1st)11/15/10           28vs. Chiefs (2nd)09/30/01           28vs. Cardinals (2nd)09/20/50
Fewest Touchdowns Allowed, Season         1934           10
Fewest Touchdowns Allowed, Game O Multiple times (Last: vs. Eagles, 11/18/12)

#### Most Touchdowns Allowed, Season

59	
57	
53	

#### POINTS AFTER TOUCHDOWN

Fewest PATs Allowed, Season	
12	
14	
16	

### Most PATs Allowed, Season

5	9	2013
5	4	1954
5	iO	2014

#### Most PATs Allowed, Game

8 ..... Multiple times ...... (Last: vs. Eagles, 11/15/10)

#### FIELD GOALS

Fewest Field Goals Allowed, Seaso	n
1	
2	
3	
3	

#### Most Field Goals Allowed, Season

34	
31 Two times	(Last: 2009)

#### Most Field Goals Allowed, Game

### FIRST DOWNS

Fewest First Downs Allowed, Season 79 82	
Most First Downs Allowed, Season 358 340	
Most First Downs Allowed, Game 35vs. Bengals 34vs. Patriots	
Fewest First Downs Allowed, Rushing, Season 47 52	
Most First Downs Allowed, Rushing, Season	
149 146	
149	
149 146 Most First Downs Allowed, Rushing, Game 25	12/02/51 11/03/96 

Most First Downs Allowed, Passing, Game 24 vs. Saints
Fewest First Downs Allowed, Penalty, Season 3
Most First Downs Allowed, Penalty, Season 36
Most First Downs Allowed, Penalty, Game 8vs. Bengalsvs. 10/30/16
NET YARDS GAINED RUSHING & PASSING
Most Seasons Leading League, Fewest Yards Allowed 51935-37, 39, 46
Most Consecutive Seasons Leading League, Fewest Yards Allowed 3*1935-37
Fewest Yards Allowed, Season 1,9501943
Fewest Yards Allowed, Game 51vs. Giants (-1 rush/52 pass)12/11/60 51vs. Giants (1 rush/50 pass)09/27/42
Most Yards Allowed, Season 6,2282010
Fewest Yards Allowed, Season
1,926
1,9411942
1,941
1,941
1,941
1,941
1,941
1,941
1,941

Most Rushing Attempts Allowed, Season 625
Most Rushing Attempts Allowed, Game 64 Three times (Last: 12/02/51)
Fewest Touchdowns Allowed, Rushing, Season 3
Most Touchdowns Allowed, Rushing, Season 26
Most Touchdowns Allowed, Rushing, Game 5 Four times
PASSING
Most Seasons Leading League, Fewest Yards Allowed 71939, 42, 45, 52-53, 80, 85
Most Consecutive Seasons Leading League, Fewest Yards Allowed
2
Fewest Yards Allowed, Passing, Season 682
Fewest Yards Allowed, Passing, Game -12vs. Cardinals11/21/80 -3vs. Giants10/01/39
Most Yards Allowed, Passing, Season 4,511
Most Yards Allowed, Passing, Game 507 vs. Cardinals
Fewest Touchdowns Allowed, Passing, Season 4
Most Touchdowns Allowed, Passing, Season 37
Most Touchdowns Allowed, Passing, Game 7vs. Giants10/28/62 7vs. Eagles10/17/54
Fewest Pass Attempts Allowed, Season
159
Fewest Pass Attempts Allowed, Game 1vs. Giants09/27/42 8vs. Cowboys12/10/00
Most Pass Attempts Allowed, Season 636
Most Pass Attempts Allowed, Game 63 vs. Bears

Fewest Pass Completions Allowed, Season 45
62
Fewest Pass Completions Allowed, Game Ovs. Eagles10/18/36 1 Two times
Most Pass Completions Allowed, Season 3932012 3672010
Most Pass Completions Allowed, Game 38
SACKS
Most Sacks, Season 66
Fewest Sacks, Season 18
Most Sacks, Game         09/14/14           10
Most Opponents Yards Lost Attempting to Pass, Season           529         1984           424         1987           424         1986
Most Opponents Yards Lost Attempting to Pass, Game 99 vs. Buccaneers
Fewest Opponents Yards Lost Attempting to Pass, Season 952006 1101956
INTERCEPTIONS BY
Most Seasons Leading League, Interceptions 31964, 71, 83
Most Passes Intercepted By, Season 34
Most Passes Intercepted By, Game 7vs. Eagles11/03/35 6vs. Chargers10/31/83
Fewest Passes Intercepted By, Season         2006           6         2014           7         2014           11         Three times
Most Consecutive Games, One or More Passes Intercepted By 361962-65
Most Yards Returning Interceptions, Season 598

# Most Yards Returning Interceptions, Game 173 ...... vs. Cardinals ...... 11/29/92 Fewest Yards, Returning Interceptions, Season Most Yards Returning Interceptions, Both Teams, Game 206...... Redskins (23) vs. Cardinals (183)...... 11/08/42 Most Touchdowns, Returning Interceptions, Season Most Touchdowns, Returning Interceptions, Game 2 ..... vs. Yanks ..... 10/31/48 Most Touchdowns, Returning Interceptions, Both Teams, Game 3 ..... Redskins (0) vs. Bears (3) ..... 12/08/40 PUNT RETURNS Fewest Opponents Punt Returns, Season Most Opponents Punt Returns, Season

65	
52	

Fewest Yards Allowed,	Punt Returns, Season
34	

#### 

Highest Avg. Allowed, Punt Retu	ns, Season
16.8	
14.4	

Most Touchdowns Allowed, Punt Re	eturns, Season
3	
3	
2 Multiple times	

# KICKOFF RETURNS

Fewest Opponents Kickoff Returns, Season (since 1940 26 28	.1944
Most Opponents Kickoff Returns, Season (since 1940)	
91	.1983
77	1999
Fewest Yards Allowed, Kickoff Returns, Season (since 19	14UJ
566	1944
582	
625	
020	1929

Most Yards Allowed, Kickoff Returns, Season (since 1940) 1,7721999
1,772
Lowest Average Allowed, Kickoff Returns, Season (since 1940) 16.3
Highest Average Allowed, Kickoff Returns, Season 28.21953 27.71998
Most Touchdowns Allowed, Kickoff Returns, Season 2 Three times
FUMBLES
Most Opponents' Fumbles, Season
46
Fewest Opponents' Fumbles, Season
9
Most Opponents' Fumbles, Game 9vs. Cardinals
Most Opponents' Fumbles Recovered, Season 271983
Most Opponents' Fumbles Recovered, Game 8vs. Cardinals
Fewest Opponents' Fumbles Recovered, Season
5
Most Touchdown Returns, Fumbles Recovered, Game 2 Two times
TURNOVERS
Fewest Opponents' Turnovers, Season
12
Most Opponents' Turnovers, Season 61
55
Most Opponents' Turnovers, Game 10vs. Cardinals (9 ints/1 fum)10/25/76 8vs. Chargers (6 ints/2 fum)10/31/83

#### \*Asterisks indicate NFL records

SERVICE
Most Seasons
20
Most Games Played, Career           295         1983-2002           215         1979-94           205         1980-93
Most Consecutive Games Played, Career           196
Most Consecutive Games Started, Career 192 Len Hauss
SCORING
Most Seasons Leading League, Scoring1
Most Seasons Leading Team (all consecutive) 12
POINTS
Most Points, Career 1,206 Mark Moseley
Most Points, Season
161
Most Points, No Touchdowns, Season 161 Mark Moseley
Most Seasons, 100 or More Points           4Chip Lohmiller
Most Points, Rookie Season 118 Scott Blanton
Most Points, Game 24 Larry Brown vs. Eagles (4 TDs)

# Most Consecutive Games Scoring

92 Chip Lohmiller	
91 Mark Moseley	
70 Mark Moseley	

# TOUCHDOWNS

Most Seasons Leading League, Touchdowns	
1 Stephen Davis	
1 Terry Allen	
1 George Rogers	
1John Riggins	
1Larry Brown	1973
1 Richard Todd	
1Cliff Battles	1937

#### Most Seasons Leading Team

5 Clinton Portis	2004-08
5 John Riggins	
5 Hugh Taylor	
4 Stephen Davis	
4 Gary Clark	1986-87, 89-90
4 Larry Brown	
4 Charley Taylor	
4 Bobby Mitchell	
4 Andy Farkas	1938-39, 1942-43

#### Most Consecutive Seasons Leading Team

5 Clinton Portis	2004-08
4 Stephen Davis	
4 Larry Brown	
4 Charley Taylor	
4 Bobby Mitchell	

#### Most Touchdowns, Career

90 Charley Taylor	
85 John Riggins	1976-79. 1981-85
65 Art Monk	,

#### Most Touchdowns, Season

24 John Riggins	1983
21 Terry Allen	
18 George Rogers	1986

#### Most Touchdowns, Rookie, Season

13 Alfred Morris	
10 Charley Taylor	
8Skip Hicks	
8 Charlie Brown	

#### Most Touchdowns, Game

4Larry Brown vs. Eagles	12/16/73
4 Dick James vs. Cowboys	12/17/61
3 Multiple times (Last: Robert Kelley vs.	

#### Most Consecutive Games Scoring Touchdowns

13 George Rogers	1985-86
13 John Riggins	1982-83

# POINTS AFTER TOUCHDOWNS

#### Most Seasons Leading League, PATs

1 Chip Lohmiller	
1 Mark Moseley	
1 Riley Smith	1937

#### Most (Kicking) PATs Attempted, Career

442 Mark Moseley	1974-86
267 Chip Lohmiller	
176 Curt Knight	1969-73

# Most (Kicking) PATs Attempted, Season 63...... Mark Moseley...... 1983 56..... Chip Lohmiller ...... 1991 Most (Kicking) PATs Attempted, Game Most (One-Point) PATs, Career 417 ...... Mark Moseley......1974-86 Most (One-Point) PATs, Season 62..... Mark Moseley..... 1983 Most (One-Point) PATs, Game 8 ..... Dick Poillon vs. Yanks ..... 10/31/48 Most Consecutive (Kicking) PATs 213 ...... Chip Lohmiller ...... 1988-94 Highest (Kicking) PAT Percentage, Career (min. 200 PATs) 98.1 ...... Chip Lohmiller (262-267) ...... 1988-94 Most (Kicking) PATs. No Misses. Season 56..... Chip Lohmiller ..... 1991 Most (Kicking) PATs, No Misses, Game 7.....Nick Novak vs. 49ers......10/23/05 Most Two-Point Conversions, Career 2 ..... Jamison Crowder...... 2015 Most Two-Point Conversions, Season

#### Most Two-Point Conversions, Game

1..... Multiple times.......(Last: Jamison Crowder vs. PHI, 12/26/15)

# FIELD GOALS

Most Seasons Leading League 4 Mark Moseley	6-77, 79, 82
Most Consecutive Seasons Leading League	
2 Chip Lohmiller	1991-92
2 Mark Moseley	
Most Seasons Leading Team (all consecutive) 12 Mark Moseley 7 Chip Lohmiller 5 Curt Knight	1988-94
Most Field Goals Attempted, Career	
397 Mark Moseley	1974-86
245 Chip Lohmiller	

175 ...... Curt Knight......1969-73

Most Field Goals Attempted, Season	Mo
49 Curt Knight	
47 Mark Moseley	
43 Chip Lohmiller	
Most Field Goals Attempted. Game	
7Curt Knight vs. Oilers	Mo
	INI
6 Graham Gano vs. Titans	
6Brett Conway vs. Giants	
6 Chip Lohmiller vs. Eagles	
6 Chip Lohmiller vs. Eagles	
6 Mark Moseley vs. Saints 10/26/80	
6 Curt Knight vs. Bears	Mo
Most Field Goals, Career	
263 Mark Moseley	
175 Chip Lohmiller	
101	
Most Field Goals, Season	Mo
	IVIL
33 Mark Moseley	
31 Graham Gano	
31 Chip Lohmiller 1991	
31 Dustin Hopkins	
	Mo
Most Field Goals, Rookie, Season	
26 Scott Blanton	
22 Charlie Gogolak	Mo
19 Chip Lohmiller	
Most Field Goals, Game	Mo
5	INIC
5	
5	
5 Chip Lohmiller vs. Eagles	
5 Chip Lohmiller vs. Bills	Mo
5 Mark Moseley vs. Saints	
5 Curt Knight vs. Colts	
5 Curt Knight vs. Bears	
5 Curt Knight vs. Oilers	
	Mo
Most Field Goals, One Quarter	
4* Curt Knight vs. Giants (2nd) 11/15/70	
Most Consecutive Games Scoring Field Goals	
28 Chip Lohmiller	Ma
16 Mark Moseley 1976-77	Mo
Most Consecutive Field Goals	
23 Mark Moseley	
18 Kai Forbath	
17 Kai Forbath	Mo
Most Consecutive Field Goals Made to Start a Career	
17*	
Longest Field Goal	Mo
59	IVIL
57	
56 Chip Lohmiller vs. Colts	
56 Chip Lohmiller vs. Colts	
56 Chip Lohmiller vs. Colts	Mo
56	Mo
56	Ma
56	Ma
56	Ma
56	Ма
56	Μα
56	Ma
56	Mo
56	Ма

#### Most Field Goals, No Misses, Game

5 Dustin Hopkins vs. Giants	09/25/16
5 Shaun Suisham vs. Jets	
5 Chip Lohmiller vs. Vikings	10/25/92
5 Chip Lohmiller vs. Bills	12/30/90

#### Most Field Goals, 50 or More Yards, Career

# Most Field Goals, 50 or More Yards, Season

4 Graham Gano	. 2011
4 Mark Moseley	.1977
3 Dustin Hopkins	
3 Brett Conway	
3 Chip Lohmiller	1990

### Most Field Goals, 50 or More Yards, Game

2.....Four times.......(Last: Brett Conway, vs. Bears, 10/31/99)

# SAFETIES

Most Safeties, Career	
2 Willie Wi	lkin1938-43

lost Sa	afeties, Season	
2.	Willie Wilkin	

#### Most Safeties, Game

1...... Multiple players ...... (Last: Houston Bates at CAR, 11/22/15)

### **RUSHING - ATTEMPTS**

#### Most Seasons Leading Team, Attempts

6	Larry Brown	
5	Clinton Portis	
5	John Riggins	

#### Most Consecutive Seasons Leading Team, Attempts

6 Larry Brown	
4 Alfred Morris	
4 Stephen Davis	
4 Dan Bosseler	

#### Most Attempts, Career

1,988 John Riggins	
1,667 Clinton Portis	
1,530 Larry Brown	

#### Most Attempts, Season

375 John Riggins	
356 Stephen Davis	
352 Clinton Portis	2005

#### Most Attempts, Rookie, Season

335 Alfred Morris	
235 Mike Thomas	1975
233 Reggie Brooks	

#### Most Attempts, Game

45* Jamie Morris vs. Bengals	12/17/88
39 Earnest Byner vs. Patriots	
38 Stephen Davis vs. Cardinals	
38 Jamie Morris vs. Eagles	

# RUSHING - YARDS GAINED

#### Most Seasons Leading League, Yards Gained, Rushing

1Larry Brown	
1Cliff Battles	
1Jim Musick	
1Cliff Battles	

#### Most Yards Gained, Rushing, Career

7,472 John Riggins	1976-79, 1981-85
6,824 Clinton Portis	
5,875 Larry Brown	

#### Most Seasons, 1,000 or More Yards Rushing

4 Clinton Portis	2004-05, 2007-08
4 John Riggins	
3 Alfred Morris	
3 Stephen Davis	

#### Most Consecutive Seasons, 1,000 or More Yards Rushing

3 Alfred Morris	
3 Stephen Davis	
2 Clinton Portis	
2 Clinton Portis	2004-05
2 Terry Allen	
2 Earnest Byner	
2 George Rogers	
2 John Riggins	
2 John Riggins	

#### Most Yards Gained, Rushing, Season

1,613 Alfred Morris	
1,516 Clinton Portis	
1,487 Clinton Portis	2008

#### Most Yards Gained, Rushing, Rookie, Season

1,613 Alfred Morris	2012
1,063 Reggie Brooks	1993
919 Mike Thomas	1975

#### Most Yards Gained, Rushing, Game

221 Gerald Riggs vs. Eagles	09/17/89
215 Cliff Battles vs. Giants	
206 George Rogers vs. Cardinals	12/21/85

#### Most Games, 200 or More Yards Rushing, Career

#### (Regular Season)

1 Alfred Morris	2012-15
1Gerald Riggs	1989-91
1 George Rogers	
1 Cliff Battles	1932-37

#### Most Games, 200 or More Yards Rushing, Season

1 Alfred Morris	
1 Gerald Riggs	
1 George Rogers	
1 Cliff Battles	

#### Most Games, 100 or More Yards Rushing, Career (Regular Season)

-	
26 Clinton Portis	
19 John Riggins	
19 Larry Brown	
18 Stephen Davis	

#### Most Games, 100 or More Yards Rushing, Season

9 Clinton Portis	2005
7 Alfred Morris	2012
7 Rob Goode	1951

#### Most Consecutive Games, 100 or More Yards Rushing

5 Clinton Portis	
5 Ladell Betts	
5 Clinton Portis	
5 Rob Goode	

#### Longest Run From Scrimmage

88 Billy Wells vs. Cardinals	11/21/54
85 Reggie Brooks vs. Eagles	09/19/93
80 Rob Goode vs. Packers	09/24/50

## RUSHING - AVERAGE GAIN

Highest Average Gain, Rushing, Career (min. 750 att.)		
4.37 Alfred Morris (1,078-4,713)	2012-15	
4.19 Stephen Davis (1,383-5,790)		
4.18 Cliff Battles (839-3,511)		

#### Highest Average Gain, Rushing, Season (min. 100 att.)

	eann, naonning, eoaoon (	
6.79 Ro	bert Griffin III (120-815)	
	ank Atkins (147-797)	
	n Bosseler (119-644)	

#### Highest Average Gain, Rushing, Game (min. 10 att.)

### RUSHING - TOUCHDOWNS

#### Most Seasons Leading League, Touchdowns, Rushing

1 Stephen Davis	
1 Terry Allen	
1 George Rogers	
1John Riggins	
1 Rob Goode	1951
1 Andy Farkas	
1Cliff Battles	

#### Most Seasons Leading Team, Touchdowns, Rushing

7 John Riggins	1978-79, 81-85
5 Clinton Portis	
4 Stephen Davis	
4Larry Brown	

#### Most Consecutive Seasons Leading Team, Touchdowns, Rushing

5 Clinton Portis	2004-08
5 John Riggins	
4 Stephen Davis	
4 Larry Brown	

#### Most Touchdowns, Rushing, Career

79 John Riggins	1976-79, 81-85
46 Clinton Portis	
45 Stephen Davis	
37 Terry Allen	

#### Most Touchdowns, Rushing, Season

24 John Riggins	
21 Terry Allen	
18 George Rogers	

#### Most Touchdowns, Rushing, Rookie, Season

13 Alfred Morris	
8 Skip Hicks	
7 Robert Griffin III	
7 Don Bosseler	1957

#### Most Touchdowns, Rushing, Game

3 Darrel Young vs. Chargers 3 Roy Helu, Jr. vs. Bears	
3 Alfred Morris vs. Cowboys	12/30/12
3 Clinton Portis vs. 49ers	10/23/05
3 Stephen Davis vs. Rams	
3 Stephen Davis vs. Jets	
3 Stephen Davis vs. Giants	
3 Skip Hicks vs. Eagles	
3 Terry Allen vs. Colts	
3 Terry Allen vs. Giants	
3 Gerald Riggs vs. Bengals	
3 Earnest Byner vs. Dolphins	12/02/90
3 John Riggins vs. Lions	10/13/85
3 Otis Wonsley vs. Lions	11/11/84
3 John Riggins vs. Rams	01/01/84
3 Reggie Evans vs. Lions	10/23/83
3 John Riggins vs. Cardinals	10/09/83
3 Ray McDonald vs. Saints	
3 Dick James vs. Cowboys	12/17/61
3 Don Bosseler vs. Eagles	
3 Andy Farkas vs. Bears	12/19/43
3 Andy Farkas vs. Dodgers	11/12/39
3 Andy Farkas vs. Rams	09/25/38
3 Cliff Battles vs. Giants	10/17/37

#### Most Consecutive Games Rushing for Touchdowns

13 George Rogers	1985-86
13 John Riggins	1982-83
10 Terry Allen	

### PASSING - PASSER RATING

#### Most Seasons Leading League, Passer Rating 6\* Sammy Baugh 1937 40 43 45

6^ Sammy Baugn 1937, 40, 43, 4	15, 47, 49
2 Sonny Jurgensen	1967, 69

#### Most Seasons Leading Team, Passer Rating

14 Sammy Baugh	
8 Joe Theismann	
8 Sonny Jurgensen	

#### Most Consecutive Seasons Leading Team, Passer Rating

8 Joe Theismann	1978-85
7 Sonny Jurgensen	1964-70
7 Sammy Baugh	1945-51
7 Sammy Baugh	1937-43

#### Highest Passer Rating, Career (min. 1500 att.)

85.0 Sonny Jurgensen	
82.3 Jason Campbell	2005-09
80.2 Mark Rypien	

#### Highest Passer Rating, Season (min. 150 att.)

109.9 Sammy Baugh	
102.4 Robert Griffin III	
101.6 Kirk Cousins	

#### Highest Passer Rating, Rookie, Season (min. 150 att.)

102.4* Robert Griffin III	2012
76.5 Jason Campbell	
71.8 Patrick Ramsey	2002

#### PASSING - ATTEMPTS

#### Most Seasons Leading League, Attempts, Passing 4......Sammy Baugh......1937, 43, 47-48 3.....Sonny Jurgensen.....1966-67, 69

#### Most Consecutive Seasons Leading League, Attempts, Passing

2	Sonny Jurgensen	1966-67
2	Sammy Baugh	1947-48

#### Most Passes Attempted, Career

3,602 Joe Theismann	1974-85
3,155 Sonny Jurgensen	
2,995 Sammy Baugh	1937-52

#### Most Passes Attempted, Season

543 Kirk Cousins	
542 Kirk Cousins	
541 Jay Schroeder	

#### Most Passes Attempted, Rookie, Season

393 Robert Griffin III	
375 Norm Snead	
265 Heath Shuler	

#### Most Passes Attempted, Game

58 Jay Schroeder vs. 49ers	
56 Kirk Cousins vs. Bengals	10/30/16
54 Jason Campbell vs. Cowboys	11/18/07
54 Trent Green vs. Cardinals	
54 Mark Rypien vs. Cowboys	

#### PASSING - COMPLETIONS

Most Seasons Leading League,	Completions
7 Sammy Baugh	

Most Consecutive Seasons Leading	League, Completions
2 Sonny Jurgensen	
2 Sammy Baugh	

#### Most Seasons Leading Team, Completions

13 Sammy Baugh	
7 Billy Kilmer	
7 Sonny Jurgensen	

#### Most Consecutive Seasons Leading Team, Completions

8 Joe Theismann	
7 Billy Kilmer	
7 Sonny Jurgensen	
7 Sammy Baugh	

#### Most Passes Completed, Career

2,044 Joe Theismann	
1,831 Sonny Jurgensen	
1,693 Sammy Baugh	

#### Most Passes Completed, Season

379 Kirk Cousins	
366 Kirk Cousins	
327 Jason Campbell	

#### Most Passes Completed, Rookie, Season

258 Robert Griffin III	
172 Norm Snead	
120 Heath Shuler	

#### Most Passes Completed, Game

41 Kirk Cousins vs. Cowboys	
38 Kirk Cousins vs. Bengals	
33 Kirk Cousins vs. Buccaneers	10/25/15
33 Jason Campbell vs. Cowboys	11/18/07

#### Most Consecutive Passes Completed

### PASSING - COMPLETION PCT.

#### Most Seasons Leading League

7...... Sammy Baugh...... 1940, 42-43, 45, 47-49

Most Consecutive Seasons Leading League 3 Sammy Baugh	M
Highest Completion Percentage, Career (min. 1,500 att.)           61.2	M
Highest Completion Percentage, Season (min. 150 att.) 70.33 Sammy Baugh (128-182)	
Highest Completion Percentage, Rookie, Season         65.7       2012         53.1       2007         51.5       2002	S
Highest Completion Percentage, Game [min. 20 att.] 88.9 Mark Brunell vs. Texans (24-27)09/24/06	
PASSING - YARDS GAINED	
Most Seasons Leading League, Yards Gained, Passing 4Sammy Baugh	M
Most Consecutive Seasons Leading League, Yards Gained, Passing	н
2 Sonny Jurgensen 1966-67 2 Sammy Baugh 1947-48	
Most Seasons Leading Team, Yards Gained, Passing           13	H
Most Yards Gained, Passing, Career	Н
25,206 Joe Theismann	н
Most Seasons, 3,000 or More Yards Passing 3	
Most Yards Gained, Passing, Season	
4,360 Kirk Cousins	M
Most Yards Gained, Passing, Rookie, Season 3,200 Robert Griffin III	M
Most Yards Gained, Passing, Game 471Brad Johnson vs. 49ers12/26/99 458Kirk Cousins vs. Bengals10/30/16 449Kirk Cousins vs. Cowboys11/24/16	M
Most Games, 400 or More Passing Yards, Career           3	M
Most Games, 400 or More Passing Yards, Season 2	

#### Most Games, 300 or More Yards Passing, Career

19	Kirk Cousins	. 2012-16
15	Sonny Jurgensen	.1964-74
14	Joe Theismann	.1974-85

#### Most Games, 300 or More Yards Passing, Season

7 Kirk Cousins	
7 Kirk Cousins	
5 Mark Rypien	
5 Jay Schroeder	
5 Sonny Jurgensen	
, 1	

#### Most Consecutive Games, 300 or More Yards Passing, Season

3011		
3	Kirk Cousins	
3	Robert Griffin III	

#### Longest Pass Completion (all TDs)

99\*...... Sonny Jurgensen (to Allen) vs. Bears....09/15/68 99\*...... George Izo (to Mitchell) vs. Browns.....09/15/63 99\*...... Frank Filchock (to Farkas) vs. Steelers...10/15/39

# PASSING - AVERAGE GAIN

Most Seasons Leading League, Average	e Gain, Passing
3 Sammy Baugh	

Highest Average Gain, Career (1,500 att.)	
7.31 Sammy Baugh	
7.22 Mark Rypien	
7.16 Sonny Jurgensen	

#### Highest Average Gain, Season (150 att.)

9.17	Sammy Bau	qh	 -	
8.47	Mark Rypien	1	 	

Highest Average Gain, Rooki	e, Season
8.14 Robert Griffin	111
7.22 Al Dorow	

Highest Average Gain, Game (20 att.) 18.58\*....... Sammy Baugh vs. Yanks (24 att-446 yds)...10/31/48

#### PASSING - TOUCHDOWNS

Most Seasons Leading League, Tou	chdowns, Passing
2 Sammy Baugh	
2 Frank Filchock	
Most Seasons Leading Team	
13 Sammy Baugh	
8 loe Theismann	1978-85

8 Joe Theismann	
8 Sonny Jurgensen	1964-70, 74

Most Consecutive Seasons Leading Team

Most Touchdown Passes, Career

187 Sammy Baugh	
179 Sonny Jurgensen	
160 Joe Theismann	

#### Most Touchdown Passes, Season

31 Sonny Jurgensen	1967
29 Kirk Cousins	
29 Joe Theismann	

Most Touchdown Passes, Rookie, Season
20
14 Eddie LeBaron 1952
11 Norm Snead 1961
Most Touchdown Passes, Game
6 Mark Rypien vs. Falcons
6 Sammy Baugh vs. Caruinais
0 3anniny Daugin VS. Dougers
Most Games, Four or More Touchdown Passes, Career
9
5 Mark Rypien
Most Games, Four or More Touchdown Passes, Season
3
3 Sonny Jurgensen
Most Consecutive Games, Touchdown Passes
23
16 Kirk Cousins
15 Joe Theismann
PASSING - HAD INTERCEPTED
Most Consecutive Passes Attempted, No Interceptions 271
187
162 Joe Theismann
Most Passes Had Intercepted, Career
203 Sammy Baugh1937-52
138 Joe Theismann
116 Sonny Jurgensen
Mast Bassas Had Internetted Cassar
Most Passes Had Intercepted, Season 27
23 Sammy Baugh
22 Jay Schroeder
22Norm Snead
22 Norm Snead
Most Passes Had Intercepted, Game
6
6 Sammy Baugh vs. Giants 11/11/51
Most Attempts, No Interceptions, Game
53
Most Seasons Leading League, Lowest Percentage,
Passes Had Intercepted
5* Sammy Baugh 1940, 42, 44-45, 47
Lowest Percentage, Passes Had Intercepted, Career (min. 1,000 att.)
2.2
2.3
2.7
Lowest Percentage, Passes Had Intercepted, Season
(min. 150 att.)
1.19
1.27
1.54 Mark Brunell (4-250)
Lowest Pct. Of Passes Had Intercepted, Rookie, Season
, NUNKIG, UGAJUI
1.27* Robert Griffin III
1.27* Robert Griffin III

# PASSING - TIMES SACKED

PASSING - TIMES SAGRED
Most Times Sacked, Career 340 Joe Theismann
117 Billy Kilmer
Most Times Sacked, Season 49
48 Joe Theismann
43 Jason Campbell
Most Times Sacked, Game 10John Beck at Bills10/30/11
9 Joe Theismann vs. Cardinals 11/19/78
PASS RECEPTIONS
Most Seasons Leading League, Receptions 2 Charley Taylor
Most Seasons Leading Team, Receptions
81966-69, 72-75
6
6Art Monk
6 Hugh Taylor
Most Consecutive Seasons Leading Team, Receptions 6
6 Hugh Taylor
4 Charley Taylor
4
4
Most Pass Receptions, Career
888 Art Monk
649 Charley Taylor
Most Seasons, 50 or More Pass Receptions
9 Art Monk
7
6
6 Bobby Mitchell 1962-67
Most Pass Receptions, Season
113 Pierre Garçon
106 Art Monk
Most Pass Receptions, Rookie, Season
59
58 Art Monk
35 Charley Taylor
Most Pass Receptions, Game
14 Roy Helu, Jr. vs. 49ers (105 yds)11/06/11
13 Art Monk vs. Lions (168 yds)11/04/90
13
13 Art Monk vs. Bengals (230 yds)12/15/85
Most Consecutive Games, Pass Receptions
164 Art Monk

# **RECEIVING - YARDS GAINED**

Most Consecutive Seasons Leading League, Yards Gained, Receiving Most Seasons Leading Team, Yards Gained, Receiving 8.....1966-69, 72-75 6..... Santana Moss ...... 2005-10 Most Consecutive Seasons Leading Team, Yards Gained, Receiving 4 ...... Gary Clark...... 1989-92 4..... Bobby Mitchell ..... 1962-65 Most Yards Gained, Pass Receiving, Career 12,026.... Art Monk......1980-93 Most Seasons, 1,000 or More Yards, Pass Receiving 5 ..... Art Monk ..... 1984-86, 89, 91 5 ...... Gary Clark...... 1986-87, 89-91 3 ...... Santana Moss ...... 2005, 08, 10 3 ..... Henry Ellard ...... 1994-96 Most Yards Gained, Pass Receiving, Season 1,483 ..... Santana Moss ......2005 1,397...... Henry Ellard......1994 Most Yards Gained, Pass Receiving, Rookie, Season 926 ...... Gary Clark...... 1985 Most Yards Gained, Pass Receiving, Game 255 ...... Anthony Allen vs. Cardinals (7 rec) ..... 10/04/87 Most Games, 100 or More Yards Pass Receiving, Career Most Games, 100 or More Yards Pass Receiving, Season 7..... Bobby Mitchell ...... 1962 6 ..... DeSean Jackson ..... 2014 6 ..... Bobby Mitchell ..... 1963 Most Consecutive Games, 100 or More Yards Pass Receiving 3 ..... Many times ..... Last: Santana Moss, 2005 Longest Pass Reception (all TDs) 99\*..... Gerry Allen (from Jurgensen) vs. Bears..... 09/15/68 99\* .....Bobby Mitchell (from Izo) vs. Browns ... 09/15/63 99\*..... Andy Farkas (from Filchock) vs. Steelers....10/15/39

# RECEIVING - AVERAGE GAIN

-54
-98
-68
352
382
950
)/91

# RECEIVING - TOUCHDOWNS

49.33 ..... Charley Taylor vs. Rams (3/148) ........ 10/22/67

48.33 ..... Andy Farkas vs. Cardinals (3/145) ....... 11/19/39

#### Most Seasons Leading Team

7 Gary Clark	
7 Hugh Taylor	
5 Santana Moss	
5 Charley Taylor	

#### **Most Consecutive Seasons Leading Team**

6 Hugh Taylor	1949-54
4 Gary Clark	
4 Charley Taylor	
4 Bobby Mitchell	

#### Most Touchdowns, Career

79 Charley Taylor	
65 Art Monk	
60 Jerry Smith	

#### Most Touchdowns, Season

12 Ricky Sanders	
12 Jerry Smith	
12 Charley Taylor	
12Hugh Taylor	

#### Most Touchdowns, Rookie, Season

8Charlie Brown	
6 Chris Cooley	
6 Hugh Taylor	

#### Most Touchdowns, Game

st iouciluowiis, oallie	
3 Santana Moss vs. Jaguars	10/01/06
3 Santana Moss vs. Giants	12/24/05
3 Chris Cooley vs. Cowboys	12/18/05
3 Albert Connell vs. Jaguars	10/22/00
3 Michael Westbrook vs. Cardinals	11/22/98
3 Gary Clark vs. Falcons	
3 Anthony Allen vs. Cardinals	10/04/87
3 Art Monk vs. Colts	10/07/84
3 Alvin Garrett vs. Lions	01/08/83
3 Jean Fugett vs. 49ers	
3 Larry Brown vs. Eagles	12/16/73
3 Jerry Smith vs. Cowboys	11/16/69
3 Pat Richter vs. Bears	09/15/68
3 Jerry Smith vs. Rams	10/22/67
3 Hugh Taylor vs. Cardinals	12/12/54
3 Hugh Taylor vs. Giants	12/07/52
3 Hugh Taylor vs. Cardinals	10/22/50
3 Hugh Taylor vs. Colts	09/17/50
3 Hal Crisler vs. Bulldogs	
3 Hugh Taylor vs. Eagles	09/28/47

#### Most Consecutive Games, Receiving Touchdown

6	Santana Moss	2007-08 (includes playoffs)	
6	Bobby Mitchell		
5	Charlie Brown		

#### YARDS FROM SCRIMMAGE

Most Scrimmage Yards, Career	
12,358 Art Monk	
10,628 Charley Taylor	
8,796 Gary Clark	

#### Most Scrimmage Yards, Season

1.732 Clinton Portis	
1,705 Clinton Portis	2008
1,690 Alfred Morris	

# Most Scrimmage Yards, Rookie, Season

1,690 Alfred Morris	
1,569 Charley Taylor	
1,402 Mike Thomas	

#### Most Scrimmage Yards, Game

255 ...... Larry Brown vs. Eagles...... 12/16/73

# **INTERCEPTIONS BY**

#### Most Seasons Leading League, Interceptions By

1 Barry Wilburn	
1 Mark Murphy	
1 Paul Krause	
1 Dan Sandifer	
1 Sammy Baugh	

#### Most Seasons Leading Team, Interceptions By

4 Sammy Baugh	1941-43
3 Multiple players. (Last: DeAngelo H	all, 2009-11)

#### Most Consecutive Seasons Leading Team, Interceptions By

3	DeAngelo Hall	2009-11
3	Fred Smoot	.2001-03
3	Norb Hecker	. 1955-57
3	Sammy Baugh	1941-43

#### **Most Seasons Leading Team**

4 DeAngelo Hall	
3 Fred Smoot	
3 Darrell Green	1986, 91, 98
3 Tom Carter	
3 Vernon Dean	
3 Ken Houston	
3 Brig Owens	
3 Paul Krause	
3 Norb Hecker	1955-57
3 Sammy Baugh	1942-43, 45

#### Most Interceptions By, Career

54 Darrell Green	
36 Brig Owens	
31 Sammy Baugh	

#### Most Interceptions By, Season

13 Dan Sandifer	
12 Paul Krause	
11 Sammy Baugh	

#### Most Interceptions By, Rookie, Season

13 Dan Sandifer	
12 Paul Krause	
7 Brig Owens	
7 Jim Kerr	

#### Most Interceptions By, Game

4* DeAngelo Hall vs. Bears	
4* Dan Sandifer vs. Yanks	10/31/48
4* Sammy Baugh vs. Lions	11/14/43

#### Most Consecutive Games, Passes Intercepted By

7 Paul Krause	
6 Barry Wilburn	
6 Lemar Parrish	

# INTERCEPTIONS - RETURN YARDS GAINED

#### Most Yards Gained, Career 686....... Brig Owens.....

eee mining errorien mining errorien e	
631 Darrell Green	
491 Sammy Baugh	

1966-72

#### Most Yards Gained, Season

258 Dan Sandifer	
168 George Cheverko	
165 Brig Öwens	

#### Most Yards Gained, Rookie, Season

258 Dan Sandifer	
165 Brig Owens	
140 Paul Krause	

#### Most Yards Gained, Game

110 Jim Steffen vs. Cowboys	09/29/63
103 Brad Edwards vs. Cardinals	11/29/92
100 Barry Wilburn vs. Vikings	12/26/87

#### Longest Return (All TDs)

100 Barry Wilburn vs. Vikings	
93 Dick Poillon vs. Eagles	11/21/48
92 DeAngelo Hall vs. Bears	
92 Andre Collins vs. Buccaneers	12/04/94

# INTERCEPTIONS - RETURN TOUCHDOWNS

# Most Touchdowns, Career 1983-2002 6 Darrell Green 1983-2002 3 DeAngelo Hall 2008-15 3 Monte Coleman 1974-94 3 Andre Collins 1990-94 3 Brig Owens 1966-77 3 Mike Bass 1969-75

Most Touchdowns, Season	
2 DeAngelo Hall	
2 Andre Collins	
2 Vernon Dean	
2 Dale Hackbart	
2 Dan Sandifer	
2 Pug Rentner	

#### 

# \_ .....

# Most Touchdowns, Game

2^ Ua	n Sandifer	VS.	Yanks	10/31/48

#### PUNTING

Most Punts, Career	
896 Mike Bragg	
388 Matt Turk	1995-99
338 Pat Richter	
338 Sammy Baugh	1937-52

#### Most Punts, Season 103....... Tom Tupa ......2004

93 Matt Turk	
Most Punts, Rookie, Season	
76 Mike Bragg	
74 Matt Turk	1995
54 Doug Elmore	1962
Most Punts, Game	
14 Sammy Baugh vs. Eagles	11/05/39
Longest Punt	
85 Sammy Baugh vs. Eagles	12/01/40
81 Sammy Baugh vs. Lions	
77 Tress Ŵay vs. Giants	09/25/14

, ,	-,,
77 Steve Cox vs. Bills 1	11/01/87

# PUNTING - AVERAGE YARDAGE

Highest Average, Punting, Career (min.	250 punts)
45.10 Sammy Baugh	
43.77 Matt Turk	
41.96 Pat Richter	

Highest Average, Punting, Season (min. 30 punts)		
51.40* Sammy Baugh		
48.73 Sammy Baugh		
48.24 Sammy Baugh		

### Highest Average, Punting, Rookie, Season

43.26 Mike Bragg	
42.43 Matt Turk	1995
42.16 Eddie LeBaron	1952

Highest Average, Punting, Game (min. 4 punts) 59.40 ..... Sammy Baugh vs. Lions (5-297).......10/27/40

# PUNTING - NET YARDAGE

#### Since 1976

Highest Net Average, Punting, Career (min. 250 att.) 38.3 Matt Turk
Highest Net Average, Punting, Season
40.0 Tress Way
39.8 Tress Way 2015
39.2 Matt Turk 1997
Hinhest Net Punting Average Rookie Season

#### 

JJ.J JCH Haycs
Highest Net Average, Punting, Game (min. 4 att.)
55.5 Tress Way vs. Giants

bolo may vo. blanco manual	
53.0 Tress Way at Panthers	11/22/15
49.8 Matt Turk vs. Broncos	09/27/98

# PUNTING - HAD BLOCKED

Most Punts Had Blocked, Career	
8 Mike Bragg	1968-79
7 Sammy Baugh	1937-52
4 Kelly Goodburn	1990-93

### Most Punts Had Blocked, Season

3 Kelly Goodburn 19	391
3 Sammy Baugh 19	43

# PUNTING - INSIDE 20

#### Since 1976

#### Most Punts Inside the 20, Career

134 Matt Turk	1995-99
79Mike Bragg (stat not tracked until 1976)	1968-79
76 Sav Rocca	2011-13

#### Most Punts Inside the 20, Season

33 Matt Turk	
32 Matt Turk	1997
30 Tom Tupa	2004

#### Most Punts Inside the 20, Game

5 ...... Multiple times .... (Last: Hunter Smith, 10/10/10)

# PUNT RETURNS

# Most Seasons Leading League, Punt Returns

Most Seasons Leading League, Punt Returns 1
1 Larry Jones
, 1 Steve Bagarus
1 Andy Farkas 1943
Most Seasons Leading Team (all consecutive)
9 Brian Mitchell
Most Punt Returns, Career
317 Brian Mitchell
212 Mike Nelms
129 Antwaan Randle El
Most Punt Returns, Season
57 Eddie Brown
53 Larry Jones
49 Mike Nelms
Most Punt Returns, Rookie, Season
48 Mike Nelms
42 Tony Green 1978
38 Brandon Banks

#### Most Punt Returns, Game

loot i unt noturno, oumo	
11* Eddie Brown vs. Buccaneers	10/09/77
10 Mike Nelms vs. Saints	12/26/82
9 Mike Nelms vs. Cardinals	12/21/80

# PUNT RETURNS - FAIR CATCHES

#### Most Fair Catches, Career

151 Bria	n Mitchell	1990-99

# Most Fair Catches, Season

	eutonoo, eouoon	
25	Andre Roberts	
24	Brian Mitchell	
23	Brian Mitchell	

#### Most Fair Catches, Game

5 Andre Roberts at Cardinals	10/12/14
5 Antwaan Randle El vs. Steelers	11/03/08
5 Brian Mitchell vs. Cardinals	09/14/97

# PUNT RETURNS - YARDS GAINED

Most Seasons Leading League, Yards Gaine	d, Punt Returns
1 Eddie Brown	
1Bert Zagers	
1 Andy Farkas	

Most Seasons Leading Team, Yards Gained, Punt Returns 9
Most Yards Gained, Punt Returns, Career 3,476 Brian Mitchell
Most Yards Gained, Punt Returns, Season 646 Eddie Brown
Most Yards Gained, Punt Returns, Rookie, Season487198044319784431978431Brandon Banks
Most Yards Gained, Punt Returns, Game 146 Rickie Harris vs. Steelers
Longest Punt Return (All TDs) 96
PUNT RETURNS - AVERAGE YARDAGE
Highest Average, Career (min. 40 returns) 13.20 Dick Todd
12.81 Johnny Williams
12.11 Andy Farkas1938-44 Highest Average, Season (min. 20 returns) 15.25 Johnny Williams
12.11 Andy Farkas
12.11 Andy Farkas
12.11 Andy Farkas

# Most Touchdowns, Punt Returns, Rookie, Season 2......John Williams.....

2 John Williams	
1 Five players	(Last: Desmond Howard, 1992)

Most Touchdowns, Punt Returns, Game

1..... Multiple times...... (Last: Jamison Crowder at BAL, 10/09/16)

KICK RETURNS	
Most Seasons Leading League, Kick Returns	
2 Eddie Saenz	
2 Dan Sandifer	
1Brandon Banks 1 Larry Jones	
Most Consecutive Seasons Leading League, Kic 2 Dan Sandifer	k <b>Returns</b> 1948-49
Most Seasons Leading Team	
9 Brian Mitchell	1991-99
5 Mike Nelms	
5 Dick James	1959-63
Most Kickoff Returns, Career	
421 Brian Mitchell	1990-99
222 Rock Cartwright	
175 Mike Nelms	
Most Kickoff Returns, Season 64Rock Cartwright	2006
59Brian Mitchell	
58 Brian Mitchell	
Most Kickoff Returns, Rookie, Season 46Brandon Banks	2010
38 Mike Nelms	
34 Tony Green	
· · · · · · · · · · · · · · · · · · ·	
Most Kickoff Returns, Game 8 Terry Metcalf vs. Cardinals	ng/20/81
	03/20/01
KICK RETURNS - YARDS GAIN	ED
Most Yards Gained, Kickoff Returns, Career	
9,586 Brian Mitchell	1990-99
5,332 Rock Cartwright	
4,128 Mike Nelms	
Mart Vanda Dairad Walaff Datuma Daaraa	
Most Yards Gained, Kickoff Returns, Season 1,541 Rock Cartwright	2006
1,478 Brian Mitchell	
1,408 Brian Mitchell	
Most Yards Gained, Kickoff Returns Rookie, Sea 1,155 Brandon Banks	
870 Tony Green	
810 Mike Nelms	
Most Yards Gained, Kickoff Returns, Game	סב/ ממ/ חח
225 Herb Mul-Key vs. Cardinals 213 Brandon Banks vs. Lions	
189 Brian Mitchell vs. Chargers	
Longest Kickoff Return (All TDs)	
102 Larry Jones vs. Eagles	11/24/74
102 Larry Jones vs. Eagles 101 Brian Mitchell vs. Chargers	11/24/74 12/06/98
102 Larry Jones vs. Eagles	11/24/74 12/06/98

Most Seasons Leading League, Average Yardage, I	Kick Returns
1 Mike Nelms	
1 Eddie Saenz	

#### Highest Average, Career (min. 40 returns)

28.50	Bobby M	itchell	 	1962-68

# Highest Average, Season (min. 20 returns)

29.70 Mike Nelms	
29.38 Dick James	
29.22 Larry Jones	1974

#### Highest Average, Rookie, Season

29.22 Larry Jones	
25.96 Dale Atkeson	
25.59 Tony Green	1978

# KICK RETURNS - TOUCHDOWNS

#### Most Touchdowns, Career

2	. Brian Mitchell	.1990-99
2	. Bobby Mitchell	. 1962-68
	. Eddie Saenz	
2	. Andy Farkas	.1938-44

#### Most Touchdowns, Season

2 Eddie Saenz 194	47
-------------------	----

#### Most Touchdowns, Rookie, Season

1..... Multiple times ...... (Last: Brandon Banks, 2010)

#### Most Touchdowns, Game

1.......Many players ...... (Last: Andre Roberts at CAR, 11/22/15)

#### COMBINED KICK/PUNT RETURNS

#### Most Combined Kick/Punt Returns, Career

738 Brian Mitchell	1990-99
386 Mike Nelms	1980-84
253 Dick James	1956-63

#### Most Combined Kick/Punt Returns, Season

103 Brian Mitchell	1998
100 Larry Jones	1975
91 Mike Nelms	1984
91 Eddie Brown	

#### Most Combined Kick/Punt Returns, Game

12Eddie Brown vs. Buccaneers (P-11/K-1) 10/09/77
12 Larry Jones vs. Cowboys (6/6) 12/13/75
11 Brandon Banks vs. Lions (5/6)10/31/10
11Larry Jones vs. Raiders (6/5) 11/23/75

# COMBINED KICK RETURN YARDS

# Most Yards Returned, Career

13,062 Brian Mitchell	1990-99
6,076 Mike Nelms	1980-84
4,743 Dick James	1956-63

Most Yards Returned, Season	
1,930 Brian Mitchell	
1,843 Brian Mitchell	
1,723 Brian Mitchell	

#### Most Yards Returned, Game

271 Brandon Banks vs. Lions	10/31/10
240 Brian Mitchell vs. Broncos	09/17/95
226 Brian Mitchell vs. Chargers	10/06/98

# COMBINED KICK RETURN TOUCHDOWNS

# Most Touchdowns, Career

9Brian Mitchell	
3 Rickie Harris	
3 Bert Zagers	1955-58
3 Dick Todd	
3 Andy Farkas	

### Most Touchdowns, Season

2 Brian Mit	chell	1997
2 Brian Mit	chell	
2 Brian Mit	chell	1991
2 Mike Nelr	ms	
2 Tony Gree	en	1978
2 Bert Zage	ers	1957
2 Joe Scud	lero	1955
2 John Will	liams	1952
2 Eddie Sae	enz	1947

Most Touchdowns, Game

1..... Multiple times... (Last: Jamison Crowder at BAL, 10/09/16)

# FUMBLES

Most Fumbles, Career	
47 Sammy Baugh	
42 Mark Rypien	
42 Joe Theismann	

### Most Fumbles, Season

15Sammy Baugh	1947
14 Trent Green	
14 Mark Rypien	
13 Jason Campbell	2007

### Most Fumbles, Game

5 ..... Patrick Ramsey vs. Packers ...... 10/20/02

# FUMBLES RECOVERED

Most Fumbles Recovered, Career, Own and Opponents'		
21 Sammy Baugh	1937-52	
16 Brad Dusek		
15 Monte Coleman	1979-94	

### Most Fumbles Recovered, Season, Own and Opponents'

8 Donovan McNabb	 
7 Sammy Baugh	 
6 Joe Theismann	

# OWN FUMBLES RECOVERED

Most Own Fumbles Recovered, Career	
18 Sammy Baugh	1937-52
16 Charley Taylor	1964-77
14 Joe Theismann	

#### Most Own Fumbles Recovered, Season

8 Donovan McNabb	
7 Sammy Baugh	1947
6 Joe Theismann	

#### Most Own Fumbles Recovered, Game

2 Many players
----------------

# **OPPONENTS' FUMBLES RECOVERED**

#### Most Opponents' Fumbles Recovered, Career

16 Brad Dusek	1974-81
16 Chris Hanburger	1965-78
14 Monte Coleman	1979-94
14 Chris Hanburger	1965-78
14 John Paluck	

#### Most Opponents' Fumbles Recovered, Season

5 Ken Houston 19	73
5 Paul Krause 19	65
5 Bob Toneff 19	59

#### Most Opponents' Fumbles Recovered, Game

2	Bashaud Breeland	
2	LaVar Arrington	
	Shawn Barber	
2	Pat Eilers	
2	Danny Copeland	

#### YARDS RETURNING FUMBLES

#### Longest Fumble Return (all TDs)

78 Darrell Green vs. Colts	
76John Paluck vs. Giants	
75 DeAngelo Hall vs. Eagles	

# FUMBLE RETURN TOUCHDOWNS

#### Most Touchdowns, Career

3 DeÁngelo Hall	2008-15
3 Chris Hanburger	1965-78
3 Brad Dusek	1974-79

#### Most Touchdowns, Season

### **COMBINED NET YARDS GAINED**

Rushing, Receiving, Returns

Most Seasons Leading League, Net Yards Gained 4Brian Mitchell	
Most Consecutive Seasons Leading League, Net Yards Gained	
3 Brian Mitchell	
Most Seasons Leading Team, Net Yards Gained7	
Most Consecutive Seasons Leading Team	
7 Brian Mitchell	
COMBINED NET YARDS - ATTEMPTS	
Most Attempts, Career	

# 

11
4
5

#### Most Attempts, Game

45 Jamie Morris vs. Bengals	12/17/88
41 Jamie Morris vs. Eagles	
39 Earnest Byner vs. Patriots	

#### **COMBINED NET YARDS - YARDS**

#### Most Yards Gained, Career

16,900 Brian Mitchell	-99
12.358 Art Monk	
12,330 AI L MUTIK	-93
10,803 Charley Taylor1964	-77

#### Most Yards Gained, Season

2,477 Brian Mitchell	
2,357 Brian Mitchell	
2.348 Brian Mitchell	

#### Most Yards Gained, Rookie, Season

1,690 Alfred Morris	
1,602 Brandon Banks	
1,589 Charley Taylor	

### SACKS

#### Most Seasons Leading Team

5 Dexter Manley	1982, 84-86, 88
4 Brian Orakpo	
4 Andre Carter	2006-09
3 Ryan Kerrigan	2012, 2014-15
3 Ken Harvey	
3 Charles Mann	1987, 89, 91
3 Coy Bacon	

#### Most Sacks, Career (Unofficial)

97.5 Dexter Manley	1981-89
82.0 Charles Mann	
59.5 Dave Butz	1975-88

#### Most Sacks, Career (Since 1982)

91.0 Dexter Manley	
82.0 Charles Mann	
58.5 Ryan Kerrigan	

#### Most Sacks, Season

18.5 Dexter Manley	
15.0 Dexter Manley	
15.0 Coy Bacon	

#### Most Sacks, Rookie, Season

11.0 Brian Orakpo	
8.0 Preston Smith	
7.5 Ryan Kerrigan	

#### Most Sacks, Game

4.0 Ryan Kerrigan vs. Jaguars	09/14/14
4.0 Brian Orakpo vs. Raiders	
4.0 Phillip Daniels vs. Cowboys	
4.0 Ken Harvey vs. Giants	11/23/97
4.0 Dexter Manley vs. Giants	10/02/88
4.0 Diron Talbert vs. Giants	09/28/75

Most Seasons, 10 or More Sacks

5 Charles Mann	1985-87, 89, 91
4 Dexter Manley	
3 Coy Bacon	

#### Most Consecutive Seasons, 10 or More Sacks

4 Dexter Manley 1983-86
-------------------------

# RECORD BOOK: OPPONENT

# **OPPONENT RECORDS**

# SCORING

JOURINO
Most Points vs. Redskins, Career 242 Lou Groza1950-63
Most Points vs. Redskins, Game 25Bobby Joe Conrad, Cardinals09/27/59
Touchdowns vs. Redskins, Career 24 Emmitt Smith
Touchdowns vs. Redskins, Game           4
Points After Touchdown vs. Redskins, Career 101 Lou Groza
Points After Touchdown vs. Redskins, Game7
Field Goals vs. Redskins, Career 45 Lou Groza
Field Goals vs. Redskins, Game 6
Field Goals Attempted vs. Redskins, Game 6
Longest Field Goal vs. Redskins 58 Nick Lowery, Chiefs
RUSHING
Most Yards Gained vs. Redskins, Career 2,440 Emmitt Smith
Most Yards Gained vs. Redskins, Game 234 Tiki Barber, Giants
Most Rushing Attempts vs. Redskins, Game 40 Errict Rhett, Buccaneers12/04/94
Most Rushing Touchdowns vs. Redskins, Game 3 Multiple players(Last: Matt Asiata, Vikings, 11/02/14
PASSING
Most Passing Yards Gained vs. Redskins, Career 5,754 Eli Manning, Giants
Most Passing Yards Gained vs. Redskins, Game 522 Boomer Esiason, Cardinals11/10/96
<b>Most Passing Attempts vs. Redskins, Career</b> 814 Eli Manning, Giants

	Most Passing Attempts vs. Redskins, Game 62 Tony Romo, Cowboys	11/22/12
	Most Completions vs. Redskins, Career 476 Eli Manning, Giants	2004-16
	Most Completions vs. Redskins, Game 38 Matt Schaub, Texans	09/19/10
	Most Passing Touchdowns vs. Redskins, Career 38 Charlie Conerly	1948-61
	Most Passing Touchdowns vs. Redskins, Game 7*	10/28/62 10/17/54
	Most Interceptions Thrown vs. Redskins, Career 43 Jim Hart	1967-82
	Most Interceptions Thrown vs. Redskins, Game 6	10/31/83
	Longest Pass Completion vs. Redskins 99 Jim Plunkett (to Branch), Raiders	10/02/83
	RECEIVING	
	Most Receiving Yards Gained vs. Redskins, Career 1,437 Roy Green	r 1979-91
	Most Receiving Yards Gained vs. Redskins, Game 269 Del Shofner, Giants (11 rec.)	10/28/62
	Most Receptions vs. Redskins, Career 125 Jason Witten, Cowboys	2003-16
	Most Receptions vs. Redskins, Game 15 Zach Ertz, Eagles 15 Danny Amendola, Rams	12/20/14 09/16/12
	Most Receiving Touchdowns vs. Redskins, Career 15 Pete Pihos	
1	Most Receiving Touchdowns vs. Redskins, Game 4 Terrell Owens, Cowboys 4 Bob Shaw, Rams	11/18/07 12/11/49
	Longest Reception 99t Cliff Branch (from Plunkett), Raiders .	10/02/83
	INTERCEPTIONS	
	Most Interceptions vs. Redskins, Career	
	9 Terence Newman 9 Everson Walls 9 Bill Bradley 9 Mel Renfro	1981-91 1969-77
	Most Interceptions vs. Redskins, Game 4 Jerry Norton, Cardinals 4 Jack Butler, Steelers	
	Most Interception Yards Gained vs. Redskins, Car 157 Aeneas Williams	
	Most Interception Yards Gained vs. Redskins, Gan 121 Mike Gaechter, Cowboys	

Most Interception Return Touchdowns vs. Redskins, Career 3......1968-80 RECORD BOOK: OPPONENT

2Robert Massey, Cardinals10/04/92
Longest Interception Return vs. Redskins 99t George Buksar, Colts, ran 18, lateralled to Ernie 
KICKOFF RETURNS
Most Kickoff Returns vs. Redskins, Career 36 Vai Sikahema
Most Kickoff Returns vs. Redskins, Game 8
Most Kickoff Return Yards Gained vs. Redskins, Career 795 Vai Sikahema
Most Kickoff Return Yards Gained vs. Redskins, Game 222 Allen Rossum, Eagles
Kickoff Return vs. Redskins 105t Ollie Matson, Cardinals10/14/56
PUNT RETURNS
PUNT RETURNS Most Punt Returns vs. Redskins, Career 29
Most Punt Returns vs. Redskins, Career
Most Punt Returns vs. Redskins, Career         29
Most Punt Returns vs. Redskins, Career         29
Most Punt Returns vs. Redskins, Career         29
Most Punt Returns vs. Redskins, Career         29

Most Interception Return Touchdowns vs. Redskins, Game

TEAM POSTSEASON RECORDS	14vs Bears (trailed 14-0, won 21-17) 01/10/8
CHAMPIONSHIPS	Most Points, One Half 38vs Rams (led 38-7 vs halftime)01/01/8
eague Championships 5	Most Points, One Quarter 35vs Broncos (second quarter)
IFC Championships	
5	TOUCHDOWNS
ivision Championships	Most Touchdowns, Game 6vs Broncos01/31/8
151936-37, 40, 42-43, 45, 72, 82-84, 87, 91, 99, 2012, 15	6vs Rams01/01/8
GAMES, VICTORIES, DEFEATS	Most Touchdowns, Both Teams, Game 11Redskins (D) vs Bears (11)12/08/4
easons Participating in Postseason Games	Fewest Touchdowns, Both Teams, Game
24	1
lost Consecutive Seasons Participating in Postseason	POINTS AFTER TOUCHDOWNS
ames 41971-74	Most (One-Point) Points After Touchdown, Game
	6vs Broncos01/31/8 6vs Rams
ames Played 421936-2015	Mart (Due Deint) Deinte After Teuchdeum Deth Teores Den
12	Most (One-Point) Points After Touchdown, Both Teams, Gan 7Redskins (4) vs Bills (3)01/26/9
ames Won	7Redskins (6) vs Broncos (1) 01/31/8
231937-2005	7
lost Consecutive Games Won 61982-83	Fewest (One-Point) Points After Touchdown, Both Teams,
	Game
ames Lost 191936-2015	2Redskins (0) vs Giants (2)01/11/8 2Redskins (1) vs Rams (1)
lost Consecutive Games Lost 4	2Redskins (2) vs Bears (0)12/13/4 Most Two-Point Conversions. Game
22221N2	None
SCORING	FIELD GOALS
10st Points, Game 51vs Rams	Most Field Goals, Game
42vs Broncos01/31/88	4
41vs Lions01/12/92	4vs Cowboys
lost Points, Both Teams, Game 73Redskins (0) vs Bears (73)12/08/40	Most Field Goals, Both Teams, Game
62Redskins (21) vs Bears (41)12/26/43	5vs Cowboys12/31/7
61Redskins (37) vs Bills (24)01/26/92	SAFETIES
ewest Points, Both Teams, Game	Most Safeties. Game
17Redskins (0) vs Giants (17)01/11/87 19Redskins (16) vs Packers (3)12/24/72	1*Two times(Last: vs Packers, 01/10/16
20	Most Safeties, Both Teams, Game
argest Margin of Victory Come	1*Two times Last: Redskins (1) vs Packers (0), 01/10/
argest Margin of Victory, Game 44vs Rams01/01/84	
32vs Broncos	FIRST DOWNS
31vs Lions01/12/92	Most First Downs, Game
argest Margin of Defeat, Game	25vs 49ers01/12/9 25vs Broncos
73*	
29vs Raiders	Fewest First Downs, Game
21UI/U5/U8	9
lost Points, Shutout Victory, Game	9vs Bears
28vs Giants	10V3 DUCCHIEEISUI/ 13/U

Most First Downs, Both Teams, Game 49Redskins (24) vs Bills (25)01/26/92	Fewest Yards Gained, Game 120vs Buccaneer 130vs Packers
Fewest First Downs, Both Teams, Game 19Redskins (9) vs Bears (10)12/13/42	166vs Bears
	Most Yards Gained, Both Te
RUSHING FIRST DOWNS	942 Redskins (44 870 Redskins (419
Most First Downs, Rushing, Game	822Redskins (60
14vs Dolphins	
13vs Broncos	Fewest Yards Gained, Both
12vs Vikings	358Redskins (167
12vs Vikings	362Redskins (214
	409Redskins (168
Fewest First Downs, Rushing, Game	
1vs Buccaneers01/15/00 2vs Giants	RUSHING
3Three times (Last: vs Seahawks, 01/14/06)	Most Attempts, Game

#### Most First Downs, Rushing, Both Teams, Game

21Redskins (14) vs Dolphins (7)	01/30/83
19Redskins (13) vs Broncos (6)	01/31/88
18Redskins (9) vs Rams (9)	12/28/86

#### Fewest First Downs, Rushing, Both Teams, Game

4Redskins (1) vs Buccaneer	s (3) 01/15/00
6Redskins (4) vs Packers (2	2]12/13/36
7Three times (Last: vs So	eahawks, 01/05/08)

# PASSING FIRST DOWNS

#### Most First Downs, Passing, Game

18vs 49ers	01/12/91
16vs Seahawks	
15vs 49ers	01/09/93
15vs Vikings	

#### Fewest First Downs, Passing, Game

2vs Bears	12/13/42
3vs Packers	
4Four times (Last: vs Buccaneers	. 01/07/061

#### Most First Downs, Passing, Both Teams, Game

34	.Redskins (1	18) vs	49ers (16)		. 01/12/91
30	.Redskins (1	12) vs	Bills (18)		01/26/92
27	.Redskins (1	16) vs	Seahawks	[11]	01/05/08
27	.Redskins (1	15) vs	49ers (12)		01/09/93

#### Fewest First Downs, Passing, Both Teams, Game

7Redskins (2) vs Bears (5)	12/13/42
7Redskins (3) vs Packers (4)	12/13/36
8Redskins (4) vs Rams (4)	12/16/45

# PENALTY FIRST DOWNS

#### Most First Downs, Penalty, Game

3.....Seven times ......(Last: vs Lions, 01/08/00)

#### Most First Downs, Penalty, Both Teams, Game

5Redskins	; [2] vs Bills (3)	01/26/32
4Four time	es(Last: vs	: Lions, 01/08/00)

#### NET YARDS GAINED RUSHING & PASSING

#### Most Yards Gained. Game

602vs Broncos	01/31/88
445vs Rams	01/01/84
441vs 49ers	01/12/91
441vs Bears	12/12/37

#### 10

120vs Buccaneersvs	01/07/06
130vs Packers	12/13/36
166vs Bears	12/13/42

#### <u>Feams, Game</u>

942 Redskins (441) vs Bears (501)	2/12/37
870	)1/15/83
822 Redskins (602) vs Broncos (220) C	)1/31/88

#### h Teams, Game

67) vs Buccaneers (191) .. 01/15/00 4) vs Rams (148) ......12/16/45 6) vs Bears (243).....12/13/42

#### - ATTEMPTS

	vs Dolphins	
47	vs Vikings	

#### Fewest Attempts, Game

16vs Giants	01/11/87
18vs Vikings	
21vs 49ers	01/09/93

#### Most Attempts, Both Teams, Game

81Redskins (52) vs Dolphins (29)	01/30/83
78	12/26/71
78Redskins (34) vs Rams (44)	12/16/45

#### Fewest Attempts. Both Teams. Game

48	Redskins	(24) vs 49e	rs (24)	01/12/91
50	.Redskins	(18) vs Pack	ers (32)	01/10/16
50	.Redskins	(29) vs Seal	hawks (21)	01/05/08
50	.Redskins	(23) vs Buc	caneers (27)	. 01/15/00

# RUSHING - YARDS GAINED

# Most Yards Gained, Game

280vs Broncos	01/31/88
276vs Dolphins	01/30/83
223vs Lions	

#### **Fewest Yards Gained, Game**

22vs Bears	12/08/40
35vs Rams	12/16/45
39vs Packers	

#### Most Yards Gained, Both Teams, Game

404Redskins (22) vs Bears (382)	12/08/40
377	01/31/88
372	01/30/83

#### Fewest Yards Gained, Both Teams, Game

90Redskins	(46) vs Buccaneers (4	4)01/15/00
106Redskins	(39) vs Packers (67)	12/13/36
126Redskins	(80) vs 49ers (46)	01/12/91

# RUSHING - AVERAGE GAIN

#### Highest Average Gain, Game

7.0vs Br	oncos	
	lphins	
4.9vs Vil	kings	01/15/83

#### Lowest Average Gain, Game

1.0vs Rams	12/16/45
1.2vs Packers	12/13/36
1.6vs Bears	12/08/40

# RUSHING - TOUCHDOWNS

#### Most Touchdowns, Game

3vs Falcons	01/04/92
3vs Rams	01/01/84
3vs Giants	12/19/43

#### Most Touchdowns, Both Teams, Game

7Redskins (0) vs Bears (7)	12/08/40
4Redskins (3) vs Falcons (1)	01/04/92
3Six times(Last: vs Packe	ers, 01/10/16)

### PASSING - ATTEMPTS

#### Most Attempts, Game

51vs Bears	
	01/11/87

#### Fewest Attempts, Game

13vs Bears	
14vs Packers	
16vs Buccaneers	01/07/06

#### Most Attempts, Both Teams, Game

90Redskins (33) vs Bills (59)	01/26/92
82Redskins (46) vs Packers (36)	01/10/16
82Redskins (50) vs Seahawks (32)	01/05/08

#### Fewest Attempts, Both Teams, Game

33	Redskins (13	l) vs Bears (20	נכ	.12/13/42
38	Redskins (14	) vs Packers (	[24]	12/24/72
39	Redskins (28	3) vs Dolphins	[11]	.01/14/73
39	Redskins (18	I) vs Cowboys	[21]	.12/31/72

### PASSING - COMPLETIONS

#### Most Completions, Game

29vs. Packers	01/10/16
29vs Seahawks	
27vs 49ers	

#### Fewest Completions, Game

5vs Bears	
7vs Buccaneers	
7vs Packers	
7vs Packers	

#### Most Completions, Both Teams, Game

50Redskins (29) vs. Packers (21) 01/10/	16
50Redskins (27) vs 49ers (23) 01/12/	91
49Redskins (29) vs Seahawks (20) 01/05/0	J8

#### Fewest Completions, Both Teams, Game

15Redskins (5) vs Bears (10)	
16Redskins (7) vs Dolphins (9)	
19Redskins (15) vs Packers (4)	01/30/83
19Redskins (7) vs Dolphins (12)	12/24/72

# PASSING - COMPLETION PCT.

#### Highest Completion Percentage, Game (min. 20 att.)

80.0vs Rams (25-20)	01/01/84
77.3vs Giants (22-17)	
73.9vs Vikings (23-17	)01/15/83

#### Lowest Completion Percentage, Game (min. 20 att.)

26.9vs Packers (26-7)	
34.6vs Vikings (26-9)	01/17/88
39.2vs Bears (51-20)	12/08/40

# PASSING - YARDS GAINED

### Most Yards Gained, Game

371vs Bears	12/12/37
361vs 49ers	01/12/91
340vs Broncos	01/31/88

#### Fewest Yards Gained, Game

41vs Buccan	eers01/07/06
65vs Bears	
90vs Rams	

### Most Yards Gained, Both Teams, Game

663	Redskins	(361) vs	49ers (302)		2/91
620	Redskins	(340) vs	Broncos (2)	30) 01/31	/88
612	Redskins	(265) vs	49ers (347)	)01/08	/94

#### Fewest Yards Gained, Both Teams, Game

192	01/14/73
195	12/13/42
226Redskins (90) vs Rams (136)	12/28/86

# PASSING - TIMES SACKED

# Most Times Sacked, Game

7vs Bears	
6vs Packers	
6vs Raiders	01/22/84

#### Most Times Sacked, Both Teams, Game

	dskins (7) vs Bears (5)	
8Re	dskins (0) vs Vikings (8)	01/17/88
8Re	dskins (6) vs Raiders (2)	01/22/84

# PASSING - TOUCHDOWNS

#### Most Touchdowns, Game

4vs Broncos	01/31/88
3vs Lions	
3vs Bears	

#### Most Touchdowns, Both Teams, Game

7Redskins (2) vs Bears (5)	
5Redskins (4) vs Broncos (1)	01/31/88
5Redskins (2) vs Vikings (3)	12/18/76
5Redskins (3) vs Bears (2)	

# PASSING - HAD INTERCEPTED

#### Most Passes Had Intercepted, Game

8vs Bears	
4vs Bears	12/26/43
3Four times	

#### PENALTIES

#### Most Penalties, Game

9vs Giants	
8vs Bears	
8vs Bears	

### Most Yards Penalized, Game

83vs Giants	
82vs Bills	01/26/92
75vs Lions	

# DEFENSIVE POSTSEASON RECORDS

# TOTAL NET YARDS

Most Net Yards Allowed, Game	
425vs 49ers	01/08/84
401vs 49ers	01/09/93
385vs Raiders	01/22/84

#### **Fewest Net Yards Allowed**

148vs Vikings	01/02/93
169vs Cowboys	
176vs Dolphins	

# FIRST DOWNS

Most First Downs Allowed	
25vs Bills	01/26/92
24vs Packers	01/10/16
22vs Seahawks	01/06/13
22vs 49ers	01/09/93

#### **Fewest First Downs Allowed**

7vs Packers	12/13/36
8vs Cowboys	12/31/72
8vs Giants	12/19/43

### RUSHING

Most Yards Allowed Rushing	
382vs Bears	
231vs Raiders	01/22/84
224vs Seahawks	01/06/13

#### Fewest Yards Allowed Rushing

43vs Bills	01/26/92
43vs Falcons	
44vs Buccaneers	01/15/00

# PASSING

Most Opponent Passes Attempted	
59vs Bills	01/26/92
48vs 49ers	01/08/84
46vs Lions	01/08/00

#### Fewest Opponent Passes Attempted

10vs	Bears	
11vs	Dolphins	01/14/73
	Giants	

#### Most Opponent Passes Completed

01/26/92
01/07/06
01/12/92

#### Fewest Opponent Passes Completed

4vs Dolphins	01/30/83
4vs Giants	12/19/43
6vs Vikings	01/02/93

# Most Opponent Net Yards Passing

ost opponent Net Taras i assing	
347vs 49ers	01/08/84
292vs 49ers	
286vs Bears	

#### Fewest Opponent Net Passing Yards

57vs Giants	
69vs Dolphins	01/14/73
73vs Cowboys	

# SCORING

Most Opponent Points Scored	
73vs Bears	
41vs Bears	
38vs Raiders	

#### Fewest Opponent Points Scored

0vs	Giants	12/19/43
3vs	Cowboys	12/31/72
	Packers	

#### Most Opponent Touchdowns Scored

11*vs Bears	
6vs Bears	
5vs Vikings	
5vs Raiders	

#### Most Opponent Field Goals Scored

# SACKS

#### Most Sacks by Redskins, Game

7vs Bears	12/30/84
6vs Raiders	01/22/84
5vs 49ers	01/09/93

# INTERCEPTIONS

#### Most Passes Intercepted by Redskins, Game

4vs Bills	01/26/92
4vs Falcons	
3vs Bears	

# PENALTIES

#### Most Opponent Penalties

12vs Lions	01/08/00

#### **Fewest Opponent Penalties**

2vs Seahawks	01/14/06
2vs Buccaneersvs	01/15/00
2vs Vikings	
2vs Vikings	

# INDIVIDUAL POSTSEASON RECORDS

Most Games, Career	
21Joe Jacoby 19Don Warren 18Darrell Green 18Jeff Bostic	
Most Games, Head Coach 24Joe Gibbs	1981-92, 2004-07
Most Championships Won, Head Coach 3Joe Gibbs	1981-92, 2004-07
Most Games Won, Head Coach 17Joe Gibbs	1981-92, 2004-07
Most Games Lost, Head Coach 7Joe Gibbs	1981-92, 2004-07
POINTS	
Most Points, Career	
72John Riggins	
63Mark Moseley	
·	
Most Points, Game 18John Riggins vs Rams	n1/n1/o <i>4</i>
18Alvin Garrett vs Lions	
18Andy Farkas vs Giants	
Most Points, Single Postseason 36Gerald Riggs 36John Riggins Most Points, No Touchdowns, Single Po	
30Chip Lohmiller	
TOUCHDOWNS	
Most Touchdowns Caroor	
Most Touchdowns, Career 12John Riggins	
12John Riggins 8Art Monk	
12John Riggins 8Art Monk 7Gary Clark	
12John Riggins 8Art Monk 7Gary Clark 7Gerald Riggs	
12John Riggins 8Art Monk 7Gary Clark 7Gerald Riggs 7Andy Farkas	
12John Riggins 8Art Monk 7Gary Clark 7Gerald Riggs 7Andy Farkas <b>Most Touchdowns, Game</b>	
12John Riggins 8Art Monk 7Gary Clark 7Gerald Riggs 7Andy Farkas	
12John Riggins 8Art Monk 7Gary Clark 7Gerald Riggs 7Andy Farkas <b>Most Touchdowns, Game</b> 3John Riggins vs Rams	
12John Riggins 8Art Monk 7Gary Clark 7Gerald Riggs 7Andy Farkas <b>Most Touchdowns, Game</b> 3John Riggins vs Rams 3Alvin Garrett vs Lions	
12John Riggins 8Art Monk 7Gary Clark 7Gerald Riggs 7Andy Farkas Most Touchdowns, Game 3John Riggins vs Rams 3Alvin Garrett vs Lions 3Andy Farkas vs Giants Consecutive Games Scoring Touchdowr	
12John Riggins	
12John Riggins	
12John Riggins 8Art Monk 7Gary Clark 7Gerald Riggs 7Andy Farkas Most Touchdowns, Game 3John Riggins vs Rams 3Alvin Garrett vs Lions 3Andy Farkas vs Giants Consecutive Games Scoring Touchdowr 7John Riggins POINTS AFTER TOUCH Most (Kicking) PATs, Career 27Mark Moseley 19Chip Lohmiller	
12John Riggins	

Most (Kicking)	PATs, No Misses,	, Career	
19	Chip Lohmiller		1990-92

#### Most Two-Point Conversions, Career

N	None
	INUTIC

#### FIELD GOALS

Most Field Goals Attempted, Career 18Chip Lohmiller1990-92
Most Field Goals Attempted, Game 5Mark Moseley vs 49ers01/08/94
Most Field Goals, Career 12Chip Lohmiller1990-92 12Mark Moseley1976-84
Most Field Goals, Game 4Jess Atkinson vs Rams12/28/86 4Curt Knight vs Cowboys12/31/72
Longest Field Goal 52Curt Knight vs Vikings12/22/73 48Brett Conway vs Buccaneers01/15/00 47John Hall vs Buccaneers01/07/06 47Mark Moseley vs Vikings12/18/76
Highest Field Goal Percentage, Career (min. 10 FG) 73.3Curt Knight (11-15)
SAFETIES
Most Safeties, Game 1Preston Smith vs Packers2016
RUSHING - ATTEMPTS

#### Most Attempts, Career 151 ......Larry Brown......1971-76

#### Most Attempts, Game

3
З
4
3

### **RUSHING - YARDS GAINED**

Most Yards Gained, Career         996         1976-84           499        Larry Brown         1971-76           359        Earnest Byner         1990-92
<b>Most Yards Gained, Game</b> 204 Timmy Smith vs Broncos 01/31/88 185 John Riggins vs Vikings 01/15/83 166 John Riggins vs Dolphins 01/30/83
Most Games, 100 or More Yards Rushing, Career 6John Riggins
Most Consecutive Games, 100 or More Yards Rushing 6John Riggins
Longest Run From Scrimmage 58Stephen Davis vs Lions01/08/00

58t ...... Timmy Smith vs Broncos ...... 01/31/88

44.....Alvin Garrett vs Dolphins......01/30/83

# RUSHING - AVERAGE GAIN

#### Highest Average Gain, Career (min. 100 att.)

4.0John Riggins	
3.5Earnest Byner	
3.3Larry Brown	1971-76

#### Highest Average Gain, Game (min. 10 att.)

9.3Timmy Smith vs Broncos	01/31/88
7.9Stephen Davis vs Lions	.01/08/00
6.8Brian Mitchell vs Vikings	. 01/02/93

# RUSHING - TOUCHDOWNS

st Touc	chdowns, Career	
12	John Riggins	
6	Gerald Riggs	
5	Andv Farkas	

#### Most Touchdowns, Game

Mo

3John Riggins vs RamsJohn Riggins vs Rams	01/01/84
3Andy Farkas vs Giants	12/19/43

#### Most Consecutive Games Rushing for Touchdowns

# PASSING - PASSER RATING

#### Highest Passer Rating, Career (min. 150 att.)

91.4Joe Theismann	1974-85
74.5 Mark Rypien	
68.6Billy Kilmer	

### PASSING - ATTEMPTS

#### Most Passes Attempted, Career

222 Mark Rypien	1990-92
211Joe Theismann	
178Billy Kilmer	

#### Most Passes Attempted, Game

50Todd Collins vs Seahawks	01/05/08
50Jay Schroeder vs Giants	01/11/87
49Billy Kilmer vs Vikings	12/18/86

# PASSING - COMPLETIONS

#### Most Passes Completed, Career

128Joe Theismann	1974-84
121Mark Rypien	1990-92
92Billy Kilmer	

#### Most Passes Completed, Game

29Kirk Cousins vs Packers	01/10/16
29Todd Collins vs Seahawks	01/05/08
27Mark Rypien vs 49ers	01/12/91

# PASSING - COMPLETION PCT.

Highest Completion Percentage, Career (n	nin. 150 att.)
60.7Joe Theismann	
54.5 Mark Rypien	
51.7Billy Kilmer	

#### Highest Completion Percentage, Game (min. 15 comp.)

78.3Joe Theismann vs Rams	01/01/84
76.2Sammy Baugh vs Giants	12/19/43
73.9Joe Theismann vs Vikings	01/15/83

# PASSING - YARDS GAINED

### Most Yards Gained, Career

1,782Joe Theismann	1974-84
1,699 Mark Rypien	1990-92
1,060Billy Kilmer	1971-76

#### Most Yards Gained, Game

361Mark Rypien vs 49ers	01/12/91
340 Doug Williams vs Broncos	
335Sammy Baugh vs Bears	12/12/37

### Most Games, 300 or More Yards Passing, Career

1Kirk Cousins	2016
1Mark Rypien	
1Doug Williams	
1Joe Theismann	1974-84
1Sammy Baugh	1937-45

#### Longest Pass Completion

80tDoug Williams vs Broncos	01/31/88
60Joe Theismann vs Raiders	
52Mark Brunell vs Seahawks	01/14/06

# PASSING - AVERAGE GAIN

### Highest Average Gain, Career (150 att.)

8.45Joe Theismann	
7.65 Mark Rypien	
5.96Billy Kilmer	

#### Highest Average Gain, Game (20 att.)

13.13Joe Theismann vs Rams	01/01/84
11.72 Doug Williams vs Broncos	
10.15Sammy Baugh vs Bears	12/12/37

# PASSING - TOUCHDOWNS

#### Most Touchdown Passes, Career

11Joe Theismann	1974-84
8Mark Rypien	
8Billy Kilmer	1971-76

#### Most Touchdown Passes, Game

4Doug Williams vs Broncos	01/31/88
3Joe Theismann vs Lions	
3Sammy Baugh vs Bears	12/12/37

# PASSING - HAD INTERCEPTED

# Lowest Percentage, Passes Had Intercepted, Career

(min. 150 att.)

3.3Joe Theismann	1974-84
3.9Billy Kilmer	
4.1Mark Rypien	1990-92

#### Most Attempts Without Interception, Game

46Kirk Cousins vs Packers	01/10/16
37Mark Brunell vs Seahawks	01/14/06
26Doug Williams vs Vikings	01/07/88

#### Most Passes Had Intercepted, Career

9 .....Mark Rypien .......9

# Most Passes Had Intercepted, Game

5Frankie	Filchock vs	Bears	12/08/40

# RECEPTIONS

#### Most Pass Receptions, Career

69Art Monk	1983-92
56Gary Clark	1986-92
31Ricky Sanders	
31Charlie Brown	1982-83

#### Most Pass Receptions, Game

10Antwaan Randle El vs Seahawks	01/05/08
10Art Monk vs 49ers	01/12/91
10Art Monk vs Bears	12/30/84

# RECEIVING - YARDS GAINED

#### Most Yards Gained, Career

1,062Art Monk	1983-92
785	1986-92
643 Charlie Brown	1982-93

#### Most Yards Gained, Game

193Ricky Sanders vs Broncos	01/31/88
171Charlie Brown vs Rams	01/01/84
163Art Monk vs 49ers	01/12/91

#### Most Games, 100 or More Yards Pass Receiving, Career

4Art Monk	
2Gary Clark	
2Charlie Brown	

#### **Longest Pass Reception**

80tRicky Sanders vs Broncos	01/31/88
60Charlie Brown vs Rams	01/22/84
52Chris Cooley vs Seahawks	01/14/06

# RECEIVING - AVERAGE GAIN

#### Highest Average Gain, Career (min. 20 rec.)

20.7Charlie Brown	
16.7Ricky Sanders	
15.4Art Monk	

#### Highest Average Gain, Game (min. 3 rec.)

31.7Steve Bagarus vs Rams	12/16/45
31.0 Charlie Brown vs Raiders	. 01/22/84
28.5 Charlie Brown vs Rams	01/01/84

### **RECEIVING - TOUCHDOWNS**

#### Most Touchdowns, Career

7Art Monk	
6Gary Clark	
5Alvin Garrett	

#### Most Touchdowns, Game

3*Alvin Garrett vs Lions	01/08/83
--------------------------	----------

# **INTERCEPTIONS BY**

Most Interceptions By, Career	
6Darrell Green	1983-99
4Barry Wilburn	1986-87

#### Most Interceptions By, Game

2 ........ Six players...... Last: LaRon Landry vs Seahawks, 01/05/08

# INTERCEPTIONS - YARDS GAINED

### Most Yards Gained, Career

133Darrell Green	
77Jeris White	
67Kurt Gouveia	

#### Most Yards Gained, Game

77Jeris White vs Lions	01/08/83
72Darrell Green vs Rams	01/01/84
56Brad Edwards vs Bills	01/26/92

#### **INTERCEPTIONS - TOUCHDOWNS**

# Most Touchdowns, Career

2Darrell Green	
1Darryl Grant	
1Jeris White	

#### Most Touchdowns, Game

1...... Four times..... Last: Darrell Green vs Lions, 01/12/92

### PUNTING

Most	t Punts, Career	
	37 Steve Cox	
	35Jeff Hayes	
	35Mike Bragg	

#### Most Punts, Game

10Riley Smith vs Packers	
9Kelly Goodburn vs Eagles	01/05/91
9Steve Cox vs Giants	01/11/87

#### Longest Punt

66Mike Bragg vs 49ers	12/26/71
61Roy Zimmerman vs Bears	12/08/40
60Tress Way vs Packers	01/10/16

### PUNTING - AVERAGE YARDAGE

Highest Av	erage, Punting, Care	er (min. 25 punts)
39.5	Mike Bragg	
38.9	Steve Cox	
36.9	Kelly Goodburn	

#### Highest Average, Punting, Game (min. 4 punts)

noor Avorago, ranting, oanio (inni: 4 panto)		
52.5Sammy Baugh vs Bears		
50.6 Tress Way vs Packers		
48.3Sav Rocca vs Seahawks		
46.5 Mike Bragg vs Packers		

#### PUNT RETURNS

#### Most Punt Returns, Career

18Brian Mitchell	
15Mike Nelms	
11Eric Yarber	1986-87

#### Most Punt Returns, Game

6Mike Nelms vs Dolphins	01/30/83
6Eddie Brown vs Vikings	12/18/76
5Brian Mitchell vs Buccaneers	01/15/00

# PUNT RETURNS, YARDS GAINED

Most Yards	s Gained, Career	
204	Brian Mitchell	
164	Mike Nelms	
102	Darrell Green	

#### Most Yards Gained, Game

70Brian Mitchell vs Vikings	01/02/93
60Mike Nelms vs Lions	
56Nick Giaquinto vs Rams	01/01/84

#### Longest Punt Return

34Darrell Green vs Raiders	01/22/84
15Brian Mitchell vs Buccaneers	01/15/00
13Antonio Brown vs Buccaneers	01/07/06

# PUNT RETURNS - AVERAGE YARDAGE

Highest Average, Career (min. 10 returns)		
11.3Brian Mitchell		
10.3 Mike Nelms		

#### Highest Average, Game

23.3Brian Mitchell vs Vikings	01/02/93
20.0 Mike Nelms vs Lions	01/08/83
18.7Nick Giaquinto vs Rams	.01/01/84

# PUNT RETURNS - TOUCHDOWNS

Most Touchdowns, Career	
1 Darrell Green	1983-99

#### Most Touchdowns, Game

1*Darrell Green vs Bears	01/10/88
--------------------------	----------

# KICKOFF RETURNS

#### Most Kickoff Returns, Career

14Brian	,	
13Mike	Nelms	
9Alvin	Garrett	

#### Most Kickoff Returns, Game

6Rock Cartwright vs Seahawks	01/05/08
6Eddie Brown vs Vikings	
5Rashad Ross vs Packers	
5Alvin Garrett vs Raiders	01/22/84

# KICK RETURNS - YARDS GAINED

#### Most Yards Gained, Career

353Brian Mitchell	1990-99
308 Mike Nelms	1982-84
178Alvin Garrett	

#### Most Yards Gained, Game

176Rock Cartwright vs Seahawks	01/05/08
170Speedy Duncan vs 49ers	.12/26/71
136Eddie Brown vs Vikings	.12/18/76

#### Longest Return

100t......Brian Mitchell vs Buccaneers......01/15/00

# KICK RETURNS - AVERAGE GAIN

Highest	ave	age,	Career	(min. 10	returns)	

25.2Brian Mitchell	
23.7Mike Nelms	1982-84

#### Highest Average, Game (min. 3 returns)

56.7*Speedy Duncan vs 49ers	12/26/71
32.0 Mike Nelms vs Dallas	01/22/83
29.3 Rock Cartwright vs Seahawks	01/05/08

# KICK RETURNS - TOUCHDOWNS

Most Touchdowns, Career	
1Brian Mitchell	1990-99

#### Most Touchdowns, Game

1\*.....Brian Mitchell vs Buccaneers......01/15/00

# FUMBLES

Most Fumbles, Career	
3Kirk Cousins	
2Stephen Davis	
2Brian Mitchell	

#### Most Fumbles, Game

3.....Kirk Cousins vs Packers......01/10/16

# FUMBLES - YARDS GAINED

#### Longest Fumble Return

# FUMBLES - RETURN TOUCHDOWNS

Most Touchdowns, Career	
3Brad Dusek	
3Chris Hanburger	

# SACKS

#### Most Sacks, Career

10.0Charles Mann	
8.0Dexter Manley	
7.0Fred Stokes	

#### Most Sacks, Game

3.5Rich Milot vs Bears	12/30/84
3.0Fred Stokes vs Vikings	01/02/93
3.0Wilber Marshall vs Lions	
3.0Charles Mann vs Bears	01/10/88

# TOP TENS: CAREER

# **GAMES PLAYED**

	PLAYER	YEARS	GAMES
1	Darrell Green		
2	Monte Coleman		
З	Art Monk		
4	Dave Butz		
5	Len Hauss		
6	Don Warren		
7	Chris Hanburger		
8	Jeff Bostic		
9	Mark Moseley		
10	,		

	SCORING						
	PLAYER	YEARS	PTS	TD	PAT	FGM	.2-PT.
1	Mark Moseley	1974-86	1,206	0	417	263	0
2	Chip Lohmiller	. 1988-94	787	0	262	175	0
З	Charley Taylor	1964-77	540	90	0	0	0
4	John Riggins	1976-85	510	85	0	0	0
5	Curt Knight	1969-73	475	0	172	101	0
6	Art Monk	. 1980-93	390	65	0	0	0
7	Jerry Smith	1965-77	360	60	0	0	0
8t	Gary Clark	. 1985-92	348	58	0	0	0
8t	Hugh Taylor	1947-54	348	58	0	0	0
10	Larry Brown						

# TOTAL TOUCHDOWNS

	PLAYER	YEARS	TD
1	Charley Taylor		
2	John Riggins		
З	Art Monk		
4	Jerry Smith		60
5t	Gary Clark		
5t	Hugh Taylor		
7	Larry Brown		
8	Bobby Mitchell		
9	Clinton Portis		
10t	Stephen Davis		
10t	Santana Moss		



# **RUSHING YARDS**

	PLAYER	YEARS	YDS	ATT	AVG.	LGTD
1	John Riggins	1976-85	7,472	. 1,988 .	3.8	. 66t79
2	Clinton Portis	. 2004-10	. 6,824 .	1,667	4.1	7846
З	Larry Brown	1969-76	5,875 .	. 1,530 .	3.8	75t35
4	Stephen Davis	. 1996-02	5,790 .	1,383	4.2	76t45
5	Alfred Morris	2012-15	4,713	1,078	4.4	4829
6	Terry Allen	. 1995-98	. 4,086.	1,043 .	3.9	. 49t37
7	Earnest Byner	. 1989-93 .	. 3,950.	990	4.0	3225
8	Cliff Battles	1932-37	3,511	839	4.2	
9	Mike Thomas	1975-78	. 3,359 .	878	3.8	34 15
10	Ladell Betts	.2002-09.	3,176	776	4.1	27 13

# **RUSHING ATTEMPTS**

	PLAYER	YEARS	ATT.
1	John Riggins		1,988
2	Clinton Portis		1,667
3	Larry Brown		
4	Stephen Davis		1,383
5	Alfred Morris		1,078
6	Terry Allen		1,043
7	Earnest Byner		
8	Mike Thomas		
9	Cliff Battles		
10	Ladell Betts		776

# **RUSHING TOUCHDOWNS**

	PLAYER	YEARS	TD
1	John Riggins		79
2	Clinton Portis		46
3	Stephen Davis		45
4	Terry Allen		
5	Larry Brown		35
6	George Rogers		
7	Alfred Morris		29
8	Earnest Byner		25
9	Cliff Battles		23
10	Don Bosseler		22

# **PASSING YARDS**

1						
	PLAYER	YEARS	YDS	ATT	.COMP.	PCT.
1	Joe Theismann	1974-85	25,206.	3,602.	. 2,044.	56.7
2	Sonny Jurgensen	1964-74	22,585.	3,155 .	1,831	58.0
3	Sammy Baugh	1937-52	21,886 .	2,995.	1,693	56.5
4	Mark Rypien	1988-93 .	15,928 .	2,207.	1,244	56.4
5	Billy Kilmer	1971-78	12,352 .	1,791	953	53.2
6	Kirk Cousins	2012-16	11,556	1,492 .	985	66.0
7	Jason Campbell	. 2006-09.	10,860	1,637 .	1,002	61.2
8	Gus Frerotte	1994-98 .	9,769	1,422 .	744	52.3
9	Norm Snead	1961-63	8,306	1,092 .	531	48.6
10	Robert Griffin III	2012-14	8,097	1,063 .	679	63.9

### PASS ATTEMPTS

	PLAYER	YEARS	ATT.
1	Joe Theismann		
2	Sonny Jurgensen		
З	Sammy Baugh		2,995
4	Mark Rypien		2,207
5	Billy Kilmer		1,791
6	Jason Campbell		1,637
7	Kirk Cousins		
8	Gus Frerotte		
9	Eddie LeBaron		
10	Norm Snead		

# TOP TENS: CAREER

# PASS COMPLETIONS

	PLAYER	YEARS	COMP.
1	Joe Theismann		2,044
2	Sonny Jurgensen		1,831
З	Sammy Baugh		
4	Mark Rypien		
5	Jason Campbell		
6	Kirk Cousins		
7	Billy Kilmer		
8	Gus Frerotte		744
9	Robert Griffin III		679
10	Brad Johnson		

# **PASSING TOUCHDOWNS**

	PLAYER	YEARS	TD
1	Sammy Baugh		
2	Sonny Jurgensen		
З	Joe Theismann		
4	Billy Kilmer		
5			
6	Kirk Cousins		
7			
8	Jason Campbell		55
9			
10	Norm Snead		

# **RECEIVING YARDS**


	PLAYER	YEARS	YDS.
1	Art Monk		
2	Charley Taylor		
З	Gary Clark		
4	Santana Moss		
5	Bobby Mitchell		6,492
6	Ricky Sanders		5,854
7	Jerry Smith		5,496
8	Hugh Taylor		5,233
9	Chris Cooley		4,711
10	Pierre Garçon		4,359

# RECEPTIONS

							1
	PLAYER	YEARS	REC.	YDS	AVG.	LG	TD
1	Art Monk	1980-93 .	888.	.12,026	13.5	79t	65
2	Charley Taylor	1964-77	649.	9,110	14.0	. 88t	79
З	Santana Moss	2005-14 .	581	7,867.	13.5	78t	47
4	Gary Clark	1985-92 .	549.	8,742.	15.9	. 84t	58
5	Chris Cooley	2004-12 .	429.	4,711	11.0	. 66t	33
6	Jerry Smith	1965-77	421	5,496.	13.1	56	60
7	Ricky Sanders	1986-93 .	414	5,854.	14.1	71	36
8	Bobby Mitchell	1962-68 .	393 .	6,492.	16.5	. 99t	49
9	Pierre Garçon	2012-16	368.	4,359.	11.8	. 88t	21
10	Michael Westbrool	<1995-01	277	4,280.	15.5	76t	24

# **RECEIVING TOUCHDOWNS**

	PLAYER	YEARS	TD
1	Charley Taylor		79
2	Art Monk		65
З	Jerry Smith		60
4t	Gary Clark		58
4t	Hugh Taylor		58
6	Bobby Mitchell		49
7	Santana Moss		47
8	Ricky Sanders		
9	Chris Cooley		
10	Michael Westbrook		24



# SACKS (SINCE 1982)

	PLAYER	YEARS	SACKS
1	Dexter Manley		*91
2	Charles Mann		
З	Ryan Kerrigan		
4			
5	Ken Harvey		41.5
6	Brian Orakpo		40
7	Dave Butz		*35.5
8	Andre Carter		34
9	Bruce Smith		29
10	Darryl Grant		*27

\* Incomplete Data (stat was not official until 1982)

# INTERCEPTIONS

	PLAYER	YEARS	INT	YDS	AVGl	.GTD
1	Darrell Green	1983-02 .	54	621	11.5*8	33t 6
2	Brig Owens	1966-77	36	686	19.1 *8	30t3
3	Sammy Baugh	1937-52	*31	*491	*15.8*	740
4	Mike Bass	1969-75	30	478	15.96	8t3
5	Joe Lavender	1976-82	*29	*338	*11.7 *	51t1
6	Paul Krause	1964-67	28	333	11.9 4	431
7t	Pat Fischer	1968-77	27	412	15.3 *	671
7t	Mark Murphy	1977-84	27	282	10.4*	480
9	Ken Houston	1973-80	24	248	10.3*	370
10	DeAngelo Hall	2008-13 .	23	369	16.0 9	l2t3

# FIELD GOAL PCT. (MIN. 50 ATT.)

	PLAYER	YEARS	PCT.
1	Kai Forbath		87.0 (60-69)
2	Dustin Hopkins		
З	Shaun Suisham		
4	John Hall		
5	Brett Conway		
6	Graham Gano		73.8 (36-59)
7	Scott Blanton		73.3 (44-60)
8	Chip Lohmiller		71.4 (175-245)
9			
10	Curt Knight		57.7 (101-175)

# TOP TENS: CAREER

# FIELD GOALS MADE

	PLAYER	YEARS	FG
1	Mark Moseley		
2	Chip Lohmiller		
З	Curt Knight		
4	Shaun Suisham		
5	Kai Forbath		60
6	Graham Gano		59
7	Dustin Hopkins		56
8t	Sam Baker		54
8t	John Hall		54
10	Brett Conway		52

# **PUNTING AVERAGE (MIN. 50 PUNTS)**

1			
	PLAYER	YEARS	AVG.
1	Tress Way		
2	Sammy Baugh		45.1
З	Reggie Roby		
4	Tom Tupa		
5			
6	Sam Baker		
7	Sav Rocca		
8t			
8t			
8t			

# PUNTING YARDS

	PLAYER	YEARS	YDS.
1	Mike Bragg		
2	Matt Turk		
З	Sammy Baugh		15,245
4	Pat Richter		
5	Sam Baker		
6	Derrick Frost		
7	Sav Rocca		
8	Bryan Barker		
9	Tress Way		
10	Steve Cox		8,238

		PUNTS	
	PLAYER	YEARS	PUNTS
1	Mike Bragg		
2	Matt Turk		
Зt	Sammy Baugh		
Зt	Pat Richter		
5	Derrick Frost		232
6	Sam Baker		223
7	Bryan Barker		222
8	Sav Rocca		218
9	Jeff Hayes		211
10	Steve Cox		

# KICKOFF RETURN YARDS

	PLAYER	YEARS	YDS	KR	AVG	LG TD
1	Brian Mitchell	. 1990-99	. 9,586	.421	.22.8	101t 2
2	Rock Cartwright	.2002-09	. 5,332	222	.24.4	100t1
3	Mike Nelms	. 1980-84	4,128	. 175	.23.6	. 84 0
4	Dick James	. 1956-63	. 3,949	.155	.25.5	720
5	Brandon Banks					
6	Rickie Harris	1965-70	. 2,326	.102	.22.8	. 54 0
7	Eddie Saenz	1946-51	2,191	93	.23.6	.94t2
8	Ladell Betts	.2002-09	. 2,062	86	.24.0	.94t1
9	James Thrash	below*	1,903	85	.22.5	.95t1
10	Larry Jones	1974-77	1,816	73	.24.9	102t1
*199	7-2000, 2004-09					

# PUNT RETURN YARDS

PLAYER	YEARS	YDS	PR A	4VG	.LGTD
Brian Mitchell	1990-99 .	3,476 .	317`	11.0	.84t7
Mike Nelms	1980-84.	1,948	212	9.2	.75t2
Eddie Brown	1975-77	1,150	<b>111</b> 1	10.4	.*71t1
Rickie Harris	1965-70 .	1,005	119	8.4	.86t 3
Brandon Banks	2010-12	937	100	9.4	0
Antwaan Randle El.	2006-09	907	129	.7.0	.87t1
Dick James	1956-63 .	794	98	.8.1	9 0
Eddie Saenz	1946-51	643	59 1	10.9	*320
Andy Farkas	1938-44.	*630	*52 '	12.1	.*591
Darrell Green	. 1983-02.	611	51 1	12.0	.*370
	Brian Mitchell Mike Nelms Eddie Brown Rickie Harris Brandon Banks Antwaan Randle El. Dick James Eddie Saenz Andy Farkas	Brian Mitchell	Brian Mitchell	Brian Mitchell.       1990-99      3,476      317         Mike Nelms       1980-84      1,948      212         Eddie Brown      1975-77      1,150      111         Rickie Harris	PLAYER         YEARS         YDS         PR         AVG           Brian Mitchell         1990-99         .3,476         .317         .11.0           Mike Nelms         1980-84         .1,948         .212         .9.2           Eddie Brown         1975-77         .1,150         .111         .10.4           Rickie Harris         .965-70         .1,005         .119         .8.4           Brandon Banks         .2010-12         .937         .100         .9.4           Antwaan Randle El         .2006-09         .907         .129         .70           Dick James         .1956-63         .794         .98         .8.1           Eddie Saenz         .1946-51         .643         .59         .10.9           Andy Farkas         .1938-44         .*630         .*52         .*12.1           Darrell Green         .1983-02         .611         .51         .12.0



# TOP TENS: SINGLE-SEASON

# SCORING

	PLAYER	YEAR	PTS	TD	PAT	FGM .	2-PT.
1	Mark Moseley	1983	161	0	62	33	0
2	Chip Lohmiller	1991	149	0	56	31	0
З	John Riggins	1983	144	24	0	0	0
4	Chip Lohmiller	1990	131	0	41	30	0
5	Chip Lohmiller	1989	128	0	41	29	0
6	Terry Allen	1996	126	21	0	0	0
7	Dustin Hopkins	2016	123	0	30	31	0
8t	Chip Lohmiller	1992	120	0	30	30	0
8t	 Mark Moseley	1984	120	0	48	24	0
9t	Graham Gano	2011	118	0	25	31	0
<b>0</b> +	Coatt Dianton (D)						

#### 9t Scott Blanton (R)...... 1996....... 118....... 0...... 40........26.......0

### TOTAL TOUCHDOWNS

	PLAYER	YEAR	TD
1	John Riggins		24
2	Terry Allen		21
З	George Rogers		
4	Stephen Davis		
5	Charley Taylor		
6t	Larry Brown		14
6t	John Riggins		14
8t	John Riggins		13
8t	Alfred Morris		13
10t	Seven players tied		12

# **RUSHING YARDS**

	PLAYER	YEAR	YDS	ATT	AVG	LGTD
1	Alfred Morris	2012	1,613	335	4.8	39t 13
2	Clinton Portis	2005	1,516	352	4.3	47t 11
З	Clinton Portis	2008	1,487	342	4.3	
4	Stephen Davis	2001	1,432	356	4.0	32 5
5	Stephen Davis	1999	1,405	290	4.8	76t 17
6	Terry Allen	1996	1,353	347	3.9	49t 21
7	John Riggins	1983	1,347	375	3.6	4424
8	Stephen Davis	2000	1,318	332	4.0	50t11
9	Clinton Portis	2004	1,315	343	3.8	64t 5
10	Terry Allen	1995	1,309	338	3.9	28 10

# **RUSHING ATTEMPTS**

	PLAYER	YEAR	ATT.
1	John Riggins		
2			
З			
4	Terry Allen		
5	Clinton Portis		
6	Clinton Portis		
7	Terry Allen		
8	Alfred Morris (R)		
9	Stephen Davis		
10	John Riggins		

# RUSHING TOUCHDOWNS

	PLAYER	YEAR	TD
1	John Riggins		24
2	Terry Allen		
З	George Rogers		
4	Stephen Davis		
5	John Riggins		14
6t	John Riggins		
6t	Alfred Moris		
8t	Stephen Davis		11
8t	Clinton Portis		11
8t	Clinton Portis		11
8t	Gerald Riggs		11

# PASSING YARDS

	PLAYER	YEAR	YDS	<b>ATT</b>	COMP	TD	INT
З	Kirk Cousins	2016	.4,360.	542.	366	23	. 10
1	Kirk Cousins	2015	4,166	543.	379	29	11
2	Jay Schroeder	1986	4,109	541	276	22	.22
4	Brad Johnson	1999	.4,005.	519	316	24	. 13
5	Mark Rypien	1989	. 3,768	476	280	22	. 13
6	Sonny Jurgensen	1967	3,747	508.	288	31	. 16
7	Joe Theismann	1983	3,714	459	276	29	11
8	Jason Campbell	2009	3,618	507	327	20	. 15
9	Joe Theismann	.1981	. 3,568 .	496	293	19	.20
10	Mark Rypien	.1991	. 3,564 .	421	249	28	11

# PASS ATTEMPTS

	PLAYER	YEAR	ATT.
1	Kirk Cousins		
2	Kirk Cousins		
З	Jay Schroeder		541
4	Brad Johnson		519
5	Trent Green		
6	Sonny Jurgensen		
7	Jason Campbell		
8	Jason Campbell		
9	Joe Theismann		
10	Mark Rypien		

# PASS COMPLETIONS

-			
	PLAYER	YEARS	COMP.
1	Kirk Cousins		
2	Kirk Cousins		
3	Jason Campbell		
4	Brad Johnson		
5	Jason Campbell		
6	Joe Theismann		
7	Sonny Jurgensen		
8	Joe Theismann		
9	Mark Rypien		
10			

# PASSING TOUCHODWNS

	PLAYER	YEARS	TD
1	Sonny Jurgensen		
2t	Kirk Cousins		
2t	Joe Theismann		
4t	Sonny Jurgensen		
4t	Mark Rypien		
6	Sammy Baugh		
7t	Brad Johnson		24
7t	Sonny Jurgensen		24
7t	Joe Theismann		24
10t	Kirk Cousins		
10t	Sammy Baugh		
10t			
10t	Trent Green		
10t	Sonny Jurgensen		
10t	Billy Kilmer		

# TOP TENS: SINGLE-SEASON

# PASSER RATING

	PLAYER	YEAR	RATING
1	Sammy Baugh		
2	Robert Griffin III (R)		
З			
4	Mark Rypien		
5			
6	Sammy Baugh		
7	, 2		
8			
9	Brad Johnson		
10			

# **RECEIVING YARDS**

	PLAYER	YEAR	YDS.
1	Santana Moss		1,483
2	Bobby Mitchell		1,436
З	Henry Ellard		
4	Bobby Mitchell		1,384
5	Art Monk		1,372
6	Pierre Garçon		1,346
7	Gary Clark		
8	Gary Clark		1,265
9			
10			

# RECEPTIONS

	PLAYER	YEAR	
1	Pierre Garçon		
2	Art Monk		
З	Santana Moss		
4	Art Monk		
5	Laveranues Coles		
6	Jordan Reed		87
7	Art Monk		
8	Santana Moss		
9t	Jordan Reed		
9t	Chris Cooley		

# **RECEIVING TOUCHDOWNS**

	PLAYER	YEAR	TD
1t	Ricky Sanders		
1t	Jerry Smith		
1t	Charley Taylor		
1t	Hugh Taylor		
5t	Jordan Reed		11
5t	Bobby Mitchell		11
7t	Gary Clark		
7t	Bobby Mitchell		
9t	Gary Clark		9
9t	Bobby Mitchell		9
9t	Santana Moss		9
9t	Pat Richter		9
9t	Jerry Smith		9
9t	Jerry Smith		9
9t	Charley Taylor		9
9t	Hugh Taylor		9
9t	Hugh Taylor		
9t	Michael Westbrook		9

# SACKS (SINCE 1982)

PLA	YER	YEAR	SACKS
1	Dexter Manley		
2	Dexter Manley		
3	Charles Mann		14.5
4t	Ryan Kerrigan		
4t	Ken Harvey		
4t	Dexter Manley		
7	Marco Coleman		
8t	Dave Butz		11.5
8t	Charles Mann		11.5
10t	Ryan Kerrigan		
10t	Andre Carter		
10t	Brian Orakpo (R)		
	LaVar Arrington		
	Dexter Manley		
10t	Rich Owens		

# INTERCEPTIONS

	PLAYER	YEAR	INT
1	Dan Sandifer (R)		
2	Paul Krause (R)		
З	Sammy Baugh		11
4	Don Doll		
5t	Dick Alban		9
5t	Mark Murphy		9
5t	Lemar Parrish		9
5t	Barry Wilburn		9
9t	Mike Bass		8
9t	Norb Hecker		8
9t	Paul Krause		8
9t	Joe Lavender		8
9t	Brig Owens		8

# FIELD GOAL PCT. (MIN. 1 FGA/G)

	PLAYER	YEAR	PCT.
1	Mark Moseley		
2	Kai Forbath		
З	Dustin Hopkins		
4	Kai Forbath		
5	Shaun Suisham		
6	Shaun Suisham		
7	Kai Forbath		
8	Scott Blanton (R)		
9	Brett Conway		
10	Mark Moseley		

# FIELD GOALS MADE

	PLAYER	YEAR	FG
1	Mark Moseley		
2t	Dustin Hopkins		
2t			
2t	Chip Lohmiller		
5t	Chip Lohmiller		
5t			
7t	Chip Lohmiller		
7t			
10	Eddie Murray		27

# TOP TENS: SINGLE-SEASON

# **PUNTING AVERAGE**

	PLAYER	YEAR	AVG.
1	Sammy Baugh		
2	Sammy Baugh		48.7
З	Sammy Baugh		48.2
4	Tress Way		
5	Tress Way		
6	Sammy Baugh		45.9
7	Sam Baker		45.5
8	Sam Baker		45.4
9t	Matt Turk		45.1
9t	Matt Turk		45.1

# NET PUNTING AVERAGE [SINCE 1976]

	PLAYER	YEAR	AVG.
1	Tress Way		40.0
2	Tress Way		
Зt	Matt Turk		
Зt	Matt Turk		
4t	Sav Rocca		
4t	Matt Turk		
7	Matt Turk		
8	Reggie Roby		
9	Sav Rocca		
10	Hunter Smith		

# PUNTING YARDS

	PLAYER	YEAR	YDS.
1	Tom Tupa	2004	4,544
2	Matt Turk	1998	4,103
З	Mike Bragg	1978	4,056
4	Matt Turk	1997	3,788
5	Pat Richter	1964	3,749
6	Bryan Barker	2001	3,747
7	Tress Way	2014	3,659
8	Reggie Roby	1994	3,639
9	Sav Rocca	2013	3,526
10	Mike Bragg	1976	3,503

# PUNTS

	PLAYER	YEAR	PUNTS
1t	Mike Bragg		103
1t	Tom Tupa		103
З	Matt Turk		
4t	Mike Bragg		
4t	Pat Richter		
6t	Bryan Barker		
6t	Mike Bragg		
8	Mike Connell		
9t	Bryan Barker		
9t	Sav Rocca		
9t	Matt Turk		

# KICKOFF RETURN AVERAGE

	PLAYER	YEAR	AVG	ATT	YDSLGTD
1	Mike Nelms	1981	29.7	37	1,099 84 0
2	Dick James	1961	29.4	21	617 48 0
З	Larry Jones (R)	1974	29.2	23	672102t1
4	Herb Mul-Key	1973	28.1	36	1,01197t1
5	Joe Scudero	1955	28.0	25	699 94t1
6	Dick James	1962	27.8	32	
7	Dick James	1963	27.7	30	830 48 0
8	Eddie Saenz	1947	27.5	29	797 94t 2
9	Speedy Duncan	1971	26.8	27	724480
10	Dale Atkeson (R)	1954	26.0	24	623 99t1

# KICKOFF RETURN YARDS

	PLAYER	YEAR	YARDS
1	Rock Cartwright		
2	Brian Mitchell		1,478
З	Brian Mitchell		
4	Rock Cartwright		
5	Brian Mitchell		
6	Rock Cartwright		
7			
8			,
9	Brandon Banks (R)		1,155
10	Michael Bates		

# PUNT RETURN AVERAGE

	PLAYER	YEAR	ATT	.YDS	AVG	LG	TD
1	Johnny Williams (R)	1952	24	366	15.3	74t	.2
2	Brian Mitchell	1994	32	452	14.1	78t	.2
З	Eddie Brown	1976	48	646	13.5	71t	1
4	Brian Mitchell	1991	45	600	13.3	. 69t	.2
5	Eddie Saenz	1947	24	308	12.8	30	. 0
6	Brian Mitchell	1995	25	315	12.6	. 59t	1
7	Eric Metcalf	2001	33	412	12.5	. 89t	1
8	Rickie Harris (R)	1965	31	377	12.2	57t	1
9	Steve Bagarus (R)	1945	21	251	12.0	28	.0
10	Dan Sandifer (R)						

# PUNT RETURN YARDS

	PLAYER	YEAR	YARDS
1	Eddie Brown		646
2	Brian Mitchell		600
З	Brian Mitchell		
4	Mike Nelms		
5	Mike Nelms		
6t	Eddie Brown		
6t	Brian Mitchell		
8	Tony Green (R)		
9	Brian Mitchell		
10	Brandon Banks (R)		431