WASHINGTON REDSKINS 2015 USEKLY GUIDE

AT

WEEK 17 | JAN. 3 REDSKINS at COWBOYS



WASHINGTON REDSKINS

GAME RELEASE

21300 Redskin Park Drive | Ashburn, VA 20147 | 703.726.7000 @Redskins | www.redskins.com | media.redskins.com



REGULAR SEASON - WEEK 17 WASHINGTON REDSKINS (8-7) at DALLAS COWBOYS (4-11)

Sunday, Jan. 3 — 1 p.m. ET AT&T Stadium (80,000) — Arlington, Texas



NFC East champion Redskins face Cowboys in Week 17

The Washington Redskins will conclude regular season play on Sunday when they face the Dallas Cowboys at AT&T Stadium in Week 17. Kickoff is scheduled for 1 p.m. ET.

The Redskins earned their 15th division title in team history with a 38-24 victory against the Philadelphia Eagles last week. With eight wins this year, the Redskins exceeded their combined win total from 2013-14 (seven) and completed their second "worst-to-first" turnaround in team history after finishing fourth in the division in 2014.

With the team accomplishment squarely in hand, various members of the Redskins will be able to set their sights on the team record book. Quarterback Kirk Cousins (3,990) enters the week 120 passing yards shy of breaking Jay Schroeder's team record for passing yards in a season (4,109 in 1986). His top target, tight end Jordan Reed (11), is one touchdown away from tying the team record for touchdown receptions in a season (12), set previously four times (see page 23 for more details).

MEDIA CENTER

I	Redskins PR :				
I	Tony Wyllie	Senior Vice President	wylliet@redskins.com		
I	Ross Taylor Director of Communications		taylorr@redskins.com		
I	Zena Lewis Media Services Coordinator		lewisz@redskins.com		
	Alexia Grevious	greviousa@redskins.com			
	Media Informati				
	Media Guide and C	Online Media Portal: <u>http://redskins</u>	s.1stroundmediagroup.com		
	<u>Media Availabili</u>	<u>TY</u> :			
I	Tuesday (12/29):	11:45 a.m.: DB DeAngelo Hall Con	ference Call		
I	Wednesday (12/30):	11:35 a.m.: Practice			
I	Head Coach Jay Gruden press conference following practic				
I	Kirk Cousins press conference following practice				
I	Open Locker Room following practice				
I	Dallas Cowboys Conference Calls:				
I	2:40 p.m. ET: Head Coach Jason Garrett				
I	3:30 p.m. ET: LB Sean Lee				
I	Thursday (12/31):	11:35 a.m.: Practice			
I		Head Coach Jay Gruden press con	nference following practice		
I		Joe Barry press conference follow	ing practice		
I		Open Locker Room following pra	ictice		
I	Friday (1/1):	11:55 a.m.: Practice			
I		Head Coach Jay Gruden press con	nference following practice		
I	Sean McVay press conference following practice				
I		Open Locker Room following pra	ictice		
ļ	Saturday (1/2):	No availability			
	Sunday (1/3):	1 p.m.: Washington Redskins at Da	llas Cowbovs		
1		1 0 0 0 0 0 0 0 0 0 0 0 0 0 0 0 0 0 0 0			

GAME CENTER

SERIES HISTORY:	Cowboys lead overall series, 66-43-2 Cowboys lead regular season series, 66-41-2 Last meeting: Dec. 7, 2015 (19-16, DAL)	
TELEVISION:	FOX Chris Myers (play-by-play) Ronde Barber (color) Jennifer Hale (sidelines)	
RADIO:	Redskins Radio Network Larry Michael (play-by-play) Sonny Jurgensen (color) Chris Cooley (analysis) Rick "Doc" Walker (sidelines)	
FOX		

REDSKINS 2015 SCHEDULE/RESULTS

PRESEASON				
Date	Opponent	TV	Time/Result	
Aug. 13 (Thu.)	at Cleveland Browns	NBC4/CSN	20-17 W	
Aug. 20 (Thu.)	vs. DETROIT LIONS	NBC4/CSN	21-17 W	
Aug. 29 (Sat.)	at Baltimore Ravens	NBC4/CSN	31-13 W	
Sept. 3 (Thu.)	vs. JACKSONVILLE JAGUARS	NBC4/CSN	17-16 L	
REGULAR SEA	SON			
Date	Opponent	TV	Time/Result	
Sept. 13	vs. MIAMI DOLPHINS	CBS	17-10 L	
Sept. 20	vs. ST. LOUIS RAMS	FOX	24-10 W	
Sept. 24 (Thu.)	at New York Giants #	CBS	32-21 L	
Oct. 4	vs. PHILADELPHIA EAGLES	FOX	23-20 W	
Oct. 11	at Atlanta Falcons	FOX	25-19 (OT) L	
Oct. 18	at New York Jets	FOX	34-20 L	
Oct. 25	vs. TAMPA BAY BUCCANEER	<u>s</u> fox	31-30 W	
Nov. 1	BYE			
Nov. 8	at New England Patriots	FOX	27-10 L	
Nov. 15	vs. NEW ORLEANS SAINTS	FOX	47-14 W	
Nov. 22	at Carolina Panthers	FOX	44-16 L	
Nov. 29	vs. NEW YORK GIANTS	FOX	20-14 W	
Dec. 7 (Mon.)	vs. DALLAS COWBOYS #	ESPN	19-16 L	
Dec. 13	at Chicago Bears	FOX	24-21 W	
Dec. 20	vs. BUFFALO BILLS	FOX	35-25 W	
Dec. 26 (Sat.)	at Philadelphia Eagles #	NFLN	38-24 W	
Jan. 3	at Dallas Cowboys	FOX	1:00 p.m.*	
All times Eastern		# Nationally televised		
Home games bol		Alumni Homecoming Weekend		
* Subject to flexil			<u> </u>	





WASHINGTON REDSKINS

НОМЕ

WELCOME

ALUMNI CENTER

Formally organized in 1958, the Washington Redskins Alumni Association was the first organization of its kind in the country. The organization spearheaded the alumni movement among former professional football players and was the model for other alumni groups that later formed in all NFL cities. Now entering its 57th year, the Alumni Association continues to celebrate those who have contributed to more than eight decades of Redskins football dating back to the team's inception in 1932.

The primary objectives of the Redskins Alumni are promoting a continuing interest in current and past players of the Washington Redskins, as well as promoting and fostering interest and funding for charitable purposes. With respect to the latter, the alumni conduct fundraising events to raise money that can be donated to charitable organizations or used in other ways to help improve the quality of life for youth in the Greater Washington community.

Today, Redskins alumni continue to make their presence known throughout the community. As a very active chapter of the NFL Alumni Association, their motto is "Caring for Kids." In addition to the numerous events and appearances Redskins Alumni participate in throughout the year, they hold two major fundraising events of their own — the Redskins Alumni Charity Golf Classic, now in its 37th year, and the annual Washington Redskins Welcome Home Luncheon, now in its 54th year.

The alumni have an office at Redskins Park and can be reached at 703-726-7488. Since his arrival in Washington in December of 2009, President Bruce Allen has made it a priority to build a bridge to the franchise's historic past. During the Redskins' NFC East title-winning season in 2012, that mission came to the forefront as the team celebrated its 80th anniversary.

"This year, the Washington Redskins will be celebrating our 80th anniversary season. I'm proud to be with the franchise in our nation's capital, one with such a rich tradition and gloried past on and off the field," Allen said in a July 2012 column filling in for *Sports Illustrated's* Peter King. "The current Redskins players, coaches, fans and staff owe a big debt of gratitude to the people who have made the Redskins one of the flagship franchises in sports."

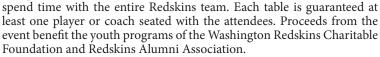
Throughout the 2012 offseason, the Redskins traversed the Washington D.C./Maryland/Virginia area as part of the team's 'Thank You Tour,' which brought players, coaches, alumni, cheerleaders, team officials and more to fans throughout the entire region to help celebrate the team's historic heritage.

That heritage continues to be honored amongst the game's elite, as in August 2011, former Redskin great Chris Hanburger was enshrined in the Pro Football Hall of Fame in Canton, Ohio. He was presented by his son, Chris. Hanburger was voted into the Hall after being a nominee of the seniors committee. In all, he waited 28 years to be elected.

Hanburger joined Darrell Green (2008), Art Monk (2008) and Russ Grimm (2010) to make four players who spent the majority of their careers with the Redskins to earn the honor in the past five years. In addition, former Redskins Bruce Smith (2009) and Deion Sanders (2011) have also been elected over that time. Hanburger said of his election to the Hall of Fame: "It's wonderful, I'm overwhelmed. It's just such a tremendous honor to even be nominated, let alone be voted in. You have to think about all of the men that played before I did, certainly the men that I played with and against, and then you look at the guys playing now. It's just a select few that make it in. I was fortunate to play with players on the Redskins defense that made it all work for me."

On Sept. 2, the Washington Redskins Charitable Foundation and Redskins Alumni Association held the 54th annual Welcome Home Luncheon at the Ronald Reagan Building and International Trade Center in Washington, D.C. The annual event celebrates the burgundy and gold and kicks off each football season with Redskins players, coaches and alumni.

The Redskins Welcome Home Luncheon is annually the only event where fans and corporate partners have the chance to



This year, the Redskins used the 2015 event to honor their players for contributions both on and off the field. Wide receiver DeSean Jackson earned 2014 Bobby Mitchell Offensive Player of the Year presented by Neustar, linebacker Ryan Kerrigan earned the 2014 Sam Huff Defensive Player of the Year presented by comScore and punter Tress Way received the 2014 Mark Moseley Special Teams Player of the Year Award presented by Five Guys. In addition, quarterback Robert Griffin III won the 2014 Redskins Salute Award for his efforts with the military, and fullback Darrel Young accepted the 2014 Redskins Community Man of the Year presented by WashingtonFirst Bank. The team also used the event to announce that center Jeff Bostic and linebacker Monte Coleman would be inducted into the team's Ring of Fame during the 2015 season.

Also among the Redskins Alumni Association's premier events is the team's annual Alumni Homecoming celebration, which the Redskins hosted in Week 7 against Tampa Bay. Not including staff and coaches, players in attendance represented nearly 600 combined seasons of Redskins service, 98 combined Super Bowl appearances, 59 combined Super Bowl titles, 26 members of the 80 Greatest Redskins, 17 Redskins Ring of Famers and five Pro Football Hall of Famers. In addition, as announced by Allen at the 2015 Welcome Home Luncheon, the Redskins used their 2015 Alumni Homecoming celebration to induct Bostic as the 47th member of the team's Ring of Fame before inducting Coleman as the 48th member in December.

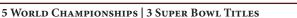
"That's very humbling. When you look at the list of the 46 that already have their names posted up at FedExField, it's pretty humbling when you look at the fact that I think 19 of them are Hall of Famers, 18 of them either coached me, owned the football team or were my teammates," Bostic told Larry Michael and Redskins.com after his selection was announced. "It's a very special day in the Bostic family."

<u>WORLD CHAMPIONSHIP LEGAC`</u>

The Washington Redskins' five World Championships are tied for fifth-most in NFL history.

Franchise	Total	SB	NFL/AFL
1. Green Bay Packers	13	4	9
2. Chicago Bears	9	1	8
3. New York Giants	8	4	4
4. Pittsburgh Steelers	6	6	0
5t. Washington Redskins	5	3	2
5t. Dallas Cowboys	5	5	0
5t. San Francisco 49ers	5	5	0
8t. Detroit Lions	4	0	4
8t. Baltimore/Indianapolis Colts	4	2	2
8t. Cleveland Browns	4	0	4
8t. New England Patriots440			
Combined NFL/AFL Championships (1920-66)			

and Super Bowls (since 1967)





WHAT TO WATCH FOR THIS WEEK

• The Redskins entering a Week 17 game with a division title and/or playoff berth already in hand for the first time since 1999.

• The Redskins winning four consecutive games for the first time since winning seven straight to close the 2012 season.

• The Redskins earning three consecutive road victories for the first time since winning their final three road games of the 2012 season.

• The Redskins recording their ninth win of the year to post the 24th nine-win season in team history (the team's first since 2012).

• The Redskins (with a win Sunday) and Cowboys splitting a season series for the 30th time in series' 56-year history.

• The Redskins and Cowboys facing one another in the teams' regular season finale for the third time in the last four seasons. The teams split the prior two meetings, with the eventual division champion winning each matchup (Redskins in 2012, Cowboys in 2014).

• The Redskins improving upon their 4-3 record in regular season finales against Dallas since the adoption of the 16-game schedule in 1978.

• The Redskins earning victories in North Texas in consecutive seasons for the first time since winning three straight road contests against Dallas from 1987-89. The Redskins won in their most recent trip to AT&T Stadium, a 20-17 overtime victory in Week 8 of the 2014 season.

• The Redskins winning their first January regular season game since Week 17 of the 2005 season (Jan. 1, 2006 at Philadelphia). It would snap a three-game losing streak in regular season games played in January.

• The Redskins improving to 4-2 in NFC East play this season, which would be the team's third-best divisional record since divisional realignment in 2002, trailing their 5-1 record in NFC East play in 2005 and 2012.

• The Redskins adding to their team record for completions (367).

• The Redskins (69.4) setting a new team record for completion percentage (66.5, set in 2014).

• The Redskins (69.4) leading the league in completion percentage for the 11th time in team history and the first time since 1970.

• The Redskins (3,804) challenging the team record for net passing yardage in a season (4,349 in 1989).

• The Redskins (26) throwing four touchdown passes to post the fourth 30-touchdown passing season in team history (33 in 1988, 31 in 1967 and 30 in 1991).

• The Redskins (2.1) maintaining the third lowest percentage of passes had intercepted in a season in team history (1.2 in 2008, 1.8 in 2012).

• The Redskins (99.0) gunning for the team record for team passer rating in a season (102.1 in 2012).

• The Redskins (197) gaining 20 passing first downs to tie or 21 passing first downs to break the team record for passing first downs in a season (217 in 1989).

• The Redskins setting a franchise record with their third kickoff return touchdown this season. The 2015 Redskins have already tied a team record with two kickoff return touchdowns (2005, 1947, 1942).

• The Redskins recording a kickoff return or punt return for a touchdown to give them their third combined special teams return for touchdown in a season for the first time since 1955 (two punt return touchdowns, one kick return touchdown).

• The Redskins scoring a two-point conversion to tie the team record for two-point conversions in a season (three in 1994).

REDSKINS DIVISION TITLES

Including 2015, the Redskins have won 15 division titles in team history. In 11 of those seasons, the team advanced to either the NFL Championship Game or the Super Bowl.

Season	Record	Playoff Round Reached
1936	7-5	NFL Championship Game
1937	8-3	NFL Champions
1940	9-2	NFL Championship Game
1942	10-1	NFL Champions
1943	6-3-1	NFL Championship Game
1945	8-2	NFL Championship Game
1972	11-3	Super Bowl VII
1982	8-1	Super Bowl XVII Champions
1983	14-2	Super Bowl XVIII
1984	11-5	NFC Divisional Round
1987	11-4	Super Bowl XXII Champions
1991	14-2	Super Bowl XXVI Champions
1999	10-6	NFC Divisional Round
2012	10-6	NFC Wild Card Round
	8-7	TBD

• The Redskins scoring 35 points or more in three consecutive games for the first time since a four-game span in Weeks 5-8 of the 1983 season.

• The Redskins tying a team record with a third consecutive game with 400 yards of offense, matching three-game streaks in 1949, 1981-82, 1983 and 2013).

• The Redskins recording five sacks in a third consecutive game for the first time since Weeks 5-7 of the 1992 season.

• The Redskins scoring a defensive touchdown in consecutive games for the first time since Weeks 7-8 of the 2013 season.

• The Redskins posting back-to-back zero-turnover games for the first time since a three-game streak in Weeks 8-11 of the 2012 season.

• The Redskins posting their fifth three-takeaway game this season, their most since 2012 (six).

• The Redskins, who currently rank fourth in the NFL in fewest yards allowed per kickoff return (19.7), finishing in the Top 5 in the NFL in kickoff coverage for the first time since 2011. The Redskins finished in the Top 5 in the category for six straight seasons from 2006-11.

• Defensive lineman **Chris Baker** adding to his career highs in sacks (5.0), forced fumbles (three) and fumble recoveries (one).

• Cornerback **Will Blackmon** (one) recording a new career high for interceptions in a season with his next pick and/or setting a new career high with his next forced fumble (two currently).

• Cornerback **Bashaud Breeland** (two) surpassing his career high for interceptions in a season (two in 2014) with his next pick.

• **Breeland** adding to his career highs in passes defensed (15) and forced fumbles (three).

• **Breeland** posting a forced fumble in consecutive games for the first time in his career.

• Quarterback **Kirk Cousins** becoming the 12th Redskins quarterback and the first since Jason Campbell in 2009 to start all 16 games in a season since the adoption of the 16-game format in 1978.



WHAT TO WATCH FOR THIS WEEK (CONT.)

• **Cousins** adding to his franchise records for completions in a season (367) and 300-yard passing games (seven).

• **Cousins** (69.5) becoming the first member of the Redskins to lead the NFL in completion percentage in a season since Pro Football Hall of Famer Sonny Jurgensen in 1970 (59.9).

• **Cousins** (69.5) maintaining one of the Top 10 single-season completion percentages in NFL history (currently eighth).

• **Cousins** setting a team record with his fourth consecutive 300-yard passing game.

• **Cousins** (three) breaking the team record for games with four touchdown passes in a single season (three, Jurgensen in 1964 and 1967).

• **Cousins** becoming the first Redskins quarterback since at least 1960 to record a passer rating of 100.0 or better in six consecutive games.

• **Cousins** recording his 12th career 300-yard passing game, already third-most in team history.

• **Cousins** (15) passing Joe Theismann (15 in 1982-83) for sole possession of the second-longest streak of consecutive games with a touchdown pass in team history.

• **Cousins** becoming the first Redskins quarterback to throw a touchdown pass in all 16 games of a regular season since the adoption of the 16-game format in 1978.

• **Cousins** (3,990) recording 10 passing yards to post the third 4,000yard passing season in team history (Jay Schroeder, 4,109 in 1986; Brad Johnson, 4,005 in 1999).

• **Cousins** (3,990) accumulating 120 passing yards to break Jay Schroeder's team record for passing yards in a season (4,109 in 1986).

• **Cousins** (528) throwing 14 passes to break Schroeder's team record for passing attempts in a season (541 in 1986).

• **Cousins** (44) chasing No. 9 Norm Snead (46) and No. 8 Gus Frerotte (48) on the team's career passing touchdowns list.

• **Cousins** (26) challenging No. 3t Sonny Jurgensen (28 in 1966), No. 3t Mark Rypien (28 in 1991), No. 2 Joe Theismann (29 in 1983) and No. 1 Jurgensen (31 in 1967) on the team's single-season passing touchdowns list.

• **Cousins** becoming the first Redskins quarterback to record three consecutive four-touchdown passing games.

• **Cousins** remaining as one of four NFL quarterbacks to throw a touchdown pass in every game this season (Blake Bortles, Tom Brady and Russell Wilson).

• **Cousins** (five) scoring two rushing touchdowns to tie Robert Griffin III for the most by a quarterback in a single season in team history (seven in 2012).

• Wide receiver **Jamison Crowder** (54) recording five receptions to pass Pro Football Hall of Famer Art Monk (58 in 1980) for second-most receptions by a rookie in team history.

• **Crowder** becoming the first Redskins wide receiver since Rod Gardner (four in 2001) to record multiple receiving touchdowns as a rookie (does not include backs and tight ends).

• Wide receiver **Pierre Garçon** recording a touchdown reception in three consecutive games for the first time since Weeks 12-14 of the 2012 season.

• **Garçon** (five) tying his career high (six in 2010 and 2011) with his next touchdown reception.

• Safety **Dashon Goldson** returning another interception for a touchdown to become the seventh member of the Redskins to record two interception return touchdowns in a single season (DeAngelo Hall in 2013, Andre Collins in 1994, Vernon Dean in 1984, Dale Hackbart in 1961, Dan Sandifer in 1948 and Pug Rentner in 1936).

• Defensive back **DeAngelo Hall** intercepting a pass to give him 24 interceptions as a member of the Redskins, which would tie him with Ken Houston for ninth-most in team history.

• Hall (43) picking off two passes to join Charles Woodson as the only active players to reach 45 career interceptions.

• Hall (five) returning a fumble for a touchdown to tie Jason Taylor's NFL record (six). Hall's five career fumble return touchdowns are currently tied for second in NFL history with Jessie Tuggle.

• Hall (three with Washington) returning another fumble for a touchdown to break the team record for career fumble return touchdowns (three by Chris Hanburger and Brad Dusek).

• Hall tying the team record for fumble return touchdowns in a single season (two, Harold McPhail in 1934).

• Kicker **Dustin Hopkins** (104) scoring 14 points to enter the Top 10 in points in a single season in team history.

• **Hopkins** converting a field goal attempt of 50 yards or longer to become the seventh Redskins kicker since the 1970 merger to record three 50-plus-yard field goals in a single season and the first since Graham Gano (four) in 2011.

• Wide receiver **DeSean Jackson** (24) recording a 50-plus-yard touchdown to tie Steve Smith, Sr. (25) for fourth in total touchdowns of 50 yards or more in the NFL since the 1970 merger.

• Jackson (20) recording a 60-plus-yard touchdown to tie Devin Hester (21) for second-most total touchdowns of 60 yards or more in NFL history.

• Jackson improving upon his 33 career regular season receptions of 50 yards or more, the most in the NFL since he entered the league in 2008.

• Defensive end **Ricky Jean Francois** posting a sack in three consecutive games for the first time in his career.

• Running back **Matt Jones** becoming the first Redskins running back to record two 100-yard receiving performances in a single season since Dick James in 1962.

• Jones (one) joining James (two), Craig McEwen (two) and Larry Brown (two) as the only Redskins running backs since 1950 with multiple 100-yard receiving games in their Redskins careers.

• Jones scoring another receiving touchdown to become the first Redskins running back with two receiving touchdowns during his rookie season since Keiland Williams (two) in 2010.

• Linebacker **Ryan Kerrigan** (8.5) continuing his 2015 season as one of only five NFL players since sacks became an official statistic in 1982 to record at least 7.5 sacks in each of his first five seasons (Jared Allen, Derrick Thomas, DeMarcus Ware and Reggie White).

• Kerrigan recording 1.5 sacks to become the fifth member of the Redskins since 1982 to record multiple seasons with double-digit sacks (Dexter Manley, 4; Charles Mann, 4; Andre Carter, 2; Brian Orakpo, 2).

• Kerrigan (8.5) becoming the first member of the Redskins to post consecutive 10-sack seasons since Dexter Manley and Charles Mann both accomplished the feat across the 1985-86 seasons.



WHAT TO WATCH FOR THIS WEEK (CONT.)

• Kerrigan forcing a fumble to improve upon his 17 career forced fumbles, the most by a member of the Redskins since 1994.

• Running back **Alfred Morris** registering his 13th career 100-yard rushing game to pass Earnest Byner, George Rogers and Terry Allen (12) for sole possession of fifth-most 100-yard rushing games in team history.

• Morris (29) scoring a rushing touchdown to become the seventh player in Redskins history to record 30 career rushing touchdowns.

• Morris (29) rushing for two touchdowns to tie George Rogers (31) for sixth-most in Redskins history.

• Morris (29) becoming the 19th active NFL player to reach 30 career rushing touchdowns.

• Linebacker Trent Murphy adding to his career-high 3.5 sacks this season.

• Tight end **Jordan Reed** contributing to his career highs in receptions (83), receiving yards (907) and receiving touchdowns (11).

• **Reed** (83) taking sole possession of the team record for receptions by a tight end in a single season (83, Chris Cooley in 2008) with his next catch.

• **Reed** (907) adding to his team record for receiving yards by a tight end in a single season.

• **Reed** (907) gaining 93 receiving yards to record the 29th 1,000-yard receiving season in team history.

• **Reed** (907) becoming the first tight end in team history to post 1,000 receiving yards in a season.

• **Reed** (11) catching one touchdown to tie or two touchdowns to break the team record for receiving touchdowns in a season (12), set four times previously (Hugh Taylor in 1952, Charley Taylor in 1966, Jerry Smith in 1967 and Ricky Sanders in 1988).

• **Reed** catching two touchdown passes to become the first member of the Redskins to post three consecutive games with two touchdown receptions.

• **Reed** posting his fifth game with multiple touchdown receptions in a single season, the most by a member of the Redskins since at least 1960. Reed's four multi-touchdown games are currently tied with Smith (four in 1967) and Pro Football Hall of Famer Bobby Mitchell (four in 1962).

• **Reed** recording a receiving touchdown in four consecutive games for the first time in his career.

• **Reed** holding onto his team lead in receptions, receiving yards and receiving touchdowns to become the first tight end to lead the Redskins in all three categories in a single season since Jean Fugett in 1977.

• **Reed** becoming the first tight end to lead the Redskins in receptions since 2008 (Cooley), the first tight end to lead the Redskins in receiving yards since 1977 (Fugett) and the first tight end to lead the Redskins in receiving touchdowns since 2009 (Fred Davis).

• **Reed** posting his fifth career 100-yard receiving game, which trails only Smith among tight ends in team history (seven).

• **Rashad Ross** (one) returning a kickoff for touchdown to tie Eddie Saenz' franchise record for kickoff return touchdowns in a single season (two in 1947).

• **Ross** recording his second kickoff return touchdown to tie the team record for career kickoff return touchdowns. Andy Farkas (1938-44), Eddie Saenz (1946-51), Bobby Mitchell (1962-68) and Brian Mitchell (1990-99) are tied for the franchise lead with two each.

• Linebacker **Preston Smith** recording a sack in three consecutive games for the first time in his career.

• Smith recording three sacks to become only the second member of the Redskins since sacks became official in 1982 to record multiple three-sack games in a single season (two, Dexter Manley in 1986).

• Smith becoming the first member of the Redskins to record three sacks in consecutive games.

• Smith (7.0) chasing No. 2 Ryan Kerrigan (7.5 in 2011) and No. 1 Brian Orakpo (11.0 in 2009) on the team's leaderboard for sacks in a rookie season since 1982.

• Smith (7.0), the NFL's current rookie sack leader, becoming the first member of the Redskins to lead all NFL rookies in sacks since Orakpo in 2009.

• Running back **Chris Thompson** adding to his career-high two receiving touchdowns this season.

• Thompson scoring a touchdown in consecutive games for the first time in his career.

A WIN WOULD...

... guarantee the Redskins' 39th winning record in a season in team history.

... be the Redskins' ninth win of the year to secure the 24th nine-win season in team history (first since 2012).

... give the Redskins four consecutive wins for the first time since winning seven straight to close the 2012 season.

... represent three consecutive road victories for the first time since winning the final three road games of the 2012 season.

... split a season series between the Redskins and Cowboys for the 30th time in series' 56-year history.

... improve the Redskins' record in regular season finales against Dallas to 5-3 since the adoption of the 16-game schedule in 1978.

... give the Redskins victories in North Texas in consecutive seasons for the first time since winning three straight road contests against Dallas from 1987-89. The Redskins won in their most recent trip to AT&T Stadium, a 20-17 overtime victory in Week 8 of the 2014 season.

... be the Redskins' first January regular season win since Week 17 of the 2005 season (Jan. 1, 2006 at Philadephia) and snap a three-game losing streak in regular season games played in January.

... push the Redskins to 4-2 in NFC East play this season, which would be the team's third-best divisional record since divisional alignment in 2002 (5-1 in NFC East play in 2005 and 2012).

... be the Redskins' 601st all-time victory, including postseason play.

ALL-TIME WINS

The Redskins have the fifth-most victories in NFL history, including both regular season and postseason play.

Franchise (Founded)	Total Wins
1. Chicago Bears (1920)	758
2. Green Bay Packers (1921)	751
3. New York Giants (1925)	697
4. Pittsburgh Steelers (1933)	622
5. Washington Redskins (1932)	600



HEAD COACH JAY GRUDEN

Jay Gruden entered his second season with the Washington Redskins in 2015 after being named the 29th head coach in franchise history on January 9, 2014.

Previously a decorated quarterback in the college and Arena Football League ranks and a successful NFL assistant, Gruden assumed control of the Redskins in 2014 and guided the team through a campaign in which three different quarterbacks (Robert Griffin III, Kirk Cousins and Colt McCoy) re-

corded victories as starters. He installed an offensive system that helped the Redskins to team records in completions (364) and completion percentage (66.5) and helped produce two Pro Bowlers in his first season, earning repeat berths for tackle Trent Williams and running back Alfred Morris.

Excluding interim coaches, Gruden, 46 at the time of his hiring, became the team's youngest head coaching hire since hiring eventual Pro Football Hall of Famer Joe Gibbs at 40 years of age in 1981. He became the first Redskins coach hired directly from an offensive coordinator role on another team since Norv Turner in 1994.

Before joining the Redskins, Gruden spent his previous three seasons as offensive coordinator for the Cincinnati Bengals. In his tenure in Cincinnati, the Bengals averaged 10 wins a season, making three consecutive playoff appearances and earning an AFC North championship in 2013. Members of the Bengals' offense accounted for seven Pro Bowl selections in his three seasons in Cincinnati.

Gruden was tasked with the development of quarterback Andy Dalton, a 2011 second-round pick. In three seasons together, Gruden helped Dalton to a 30-18 regular season record as a starter (.625), as Dalton's 30 wins in that time frame ranked tied for fifth-most among NFL quarterbacks. Dalton's 80 passing touchdowns ranked third-most in NFL history for a quarterback in his first three seasons, trailing only Dan Marino (98) and Peyton Manning (85).

Prior to joining the Bengals, Gruden served two years with the Florida Tuskers of the United Football League from 2009-10. In 2009, Gruden served as offensive coordinator as the Tuskers compiled a 6-0 regular season record and earned a UFL championship game berth. In 2010, he assumed the roles of head coach and general manager and led the Tuskers to their second consecutive championship game appearance.

Gruden coached for seven seasons (2002-08) with the Tampa Bay Buccaneers, earning a Super Bowl championship ring as an offensive assistant in 2002. There he worked under his brother, Jon, then the Bucs' head coach, and current Redskins President Bruce Allen, the Bucs' general manager from 2004-08. Gruden helped guide the Buccaneers to the team's first league championship, a 48-21 victory in Super Bowl XXXVII.

Gruden also ranks among the most outstanding players and coaches in the history of the Arena Football League, having won six combined league championships – four as a quarterback and two as a head coach. Gruden played quarterback (2002-03) and served as head coach (2004-08) of the AFL's Orlando Predators, all while simultaneously working as an offensive assistant with the Buccaneers. In all, Gruden served as head coach of the Predators for nine seasons (1998-2001 and 2004-08), leading the Predators to four championship game appearances and two league titles as a coach. During a two-year hiatus from coaching the Predators in 2002-03, he returned to the playing field as Orlando's quarterback, leading the Predators to playoff appearances in both seasons.

In his eight seasons as a player in the AFL, Gruden completed 1,673of-2,775 passes (60.3 percent) for 21,578 yards with 398 touchdowns and 99 interceptions. In addition to his time with Orlando, he spent six seasons (1991-96) at quarterback for the Tampa Bay Storm, winning four AFL titles and being named MVP of ArenaBowl VII in 1993. He was also named the 1992 AFL Most Valuable Player and was honored with induction into the AFL Hall of Fame in 1999.



Jay Gruden, 46 at the time of his hiring, became the youngest head coach hired by the Redskins on a non-interim basis since the team hired 40-year-old Joe Gibbs in 1981.

Gruden played quarterback for four seasons for former Redskins draft pick Howard Schnellenberger at the University of Louisville (1985-88) and was a two-time team MVP.

Gruden was born March 4, 1967 in Tiffin, Ohio. He and his wife, Sherry, have three sons — J.J., Joey and Jack.

GRUDEN FOOTBALL TIMELINE

1985-88:	Quarterback, University of Louisville	
1989:	Student Assistant, University of Louisville	
1990:	Quarterback, Barcelona Dragons and Sacramento Surge ^	
1990-91:	Graduate Assistant, University of Louisville	
1991-96:	Quarterback, Tampa Bay Storm (AFL)	
1997:	Offensive Coordinator, Nashville Kats (AFL)	
1998-2001:	Head Coach, Orlando Predators (AFL)	
2002-08*:	Offensive Assistant, Tampa Bay Buccaneers	
2002-03*:	Quarterback, Orlando Predators	
2004-08*:	Head Coach, Orlando Predators	
2009:	Offensive Coordinator, Florida Tuskers (UFL)	
2010:	Head Coach, Florida Tuskers	
2011-13:	Offensive Coordinator, Cincinnati Bengals	
2014-15:	Head Coach, Washington Redskins	
^ World League of American Football		

* Held jobs concurrently



LEAGUE LEADERS



Redskins Offense

- Ranks first in the NFL in completion percentage (69.4%)

- Ranks first in the NFL in completion percentage inside the 30-yard line (67.0%)

Ranks first in the NFL in first half time of possession (16:36)
Ranks first in the NFC and NFL in passer rating inside the

30-yard line (115.0) - Ranks first in the NFC and fourth in the NFL in sack percentage inside the 30-yard line (1.7%)

- Ranks first in the NFC and third in the NFL in yards per pass play in the red zone (4.41)

- Ranks second in the NFC and fourth in the NFL in third-and-medium (4-6 yards) conversion percentage (53.7%)

- Ranks second in the NFC and NFL in percentage of first down pass plays gaining 4+ yards (60.3%)

- Ranks second in the NFC and fourth in the NFL in average points per red zone trip (5.36)

- Ranks second in the NFC and third in the NFL in interception percentage inside the 30-yard line (.9%)

- Ranks second in the NFC and third in the NFL in completions inside the 30-yard line (77)

- Ranks second in the NFC and third in the NFL in red zone third-down conversion percentage (51.9%)

- Ranks second in the NFC and fourth in the NFL in average length of scoring drives (8.71 plays)

- Ranks tied for second in the NFC and NFL in 5+ minute drives resulting in touchdowns (13)

- Ranks tied for second in the NFC and tied for fourth in the NFL in red zone giveaways (1)

- Ranks third in the NFC and fourth in the NFL in average time of scoring drives (4:13)

- Ranks third in the NFC and NFL in points scored on 5+ minute drives (116)

- Ranks third in the NFC and seventh in the NFL in goal-to-go average points (5.79)

- Ranks third in the NFC and NFL in 10-play drive touchdown efficiency (56.7%)

Ranks third in the NFC and NFL in points scored on 10-play drives (148)
 Ranks third in the NFC and sixth in the NFL in red zone touchdown

efficiency (63.6%) - Ranks third in the NFC and tied for fifth in the NFL in 5+ min drive scoring efficiency (87.5%)

- Ranks third in the NFC and sixth in the NFL in percentage of catchable passes dropped (4.3%)

- Ranks third in the NFC and NFL in 10-play drives resulting in a touchdown (17)

- Ranks third in the NFC and eighth in the NFL in yards per play in the red zone (3.27)

- Ranks tied for third in the NFC and NFL in 10-play drives resulting in a score (26)

- Ranks tied for third in the NFC and tied for fourth in the NFL in 10-play drives (30)

- Ranks fourth in the NFC and tied for ninth in the NFL in goal-to-go touchdown efficiency (75%)

- Ranks fourth in the NFC and fifth in the NFL in average distance on 10+ yard rushes (19.0)

- Ranks fourth in the NFC and seventh in the NFL in sack percentage (4.7%)

- Ranks fourth in the NFC and eighth in the NFL in average yards per scoring drive (61.8)

- Ranks fourth in the NFC and eighth in the NFL in red zone successful play percentage (48.0%)

- Ranks fourth in the NFC and fifth in the NFL in 5+ minute drives (24)

- Ranks fourth in the NFC and sixth in the NFL in passer rating (99.0)
- Ranks tied for fourth in the NFC and tied for seventh in the NFL in goal-

to-go touchdowns (21)

- Ranks tied for fourth in the NFC and tied for sixth in the NFL in red zone third down conversions (14)

- Ranks tied for fourth in the NFC and NFL in 5+ minute scoring drives (21)

- Ranks tied for fourth in the NFC and tied for eighth in the NFL in 10play drive scoring efficiency (86.7%)

- Ranks fifth in the NFC in goal-to-go scoring efficiency (92.9%)

- Ranks fifth in the NFC and seventh in the NFL in sacks allowed (26)

- Ranks fifth in the NFC and NFL in 5+ minute drive touchdown efficiency (54.2%)

- Ranks fifth in the NFC in fewest negative plays (92)

- Ranks fifth in the NFC and eighth in the NFL in red zone scoring efficiency (93.2%)

- Ranks fifth in the NFC and sixth in the NFL in third-down conversion percentage (43.1%)

- Ranks fifth in the NFC and tied for ninth in the NFL in third-down conversions (87)

- Ranks fifth in the NFC and ninth in the NFL in yards per passing attempt (7.54)

- Ranks fifth in the NFC and tied for seventh in the NFL in goal-to-go drives (28)

- Ranks fifth in the NFC and tied for ninth in the NFL in passing first downs (197)

- Ranks sixth in the NFC and tied for ninth in the NFL in completions (367)

- Ranks sixth in the NFC and ninth in the NFL in sack percentage during blitz situations (5.71%)

- Ranks sixth in the NFC and tied for ninth in the NFL in completions per game (24.5)

- Ranks sixth in the NFC in red zone points (236)

- Ranks tied for sixth in the NFC and tied for eighth in the NFL in fourth down conversion percentage (54.5%)

<u>Redskins Defense</u>

- Ranks first in the NFL in assisted tackles (343)

- Ranks first in the NFL in opponent first half time of possession (13:24)

- Ranks first in the NFL in percentage of fumbles per touch (2.34%)

- Ranks first in the NFC and tied for second in the NFL in opponent fourth-and-one conversion percentage (25.0%)

- Ranks first in the NFC and second in the NFL in opponent third and fourth-and-one conversion percentage (48.0%)

- Ranks first in the NFC and third in the NFL in opponent third-and-one conversion percentage (52.4%)

- Ranks first in the NFC and sixth in the NFL in opponent yards per pass play inside the 30-yard line (3.67)

- Ranks tied for first in the NFC and NFL in fumble recoveries (14)

- Ranks tied for first in the NFC and NFL in fumbles forced (20)

- Ranks third in the NFC and fourth in the NFL in completions allowed in blitz situations (52)

- Ranks third in the NFC and tied for eighth in the NFL in opponent goalto-go average points (5.16)

- Ranks third in the NFC and tied for ninth in the NFL in completions allowed inside the 30-yard line (52)

- Ranks fourth in the NFC in opponent yards per play inside the 30-yard line (3.49)

- Ranks fourth in the NFC and tied for seventh in the NFL in opponent goal-to-go points (98)

- Ranks fourth in the NFC and tied for seventh in the NFL in opponent red zone third-down conversion percentage (35.5%)

- Ranks fourth in the NFC and tied for eighth in the NFL in opponent goal-to-go touchdown efficiency (63.2%)

- Ranks tied for fourth in the NFC in red zone third-down conversions (11)

(continued on next page)

)



LEAGUE LEADERS (CONT.)

- Ranks tied for fourth in the NFC and tied for seventh in the NFL in red zone takeaways (3)

- Ranks tied for fourth in the NFC and tied for eighth in the NFL in opponent goal-to-go drives (19)

- Ranks fifth in the NFC and sixth in the NFL in total tackles (906)

- Ranks fifth in the NFC in total yards allowed inside the 30-yard line (664)

- Ranks fifth in the NFC and eighth in the NFL in opponent third-andmedium (4-6 yards) conversion percentage (36.4%)

- Ranks sixth in the NFC in opponent completion percentage on first down (63.2%)

- Ranks sixth in the NFC in opponent red zone scoring efficiency (86.7%)

- Ranks sixth in the NFC in opponent third-and-short conversion percentage (55.8%)

- Ranks sixth in the NFC and tied for tenth in the NFL in average points allowed per red zone trip (4.71)

- Ranks sixth in the NFC in opponent passer rating inside the 30-yard line (95.4)

- Ranks sixth in the NFC and tied for tenth in the NFL in opponent red zone touchdown efficiency (53.3%)

- Ranks tied for sixth in the NFC and tied for ninth in the NFL in opponent possessions (169)

Redskins Special Teams

- Ranks tied for first in the NFL in kickoff return touchdowns (2)

- Ranks tied for first in the NFL in opponent kickoff return touchdowns (0)

- Ranks first in the NFC and fourth in the NFL in average kickoff return against (19.7)

- Ranks tied for second in the NFC and NFL in total return touchdowns (2)

Ranks third in the NFC and fifth in the NFL in kickoff return yards (999)
 Ranks tied for third in the NFC and tied for eighth in the NFL in touch-

backs (48)

Ranks tied for fifth in the NFC and NFL in longest kickoff return (101 yards)Ranks sixth in the NFC in total return yards (1146)

- Ranks sixth in the NFC and tenth in the NFL in percentage of kickoffs resulting in touchbacks (62.3%)

Redskins Players

- Will Compton ranks seventh in the NFC in assisted tackles (40)

- Kirk Cousins ranks first in the NFL in completion percentage (69.5%)

- Cousins ranks first in the NFL in fourth quarter interception percentage (0.6%)

- **Cousins** ranks tied for second in the NFC and tied for fifth in the NFL in fourth quarter attempts (159)

- **Cousins** ranks tied for second in the NFC and NFL in rushing touch-downs amongst quarterbacks (5)

- Cousins ranks fourth in the NFC and sixth in the NFL in completions (367)

- **Cousins** ranks fourth in the NFC and sixth in the NFL in completions per game (24.5)

- **Cousins** ranks fourth in the NFC and ninth in the NFL in sack percentage (4.7%)

- Cousins ranks fifth in the NFC and eighth in the NFL in passing yards (3,990)

- Cousins ranks fifth in the NFC and tenth in the NFL in yards per attempt (7.56)

- **Cousins** ranks fifth in the NFC and eighth in the NFL in passing yards per game (266.0)

- **Cousins** ranks fifth in the NFC and eighth in the NFL in percentage of passes resulting in first downs (37.3%)

- **Cousins** ranks fifth in the NFC and eighth in the NFL in passing first downs (197)

- Cousins ranks seventh in the NFC in fourth quarter passing yards (1021)

- Jamison Crowder ranks first in the NFC and third in the NFL in receptions amongst rookies (54)

- **Crowder** ranks third in the NFC and fourth in the NFL in first down receptions amongst rookies (29)

- Crowder ranks third in the NFC and sixth in the NFL in receiving yards

amongst rookies (495)

- **Crowder** ranks fourth in the NFC and seventh in the NFL in receiving yards per game amongst rookies (33.0)

- **Pierre Garçon** ranks second in the NFC and tied for third in the NFL in third-down receptions (28)

- Dashon Goldson ranks tied for eighth in the NFC in assisted tackles (38)

- Goldson ranks tied for eighth in the NFC in total tackles (108)

- **Dustin Hopkins** ranks third in the NFC and eighth in the NFL in touchback percentage (68.1%)

- Hopkins ranks fourth in the NFC and ninth in the NFL in touchbacks (47)

- Hopkins ranks tied for sixth in the NFC longest field goal (54 yards)

- Matt Jones ranks second in the NFC and NFL in longest reception amongst rookies (78)

- **Jones** ranks third in the NFC and fifth in the NFL in carries amongst rookies (144)

- **Jones** ranks third in the NFC and sixth in the NFL in rushing yards per game amongst rookies (37.7)

- **Jones** ranks fifth in the NFC and tied for ninth in the NFL in longest rush amongst rookies (39)

- Jones ranks sixth in the NFC and ninth in the NFL in rushing yards amongst rookies (490)

- Jones ranks sixth in the NFC and seventh in the NFL in rushing touchdowns amongst rookies (3)

- Jones ranks seventh in the NFC in receiving yards amongst rookies (304)

- Ryan Kerrigan ranks sixth in the NFC in sack yards (62.5)

- Kerrigan ranks tied for eighth in the NFC in sacks (8.5)

- Andre Roberts ranks tied for second in the NFL in kickoff return touchdowns (1)

- Jordan Reed ranks first in the NFC and NFL in first down receptions amongst tight ends (52)

- **Reed** ranks first in the NFC and third in the NFL in yards after catch amongst tight ends (466)

- **Reed** ranks first in the NFC and second in the NFL in receptions amongst tight ends (83)

- **Reed** ranks first in the NFC and tied for second in the NFL in touchdown receptions amongst tight ends (11)

- **Reed** ranks second in the NFC and fifth in the NFL in targets amongst tight ends (110)

- **Reed** ranks second in the NFC and fifth in the NFL in receiving yards amongst tight ends (907)

- **Reed** ranks second in the NFC and sixth in the NFL in percentage of receptions resulting in a first down amongst tight ends (62.7%)

- **Reed** ranks second in the NFC and fourth in the NFL in receiving yards per game (69.8)

- **Reed** ranks tied for second in the NFC and tied for fifth in the NFL in 25+ yard receptions amongst tight ends (7)

- **Reed** ranks third in the NFC and tied for sixth in the NFL in touchdown receptions (11)

- **Reed** ranks fourth in the NFC and ninth in the NFL in receptions per game (6.4)

- Reed ranks fifth in the NFC in receptions (83)

- **Reed** ranks tied for fifth in the NFC in third-down receptions (24)

- **Reed** ranks sixth in the NFC in yards after catch (466)

- **Rashad Ross** ranks tied for second in the NFL in kickoff return touch-downs (1)

- Ross ranks fourth in the NFC and fifth in the NFL in kickoff return yards (684)

- **Ross** ranks tied for fifth in the NFL in longest kick return (101)

- **Preston Smith** ranks first in the NFL in sacks amongst rookies (7.0)

- **Smith** ranks second in the NFC and tied for second in the NFL in forced fumbles amongst rookies (3)

- Smith ranks third in the NFC and eleventh in the NFL in sack yards (73)

8



NOTES FROM LAST GAME

• The Washington Redskins clinched the NFC East title with a 38-24 victory against the Philadelphia Eagles in front of an announced crowd of 69,596 people at Lincoln Financial Field on Saturday.

• The Redskins clinched their 15th division title and 24th overall playoff berth in team history.

• The Redskins completing their second "worst-to-first" one-season turnaround in team history (2012). The Redskins finished last in the NFC East in 2014 with a 4-12 record.

• The Redskins became the only team to win the NFC East twice in the last five seasons.

• This season marks the first time since 1999 that the Redskins will enter Week 17 with a playoff berth already secured.

• Head Coach Jay Gruden became the sixth coach in team history to lead the Redskins to a playoff berth within the first two years at the helm (Ray Flaherty, Dutch Bergman, Dudley DeGroot, George Allen and Joe Gibbs).

• The victory was the Redskins' 600th in team history, including postseason play. Washington is the fifth NFL franchise to reach the 600-win mark (Bears, Packers, Giants and Steelers).

• Quarterback Kirk Cousins completed 31-of-46 passes for 365 yards with four touchdowns and zero interceptions. He finished the game with a passer rating of 120.3.

• Cousins added to his single-season team records in completions (367) and 300-yard passing games (seven).

• Cousins extended his career-long streak of games with a touchdown pass to 15. He is the first Redskins quarterback to open a season with a touchdown in 15 consecutive games since the NFL instituted the 16-game schedule in 1978.

• Cousins tied Joe Theismann (15 in 1984-85) for the second-longest streak of consecutive games with a touchdown pass in team history.

• Cousins' fourth touchdown of the game pushed his passing touchdowns total to 26, passing Sammy Baugh (25 in 1947) for fifth-most in a single season in team history.

• The four-touchdown game was Cousins' third of the season, tying Pro Football Hall of Famer Sonny Jurgensen (three in 196 and 1967) for the most in single season by a Redskins quarterback since 1960.

• Cousins remains one of four NFL quarterbacks this season to throw a touchdown pass in every game this season (Blake Bortles, Tom Brady and Russell Wilson).

• Cousins posted a 120.3 passer rating, his fifth consecutive game with a passer rating of 100.0 or better. He tied Robert Griffin III for the longest such streak (five in 2012) by a Redskins quarterback since 1960.

• Cousins now has 11 career 300-yard passing games, passing Mark Rypien (10) for sole possession of third-most in team history.

• Cousins became the first Redskins quarterback to throw four passing touchdowns in consecutive games since Weeks 10-11 of the 2012 season (Griffin).

• Cousins (3,990) now only trails No. 1 Jay Schroeder (4,109 in 1986) and No. 2 Brad Johnson (4,005) on the team's single-season passing yardage list.

• Cousins has now completed 92-of-140 passes (65.7 percent) for 1,082 yards with eight touchdowns and one interception for a passer rating of 105.1 in three career games against the Eagles.

• The Redskins pushed their completions total to 367, breaking the franchise record for completions by a team in a season (364, set in 2014).

• Tight end Jordan Reed caught a team-high nine passes for a seasonhigh 129 yards with two receiving touchdowns.

• With the performance, Reed broke the Redskins' single-season receiving yardage record of 849, set previously three times (Chris Cooley in 2008 and 2010, Jerry Smith in 1967).

• Reed (83) also tied the Redskins single-season receptions mark by a tight end (Chris Cooley, 83 in 2010).

• The multi-touchdown game was Reed's fourth of the season, tying Smith for the most in a single season by a Redskins tight end in team history.

• Reed has now recorded multiple receiving touchdowns in consecutive games, becoming the third member of the Redskins to post two or more receiving touchdowns in back-to-back contests in a single season (Smith in 1967, Bobby Mitchell in 1962).

• Reed (11) tied Pro Football Hall of Famer Bobby Mitchell (11 in 1962) for the fifth-most receiving touchdowns in a single season in team history. He is one touchdown shy of the team record of 12, set previously four times including most recently in 1988 (Ricky Sanders).

• The Redskins improved to 4-0 this season when Reed records two touchdowns and 5-1 when he records at least 70 receiving yards.

• The 100-yard game was the fourth of Reed's career. His four career 100-yard receiving games are second-most by a tight end in team history (Smith, seven).

• Reed caught a 22-yard touchdown pass in the first quarter, becoming the first member of the Redskins to record 10 receiving touchdowns in a single season since Gary Clark in 1991.

• Reed's 2015 season marks the eighth time a member of the Redskins has recorded 10 receiving touchdowns in a season in team history. He joins Jerry Smith (12 in 1967) as the only Redskins tight ends to accomplish the feat

• The touchdown gave Reed a receiving touchdown in three consecutive games for the second time this season (Weeks 7-10).

• The first touchdown pass to Reed was the 41st passing touchdown of Cousins' career, giving him sole possession of 10th-most career passing touchdowns in team history.

• Reed added his second touchdown of the day on a 12-yard pass from Cousins in the second quarter.

• Running back Chris Thompson recorded his second receiving touchdown of the season in the third quarter on a 12-yard pass from Cousins.

• Cornerback DeAngelo Hall recorded a 17-yard fumble return for touchdown in the third quarter.

• Hall tied Jessie Tuggle for second-most fumble returns for touchdowns in NFL history (five).

• Hall became the first player in NFL history to record at least five interception return touchdowns and five fumble return touchdowns in a career.

• Hall's touchdown was the first by the Redskins' defense in Philadelphia since Sean Taylor's 39-yard fumble return to seal a playoff berth at Lincoln Financial Field on Jan. 1, 2006.

• Wide receiver Pierre Garçon posted a season high in receiving yards (80) and tied his season high in receptions (seven). He caught a 13-yard touchdown pass from Cousins in the fourth quarter.



NOTES FROM LAST GAME (CONT.)

• Garçon has now registered receiving touchdowns in consecutive games for the first time since Weeks 6-7 of the 2014 season.

• The Redskins recorded the game's first takeaway as safety Dashon Goldson recorded his second fumble recovery of the season – the eighth of his career.

• The fumble was forced by cornerback Bashaud Breeland, his career-high third of the season.

• Linebacker Will Compton recorded his first career sack in the first quarter.

• Linebacker Preston Smith recorded three sacks, the first multi-sack game of his career. His three sacks were the most in a game by a Redskins rookie since Dec. 13, 2013 (Brian Orakpo, four at Oakland).

• Smith's seven sacks this season are the most by a Redskins rookie since 2011 (Ryan Kerrigan, 7.5).

• Defensive end Ricky Jean Francois recorded a sack in the fourth quarter, marking back-to-back games with a sack. The last time Jean Francois earned a full sack in two straight games was Weeks 6-7 of the 2014 seaon.

• With a 28-yard field goal in the second quarter, kicker Dustin Hopkins exceeded the 100-point mark this season, posting the 25th 100-point season in team history.

• Wide receiver Jamison Crowder pushed his season receptions total to 54, moving past Pro Football Hall of Famer Charley Taylor (53 in 1964) for third-most by a Redskins rookie.

• In the fourth quarter, Crowder recorded his second two-point conversion of the season, tying Darnerien McCants (two in 2003) for the most in a single season in team history.

• Running back Alfred Morris led the Redskins with 49 rushing yards on 17 attempts, moving past Terry Allen (1,043) for fifth-most career rushing attempts in Redskins history (1,059).

• During the game, the Redskins exceeded 5,000 yards for the 11th straight season, adding to the longest streak in team history.

• The Redskins did not commit a turnover for the first time since Week 12 vs. the New York Giants.

• The Redskins have now won three consecutive games for the first time since winning seven straight to close the 2012 season.

• The Redskins have earned back-to-back road victories for the first time since winning their final three road games of the 2012 season.

• The Redskins recorded their 84th all-time win against the Eagles, including postseason play, their most against any opponent. The Redskins also pushed their all-time road record in Philadelphia to 41-38-2.

• The Redskins swept a season series with the Eagles for the first time since 2012 and for the fourth time since the turn of the century (2005, 2008 and 2012).

• The Redskins have now defeated the Eagles in three consecutive games for the first time since winning four straight against Philadelphia across the 1985-87 seasons.

• The Redskins improved to 3-2 in NFC East play this season.

• The Redskins and Eagles met for the 162nd time, including postseason play. The Eagles are the Redskins' second-most-played opponent.

• The game marked the second straight season in which Redskins and Eagles faced one another on a Saturday night in Week 16. The Redskins earned a 27-24 victory against the Eagles on a Week 16 Saturday night at FedExField in 2014.

• Including a Week 16 Saturday win last season, the Redskins have now won consecutive Saturday games for the first time since winning three straight across the 2004-06 seasons (Week 15 in 2004, Week 16 and NFC Wild Card Round in 2005).

• The Redskins pushed their all-time Saturday record to 25-24, including postseason play.

RedskinsEagleTOTAL FIRST DOWNS252522By Rushing4By Passing21110By Penalty075-14-36%7-19-37%PHIRD DOWN EFFICIENCY5-14-36%7-19-37%	
By Rushing 4 4 By Passing 21 17 By Penalty 0 27 THIRD DOWN EFFICIENCY 5-14-36% 7-19-37%	
By Passing 21 17 By Penalty 0 27 THIRD DOWN EFFICIENCY 5-14-36% 7-19-37%	,
By Penalty 0 2 THIRD DOWN EFFICIENCY 5-14-36% 7-19-37%	
THIRD DOWN EFFICIENCY 5-14-36% 7-19-37%	
FOURTH DOWN EFFICIENCY 0-0-0% 2-3-67%	
TOTAL NET YARDS 418 398	
Total Offensive Plays (inc. times thrown passing)7474	·
Average gain per offensive play 5.6 5.7	
NET YARDS RUSHING 67 4	
Total Rushing Plays 26 10	
Average gain per rushing play 2.6 2.8	
Tackles for a loss-number and yards 2-2 1-0	
NET YARDS PASSING 351 353	
Times thrown - yards lost attempting to pass 2-14 5-22	·
Gross yards passing 365 380	
PASS ATTEMPTS-COMPLETIONS-HAD INTERCEPTED 46-31-0 56-37-0	
Avg gain per pass play (inc.# thrown passing) 7.3 5.8	
KICKOFFS Number-In End Zone-Touchbacks 7-6-5 5-4-3	
PUNTS Number and Average 7-49.6 7-43.0	
Had Blocked 0 (
FGs - PATs Had Blocked 0-0 0-0	
Net Punting Average 47.1 42.	
TOTAL RETURN YARDAGE (Not Including Kickoffs) 10 -3	
No. and Yards Punt Returns 2-10 33	
No. and Yards Kickoff Returns 1-19 2-65	
No. and Yards Interception Returns 0-0 0-0	
PENALTIES Number and Yards 8-70 8-4	
FUMBLES Number and Lost 1-0 7-2	
TOUCHDOWNS 5	
Rushing 0	
Passing 4	
Fumbles 1	
EXTRA POINTS Made-Attempts 4-5 3-3	
Kicking Made-Attempts 3-4 3-3	
Passing Made-Attempts 1-1 0-0	
FIELD GOALS Made-Attempts 1-1 1-1	
RED ZONE EFFICIENCY 3-5-60% 3-4-75%	
GOAL TO GO EFFICIENCY 1-3-33% 1-1-100%	
SAFETIES 0	
FINAL SCORE 38 24	
TIME OF POSSESSION 34:15 25:45	



REDSKINS/COWBOYS SERIES HISTORY



Sunday's matchup between the Redskins and Cowboys will mark the 112th overall meeting between the division rivals. It will be the 110th regular season meeting between the two franchises.

The Redskins trail the all-time regular season series, 41-66-2.

Washington won both of the teams' postseason meetings, victories in the 1972 and 1982 NFC Championship games.

The Redskins have earned victories in two of their last three trips to face the Cowboys, both on national stages. In 2012, the Redskins rode a 28-point second quarter to a 38-31 win in Arlington on Thanksgiving Day. Last season, quarterback Colt McCoy led the Redskins to a 20-17 overtime victory at AT&T Stadium on Monday Night Football.

Season	Winner	Score	Location
1960	Redskins	26-14	Washington
1961	Tie	28-28	Dallas
	Redskins	34-24	Washington
1962	Tie	35-35	Dallas
	Cowboys	38-10	Washington
1963	Redskins	21-17	Washington
	Cowboys	35-20	Dallas
1964	Cowboys	24-18	Dallas
	Redskins	28-16	Washington
1965	Cowboys	27-7	Dallas
	Redskins	34-31	Washington
1966	Cowboys	31-30	Washington
	Redskins	34-31	Dallas
1967	Cowboys	17-14	Washington
	Redskins	27-20	Dallas
1968	Cowboys	44-24	Washington
	Cowboys	29-20	Dallas
1969	Cowboys	41-28	Washington
	Cowboys	20-10	Dallas
1970	Cowboys	45-21	Washington
	Cowboys	34-0	Dallas
1971	Redskins	20-16	Dallas
	Cowboys	13-0	Washington
1972	Redskins	24-20	Washington
	Cowboys	34-14	Dallas
	Redskins		Washington**
1973	Redskins	14-7	Washington
	Cowboys	27-7	Dallas
1974	Redskins	28-21	Washington
	Cowboys	24-23	Dallas
1975	Redskins	30-24 OT	0
	Cowboys	31-10	Dallas
1976	Cowboys	20-7	Washington
	Redskins	27-14	Dallas
1977	Cowboys	34-16	Dallas
	Cowboys	14-7	Washington
1978	Redskins	9-5	Washington
	Cowboys	37-10	Dallas
1979	Redskins	34-20	Washington
	Cowboys	35-34	Dallas

Cowboys14-10Dallas1981Cowboys24-10WashingtonCowboys24-10Washington*1982Cowboys31-30Washington*1983Cowboys31-30Washington*1984Redskins34-14WashingtonRedskins30-28Dallas1985Cowboys44-14DallasCowboys13-7Washington1986Cowboys30-6DallasCowboys30-6DallasRedskins13-7DallasRedskins24-20Washington1987Redskins13-7DallasCowboys24-17Washington1988Redskins30-7DallasCowboys24-17Washington1988Redskins30-7DallasCowboys24-17Washington1989Redskins30-7DallasCowboys27-17Washington1990Redskins33-31Dallas1991Redskins35-16Washington1992Cowboys24-17Washington1993Redskins35-16Washington1994Cowboys31-7Dallas1995Redskins27-10Dallas1996Cowboys21-10Dallas1997Redskins21-16Washington1998Cowboys31-70Washington1999Cowboys31-10Washington1999Cowboys<	Season	Winner	Score	Location
1981Cowboys26-10Washington Dallas1982Cowboys24-10Dallas1983Cowboys31-30Washington**1983Cowboys31-30Washington Redskins31-101984Redskins34-14Washington RedskinsRedskins1985Cowboys13-7Washington Redskins1986Cowboys30-6Dallas Redskins1987Redskins13-7Dallas Redskins1988Redskins35-17Dallas Cowboys1989Redskins30-7Dallas Cowboys1989Redskins30-7Dallas Cowboys1989Redskins30-7Dallas Cowboys1989Redskins30-7Dallas Cowboys1990Redskins30-7Dallas Cowboys1991Redskins33-31Dallas Cowboys1992Cowboys23-10Dallas Redskins1993Redskins27-17Washington Cowboys1994Cowboys34-7Washington Cowboys1995Redskins27-23Washington Cowboys1996Cowboys31-10Dallas Redskins1997Redskins21-16Washington Cowboys1998Cowboys31-10Dallas Cowboys1999Cowboys31-10Washington Cowboys1991Redskins21-16Washington Cowboys1995Redskins27-21Washington Cowboys	1980	Cowboys	17-3	Washington
Cowboys24-10Dallas1982Cowboys31-17Washington**1983Cowboys31-30Washington**1983Redskins31-10Dallas1984Redskins30-28Dallas1985Cowboys44-14Dallas1985Cowboys44-14Dallas1986Cowboys30-6Dallas1987Redskins13-7Washington1988Redskins14-14Washington1987Redskins24-20Washington1988Redskins30-7DallasCowboys24-17Washington1988Redskins30-7DallasCowboys13-3Washington1989Redskins19-15Washington1990Redskins33-31DallasCowboys27-17Washington1991Redskins35-16Washington1992Cowboys23-10DallasRedskins20-17Washington1993Redskins27-23Washington1994Cowboys31-7Dallas1995Redskins21-10Dallas1996Cowboys21-10Dallas1997Redskins21-16Washington1998Cowboys21-10Dallas1999Cowboys21-10Dallas1999Cowboys21-10Dallas1999Cowboys21-10Dallas1999Cowboys<		Cowboys	14-10	Dallas
1982Cowboys24-10Washington Washington**1983Cowboys31-30Washington Washington Redskins31-10Dallas1984Redskins31-10Dallas1985Cowboys44-14Dallas CowboysDallas1985Cowboys13-7Washington1986Cowboys30-6Dallas Redskins13-71987Redskins13-7Dallas Redskins1988Redskins13-7Dallas Cowboys1987Redskins35-17Dallas Cowboys1988Redskins30-7Dallas Cowboys1989Redskins19-15Washington1989Redskins19-15Washington1990Redskins33-31Dallas Cowboys1991Redskins33-31Dallas Cowboys1992Cowboys23-10Dallas Redskins1993Redskins35-16Washington1994Cowboys31-7Dallas1995Redskins27-23Washington Cowboys1996Cowboys21-10Dallas Redskins1997Redskins21-16Washington Cowboys1998Cowboys31-30Washington Cowboys1999Cowboys27-71Washington Cowboys1999Cowboys21-10Dallas Redskins1999Cowboys31-70Washington Cowboys1999Cowboys27-71Washington Cowboys <td>1981</td> <td>Cowboys</td> <td>26-10</td> <td>Washington</td>	1981	Cowboys	26-10	Washington
Redskins31-17Washington**1983Cowboys31-30WashingtonRedskins31-10Dallas1984Redskins30-28Dallas1985Cowboys44-14Dallas1986Cowboys30-6Dallas1986Cowboys30-6Dallas1986Cowboys30-6DallasRedskins13-7Washington1986Redskins13-7DallasRedskins24-20Washington1988Redskins30-7DallasCowboys24-17Washington1989Redskins30-7DallasCowboys13-3Washington1989Redskins30-7DallasCowboys27-17Washington1991Redskins33-31DallasCowboys23-10DallasRedskins20-17Washington1992Cowboys31-7Dallas1993Redskins27-23WashingtonCowboys31-7Dallas1994Cowboys31-7Dallas1995Redskins27-17Washington1996Cowboys31-7Dallas1997Redskins21-10Dallas1998Redskins21-10Dallas1999Cowboys31-10Washington1997Redskins21-16Washington1998Cowboys32-7Dallas1999Cowboys32		Cowboys	24-10	
1983Cowboys Redskins31-30 31-10Washington Dallas1984Redskins30-28 CowboysDallas1985Cowboys44-14Dallas CowboysDallas Cowboys1986Cowboys30-6 CowboysDallas RedskinsDallas Redskins1987Redskins13-7 RedskinsWashington1988Redskins24-20 RedskinsWashington1988Redskins30-7 Dallas CowboysDallas Cowboys1989Redskins30-7 Dallas CowboysDallas Cowboys1989Redskins30-7 Dallas CowboysDallas Cowboys1990Redskins30-7 Dallas CowboysDallas Cowboys1991Redskins33-31 Dallas CowboysDallas Dallas Cowboys1992Cowboys24-21 Vashington1993Redskins35-16 Vashington CowboysWashington Dallas1994Cowboys31-7 Dallas1995Redskins27-23 Vashington Cowboys31-7 Dallas1996Cowboys21-10 DallasDallas Dallas1997Redskins21-16 Vashington CowboysWashington Dallas1998Cowboys27-21 Vashington CowboysVashington Dallas1999Cowboys21-10 DallasDallas1999Cowboys27-70 DallasDallas2000Cowboys27-21 Vashington CowboysVashington Dallas2001	1982	Cowboys		Washington
Redskins31-10Dallas1984Redskins30-28Dallas1985Cowboys44-14DallasCowboys13-7Washington1986Cowboys30-6DallasRedskins41-14Washington1987Redskins13-7DallasRedskins13-7DallasRedskins24-20Washington1988Redskins35-17DallasCowboys24-17Washington1989Redskins30-7DallasCowboys13-3Washington1990Redskins30-7DallasCowboys27-17Washington1991Redskins33-31DallasCowboys23-10DallasRedskins35-16Washington1992Cowboys31-7Washington1993Redskins35-16WashingtonCowboys31-7Dallas1994Cowboys31-7Dallas1995Redskins27-23WashingtonRedskins24-17Dallas1996Cowboys21-16WashingtonCowboys17-14Dallas1998Cowboys31-10WashingtonCowboys23-7Dallas1999Cowboys32-13Dallas2000Cowboys23-7Dallas2001Cowboys27-20Dallas2002Cowboys27-20Dallas2003Cowbo			31-17	
1984Redskins34-14Washington Redskins1985Cowboys44-14Dallas1985Cowboys30-6Dallas1986Cowboys30-6Dallas1986Redskins13-7Dallas1987Redskins13-7DallasRedskins13-7DallasRedskins35-17DallasCowboys24-17Washington1988Redskins30-7DallasCowboys24-17Washington1989Redskins19-15Washington1990Redskins13-3Washington1990Redskins30-7DallasCowboys27-17Washington1991Redskins33-31DallasCowboys23-10DallasRedskins20-17Washington1992Cowboys31-7Dallas1994Cowboys34-7WashingtonCowboys31-7Dallas1995Redskins27-23Washington1996Cowboys21-10Dallas1997Redskins21-16Washington1998Cowboys31-10Washington1999Cowboys32-13Dallas1996Cowboys32-13Dallas1997Redskins21-16Washington1998Cowboys32-13Dallas2000Cowboys32-13Dallas2001Cowboys27-20Dallas<	1983	Cowboys	31-30	Washington
Redskins30-28Dallas1985Cowboys44-14DallasCowboys30-6Dallas1986Cowboys30-6DallasRedskins11-14Washington1987Redskins13-7DallasRedskins24-20Washington1988Redskins35-17DallasCowboys24-17Washington1989Redskins30-7DallasCowboys24-17Washington1990Redskins19-15Washington1990Redskins19-15WashingtonCowboys27-17Washington1991Redskins30-17DallasCowboys23-10DallasRedskins30-17Washington1992Cowboys34-7WashingtonCowboys31-7DallasRedskins20-17WashingtonCowboys31-7Dallas1994Cowboys34-7WashingtonCowboys21-10DallasRedskins21-16Washington1997Redskins21-16WashingtonCowboys23-7Dallas1998Cowboys31-10WashingtonCowboys23-7Dallas1997Redskins21-16WashingtonCowboys23-7Dallas2000Cowboys32-13Dallas2001Cowboys27-20Dallas2002Cowboys27-20D		Redskins	31-10	Dallas
1985Cowboys44-14DallasCowboys13-7Washington1986Cowboys30-6DallasRedskins41-14Washington1987Redskins13-7DallasRedskins24-20Washington1988Redskins35-17DallasCowboys24-17Washington1989Redskins30-7DallasCowboys13-3Washington1990Redskins19-15Washington1990Redskins19-15Washington1991Redskins33-31DallasCowboys23-10DallasRedskins20-17Washington1991Redskins35-16Washington1992Cowboys23-10DallasRedskins20-17WashingtonCowboys34-7WashingtonCowboys31-7Dallas1994Cowboys31-7Dallas1995Redskins27-23WashingtonRedskins21-10DallasRedskins21-10DallasRedskins21-10Dallas1996Cowboys31-70WashingtonCowboys31-70WashingtonCowboys31-70Dallas1997Redskins21-10DallasRedskins21-10Dallas1998Cowboys31-70WashingtonCowboys31-70Dallas2000Cowboys27-21 <td>1984</td> <td></td> <td>34-14</td> <td>Washington</td>	1984		34-14	Washington
Cowboys13-7Washington1986Cowboys30-6DallasRedskins41-14Washington1987Redskins13-7DallasRedskins24-20Washington1988Redskins35-17DallasCowboys24-17Washington1989Redskins30-7DallasCowboys13-3Washington1990Redskins19-15WashingtonCowboys27-17Washington1991Redskins33-31DallasCowboys23-10DallasRedskins20-17Washington1992Cowboys23-10DallasRedskins20-17WashingtonCowboys38-3DallasRedskins27-23WashingtonCowboys31-7Dallas1994Cowboys31-7Dallas1995Redskins27-23WashingtonCowboys21-10DallasRedskins27-10Dallas1996Cowboys21-10Dallas1997Redskins21-16WashingtonCowboys13-30WashingtonCowboys31-70Dallas1998Cowboys23-7Dallas1999Cowboys23-7Dallas1999Cowboys21-10Dallas2000Cowboys27-21WashingtonCowboys38-20Dallas2001Cowboys27-21Dalla				
1986Cowboys30-6DallasRedskins13-7Dallas1987Redskins13-7DallasRedskins24-20Washington1988Redskins35-17DallasCowboys24-17Washington1989Redskins30-7DallasCowboys13-3Washington1990Redskins19-15Washington1991Redskins33-31DallasCowboys27-17Washington1991Redskins33-31DallasCowboys24-21Washington1991Redskins35-16Washington1992Cowboys23-10DallasRedskins20-17Washington1993Redskins35-16Washington1994Cowboys31-7Dallas1995Redskins27-23Washington1996Cowboys21-10Dallas1997Redskins21-16Washington1998Cowboys31-10Washington1999Cowboys32-7Dallas1999Cowboys23-7Dallas2000Cowboys32-13Dallas2001Cowboys32-13Dallas2002Cowboys27-20Dallas2003Cowboys27-20Dallas2004Cowboys27-20Dallas2005Redskins20-14Washington2006Cowboys27-20Dallas <td>1985</td> <td></td> <td></td> <td>Dallas</td>	1985			Dallas
Redskins41-14Washington1987Redskins13-7DallasRedskins35-17Dallas1988Redskins35-17DallasCowboys24-17Washington1989Redskins30-7DallasCowboys13-3Washington1990Redskins19-15Washington1991Redskins13-31DallasCowboys27-17Washington1991Redskins33-31DallasCowboys24-21Washington1992Cowboys23-10DallasRedskins20-17Washington1993Redskins35-16WashingtonCowboys38-3Dallas1994Cowboys34-7WashingtonCowboys31-7Dallas1995Redskins27-23WashingtonRedskins21-10Dallas1996Cowboys21-10Dallas1997Redskins21-16WashingtonCowboys23-7Dallas1998Cowboys31-10WashingtonCowboys23-7Dallas2000Cowboys27-21WashingtonCowboys27-21WashingtonCowboys27-20Dallas2001Cowboys27-20Dallas2002Cowboys27-20Dallas2003Cowboys27-20Dallas2004Cowboys27-0Washington2005				
1987Redskins13-7DallasRedskins24-20Washington1988Redskins35-17DallasCowboys24-17Washington1989Redskins30-7DallasCowboys13-3Washington1990Redskins19-15Washington1991Redskins33-31DallasCowboys27-17Washington1991Redskins33-31DallasCowboys24-21Washington1992Cowboys24-21Washington1993Redskins20-17Washington1993Redskins20-17WashingtonCowboys38-3Dallas1994Cowboys34-7WashingtonCowboys31-7Dallas1995Redskins27-23WashingtonRedskins21-10DallasRedskins21-16WashingtonCowboys17-14Dallas1996Cowboys23-7Dallas1997Redskins21-16WashingtonCowboys32-7Dallas1998Cowboys32-7Dallas2000Cowboys27-20Dallas2001Cowboys27-20Dallas2002Cowboys27-20Dallas2003Cowboys27-14Dallas2004Cowboys27-10Washington2005Redskins35-7Washington2006Cowboys27-	1986			
Redskins24-20Washington1988Redskins35-17DallasCowboys24-17Washington1989Redskins30-7DallasCowboys13-3Washington1990Redskins19-15Washington1991Redskins33-31DallasCowboys27-17Washington1991Redskins33-31DallasCowboys24-21Washington1992Cowboys23-10DallasRedskins20-17WashingtonCowboys38-3Dallas1993Redskins35-16WashingtonCowboys38-3Dallas1994Cowboys34-7WashingtonCowboys31-7Dallas1995Redskins27-23WashingtonRedskins24-17Dallas1996Cowboys21-10Dallas1997Redskins21-16WashingtonCowboys17-14Dallas1998Cowboys31-10WashingtonCowboys23-7Dallas1999Cowboys27-21WashingtonCowboys32-13Dallas2000Cowboys27-21WashingtonCowboys27-20Dallas2001Cowboys27-20Dallas2002Cowboys27-0Washington2003Cowboys27-18Washington2004Cowboys27-10Dallas2				
1988Redskins35-17DallasCowboys24-17Washington1989Redskins30-7DallasCowboys13-3Washington1990Redskins19-15Washington1991Redskins33-31DallasCowboys27-17Washington1991Redskins33-31DallasCowboys24-21Washington1992Cowboys23-10DallasRedskins20-17WashingtonCowboys38-3Dallas1993Redskins35-16WashingtonCowboys31-7Dallas1994Cowboys34-7WashingtonCowboys31-7Dallas1995Redskins27-23WashingtonRedskins27-17Dallas1996Cowboys21-10DallasRedskins21-16WashingtonCowboys17-14Dallas1997Redskins21-16WashingtonCowboys32-7DallasCowboys32-7Dallas2000Cowboys27-21Cowboys32-13Dallas2001Cowboys27-21WashingtonCowboys27-20DallasRedskins20-14Washington2002Cowboys27-10DallasCowboys27-10DallasCowboys27-10DallasCowboys27-10DallasCowboys27-10 <td>1987</td> <td></td> <td></td> <td></td>	1987			
Cowboys24-17Washington1989Redskins30-7DallasCowboys13-3Washington1990Redskins19-15Washington1991Redskins33-31DallasCowboys27-17Washington1991Redskins33-31DallasCowboys24-21Washington1992Cowboys23-10DallasRedskins20-17Washington1993Redskins35-16WashingtonCowboys38-3Dallas1994Cowboys34-7WashingtonCowboys31-7Dallas1995Redskins27-23WashingtonRedskins24-17Dallas1996Cowboys21-10DallasRedskins37-10WashingtonCowboys17-14Dallas1997Redskins21-16WashingtonCowboys23-7Dallas1998Cowboys31-7Dallas2000Cowboys27-21WashingtonCowboys32-73Dallas2001Cowboys27-20Dallas2002Cowboys27-20Dallas2003Cowboys27-0Washington2004Cowboys27-10Dallas2005Redskins20-14Washington2006Cowboys27-10Dallas2007Cowboys27-10Dallas2008Redskins25-7Washing				
1989Redskins30-7Dallas1990Redskins19-15Washington1990Redskins19-15Washington1991Redskins33-31DallasCowboys24-21Washington1992Cowboys23-10DallasRedskins20-17Washington1993Redskins35-16Washington1994Cowboys38-3Dallas1995Redskins27-23WashingtonCowboys31-7Dallas1995Redskins27-23WashingtonRedskins24-17Dallas1995Redskins21-10DallasRedskins21-10DallasRedskins21-10DallasRedskins21-16WashingtonCowboys17-14Dallas1997Redskins21-16WashingtonCowboys23-7Dallas2000Cowboys31-70Cowboys31-10WashingtonCowboys32-7Dallas1999Cowboys27-21WashingtonCowboys32-71DallasCowboys27-20DallasDallas2001Cowboys27-20Cowboys27-20DallasRedskins20-14Washington2002Cowboys27-00Cowboys27-10DallasRedskins35-7Washington2005Redskins35-7Redskins<	1988			
Cowboys13-3Washington1990Redskins19-15WashingtonCowboys27-17Washington1991Redskins33-31DallasCowboys24-21Washington1992Cowboys23-10DallasRedskins20-17Washington1993Redskins35-16WashingtonCowboys38-3Dallas1994Cowboys34-7WashingtonCowboys31-7Dallas1995Redskins27-23WashingtonRedskins24-17Dallas1996Cowboys21-10DallasRedskins37-10Washington1997Redskins21-16WashingtonCowboys17-14Dallas1998Cowboys31-7Dallas1999Cowboys31-7Dallas1999Cowboys31-10WashingtonCowboys23-7Dallas1999Cowboys32-71Dallas2000Cowboys27-21WashingtonCowboys32-13Dallas2001Cowboys27-20DallasCowboys27-20DallasCowboys27-0Washington2003Cowboys27-0WashingtonCowboys27-10DallasCowboys13-10DallasCowboys27-10DallasCowboys27-10DallasCowboys27-10Dallas <t< td=""><td></td><td></td><td></td><td></td></t<>				
1990Redskins19-15Washington Cowboys1991Redskins33-31Dallas Cowboys1991Redskins33-31Dallas Cowboys1992Cowboys24-21Washington1992Cowboys23-10Dallas Redskins1993Redskins35-16Washington Cowboys1993Redskins35-16Washington Cowboys1994Cowboys34-7Washington Cowboys1995Redskins27-23Washington Cowboys1996Cowboys21-10Dallas Redskins1996Cowboys21-10Dallas Redskins1997Redskins21-16Washington Cowboys1998Cowboys31-7Dallas1998Cowboys31-10Washington Cowboys1999Cowboys31-10Washington Cowboys2000Cowboys27-21Washington Cowboys2001Cowboys27-21Washington Cowboys2002Cowboys27-20Dallas Cowboys2003Cowboys27-10Dallas Cowboys2004Cowboys27-10Dallas Cowboys2005Redskins35-7Washington Cowboys2006Cowboys27-10Dallas Cowboys2007Cowboys27-10Dallas Cowboys2008Redskins27-24Dallas Cowboys2009Cowboys27-10Dallas Cowboys2009Cowboys </td <td>1989</td> <td></td> <td></td> <td></td>	1989			
Cowboys27-17Washington1991Redskins33-31DallasCowboys24-21Washington1992Cowboys23-10Dallas1993Redskins20-17Washington1993Redskins35-16Washington1994Cowboys34-7WashingtonCowboys31-7Dallas1994Cowboys31-7Dallas1995Redskins27-23WashingtonRedskins27-23WashingtonRedskins24-17Dallas1996Cowboys21-10Dallas1997Redskins21-16WashingtonCowboys17-14Dallas1998Cowboys31-7Dallas1998Cowboys31-10WashingtonCowboys23-7Dallas1999Cowboys32-7Dallas2000Cowboys32-7Dallas2001Cowboys9-7Dallas2002Cowboys27-20Dallas2003Cowboys27-0Washington2004Cowboys27-0Washington2005Redskins35-7Washington2006Cowboys27-10Dallas2007Cowboys27-10Dallas2008Redskins35-7Washington2007Cowboys27-10Dallas2008Redskins22-19Washington2009Cowboys27-10Dallas <td></td> <td></td> <td></td> <td></td>				
1991Redskins33-31DallasCowboys24-21Washington1992Cowboys23-10DallasRedskins20-17Washington1993Redskins35-16Washington1993Redskins35-16Washington1994Cowboys34-7WashingtonCowboys31-7Dallas1994Cowboys31-7Dallas1995Redskins27-23WashingtonRedskins24-17Dallas1996Cowboys21-10DallasRedskins37-10WashingtonCowboys17-14Dallas1997Redskins21-16WashingtonCowboys17-14Dallas1998Cowboys31-7Dallas1999Cowboys31-7Dallas2000Cowboys27-21WashingtonCowboys32-13Dallas2001Cowboys27-20Dallas2002Cowboys27-0Washington2003Cowboys27-0Washington2004Cowboys27-0Washington2005Redskins35-7Washington2006Cowboys27-10Dallas2007Cowboys27-10Dallas2008Redskins22-19Washington2007Cowboys27-10Dallas2008Redskins22-19Washington2009Cowboys27-10Dallas <tr< td=""><td>1990</td><td></td><td></td><td></td></tr<>	1990			
Cowboys24-21Washington1992Cowboys23-10DallasRedskins20-17Washington1993Redskins35-16Washington1994Cowboys34-7WashingtonCowboys31-7Dallas1994Cowboys31-7Dallas1995Redskins27-23WashingtonRedskins24-17Dallas1995Redskins21-10Dallas1996Cowboys21-10Dallas1997Redskins21-16WashingtonCowboys17-14Dallas1997Redskins21-16WashingtonCowboys31-7Dallas1998Cowboys31-7Dallas1999Cowboys31-7Dallas1999Cowboys32-7Dallas2000Cowboys32-7Dallas2001Cowboys27-21Washington2002Cowboys27-20Dallas2003Cowboys27-0Washington2004Cowboys27-0Washington2005Redskins35-7Washington2006Cowboys27-10Dallas2007Cowboys27-10Dallas2008Redskins35-7Washington2007Cowboys27-10Dallas2008Redskins22-19Washington2009Cowboys27-10Dallas2009Cowboys27-10Dalla	1001			
1992Cowboys23-10DallasRedskins20-17Washington1993Redskins35-16Washington1994Cowboys38-3Dallas1994Cowboys34-7WashingtonCowboys31-7Dallas1995Redskins27-23WashingtonRedskins27-23Washington1995Redskins27-10Dallas1996Cowboys21-10Dallas1997Redskins21-16WashingtonCowboys17-14Dallas1997Redskins21-16WashingtonCowboys31-7Dallas1998Cowboys31-7Dallas1999Cowboys31-7Dallas2000Cowboys23-7Dallas2001Cowboys32-7Dallas2002Cowboys27-21WashingtonCowboys32-13Dallas2002Cowboys27-20Dallas2003Cowboys27-0Washington2004Cowboys27-0Washington2005Redskins35-7Washington2006Cowboys27-10Dallas2007Cowboys27-10Dallas2008Redskins35-7Washington2009Cowboys27-10Dallas2009Cowboys27-10Dallas2009Cowboys27-10Dallas2009Cowboys27-10Dallas <td>1991</td> <td></td> <td></td> <td></td>	1991			
Redskins20-17Washington1993Redskins35-16WashingtonCowboys38-3Dallas1994Cowboys34-7WashingtonCowboys31-7Dallas1995Redskins27-23WashingtonRedskins24-17Dallas1996Cowboys21-10Dallas1997Redskins21-16WashingtonCowboys17-14Dallas1997Redskins21-16WashingtonCowboys31-7Dallas1997Redskins21-16WashingtonCowboys31-7Dallas1998Cowboys31-7Dallas1999Cowboys31-7Dallas2000Cowboys23-7Dallas2001Cowboys27-21WashingtonCowboys32-13Dallas2002Cowboys27-20Dallas2003Cowboys27-0Washington2004Cowboys27-0Washington2005Redskins35-7Washington2006Cowboys27-10Dallas2007Cowboys27-10Dallas2007Cowboys27-10Dallas2008Redskins35-7Washington2009Cowboys27-10Dallas2009Cowboys27-10Dallas2009Cowboys27-10Dallas2009Cowboys27-10Dallas2009 <td< td=""><td>1000</td><td></td><td></td><td></td></td<>	1000			
1993Redskins35-16Washingtom Cowboys1994Cowboys34-7Washingtom Cowboys1994Cowboys31-7Dallas1995Redskins27-23Washingtom Dallas1995Redskins24-17Dallas1996Cowboys21-10Dallas1997Redskins37-10Washingtom Cowboys1997Redskins21-16Washingtom Cowboys1997Redskins21-16Washingtom Cowboys1998Cowboys31-7Dallas1999Cowboys31-7Dallas1999Cowboys31-7Dallas2000Cowboys23-7Dallas2001Cowboys27-21Washingtom Cowboys2002Cowboys27-21Washingtom Cowboys2003Cowboys27-20Dallas2004Cowboys27-0Washingtom Cowboys2005Redskins35-7Washingtom Cowboys2006Cowboys27-10Dallas2007Cowboys27-10Dallas2007Cowboys27-10Dallas2008Redskins35-7Washingtom Cowboys2007Cowboys27-10Dallas2008Redskins22-19Washingtom Cowboys2009Cowboys28-23Dallas2009Cowboys26-24Dallas2009Cowboys7-6Dallas	1992			2 41140
Cowboys38-3Dallas1994Cowboys34-7WashingtonCowboys31-7Dallas1995Redskins27-23WashingtonRedskins24-17Dallas1996Cowboys21-10Dallas1996Cowboys21-10Dallas1997Redskins37-10Washington1997Redskins21-16Washington1998Cowboys17-14Dallas1998Cowboys31-7Dallas1999Cowboys31-7Dallas1999Cowboys23-7Dallas2000Cowboys27-21WashingtonCowboys32-13Dallas2001Cowboys9-7Dallas2002Cowboys27-20Dallas2003Cowboys21-14Dallas2004Cowboys21-18Washington2005Redskins35-7Washington2006Cowboys27-10Dallas2007Cowboys27-10Dallas2008Redskins35-7Washington2007Cowboys27-10Dallas2008Redskins22-19Washington2007Cowboys27-20Dallas2008Redskins22-19Washington2009Cowboys27-10Dallas2007Cowboys27-10Dallas2008Redskins26-24Dallas2009Cowboys7-6<	1000			
1994Cowboys34-7Washington Cowboys1995Redskins27-23Washington Redskins1996Cowboys21-10Dallas1996Cowboys21-10Dallas1996Cowboys21-10Dallas1997Redskins21-16Washington Cowboys1997Redskins21-16Washington Cowboys1998Cowboys17-14Dallas1998Cowboys31-10Washington Cowboys1999Cowboys23-7Dallas1999Cowboys23-7Dallas2000Cowboys27-21Washington Cowboys2001Cowboys32-13Dallas2002Cowboys9-7Dallas2003Cowboys27-20Dallas2004Cowboys21-14Dallas2005Redskins35-7Washington Cowboys2006Cowboys27-10Dallas2007Cowboys27-10Dallas2007Cowboys27-10Dallas2008Redskins35-7Washington Dallas2007Cowboys27-10Dallas2008Redskins22-19Washington Dallas2009Cowboys28-23Dallas2009Cowboys26-24Dallas2009Cowboys7-6Dallas2009Cowboys7-6Dallas	1993			
Cowboys31-7Dallas1995Redskins27-23WashingtonRedskins24-17Dallas1996Cowboys21-10Dallas1996Cowboys21-10Dallas1997Redskins21-16Washington1997Redskins21-16Washington1997Redskins21-16Washington1998Cowboys17-14Dallas1998Cowboys31-10WashingtonCowboys23-7Dallas1999Cowboys41-35 OTWashingtonCowboys27-21WashingtonCowboys32-13Dallas2000Cowboys27-21WashingtonCowboys20-14Washington2002Cowboys27-20Dallas2003Cowboys21-14Dallas2004Cowboys21-18Washington2005Redskins35-7Washington2006Cowboys27-10Dallas2007Cowboys27-10Dallas2008Redskins22-19Washington2007Cowboys27-10Dallas2008Redskins27-6Washington2009Cowboys28-23Dallas2009Cowboys7-6Dallas	1004			
1995Redskins27-23Washington Dallas1996Cowboys21-10Dallas1996Cowboys21-10Dallas1997Redskins37-10Washington Cowboys1997Redskins21-16Washington Cowboys1997Redskins21-16Washington Cowboys1998Cowboys31-10Washington Cowboys1998Cowboys31-10Washington Cowboys1999Cowboys23-7Dallas2000Cowboys27-21Washington Cowboys2001Cowboys27-21Washington Cowboys2002Cowboys27-20Dallas2003Cowboys21-14Dallas Cowboys2004Cowboys21-18Washington Cowboys2005Redskins35-7Washington Cowboys2006Cowboys27-10Dallas Redskins2007Cowboys27-10Dallas Redskins2008Redskins35-7Washington Comboys2007Cowboys28-23Dallas Redskins2008Redskins26-24Dallas Cowboys2009Cowboys7-6Dallas	1994			
Redskins24-17Dallas1996Cowboys21-10Dallas1997Redskins37-10Washington1997Redskins21-16Washington1997Redskins21-16Washington1998Cowboys17-14Dallas1998Cowboys31-10WashingtonCowboys23-7Dallas1999Cowboys41-35 OTWashingtonCowboys38-20Dallas2000Cowboys27-21WashingtonCowboys32-13Dallas2001Cowboys9-7Dallas2002Cowboys27-20Dallas2003Cowboys21-14Washington2004Cowboys21-18WashingtonCowboys13-10Dallas2005Redskins35-7Washington2006Cowboys27-10Dallas2007Cowboys27-10Dallas2008Redskins35-7Washington2007Cowboys27-10Dallas2008Redskins22-19Washington2007Cowboys28-23Dallas2008Redskins26-24Dallas2009Cowboys7-6Dallas	1005			
1996Cowboys21-10DallasRedskins37-10Washington1997Redskins21-16WashingtonCowboys17-14Dallas1998Cowboys31-10WashingtonCowboys23-7Dallas1999Cowboys41-35 OTWashingtonCowboys38-20Dallas2000Cowboys27-21WashingtonCowboys32-13Dallas2001Cowboys9-7Dallas2002Cowboys20-14Washington2003Cowboys27-20Dallas2004Cowboys21-14Dallas2005Redskins12-14Dallas2006Cowboys13-10Dallas2007Cowboys27-10Dallas2008Redskins35-7Washington2007Cowboys27-10Dallas2008Redskins22-19Washington2007Cowboys27-10Dallas2008Redskins22-19Washington2009Cowboys28-23Dallas2009Cowboys7-6Dallas2009Cowboys7-6Dallas	1995			
Redskins37-10Washington1997Redskins21-16WashingtonCowboys17-14Dallas1998Cowboys31-10WashingtonCowboys23-7Dallas1999Cowboys41-35 OTWashingtonCowboys27-21WashingtonCowboys27-21WashingtonCowboys27-21WashingtonCowboys27-21WashingtonCowboys9-7Dallas2001Cowboys20-14WashingtonCowboys20-14Washington2002Cowboys27-20DallasCowboys21-14DallasCowboys21-14DallasCowboys11-10DallasCowboys13-10DallasCowboys13-10DallasCowboys13-10DallasCowboys27-10DallasCowboys27-10DallasCowboys13-10DallasCowboys27-10DallasRedskins35-7Washington2006Cowboys28-23DallasRedskins27-6Washington2007Cowboys28-23DallasRedskins26-24DallasCowboys14-10Washington2009Cowboys7-6Dallas	1006			
1997Redskins21-16Washingtom Cowboys1998Cowboys17-14Dallas1998Cowboys31-10Washingtom Cowboys1999Cowboys23-7Dallas1999Cowboys41-35 OTWashingtom Cowboys2000Cowboys27-21Washingtom Cowboys2001Cowboys27-21Washingtom Dallas2002Cowboys27-20Dallas2003Cowboys27-20Dallas Dallas2004Cowboys21-14Dallas Cowboys2005Redskins20-14Washingtom Dallas Cowboys2006Cowboys27-0Washingtom Dallas Cowboys2007Cowboys21-18Washingtom Dallas2006Cowboys27-10Dallas Redskins2007Cowboys27-10Dallas Redskins2008Redskins22-19Washingtom Dallas2009Cowboys28-23Dallas Dallas2009Cowboys7-6Dallas Dallas	1990			
Cowboys17-14Dallas1998Cowboys31-10Washington Cowboys1999Cowboys23-7Dallas1999Cowboys41-35 OTWashington Cowboys2000Cowboys27-21Washington Cowboys2001Cowboys27-21Washington Cowboys2002Cowboys20-14Washington Dallas2003Cowboys27-20Dallas Cowboys2004Cowboys21-14Dallas Cowboys2005Redskins12-13Dallas Cowboys2006Cowboys13-10Dallas Cowboys2007Cowboys27-10Dallas Cowboys2008Redskins35-7Washington Dallas Cowboys2007Cowboys27-10Dallas Comboys2008Redskins22-19Washington Dallas Cowboys2009Cowboys28-23Dallas Comboys2009Cowboys7-6Dallas	1007			
1998Cowboys31-10Washingtom Cowboys1999Cowboys23-7Dallas1999Cowboys41-35 OTWashingtom Cowboys38-202000Cowboys38-20Dallas2000Cowboys27-21Washingtom Cowboys2001Cowboys9-7Dallas2002Cowboys20-14Washingtom2003Cowboys27-20Dallas2004Cowboys21-14Dallas2005Redskins12-13Dallas2006Cowboys13-10Dallas2007Cowboys27-10Dallas2008Redskins35-7Washingtom2007Cowboys27-10Dallas2008Redskins22-19Washingtom2007Cowboys27-10Dallas2008Redskins22-19Washingtom2009Cowboys28-23Dallas2009Cowboys7-6Dallas	1997			
Cowboys23-7Dallas1999Cowboys41-35 OTWashingtonCowboys38-20Dallas2000Cowboys27-21WashingtonCowboys32-13Dallas2001Cowboys9-7Dallas2002Cowboys20-14Washington2003Cowboys27-20Dallas2004Cowboys21-14Dallas2005Redskins12-18Washington2005Redskins13-10Dallas2006Cowboys27-10Dallas2007Cowboys21-18Washington2006Redskins35-7Washington2007Cowboys27-10Dallas2008Redskins22-19Washington2007Cowboys27-10Dallas2008Redskins26-24Dallas2009Cowboys7-6Dallas	1008		31 10	
1999Cowboys41-35 OTWashington Cowboys2000Cowboys38-20Dallas2000Cowboys27-21Washington Cowboys2001Cowboys9-7Dallas2002Cowboys20-14Washington Cowboys2002Cowboys27-20Dallas2003Cowboys27-20Dallas Cowboys2004Cowboys21-14Dallas Cowboys2005Redskins14-13Dallas Cowboys2006Cowboys27-10Dallas Redskins2007Cowboys21-18Washington Dallas Cowboys2006Cowboys27-10Dallas Redskins2007Cowboys27-10Dallas Redskins2008Redskins22-19Washington Dallas Redskins2008Redskins27-6Washington Dallas Redskins2009Cowboys7-6Dallas	1990			
Cowboys38-20Dallas2000Cowboys27-21WashingtonCowboys32-13Dallas2001Cowboys9-7Dallas2002Cowboys20-14Washington2003Cowboys27-20Dallas2003Cowboys21-14Dallas2004Cowboys21-18Washington2005Redskins14-13Dallas2006Cowboys27-10Dallas2007Cowboys21-18Washington2006Cowboys27-10Dallas2007Cowboys27-10Dallas2008Redskins22-19Washington2008Redskins27-6Washington2009Cowboys28-23Dallas2009Cowboys7-6Dallas	1999			
2000Cowboys27-21Washington Dallas2001Cowboys32-13Dallas2001Cowboys9-7Dallas2002Cowboys20-14Washington2003Cowboys27-20Dallas2003Cowboys21-14Dallas2004Cowboys27-0Washington2005Redskins14-13Dallas2006Cowboys27-10Dallas2007Cowboys21-18Washington2005Redskins35-7Washington2006Cowboys27-10Dallas2007Cowboys27-10Dallas2008Redskins22-19Washington2008Redskins27-6Washington2008Redskins26-24Dallas2009Cowboys7-6Dallas	1)))			Dallas
Cowboys32-13Dallas2001Cowboys9-7DallasCowboys20-14Washington2002Cowboys27-20DallasRedskins20-14Washington2003Cowboys21-14DallasCowboys21-14DallasCowboys21-18Washington2004Cowboys21-18WashingtonCowboys13-10Dallas2005Redskins14-13DallasRedskins35-7Washington2006Cowboys27-10DallasRedskins22-19Washington2007Cowboys28-23DallasRedskins27-6Washington2008Redskins26-24DallasCowboys14-10Washington2009Cowboys7-6Dallas	2000			
2001Cowboys9-7DallasCowboys20-14Washington2002Cowboys27-20DallasRedskins20-14Washington2003Cowboys21-14DallasCowboys27-0Washington2004Cowboys21-18WashingtonCowboys13-10Dallas2005Redskins14-13DallasRedskins35-7Washington2006Cowboys27-10DallasRedskins22-19Washington2007Cowboys28-23DallasRedskins27-6Washington2008Redskins26-24DallasCowboys14-10Washington2009Cowboys7-6Dallas	2000			
Cowboys20-14Washingtom2002Cowboys27-20DallasRedskins20-14Washingtom2003Cowboys21-14DallasCowboys21-18Washingtom2004Cowboys21-18WashingtomCowboys13-10Dallas2005Redskins14-13DallasRedskins35-7Washingtom2006Cowboys27-10DallasRedskins22-19Washingtom2007Cowboys28-23DallasRedskins27-6Washingtom2008Redskins26-24DallasCowboys14-10Washingtom2009Cowboys7-6Dallas	2001			Dallas
2002Cowboys27-20DallasRedskins20-14Washington2003Cowboys21-14DallasCowboys27-0Washington2004Cowboys21-18WashingtonCowboys13-10Dallas2005Redskins14-13DallasRedskins35-7Washington2006Cowboys27-10DallasRedskins22-19Washington2007Cowboys28-23DallasRedskins27-6Washington2008Redskins26-24DallasCowboys14-10Washington2009Cowboys7-6Dallas				
Redskins20-14Washington2003Cowboys21-14DallasCowboys27-0Washington2004Cowboys21-18WashingtonCowboys13-10Dallas2005Redskins14-13Dallas2006Cowboys27-10Dallas2007Cowboys27-10Dallas2007Redskins22-19Washington2007Cowboys28-23DallasRedskins27-6Washington2008Redskins26-24Dallas2009Cowboys7-6Dallas	2002			
2003Cowboys21-14DallasCowboys27-0Washington2004Cowboys21-18WashingtonCowboys13-10Dallas2005Redskins14-13Dallas2006Cowboys27-10Dallas2006Cowboys27-10Dallas2007Cowboys28-23Dallas2008Redskins27-6Washington2008Redskins26-24Dallas2009Cowboys7-6Dallas				
Cowboys27-0Washington2004Cowboys21-18WashingtonCowboys13-10Dallas2005Redskins14-13Dallas2006Cowboys27-10Dallas2007Cowboys22-19Washington2007Cowboys28-23Dallas2008Redskins26-24Dallas2009Cowboys7-6Dallas	2003			Dallas
2004Cowboys21-18WashingtomCowboys13-10Dallas2005Redskins14-13DallasRedskins35-7Washingtom2006Cowboys27-10DallasRedskins22-19Washingtom2007Cowboys28-23DallasRedskins27-6Washingtom2008Redskins26-24DallasCowboys14-10Washingtom2009Cowboys7-6Dallas			27-0	Washington
Cowboys13-10Dallas2005Redskins14-13DallasRedskins35-7Washington2006Cowboys27-10DallasRedskins22-19Washington2007Cowboys28-23DallasRedskins27-6Washington2008Redskins26-24DallasCowboys14-10Washington2009Cowboys7-6Dallas	2004		21-18	Washington
2005Redskins14-13DallasRedskins35-7Washington2006Cowboys27-10DallasRedskins22-19Washington2007Cowboys28-23DallasRedskins27-6Washington2008Redskins26-24DallasCowboys14-10Washington2009Cowboys7-6Dallas			13-10	Dallas
2006Cowboys27-10DallasRedskins22-19Washington2007Cowboys28-23DallasRedskins27-6Washington2008Redskins26-24DallasCowboys14-10Washington2009Cowboys7-6Dallas	2005		14-13	Dallas
2006Cowboys27-10DallasRedskins22-19Washington2007Cowboys28-23DallasRedskins27-6Washington2008Redskins26-24DallasCowboys14-10Washington2009Cowboys7-6Dallas		Redskins	35-7	Washington
2007Cowboys28-23DallasRedskins27-6Washington2008Redskins26-24DallasCowboys14-10Washington2009Cowboys7-6Dallas	2006	Cowboys	27-10	Dallas
2007Cowboys28-23DallasRedskins27-6Washington2008Redskins26-24DallasCowboys14-10Washington2009Cowboys7-6Dallas		Redskins		Washington
2008Redskins26-24DallasCowboys14-10Washington2009Cowboys7-6Dallas	2007		28-23	Dallas
2008Redskins26-24DallasCowboys14-10Washington2009Cowboys7-6Dallas				Washington
2009 Cowboys 7-6 Dallas	2008		26-24	Dallas
				Washington
Cowboys 17-0 Washington	2009			Dallas
		Cowboys	17-0	Washington

Season	Winner	Score	Location
2010	Redskins	13-7	Washington
	Cowboys	33-30	Dallas
2011	Cowboys	18-16	Dallas
	Cowboys	27-24	Washington
2012	Redskins	38-31	Dallas
	Redskins	28-18	Washington
2013	Cowboys	31-16	Dallas
	Cowboys	24-23	Washington
2014	Redskins	20-17 OT	Dallas
	Cowboys	44-17	Washington
2015	Cowboys	19-16	Washington

** NFC Championship Game Home games bolded.

Series Notables

Largest Redskins Victory: 12/18/05 (35-7) 28

Largest Cowboys Victory: 12/26/1993 (38-3) 35

Longest Redskins Win Streak: 1986-88 4

Longest Cowboys Win Streak: 1997-02 10

Most Points Scored, Redskins: 41 11/23/86 (41-14)



Last season, quarterback Colt McCoy completed 25-of-30 passes for 299 yards and added a rushing touchdown in a 20-17 overtime road victory at AT&T Stadium.



THE OPPONENT



The Dallas Cowboys enter Week 17 with a 4-11 record following a Week 16 loss to the Buffalo Bills.

Quarterback Kellen Moore assumed the starting role in Week 15 and made his first career start in Week 16. Moore has completed 28-of-56 passes with one touchdown and four interceptions this season.

Running back Darren McFadden has led the Cowboys' rushing attack in his first year in Dallas.

This season, McFadden has compiled 227 rushes for 997 yards (4.4 avg.) with three touchdowns.

Tight end Jason Witten leads the Cowboys with 71 receptions for 655 yards (9.2 avg.) with two touchdowns. Wide receiver Cole Beasley has also contributed 47 receptions for 483 yards (10.3 avg.) and is tied with fellow wide receiver Terrance Williams for the team lead with three receiving touchdowns.

Safety Jeff Heath leads the Cowboys secondary with a team-high two interceptions. Linebacker Sean Lee leads the team with 128 tackles (76 solo), and safety Barry Church has contributed 113 tackles (75 solo). Defensive end DeMarcus Lawrence leads the Cowboys' pass rush with a team-high 8.0 sacks and 14 tackles for loss. Fellow defensive end Greg Hardy has also contributed 6.0 sacks and nine tackles for loss.

Dan Bailey handles the kicking duties for the Cowboys and has converted 30-of-32 field goal attempts and all 22 extra points he has attempted this season. Bailey also has posted 46 touchbacks on 68 kickoffs while averaging 67.6 yards per kickoff. Chris Jones handles punting duties and is averaging 45.1 yards per punt this season.

Rookie wide receiver Lucky Whitehead is the team's primary returner and has returned 17 punts for an average of 6.1 yards per return and 13 kickoffs for an average of 29.4 yards per return.

MATCHUP: NFL RANKINGS

	OFFENSE	
REDSKINS		COWBOYS
14	Pts/Game	31
15	Yds/Play	19
17	Yds/Game	28
23	Rush Yds/Game	9
12	Pass Yds/Game	29
6	3rd Down Pct.	26
5	Time of Poss.	8
	DEFENSE	
REDSKINS	DEFENSE	COWBOYS
17	Pts/Game	15
29	Yds/Play	16
24	Yds/Game	12
26	Rush Yds/Game	22
22	Pass Yds/Game	5
17	3rd Down Pct.	15

JASON GARRETT

Jason Garrett was named the eighth head coach in Dallas Cowboys history on January 5, 2011. Garrett became the first former Dallas Cowboys player to become the team's head coach. Throughout his NFL playing and coaching career Garrett played for or worked alongside five of his predecessors. This season was Garrett's fifth full season as a head coach and ninth year with the Cowboys.



In 2014, Garrett led the Cowboys to their first NFC East division title since 2009. The team finished 12-4 and earned the franchise's 31st postseason appearance. A balanced offensive attack was the key to the Cowboy's success with running back DeMarco Murray, wide receiver Dez Bryant and quarterback Tony Romo led the way while breaking club records.

In his first three full seasons as head coach of the Cowboys, Garrett finished with 8-8 records. Garrett took over for his predecessor Wade Phillips halfway through the 2010 season and served as the interim head coach before being promoted prior to the 2011 season. In his eight games at the helm in 2010 the Cowboys finished 5-3 for an overall record of 6-10.

Garrett began his Cowboys coaching career in 2007 when he was hired as offensive coordinator. He was promoted to assistant head coach while still serving as offensive coordinator from 2008-10.

Prior to joining Dallas, Garrett served as the Miami Dolphins quarterbacks coach from 2005-06. The Dolphins were also the last team Garrett played for during his 12-year playing career when he was with the team in the 2004 season.

As a player, Garrett worked under offensive coordinators Norv Turner and Ernie Zampese in Dallas and alongside Sean Payton during his time in New York. Garrett also gained learned from Jon Gruden during his brief stint in Tampa Bay.

Garrett's professional playing career began in the World League when he was a member of the San Antonio Riders in 1991 before moving to the CFL and the Ottawa RoughRiders, also in 1991. In 1993, the Cowboys signed Garrett and he served as Troy Aikman's backup from 1993-99. While in Dallas he was a part of team's that won six division titles and three Super Bowl championships.

He went on to play for the New York Giants from 2000-03 and served as Kerry Collins backup during their run to the Super Bowl in 2000. He continued her career in Tampa Bay Buccaneers (2004) before finishing his career with the Miami Dolphins.

Garrett attended high school at University School in Chagrin Falls, Ohio before attending Princeton University. Garrett earned his bachelors degree in history in 1989 before going on to serve as an assistant coach for Princeton in 1990. As a senior in 1988, Garrett was named the Ivy League's Player of the Year and honorable mention All-American.

The Garrett family has been an NFL family for more than 30 years with Jason continuing that tradition. His father, Jim, spent more than 30 years in the league as a coach and scout. His brother, John, is currently an assistant coach at the University of Florida. Another brother, Judd, was a practice squad player on the 1993 Cowboys team and is now working with the Cowboys scouting department as the director of pro scouting.

He was born on March 28, 1966 in Abington, Pa and currently resides in Dallas with his wife, Brill.





REDSKINS/COWBOYS CONNECTIONS

Former Cowboys on Redskins:

Offensive Line Coach Bill Callahan (2012-14) Tight Ends Coach Wes Phillips (2007-13) Assistant Strength and Conditioning/Skill Development Coach Joe Kim (1998) DE Jason Hatcher (2006-13) DE Frank Kearse (2013)

Former Redskins on Cowboys:

Tight Ends Coach Michael Pope (1997-99)

Cowboys from the D.C./Maryland/Virginia area:

Offensive Line Coach Frank Pollack (Camp Springs, Md.) Secondary Coach Jerome Henderson (Portsmouth, Va.) Strength and Conditioning Coordinator Mike Woicik (Baltimore, Md.)

Redskins from Texas:

Tight End Coach Wes Phillips (Houston) WR Ryan Grant (Beaumont) QB Robert Griffin III (Copperas Cove) K Dustin Hopkins (Houston) G Josh LeRibeus (Richardson) QB Colt McCoy (Tuscola) T Ty Nsekhe (Arlington) CB Dashaun Phillips (Duncanville) LB Keenan Robinson (Plano) T Trent Williams (Longview)

Cowboys who went to college in the D.C./Maryland/Virginia area: Wide Receivers Coach Derek Dooley (Virginia)

Redskins who went to college in Texas:

Tight Ends Coach Wes Phillips (UTEP) CB Deshazor Everett (Texas A&M) QB Robert Griffin III (Baylor) G Josh LeRibeus (SMU) QB Colt McCoy (Texas) T Ty Nsekhe (Texas State) CB Dashaun Phillips (Tarleton State) LB Keenan Robinson (Texas)

Notable Pro Connections:

Head Coach Jay Gruden (Barcelona Dragons/Sacramento Surge) and Cowboys Head Coach Jason Garrett (San Antonio Riders) each played quarterback in the World League of American Football in 1991.

Gruden (2002-08), Offensive Coordinator Sean McVay (2008), Defensive Coordinator Joe Barry (2001-06, 2009), Wide Receivers Coach Ike Hilliard (2005-08, Player-WR), Director of Football Operations Paul Kelly (2004-08) TE Alex Smith (2005-08), Garrett (2004), Cowboys Safeties Coach Joe Baker (2009-11), Cowboys Defensive Coordinator Rod Marinelli (1996-05) and Cowboys Special Teams Coordinator Rich Bisaccia (2002-10) were all members of the Tampa Bay Buccaneers.

Running Backs Coach Randy Jordan (1998-2002, Player-RB) and Cowboys Quarterbacks Coach Wade Wilson (1998-99, Player-QB) played together in Oakland from 1998-99.

Special Teams Coordinator Ben Kotwica (2007-13) held various positions with the New York Jets when Cowboys Secondary Coach Jerome Henderson (2007-08) served as the Assistant Defensive Backs Coach and Defensive Backs Coach respectively.

QB Colt McCoy (2010-12) was coached by Cowboys Defensive End Coach Ben Bloom (2010), Cowboys Linebackers Coach Matt Eberflus (2009-10), Cowboys Secondary Coach Jerome Henderson (2009-11) and Cowboys Running Backs Coach Gary Brown (2009-12) in Cleveland in 2010. DE Frank Kearse (2011-13), Cowboys DE Greg Hardy (2010-14) and Cowboys G Mackenzy Bernadeau (2008-11) played together in Carolina in 2011.

CB DeAngelo Hall (2008) and Cowboys RB Darren McFadden (2008-14) played together in Oakland in 2008.

C Brian De la Puente (2014), Cowboys CB Terrance Mitchell (2014-15) and Cowboys S Danny McCray (2014) played together in Chicago in 2014.

NT Terrance Knighton (2009-12) and Cowboys DE Jeremy Mincey (2006-13) played together in Jacksonville from 2009-12.

S Jeron Johnson (2011-14) and Cowboys RB Robert Turbin (2012-14) played together in Seattle from 2012-14.

Notable College Connections:

G Brandon Scherff (2011-14) and Cowboys LB Anthony Hitchens (2010-13) played together at Iowa from 2011-13.

S Jeron Johnson (2007-10), Cowboys QB Kellen Moore (2007-11), Cowboys DT Tyrone Crawford (2010-11) and Cowboys DE DeMarcus Lawrence (2010-13) played together at Boise State in 2010.

G Spencer Long (2009-13) and Cowboys DE Randy Gregory (2013-14) played together at Nebraska in 2013.

QB Robert Griffin III (2008-11) played with Cowboys WR Terrance Williams (2009-12) at Baylor from 2009-11.

G Josh LeRibeus (2007-10) and Cowboys WR Cole Beasley (2008-11) played together at SMU from 2008-10.

T Trent Williams (2006-09), P Tress Way (2008-12), Cowboys DT Casey Walker (2009-12) and Cowboys TE James Hanna (2008-11) played together at Oklahoma in 2009.

DE Ricky Jean Francois (2005-08), LB Perry Riley, Jr. (2006-09) and Cowboys CB Morris Claiborne (2009-11) and S Danny McCray (2006-09) played together at LSU.

Defensive Quality Control Coach Aubrey Pleasant (2005-08) and Cowboys DT Nick Hayden (2004-07) played together at Wisconsin from 2005-07.



Redskins defensive end Jason Hatcher, seen here celebrating a sack against the Buffalo Bills in Week 15, spent eight seasons with the Cowboys from 2006-13.



SERIES SUPERLATIVES

REDSKINS

PASSING

IASSING		
Completions	33	Jason Campbell, 11/18/07
Attempts	54	Jason Campbell, 11/18/07
Yards	411	Sonny Jurgensen, 11/28/65
TDs	4	5 Times
		Last Time: Robert Griffin III, 11/22/12

RUSHING

Attempts	36	John Riggins, 01/22/83
Yards	200	Alfred Morris, 12/30/12
TDs	3	3 Times
		Last Time: Alfred Morris, 12/30/12

RECEIVING Receptions

11	2 Times
	Last Time: Pierre Garçon, 12/22/13
199	Charley Taylor, 11/13/66
3	2 Times
	Last Time: Chris Cooley, 12/18/05

DEFENSE

Yards

TDs

Sacks	4	Phillip Daniels, 12/18/05
Interceptions	3	Jim Steffen, 09/29/63

COWBOYS

PASSING

Completions	37	Tony Romo, 11/22/12
Attempts	62	Tony Romo, 11/22/12
Yards	441	Tony Romo, 11/22/12
TDs	5	Troy Aikman, 09/12/99

RUSHING

Attempts	34	Emmitt Smith, 11/24/91
Yards	189	Troy Hambrick, 12/14/03
TDs	3	2 Times,
		Last Time: Emmitt Smith, 11/28/96

RECEIVING

Receptions	13	Lance Rentzel, 11/19/67
Yards	246	Bob Hayes, 11/13/66
TDs	4	Terrell Owens, 11/18/07

DEFENSE

Sacks	5	Jim Jeffcoat, 11/10/85		
Interceptions	3	Terence Newman, 12/14/03		

CAREER STATS VS. DALLAS

Projected Offensive Starters

QB Kirk Cousins (two games): 43-of-67, 416 yards, 2 TD 3 rush att., 16 yards

RB Alfred Morris (seven games): 133 att., 610 yards, 7 TD 5 rec., 43 yards

FB Darrel Young (ten games): 1 att., 19 yards; 5 rec., 53 yards

WR DeSean Jackson (13 games): 49 rec., 965 yards, 3 TD 5 rush att., 39 yards 15 PR, 95 yards

WR Pierre Garcon (eight games): 43 rec., 555 yards, 3 TD 2 rush att., 18 yards

TE Jordan Reed (four games): 23 rec., 201 yards

> **Projected Defensive Starters** (Stats according to STATS, INC.)

DE Chris Baker (seven games): 11 tackles (8 solo)

NT Terrance Knighton (three games): 1 tackle, 0.5 sack, 1 INT, 1 PD

DE Jason Hatcher (two games): 2 solo tackles, 1 FF

LB Trent Murphy (two games): 3 solo tackles, 1.0 sack, 1 FR, 1 PD

LB Will Compton (three games): 8 tackles (4 solo)

LB Perry Riley Jr. (nine games): 54 tackles (27 solo), 2.5 sacks, 1 PD

LB Ryan Kerrigan (nine games): 34 tackles (24 solo), 4.0 sacks, 1 FF, 2 PD

CB Will Blackmon (six games): 3 solo tackles, 1 FF, 2 FR

CB Bashaud Breeland (two games): 16 tackles (14 solo), 1 FF, 4 PD

DB DeAngelo Hall (13 games): 71 tackles (58 solo), 3 INT, 1 FF, 3 FR, 11 PD

S Dashon Goldson (one game): 6 tackles (4 solo), 1 FF, 1 FR



TALE OF THE TAPE

OFFENSE

DEFENSE

REDSKINS		COWBOYS	REDSKINS		COWBOYS
354	Points	252	356	Points	340
81	Points in 1st Quarter	51	71	Points in 1st Quarter	45
107	Points in 2nd Quarter	70	70	Points in 2nd Quarter	97
58	Points in 3rd Quarter	46	100	Points in 3rd Quarter	61
108	Points in 4th Quarter	85	100	Points in 4th Quarter	125
35	Offensive Touchdowns	21	37	Offensive Touchdowns	37
9	Rushing TDs	8	10	Rushing TDs	16
26	Passing TDs	13	27	Passing TDs	15
5	Returns	2	4	Returns	6
24	Field Goals	30	23	Field Goals	28
5224	Yards From Scrimmage	4849	5578	Yards From Scrimmage	5133
348.3	Yards Per Game	323.3	371.9	Yards Per Game	342.2
948.5	Total Plays	901	942	Total Plays	935
5.5	Avg. Per Play	5.4	5.9	Avg. Per Play	5.5
24/11	Fumbles/Lost	16/9	34/14	Fumbles/Lost	9/3
11	Had Intercepted	20	9	Had Intercepted	8
87/202	Third-down Conversions	64/181	76/197	Third-down Conversions	8 74/194
43.1	Third-down Percentage	35.4	38.6	Third-down Percentage	38.1
45.1 76/197	Fourth-down Conversions	7/15	10/19	Fourth-down Conversions	4/9
38.6	Fourth-down Percentages	46.7	52.6	Fourth-down Percentages	4/9
102/807	Penalties/Yards	108/835	108/911	Penalties/Yards	110/878
31:29	Time of Possession Avg.	31:19	28:31	Time of Possession Avg.	28:41
	PASSING			PASSING	
529	Pass Attempts	480	518	Pass Attempts	480
367	Pass Completions	301	321	Pass Completions	311
69.4	Completion Percentage	62.7	62.0	Completion Percentage	64.8
3990	Passing Yards	3342	3957	Passing Yards	3561
266.0	Avg. Yards/Game	216.1	263.8	Avg. Yards/Game	237.4
26	Passing Touchdowns	13	27	Passing Touchdowns	15
11	Interceptions	20	9 I	nterceptions	8
99.0	Rating	74.1	95.7	Rating	90.5
26	Times Sacked	29	34	Times Sacked	30
26	Completions of 25+ yards	18	35	Completions of 25+ yards	24
	RUSHING			RUSHING	
393	Rush Attempts	392	390	Rush Attempts	425
1420	Rush Yards	1790	1862	Rush Yards	1788
3.6	Yards Per Carry	4.6	4.8	Yards Per Carry	4.2
94.7	Yards Per Game	119.3	124.1	Yards Per Game	119.2
9	Touchdowns	8	124.1	Touchdowns	119.2
73	First Downs	89	98	First Downs	105
28	Rushes of 10+ yards	48	52	Rushes of 10+ yards	49
20	Rushes of 10+ yards	40	52	Rushes of 10+ yards	49
	RECEIVING			RECEIVING	
367	Receptions	301	321	Receptions	311
3990	Receiving yards	3242	3957	Receiving yards	3561
10.9	Yards Per Catch	10.8	12.3	Yards Per Catch	237.4
266.0	Yards Per Game	216.1	263.8	Yards Per Game	11.5
26	Touchdowns	13	27	Touchdowns	15
197	First Downs	153	180	First Downs	161
26	Receptions of 25+ yards	18	35	Receptions of 25+ yards	24
			I		

- 15



AST MEETING



Cowboys 19, Redskins 16

Associated Press Dec. 7, 2015

LANDOVER, Md. -- Dez Bryant's tantrum on the Dallas Cowboys' sideline was not a good look. Neither was Darren McFadden's two-fumble performance. Matt Cassel's passes often sailed nowhere near his receivers.

All in all, it was an ugly game, one devoid of any style points or many scoreboard points until the final 1:30. Perhaps fittingly, a fumbled punt return by Washington's DeSean Jackson deep in his own territory led to Dallas' only touchdown.

Yet none of that mattered to Dallas, really, because by beating Washington 19-16 on Dan Bailey's 54-yard field goal with nine seconds left Monday night, the Cowboys somehow kept themselves in the thick of the playoff chase in the woeful NFC East.

"We have everything to gain and everything to lose," Bryant said. "We are still in this thing?

The last-place Cowboys (4-8) won without guarterback Tony Romo for the first time this season and are only one game behind the Redskins, Giants and Eagles, who are all 5-7.

"Our guys don't blink," Dallas coach Jason Garrett said. "We've given ourselves an opportunity to stay in it."

After combining to score 18 points in the first 58 minutes, the teams combined for 17 points the frenzied rest of the way. Dallas scored the game's first touchdown with 74 seconds remaining to lead 16-9 after recovering Jackson's miscue. Washington tied it on Jackson's 28-yard TD catch, and then Bailey hit the go-ahead kick.

"A roller coaster," Redskins quarterback Kirk Cousins called it.

Washington had won its past five home games, but this loss continued a pattern: The Redskins have not won in consecutive weeks all season.

"We just had some unforced errors," coach Jay Gruden said.

None was bigger than Jackson's. With the score knotted at 9-9, Jackson --who hadn't been used as a punt returner all season until last week -- caught the kick at his 16, began running up the field and got past the 20 before reversing course and heading back to the 1. As he tried to move forward, Jackson was surrounded, and the ball popped out and was recovered by punter Chris Jones at the 15 with 86 seconds remaining.

"Well, it didn't end up the way we wanted it to," Gruden said of that play.

Jackson did not deflect blame. "I take that one on my chin," he said. "I'm a veteran in this league, and I know I need to protect the ball."

Dallas needed only two plays to cash in and jump in front on McFadden's 6-yard touchdown run. A 41-yard kickoff return plus a 15-yard face mask penalty on J.J. Wilcox set the Redskins up at Dallas' 43, and four plays later, Jackson hauled in a perfect pass from Cousins to pull even with 44 seconds to go. That left enough time for Cassel to lead Dallas 20 yards in five plays for Bailey's fourth field goal.

"One of the crazier games I've ever been a part of," Cassel said.

He was previously 0-4 as a starter in place of the injured Romo this season.

"I feel stunned we have not been able to win more games without Tony," Cowboys owner Jerry Jones said. "I thought we could coach it up enough to put it together enough to not have lost those games without Romo early, and we'd be in better shape now. We won one on will tonight."

Both QBs were mediocre, with Cousins going 22-for-31 for 219 yards, one TD and zero interceptions. It was the first time this season that Washington lost when he avoided throwing a pick. Cassel finished 16-for-29 for 222 yards, with several of his throws landing nowhere near teammates.

Bryant was yelling, cursing and generally carrying on along the Cowboys' sideline in the first half, apparently upset about not being thrown the ball. By halftime, he had zero catches and had been targeted twice. He finished with three receptions for 62 yards, including a diving, 42-yard grab that led to -- what else? -- a field goal.

"I have to do a better job of giving him more opportunities," Cassel said.

Game notes: Redskins K Dustin Hopkins made three kicks but missed one from 43 yards with about seven-and-a-half minutes remaining. ... The teams combined for 16 penalties for 144 yards. There were 10 punts and seven in the first guarter alone. ... Dallas lost three fumbles, but those led to only three points for Washington. ... Because of a power problem, the tablets used by teams on the sideline were shut off.

COWBOYS DEF. REDSKI	NS, 19 [.]	-16
	Cowboys	Redskins
TOTAL FIRST DOWNS	16	15
By Rushing	5	4
By Passing	9	9
By Penalty	2	2
THIRD DOWN EFFICIENCY	1-9-11%	6-16-38%
FOURTH DOWN EFFICIENCY	0-0-0%	0-0-0%
TOTAL NET YARDS	318	266
Total Offensive Plays (inc. times thrown passing)	54	60
Average gain per offensive play	5.9	4.4
NET YARDS RUSHING	97	73
Total Rushing Plays	24	26
Average gain per rushing play	4.0	2.8
Tackles for a loss-number and yards	4-14	6-10
NET YARDS PASSING	221	193
Times thrown - yards lost attempting to pass	1-2	3-26
Gross yards passing	223	219
PASS ATTEMPTS-COMPLETIONS-HAD INTERCEPTE	D 29-16-0	31-22-0
Avg gain per pass play (inc.# thrown passing)	7.4	5.7
KICKOFFS Number-In End Zone-Touchbacks	6-4-1	4-4-2
PUNTS Number and Average	4-41.5	6-42.2
Had Blocked	0	0
FGs - PATs Had Blocked	0-0	0-0
Net Punting Average	41.5	33.7
TOTAL RETURN YARDAGE (Not Including Kickoffs)	31	0
No. and Yards Punt Returns	3-31	2-0
No. and Yards Kickoff Returns	2-70	5-125
No. and Yards Interception Returns	0-0	0-0
PENALTIES Number and Yards	8-70	9-72
FUMBLES Number and Lost	4-3	2-1
TOUCHDOWNS	1	1
Rushing	1	0
Passing	0	1
EXTRA POINTS Made-Attempts	1-1	1-1
Kicking Made-Attempts	1-1	1-1
FIELD GOALS Made-Attempts	4-4	3-4
RED ZONE EFFICIENCY	1-4-25%	0-1-0%
GOAL TO GO EFFICIENCY	0-1-0%	0-0-0%
SAFETIES	0	0
FINAL SCORE	19	16
TIME OF POSSESSION	27:13	32:47



2015 NFL STANDINGS AND RANKINGS

17

NATIONAL FOOTBALL CONFERENCE

East Division Team <i>Redskins</i> Eagles Giants Cowboys	W 8 6 6 4	L 7 9 9 11	T 0 0 0	Pct .533 .400 .400 .267	Conf 7-4-0 3-8-0 4-7-0 3-8-0	Div 3-2-0 2-3-0 2-3-0 3-2-0	Streak Won 3 Lost 2 Lost 2 Lost 3
North Division Team Packers Vikings Lions Bears	W 10 10 6 6	L 5 9 9	T 0 0 0 0	Pct .667 .667 .400 .400	Conf 7-4-0 5-6-0 3-8-0	Div 3-2-0 4-1-0 2-3-0 1-4-0	Streak Lost 1 Won 2 Won 2 Won 1
South Division Team Panthers Falcons Buccaneers Saints	W 14 8 6 6	L 1 7 9 9	T 0 0 0 0	Pct .933 .533 .400 .400	Conf 10-1-0 5-6-0 5-6-0 4-7-0	Div 4-1-0 1-4-0 3-2-0 2-3-0	Streak Lost 1 Won 2 Lost 3 Won 1
West Division Team Cardinals Seahawks Rams 49ers	W 13 9 7 4	L 2 6 8 11	T 0 0 0 0	Pct .867 .600 .467 .267	Conf 10-1-0 6-5-0 6-5-0 3-8-0	Div 4-1-0 2-3-0 4-1-0 0-5-0	Streak Won 9 Lost 1 Won 3 Lost 3

AMERICAN FOOTBALL CONFERENCE

East Division Team Patriots Jets Bills Dolphins	W 12 10 7 5	L 3 5 8 10	T 0 0 0 0	Pct .800 .667 .467 .333	Conf 9-2-0 7-4-0 6-5-0 3-8-0	Div 4-1-0 3-2-0 3-2-0 0-5-0	Streak Lost 1 Won 5 Won 1 Lost 3
North Division Team Bengals Steelers Ravens Browns	W 11 9 5 3	L 4 6 10 12	T 0 0 0 0	Pct .733 .600 .333 .200	Conf 8-3-0 6-5-0 4-7-0 2-9-0	Div 4-1-0 2-3-0 3-2-0 1-4-0	Streak Lost 1 Lost 1 Won 1 Lost 2
South Division Team Texans Colts Jaguars Titans	W 8 7 5 3	L 7 8 10 12	T 0 0 0 0	Pct .533 .467 .333 .200	Conf 6-5-0 5-6-0 5-6-0 1-10-0	Div 4-1-0 3-2-0 2-3-0 1-4-0	Streak Won 2 Won 1 Lost 2 Lost 3
West Division Team Broncos Chiefs Raiders Chargers	W 11 10 7 4	L 4 5 8 11	T 0 0 0 0	Pct .733 .667 .467 .267	Conf 7-4-0 9-2-0 7-4-0 3-8-0	Div 3-2-0 4-1-0 3-2-0 0-5-0	Streak Won 1 Won 9 Won 1 Lost 1

REDSKINS SEASON RANKINGS

OFFENSE	No.	Rank (NFL/NFC)
Yards / Game	348.3	17/9
Yards / Play	5.51	15/8
Rushing Yards / Game	94.7	23/14
Rushing Yards / Play	3.61	29/16
Passing Yards / Game	253.6	12/6
Passing Yards / Play	7.19	9/5
Interception Rate	2.08%	14/7
Sacks / Pass Attempt	4.91%	7/4
First Downs / Game	19.9	18t/10t
3rd Down Pct	43.07%	6/5
4th Down Pct	54.55%	8t/6t
Red Zone Pct	63.64%	6/3
Goal to Go%	75.00%	9t/4
Avg Time of Possession	31:30:00	5/4
Points / Game	23.6	14/7
DEFENSE	No.	Rank (NFL/NFC)
Yards / Game	371.9	24/12
Yards / Play	5.92	29/14
Rushing Yards / Game	124.1	26/12
Rushing Yards / Play	4.77	31/15
Passing Yards / Game	247.7	22/12
Passing Yards / Play	7.17	22/13
Interception Rate	1.74%	26/12
Sacks / Pass Attempt	6.56%	15t/8
First Downs / Game	20.1	18/9
3rd Down Pct	38.58%	17/9
4th Down Pct	52.63%	19/9
Red Zone Pct	53.33%	10t/6
Goal to Go%	63.16%	8t/4
Points / Game	23.7	17/9
Point Differential / Game	-0.1	14/6
Yard Differential / Game	-23.6	24/12
SPECIAL TEAMS	No.	Rank (NFL/NFC)
Field Goals Made	85.71%	12t/8
Punt Return Avg	4.9	31/16
Kickoff Return Avg	25	10/8
Punt Coverage Avg	9	20/13
Kickoff Coverage Avg	19.7	4/1
Riekon Coverage nvg	17.7	-1/1



SKINFORMATION

PRONUNCIATION GUIDE

PLAYER PRONUNCIATION GUIDE

Bashaud Breeland Junior Galette** **Pierre Garçon Kedric Golston** Duke Ihenacho** **Kyshoen Jarrett Ricky Jean Francois** Jeron Johnson Frank Kearse Arie Kouandjio Shawn Lauvao** Josh LeRibeus Kory Lichtensteiger** Ty Nsekhe Stephen Paea** **Brandon Scherff** Martrell Spaight** Darrel Young ** Reserve/Injured

BUSH-aud guh-LET Gar-SOAN KEH-drick / GOAL-stun EE-ah-NAH-cho KY-shawn zhon fran-SWAH juh-RON **KEERse** R-ree / KWON-joe Lah-VOW Luh-REE-bus LICK-ten-STY-grr en-SECK-he PIE-yah SCHER-eff SPAYT DUH-rell

iceser ve, injureu

COACHING STAFF PRONUNCIATION GUIDE

Ben Kotwica Dave Ragone Cot-WEE-kuh RUH-goan

A NOTE ON NAMES

Please include suffixes for the names of quarterback Robert Griffin III, running back Silas Redd, Jr. and linebacker Perry Riley, Jr. in first references when possible. In addition, for all text media, please include the cedilla on the "c" in the name of wide receiver Pierre Garçon. On a full keyboard, the ç character can be inserted by holding ALT while typing "0231" on the numpad.

ROSTER SUPERLATIVES


As of Dec. 29:

Tallest Player	Vsekhe (6'8")
Shortest Player Jamison Crowder and Chris Tho	mpson (5'8")
Average Height	6' 1.8"
Heaviest Player Terrance Knight	ton (354 lbs.)
Lightest PlayerDeSean Jacks	son (178 lbs.)
Average Weight	248.1 lbs
Oldest Player	ex Smith (33)
Youngest Player Jamison	Crowder (22)
Average Age	26.5 years

WEEK 17 SCHEDULE

Sunday, January 3	TIME (ET)	TV
NY Jets at Buffalo	1:00 PM	CBS
New England at Miami	1:00 PM	CBS
New Orleans at Atlanta	1:00 PM	FOX
Baltimore at Cincinnati	1:00 PM	CBS
Pittsburgh at Cleveland	1:00 PM	CBS
Jacksonville at Houston	1:00 PM	CBS
Tennessee at Indianapolis	1:00 PM	CBS
Washington at Dallas	1:00 PM	FOX
Philadelphia at NY Giants	1:00 PM	FOX
Detroit at Chicago	1:00 PM	FOX
San Diego at Denver	4:25 PM	CBS
Seattle at Arizona	4:25 PM	FOX
St. Louis at San Francisco	4:25 PM	FOX
Tampa Bay at Carolina	4:25 PM	FOX
Oakland at Kansas City	4:25 PM	CBS
Minnesota at Green Bay	8:30 PM	NBC

2015 MEDIA GUIDE INFORMATION



A digital edition of the 2015 Washington Redskins Media Guide is available for download by directing your browser to <u>http://redskins.lstroundmediagroup.com</u>.

The bookmarked PDF includes:

- Bios for executives, coaches, players and other team personnel
- Rosters and pronunciation guides
- 2014 recap information
- Team history and records
- Information on FedExField, Redskins Park and Training Camp

18

• 2015 media policies and guidelines

The guide is in PDF format and can be viewed with Adobe Acrobat Reader, which can be downloaded for free at **get.adobe.com/reader**.

Furthermore, updated weekly information will be made available throughout the season on the team's online medial portal, located at <u>media.redskins.com</u>.



KIRK COUSINS



Comebacks are nothing new to Kirk Cousins.

As one of Michigan State's most decorated quarterbacks, Cousins became known for signature moments. In his senior season in 2011, Cousins and his Michigan State teammates received "Best Finish of the Year" from the Big Ten Network after Cousins completed a 44-yard Hail Mary with no time remaining to earn a 37-31 win against previously undefeated Wisconsin in one of the most defining images of the 2011 college foot-

ball season. His heroics continued in his final college game, as he threw for 300 yards in the Spartans' 33-30 win against Georgia in the Outback Bowl, leading a touchdown drive in the final two minutes to force overtime in an eventual three-overtime win.

Cousins' perpetuated his late-game feats at the professional level in his rookie season, as he helped deliver in a comeback win vs. the eventual Super Bowl champion Baltimore Ravens during Washington's 2012 NFC East title-winning season. Down eight with less than two minutes remaining, Cousins completed two-of-two passes including an 11-yard touchdown to Pierre Garçon. He followed with a two-point conversion on a quarterback draw, marking the first time in team history that the Redskins had scored a two-point conversion to send a game to overtime. Cousins' performance earned the then-rookie "GMC Never Say Never" honors that week.

But perhaps nothing in Cousins' collegiate career or rookie season could prepare him for the comeback opportunity that awaited him in 2015. In 2014, Cousins started five games before the team turned to other options at quarterback, and he completed the 2015 offseason receiving secondteam reps in practice.

That all changed with the following announcement by Head Coach Jay Gruden on Aug. 31, less than two weeks prior to the team's season opener. "It's Kirk's team," Gruden said.

With that, Cousins' career comeback began, and the late-game the-

atrics soon followed. In Week 4 against the Philadelphia Eagles, he engineered a 15-play, 90-yard drive in 5:39 to complete his first fourth-quarter come-from-behind victory as a starter. Cousins threaded a ball into a tight window to connect with Garçon for a four-yard touchdown with 26 seconds remaining to earn the win.

After the win, Cousins said the hardships of his career were integral in his growth in being able to deliver in that moment.

"I know that that final drive I wasn't capable of doing that when I came into the league as a rookie," Cousins said. "It takes time, it takes failures, it takes learning from experiences and a combination of, I guess it would be three-plus seasons worth of work got me to a point where I was able to make the necessary plays on that drive."

Three weeks later, Cousins' comeback ability helped rewrite the Redskins' record book. Trailing the Tampa Bay Buccaneers, 24-0, late in the second quarter, Cousins accounted for four touchdowns (three passing, one rushing) in leading the Redskins to the largest comeback victory in the franchise's 84-year history.

Cousins completed 33-of-40 passes for 317 yards with three touchdowns and no interceptions, posting the sixth game of 300 passing yards, three passing touchdowns and no interceptions by a Redskins quarterback in a win since the 1970 merger, joining Brad Johnson (Week 4 in 1999), Mark Rypien (Week 11 in 1990 and Week 11 in 1991) and Joe Theismann (Week 1 in 1982 and Week 5 in 1983). The NFC Offensive Player of the Week registered his team-record-tying 33rd completion of the game on a six-yard game-winning touchdown pass to tight end Jordan Reed with 24 seconds remaining.

With his two fourth-quarter comeback wins in October, Cousins became the first quarterback since Drew Bledsoe in December 2005 to throw game-winning touchdown passes with less than 30 seconds remaining twice in a single month, according to the Elias Sports Bureau.



NFL PERFECT PASSER RATINGS

Cousins completed 20-of-25 passes for 324 yards with four touchdowns and no interceptions in Week 10. He posted the 17th perfect passer rating (158.3) by an NFL quarterback since the turn of the century (min. 20 att.)

PERFECT 158.3 PASSER RATINGS SINCE 2000 (NFL, MIN. 20 ATT.):

Date	Player	Team	Opp.	C/A	Yds	TD	Int
11/15/15	Kirk Cousins	Was	NO	20/25	324	4	0
12/28/14	Geno Smith	NYJ	Mia	20/25	358	3	0
12/15/13	Alex Smith	KC	Oak	17/20	287	5	0
11/3/13	Nick Foles	Phi	Oak	22/28	406	7	0
11/25/10	Tom Brady	NE	Det	21/27	341	4	0
11/30/09	Drew Brees	NO	NE	18/23	371	5	0
9/14/08	Kurt Warner	Ari	Mia	19/24	361	3	0
12/20/07	Ben Roethlisberger	Pit	StL	16/20	261	3	0
10/21/07	Tom Brady	NE	Mia	21/25	354	6	0
9/23/07	Donovan McNabb	Phi	Det	21/26	381	4	0
12/14/03	Trent Green	KC	Det	20/25	341	3	0
9/28/03	Peyton Manning	Ind	NO	20/25	314	6	0
12/22/02	Kerry Collins	NYG	Ind	23/29	366	4	0
11/10/02	Peyton Manning	Ind	Phi	18/23	319	3	0
12/23/00	Doug Flutie	Buf	Sea	20/25	366	3	0
10/22/00	Peyton Manning	Ind	NE	16/20	268	3	0
10/1/00	Kurt Warner	StL	SD	24/30	390	4	0

SEASON-OPENING TD STREAKS

Cousins' performance so far in 2015 has marked only the second time since 1960 a Redskins quarterback has opened a season with a touchdown pass in at least each of the team's first 14 games:

Player	Season	Streak
Kirk Cousins	2015	15
Sonny Jurgensen*	1967	14^

- * Pro Football Hall of Famer
- ^ 14-game season



#YOULIKETHAT — MORE ON COUSINS

COMPLETIONS

Cousins is averaging 24.5 completions per game and has shattered Jason Campbell's team record for completions in a season.

PASS COMPLETIONS IN A SEASON (REDSKINS HISTORY):

Player	Season	Comp.	Att.
1. Kirk Cousins	2015	367	528
2. Jason Campbell	2009	327	507
3. Brad Johnson	1999	316	519
4. Jason Campbell	2008	315	506
5. Joe Theismann	1981	293	496
6. Sonny Jurgensen	1967	288	508
7. Joe Theismann	1984	283	477
8. Mark Rypien	1989	280	476
9. Trent Green	1998	278	509
10t. Jay Schroeder	1986	276	541
10t. Joe Theismann	1983	276	459

<u>COMPLETION PERCENTAGE</u> (REDSKINS HISTORY, MIN. 250 ATT.):

Player	Season	Comp.	Att.	Pct.
1. Sammy Baugh	1945	128	182	70.3
2. Kirk Cousins	2015	367	528	69.5
3. Robert Griffin III	2012	258	393	65.6
4. Jason Campbell	2009	327	507	64.5
5. Joe Theismann	1982	161	252	63.9

MAKING HIMSELF AT HOME

Cousins' 117.0 *passer rating in home games leads all qualified NFL quarterbacks this season.*

PASSER RATING AT HOME (NFL, 2015):

Player	Team	Rating	C/A	Pct.	Yds	TD	INT
1. Kirk Cousins	WAS	117.0	192/257	74.7	2,170	16	2
2. Drew Brees	NO	112.5	237/337	70.3	2,853	23	5
3. Russell Wilson	SEA	112.4	163/248	65.7	2,146	17	2
4. Carson Palmer	ARI	108.7	151/232	65.1	2,137	16	5
5. Andy Dalton	CIN	105.2	129/191	67.5	1,589	12	4

With the Redskins' regular season home schedule now concluded, Cousins' 117.0 passer rating in home games this season was the best by a Redskins quarterback since at least 1950, surpassing the 111.8 mark set by Sonny Jurgensen in 1970.

REDSKINS PASSER RATINGS SINCE 1960

In Week 10, Cousins posted the first perfect passer rating by a Redskins quarterback with at least 20 attempts since at least 1960.

<u>REDSKINS SINGLE-GAME PASSER RATINGS SINCE 1960</u> (MIN. 20 ATT.):

Player	Date	Opp.	Rating	C/A	Yds	TD	Int
1. Kirk Cousins	11/15/15	ŃÔ	158.3	20/25	324	4	0
2. Sonny Jurgensen	9/15/68	CHI	149.3	14/21	276	4	0
3. Sonny Jurgensen	10/2/66	PIT	149.2	14/21	262	3	0
4. Mark Brunell	10/23/05	SF	147.9	13/20	252	3	0
5. Brad Johnson	9/24/00	NYG	145.8	14/20	289	2	0

300-YARD PASSING GAMES

Cousins broke a Redskins record with seven 300-yard passing games this season:

<u>300-YARD PASSING GAMES IN A SINGLE SEASON</u> (REDSKINS HISTORY):

Player	Season	Games
1. Kirk Cousins	2015	7
2t. Mark Rypien	1989	5
2t. Joe Schroeder	1986	5
2t. Sonny Jurgensen	1967	5

100.0+ PASSER RATING STREAKS

Cousins posted a passer rating of 100.0 or better in each of the Redskins' five contests across Weeks 12-16, tied for the longest such regular season streak by a Redskins quarterback since 1960:

<u>CONSECUTIVE GAMES WITH 100.0+ PASSER RATING</u> (REDSKINS SINCE 1960):

Player	Season(s)	Games
1t. Kirk Cousins	2015	5*
1t. Robert Griffin III	2012	5
3t. Mark Rypien	1988	4
4t. Jason Campbell	2008	3
4t. Mark Rypien	1991	3
4t. Joe Theismann	1984	3
4t. Joe Theismann	1983	3
4t. Joe Theismann	1982-83	3
4t. Joe Theismann	1981-82	3
4t. Sonny Jurgensen	1972-73	3
4t. Ralph Guglielmi	1960	3

RUSHING TOUCHDOWNS BY QBS

Cousins' five rushing touchdowns in 2015 are the second-most by a quarterback in a single season in team history:

RUSHING TOUCHDOWNS BY A QUARTERBACK IN A SINGLE SEASON (REDSKINS HISTORY):

Player	Season	Rush TD
1. Robert Griffin III	2012	7
2. Kirk Cousins	2015	5
3t. Eddie LeBaron	1955	4
3t. Joe Theismann	1979	4
5t. Seven tied		3

Cousins' five rushing touchdowns this season are tied for second-most in the NFL:

RUSHING TOUCHDOWNS (NFL QUARTERBACKS, 2015):

Player	Team	Rush TD
1. Cam Newton	CAR	8
2t. Kirk Cousins	WAS	5
2t. Jameis Winston	TB	5
4t. Five tied		3





#YOULIKETHAT — MORE ON COUSINS

TALE OF TWO KIRKS

As the Redskins celebrated an NFC East title in the visiting locker room at Lincoln Financial Field in Week 16, several players and coaches reflected on the turning points that made the division championship possible.

Many pointed to the Redskins' 24-point comeback against the Tampa Bay Buccaneers in Week 7, the largest comeback victory in team history. The game and its aftermath gave birth to the "You Like That!" craze that has since swept the nation.

The win against Tampa Bay was the start of a dominant stretch of play by quarterback Kirk Cousins that helped lead the team to the postseason.

"I think we when made that comeback against Tampa Bay, we knew we had something special in that guy," defensive end Chris Baker told local reporters.

KIRK COUSINS 2015 STATS:

Weeks 1-6		Weeks 7-16
2-4	Record	6-3
151/228	Comp/Att	216/300
66.2	Comp. Pct.	72.0
236.7	Yards/Game	285.6
6	Passing TDs	20
8	Interceptions	3
77.4	Passer Rating	115.8
1	300-Yard Games	6
1	Rushing TDs	4
19.5	Team Points Per Game	26.3

COMPLETION PCT. - NFL HISTORY

Cousins' 69.5 *percent passer rating is the eighth-best in a single season in NFL history among qualified passers.*

<u>COMPLETION PERCENTAGE</u> (NFL HISTORY, MIN. 14 ATT. PER TEAM GAME):

Player	Season	Team	Comp.	Att.	Pct.
1. Drew Brees	2011	NO	657	468	71.2
2. Drew Brees	2009	NO	514	363	70.6
3. Ken Anderson	1982	Cin	309	218	70.6
4. Sammy Baugh	1945	Was	182	128	70.3
5. Steve Young	1994	SF	461	324	70.3
6. Joe Montana	1989	SF	386	271	70.2
7. Tony Romo	2014	Dal	435	304	69.9
8. Kirk Cousins	2015	Was	528	367	69.5
9. Philip Rivers	2013	SD	544	378	69.5
10. Brian Griese	2004	TB	336	233	69.3

SINGLE-SEASON TEAM RANKINGS

Kirk Cousins' superb 2015 season has earned him Top 5 single-season rankings in passing yards, passing touchdowns and passer ratings in team history.

<u>PASSING YARDS</u> (SINGLE SEASON, REDSKINS HISTORY):

Player	Season(s)	Yards
1. Jay Schroeder	1986	4,109
2. Brad Johnson	1999	4,005
3. Kirk Cousins	2015	3,990
4. Mark Rypien	1989	3,768
5. Sonny Jurgensen	1967	3,747
6. Joe Theismann	1983	3,714
7. Jason Campbell	2009	3,618
8. Joe Theismann	1981	3,568
9. Mark Rypien	1991	3,564
10. Gus Frerotte	1996	3,453

<u>PASSING TOUCHDOWNS</u> (SINGLE SEASON, REDSKINS HISTORY):

Player	Season(s)	TDs
1. Sonny Jurgensen	1967	31
2. Joe Theismann	1983	29
3t. Sonny Jurgensen	1966	28
3t. Mark Rypien	1991	28
5. Kirk Cousins	2015	26
6. Sammy Baugh	1947	25
7t. Brad Johnson	1999	24
7t. Sonny Jurgensen	1964	24
7t. Joe Theismann	1984	24
10t. Sammy Baugh	1943	23
10t. Mark Brunell	2005	23
10t. Trent Green	1998	23
10t. Sonny Jurgensen	1970	23
10t. Billy Kilmer	1975	23

<u>PASSER RATING</u> (SINGLE SEASON, REDSKINS HISTORY):

Player	Season(s)	Yards
1. Sammy Baugh	1945	109.9
2. Robert Griffin III	2012	102.4
3. Kirk Cousins	2015	99.2
4. Mark Rypien	1991	97.9
5. Joe Theismann	1983	97.0
6. Sammy Baugh	1947	92.0
7. Sonny Jurgensen	1970	91.5
8. Joe Theismann	1982	91.3
9. Brad Johnson	1999	90.0
10. Mark Rypien	1989	88.1



JORDAN REED



Jordan Reed entered the 2015 season as a volatile stock in the eyes of some observers.

The third-year tight end had flashed his talent and ability during his first two seasons in 2013-14, but injuries and a myriad of other factors limited his productivity. But in 2015, Reed's growth stock began surging through the ceiling as he began compiling arguably the greatest season by a tight end in the Redskins' 84-year history.

This season, Reed has posted career highs in receptions (83), receiving yards (907) and touchdowns (11) and ranks among the league leaders in nearly every statistical category among tight ends this season. Pro Bowlers — a distinction for which Reed was relegated to "alternate" status — are denoted below in the rankings with asterisks.

RECEPTIONS (NFL TIGHT ENDS, 2015):

Player	Team	Rec	Games	Rec/G
1. Delanie Walker	Ten	85	14	6.1
2. Jordan Reed	Was	83	13	6.4
3. Greg Olsen**	Car	75	15	5.0
4t. Gary Barnidge	Cle	71	15	4.7
4t. Travis Kelce**	KC	71	15	4.7
4t. Jason Witten	Dal	71	15	4.7

RECEIVING YARDS (NFL TIGHT ENDS, 2015):

Player	Team	Yards
1. Rob Gronkowski**	NE	1,158
2. Greg Olsen**	Car	1,088
3. Delanie Walker	Ten	994
4. Gary Barnidge	Cle	977
5. Jordan Reed	Was	90 7

RECEIVING TOUCHDOWNS (NFL TIGHT ENDS, 2015):

Player	Team	Yards
1. Tyler Eifert**	Cin	12
2t. Jordan Reed	Was	11
2t. Rob Gronkowski**	NE	11
4. Gary Barnidge	Cle	9
5t. Greg Olsen**	Car	7
5t. Richard Rodgers	GB	7

One of Reed's finer performances came in Week 14 against the Chicago Bears, as he posted a then-season-high 120 receiving yards with a touchdown on nine receptions. After helping will to the Redskins to a 24-21 road win, teammates shouted "Pro Bowl!" and "Pay the man!" during Reed's media availability.

Following the performance, Bears Head Coach John Fox said of Reed, "Well, I mean, he is a professional football player. He played tight end well." Redskins offensive captain Trent Williams, a four-time Pro Bowler, was slightly more effusive in his praise.

"As I've said before and said every week, I don't know anybody who can guard that young man," Williams said. "When he's on, he's on, and it's tough to stop. He's the best receiving tight end in the NFL, hands down. I think he's having a Pro Bowl year."

One of the offense's biggest threats came up large on the team's biggest stage in Week 16, as Reed caught nine passes for 129 yards with two touchdown in the team's NFC East division-clinching win against the Philadelphia Eagles. With the performance, Reed broke the team's single-season receiving yardage mark by a tight end (see next page for details). "As I've said before and said every week, I don't know anybody who can guard that young man. When he's on, he's on, and it's tough to stop. He's the best receiving tight end in the NFL, hands down. I think he's having a Pro Bowl year."

> - Four-time Pro Bowl tackle Trent Williams on Jordan Reed, as told to Master Tesfatsion of The Washington Post



"He's an elite tight end. He's the real deal as a receiver." - Quarterback Kirk Cousins on Jordan Reed

WITH OR WITHOUT YOU

Reed's presence as one of the Redskins' most dynamic playmakers is evidenced by the unit's numbers with and without him this season.

REDSKINS OFFENSE, PER GAME TOTALS (2015):

Status (Record)	Pts	Total Yds	Pass Yds	3rd Down %
With Reed (8-5)	24.2	363.8	261.1	44.6
Without Reed (0-2)	19.5	247.5	205.0	33.3





#FEEDREED — MORE ON REED

REDSKINS RECORDS BY TIGHT ENDS

Despite missing two games with an injury, Reed turned in arguably the finest season by a tight end in team history, breaking or challenging team records for a tight end in nearly every single category:

<u>RECEPTIONS IN A SINGLE SEASON</u> (TIGHT ENDS, REDSKINS HISTORY):

Player	Season	Games	Rec.
1t. Jordan Reed	2015	13	83
1t. Chris Cooley	2008	16	83
3. Chris Cooley	2010	16	77
4. Chris Cooley	2005	16	71
5. Jerry Smith	1967	14	67
6. Chris Cooley	2007	16	66
7. Fred Davis	2011	12	59
8. Chris Cooley	2006	16	57
9t. Jerry Smith	1969	14	54
9t. Jerry Smith	1966	14	54

RECEIVING YARDS IN A SINGLE SEASON (TIGHT ENDS, REDSKINS HISTORY):

Player	Season	Games	Yards
1. Jordan Reed	2015	13	907
2t. Chris Cooley	2010	16	849
2t. Chris Cooley	2008	16	849
2t. Jerry Smith	1967	14	849
5. Fred Davis	2011	12	796
6. Chris Cooley	2007	16	786
7. Chris Cooley	2005	16	774
8t. Bill Anderson	1959	11	734
8t. Chris Cooley	2006	16	734
10. Clint Didier	1986	14	691

<u>RECEIVING TOUCHDOWNS IN A SINGLE SEASON</u> (TIGHT ENDS, REDSKINS HISTORY):

Player	Season	Games	TD
1. Jerry Smith	1967	14	12
2. Jordan Reed	2015	13	11
3t. Pat Richter	1968	14	9
3t. Jerry Smith	1969	14	9
3t. Jerry Smith	1970	14	9
6. Chris Cooley	2007	16	8
7t. Chris Cooley	2005	16	7
7t. Jean Fugett	1978	14	7
7t. Jerry Smith	1972	14	7
10t. Bill Anderson	1959	11	6
10t. Chris Cooley	2004	16	6
10t. Chris Cooley	2006	16	6
10t. Fred Davis	2009	16	6
10t. Jean Fugett	1976	12	6
10t. Jerry Smith	1968	13	6
10t. Jerry Smith	1966	14	6



REDSKINS RECEIVING TD RECORD

Reed's 11 receiving touchdowns this year are one shy of the team record of 12, set previously by four different players:

<u>RECEPTIONS IN A SINGLE SEASON</u> (ALL POSITIONS, REDSKINS HISTORY):

Season	TDs
	12
1967	12
1966	12
1952	12
2015	11
1962	11
1991	10
1964	10
	9
	1966 1952 2015 1962 1991

MULTI-TOUCHDOWN GAMES SINCE 1960

Reed's four games with multiple touchdowns this season are tied for the most by a member of the Redskins since 1960. The Redskins are 4-0 this season when Reed catches multiple touchdowns.

<u>GAMES WITH MULTIPLE RECEIVING TOUCHDOWNS</u> (REDSKINS SINCE 1960):

Player	Season	Games
1t. Jordan Reed	2015	4
1t. Bobby Mitchell	1962	4
1t. Jerry Smith	1967	4
4t. Gary Clark	1991	3
4t. Bobby Mitchell	1964	3
4t. Santana Moss	2005	3
4t. Charley Taylor	1966	3
8t. Many players tied		2



THIRD DOWNS

'YOU GET WHAT YOU EMPHASIZE'

In 2014, the Redskins ranked 30th in the NFL in third down conversion percentage (31.5). The Redskins devoted large portions of their offseason efforts to improving on third downs on both sides of the ball.

"I've always believed that you get what you emphasize and I think our coaches went back and looked at last year and said, 'We need to be better on third down. Let's emphasize that," quarterback Kirk Cousins said. "So staring in April when we came back it was a point of emphasis. When you work on something enough and emphasize it, you get the results."

The Redskins have ranked among the Top 10 in the NFL in third down conversion percentage for the majority of the 2015 season and enter Week 17 as one of 14 NFL teams to have converted at least 40 percent of third downs this season.

THIRD DOWN PERCENTAGE (NFL, 2015):

Team	Att.	Conv.	Pct.
1. Arizona Cardinals	186	88	47.3
2. New Orleans Saints	208	98	47.1
3. Atlanta Falcons	215	99	46
4. Seattle Seahawks	198	91	46
5. Cleveland Browns	211	91	43.1
6. Washington Redskins	202	87	43.1
7. San Diego Chargers	213	91	42.7
8. Cincinnati Bengals	192	81	42.2
9. New England Patriots	201	84	41.8
10. Chicago Bears	207	86	41.5
11. New York Jets	218	90	41.3
12. Carolina Panthers	193	79	40.9
13. Tampa Bay Buccaneers	186	76	40.9
14. Oakland Raiders	206	83	40.3

FRANCHISE HISTORICAL CONTEXT

As it currently stands, the Redskins' 43.1 percent third down conversion rate this season would rank among the Top 20 percentages in team history in records available available dating back to 1972.

THIRD DOWN PERCENTAGE (REDSKINS SINCE 1972):

			021//2
Team	Att.	Conv.	Pct.
1. 1991 Redskins	220	111	50.5
2. 1979 Redskins	245	115	46.9
3. 1990 Redskins	221	103	46.6
4. 1984 Redskins	236	107	45.3
5. 1972 Redskins	177	79	44.6
6. 1989 Redskins	240	105	43.8
7. 1988 Redskins	223	97	43.5
8. 1992 Redskins	226	98	43.4
9. 1985 Redskins	247	107	43.3
10. 1981 Redskins	224	97	43.3
11. 2015 Redskins	188	82	43.1
12. 1975 Redskins	200	86	43.0
13. 1997 Redskins	222	94	42.3
14. 1983 Redskins	234	99	42.3
15. 2005 Redskins	230	97	42.2
16. 1986 Redskins	220	92	41.8
17. 1982 Redskins	133	55	41.4
18. 2007 Redskins	226	92	40.7
19. 1995 Redskins	230	93	40.4
20. 2013 Redskins	235	95	40.4

THIRD AND ≤ 6

The Redskins' success on long drives this year has been predicated in part on their success on third downs, particularly on what Head Coach Jay Gruden and Quarterback Kirk Cousins refer to as "Third-and-Manageables." The added importance on staying ahead of the chains on early downs has helped facilitate Washington's turnaround on third downs this season.

Through Week 16, the Redskins are one of the league's best at converting third downs when faced with six or fewer yards to go:

THIRD DOWN, SIX OR FEWER YARDS TO GO (NFL, 2015):

Team	Att.	Conv.	Pct.
1. New Orleans Saints	106	67	63.2
2. San Diego Chargers	108	64	59.3
3. Washington Redskins	107	63	58.9
4. Atlanta Falcons	118	69	58.5
5. Cleveland Browns	101	59	58.4

The No. 1 ranking in that category is buoyed by superlative performances on third-and-medium (4-6 yards to go) and a Top 12 effort on third and short.

THIRD DOWN, 4-6 YARDS TO GO (NFL, 2015):

Team	Att.	Conv.	Pct.
1. New England Patriots	42	24	57.1
2. New Orleans Saints	55	30	54.5
3. San Diego Chargers	50	27	54.0
4. Washington Redskins	54	29	53.7
5. Jacksonville Jaguars	51	26	51.0
6t. Atlanta Falcons	62	31	50.0
6t. Kansas City Chiefs	46	23	50.0
8. New York Jets	51	25	49.0
9. Tennessee Titans	37	18	48.6
10. Tampa Bay Buccaneers	50	23	46.0
11t. Baltimore Ravens	48	22	45.8
11t. Cleveland Browns	48	22	45.8

THIRD DOWN, 1-3 YARDS TO GO (NFL, 2015):

Team	Att.	Conv.	Pct.
1. New Orleans Saints	51	37	72.5
2. Oakland Raiders	53	38	71.7
3. Cleveland Browns	53	37	69.8
4. Philadelphia Eagles	56	39	69.6
5. Atlanta Falcons	56	38	67.9
6. Houston Texans	56	37	66.1
7. Seattle Seahawks	58	38	65.5
8t. Arizona Cardinals	60	39	65.0
8t. Chicago Bears	60	39	65.0
10t. Washington Redskins	53	34	64.2
10t. Carolina Panthers	53	34	64.2
12. San Diego Chargers	58	37	63.8



OFFENSIVE PLAYMAKERS

JAMISON CROWDER

Rookie Jamison Crowder entered his rookie season in 2015 with expectations of assuming the team's role at punt returner, but Crowder rapidly exceeded those limits and earned the team's top slot receiver role and has become one of the team's top weapons on third down.

"We had a penciled-in punt returner job for him, but for him to win the starting inside slot receiver is a testament to him and how quickly he picked it up and his production," Head Coach Jay Gruden said. "When you draft guys, you have high hopes for them, but you never expect them to be this much of a factor this early, especially fourth-fifth rounders."

"He's one of those kids: You can put him in a phone booth and you probably wouldn't get a hand on him."

- Receivers Coach Ike Hilliard to The Washington Post's Liz Clarke on Crowder

Crowder enters Week 16 ranking third among NFL rookies in receptions (54) and sixth in receiving yards (495).

RECEPTIONS BY A ROOKIE (NFL, 2015):

Player	Team	Rec	Yds	TD
1. Amari Cooper	OAK	70	1,050	6
2. Duke Johnson	CLE	57	500	2
3. Jamison Crowder	WAS	54	495	1
4. Stefon Diggs	MIN	51	712	4
5. Tyler Lockett	SEA	49	628	6
6. Javorius Allen	BAL	39	321	2
7. Will Tye	NYG	37	397	2
8. T.J. Yeldon	JAX	36	279	1
9t. Melvin Gordon	SD	33	192	0
9t. David Johnson	ARI	33	423	4

Entering the final game of the regular season, Crowder's 54 receptions rank third in Redskins rookie history, trailing only Redskins legend Gary Clark and Pro Football Hall of Famer Art Monk.

RECEPTIONS BY A ROOKIE (REDSKINS HISTORY):

Player	Season	Rec	Yds	TD
1. Gary Clark	1985	72	926	5
2. Art Monk	1980	58	797	3
3. Jamison Crowder	2015	54	495	1
4. Charley Taylor	1964	53	814	5

Crowder's 54 receptions are second-most by a Redskins rookie through the team's first 15 games in franchise history.

<u>ROOKIE RECEPTIONS THROUGH TEAM'S FIRST 15 GAMES</u> (REDSKINS HISTORY):

Player	Season	Rec	Yds	TD
1. Gary Clark	1985	64	808	4
2. Jamison Crowder	2015	54	495	1
3. Art Monk	1980	53	702	1
4. Charley Taylor	1964^	53	814	5

^ 16-game season adopted in 1978

PIERRE GARÇON

Pierre Garçon has been a primary target for the Washington Redskins on third down since joining the team in 2012. In 57 games with Washington, Redskins quarterbacks have targeted Garçon 123 times on third down, 49 more targets than any of his teammates in that time frame.

Garçon enters Week 17 second in the NFC and tied for third in the NFL in third-down receptions this season.

THIRD DOWN RECEPTIONS (NFL, 2015):

Player	Team	Rec	Yds	TD
1. Antonio Brown	PIT	40	638	3
2. Odell Beckham Jr.	NYG	29	423	2
3t. Pierre Garçon	WAS	28	313	2
3t. DeAndre Hopkins	HOU	28	400	2
5. Brandon Marshall	NYJ	27	367	6
6t. Julio Jones	ATL	26	378	3
6t. Golden Tate	DET	26	267	2
6t. Demaryius Thomas	DEN	26	268	1
9t. Emmanuel Sanders	DEN	25	332	4
9t. Danny Woodhead	SD	25	200	3

In a Week 15 win against the Buffalo Bills that gave the Redskins sole possession of first place in the NFC East, Garçon's effectiveness on third down was critical to two touchdown drives. Facing a third-and-7 at the Buffalo 29, Garçon gained 11 yards, setting up an 18-yard touchdown to Jordan Reed on the following play. Later in the game, on the final play of the third quarter, Garçon converted a third-and-16 with an 18-yard dig route, extending an eventual 13-play touchdown drive that put the Redskins back in command after the Bills had cut a 28-3 lead to 28-17.

In 2013, in the midst of his franchise-record-breaking 113-catch season, Garçon caught 32 receptions on third down, the most by a member of the Redskins since the turn of the century. Garçon is four receptions shy of matching that mark this season.

MATT JONES

The Redskins' bruising rookie running back was drafted in the third round to provide a physical, between-the-tackles presence for the Redskins' rushing attack in 2015. In Week 10 against New Orleans, Jones got to flash his hands and speed in space.

Jones recorded a team-high and career-high 131 receiving yards on three receptions, including a 78-yard catch and run. His 131 receiving yards were the most by a Redskins running back since Dec. 16, 1962 (Dick James, 140 yards). The 78-yard touchdown reception marked the longest by a Redskins running back since Larry Brown on Nov 5, 1972 against the New York Jets (89 yards).

<u>RECEIVING YARDS BY RUNNING BACKS</u> (SINGLE GAMES, REDSKINS SINCE 1950):

<u>Player (Date)</u>	Opp	Rec	Yds	TD
1. Dick James (12/16/62)	PÎT	5	140	2
2. Matt Jones (11/15/15)	NO	3	131	1
3. Kelvin Bryant (12/7/86)	NYG	13	130	1



TAKEAWAYS

COMING IN DROVES

Three weeks into the season, there seemed to be cause for alarm.

After spending the entire offseason emphasizing the importance of turnovers, Defensive Coordinator Joe Barry's unit had produced only one takeaway through the Redskins' first three games, tied with Jacksonville for the fewest in the NFL.

TAKEAWAYS (WEEKS 1-3):

Team	No.
1. New York Jets	11
26t. Houston Texans	2
26t. Miami Dolphins	2
26t. Pittsburgh Steelers	2
26t. San Francisco 49ers	2
31t. Jacksonville Jaguars	1
31t. Washington Redskins	1
26t. Miami Dolphins 26t. Pittsburgh Steelers 26t. San Francisco 49ers 31t. Jacksonville Jaguars	2 2 2

Though patience isn't exactly part of the "Compete. Physical. Finish." mission statement that Barry has created for his unit, it is exactly what he practiced. Asked after Week 3 about the team's inability to procure take-aways, Barry — who adamantly calls the statistic "takeaways" instead of "turnovers" — said he knew they would come in bunches.

"I'm a firm believer too that takeaways come in droves," Barry said. "You don't know when they're going to happen, you don't know when they're going to come. But it's something that we preach every single day."

In the 12 games following those comments, the Redskins have recorded 22 takeaways, tied for fifth-most in the NFL in that time frame.

TAKEAWAYS (WEEKS 4-16):

Team	No.
1. Carolina Panthers	30
2. Arizona Cardinals	26
3. Kansas City Chiefs	25
4. Pittsburgh Steelers	24
5t. Washington Redskins	22
5t. St. Louis Rams	22
7. Indianapolis Colts	21
8t. Cincinnati Bengals	20
8t. New York Giants	20
10t. Houston Texans	19
10t. Oakland Raiders	19

Prior to a zero-takeaway day at Carolina in Week 11, the Redskins' 13 takeaways across Weeks 4-10 marked the first time the franchise had posted 13 takeaways in a six-game span since Weeks 2-7 of the 2012 season.

The Redskins registered three takeaways against the Falcons in Week 5 and Jets in Week 6, posting consecutive three-takeaway games for the first time since Weeks 12-13 last season. All three takeaways against the Jets came in the first half, marking the unit's first three-takeaway first half since Week 13 of the 2014 season at Indianapolis. The Redskins added back-toback three-takeaway games again in Weeks 12-13 this season, picking off Giants quarterback Eli Manning three times and stripping the Cowboys three times a week later.

In Weeks 5-6, the Redskins recorded multiple takeaways in three consecutive games from Weeks 4-6 for the first time since accomplishing the feat in Weeks 15-17 of the 2013 season.

With two takeaways against the Saints in Week 10, the Redskins posted their sixth straight contest with at least one takeaway for the first time in a single season since Weeks 12-17 of the 2013 season.

BASHAUD BREELAND

The Redskins believed they found a gem in the fourth round of the 2014 NFL Draft when they selected cornerback Bashaud Breeland out of Clemson. He rewarded their faith as a rookie last year, leading the team with two interceptions and starting 15 games the third-most by a Redskins rookie cornerback in team history behind only Champ Bailey (16 in 1999) and Pro Football Hall of Famer Darrell Green (16 in 1983).

This year, the signing of Chris Culliver and the return of DeAngelo Hall from injury was supposed to allow Breeland to flourish in nickel role, but various injuries to the Redskins' secondary have once again thrust him into a starting role in 2015. Since returning from a Week 1 suspension, Breeland has compiled 77 tackles (56 solo), a team- and career-high 15 passes defensed, two interceptions, three forced fumbles and two fumble recoveries in 14 games, including a Week 9 contest in which he was limited by injury.

In Week 5, Breeland posted four passes defensed and his first interception of the season, playing a key role in helping limit Falcons receiver Julio Jones to only five receptions and no receiving touchdowns. A week later, Breeland turned in a career day, recording an interception, forced fumble and a career-high two fumble recoveries to become only the fifth NFL player since the turn of the century to record two fumble recoveries and an interception in a single game.

<u>1 INT, 2 FR IN A SINGLE GAME</u> (NFL SINCE 2000):

Date	Player	Game	INT	FR
10/18/2015	Bashaud Breeland*	WAS/NYJ	1	2
9/21/2015	Darrelle Revis	NYJ/IND	1	2
12/23/2012	Reshad Jones	MIA/BUF	1	2
11/22/2012	Steve Gregory*	NE/NYJ	1	2
9/8/2002	Shawn Barber	PHI/TEN	1	2

*Accomplished feat in first half

With his Week 6 pick, Breeland became the first member of the Redskins record an interception in consecutive games since London Fletcher did so in three straight games across Weeks 14-16 of the 2012 season.

However, Breeland's biggest play of the season may not have even ended with the ball in his hands. In Week 7 against the Tampa Bay Buccaners, the Redskins had fought back from a 24-0 deficit to pull within three points. On a first down with slightly more than four minutes remaining, Tampa Bay running back Doug Martin broke free down the right sideline with a clear path to a game-clinching touchdown. Breeland — coming from the opposite side of the field — was able to push Martin out-of-bounds after 49 yards at the Washington 5 for a touchdown-saving stop.

Breeland injured his hamstring with the monstrous effort, but the Redskins' defense responded by holding the Buccaneers to a field goal on the drive, allowing the Washington offense to drive down the field and score a touchdown to complete the largest comeback in franchise history.

After the game, Head Coach Jay Gruden noted the importance of Breeland's stop in the midst of the second-year cornerback's career-high 13-tackle day.

"At the end of the day, they score there, the game's over. That shows what kind of guy he is," Gruden said. "I talk about Breeland being an ultimate competitor. If he takes that one play off, or one instance and they go up by 10, the game's over, most likely. And he hustled, got them down at the five. We got a big stop, held a field goal, we go down and score."



TRENDING

LONG SCORING DRIVES

The Redskins' 59 scoring drives this season have averaged 8.71 plays, 61.8 yards and 4:13 of possession. Washington's average scoring drive length ranks among the tops in the NFL in terms of both time and average number of plays.

AVG. TIME PER SCORING DRIVE (NFL, 2015):

Team	Avg. Time Per Scoring Drive
1t. Dallas Cowboys	4:19
1t. Atlanta Falcons	4:19
3. Cleveland Browns	4:18
4. Washington Redskins	4:13
5. San Diego Chargers	4:00

AVG. PLAYS PER SCORING DRIVE (NFL, 2015):

Team	Avg. Plays Per Scoring Drive
1. Atlanta Falcons	9.32
2. San Diego Chargers	9.29
3. Cleveland Browns	8.82
4. Washington Redskins	8.71
5. Dallas Cowboys	8.63

From the second quarter of the Redskins' Week 2 win vs. St. Louis through the first half of Washington's Week 4 win vs. Philadelphia, the Redskins posted eight consecutive scoring drives of 10 plays or more. That streak was snapped when the Redskins scored on a nine-play drive in the third quarter against the Eagles.

Per the Elias Sports Bureau, prior to the Redskins, the most recent NFL team to record eight consecutive scoring drives lasting 10 plays or more came in 2007 when the Indianapolis Colts recorded a streak of nine such drives.

In Week 10, the Redskins scored on eight of their 10 drives. During the game, the Redskins scored on six consecutive drives. According to the Elias Sports Bureau, the last time the Redskins had scored on six consecutive drives in a single game was on Dec. 30, 2001.

MAINTAINING DRIVES

Even on non-scoring drives, the Redskins are maintaining possession and putting together long drives. The Redskins rank in the Top 10 in the NFL in 10-play drives.

<u>10-PLAY DRIVES (NFL, 2015):</u>

Team	10-Play Drives
1. Atlanta Falcons	40
2. New Orleans Saints	33
3. San Diego Chargers	32
4t. Washington Redskins	30
4t . Chicago Bears	30
6t. Seattle Seahawks	29
7. Tampa Bay Buccaneers	28
8t. Dallas Cowboys	27
8t. Detroit Lions	27
8t. New England Patriots	27
8t. Philadelphia Eagles	27

UP FOR GRABS

Parity has been a topic de jour in the National Football League in recent years, and the league-wide trends provide the evidence.

Each year since the 12-team playoff format was adopted in 1990, at least four teams have qualified for the playoffs after missing the postseason the year before.

No division has seen more turnover at the top in the last four years than the NFC East. Entering 2015, the division the Redskins call home was the only division in the NFL to have had all four teams earn a division title in the last four seasons. With their division title in 2015, the Redskins became the first NFC East team to win two division titles in the last five years.

DIVISION CHAMPIONS, 2011-14

NFC E	AST	AFC E	AST
2014	Dallas Cowboys	2014	New England Patriots
2013	Philadelphia Eagles	2013	New England Patriots
2012	Washington Redskins	2012	New England Patriots
2011	New York Giants	2011	New England Patriots
NFC N	ORTH	AFC N	ORTH
2014	Green Bay Packers	2014	Pittsburgh Steelers
2013	Green Bay Packers	2013	Cincinnati Bengals
2012	Green Bay Packers	2012	Baltimore Ravens
2011	Green Bay Packers	2011	Baltimore Ravens
NFC S	OUTH	AFC S	OUTH
2014	Carolina Panthers	2014	Indianapolis Colts
2013	Carolina Panthers	2013	Indianapolis Colts
2012	Atlanta Falcons	2012	Houston Texans
2011	New Orleans Saints	2011	Houston Texans
NFC W	/FST	AFC V	VEST
2014	Seattle Seahawks	2014	Denver Broncos
2013	Seattle Seahawks	2013	Denver Broncos
2013	San Francisco 49ers	2012	Denver Broncos
2012	San Francisco 49ers	2011	Denver Broncos

HOME COOKING

With victories in five straight contests at FedExField across Weeks 2-12, the Redskins' home winning streak tied for the third-longest in the NFL this season.

LONGEST HOME WINNING STREAKS (2015 REGULAR SEASON^):

Team	Streak
Carolina Panthers	Won 7*
New England Patriots	Won 6
Washington Redskins	Won 5
Kansas City Chiefs	Won 5*
Arizona Cardinals	Won 4*
Cincinnati Bengals	Won 4
Green Bay Packers	Won 4
Minnesota Vikings	Won 4
Pittsburgh Steelers	Won 4*

^ Regular season/postseason games from previous years not included * Active streak



A NEW BREED

The Redskins' heritage at offensive line runs deep in team lore, dating back to the beloved "Hogs" in the 1980s and 1990s. Their legacy instilled an appreciation for football's oft-anonymous workers in Redskins fans, and since that era of dominant line play, Redskins fans have called for a return of that identity. Whather the offensive line can or should recurrect the

Whether the offensive line can or should resurrect the "Hogs" nickname is a matter of debate, but what is not up for debate is the team's commitment to trying to create the next era

of outstanding offensive line play in Washington.

When General Manager Scot McCloughan joined the Redskins in January 2015, he spoke of a desire to create a football team with a big, physical identity. To that end, McCloughan made two large offseason moves — one in scope and one in size.

The first move may loom largest, as on Jan. 15, exactly one week after taking the General Manager job, McCloughan named Bill Callahan as Offensive Line Coach. Three months later, McCloughan and Callahan made another big move, drafting behemoth 6-foot-5 Outland Trophy winner Brandon Scherff with the No. 5 overall pick.

Scherff, now the starting right guard, has paired with second-year tackle Morgan Moses to form a right side of the offensive line that the Redskins hope to feature for years to come.

"When it's all said and done, they've got the size, they've got the strength, they've got the footwork to be great offensive linemen," Head Coach Jay Gruden said of the duo.

Among the pieces already in place upon Callahan and Scherff's arrival in 2015 was one of the game's elite left tackles — Trent Williams. In August, the Redskins rewarded Williams with a lucrative contract extension that made him the game's highest-paid offensive tackle.

Williams, a four-time Pro Bowler, has blossomed since being selected with the No. 4 overall pick in the 2010 NFL Draft. The Redskins' offensive captain nicknamed "Silverback" is often described as a freak athlete, an imposing 337-pounder who recorded a 34.5-inch vertical and 4.87 40yard dash at the 2010 NFL Combine. His breathtaking combination of size, speed and strength often leaves coaches, teammates and observers in awe.

"He's a giant of a man plus he's got the feet of a ballerina." - Head Coach Jay Gruden on Trent Williams

"Yeah, that's blessed," Gruden said in 2014. "You can't teach what Trent Williams has. He's a giant of a man plus he's got the feet of a ballerina, so that is genetics right there at its finest."

Williams has continued a tradition of strong left tackle play in Washington this century. Between Williams (2012-14) and former Redskins great Chris Samuels (2001-02, 05-08), Redskins left tackles have been selected to eight of the last 11 Pro Bowls.

From 2012-14, the group was one of the league's top units in the running game, posting 6,564 rushing yards in that time frame, third-most in the NFL. In 2015, it has been in pass protection where they have shined the most, as they currently sit fifth in the NFC and tied for seventh in the NFL in fewest sacks allowed.

SACKS ALLOWED (NFC, 2015):

Team	Sacks	Yards Lost
1. St. Louis Rams	18	126
2t. Arizona Cardinals	25	151
2t. New York Giants	25	149
2t. Tampa Bay Buccaneers	25	174
5. Washington Redskins	26	186

"We're trying to emulate that and trying to carry on that tradition here and trying to live up to the standards that they've established."

- Offensive Line Coach Bill Callahan on The Hogs

BILL CALLAHAN

Bill Callahan knows all about "Boss Hog."

Joe Bugel, known colloquially as "Boss Hog," spent three decades in the NFL helping shape some of the most iconic offensive lines in football, creating Washington's beloved "Hogs" and helping pave the way to glory for the Redskins in the 1980s and 1990s.



It's a legacy that Bill Callahan, already one of the most esteemed offensive line teachers in the game today, admires and hopes to emulate.

"I've always admired what Joe Bugel has done," Callahan said during the offseason. "He had a great reputation then as he does now and he's just been kind of a mentor in a lot of ways watching his film and watching what he's done with players over the years."

In a sense, the identities and legacies of Callahan and the Redskins parallel one another. Both boast impressive histories of strong offensive line play, and both want to take cues from the franchise's past to perpetuate the tradition of great trench play in Washington.

"No single offseason transaction may impact this franchise more than the hiring of Callahan away from the rival Dallas Cowboys," *Washington Times* columnist Thom Loverro wrote in August. "Credited with being the architect of the Cowboys' impressive rushing offense last season, Callahan is being heralded as the savior who can return this team to the days that this fan base has longed for — running the ball down the throats of opponents with a group of big offensive linemen."

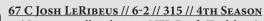
THE LINEUP

71 LT TRENT WILLIAMS // 6-5 // 337 // 6TH SEASON

- No. 4 overall pick, 2010 NFL Draft (Redskins)
- Four-time Pro Bowl selection (2012-14 seasons)
- No. 47 on NFL Network's "Top 100 Players of 2015"

61 LG Spencer Long // 6-5 // 311 // 2nd Season

- No. 78 overall pick, 2014 NFL Draft (Redskins)
- Replaced injured LG Shawn Lauvao in Week 4
- Former Nebraska walk-on and Academic All-American



- No. 71 overall pick, 2012 NFL Draft (Redskins)
- Playing in place of injured C Kory Lichtensteiger
- Converted from guard in 2015 offseason

75 RG Brandon Scherff // 6-5 // 319 // Rookie

- No. 5 overall pick, 2015 NFL Draft (Redskins)
- First pick of the Scot McCloughan era in WAS
- 2014 Outland Trophy winner

76 RT Morgan Moses // 6-6 // 318 // 2nd Season

- No. 66 overall pick, 2014 NFL Draft (Redskins)
- Earned starting RT job during training camp in 2015
- Native of Richmond, Va., where Redskins hold camp





PASS PROTECTION

ONE-YEAR TURNAROUND

Entering Week 17, the Redskins have shaved 32 sacks off their total from a season ago. The team's largest single-season turnaround in sacks came in 1999 (-30).

LARGEST YEAR-TO-YEAR DIFFERENTIAL (SACKS ALLOWED, REDSKINS SINCE 1982):

Team	Sacks All.	Previous Year	Differential
** 2015 Redskins	26	58	-32
1. 1999 Redskins	31	61	-30
2. 1986 Redskins	28	52	-24
3. 1994 Redskins	21	40	-19
4. 1996 Redskins	22	36	-14
5. 1991 Redskins	9	22	-13
6. 2006 Redskins	19	31	-12
7. 2012 Redskins	33	41	-8
8. 2005 Redskins	31	38	-7
9t. 2011 Redskins	41	46	-5
9t. 2004 Redskins	38	43	-5

** One regular season game remaining

SACKS THROUGH 14 GAMES

The Redskins have allowed only 26 sacks this season, their fewest allowed through 15 games since 2007 and tied for the third-fewest in the last 20 years.

<u>SACKS ALLOWED THROUGH 15 GAMES</u> (REDSKINS, LAST 20 YEARS):

Team	Sacks	Yards Lost
2015 Redskins	26	186
2014 Redskins	55	387
2013 Redskins	40	297
2012 Redskins	32	231
2011 Redskins	40	276
2010 Redskins	44	330
2009 Redskins	45	301
2008 Redskins	37	253
2007 Redskins	26	138
2006 Redskins	18	144
2005 Redskins	30	227
2004 Redskins	35	227
2003 Redskins	38	249
2002 Redskins	37	261
2001 Redskins	38	229
2000 Redskins	30	229
1999 Redskins	29	177
1998 Redskins	60	388
1997 Redskins	31	181
1996 Redskins	19	114



GAMES WITH 0-1 SACKS ALLOWED

The Redskins have allowed one sack or fewer in nine games, tied for second-most in the NFL this season.

GAMES WITH ONE OR FEWER SACKS ALLOWED (NFL, 2015):

Team	Games
1. St. Louis Rams	10
2t. Washington Redskins	9
2t. Baltimore Ravens	9
2t. New York Jets	9
5t. Houston Texans	8
5t. Philadelphia Eagles	8
5t. Tampa Bay Buccaneers	8

The Redskins' nine games allowing one sack or fewer are tied for the fifth-most in team history through the first 15 games of a season.

<u>GAMES WITH ONE OR FEWER SACKS ALLOWED</u> (REDSKINS THROUGH 15 GAMES SINCE 1982):

Team	Games
1. 1991 Redskins	14
2. 2006 Redskins	11
3t. 1989 Redskins	10
3t. 1994 Redskins	10
5t. 2015 Redskins	9
5t. 1990 Redskins	9
5t. 1986 Redskins	9
8t. 1987 Redskins	8
8t. 1992 Redskins	8
8t. 1983 Redskins	8
8t. 1988 Redskins	8
8t. 1996 Redskins	8



CAPITAL PUNISHMENT

Leave it to the man nicknamed "Pot Roast" to try to christen a new moniker for the defensive line.

The Redskins entered the 2015 season with seven defensive linemen, only two of whom (Kedric Golston and Chris Baker) predated the arrival of Head Coach Jay Gruden in 2014. During Gruden's first offseason, the team made a splash in luring defensive end Jason Hatcher from the division rival Cowboys.

A year later, the Redskins added three defensive linemen with proven NFL pedigrees in nose tackle Terrance "Pot Roast" Knighton and defensive ends Stephen Paea and Ricky Jean Francois.

The turnover at the position has brought instant chemistry to the defensive line meeting room, and with it, a proposed nickname.

"We have a very silly group chat, the D-line room," Knighton said during training camp. "I told the group I was going on *SportsNation*. I was like, 'Give me a name, somebody give me a name. Something to get people riled up about, get the fans into it.' One of the guys texts 'Capital Punishment.'

"I can't really tell you who really did it, but right now, we'll just say [Jason] Hatcher came up with it. He can't get any credit for it yet. But for right now, we're just going to give the credit to Hatch."

The group has been nearly inseparable throughout the offseason and into the 2015 regular season. In Week 2, the group debuted its newest sign of solidarity when its members both arrived at and departed from FedEx-Field wearing customized Washington Nationals jerseys featuring their nicknames and numbers: "Pot Roast" for Knighton, "Hatch" for Hatcher, "Big Ked" for Golston, "Bravo" for Paea, "Swaggy" for Baker and "Freak" for Jean Francois.

"It's camaraderie, man," Knighton said. "We love each other, we hang out a lot," he explained. "You gotta be [a tight-knit group], especially the D-line. You gotta play together. We've got a lot of veterans in the room. Obviously, we're all veterans. I always tell Hatch we gotta keep him young. This is part of it."

While the nicknames and showings of togetherness make for great social media fodder, it's the unit's on-field performance and sheer depth that is the source of Head Coach Jay Gruden's excitement.

"That's what I like about our D-Line. I feel like we can keep them fresh and rotate them in there to make sure they all get a crack at it. We're like a tag-team wrestling match, man. One guy goes out, we'll tag one off and he'll come in and wreak some havoc," Gruden said. "I feel really good about our rotation. Whether it is five guys or six guys, we haven't decided yet. They've all proven worthy of being in the lineup."

"That's what I like about our D-Line. I feel like we can keep them fresh and rotate them in there to make sure they all get a crack at it. We're like a tag-team wrestling match, man. One guy goes out, we'll tag one off and he'll come in and wreak some havoc."

- Head Coach Jay Gruden on Sept. 10

The line has often stepped up when needed most. The Redskins have forced third-and-one or fourth-and-one on 25 occasions this year and have allowed only 12 first downs in those opportuntities, second-best in the NFL.

OPPONENT 3RD-/4TH-AND-ONE PERCENTAGE (NFL, 2015):

Att.	Conv.	Pct.
25	11	44.0
25	12	48.0
26	13	50.0
37	20	54.1
	25 25 26	25 11 25 12 26 13



ABOVE: Members of the Redskins' defensive line pose for a file photo during training camp in 2015. The group, since whittled down for the team's regular season roster, has had instant camaraderie and instant results in 2015.

BELOW: Redskins defensive linemen each wore customized Washington Nationals baseball jerseys to and from the team's Week 2 win against the St. Louis Rams as a sign of solidarity with each other and with the D.C. sports scene. (Hatcher and Jean Francois photos courtesy Alex Parker, WJLA)





ALFRED MORRIS

Away from football, running back Alfred Morris might be best known for his beloved car — a 1991 Mazda 626 he affectionately names "Bentley." Mazda volunteered 275 hours of work over four months to restore Morris' famous ride, which he bought from his pastor for \$2 in college.

It's been Morris himself that's run like an old classic since he entered the league in 2012. Morris was one of the engines that drove the Redskins to their first team rushing title since 1933 in 2012 and has continued to drive the Redskins' offense ever since.

Morris' 3,962 rushing yards across his first three seasons placed him among elite company in NFL history. His rushing total in his first three years was the 13th-most in league history, grouping him in a Top 15 that includes five current Pro Football Hall of Famers and several others sure to merit inclusion when eligible.

RUSHING YARDS (FIRST THREE SEASONS, NFL HISTORY):

Player	Seasons	Yds.
1. Éric Dickerson*	1983-85	5,147
2. Earl Campbell*	1978-80	5,081
3. Jamal Lewis	2000-03	4,757
4. Chris Johnson	2008-10	4,598
5. LaDainian Tomlinson	2001-03	4,564
6. Adrian Peterson	2007-09	4,484
7. Clinton Portis	2002-04	4,414
8. Terrell Davis	1995-97	4,405
9. Ottis Anderson	1979-81	4,333
10. Barry Sanders*	1989-91	4,322
11. Emmitt Smith*	1990-92	4,213
12. Eddie George	1996-98	4,061
13. Alfred Morris	2012-14	3,962
14. Edgerrin James	1999-2001	3,924
15. Walter Payton*	1975-77	3,921

*Pro Football Hall of Famer

Morris was one of five backs to post 1,000 rushing yards in all three seasons from 2012-14 (Jamaal Charles, Matt Forte, Frank Gore and Marshawn Lynch). Morris' 4,613 rushing yards since 2012 are fourth-most in the league.

MOST RUSHING YARDS SINCE 2012 (NFL):

Player	Team(s)	Yards
1. Adrian Peterson	MIN	4,856
2. LeSean McCoy	PHI/BUF	4,661
3. Alfred Morris	WAS	4,613
4. Marshawn Lynch	SEA	4,570

During the 2014 season, Morris cracked the franchise's Top 10 in both rushing yards and rushing touchdowns.

CAREER RUSHING TOUCHDOWNS (REDSKINS HISTORY):

Player	Seasons	Rush TD
1. John Riggins	1976-85 (9)	79
 6. George Rogers 7. Alfred Morris	1985-87 (3) 2012-15 (4)	31 29
8. Earnest Byner	1989-93 (5)	25
9. Cliff Battles	1932-37 (6)	23

RUSHING YARDS (REDSKINS HISTORY)

Alfred Morris' 4,613 rushing yards are the fifth-most in Redskins history.

Player	Seasons	Yds.	Att.
1. John Riggins	1976-85	7,472	1,988
2. Clinton Portis	2004-10	6,824	1,667
3. Larry Brown	1969-76	5,875	1,530
4. Stephen Davis	1996-2002	5,790	1,383
5. Alfred Morris	2012-15	4,613	1,059
6. Terry Allen	1995-98	4,086	1,043
7. Earnest Byner	1989-93	3,950	990

RUSHING AVG. (REDSKINS HISTORY)

Alfred Morris surpassed the 750-attempt mark in 2014, qualifying him as the team's all-time leader in rushing average.

Seasons	Avg.	Att.	Yds.
2012-15	4.36	1,059	4,613
996-2002	4.19	1,383	5,790
1932-37	4.18	839	3,511
2004-10	4.09	1,667	6,824
2002-09	4.09	776	3,176
	2012-15 1996-2002 1932-37 2004-10	2012-154.36.996-20024.191932-374.182004-104.09	2012-154.361,059.996-20024.191,3831932-374.188392004-104.091,667

Minimum 750 attempts

100-YARD GAMES (REDSKINS HISTORY)

Alfred Morris' 12 career 100-yard rushing games are tied for fifth-most in Redskins history.

Player	100-Yard Games
1. Clinton Portis	26
2. John Riggins	25
3. Larry Brown	21
4. Stephen Davis	19
5t. Alfred Morris	12
5t. Three others tied	12

RHYTHM RUNNER

The Redskins frequently emphasize their desire to get Alfred Morris into a rhythm.

"He's a guy that needs... carries to get lathered up," Running Backs Coach Randy Jordan told Liz Clarke of the *Washington Post*. "He is one of those throwbacks. You get to carry number 14, 15, 16, 17, and there's a big discrepancy [in the gains] between those carries and the first 10 carries."

The rationale is borne out by the numbers. Since entering the league in 2012, No. 46 has been elite on carries 11-15.

RUSHING YARDS SINCE 2012,
GAME CARRIES 11-15:

Player	Att.	Yds.	Avg.
1. Alfred Morris	242	1207	4.99
2. Adrian Peterson	200	1138	5.69
3. Jamaal Charles	183	1,128	6.16
4. Frank Gore	240	1071	4.46
5. Marshawn Lynch	231	1,061	4.59

31



DESEAN JACKSON

DeSean Jackson's reality show *DeSean Jackson: Home Team* premiered on BET in July, aiming to highlight what one entertainment publication called "the star receiver and the women who run his life."

Jackson returns for his second season in Washington in 2015 after an electrifying debut campaign with his new "home team" in burgundy and gold. Though perhaps diminu-

tive in size, there was nothing small about his performance in 2014, as the Cal product posted team highs in receiving yards (1,169) and receiving touchdowns (six) on 56 receptions.

In the process, Jackson finished the season with an NFL-best average of 20.9 yards per reception, the fifth-best mark in team history. He became the first member of the Redskins to finish a season as the NFL leader in yards per reception since Henry Ellard (19.5 in 1996) and was the fourth player in team history to accomplish the feat (Ellard in 1996, Jim Podoley in 1957 and Hugh Taylor in 1950).

But for the newly minted reality television star, Jackson isn't without a flair for the dramatic storyline. The Redskins knew first-hand what kind of playmaking ability Jackson possessed prior to signing him in 2014. In six years as a Philadelphia Eagle, he caught 32 passes for 572 yards (17.9 avg.) with five receiving touchdowns, his most receiving touchdowns against any opponent, in 11 games against Washington.

Jackson's explosiveness and flair for the dramatic took center stage in his return to Philadelphia in Week 3 last season. Despite being listed as questionable after suffering an injury to his AC joint a week earlier, Jackson played and played spectacularly in his debut against the Eagles, posting 117 receiving yards on five receptions including an 81-yard touchdown on a bomb in his return.

That kind of explosiveness that has turned heads for Jackson's entire career since he entered the league in 2008. Jackson leads the NFL in receptions of 50-plus yards (33) and total touchdowns of 50-plus yards (24) in that timeframe.

"The guy gets downfield and can adjust to the ball like nobody else," Head Coach Jay Gruden said.

"When that ball is in the air, I'm going to track it down. I've practiced a long time, a lot of hours, many weeks, many days doing that."

- Wide receiver DeSean Jackson

Jackson had another shot at his former team in Week 16 last year, adding 126 yards on four receptions in a 27-24 Redskins win. For the year, he finished with nine receptions for 243 yards in two games against the Eagles, his most in each category against any opponent last season.

But despite his performance and the win that spoiled his former team's playoff hopes, Jackson's perspective remained in place.

"Honestly, it's a great team win overall," Jackson said. "For us to come out on top like that, that's a great one. I give a shout out to all my boys in the locker room."

Last season, Jackson became the fifth member of the Redskins to post 1,000 receiving yards in his first season in Washington, joining Bobby Mitchell in 1962, Henry Ellard in 1994, Laveranues Coles in 2003 and Santana Moss in 2005. He led the NFL with eight receptions of 50-plus yards in 2014, pushing his NFL-best total of career receptions of 50-plus yards since entering the league to 30.

"He's starting to open up a little bit, and people have a lot of respect for him as a football player obviously for what he does when the lights are on," Gruden said last season.



DIALING LONG DISTANCE

No NFL player has more total touchdowns covering 50+ yards than DeSean Jackson since 2008:

Player	2015 Team	50+ Yard TD
1. DESEAN JACKSON	WAS	24
2t. Chris Johnson	ARI	14
2t. Jordy Nelson	GB	14
4. Calvin Johnson	DET	13

YARDS PER RECEPTION

DeSean Jackson's 17.7 yards per reception since entering the NFL in 2008 is the most among players with at least 300 catches:

Player	2015 Team	Avg.
1. DESEAN JACKSON	WAS	17.7
2. Vincent Jackson	TB	17.1
3. Calvin Johnson	DET	15.9
4. Jordy Nelson	GB	15.3
5. Mike Wallace	MIN	15.2

DEEP THREAT

No NFL player has more receptions of 50+ yards than DeSean Jackson since 2008:

Player	2015 Team	50+ Yard Rec
1. DESEAN JACKSON	WAS	33
2. Calvin Johnson	DET	23
3. Jordy Nelson	GB	19
4t. A.J. Green	CIN	18
4t. Mike Wallace	MIN	18





NO. 11 BY THE NUMBERS



50-YARD RECEPTIONS

DeSean Jackson's 33 receptions of 50 yards or more since entering the league in 2008 are the most in the NFL. Provided below are each of Jackson's 33 career receptions of 50-plus yards.

Date	Opponent	Quarterback	Yards
12/12/2010	Cowboys	Michael Vick	91t
11/15/2010	Redskins	Michael Vick	88t
9/21/2014	Eagles	Kirk Cousins	81t
12/20/2015	Bills	Kirk Cousins	77t
11/5/2012	Saints	Michael Vick	77t
9/20/2009	Saints	Kevin Kolb	71t
12/28/2014	Cowboys	Robert Griffin III	69t
10/12/2014	Cardinals	Kirk Cousins	64t
9/27/2009	Chiefs	Kevin Kolb	64t
11/29/2015	Giants	Kirk Cousins	63t
1/1/2012	Redskins	Michael Vick	62t
9/15/2013	Chargers	Michael Vick	61t
10/2/2011	49ers	Michael Vick	61
9/26/2010	Jaguars	Michael Vick	61t
10/6/2014	Seahawks	Kirk Cousins	60t
12/12/2010	Cowboys	Michael Vick	60
12/13/2009	Giants	Donovan McNabb	60t
9/15/2008	Cowboys	Donovan McNabb	60
11/3/2013	Raiders	Nick Foles	59
12/20/2009	49ers	Donovan McNabb	59
11/7/2010	Colts	Michael Vick	58
10/6/2014	Seahawks	Kirk Cousins	57
10/26/2009	Redskins	Donovan McNabb	57t
11/22/2015	Panthers	Kirk Cousins	56t
11/2/2014	Vikings	Robert Griffin III	56
10/6/2013	Giants	Michael Vick	56
12/20/2014	Eagles	Robert Griffin III	55
11/10/2013	Packers	Nick Foles	55t
11/1/2009	Giants	Donovan McNabb	54t
9/19/2010	Lions	Michael Vick	53
12/20/2014	Eagles	Robert Griffin III	51
12/15/2013	Vikings	Nick Foles	51
10/18/2009	Raiders	Donovan McNabb	51

"The guy is playing at a level that I haven't been around. The guy gets downfield and can adjust to the ball like nobody else."

> - Head Coach Jay Gruden on DeSean Jackson during the 2014 season

60-YARD TOUCHDOWNS

DeSean Jackson's 20 total touchdowns of 60 yards or more are tied for third-most in NFL history.

Player	Team(s)	60+ Yard TD
1. Jerry Rice	SF	23
2. Devin Hester	CHI/ATL	21
3t. DeSean Jackson	PHI/WAS	20
3t. Bobby Mitchell	CLE/WAS	20
4t. Lance Alworth	SD	19

Note: Teams listed are only ones for which the listed player recorded at least one 60-yard touchdown.

50-YARD TOUCHDOWNS SINCE 1970

DeSean Jackson is one of 10 players to record at least 20 total touchdowns covering 50 yards or more since the 1970 merger.

Player	Team(s)	50+ Yard TD
1. Jerry Rice	SF	36
2. Randy Moss	MIN/OAK/NE	29
3. Terrell Owens	Five teams	27
4. Steve Smith, Sr.	CAR/BAL	25
5. DeSean Jackson	PHI/WAS	24
6t. Joey Galloway	SEA/DAL/TB	22
6t. Devin Hester	CHI/ATL	22
8. Ken Burrough	HOU	21
9t. Mel Gray	STL	20
9t. Stanley Morgan	NE	20

Note: Teams listed are only ones for which the listed player recorded at least one 50-yard touchdown.

100-YARD RECEIVING GAMES (REDSKINS)

DeSean Jackson finished 2014 one 100-yard receiving game shy of Pro Football Hall of Famer Bobby Mitchell's team record in 1962.

Player	Season	100-Yd. Games
1. Bobby Mitchell	1962	7
T2. DeSean Jackson	2014	6
T2. Bobby Mitchell	1963	6
T2. Art Monk	1985	6
T5. Charley Taylor	1966	5
T5. Art Monk	1984	5
T5. Gary Clark	1986	5
T5. Gary Clark	1987	5
T5. Gary Clark	1989	5
T5. Henry Ellard	1994	5
T5. Michael Westbrook	1999	5
T5. Santana Moss	2005	5
T5. Pierre Garcon	2013	5

33



#HBKerrigan



Call him "Heartbreak Kerrigan" (#HBKerrigan on Twitter) or call him "The Showstopper," either way, Redskins fans can call Ryan Kerrigan their own for the foreseeable future.

On the day Redskins players reported to Richmond, Va., for training camp in 2015, the team announced it had reached a multi-year contract extension to keep the productive, reliable fan favorite in

burgundy and gold. The extension came on the heels of a monster year for Kerrigan in 2014, as he started all 16 games for a fourth consecutive season and posted a career-high 13.5 sacks.

If patience is a virtue, the Redskins were virtuous in the first round of the 2011 NFL Draft, as the team opted to trade back from its No. 10 overall selection to the 16th overall pick. With the selection, the Redskins selected Kerrigan, the then-defensive end out of Purdue.

Named to his first career Pro Bowl following the 2012 season, the Muncie, Ind. native registered 8.5 sacks in each of the 2012-13 seasons after posting 7.5 in his rookie season in 2011 and exploded in 2014 with a career-high 13.5 sacks. But his productivity has been matched by his reliability, as he has started all 79 regular season games and one postseason game played by the organization since his selection in 2011.

In Week 2 of the 2014 season, Kerrigan launched a simultaneous assault on Jaguars quarterback Chad Henne and the Redskins' record book, tying a franchise record by becoming the fifth player in team history to record four sacks in a game. But more stunning than Kerrigan's four-sack outburst was the way the normally subdued man from America's heartland celebrated his first and fourth sacks of the day in the midst of a 41-10 win.

"[Linebacker] Will Compton has been kind of getting in my ear for a while to do the Shawn Michaels from wrestling — the HBK," Kerrigan said of the inspiration for his celebrations. "All he kept saying was, 'Hit the HBK, hit the HBK.' Finally, I did right by him and hit the HBK a couple times. On the second and third ones, when I didn't do it, he was giving me a bunch of hell on the sidelines, like, 'Why didn't you do it? You need to trademark it.' I'm like, 'Well, I can't trademark it, it's HBK,' But that's where it came from. You guys can thank Will Compton for the motivation for that one."

The gesture resonated with wrestling fans and Redskins fans alike. The celebration was promoted by WWE on Twitter, and Redskins fans immediately began referring to the celebration as the "#HBKerrigan."

Kerrigan is one of six players selected in the 2011 NFL Draft to have already reached 45 career sacks. Houston's J.J. Watt (71.5), Denver's Von Miller (59.0), Kansas City's Justin Houston (56.0), St. Louis' Robert Quinn (50.0), Oakland's Aldon Smith (47.5) and Kerrigan (46.5) have combined for 330.5 sacks since entering the league together in the 2011 NFL Draft.

The Purdue product ended his college career tied for the Football Bowl Subdivision record with 14 career forced fumbles, and his innate knack for knocking the ball loose has translated to the NFL. Kerrigan has been credited with 17 forced fumbles in his young career and passed Ken Harvey (13) for the most career forced fumbles by a member of the Redskins since 1994.

Kerrigan's impact on the Redskins has transcended football, as his strong 2014 campaign also included an NFL Players Association Community MVP award to his credit. One day after his four-sack performance in Week 2, Kerrigan hosted the second annual Celebrity Waiter Night at Ruth's Chris Steakhouse in Arlington, Va. The linebacker and his teammates served customers and helped raise more than \$100,000 for Kerrigan's Blitz for the Better Foundation, which provides support to seriously ill, special needs and physically challenged children throughout the Greater Washington D.C. area.

On Sept. 28 this season, Kerrigan welcomed 185 guests to the Grand Hyatt Washington for his third annual Celebrity Waiter Night, raising more than \$100,000 alongside teammates Kirk Cousins, Alfred Morris, Jason Hatcher, Keenan Robinson and others. In December, he was honored with the team's Walter Payton Man of the Year award. "TO GET TO A MOMENT LIKE THIS WHERE YOU GET A CHANCE TO PLAY OUT THE REST OF YOUR NFL CAREER WITH THE TEAM THAT DRAFTED YOU, THE TEAM THAT YOU LOVE, THE CITY THAT YOU LOVE, IT HASN'T REALLY HIT ME YET, BUT IT'S AN AWE-SOME FEELING."

> - KERRIGAN ON HIS JULY 29 EXTENSION

and the second second

REDSKINS ALL-TIME SACK LEADERS SINCE SACKS BECAME OFFICIAL IN 1982:

Player	Seasons	Sacks
1. Dexter Manley	1982-89 (8)	91.0
2. Charles Mann	1983-93 (11)	82.0
3. Ryan Kerrigan	2011-15 (5)	46.5
4. Monte Coleman	1979-94 (16)	43.5
5. Ken Harvey	1994-98 (5)	41.5
6. Brian Orakpo	2009-14 (6)	40.0
7. Dave Butz	1982-88 (7)	35.5

SINGLE-SEASON SACK LEADERS

REDSKINS SINCE SACKS BECAME OFFICIAL IN 1982:

Player	Season	Sacks
1. Dexter Manley	1986	18.5
2. Dexter Manley	1985	15.0
3. Charles Mann	1985	14.5
4t. Ryan Kerrigan	2014	13.5
4t. Ken Harvey	1994	13.5
4t. Dexter Manley	1984	13.5
7. Marco Coleman	2000	12.5

2011 NFL DRAFT

CAREER SACKS, 2011 NFL DRAFT PICKS:

Player	Team	Sacks
1. J.J. Watt	HOU	71.5
2. Von Miller	DEN	59.0
3. Justin Houston	KC	56.0
4. Robert Quinn	STL	50.0
5. Aldon Smith	OAK	47.5
6. Ryan Kerrigan	WAS	46.5

34

GAME RELEASE





Darrel Young entered the NFL as a college free agent linebacker out of Villanova in 2009. One position change and two head coaching changes later, Young has found a home as one of the league's most dynamic fullbacks.

A favorite of teammates, fans, coaches and media members alike, there was consternation in the 2014 offseason about whether or not then-new coach Jay Gruden

— who did not prominently feature a fullback as Offensive Coordinator of the Cincinnati Bengals — would have a significant role for Young. That question was laid to rest early in Gruden's tenure.

"I didn't have Darrel Young in Cincinnati – if I had him, I would have used him," Gruden said. "He's very versatile, he can run, he can catch, so we're excited about having him... The personnel will vary but DY will be a major part of this offense."

Gruden's statements proved prophetic, as Young posted a career-high five total touchdowns in 2014, including the team's first points of the year in Houston and two rushing touchdowns in a Week 16 win vs. Philadelphia. In Weeks 1-3, he became the first member of the Redskins to score the team's first touchdown in three consecutive games since Fred Davis in Weeks 12-14 of the 2009 season.

As a blocker, Young has helped pave the way for a rushing attack that gained 6,564 rushing yards across the 2012-14 seasons, third-most in the NFL. Among the beneficiaries of Young's blocks is Alfred Morris, whose 3,962 rushing career yards from 2012-14 were the 13th most by any NFL player in his first three NFL seasons. Young was a crucial component of the Redskins' league-high 2,709 rushing yards in 2012, which broke the team record of 2,625 set in 1983.

Young's selflessness in contributing to a greater purpose extends beyond his blocking. Throughout his tenure with the Redskins, Young has been a stalwart in the Washington, D.C. community. In 2014, the team honored him for his community contributions, naming him the organization's Walter Payton Man of the Year.

In addition to his frequent work with the Redskins Charitable Foundation, Young is also a Big Brother to a 12-year-old boy, Xavier, through Big Brothers Big Sisters of America. At the 2014 Welcome Home Luncheon, both Young and Xavier addressed the crowd to share their common experience.

"I thought, 'What am I doing that's so important that I can't impact a life?"

- Fullback Darrel Young to FOX Sports' Alex Marvez, discussing his decision to become a Big Brother in the Big Brothers Big Sisters program

Though Young continues to adapt and thrive in his unsung hero role in Washington's offense, the "hero" label is nothing new to the Young family. Young was raised in a military family, as his father served in the Army and his brother, Sgt. 1st Class David Young Jr., has completed several tours in the Middle East in recent years. Young has travelled to visit troops in Honduras, Japan, Africa and El Salvador and elsewhere to show his appreciation for members of the military.


"I just run 100 yards and tackle people, hit people, block people. He's out there to serve the country. He's the real hero in my life."

- Fullback Darrel Young discussing his brother, Sgt. 1st Class David Young Jr., on ESPN's Sunday NFL Countdown (segment screenshot on right)

The mentality of sacrifice and hard work that was ingrained in Young while growing up in a military family established the foundation for his success doing football's so-called "dirty work" both as a fullback and as one of the Redskins' leaders on special teams.



Fullback Darrel Young (right) has been one of Washington's unsung heroes in recent years, notably in scoring three touchdowns — including the game-winning score in overtime — vs. San Diego in 2013. Young is pictured here with the man he considers his hero — his brother, Sgt. 1st Class David Young, Jr.







SPOTLIGHT ON SPECIAL TEAMS

KICKER DUSTIN HOPKINS

The Redskins surprised many in Week 2 when they elected to move on from kicker Kai Forbath, the franchise leader in field goal percentage among players with at least 50 attempts, in favor of signing kicker Dustin Hopkins. At that point, Hopkins had never appeared in an NFL regular season game since being drafted by the Buffalo Bills in the sixth round of the 2013 NFL Draft.

"You can't say enough about our kicker, Hopkins," Gruden said in late October. "I mean, what he's done is taken over for an established kicker."

The results have been hard to argue with, as Hopkins has supplemented his field goal kicking (23-of-26) with his status as a much-needed weapon in the field position battle.

"You look at the total package of what a kicker needs to bring to your football team and we were looking for a little bit of a stronger leg, especially on kickoffs," Gruden said on the day the team signed Hopkins. "That's the bottom line."

Across the 2013-14 seasons, the Redskins ranked third-to-last in the NFL in touchback percentage, recording touchbacks on only 34.0 percent of kickoffs. In 12 games this season, Hopkins has registered touchbacks on 47-of-69 kickoffs (68.1 percent), the eighth-best percentage of any NFL kicker in 2015.

Though the Redskins have been pleased with Hopkins' ability to boot the ball 75 yards through the back of the endzone, his ability to get it to stop and turn on a dime after 10 yards was vital to a Redskins' victory against Tampa Bay in Week 7. After facing an early 24-0 deficit, the Redskins scored late in the first half and at the start of the second half to cut the lead to 24-14, at which point Gruden and Special Teams Coordinator Ben Kotwica turned to Hopkins to deliver a surprise onside kick early in the third. Receiver Rashad Ross batted the skidding ball to safety Trenton Robinson, ending a league-wide 0-for-24 skid on onside kick attempts to start the season. The onside kick helped jumpstart the Redskins en route to recording the largest comeback victory in franchise history.

"His onside kicks, they're like magic balls. I don't know how he keeps them in play."

- Head Coach Jay Gruden on kicker Dustin Hopkins' onside kicks

The kick was the Redskins' first successful onside attempt since Nov. 4, 2007 at the New York Jets (Shaun Suisham, recovered by Rock Cartwright). It was only the fourth successful onside kick by the Redskins since the turn of the century and ended a streak of 18 unsuccessful onside kick attempts by the Redskins over the past nine seasons.

SUCCESSFUL ONSIDE KICKS (REDSKINS SINCE 2000):

Year	Week	Qtr.	Opp	Kicker
2015	7	3	TB	Dustin Hopkins
2007	9	2	NYJ	Shaun Suisham
2003	5	4	PHI	John Hall
2000	12	3	STL	Scott Bentley

Hopkins spent the 2015 offseason with the New Orleans Saints and got a small measure of revenge against his former team in Week 10, converting 4-of-4 field goal attempts and 5-of-5 extra point attempts in a 47-14 rout. His 17 points tied the most by a Redskins kicker in a single game since the 1970 merger, as the 17-point mark had previously been reached by Chip Lohmiller (Dec. 30, 1990 vs. Buffalo) and Mark Moseley (Oct. 17, 1983 at Green Bay).

PUNTER TRESS WAY

The Redskins spent the majority of the 2014 offseason evaluating a punting battle between newcomers Robert Malone and Blake Clingan, but the race received a darkhorse candidate when the team claimed punter Tress Way off waivers from Chicago on Aug. 20 that year. Way was given 10 days to stake a claim to the punting job, a task he performed en route to making his NFL debut at Houston in the 2014 season opener.

In 2014, Way's punting numbers rewarded the coaching staff's faith. Way averaged 47.5 yards per punt, the 35th-best single-season average in NFL history and the highest by a Redskins player since World War II.

Way finished the season averaging 47.5 yards per punt to rank fourth in team history, trailing only Sammy Baugh's full-season NFL record (51.4 yards per punt in 1940) and Baugh's 1941 and 1942 campaigns (48.7 and 48.2). Way became the first member of the Redskins to lead the NFL in punting for a season since Sam Baker in 1958 (45.4). It marked the seventh time a Redskins player had led the league in punting average dating back to 1939 (Baker once, Baugh five times — 1940-43, 1945).

REDSKINS TO LEAD NFL IN PUNTING SINCE 1939:

Player	Season	Avg.
Tress Way	2014	47.5
Sam Baker	1958	45.4
Sammy Baugh	1945	43.3
Sammy Baugh	1943	45.9
Sammy Baugh	1942	48.2
Sammy Baugh	1941	48.7
Sammy Baugh	1940	51.4

Though Way was new to Washington in 2014, he was no stranger to playing for the Redskins. The University of Oklahoma product is a native of Tulsa, Okla., where he played his prep career for the Union H.S. Redskins. Part of the school's pregame traditions include chanting "All My Life I Wanted To Be A Redskin" and "Work, Work, Baby, Work, Work."

"I must've got 65, 'All my life I wanted to be a Redskin' texts," Way told multiple news outlets after making the team's Week 1 roster.

His reply via text: "Work, work, baby, work, work!"

REDSKINS HISTORY

SINGLE SEASON PUNTING AVERAGE:

Player	Season	Avg.
1. Sammy Baugh	1940	51.4**
2. Sammy Baugh	1941	48.7
3. Sammy Baugh	1942	48.2
4. Tress Way	2014	47.5
5. Sammy Baugh	1943	45.9
6. Sam Baker	1959	45.5
7. Sam Baker	1958	45.4
8. Matt Turk	1996	45.1
9. Matt Turk	1997	45.1
10. Sammy Baugh	1946	45.1
** NFL Record		





Roster, Depth Chart and Transactions

2015 WASHINGTON REDSKINS ROSTER (ALPHABETICAL) as of Dec. 28, 2015

) 2	LAST	FIRST	POS	HT	WT	D.O.B.	AGE		COLLEGE	HS HOMETOWN	HOW ACQ.
	Baker	Chris	DL	6-2	325	10/8/1987	28	4	Hampton	Windsor, Conn.	FA-'11
6	Bates	Houston	LB	6-3	250	12/20/1991	24	R	Louisiana Tech	Covington, La.	CFA-'15
l	Blackmon	Will	CB	6-0	204	10/27/1984	31	9	Boston College	Warwick, R.I.	FA-'15
5	Breeland	Bashaud	CB	5-11	197	1/30/1992	23	2	Clemson	Allendale, S.C.	D4-'14
	Compton Compton	Tom Will	T LB	6-5 6-1	308 230	5/10/1989 9/19/1989	26 26	3	South Dakota Nebraska	Rosemount, Minn. Bonne Terre, Mo.	D6b-'12 CFA-'13
	Cousins	Kirk	QB	6-3	202	8/19/1988	20	4	Michigan State	Holland, Mich.	D4a-'12
)	Crowder	Jamison	WR	5-8	185	6/17/1993	22	R	Duke	Monroe, N.C.	D4a-'12 D4a-'15
,	de la Puente	Brian	C	6-3	306	5/13/1985	30	6	California	San Clemente, Calif.	FA-'15
,	Dunbar	Quinton	СВ	6-2	201	7/22/1992	23	R	Florida	Miami, Fla.	CFA-'15
2	Everett	Deshazor	CB	6-0	193	2/22/1992	23	R	Texas A&M	DeRidder, La.	FA-'15
)	Fields	Carlos	LB	6-1	242	10/3/1990	25	1	Winston-Salem State	Henderson, N.C.	FA-'15
Ļ	Foster	Mason	LB	6-1	241	3/1/1989	26	5	Washington	Seaside, Calif.	FA-'15
3	Garçon	Pierre	WR	6-0	216	8/8/1986	29	8	Mount Union	Greenacres, Fla.	UFA (IND)-'12
	Goldson	Dashon	S	6-2	200	9/18/1984	31	9	Washington	Harbor City, Calif.	T (TB)-'15
	Golston	Kedric	DE	6-4	318	5/30/1983	32	10	Georgia	Tyrone, Ga.	D6-'06
	Grant	Ryan	WR	6-0	193	12/19/1990	25	2	Tulane	Beaumont, Texas	D5-'14
)	Griffin III	Robert	QB	6-2	222	2/12/1990	25	4	Baylor	Copperas Cove, Texas	D1-'12
3	Hall	DeAngelo	DB	5-10	198	11/19/1983	32	12	Virginia Tech	Chesapeake, Va.	FA-'08
	Hamm	Je'Ron	TE	6-3	236	6/15/1992	23	1	Louisiana-Monroe	Leesville, La.	FA-'14
	Hatcher	Jason	DE	6-6	299	7/13/1982	33	10	Grambling State	Jena, La.	UFA (DAL)-'14
	Hopkins	Dustin	K	6-2	193	10/1/1990	25	2	Florida State	Houston, Texas	FA-'15
	Jackson	DeSean	WR	5-10	178	12/1/1986	29	8	California	Long Beach, Calif.	FA-'14
	Jarrett	Kyshoen	DB	5-10	200	5/4/1993	22	R	Virginia Tech	East Stroudsburg, Pa.	D6a-'15
	Jean Francois	Ricky	DB	6-3	200	11/23/1986	29	7	LSU	Carol City, Fla.	FA-'15
	Jensen	Marcel	TE	6-6	270	2/12/1990	25	2	Fresno State	Fairfield, Calif.	PS (BUF)-'15
	Johnson	Jeron	S	5-10	212	6/12/1998	27	5	Boise State	Compton, Calif.	UFA (SEA)-'15
	Jones	Matt	RB	6-2	231	3/7/1993	22	R	Florida	Seffner, Fla.	D3-'15
	Kearse	Frank	DE	6-5	310	10/28/1988	27	4	Alabama A&M	Savannah, Ga.	FA-'14
	Kerrigan	Ryan	LB	6-4	260	8/16/1988	27	5	Purdue	Muncie, Ind.	D1-'11
	Knighton	Terrance	NT	6-3	354	7/4/1986	29	7	Temple	Windsor, Conn.	UFA (DEN)-'15
	Kouandjio	Arie	G	6-5	310	4/23/1992	23	Ŕ	Alabama	Hyattsville, Md.	D4b-'15
	LeRibeus	Josh	C/G	6-2	315	7/2/1989	26	4	SMU	Richardson, Texas	D3-'12
	Long	Spencer	G	6-5	311	11/8/1990	25	2	Nebraska	Elkhorn, Neb.	D3b-'12 D3b-'14
	McCoy	Colt	QB	6-1	215	9/5/1986	29	6	Texas	Tuscola, Texas	UFA (SF)-'14
	Morris	Alfred	RB	5-10	213	12/12/1988	27	4	Florida Atlantic	Pensacola, Fla.	D6a-'12
	Moses	Morgan	T	6-6	318	3/3/1991	24	2	Virginia	North Chesterfield, Va.	D3a-'14
	Murphy	Trent	LB	6-5	258	12/22/1990	24	2	Stanford	Phoenix, Ariz.	D3a-14 D2-'14
	Nsekhe	Ту	T	6-8	325	10/27/1985	30	1	Texas State	Arlington, Texas	FA-'15
	Phillips	Dashaun	CB	5-11	182	1/3/1991	24	1	Tarleton State	Duncanville, Texas	FA-'15
	Reed	Jordan	TE	6-2	237	7/3/1990	25	3	Florida	New London, Conn.	D3-'13
	Riley, Jr.	Perry	LB	6-0	238	5/3/1988	27	6	LSU	Stone Mountain, Ga.	D3-13 D4-'10
	Robinson	Keenan	LB	6-3	238	7/7/1989	26	4	Texas	Plano, Texas	D4-10 D4b-'12
,	Ross	Rashad	WR	6-0	181	2/2/1990	25	1	Arizona State	Vallejo, Calif.	FA-'14
;	Scherff	Brandon	G/T	6-5	319	12/26/1991	23	R	Iowa	Denison, Iowa	D1-'15
;	Smith	Alex	TE	6-4	250	5/22/1982	33	11	Stanford	Denver, Colo.	FA-'15
ļ	Smith	Preston	LB	6-5	271	11/17/1992	23	R	Mississippi State	Stone Mountain, Ga.	D2-'15
7	Sundberg	Nick	LS	6-0	264	7/29/1987	28	6	California	Phoenix, Ariz.	FA-'10
,)	Thomas	Pierre	RB	5-11	215	12/18/1984	31	8	Illinois	Lansing, Ill.	FA-'15
	Thompson	Chris	RB	5-8	193	10/20/1990	25	2	Florida State	Madison, Fla.	D5a-'13
·	Way	Tress	P	6-1	215	4/18/1990	25	2	Oklahoma	Tulsa, Okla.	W (CHI)-'14
	Williams	Trent	T	6-5	337	7/19/1988	27	6	Oklahoma	Longview, Texas	D1-'10
	Young	Darrel	FB	5-11	251	4/8/1987	28	6	Villanova	Amityville, N.Y.	CFA-'09
	8										
RAC	TICE SQUAD										
	Brown	Mack	RB	5-11	214	9/24/1991	24	R	Florida	Lithonia, Ga.	FA-'15
	Byrd	LaRon	WR	6-4	230	8/19/1989	26	3	Miami (Fla.)	Boutte, La.	FA-'15
	Cofield	Takoby	Т	6-4	310	1/22/1992	23	R	Duke	Tarboro, N.C.	CFA-'15
	Crawford	Corey	DE	6-5	299	12/1/1991	24	R	Clemson	Columbus, Ga.	CFA-'15
	Harris	Jeremy		6-2	185	4/26/1991	24	3	New Mexico State	Dorsey, Calif.	FA-'15
			CB				22		LSU	New Orleans, La.	FA-'15
	Johnson			6-2	317	1/24/1995		2			
	Johnson Lockett	Anthony	DL	6-2 5-11	317 188	1/24/1993 4/5/1991		2		Diamond Bar. Calif.	FA-'15
	Lockett	Anthony Colin	DL WR	5-11	188	4/5/1991	24	2 1 R	San Diego State Houston	Diamond Bar, Calif. Houston, Texas	FA-'15 FA-'15
	Lockett Mathews	Anthony Colin Derrick	DL WR LB	5-11 6-0	188 221	4/5/1991 9/25/1992	24 23	1 R	San Diego State Houston	Houston, Texas	FA-'15
	Lockett Mathews Reiter	Anthony Colin Derrick Austin	DL WR LB C	5-11 6-0 6-3	188 221 296	4/5/1991 9/25/1992 11/27/1991	24 23 24	1 R R	San Diego State Houston South Florida	Houston, Texas Bradenton, Fla.	FA-'15 D7-'15
	Lockett Mathews	Anthony Colin Derrick	DL WR LB	5-11 6-0	188 221	4/5/1991 9/25/1992	24 23	1 R	San Diego State Houston	Houston, Texas	FA-'15
RAC	Lockett Mathews Reiter Trail	Anthony Colin Derrick Austin Lynden	DL WR LB C	5-11 6-0 6-3	188 221 296	4/5/1991 9/25/1992 11/27/1991	24 23 24	1 R R	San Diego State Houston South Florida	Houston, Texas Bradenton, Fla.	FA-'15 D7-'15
RAC	Lockett Mathews Reiter Trail	Anthony Colin Derrick Austin Lynden	DL WR LB C LB	5-11 6-0 6-3 6-7	188 221 296 269	4/5/1991 9/25/1992 11/27/1991 3/19/1991	24 23 24 24	1 R R	San Diego State Houston South Florida Norfolk State	Houston, Texas Bradenton, Fla. Miami, Fla.	FA-'15 D7-'15 FA-'15
RAC	Lockett Mathews Reiter Trail	Anthony Colin Derrick Austin Lynden	DL WR LB C	5-11 6-0 6-3	188 221 296	4/5/1991 9/25/1992 11/27/1991	24 23 24	1 R R	San Diego State Houston South Florida	Houston, Texas Bradenton, Fla.	FA-'15 D7-'15
RAC	Lockett Mathews Reiter Trail	Anthony Colin Derrick Austin Lynden	DL WR LB C LB	5-11 6-0 6-3 6-7	188 221 296 269	4/5/1991 9/25/1992 11/27/1991 3/19/1991	24 23 24 24	1 R R	San Diego State Houston South Florida Norfolk State	Houston, Texas Bradenton, Fla. Miami, Fla.	FA-'15 D7-'15 FA-'15
RAC	Lockett Mathews Reiter Trail TICE SQUAD/IN Hamilton	Anthony Colin Derrick Austin Lynden	DL WR LB C LB	5-11 6-0 6-3 6-7	188 221 296 269	4/5/1991 9/25/1992 11/27/1991 3/19/1991	24 23 24 24	1 R R	San Diego State Houston South Florida Norfolk State	Houston, Texas Bradenton, Fla. Miami, Fla.	FA-'15 D7-'15 FA-'15
AC	Lockett Mathews Reiter Trail TICE SQUAD/IN Hamilton RVE/INJURED	Anthony Colin Derrick Austin Lynden RURBD Ray	DL WR LB C LB TE	5-11 6-0 6-3 6-7 6-4	188 221 296 269 260	4/5/1991 9/25/1992 11/27/1991 3/19/1991 10/28/1992	24 23 24 24 24 23	1 R R R	San Diego State Houston South Florida Norfolk State Iowa	Houston, Texas Bradenton, Fla. Miami, Fla. Strongsville, Ohio	FA-'15 D7-'15 FA-'15 FA-'15
	Lockett Mathews Reiter Trail TICE SQUAD/IN Hamilton RVE/INJURED Carrier	Anthony Colin Derrick Austin Lynden RURBD Ray Derek	DL WR LB C LB TE	5-11 6-0 6-3 6-7 6-4	188 221 296 269 260 241	4/5/1991 9/25/1992 11/27/1991 3/19/1991 10/28/1992 7/25/1990	24 23 24 24 24 23 23	1 R R R 3	San Diego State Houston South Florida Norfolk State Iowa Beloit	Houston, Texas Bradenton, Fla. Miami, Fla. Strongsville, Ohio Edgerton, Wisc.	FA-'15 D7-'15 FA-'15 FA-'15 T (SF)-'15
	Lockett Mathews Reiter Trail TICE SQUAD/IN Hamilton RVE/INJURED Carrier Culliver	Anthony Colin Derrick Austin Lynden JURED Ray Derek Chris	DL WR LB C LB TE TE CB	5-11 6-0 6-3 6-7 6-4 6-4 6-0	188 221 296 269 260 241 199	4/5/1991 9/25/1992 11/27/1991 3/19/1991 10/28/1992 7/25/1990 8/17/1988	24 23 24 24 24 23 23 25 27	1 R R R 3 5	San Diego State Houston South Florida Norfolk State Iowa Beloit South Carolina	Houston, Texas Bradenton, Fla. Miami, Fla. Strongsville, Ohio Edgerton, Wisc. Garner, N.C.	FA-'15 D7-'15 FA-'15 FA-'15 T (SF)-'15 UFA (SF)-'15
RAC	Lockett Mathews Reiter Trail HICE SQUAD/IN Hamilton RVE/INJURED Carrier Culliver Galette	Anthony Colin Derrick Austin Lynden Ray Ray Derek Chris Junior	DL WR LB C LB TE CB LB	5-11 6-0 6-3 6-7 6-4 6-4 6-0 6-2	188 221 296 269 260 241 199 258	4/5/1991 9/25/1992 11/27/1991 3/19/1991 10/28/1992 7/25/1990 8/17/1988 3/27/1988	24 23 24 24 23 23 25 27 27 27	1 R R R 3 5 6	San Diego State Houston South Florida Norfolk State Iowa Beloit South Carolina Stillman	Houston, Texas Bradenton, Fla. Miami, Fla. Strongsville, Ohio Edgerton, Wisc. Garner, N.C. Montvale, N.J.	FA-'15 D7-'15 FA-'15 FA-'15 T (SF)-'15 UFA (SF)-'15 FA-'15
RAC	Lockett Mathews Reiter Trail HICE SQUAD/IN Hamilton RWF/INJURED Carrier Culliver Galette Gayle Hayward	Anthony Colin Derrick Austin Lynden IURED Ray Derek Chris Junior James Adam	DL WR LB C LB TE CB LB LB LB	5-11 6-0 6-3 6-7 6-4 6-4 6-0 6-2 6-4 6-1	188 221 296 269 260 241 199 258 259 240	4/5/1991 9/25/1992 11/27/1991 3/19/1991 10/28/1992 7/25/1990 8/17/1988 3/27/1988 2/15/1991 6/23/1984	24 23 24 24 23 23 25 27 27 27 24 31	1 R R R 3 5 6 1	San Diego State Houston South Florida Norfolk State Iowa Beloit South Carolina Stillman Virginia Tech	Houston, Texas Bradenton, Fla. Miami, Fla. Strongsville, Ohio Edgerton, Wisc. Garner, N.C. Montvale, N.J. Hampton, Va. Westminster, Calif.	FA-'15 D7-'15 FA-'15 FA-'15 T (SF)-'15 UFA (SF)-'15 FA-'15 FA-'15
RAC	Lockett Mathews Reiter Trail HICE SQUAD/IN Hamilton RVE/INJURED Carrier Culliver Galette Gayle	Anthony Colin Derrick Austin Lynden JURED Ray Derek Chris Junior James Adam Duke	DL WR LB C LB TE CB LB LB LB S	5-11 6-0 6-3 6-7 6-4 6-4 6-0 6-2 6-4 6-2 6-4 6-1 6-1	188 221 296 269 260 241 199 258 259 240 207	4/5/1991 9/25/1992 11/27/1991 3/19/1991 10/28/1992 7/25/1990 8/17/1988 3/27/1988 2/15/1991 6/23/1984 6/16/1989	24 23 24 24 23 23 25 27 27 27 24 31 26	1 R R R 3 5 6 1 9 4	San Diego State Houston South Florida Norfolk State Iowa Beloit South Carolina Stillman Virginia Tech Portland State San Jose State	Houston, Texas Bradenton, Fla. Miami, Fla. Strongsville, Ohio Edgerton, Wisc. Garner, N.C. Montvale, N.J. Hampton, Va.	FA-'15 D7-'15 FA-'15 FA-'15 T (SF)-'15 UFA (SF)-'15 FA-'15 FA-'15 UFA (TP)-'14 W (DEN)-'14
RAC	Lockett Mathews Reiter Trail IICEISQUAD/IN Hamilton RVE/INJURED Carrier Culliver Galette Gayle Hayward Ihenacho Jeffcoat	Anthony Colin Derrick Austin Lynden JURED Ray Derek Chris Junior James Adam Duke Jackson	DL WR LB C LB TE CB LB LB LB S LB	5-11 6-0 6-3 6-7 6-4 6-4 6-4 6-2 6-4 6-1 6-1 6-3	188 221 296 269 260 241 199 258 259 240 207 253	4/5/1991 9/25/1992 11/27/1991 3/19/1991 10/28/1992 7/25/1990 8/17/1988 3/27/1988 2/15/1991 6/23/1984 6/16/1989 12/26/1990	24 23 24 24 23 23 25 27 27 27 24 31 26 25	1 R R R 3 5 6 1 9 4 2	San Diego State Houston South Florida Norfolk State Iowa Beloit South Carolina Stillman Virginia Tech Portland State San Jose State Texas	Houston, Texas Bradenton, Fla. Miami, Fla. Strongsville, Ohio Edgerton, Wisc. Garner, N.C. Montvale, N.J. Hampton, Va. Westminster, Calif. Gardena, Calif. Plano, Texas	FA-'15 D7-'15 FA-'15 FA-'15 T (SF)-'15 UFA (SF)-'15 FA-'15 FA-'15 UFA (TB)-'14 W (DEN)-'14 FA-'14
ESD	Lockett Mathews Reiter Trail THCE SQUAD/IN Hamilton RWE/INJURED Carrier Culliver Galette Galyte Hayward Ihenacho Jeffcoat Lauvao	Anthony Colin Derrick Austin Lynden Ray Derek Chris Junior James Adam Duke Jackson Shawn	DL WR LB C LB TE CB LB LB LB LB G	5-11 6-0 6-3 6-7 6-4 6-4 6-4 6-2 6-4 6-1 6-3 6-3	188 221 296 269 260 241 199 258 259 240 207 253 315	4/5/1991 9/25/1992 11/27/1991 3/19/1991 10/28/1992 7/25/1990 8/17/1988 3/27/1988 3/27/1988 2/15/1991 6/23/1984 6/16/1989 12/26/1990	24 23 24 24 23 23 25 27 27 27 24 31 26 25 28	1 R R R 3 5 6 1 9 4 2 6	San Diego State Houston South Florida Norfolk State Iowa Beloit South Carolina Stillman Virginia Tech Portland State San Jose State Texas Arizona State	Houston, Texas Bradenton, Fla. Miami, Fla. Strongsville, Ohio Edgerton, Wisc. Garner, N.C. Montvale, N.J. Hampton, Va. Westminster, Calif. Gardena, Calif. Plano, Texas Honolulu, Hawaii	FA-'15 D7-'15 FA-'15 FA-'15 T (SF)-'15 UFA (SF)-'15 FA-'15 UFA (SF)-'14 W (DEN)-'14 FA-'14 UFA (CLE)-'14
ESE	Lockett Mathews Reiter Trail HICESQUAD/IN Hamilton RVF/INJURED Carrier Culliver Galette Gayle Hayward Ihenacho Jeffcoat Lauvao Paea	Anthony Colin Derrick Austin Lynden StURED Ray Derek Chris Junior James Adam Duke Jackson Shawn Stephen	DL WR LB C LB TE CB LB LB LB S LB G G DE	5-11 6-0 6-3 6-7 6-4 6-4 6-0 6-2 6-4 6-1 6-1 6-3 6-3 6-1	188 221 296 269 260 241 199 258 259 240 207 253 315 300	4/5/1991 9/25/1992 11/27/1991 3/19/1991 10/28/1992 7/25/1990 8/17/1988 3/27/1988 3/27/1988 3/27/1984 6/16/1989 12/26/1990 10/26/1987 5/11/1988	24 23 24 24 24 23 25 27 27 27 27 27 24 31 26 25 28 27	1 R R R R 3 5 6 1 9 9 4 2 6 5	San Diego State Houston South Florida Norfolk State Iowa Beloit South Carolina Stillman Virginia Tech Portland State San Jose State Texas Arizona State Oregon State	Houston, Texas Bradenton, Fla. Miami, Fla. Strongsville, Ohio Edgerton, Wisc. Garner, N.C. Montvale, N.J. Hampton, Va. Westminster, Calif. Gardena, Calif. Plano, Texas Honolulu, Hawaii Provo, Utah	FA-'15 D7-'15 FA-'15 FA-'15 UFA (SF)-'15 UFA (SF)-'15 FA-'15 UFA (SF)-'14 W (DEN)-'14 FA-'14 UFA (CLE)-'14 UFA (CLE)-'14
ESE	Lockett Mathews Reiter Trail TICE'SQUAD/IN Hamilton RVF/INJURED Carrier Culliver Galette Gayle Hayward Ihenacho Jeffcoat Lauvao Paea Paul	Anthony Colin Derrick Austin Lynden Ray Derek Chris Junior James Adam Duke Jackson Shawn Stephen Niles	DL WR LB C LB TE CB LB LB LB LB LB G G E TE	5-11 6-0 6-3 6-7 6-4 6-0 6-2 6-4 6-1 6-1 6-3 6-3 6-1 6-1	188 221 296 269 260 241 199 258 259 240 207 253 315 300 241	4/5/1991 9/25/1992 11/27/1991 3/19/1991 10/28/1992 7/25/1990 8/17/1988 3/27/1988 3/27/1988 2/15/1991 6/23/1984 6/16/1989 12/26/1987 5/11/1988 8/9/1989	24 23 24 24 23 25 27 27 27 24 31 26 25 28 27 26	1 R R R R 3 5 6 1 9 4 2 6 5 5 5	San Diego State Houston South Florida Norfolk State Iowa Beloit South Carolina Stillman Virginia Tech Portland State San Jose State Texas Arizona State Oregon State Nebraska	Houston, Texas Bradenton, Fla. Miami, Fla. Strongsville, Ohio Edgerton, Wisc. Garner, N.C. Montvale, N.J. Hampton, Va. Westminster, Calif. Plano, Texas Honolulu, Hawaii Provo, Utah Omaha, Neb.	FA-'15 D7-'15 FA-'15 FA-'15 UFA (SF)-'15 UFA (SF)-'15 FA-'15 FA-'15 FA-'15 FA-'15 UFA (TB)-'14 UFA (CLE)-'14 UFA (CLE)-'15 D5b-'11
ESE	Lockett Mathews Reiter Trail TICE SQUAD/IN Hamilton Carrier Culliver Galette Gayle Hayward Ihenacho Jeffcoat Lauvao Paea Paul Paulsen	Anthony Colin Derrick Austin Lynden Ray Derek Chris Junior James Adam Duke Jackson Shawn Stephen Niles Logan	DL WR LB C LB TE CB LB LB LB LB C B C B C B C B TE TE TE	$5-11 \\ 6-0 \\ 6-3 \\ 6-7 \\ 6-4 \\ 6-0 \\ 6-2 \\ 6-4 \\ 6-1 \\ 6-3 \\ 6-1 \\ 6-1 \\ 6-5 \\ 6-5 \\ 6-5 \\ -5 \\ -5 \\ -5 \\ -5 \\$	188 221 296 269 260 241 199 258 259 240 207 253 315 300 241 261	4/5/1991 9/25/1992 11/27/1991 3/19/1991 10/28/1992 7/25/1990 8/17/1988 3/27/1988 3/27/1988 3/27/1988 4/16/1989 10/26/1987 5/11/1988 8/9/1989 2/26/1987	24 23 24 24 23 25 27 27 24 31 26 25 28 27 26 28	1 R R R R 3 5 6 1 9 9 4 2 6 5 5 5 6	San Diego State Houston South Florida Norfolk State Iowa Beloit South Carolina Stillman Virginia Tech Portland State San Jose State Texas Arizona State Oregon State Nebraska UCLA	Houston, Texas Bradenton, Fla. Miami, Fla. Strongsville, Ohio Edgerton, Wisc. Garner, N.C. Montvale, N.J. Hampton, Va. Westminster, Calif. Gardena, Calif. Plano, Texas Honolulu, Hawaii Provo, Utah Omaha, Neb. West Hills, Calif.	FA-'15 D7-'15 FA-'15 FA-'15 T (SF)-'15 UFA (SF)-'15 FA-'15 FA-'15 UFA (TB)-'14 W (DEN)-'14 FA-'14 UFA (CLE)-'14 UFA (CH)-'15 D5b-'11 CFA-'10
DSID	Lockett Mathews Reiter Trail HICESQUAD/IN Hamilton Carrier Culliver Galette Gayle Hayward Ihenacho Jeffcoat Lauvao Paea Paulsen Redd, Jr.	Anthony Colin Derrick Austin Lynden IURED Ray Derek Chris Junior James Adam Duke Jackson Shawn Stephen Niles Logan Silas	DL WR LB C LB TE CB LB LB LB LB CB LB C B C B C B C B C	5-11 6-0 6-3 6-7 6-4 6-4 6-4 6-1 6-1 6-3 6-1 6-1 6-1 6-5 5-10	188 221 296 269 260 241 199 258 259 240 207 253 315 300 241 261 200	4/5/1991 9/25/1992 11/27/1991 3/19/1991 10/28/1992 7/25/1990 8/17/1988 3/27/1988 3/27/1988 3/27/1988 2/15/1991 6/23/1984 6/16/1989 12/26/1990 10/26/1987 5/11/1988 8/9/1989 2/26/1987 3/1/1992	24 23 24 24 23 25 27 27 27 24 31 26 25 28 27 26 28 23	1 R R R R 3 5 6 1 9 4 2 6 5 5 5 6 2	San Diego State Houston South Florida Norfolk State Iowa Beloit South Carolina Stillman Virginia Tech Portland State Texas Arizona State Oregon State Nebraska UCLA Southern California	Houston, Texas Bradenton, Fla. Miami, Fla. Strongsville, Ohio Edgerton, Wisc. Garner, N.C. Montvale, N.J. Hampton, Va. Westminster, Calif. Gardena, Calif. Plano, Texas Honolulu, Hawaii Provo, Utah Omaha, Neb. West Hills, Calif. Stamford, Conn.	FA-'15 D7-'15 FA-'15 FA-'15 UFA (SF)-'15 UFA (SF)-'15 UFA (SF)-'15 W (DEN)-'14 W (DEN)-'14 W (DEN)-'14 UFA (CE)-'14 UFA (CH)-'15 D5b-'11 CFA-'10 CFA-'10
DSID	Lockett Mathews Reiter Trail Hamilton KVE/INJURED Carrier Culliver Galette Gayle Hayward Ihenacho Jeffcoat Lauvao Paea Paul Paulsen Redd, Jr. Roberts	Anthony Colin Derrick Austin Lynden IURED Ray Derek Chris Junior James Adam Duke Jackson Shawn Stephen Niles Logan Silas Andre	DL WR LB C LB TE CB LB LB LB LB G G DE TE TE TE RB RB WR	5-11 6-0 6-3 6-7 6-4 6-4 6-1 6-3 6-3 6-3 6-1 6-3 6-3 6-1 6-5 5-10 5-11	188 221 296 269 260 260 260 258 259 240 207 253 315 300 241 261 200 187	4/5/1991 9/25/1992 11/27/1991 3/19/1991 10/28/1992 7/25/1990 8/17/1988 3/27/1988 3/27/1988 3/27/1988 6/16/1989 12/26/1980 10/26/1987 5/11/1988 8/9/1989 2/26/1987 3/1/1992 1/9/1988	24 23 24 23 25 27 27 27 24 31 26 25 28 27 26 28 23 27	1 R R R R 3 5 6 1 9 4 2 6 5 5 5 6 2 6	San Diego State Houston South Florida Norfolk State Iowa Beloit South Carolina Stillman Virginia Tech Portland State San Jose State Texas Arizona State Oregon State Nebraska UCLA Southern California The Citadel	Houston, Texas Bradenton, Fla. Miami, Fla. Strongsville, Ohio Edgerton, Wisc. Garner, N.C. Montvale, N.J. Hampton, Va. Westminster, Calif. Gardena, Calif. Plano, Texas Honolulu, Hawaii Provo, Utah Omaha, Neb. West Hills, Calif. Stamford, Conn. Columbia, S.C.	FA-'15 D7-'15 FA-'15 FA-'15 T (SF)-'15 UFA (SF)-'15 FA-'15 UFA (SF)-'15 FA-'15 UFA (CE)-'14 W (DEN)-'14 FA-'14 UFA (CLE)-'14 UFA (CRI)-'14 UFA (ARI)-'14
AST DI	Lockett Mathews Reiter Trail HICESQUAD/IN Hamilton Carrier Culliver Galette Gayle Hayward Ihenacho Jeffcoat Lauvao Paea Paulsen Redd, Jr.	Anthony Colin Derrick Austin Lynden IURED Ray Derek Chris Junior James Adam Duke Jackson Shawn Stephen Niles Logan Silas	DL WR LB C LB TE CB LB LB LB LB CB LB C B C B C B C B C	5-11 6-0 6-3 6-7 6-4 6-4 6-4 6-1 6-1 6-3 6-1 6-1 6-1 6-5 5-10	188 221 296 269 260 241 199 258 259 240 207 253 315 300 241 261 200	4/5/1991 9/25/1992 11/27/1991 3/19/1991 10/28/1992 7/25/1990 8/17/1988 3/27/1988 3/27/1988 3/27/1988 2/15/1991 6/23/1984 6/16/1989 12/26/1990 10/26/1987 5/11/1988 8/9/1989 2/26/1987 3/1/1992	24 23 24 24 23 25 27 27 27 24 31 26 25 28 27 26 28 23	1 R R R R 3 5 6 1 9 4 2 6 5 5 5 6 2	San Diego State Houston South Florida Norfolk State Iowa Beloit South Carolina Stillman Virginia Tech Portland State Texas Arizona State Oregon State Nebraska UCLA Southern California	Houston, Texas Bradenton, Fla. Miami, Fla. Strongsville, Ohio Edgerton, Wisc. Garner, N.C. Montvale, N.J. Hampton, Va. Westminster, Calif. Gardena, Calif. Plano, Texas Honolulu, Hawaii Provo, Utah Omaha, Neb. West Hills, Calif. Stamford, Conn.	FA-'15 D7-'15 FA-'15 FA-'15 UFA (SF)-'15 UFA (SF)-'15 UFA (SF)-'15 W(DEN)-'14 W(DEN)-'14 W(DEN)-'14 UFA (CE)-'14 UFA (CE)-'14 UFA (CH)-'15 D5b-'11 CFA-'10 CFA-'10

Key: UFA - unrestricted free agent | FA - free agent | RFA - restricted free agent | CFA - college free agent | T - trade | W - waivers | D - draft | SD - supplemental draft | PS - signed from practice squad

Head Coach: Jay Gruden

Assistant Condeks: Joe Barry (Defensive Coordinator), Ben Kotwica (Special Teams Coordinator), Sean McVay (Offensive Coordinator), Robb Akey (Defensive Line), Bradford Banta (Asst. Special Teams), Bill Callahan (Offensive Line), Matt Cavanaugh (Quarterbacks), Mike Clark (Strength & Conditioning), Shane Day (Asst. Offensive Line)Offensive Quality Control), Chad Englehart (Asst. Strength & Conditioning), Perry Fewell (Defensive Backs), Chad Grimm (Defensive Quality Control), Ike Hilliard (Wide Receivers), Randy Jordan (Running Backs), Paul Kelly (Director of Football Operations), Joe Kim (Asst. Strength & Conditioning)Skill Development), Bret Munsey (Asst. Special Teams/Special Projects), Kirk Olivadotti (Linebackers), Wes Phillips (Tight Ends), Aubrey Pleasant (Defensive Quality Control), Dave Ragone (Offensive Quality Control)

2015 WASHINGTON REDSKINS ROSTER (NUMERICAL) as of Dec. 28, 2015

ю.	FIRST	LAST	POS	HIT	WT	D.O.B.	AGE	EXP.		HS HOMETOWN	HOW ACQ.
	Dustin	Hopkins	K	6-2	193	10/1/1990	25	2	Florida State	Houston, Texas	FA-'15
	Tress Kirk	Way	P	6-1 6-3	215 202	4/18/1990	25 27	2 4	Oklahoma Miahigan Stata	Tulsa, Okla. Holland Mich	W (CHI)-'14 D4a-'12
)	Robert	Cousins Griffin III	QB QB	6-3 6-2	202	8/19/1988 2/12/1990	27	4	Michigan State Baylor	Holland, Mich. Copperas Cove, Texas	D4a-12 D1-'12
,	DeSean	Jackson	WR	5-10	178	12/1/1990	29	8	California	Long Beach, Calif.	FA-'14
	Ryan	Grant	WR	6-0	193	12/19/1990	25	2	Tulane	Beaumont, Texas	D5-'14
5	Colt	McCoy	QB	6-1	215	9/5/1986	29	6	Texas	Tuscola, Texas	UFA (SF)-'14
)	Rashad	Ross	WR	6-0	181	2/2/1990	25	1	Arizona State	Vallejo, Calif.	FA-'14
0	Jeron	Johnson	S	5-10	212	6/12/1988	27	5	Boise State	Compton, Calif.	UFA (SEA)-'15
2	Deshazor	Everett	CB	6-0	193	2/22/1992	23	R	Texas A&M	DeRidder, La.	FA-'15
3	DeAngelo	Hall	DB	5-10	198	11/19/1983	32	12	Virginia Tech	Chesapeake, Va.	FA-'08
5	Chris	Thompson	RB	5-8	193	10/20/1990	25	2	Florida State	Madison, Fla.	D5a-'13
6	Bashaud	Breeland	CB	5-11	197	1/30/1992	23	2	Clemson	Allendale, S.C.	D4-'14
)	Kyshoen	Jarrett	DB	5-10	200	5/4/1993	22	R	Virginia Tech	East Stroudsburg, Pa.	D6a-'15
1	Matt	Jones	RB	6-2	231	3/7/1993	22	R	Florida	Seffner, Fla.	D3-'15
5	Dashaun	Phillips	CB	5-11	182	1/3/1991	24	1	Tarleton State	Duncanville, Texas	FA-'15
6	Darrel	Young	FB	5-11	251	4/8/1987	28	6	Villanova	Amityville, N.Y.	CFA-'09
8	Dashon	Goldson	S	6-2	200	9/18/1984	31	9	Washington	Harbor City, Calif.	T (TB)-'15
)	Pierre	Thomas	RB	5-11	215	12/18/1984	31	8	Illinois	Lansing, Ill.	FA-'15
5	Will	Blackmon	CB	6-0	204	10/27/1984	31	9	Boston College	Warwick, R.I.	FA-'15
7	Alfred Quinton	Morris Dunbar	RB CB	5-10 6-2	224 201	12/12/1988 7/22/1992	27 23	4 R	Florida Atlantic Florida	Pensacola, Fla. Miami, Fla.	D6a-'12 CFA-'15
	Will	Compton	LB	6-2 6-1	201	9/19/1992	25 26	к 2	Nebraska	Bonne Terre, Mo.	CFA-15 CFA-'13
	Keenan	Robinson	LB	6-3	238	7/7/1989	26	4	Texas	Plano, Texas	D4b-'12
1	Mason	Foster	LB	6-1	241	3/1/1989	26	5	Washington	Seaside, Calif.	FA-'15
5	Perry	Riley, Jr.	LB	6-0	238	5/3/1988	27	6	LSU	Stone Mountain, Ga.	D4-'10
,	Nick	Sundberg	LS	6-0	264	7/29/1987	28	6	California	Phoenix, Ariz.	FA-'10
)	Carlos	Fields	LB	6-1	242	10/3/1990	25	1	Winston-Salem State	Henderson, N.C.	FA-'15
)	Brian	de la Puente	С	6-3	306	5/13/1985	30	6	California	San Clemente, Calif.	FA-'15
l	Spencer	Long	G	6-5	311	11/8/1990	25	2	Nebraska	Elkhorn, Neb.	D3b-'14
1	Kedric	Golston	DE	6-4	318	5/30/1983	32	10	Georgia	Tyrone, Ga.	D6-'06
7	Josh	LeRibeus	C/G	6-2	315	7/2/1989	26	4	SMU	Richardson, Texas	D3-'12
3	Tom	Compton	Т	6-5	308	5/10/1989	26	3	South Dakota	Rosemount, Minn.	D6b-'12
l	Trent	Williams	Т	6-5	337	7/19/1988	27	6	Oklahoma	Longview, Texas	D1-'10
3	Frank	Kearse	DE	6-5	310	10/28/1988	27	4	Alabama A&M	Savannah, Ga.	FA-'14
ŀ	Arie	Kouandjio	G	6-5	310	4/23/1992	23	R	Alabama	Hyattsville, Md.	D4b-'15
	Brandon	Scherff	G/T	6-5	319	12/26/1991	24	R	Iowa	Denison, Iowa	D1-'15
5	Morgan	Moses	Т	6-6	318	3/3/1991	24	2	Virginia	North Chesterfield, Va.	D3a-'14
)	Ту	Nsekhe	T	6-8	325	10/27/1985	30	1	Texas State	Arlington, Texas	FA-'15
) 3	Jamison Alex	Crowder Smith	WR TE	5-8 6-4	185 250	6/17/1993 5/22/1982	22 33	R 11	Duke Stanford	Monroe, N.C. Denver, Colo.	D4a-'15 FA-'15
5	Marcel	Jensen	TE	6-4 6-6	230	2/12/1982	25	2	Fresno State	Fairfield, Calif.	PA-15 PS (BUF)-'15
5	Jordan	Reed	TE	6-2	237	7/3/1990	25	3	Florida	New London, Conn.	D3-'13
7	Je'Ron	Hamm	TE	6-3	236	6/15/1992	23	1	Louisiana-Monroe	Leesville, La.	FA-'14
3	Pierre	Garçon	WR	6-0	216	8/8/1986	29	8	Mount Union	Greenacres, Fla.	UFA (IND)-'12
1	Ryan	Kerrigan	LB	6-4	260	8/16/1988	27	5	Purdue	Muncie, Ind.	D1-'11
2	Chris	Baker	DL	6-2	325	10/8/1987	28	4	Hampton	Windsor, Conn.	FA-'11
3	Trent	Murphy	LB	6-5	258	12/22/1990	25	2	Stanford	Phoenix, Ariz.	D2-'14
1	Preston	Smith	LB	6-5	271	11/17/1992	23	R	Mississippi State	Stone Mountain, Ga.	D2-'15
5	Houston	Bates	LB	6-3	250	12/20/1991	24	R	Louisiana Tech	Covington, La.	CFA-'15
7	Jason	Hatcher	DE	6-6	299	7/13/1982	33	10	Grambling State	Jena, La.	UFA (DAL)-'1-
3	Terrance	Knighton	NT	6-3	354	7/4/1986	29	7	Temple	Windsor, Conn.	UFA (DEN)-'1
)	Ricky	Jean Francois	DE	6-3	297	11/23/1986	29	7	LSU	Carol City, Fla.	FA-'15
	TICE SQUAD	<i>a u</i>			100						
	Lockett	Colin	WR	5-11	188	4/5/1991	24	1	San Diego State	Diamond Bar, Calif.	FA-'15
	LaRon	Byrd	WR	6-4	230	8/19/1989	26	3	Miami (Fla.)	Boutte, La.	FA-'15
	Mack	Brown	RB	5-11	214	9/24/1991	24 24	R 3	Florida New Maviao State	Lithonia, Ga.	FA-'15
7	Jeremy	Harris Mathews	CB	6-2 6 0	185	4/26/1991			New Mexico State	Dorsey, Calif. Houston Texas	FA-'15 FA-'15
) }	Derrick Lynden	Mathews Trail	LB LB	6-0 6-7	221 269	9/25/1992 3/19/1991	23 24	R R	Houston Norfolk State	Houston, Texas Miami, Fla.	FA-'15 FA-'15
2	Austin	Reiter	С	6-7	269 296	3/19/1991 11/27/1991	24 24	R	South Florida	Bradenton, Fla.	FA-15 D7-'15
)	Takoby	Cofield	т	6-4	310	1/22/1991	24 23	R	Duke	Tarboro, N.C.	CFA-'15
2	Anthony	Johnson	DL	6-2	317	1/24/1993	23	2	LSU	New Orleans, La.	FA-'15
5	Corey	Crawford	DE	6-5	299	12/1/1991	24	R	Clemson	Columbus, Ga.	CFA-'15
RACT	TICE SQUAD/INJ	JRED									
5	Ray	Hamilton	TE	6-4	260	10/28/1992	23	R	Iowa	Strongsville, Ohio	FA-'15
	VE/INJURED	D 1			10-	1/0// 2020	07			01 11 00	
2	Andre	Roberts	WR	5-11	187	1/9/1988	27	6	The Citadel	Columbia, S.C.	UFA (ARI)-'14
Ļ	Duke	Ihenacho	S	6-1	207	6/16/1989	26	4	San Jose State	Gardena, Calif.	W (DEN)-'14
)	Chris	Culliver Badd Jr	CB	6-0 5-10	199	8/17/1988	27	5	South Carolina Southern California	Garner, N.C. Stamford, Conn	UFA (SF)-'15 CEA '14
	Silas Martrall	Redd, Jr.	RB	5-10	200	3/1/1992	23	2 P	Southern California	Stamford, Conn. Little Rock, Ark.	CFA-'14 D5 '15
) }	Martrell	Spaight Jeffcoat	LB LB	6-0 6-3	236	8/5/1993 12/26/1990	22	R 2	Arkansas		D5-'15 FA-'14
	Jackson Adam	Jeffcoat Hayward	LB	6-3 6-1	253 240		25	2	Texas Portland State	Plano, Texas Westminster, Calif.	
5 8	Adam	•		6-1		6/23/1984 3/27/1988	31	6	Stillman		UFA (TB)-'14 EA '15
5 7	Junior Shawn	Galette Lauvao	LB G	6-2 6-3	258 315	3/27/1988 10/26/1987	27 28	6 6	Stillman Arizona State	Montvale, N.J. Honolulu, Hawaii	FA-'15 LIEA (CLE)-'1
2	Snawn Logan	Paulsen	TE	6-5 6-5	261	2/26/1987	28 28	6	UCLA	West Hills, Calif.	UFA (CLE)-'14 CFA-'10
: 	Niles	Paul	TE	6-1	201	8/9/1989	28	5	Nebraska	Omaha, Neb.	D5b-'11
·)	Derek	Carrier	TE	6-4	241	7/25/1990	25	3	Beloit	Edgerton, Wisc.	T (SF)-'15
,)	Stephen	Paea	DE	6-1	300	5/11/1988	23	5	Oregon State	Provo, Utah	UFA (CHI)-'15
	James	Gayle	LB	6-4	259	2/15/1991	24	1	Virginia Tech	Hampton, Va.	FA-'15
		04,20		54	209		27	4		p-001, + u.	15
SDR	VE/INJURED (DI	ESIGNATED FOR RET	(URN)								

Key: UFA - unrestricted free agent | FA - free agent | RFA - restricted free agent | CFA - college free agent | T - trade | W - waivers | D - draft | SD - supplemental draft | PS - signed from practice squad

Head Coach: Jay Gruden

Assistant Coaches: Joe Barry (Defensive Coordinator), Ben Kotwica (Special Teams Coordinator), Sean McVay (Offensive Coordinator), Robb Akey (Defensive Line), Bradford Banta (Asst. Special Teams), Bill Callahan (Offensive Line), Matt Cavanaugh (Quarterbacks), Mike Clark (Strength & Conditioning), Shane Day (Asst. Offensive Line), Offensive Coordinator), Chad Englehart (Asst. Strength & Conditioning), Perry Fewell (Defensive Backs), Chad Grimm (Defensive Quality Control), Ike Hilliard (Wide Receivers), Randy Jordan (Running Backs), Paul Kelly (Director of Football Operations), Joe Kim (Asst. Strength & Conditioning), Skine Development), Bret Munsey (Asst. Special Teams/Special Projects), Kirk Olivadotti (Linebackers), Wes Phillips (Tight Ends), Aubrey Pleasant (Defensive Quality Control), Dave Ragone (Offensive Quality Control)

2015 WASHINGTON REDSKINS ROSTER (POSITIONAL)

a	IS (of	De	ec.	28,	20	15

NO.	FIRST	LAST	POS	НТ	WТ	D.O.B.	AGE	EXP.	COLLEGE	HS HOMETOWN	HOW ACQ.
1101	ringr		105		··· 1	QUARTERB			COLLEGE	IIS HOMETOWN	now Acq.
8	Kirk	Cousins	QB	6-3	202	8/19/1988	27	4	Michigan State	Holland, Mich.	D4a-'12
10	Robert	Griffin III	QB	6-2	222	2/12/1990	25	4	Baylor	Copperas Cove, Texas	D1-'12
16	Colt	McCoy	QB	6-1	215	9/5/1986	29	6	Texas	Tuscola, Texas	UFA (SF)-'14
					RUNN	ING BACKS/	FULLB	ACKS	(5)		
25	Chris	Thompson	RB	5-8	193	10/20/1990	25	2	Florida State	Madison, Fla.	D5a-'13
31	Matt	Jones	RB	6-2	231	3/7/1993	22	R	Florida	Seffner, Fla.	D3-'15
36	Darrel	Young	FB	5-11	251	4/8/1987	28	6	Villanova	Amityville, N.Y.	CFA-'09
39	Pierre	Thomas	RB	5-11	215	12/18/1984	31	8	Illinois	Lansing, Ill.	FA-'15
46	Alfred	Morris	RB	5-10	224	12/12/1988	27	4	Florida Atlantic	Pensacola, Fla.	D6a-'12
						WIDE RECE	IVERS	(5)			
11	DeSean	Jackson	WR	5-10	178	12/1/1986	29	8	California	Long Beach, Calif.	FA-'14
14	Ryan	Grant	WR	6-0	193	12/19/1990	25	2	Tulane	Beaumont, Texas	D5-'14
19	Rashad	Ross	WR	6-0	181	2/2/1990	25	1	Arizona State	Vallejo, Calif.	FA-'14
80	Jamison	Crowder	WR	5-8	185	6/17/1993	22	R	Duke	Monroe, N.C.	D4a-'15
88	Pierre	Garçon	WR	6-0	216	8/8/1986	29	8	Mount Union	Greenacres, Fla.	UFA (IND)-'12
						TIGHT EN	NDS (4)				
83	Alex	Smith	TE	6-4	250	5/22/1982	33	11	Stanford	Denver, Colo.	FA-'15
85	Marcel	Jensen	TE	6-6	270	2/12/1990	25	2	Fresno State	Fairfield, Calif.	PS (BUF)-'15
86	Jordan	Reed	TE	6-2	237	7/3/1990	25	3	Florida	New London, Conn.	D3-'13
87	Je'Ron	Hamm	TE	6-3	236	6/15/1992	23	1	Louisiana-Monroe	Leesville, La.	FA-'14
						OFFENSIVE					
60	Brian	de la Puente	С	6-3	306	5/13/1985	30	6	California	San Clemente, Calif.	FA-'15
61	Spencer	Long	G	6-5	311	11/8/1990	25	2	Nebraska	Elkhorn, Neb.	D3b-'14
67	Josh	LeRibeus	C/G	6-2	315	7/2/1989	26	4	SMU	Richardson, Texas	D3-'12
68	Tom	Compton	Т	6-5	308	5/10/1989	26	3	South Dakota	Rosemount, Minn.	D6b-'12
71	Trent	Williams	T	6-5	337	7/19/1988	27	6 D	Oklahoma	Longview, Texas	D1-'10
74 75	Arie Brandon	Kouandjio Scherff	G G/T	6-5 6-5	310 319	4/23/1992 12/26/1991	23 24	R R	Alabama Iowa	Hyattsville, Md. Denison, Iowa	D4b-'15 D1-'15
76	Morgan	Moses	T	6-6	318	3/3/1991	24	2	Virginia	North Chesterfield, Va.	D3a-'14
79	Ty	Nsekhe	T	6-8	325	10/27/1985	30	1	Texas State	Arlington, Texas	FA-'15
.,	-)	1 (Soldie	-	00	020	DEFENSIVE			Tonus State	Timigion, Tonuo	
64	Kedric	Golston	DE	6-4	318	5/30/1983	32	10	Georgia	Tyrone, Ga.	D6-'06
73	Frank	Kearse	DE DE	6-5	310	10/28/1988	27	4	Alabama A&M	Savannah, Ga.	FA-'14
92	Chris	Baker	DL	6-2	325	10/8/1987	28	4	Hampton	Windsor, Conn.	FA-'11
97	Jason	Hatcher	DE	6-6	299	7/13/1982	33	10	Grambling State	Jena, La.	UFA (DAL)-'14
98	Terrance	Knighton	NT	6-3	354	7/4/1986	29	7	Temple	Windsor, Conn.	UFA (DEN)-'15
99	Ricky	Jean Francois	DE	6-3	297	11/23/1986	29	7	LSU	Carol City, Fla.	FA-'15
						LINEBACK	XERS (9)			
51	Will	Compton	LB	6-1	230	9/19/1989	26	2	Nebraska	Bonne Terre, Mo.	CFA-'13
52	Keenan	Robinson	LB	6-3	238	7/7/1989	26	4	Texas	Plano, Texas	D4b-'12
54	Mason	Foster	LB	6-1	241	3/1/1989	26	5	Washington	Seaside, Calif.	FA-'15
56	Perry	Riley, Jr.	LB	6-0	238	5/3/1988	27	6	LSU	Stone Mountain, Ga.	D4-'10
59	Carlos	Fields	LB	6-1	242	10/3/1990	25	1	Winston-Salem State		FA-'15
91	Ryan	Kerrigan	LB	6-4	260	8/16/1988	27	5	Purdue	Muncie, Ind.	D1-'11
93	Trent	Murphy	LB	6-5	258	12/22/1990	25	2	Stanford	Phoenix, Ariz.	D2-'14
94 06	Preston	Smith	LB	6-5	271	11/17/1992	23	R	Mississippi State	Stone Mountain, Ga.	D2-'15
96	Houston	Bates	LB	6-3	250	12/20/1991	24	R	Louisiana Tech	Covington, La.	CFA-'15
						DEFENSIVE					
20	Jeron	Johnson	S	5-10	212	6/12/1988	27	5	Boise State	Compton, Calif.	UFA (SEA)-'15
22	Deshazor	Everett	CB	6-0	193	2/22/1992	23	R	Texas A&M	DeRidder, La.	FA-'15
23	DeAngelo	Hall	DB	5-10	198	11/19/1983	32	12	Virginia Tech	Chesapeake, Va.	FA-'08
26 30	Bashaud Kyshoen	Breeland Jarrett	CB DB	5-11 5-10	197 200	1/30/1992	23 22	2 R	Clemson Virginia Tech	Allendale, S.C. East Stroudsburg, Pa.	D4-'14 D6a-'15
30 35	Kyshoen Dashaun	Phillips	CB	5-10 5-11	200 182	5/4/1993 1/3/1991	22 24	к 1	Virginia Tech Tarleton State	East Stroudsburg, Pa. Duncanville, Texas	D6a-15 FA-'15
33 38	Dashaun Dashon	Goldson	S	6-2	200	9/18/1991	31	9	Washington	Harbor City, Calif.	T (TB)-'15
41	Will	Blackmon	CB	6-0	200	10/27/1984	31	9	Boston College	Warwick, R.I.	FA-'15
47	Quinton	Dunbar	CB	6-2	204	7/22/1992	23	R	Florida	Miami, Fla.	CFA-'15
	L		22		-01	SPECIALI				,	
3	Dustin	Hopkins	К	6-2	193	10/1/1990	25	2	Florida State	Houston, Texas	FA-'15
5 5	Tress	Way	к Р	6-2 6-1	215	4/18/1990	25 25	2	Oklahoma	Tulsa, Okla.	FA-15 W (CHI)-'14
5 57	Nick	Sundberg	LS	6-0	213	4/18/1990 7/29/1987	23	6	California	Phoenix, Ariz.	FA-'10
51	11100	Sundoorg	10	0-0	204	11271301	20	0	Junionina		111 10

2015 WASHINGTON REDSKINS UNOFFICIAL DEPTH CHART

as of Dec. 28, 2015

OFFENSE			
WR	11 DeSean Jackson	14 Ryan Grant	80 Jamison Crowder
LT	71 Trent Williams	68 Tom Compton	
LG	61 Spencer Long	74 Arie Kouandjio	
С	67 Josh LeRibeus	60 Brian de la Puente	
RG	75 Brandon Scherff	74 Arie Kouandjio	
RT	76 Morgan Moses	79 Ty Nsekhe	
ТЕ	86 Jordan Reed	87 Je'Ron Hamm	83 Alex Smith
			85 Marcel Jensen
WR	88 Pierre Garçon	19 Rashad Ross	
QB	8 Kirk Cousins	16 Colt McCoy	10 Robert Griffin III
FB	36 Darrel Young		
RB	46 Alfred Morris	31 Matt Jones	25 Chris Thompson
			39 Pierre Thomas

DEFENSE

LDE	92 Chris Baker	73 Frank Kearse	
NT	98 Terrance Knighton	64 Kedric Golston	
RDE	97 Jason Hatcher	99 Ricky Jean Francois	
SLB	93 Trent Murphy	96 Houston Bates	
MIKE	51 Will Compton	52 Keenan Robinson	59 Carlos Fields
МО	56 Perry Riley, Jr.	54 Mason Foster	
WLB	91 Ryan Kerrigan	94 Preston Smith	
СВ	26 Bashaud Breeland	47 Quinton Dunbar	
СВ	41 Will Blackmon	22 Deshazor Everett	35 Dashaun Phillips
SS	23 DeAngelo Hall	20 Jeron Johnson	
FS	38 Dashon Goldson	30 Kyshoen Jarrett	

SPECIAL TEAMS

Р	5 Tress Way
К	3 Dustin Hopkins
Н	5 Tress Way
LS	57 Nick Sundberg
KOR	19 Rashad Ross
PR	80 Jamison Crowder

25 Chris Thompson 19 Rashad Ross 80 Jamison Crowder

Rookies Bolded and Underlined

(Injured players in parentheses)

		HOWT	HOW THE 2015 REDSKINS WERE BUILT	ULT	
			as of Dec. 28, 2015		
YEAR	DRAFT/CFA 27	FREE AGENT 23	TRADE 1	WAIVERS 1	PRACTICE SQUAD 1
2006	DL Kedric Golston (6b)				
2008		DB DeAngelo Hall			
2009	FB Darrel Young (CFA)				
2010	T Trent Williams (1)	LS Nick Sundberg			
	LB Perry Riley, Jr. (4)				
2011	LB Ryan Kerrigan (1)	DL Chris Baker			
2012	QB Robert Griffin III (1)	WR Pierre Garçon (UFA - IND)			
	C/G Josh LeRibeus (3)				
	QB Kirk Cousins (4a)				
	LB Keenan Robinson (4b)				
	RB Alfred Morris (6a)				
	T Tom Compton (6b)				
2013	TE Jordan Reed (3)				
	RB Chris Thompson (5a)				
	LB Will Compton (CFA)				
2014	LB Trent Murphy (2)	DE Jason Hatcher (UFA - DAL)		P Tress Way (CHI)	
	T Morgan Moses (3a)	TE Je'Ron Hamm			
	G Spencer Long (3b)	WR DeSean Jackson			
	CB Bashaud Breeland (4)	DE Frank Kearse			
	WR Ryan Grant (5)	QB Colt McCoy (UFA - SF)			
		WR Rashad Ross			
2015	G/T Brandon Scherff (1)	CB Will Blackmon	S Dashon Goldson (TB)		TE Marcel Jensen (BUF)
	LB Preston Smith (2)	C Brian de la Puente			
	RB Matt Jones (3)	CB Deshazor Everett			
	WR Jamison Crowder (4a)	LB Carlos Fields			
	G Arie Kouandjio (4b)	LB Mason Foster			
	DB Kyshoen Jarrett (6a)	K Dustin Hopkins			
	LB Houston Bates (CFA)	DE Ricky Jean Francois			
	CB Quinton Dunbar (CFA)	S Jeron Johnson (UFA - SEA)			
		NT Terrance Knighton (UFA - DEN)			
		T Ty Nsekhe			
		CB Dashaun Phillips			
		TE Alex Smith			
		RB Pierre Thomas			

REDSKINS

HOW THE 2015 REDSKINS ENTERED THE NFL

as of Dec. 28, 2015

YEAR	1ST ROUND	2ND ROUND	3RD ROUND	4TH ROUND
	5	3	10	9
2004	DB DeAngelo Hall (ATL, 8)			
2005			TE Alex Smith (TB, 71)	
2006			DE Jason Hatcher (DAL, 92)	CB Will Blackmon (GB, 115)
2007				S Dashon Goldson (SF, 126)
2008		WR DeSean Jackson (PHI, 49)		C Kory Lichtensteiger (DEN, 108)
2009			NT Terrance Knighton (JAX, 72)	
2010	T Trent Williams (WAS, 4)		QB Colt McCoy (CLE, 85)	LB Perry Riley, Jr. (WAS, 103)
2011	LB Ryan Kerrigan (WAS, 16)		LB Mason Foster (TB, 84)	
2012	QB Robert Griffin III (WAS, 2)		C/G Josh LeRibeus (WAS, 71)	QB Kirk Cousins (WAS, 102)
				LB Keenan Robinson (WAS, 119)
2013			TE Jordan Reed (WAS, 85)	
2014		LB Trent Murphy (WAS, 47)	T Morgan Moses (WAS, 66)	CB Bashaud Breeland (WAS, 102)
			G Spencer Long (WAS, 78)	
2015	T Brandon Scherff (WAS, 5)	LB Preston Smith (WAS, 38)	RB Matt Jones (WAS, 95)	WR Jamison Crowder (WAS, 105)
				G Arie Kouandjio (WAS, 112)

YEAR	5TH ROUND	6TH ROUND	7TH ROUND	FREE AGENT
	2	6	2	17
2006		DE Kedric Golston (WAS, 196)		
2007				RB Pierre Thomas (NO)
2008		WR Pierre Garçon (IND, 205)		C Brian de la Puente (SF)
2009			DL Ricky Jean Francois (SF, 244)	DL Chris Baker (DEN)
				LS Nick Sundberg (CAR)
				FB Darrel Young (WAS)
2010				
2011			DE Frank Kearse (MIA, 231)	S Jeron Johnson (SEA)
2012		RB Alfred Morris (WAS, 173)		T Ty Nsekhe (IND)
		T Tom Compton (WAS, 193)		
2013	RB Chris Thompson (WAS, 154)	K Dustin Hopkins (BUF, 177)		LB Will Compton (WAS)
				WR Rashad Ross (TEN)
				P Tress Way (CHI)
2014	WR Ryan Grant (WAS, 142)			LB Carlos Fields (OAK)
				TE Je'Ron Hamm (SEA)
				TE Marcel Jensen (JAX)
				CB Dashaun Phillips (DAL)
2015		DB Kyshoen Jarrett (WAS, 181)		LB Houston Bates (WAS)
				CB Quinton Dunbar (WAS)
				CB Deshazor Everett (TB)

2015 WASHINGTON REDSKINS PRONUNCIATION GUIDE

PLAYER PRONUNCIATION GUIDE

Bashaud Breeland	BUSH-aud
Junior Galette**	guh-LET
Pierre Garçon	Gar-SOAN
Kedric Golston	KEH-drick / GOAL-stun
Duke Ihenacho**	EE-ah-NAH-cho
Kyshoen Jarrett	KY-shawn
Ricky Jean Francois	zhon fran-SWAH
Jeron Johnson	juh-RON
Frank Kearse	KEERse
Arie Kouandjio	R-ree / KWON-joe
Shawn Lauvao**	Lah-VOW
Josh LeRibeus	Luh-REE-bus
Kory Lichtensteiger**	LICK-ten-STY-grr
Ty Nsekhe	en-SECK-he
Stephen Paea**	PIE-yah
Brandon Scherff	SCHER-eff
Brandon Schern	
Martrell Spaight**	SPAYT
	SPAYT DUH-rell

**Reserve/Injured

COACHING STAFF PRONUNCIATION GUIDE

Ben Kotwica Dave Ragone Cot-WEE-kuh RUH-goan

DATE	POS	NAME	TRANSACTION
January 2	LB	James Gayle	Signed Reserve/Futures Contract
January 2	DL	Kenny Horsley	Signed Reserve/Futures Contract
January 5	WR	Braylon Bell	Signed Reserve/Futures Contract
January 6	LB	Austin Spitler	Signed Reserve/Futures Contract
January 8	LB	Ricky Sapp	Signed Reserve/Futures Contract
January 9	FB	Jordan Campbell	Signed Reserve/Futures Contract
January 15	OL	Bill Callahan	Named Offensive Line Coach
January 20	DC	Joe Barry	Named Defensive Coordinator
January 27	SC	Mike Clark	Named Head Strength and Conditioning Coach
January 27	DB	Perry Fewell	Named Defensive Backs Coach
January 28	QB	Matt Cavanaugh	Named Quarterbacks Coach
January 29	QC	Chad Grimm	Named Defensive Quality Control Coach
February 2	DL	Robb Akey	Named Defensive Line Coach
February 10	OL	Tyler Larsen	Signed as Free Agent
February 10	OL	Ty Nsekhe	Signed as Free Agent
February 13	Т	Xavier Nixon	Claimed Off Waivers
February 26	QC	Dave Ragone	Named Offensive Quality Control Coach
February 27	DE	Ricky Jean Francois	Signed as Free Agent
February 27	DE	Stephen Bowen	Released
February 27	NT	Barry Cofield, Jr.	Released
February 27	Т	Tom Compton	Re-signed
March 4	S	Duke Ihenacho	Re-signed
March 6	TE	Niles Paul	Re-signed
March 10	S	Trenton Robinson	Re-signed
March 11	DL	Stephen Paea	Signed as Unrestricted Free Agent
March 13	CB	Chris Culliver	Signed as Unrestricted Free Agent
March 13	DL	Terrance Knighton	Signed as Unrestricted Free Agent
March 13	CB	Justin Rogers	Re-signed
March 16	S	Jeron Johnson	Signed as Unrestricted Free Agent
March 19	QB	Colt McCoy	Re-signed
March 30	RB	Michael Hill	Signed as Free Agent
April 3	S	Dashon Goldson	Acquired via Trade from Tampa Bay
April 16	K	Kai Forbath	Re-signed
April 30	T	Brandon Scherff	Draft Choice (Round 1, No. 5 Overall)
May 1	LB	Preston Smith	Draft Choice (Round 2, No. 38 Overall)
May 1	RB	Matt Jones	Draft Choice (Round 3, No. 95 Overall)
May 2	WR	Jamison Crowder	Draft Choice (Round 4, No. 105 Overall)
May 2	G	Arie Kouandjio	Draft Choice (Round 4, No. 112 Overall)
May 2	LB	Martrell Spaight	Draft Choice (Round 5, No. 141 Overall)
May 2	S	Kyshoen Jarrett	Draft Choice (Round 6, No. 181 Overall)
May 2 May 2	CB	Tevin Mitchel	Draft Choice (Round 6, No. 182 Overall)
May 2 May 2	WR	Evan Spencer	Draft Choice (Round 6, No. 187 Overall)
May 2 May 4	C NT	Austin Reiter	Draft Choice (Round 7, No. 222 Overall)
May 4 May 4	NT	Isaako Aaitui Stava Baayhamaia	Waived
May 4 May 4	LB	Steve Beauharnais	Waived
May 4	WR	Braylon Bell	Waived

DATE	POS	NAME	TRANSACTION
May 4	Т	Edawn Coughman	Waived
May 4	DL	Kenny Horsley	Waived
May 4	G	Rishaw Johnson	Waived
May 4	LB	Gabe Miller	Waived
May 4	Т	Ty Nsekhe	Waived
May 4	CB	Kenny Okoro	Waived
May 4	WR	Jerry Rice, Jr.	Waived
May 4	CB	Trey Wolfe	Waived
May 4	LB	Ricky Sapp	Released
May 4	LB	Austin Spitler	Released
May 6	WR	Reggie Bell	Signed as College Free Agent
May 6	WR	Tony Jones	Signed as College Free Agent
May 6	TE	Devin Mahina	Signed as College Free Agent
May 6	WR	Tyler Rutenbeck	Signed as College Free Agent
May 6	RB	Trey Williams	Signed as College Free Agent
May 7	OL	Brey Cook	Signed as College Free Agent
May 7	DE	Corey Crawford	Signed as College Free Agent
May 7	LB	Dyshawn Davis	Signed as College Free Agent
May 7	QB	Connor Halliday	Signed as College Free Agent
May 7	K	Ty Long	Signed as College Free Agent
May 7	LB	Terrance Plummer	Signed as College Free Agent
May 7	Т	Xavier Nixon	Waived
May 8	OL	Takoby Cofield	Signed as College Free Agent
May 8	CB	Courtney Bridget, Jr.	Waived
May 11	Т	Ty Nsekhe	Signed as Free Agent
May 11	LB	Preston Smith	Signed Contract
May 11	RB	Matt Jones	Signed Contract
May 11	WR	Jamison Crowder	Signed Contract
May 11	G	Arie Kouandjio	Signed Contract
May 11	LB	Martrell Spaight	Signed Contract
May 11	S	Kyshoen Jarrett	Signed Contract
May 11	CB	Tevin Mitchel	Signed Contract
May 11	WR	Evan Spencer	Signed Contract
May 11	С	Austin Reiter	Signed Contract
May 11	WR	Quinton Dunbar	Signed as College Free Agent
May 12	Т	Brandon Scherff	Signed Contract
May 18	LB	Alonzo Highsmith	Signed as Free Agent
May 18	Т	Tovar Allen	Signed as College Free Agent
May 18	LB	Houston Bates	Signed as College Free Agent
May 18	QB	Hutson Mason	Signed as College Free Agent
May 18	LB	Dasman McCullum	Signed as College Free Agent
May 18	DL	Daryl Waud	Signed as College Free Agent
May 18	Т	Brey Cook	Waived
May 18	LB	James Gayle	Waived (Designated Injured)
May 18	QB	Connor Halliday	Waived (Designated Left Squad)
May 18	DL	LaKendrick Ross	Waived

May 18 WR Tyler Rutenbeck Waived May 26 DL Daryl Waud Waived (Designated Left Squad) May 27 CB Tracy Porter Released May 28 CB Tracy Porter Released May 28 CB Tracy Wolfe Signed as College Free Agent June 1 NT Jernell Powe Signed as Free Agent June 2 T Wille Smith Signed as Free Agent June 2 T Tovar Allen Waived June 9 T Bryce Quigley Signed as Free Agent June 9 T Bryce Quigley Signed as Free Agent July 27 RB Machael Hill Waived July 31 LB Jaff aced Davis Placed on Active/Non-Footall Injury List July 31 LB Jaff aced Davis Waived from Non-Foothall Injury List July 31 LB Jaff aced Davis Waived from Non-Foothall Injury List July 31 LB Darann McCollum Waived August 5 CB Break Pree Agent August 5 CB Tevin Mitchel Waived (Designated Injured) August 5 CB Tron Mackey Signed as Free Agent August 6 TE Nilke P	DATE	POS	NAME	TRANSACTION
May 27GChris ChesterReleasedMay 28CBTracy PorterReleasedMay 28CBTrey WolfeSigned as College Free AgentMay 28CBTrey WolfeSigned as Free AgentJune 1NTJernel PoweSigned as Free AgentJune 2TWils SmithSigned as Free AgentJune 2TTovar AllenWaivedJune 9TBryce QuigleySigned as Free AgentJule 9RBMichael HillWaivedJuly 23RBMichael HillWaivedJuly 27RBMack BrownSigned as Free AgentJuly 30LBJaGared DavisPlaced on Active/Non-Football Injury ListJuly 31LBJaGared DavisWaived from Non-Football Injury ListJuly 31LBJaGared DavisWaived from Non-Football Injury ListAugust 1CBDesnara McCullumWaivedAugust 5CBDreQuan HockeySigned as Free AgentAugust 5CBTevin MitchelWaivedAugust 5SPhillp ThomasWaivedAugust 6TENikehelSigned as Rree AgentAugust 7LBTevardo WilliamsWaived (Designated Injured)August 6TENikehelSigned as Free AgentAugust 7LBTevardo WilliamsWaived (Designated Injured)August 8SPhillp ThomasWaivedAugust 9SPhillp ThomasWaivedAugust 16TEL				
May 27CBTracy PorterReleasedMay 28CBTaky HassonSigned as College Free AgentMay 28CBTrey WolleSigned as Free AgentJane 1NTJerrell PoweSigned as Free AgentJane 2TWille SmithSigned as Free AgentJane 2TTovar AllenWaivedJane 9QBHutson MasonWaivedJany 30LBJaGared DavisPlaced on Active/Non-Foothall Injury ListJuly 30LBJaGared DavisPlaced on Active/Non-Foothall Injury ListJuly 31LBJaGared DavisWaivedJuly 31LBJaGared DavisSigned as Free AgentJuly 31LBJaGared DavisWaivedAugust 1CBDeshazor EverettSigned as Free AgentAugust 5CBBrey Oan HoskeySigned as College Free AgentAugust 5CBBrey Oan HoskeySigned as Sree AgentAugust 6TESigned as Free AgentAugust 7LBSage HaroldSigned as Free AgentAugust 16TENaivedAugust 16TESigned as Free AgentAugust 16TENaivedAugust 16TENaivedAugust 16TENaivedAugust 16TENaived<	May 26	DL	Daryl Waud	Waived (Designated Left Squad)
May 28CBTajh HassonSigned as College Free AgentMay 28CBTrey WolfeSigned as Free AgentJune 1NTJernel PoweSigned as Free AgentJune 2TWillic SmithSigned as Free AgentJune 9CBHutson MasonWaivedJune 9CBHutson MasonWaivedJuly 23RBMichael HillWaivedJuly 30LBJaGard DavisSigned as Free AgentJuly 31LBJaGard DavisSigned as Free AgentJuly 31LBJaGard DavisWaived from Non-Football Injury ListJuly 31LBJaGard DavisWaivedAugust 1CBDeshazor EverettSigned as Free AgentAugust 5CBBreyan McCannSigned as Free AgentAugust 5CBTevin MitchelWaivedAugust 5CBTevin MitchelWaivedAugust 6TESigned as Free AgentAugust 7LBSigned as Free AgentAugust 8RBSage HaroldSigned as Free AgentAugust 6TEPrevando WilliamsWaivedAugust 7RBSage HaroldSigned as Free AgentAugust 8RBSage HaroldSigned as Free AgentAugust 16TEEmst Brun, Jr.Signed as Free AgentAugust 16TEJogan PaulsenPlaced on Reserve/Injured ListAugust 16TEJogan PaulsenPlaced on Reserve/Injured ListAugust 16TEJogan Paulsen </td <td>May 27</td> <td>G</td> <td>Chris Chester</td> <td>Released</td>	May 27	G	Chris Chester	Released
May 28CBTrey WolfeSigned as Free AgentJune 1NTJerrell PoweSigned as Free AgentJune 2TTovar AllenWaivedJune 9TBryce QuigleySigned as Free AgentJune 9RBMichael HillWaivedJuly 23RBMichael HillWaivedJuly 21RBMichael HillWaivedJuly 23LBJacGared DavisPlaced on Active/Non-Football Injury ListJuly 31LBJarGared DavisSigned as Free AgentJuly 31LBJarGared DavisWaived from Non-Football Injury ListJuly 31LBJarGared DavisSigned as Free AgentJuly 31LBJarGared DavisSigned as Free AgentJuly 31LBJarGared DavisSigned as Free AgentAugust 1CBDeshazor EverettSigned as Free AgentAugust 5CBPraya McCannSigned as Free AgentAugust 5CBPring McCannSigned as Free AgentAugust 5SPhillip ThomasWaivedAugust 14LBSage HaroloSigned as Free AgentAugust 16TEIerser Haru, Jr.Signed as Free AgentAugust 16TEIerser Haru, Jr.Signed as Free AgentAugust 16TEJoan PaulsenWaived (Designated Injured)August 16TELogna PaulsenPlaced on Reserve/Injured ListAugust 16TELogna PaulsenPlaced on Reserve/Injured ListAugust 16TE	May 27	CB	Tracy Porter	Released
June 1NTJernel PoweSigned as Free AgentJune 2TWillie SmithSigned as Free AgentJune 2TByce QuigleySigned as Free AgentJune 9QBHutson MasonWaivedJuny 20RBMack BrunSigned as Free AgentJuly 27RBMack BrownSigned as Free AgentJuly 30LBJa'Gared DavisPlaced on Active/Non-Football Injury ListJuly 31LBJa'Gared DavisWaived from Non-Football Injury ListJuly 31LBJa'Gared DavisWaived from Non-Football Injury ListAugust 1CBDeshazor EverettSigned as Free AgentAugust 1LBJasman McCullumWaivedAugust 5CBPreQuan HoskeySigned as Colleg Free AgentAugust 5CBPreVin MitchetWaived (Designated Injured)August 5SPhillip ThomasWaived (Designated Injured)August 6TEErevardo WilliamsWaived (Designated Injured)August 16TEIcogan PaulsenPlaced on Reserve/Injured ListAugust 16TEJoj WilliamsSigned as Free AgentAugust 16TENeared Dat Si	May 28	CB	Tajh Hasson	Signed as College Free Agent
June 2TWillie SmithSigned as Free AgentJune 2TTovar AlenWaivedJune 9TBryce QuigleySigned as Free AgentJune 9QBHutson MasonWaivedJuly 23RBMichael HillWaivedJuly 27RBMack BrownSigned as Free AgentJuly 30LBJaCared DavisPlaced on Active/Non-Football Injury ListJuly 31LBJouro GaletteSigned as Free AgentJuly 31LBJouro GaletteSigned as Free AgentAugust 1LBDasman McCullumWaivedAugust 5CBDreQuan HoskeySigned as Free AgentAugust 5CBBryan McCannSigned as Free AgentAugust 5SPhillip ThomasWaivedAugust 16LBSigned an Sfree AgentAugust 16LBSigned an Sfree AgentAugust 16TENaived Designated Injured)August 16TENaived Designated InjuredAugust 16TENaived Designated Injured ListAugust 16TENilliamsWaived Designated InjuredAugust 16TEJoure PhileNaived Designated InjuredAugust 16TENille PhilNaived Designated InjuredAugust 16TEJoure PhileNaived Designated InjuredAugust 16TEJoure PhileNaived Designated InjuredAugust 16TENille PhileNaived Designated InjuredAugust 16TENille PhileNai	May 28	CB	Trey Wolfe	Signed as Free Agent
June 2TTovar AllenWaivedJune 9QBHuson MasonWaivedJune 9QBHuson MasonWaivedJuly 23RBMichacl HillWaivedJuly 27RBMack BrownSigned as Free AgentJuly 30LBJaGared DavisPlaced on Active/Non-Football Injury ListJuly 31LBJaiGared DavisWaived from Non-Football Injury ListJuly 31LBJaGared DavisWaivedAugust 1CBDeshazor EverettSigned as Free AgentAugust 5CBDroQuan HoskeySigned as Free AgentAugust 5CBBryan McCannSigned as Free AgentAugust 5CBTevin MitchelWaivedAugust 5CBTevin MitchelWaivedAugust 5CBTevin MitchelWaived (Designated Injured)August 1LBSage HaroldSigned as Free AgentAugust 1LBTevardo WilliamsWaived (Designated Injured)August 14LBTevardo WilliamsWaived (Designated Injured)August 16TEInites PaulPlaced on Reserve/Injured ListAugust 16TEJohas Red, Jr.Waived from Reserve/Injured ListAugust 16TEJohas Red, Jr.Reverted to Reserve/Injured ListAugust 16TEJohas Red, Jr.Reverted to Reserve/Injured ListAugust 16TEJohas Red, Jr.Reverted to Reserve/Injured ListAugust 16TEJohasham RavieWaivedAugust	June 1	NT	Jerrell Powe	Signed as Free Agent
June 9TBryce QuigleySigned as Free AgentJune 9QBHutson MasonWaivedJuly 23RBMichael HillWaivedJuly 27RBMack BrownSigned as Free AgentJuly 30LBJaGared DavisPlaced on Active/Non-Football Injury ListJuly 31LBJunior GaleteSigned as Free AgentJuly 31LBJoarden DavisWaived from Non-Football Injury ListAugust 1CBDeshazor EverettSigned as Free AgentAugust 5CBDreQuan HoskeySigned as College Free AgentAugust 5CBTrequan HoskeySigned as Free AgentAugust 5CBTrequan HoskeySigned as Free AgentAugust 5SPhillip ThomasWaived Cosignated Injured)August 5SPhillip ThomasWaived Cosignated Injured)August 6TEErnst Brun, Jr.Signed as Free AgentAugust 14LBSage HaroldSigned as Free AgentAugust 16TEIcagan PaulsenPlaced on Reserve/Injured ListAugust 16TELogan PaulsenPlaced on Reserve/Injured ListAugust 16TEJolan Arice (Designated Injured)August 17LBTrevardo WilliamsSigned as Free AgentAugust 18RBSilas Redd, Jr.Reverted to Reserve/InjuredAugust 19LBTrevardo WilliamsSigned as Free AgentAugust 10TED.J. WilliamsSigned as Free AgentAugust 11LBTrevardo	June 2	Т		Signed as Free Agent
June 9QBHutson MasonWaivedJuly 23RBMichael HillWaivedJuly 27RBMack BrownSigned as Free AgentJuly 30LBJa Gared DavisPlaced on Active/Non-Football Injury ListJuly 31LBJa Gared DavisWaived from Non-Football Injury ListJuly 31LBJa Gared DavisWaived from Non-Football Injury ListAugust 1LBDasman McCullumWaivedAugust 5CBFree AgentSigned as Free AgentAugust 5CBFrevin MitchelWaivedAugust 5CBFrevin MitchelWaived Obesignated Injured)August 5SPhillip ThomasWaived Obesignated Injured)August 6CBTrevardo WilliamsSigned as Free AgentAugust 16TESage HaroldSigned as Free AgentAugust 16TEFrems Brun, Jr.Signed as Free AgentAugust 16TEIsines PaulPlaced on Reserve/Injured ListAugust 16TEIsias Redd, Jr.Signed as Free AgentAugust 16TEJ. J. WilliamsSigned as Free AgentAugust 17LBTrevardo WilliamsRevert	June 2	Т	Tovar Allen	Waived
July 23RBMichael HillWaivedJuly 27RBMack BrownSigned as Free AgentJuly 30LBJaGared DavisPlaced on Active/Non-Football Injury ListJuly 31LBJunior GaletteSigned as Free AgentJuly 31LBDasinan McCullumWaived from Non-Football Injury ListAugust 1CBDeshazor EverettSigned as Free AgentAugust 5CBDreQuan HoskeySigned as College Free AgentAugust 5CBBryan McCullumWaivedAugust 5CBBryan McCullumWaivedAugust 5CBBryan McCannSigned as Free AgentAugust 5SPhillip ThomasWaived (Designated Injured)August 14LBSage HaroldSigned as Free AgentAugust 16FEErest Brun, Jr.Signed as Free AgentAugust 16FEIsage HaroldSigned as Free AgentAugust 16FEJolgan PaulsenPlaced on Reserve/Injured ListAugust 16FEJolgan PaulsenPlaced on Reserve/Injured ListAugust 16FEJolgan PaulsenReverted to Reserve/InjuredAugust 17LBTrevardo WilliamsReverted to Reserve/InjuredAugust 18RBSilas Redd, Jr.Reverted to Reserve/Injured ListAugust 19LBTrevardo WilliamsWaived from Reserve/Injured ListAugust 20TEJolacetterAcquired via Trade from San FranciscoAugust 31TEDerek CarrierAcquired via Trade from San		Т		Signed as Free Agent
July 27RBMack BrownSigned as Free AgentJuly 30LBJa'Gared DavisPlaced on Active/Non-Football Injury ListJuly 31LBJa'Gared DavisWaived from Non-Football Injury ListAugust 1CBDeshazor EverettSigned as Free AgentAugust 1LBJaGared DavisWaived from Non-Football Injury ListAugust 1LBDasman McCullumWaivedAugust 5CBDreQuan HoskeySigned as Free AgentAugust 5CBTevin MitchelWaived (Designated Injured)August 5SPhillip ThomasWaivedAugust 1LBSage HaroldSigned as Free AgentAugust 1LBSage HaroldWaived (Designated Injured)August 14LBTreevardo WilliamsWaived (Designated Injured)August 16TEIrevardo WilliamsWaived Oesignated Injured)August 16TELGan PaulsenPlaced on Reserve/Injured ListAugust 16TELGan PaulsenPlaced on Reserve/Injured IstAugust 16TEJal Redd, Jr.Reverted to Reserve/InjuredAugust 17LBTrevardo WilliamsReverted to Reserve/InjuredAugust 18RBSilas Redd, Jr.Reverted to Reserve/InjuredAugust 19LBTrevardo WilliamsWaived from San FranciscoAugust 19LBTrevardo WilliamsWaived from San FranciscoAugust 19LBJan GatettePlaced on Reserve/Injured ListAugust 31TEEms Brun, Jr.<	June 9			Waived
July 30LBJa'Gared DavisPlaced on Active/Non-Football Injury ListJuly 31LBJunior GaletteSigned as Free AgentJuly 31LBJa'Gared DavisWaived from Non-Football Injury ListAugust 1CBDeshazor EverettSigned as Free AgentAugust 1LBDasman McCullumWaivedAugust 5CBBrequan HoskeySigned as Free AgentAugust 5CBBryan McCannSigned as Free AgentAugust 5SPhillip ThomasWaivedAugust 1LBSage HaroldSigned as Free AgentAugust 1LBSage HaroldSigned as Free AgentAugust 14LBSage HaroldSigned as Free AgentAugust 14LBTrevardo WilliamsWaived (Designated Injured)August 16TENiles PaulPlaced on Reserve/Injured ListAugust 16TENiles PaulPlaced on Reserve/Injured ListAugust 16TED.J. WilliamsSigned as Free AgentAugust 16TED.J. WilliamsSigned as Free AgentAugust 16TED.J. WilliamsSigned as Free AgentAugust 17LBTrevardo WilliamsReverted to Reserve/Injured ListAugust 19LBTrevardo WilliamsWaived from Reserve/Injured with Injury SettlementAugust 11LBJuino' GalettePlaced on Reserve/Injured ListAugust 19LBTrevardo WilliamsWaived con Reserve/Injured ListAugust 11LBJunior GalettePlaced on	-			
July 31LBJunior GaletteSigned as Free AgentJuly 31LBJa'Gared DavisWaived from Non-Football Injury ListAugust 1CBDeshazor EverettSigned as Free AgentAugust 1LBDasman McCulumWaivedAugust 5CBDreQuan HoskeySigned as College Free AgentAugust 5CBBryan McCannSigned as Free AgentAugust 5CBTevin MitchelWaived (Designated Injured)August 5SPhillip ThomasWaivedAugust 1LBSage HaroldSigned as Free AgentAugust 14LBSage HaroldSigned as Free AgentAugust 16TEErnst Brun, Jr.Signed as Free AgentAugust 16TEInsternation (Designated Injured)August 16TELogan PaulsenPlaced on Reserve/Injured ListAugust 16TELogan PaulsenPlaced on Reserve/Injured ListAugust 16TED.J. WilliamsSigned as Free AgentAugust 17LBTrevardo WilliamsReverted to Reserve/InjuredAugust 18RBSilas Redd, Jr.Reverted to Reserve/InjuredAugust 21TEDerek CarrierAcquired rom Reserve/Injured ListAugust 31TEDrew CarrierAcquired vired from Reserve/Injured ListAugust 31TEDyshawn DavisWaivedAugust 31TEChase DixonWaivedAugust 31TEDyshawn DavisWaivedAugust 31TEChase DixonWaived </td <td>-</td> <td></td> <td></td> <td></td>	-			
July 31LBJa'Gared DavisWaived from Non-Football Injury ListAugust 1CBDeshazor EverettSigned as Free AgentAugust 1LBDasman McCullumWaivedAugust 5CBDreQuan HoskeySigned as College Free AgentAugust 5CBBryan McCannSigned as Free AgentAugust 5CBTevin MitchelWaived (Designated Injured)August 5SPhillip ThomasWaived (Designated Injured)August 1LBSage HaroldSigned as Free AgentAugust 14LBTrevardo WilliamsWaived (Designated Injured)August 16TEErnst Brun, Jr.Signed as Free AgentAugust 16TEInser NulliamsWaived (Designated Injured)August 16TEJogan PaulsenPlaced on Reserve/Injured ListAugust 16TEJogan PaulsenPlaced on Reserve/Injured ListAugust 17LBTrevardo WilliamsReverted to Reserve/InjuredAugust 18RBSilas Redd, Jr.Reverted to Reserve/InjuredAugust 19LBTrevardo WilliamsWaived from Reserve/Injured with Injury SettlementAugust 31TEDerek CarrierAcquired via Trade from San FranciscoAugust 31EStand Adam HaywardPlaced on Reserve/Injured ListAugust 31EJohano DavisWaivedAugust 31EErnst Brun, Jr.WaivedAugust 31EErnst Brun, Jr.WaivedAugust 31EStand DavisWaived <td>-</td> <td></td> <td></td> <td></td>	-			
August 1CBDeshazor EverettSigned as Free AgentAugust 1LBDasman McCullumWaivedAugust 5CBDreQuan HoskeySigned as College Free AgentAugust 5CBBryan McCannSigned as Free AgentAugust 5CBTevin MitchelWaived (Designated Injured)August 5SPhillip ThomasWaivedAugust 14LBSage HaroldSigned as Free AgentAugust 14LBTrevardo WilliamsWaived (Designated Injured)August 16TEErnst Brun, Jr.Signed as Free AgentAugust 16TEIcogan PaulsenPlaced on Reserve/Injured ListAugust 16TELogan PaulsenPlaced on Reserve/Injured ListAugust 16TED.J. WilliamsSigned as Free AgentAugust 16TED.J. WilliamsSigned as Free AgentAugust 16TED.J. WilliamsSigned on Reserve/Injured ListAugust 16TED.J. WilliamsSigned as Free AgentAugust 17LBTrevardo WilliamsReverted to Reserve/InjuredAugust 18RBSilas Redd, Jr.Reverted to Reserve/InjuredAugust 19LBTrevardo WilliamsWaived from Reserve/Injured with Injury SettlementAugust 30LBJunior GalettePlaced on Reserve/Injured ListAugust 31TEDerek CarrierAcquired via Trade from San FranciscoAugust 31TEChase DixonWaivedAugust 31TEChase DixonWaived <t< td=""><td>-</td><td></td><td></td><td></td></t<>	-			
August 1LBDasman McCullumWaivedAugust 5CBDreQuan HoskeySigned as College Free AgentAugust 5CBBryan McCannSigned as Free AgentAugust 5CBTevin MitchelWaived (Designated Injured)August 5SPhillip ThomasWaivedAugust 14LBSage HaroldSigned as Free AgentAugust 14LBSage HaroldSigned as Free AgentAugust 16TEErnst Brun, Jr.Signed as Free AgentAugust 16TEInst Brun, Jr.Signed as Free AgentAugust 16TELogan PaulsenPlaced on Reserve/Injured ListAugust 16TED.J. WilliamsSigned as Free AgentAugust 16TED.J. WilliamsSigned as Free AgentAugust 16TED.J. WilliamsSigned as Free AgentAugust 17LBTrevardo WilliamsReverted to Reserve/Injured ListAugust 18RBSilas Redd, Jr.Reverted to Reserve/InjuredAugust 19LBTrevardo WilliamsWaived from Reserve/InjuredAugust 21TEDerek CarrierAcquired via Trade from San FranciscoAugust 31TEErnst Brun, Jr.WaivedAugust 31	-			
August 5CBDreQuan HoskeySigned as College Free AgentAugust 5CBBryan McCannSigned as Free AgentAugust 5CBTevin MitchelWaived (Designated Injured)August 5SPhillip ThomasWaivedAugust 1LBSage HaroldSigned as Free AgentAugust 14LBTrevardo WilliamsWaived (Designated Injured)August 16TEErnst Brun, Jr.Signed as Free AgentAugust 16TENiles PaulPlaced on Reserve/Injured ListAugust 16TELogan PaulsenPlaced on Reserve/Injured ListAugust 16TED.J. WilliamsSigned as Free AgentAugust 16RBSilas Redd, Jr.Waived (Designated Injured)August 17LBTrevardo WilliamsReverted to Reserve/InjuredAugust 18RBSilas Redd, Jr.Reverted to Reserve/InjuredAugust 21TEDerek CarrierAcquired via Trade from San FranciscoAugust 31TEParedo WilliamsWaivedAugust 31LBJuyawardPlaced on Reserve/Injured ListAugust 31LBJuyawardWaivedAugust 31LBJuyawardWaivedAugust 31LBJuyawardWaivedAugust 31LBJuyawardWaivedAugust 31LBJuyawardWaivedAugust 31LBJoyahawn DavisWaivedAugust 31LBJoyahawn DavisWaived <trr<tr>August 31LBJoyahawn</trr<tr>	-			
August 5CBBryan McCannSigned as Free AgentAugust 5CBTevin MitchelWaived (Designated Injured)August 5SPhillip ThomasWaivedAugust 14LBSage HaroldSigned as Free AgentAugust 14LBTrevardo WilliamsWaived (Designated Injured)August 16TEErnst Brun, Jr.Signed as Free AgentAugust 16TELogan PaulsenPlaced on Reserve/Injured ListAugust 16TELogan PaulsenPlaced on Reserve/Injured ListAugust 16TED.J. WilliamsSigned as Free AgentAugust 16TED.J. WilliamsSigned as Free AgentAugust 17LBTrevardo WilliamsReverted to Reserve/InjuredAugust 18RBSilas Redd, Jr.Reverted to Reserve/InjuredAugust 21TEDerek CarrierAcquired via Trade from San FranciscoAugust 21TEDerek CarrierAcquired via Trade from San FranciscoAugust 31TEFres Brun, Jr.WaivedAugust 31TEChase DixonWaivedAugust 31TEChase DixonWaivedAugust 31CBTajh HassonWaivedAugust 31CBTory JonesWaivedAugust 31KTory JonesWaivedAugust 31KTy LongWaivedAugust 31KTy LongWaivedAugust 31KTy LongWaivedAugust 31KTy LongWaived	-			
August 5CBTevin MitchelWaived (Designated Injured)August 5SPhillip ThomasWaivedAugust 14LBSage HaroldSigned as Free AgentAugust 14LBTrevardo WilliamsWaived (Designated Injured)August 16TEErnst Brun, Jr.Signed as Free AgentAugust 16TENiles PaulPlaced on Reserve/Injured ListAugust 16TELogan PaulsenPlaced on Reserve/Injured ListAugust 16TED.J. WilliamsSigned as Free AgentAugust 16TED.J. WilliamsSigned as Free AgentAugust 17LBTrevardo WilliamsReverted to Reserve/InjuredAugust 18RBSilas Redd, Jr.Reverted to Reserve/InjuredAugust 19LBTrevardo WilliamsWaived from Reserve/InjuredAugust 21TEDerek CarrierAcquired via Trade from San FranciscoAugust 31TEFrenst GautePlaced on Reserve/Injured ListAugust 31TEErnst Brun, Jr.WaivedAugust 31TEChase DixonWaivedAugust 31TEChase DixonWaivedAugust 31CBTajh HassonWaivedAugust 31CBTajh HassonWaivedAugust 31CBDreQuan HoskeyWaivedAugust 31CBDreQuan HoskeyWaivedAugust 31CBTajh JanoWaivedAugust 31CBDreQuan HoskeyWaivedAugust 31KTy Long	-		-	
August 5SPhillip ThomasWaivedAugust 14LBSage HaroldSigned as Free AgentAugust 14LBTrevardo WilliamsWaived (Designated Injured)August 16TEErnst Brun, Jr.Signed as Free AgentAugust 16TENiles PaulPlaced on Reserve/Injured ListAugust 16TELogan PaulsenPlaced on Reserve/Injured ListAugust 16TELogan PaulsenPlaced on Reserve/Injured ListAugust 16TED.J. WilliamsSigned as Free AgentAugust 16TED.J. WilliamsReverted to Reserve/InjuredAugust 17LBTrevardo WilliamsReverted to Reserve/InjuredAugust 18RBSilas Redd, Jr.Reverted to Reserve/InjuredAugust 19LBTrevardo WilliamsWaived from Reserve/InjuredAugust 21TEDerek CarrierAcquired via Trade from San FranciscoAugust 30LBJunior GalettePlaced on Reserve/Injured ListAugust 31TEErnst Brun, Jr.WaivedAugust 31TEChase DixonWaivedAugust 31TEChase DixonWaivedAugust 31CBTajh HassonWaivedAugust 31CBDreQuan HoskeyWaivedAugust 31CBDreQuan HoskeyWaivedAugust 31KTony JonesWaivedAugust 31KTony JonesWaivedAugust 31KTony JonesWaivedAugust 31KTony J	-		-	
August 14LBSage HaroldSigned as Free AgentAugust 14LBTrevardo WilliamsWaived (Designated Injured)August 16TEErnst Brun, Jr.Signed as Free AgentAugust 16TENiles PaulPlaced on Reserve/Injured ListAugust 16TELogan PaulsenPlaced on Reserve/Injured ListAugust 16TELogan PaulsenPlaced on Reserve/Injured ListAugust 16TELogan PaulsenPlaced on Reserve/Injured ListAugust 16TED.J. WilliamsSigned as Free AgentAugust 17LBTrevardo WilliamsReverted to Reserve/InjuredAugust 18RBSilas Redd, Jr.Reverted to Reserve/InjuredAugust 19LBTrevardo WilliamsWaived from Reserve/InjuredAugust 21TEDerek CarrierAcquired via Trade from San FranciscoAugust 31TEBraun Jr.WaivedAugust 31TEChase DixonWaivedAugust 31TEChase DixonWaivedAugust 31TEChase DixonWaivedAugust 31CBTaj HassonWaivedAugust 31CBTony JonesWaivedAugust 31KTony JonesWaivedAugust 31KTony JonesWaivedAugust 31KTony JonesWaivedAugust 31FEDevin MahinaWaivedAugust 31FEDevin MahinaWaivedAugust 31FEDevin MahinaWaived<	-			
August 14LBTrevardo WilliamsWaived (Designated Injured)August 16TEErnst Brun, Jr.Signed as Free AgentAugust 16TENiles PaulPlaced on Reserve/Injured ListAugust 16TELogan PaulsenPlaced on Reserve/Injured ListAugust 16TED.J. WilliamsSigned as Free AgentAugust 16TED.J. WilliamsReverted to Reserve/InjuredAugust 17LBTrevardo WilliamsReverted to Reserve/InjuredAugust 18RBSilas Redd, Jr.Reverted to Reserve/InjuredAugust 19LBTrevardo WilliamsWaived from Reserve/Injured with Injury SettlementAugust 21TEDerek CarrierAcquired via Trade from San FranciscoAugust 30LBJunior GalettePlaced on Reserve/Injured ListAugust 31TEErnst Brun, Jr.WaivedAugust 31TEChase DixonWaivedAugust 31TEChase DixonWaivedAugust 31CBTequan HoskeyWaivedAugust 31CBDreQuan HoskeyWaivedAugust 31CBDreQuan HoskeyWaivedAugust 31KTy LongWaivedAugust 31KTo LongWaivedAugust 31FEDevin MahinaWaivedAugust 31CBDrevin MahinaWaivedAugust 31CBDrevin MahinaWaivedAugust 31FEDevin MahinaWaivedAugust 31FEDevin Mahina <t< td=""><td>-</td><td></td><td>•</td><td></td></t<>	-		•	
August 16TEErnst Brun, Jr.Signed as Free AgentAugust 16TENiles PaulPlaced on Reserve/Injured ListAugust 16TELogan PaulsenPlaced on Reserve/Injured ListAugust 16TED.J. WilliamsSigned as Free AgentAugust 16TED.J. WilliamsSigned as Free AgentAugust 17LBTrevardo WilliamsReverted to Reserve/InjuredAugust 18RBSilas Redd, Jr.Reverted to Reserve/InjuredAugust 19LBTrevardo WilliamsWaived from Reserve/Injured with Injury SettlementAugust 21TEDerek CarrierAcquired via Trade from San FranciscoAugust 30LBJunior GalettePlaced on Reserve/Injured ListAugust 31TEErnst Brun, Jr.WaivedAugust 31LBDyshawn DavisWaivedAugust 31CBTajh HassonWaivedAugust 31CBDreQuan HoskeyWaivedAugust 31KTy LongWaivedAugust 31KTy LongWaivedAugust 31KTy LongWaivedAugust 31KToy LongWaivedAugust 31FEDevin MahinaWaivedAugust 31FEDevin MahinaWaivedAugust 31CBBryan McCannReleased	-		•	
August 16TENiles PaulPlaced on Reserve/Injured ListAugust 16TELogan PaulsenPlaced on Reserve/Injured ListAugust 16RBSilas Redd, Jr.Waived (Designated Injured)August 16TED.J. WilliamsSigned as Free AgentAugust 17LBTrevardo WilliamsReverted to Reserve/InjuredAugust 18RBSilas Redd, Jr.Reverted to Reserve/InjuredAugust 19LBTrevardo WilliamsWaived from Reserve/Injured with Injury SettlementAugust 21TEDerek CarrierAcquired via Trade from San FranciscoAugust 30LBJunior GalettePlaced on Reserve/Injured ListAugust 31TEErnst Brun, Jr.WaivedAugust 31TEChase DixonWaivedAugust 31CBTajh HassonWaivedAugust 31CBDreQuan HoskeyWaivedAugust 31KTy LongWaivedAugust 31KTy LongWaivedAugust 31FEDerluan HoskeyWaivedAugust 31KTy LongWaivedAugust 31FEDevin MahinaWaivedAugust 31FEDevin MahinaWaivedAugust 31FEDevin MahinaWaived	-			
August 16TELogan PaulsenPlaced on Reserve/Injured ListAugust 16RBSilas Redd, Jr.Waived (Designated Injured)August 16TED.J. WilliamsSigned as Free AgentAugust 17LBTrevardo WilliamsReverted to Reserve/InjuredAugust 18RBSilas Redd, Jr.Reverted to Reserve/Injured with Injury SettlementAugust 19LBTrevardo WilliamsWaived from Reserve/Injured with Injury SettlementAugust 21TEDerek CarrierAcquired via Trade from San FranciscoAugust 30LBJunior GalettePlaced on Reserve/Injured ListAugust 31TEErnst Brun, Jr.WaivedAugust 31TEChase DixonWaivedAugust 31CBTajh HassonWaivedAugust 31CBTory JonesWaivedAugust 31KTy LongWaivedAugust 31KTy LongWaivedAugust 31KTy LongWaivedAugust 31KTy LongWaivedAugust 31KTy LongWaivedAugust 31KTy LongWaivedAugust 31FDevin MahinaWaivedAugust 31FDevin MahinaWaivedAugust 31FDevin MahinaWaivedAugust 31FDevin MahinaWaivedAugust 31FDevin MahinaWaivedAugust 31FDevin MahinaWaivedAugust 31FDevin MahinaWaiv	-			
August 16RBSilas Redd, Jr.Waived (Designated Injured)August 16TED.J. WilliamsSigned as Free AgentAugust 17LBTrevardo WilliamsReverted to Reserve/InjuredAugust 18RBSilas Redd, Jr.Reverted to Reserve/InjuredAugust 19LBTrevardo WilliamsWaived from Reserve/Injured with Injury SettlementAugust 21TEDerek CarrierAcquired via Trade from San FranciscoAugust 30LBJunior GalettePlaced on Reserve/Injured ListAugust 31TEErnst Brun, Jr.WaivedAugust 31TEChase DixonWaivedAugust 31CBTajh HassonWaivedAugust 31CBDreQuan HoskeyWaivedAugust 31KTony JonesWaivedAugust 31KTony JonesWaivedAugust 31KTony JonesWaivedAugust 31FDevin MahinaWaivedAugust 31FDevin MahinaWaivedAugust 31CBBryan McCannRelased	-			-
August 16TED.J. WilliamsSigned as Free AgentAugust 17LBTrevardo WilliamsReverted to Reserve/InjuredAugust 18RBSilas Redd, Jr.Reverted to Reserve/InjuredAugust 19LBTrevardo WilliamsWaived from Reserve/Injured with Injury SettlementAugust 21TEDerek CarrierAcquired via Trade from San FranciscoAugust 22LBAdam HaywardPlaced on Reserve/Injured ListAugust 30LBJunior GalettePlaced on Reserve/Injured ListAugust 31TEErnst Brun, Jr.WaivedAugust 31TEChase DixonWaivedAugust 31TEChase DixonWaivedAugust 31CBTajh HassonWaivedAugust 31CBDreQuan HoskeyWaivedAugust 31KTy LongWaivedAugust 31KTy LongWaivedAugust 31TEDevin MahinaWaivedAugust 31CBBryan McCannReieaed	-		•	
August 17LBTrevardo WilliamsReverted to Reserve/InjuredAugust 18RBSilas Redd, Jr.Reverted to Reserve/InjuredAugust 19LBTrevardo WilliamsWaived from Reserve/Injured with Injury SettlementAugust 21TEDerek CarrierAcquired via Trade from San FranciscoAugust 22LBAdam HaywardPlaced on Reserve/Injured ListAugust 30LBJunior GalettePlaced on Reserve/Injured ListAugust 31TEErnst Brun, Jr.WaivedAugust 31LBDyshawn DavisWaivedAugust 31CBTajh HassonWaivedAugust 31CBTony JonesWaivedAugust 31CBTony JonesWaivedAugust 31KTy LongWaivedAugust 31KTy LongWaivedAugust 31TEDevin MahinaWaivedAugust 31FDevin MahinaWaivedAugust 31F <td>-</td> <td></td> <td></td> <td></td>	-			
August 18RBSilas Redd, Jr.Reverted to Reserve/InjuredAugust 19LBTrevardo WilliamsWaived from Reserve/Injured with Injury SettlementAugust 21TEDerek CarrierAcquired via Trade from San FranciscoAugust 22LBAdam HaywardPlaced on Reserve/Injured ListAugust 30LBJunior GalettePlaced on Reserve/Injured ListAugust 31TEErnst Brun, Jr.WaivedAugust 31LBDyshawn DavisWaivedAugust 31CBTajh HassonWaivedAugust 31CBTory JonesWaivedAugust 31CBDreQuan HoskeyWaivedAugust 31KTy LongWaivedAugust 31FDevin MahinaWaivedAugust 31FDevin MahinaWaivedAugust 31FDevin MahinaWaivedAugust 31FDevin MahinaWaivedAugust 31FDevin MahinaWaivedAugust 31FDevin MahinaWaived	•			
August 19LBTrevardo WilliamsWaived from Reserve/Injured with Injury SettlementAugust 21TEDerek CarrierAcquired via Trade from San FranciscoAugust 22LBAdam HaywardPlaced on Reserve/Injured ListAugust 30LBJunior GalettePlaced on Reserve/Injured ListAugust 31TEErnst Brun, Jr.WaivedAugust 31LBDyshawn DavisWaivedAugust 31TEChase DixonWaivedAugust 31CBTajh HassonWaivedAugust 31LBIorzo HighsmithWaivedAugust 31CBDreQuan HoskeyWaivedAugust 31KTy LongWaivedAugust 31KTy LongWaivedAugust 31CBDevin MahinaWaivedAugust 31CBBryan McCannReleased	•			
August 21TEDerek CarrierAcquired via Trade from San FranciscoAugust 22LBAdam HaywardPlaced on Reserve/Injured ListAugust 30LBJunior GalettePlaced on Reserve/Injured ListAugust 31TEErnst Brun, Jr.WaivedAugust 31LBDyshawn DavisWaivedAugust 31TEChase DixonWaivedAugust 31CBTajh HassonWaivedAugust 31LBAlonzo HighsmithWaivedAugust 31CBDreQuan HoskeyWaivedAugust 31KTy LongWaivedAugust 31TEDevin MahinaWaivedAugust 31CBBryan McCannReleased	-			0
August 22LBAdam HaywardPlaced on Reserve/Injured ListAugust 30LBJunior GalettePlaced on Reserve/Injured ListAugust 31TEErnst Brun, Jr.WaivedAugust 31LBDyshawn DavisWaivedAugust 31TEChase DixonWaivedAugust 31CBTajh HassonWaivedAugust 31LBAlonzo HighsmithWaivedAugust 31CBDreQuan HoskeyWaivedAugust 31KTy LongWaivedAugust 31TEDevin MahinaWaivedAugust 31CBBryan McCannReleased	-			
August 30LBJunior GalettePlaced on Reserve/Injured ListAugust 31TEErnst Brun, Jr.WaivedAugust 31LBDyshawn DavisWaivedAugust 31TEChase DixonWaivedAugust 31CBTajh HassonWaivedAugust 31LBAlonzo HighsmithWaivedAugust 31CBDreQuan HoskeyWaivedAugust 31KTony JonesWaived (Designated Injured)August 31KTy LongWaivedAugust 31TEDevin MahinaWaivedAugust 31CBBryan McCannReleased	•			-
August 31TEErnst Brun, Jr.WaivedAugust 31LBDyshawn DavisWaivedAugust 31TEChase DixonWaivedAugust 31CBTajh HassonWaivedAugust 31LBAlonzo HighsmithWaivedAugust 31CBDreQuan HoskeyWaivedAugust 31WRTony JonesWaived (Designated Injured)August 31KTy LongWaivedAugust 31TEDevin MahinaWaivedAugust 31CBBryan McCannReleased	•		•	•
August 31LBDyshawn DavisWaivedAugust 31TEChase DixonWaivedAugust 31CBTajh HassonWaivedAugust 31LBAlonzo HighsmithWaivedAugust 31CBDreQuan HoskeyWaivedAugust 31WRTony JonesWaived (Designated Injured)August 31KTy LongWaivedAugust 31TEDevin MahinaWaivedAugust 31CBBryan McCannReleased	August 31	TE	Ernst Brun, Jr.	-
August 31CBTajh HassonWaivedAugust 31LBAlonzo HighsmithWaivedAugust 31CBDreQuan HoskeyWaivedAugust 31WRTony JonesWaived (Designated Injured)August 31KTy LongWaivedAugust 31TEDevin MahinaWaivedAugust 31CBBryan McCannReleased	-	LB	Dyshawn Davis	Waived
August 31LBAlonzo HighsmithWaivedAugust 31CBDreQuan HoskeyWaivedAugust 31WRTony JonesWaived (Designated Injured)August 31KTy LongWaivedAugust 31TEDevin MahinaWaivedAugust 31CBBryan McCannReleased	August 31	TE	Chase Dixon	Waived
August 31CBDreQuan HoskeyWaivedAugust 31WRTony JonesWaived (Designated Injured)August 31KTy LongWaivedAugust 31TEDevin MahinaWaivedAugust 31CBBryan McCannReleased	August 31	CB	Tajh Hasson	Waived
August 31WRTony JonesWaived (Designated Injured)August 31KTy LongWaivedAugust 31TEDevin MahinaWaivedAugust 31CBBryan McCannReleased	August 31	LB	Alonzo Highsmith	Waived
August 31KTy LongWaivedAugust 31TEDevin MahinaWaivedAugust 31CBBryan McCannReleased	August 31	CB	DreQuan Hoskey	Waived
August 31TEDevin MahinaWaivedAugust 31CBBryan McCannReleased	August 31	WR	Tony Jones	Waived (Designated Injured)
August 31CBBryan McCannReleased	August 31	Κ	Ty Long	Waived
	August 31	TE	Devin Mahina	Waived
August 31GBryce QuigleyWaived	August 31	CB	Bryan McCann	Released
	August 31	G	Bryce Quigley	Waived

DATE	POS	NAME	TRANSACTION
August 31	Т	Willie Smith	Released
August 31	СВ	Trey Wolfe	Waived
September 1	WR	Tony Jones	Reverted to Reserve/Injured
September 2	WR	Tony Jones	Waived from Reserve/Injured with Injury Settlement
September 5	LB	Houston Bates	Waived
September 5	WR	Reggie Bell	Waived
September 5	RB	Mack Brown	Waived
September 5	FB	Jordan Campbell	Waived (Designated Injured)
September 5	Т	Takoby Cofield	Waived
September 5	DE	Corey Crawford	Waived
September 5	DB	DaMon Cromartie-Smith	Waived (Injury Settlement)
September 5	S	Akeem Davis	Waived (Injury Settlement)
September 5	CB	Quinton Dunbar	Waived
September 5	TE	Je'Ron Hamm	Waived
September 5	LB	Sage Harold	Waived
September 5	C/G	Tyler Larsen	Waived
September 5	WR	Colin Lockett	Waived
September 5	NT	Jerrell Powe	Released
September 5	LB	Terrance Plummer	Waived
September 5	C	Austin Reiter	Waived
September 5	DL	Travian Robertson	Waived
September 5 September 5	WR DL	Evan Spencer Robert Thomas	Waived (Designated Injured) Waived
September 5	DL TE	D.J. Williams	Waived (Injury Settlement)
September 5	RB	Trey Williams	Waived
September 6	LB	Houston Bates	Signed to Practice Squad
September 6	Т	Takoby Cofield	Signed to Practice Squad
September 6	DE	Corey Crawford	Signed to Practice Squad
September 6	CB	Quinton Dunbar	Signed to Practice Squad
September 6	TE	Je'Ron Hamm	Signed to Practice Squad
September 6	LB	Terrance Plummer	Signed to Practice Squad
September 6	RB	Trey Williams	Signed to Practice Squad
September 7	TE	Anthony McCoy	Signed as Free Agent
September 7	FB	Ray Agnew	Signed to Practice Squad
September 7	LB	Ryan Delaire	Signed to Practice Squad
September 7	CB	Deshazor Everett	Waived
September 8	CB	Deshazor Everett	Signed to Practice Squad
September 12	LB	Houston Bates	Signed from Practice Squad to Active Roster
September 12	DE	Frank Kearse	Released
September 14	Κ	Dustin Hopkins	Signed as Free Agent
September 14	DE	Frank Kearse	Signed as Free Agent
September 14	LB	Houston Bates	Waived
September 14	K	Kai Forbath	Waived
September 15	CB	Will Blackmon	Signed as Free Agent
September 15	CB	Dashaun Phillips	Signed to Practice Squad
September 15	S	Duke Ihenacho	Placed on Reserve/Injured List

DATE	POS	NAME	TRANSACTION
September 15	FB	Ray Agnew	Released from Practice Squad
September 16	LB	Houston Bates	Signed to Practice Squad
September 19	LB	Terrance Plummer	Signed from Practice Squad to Active Roster
September 19	DE	Frank Kearse	Released
September 21	DE	Frank Kearse	Signed as Free Agent
September 21	CB	David Amerson	Waived
September 22	LB	Martrell Spaight	Placed on Reserve/Injured List
September 24	FB	Jordan Campbell	Waived from Reserve/Injured with Injury Settlement
September 25	LB	Nico Johnson	Signed to Practice Squad
September 29	LB	Mason Foster	Signed as Free Agent
September 29	CB	Quinton Dunbar	Signed from Practice Squad to Active Roster
September 29	G	Shawn Lauvao	Placed on Injured/Reserve List
September 29	CB	Justin Rogers	Placed on Injured/Reserve List
September 29	С	Austin Reiter	Signed to Practice Squad
September 30	LB	Sage Harold	Signed to Practice Squad
September 30	LB	Ryan Delaire	Signed to Carolina's Active Roster from Practice Squad
October 3	CB	Deshazor Everett	Signed from Practice Squad to Active Roster
October 3	DE	Frank Kearse	Released
October 5	DE	Frank Kearse	Signed as Free Agent
October 5	LB	Terrance Plummer	Waived
October 5	WR	Issac Blakeney	Signed to Practice Squad
October 5	LB	Lynden Trail	Signed to Practice Squad
October 5	LB	Sage Harold	Released from Practice Squad
October 8	CB	Justin Rogers	Released from Reserve/Injured (Passed Physical)
October 12	CB	Deveron Carr	Signed to Practice Squad
October 12	LB	Lynden Trail	Released from Practice Squad
October 16	WR	Colin Lockett	Signed to Practice Squad
October 16	WR	Issac Blakeney	Placed on Practice Squad/Injured List
October 20	RB	Mack Brown	Signed to Practice Squad
October 20	LB	Nico Johnson	Released from Practice Squad
October 22	WR	Issac Blakeney	Released from Practice Squad/Injured with Settlement
October 26	WR	Corey Washington	Signed to Practice Squad
October 26	WR	Colin Lockett	Released from Practice Squad
November 4	RB	Trey Williams	Signed to Dallas' Active Roster from Practice Squad
November 7	LB	Houston Bates	Signed from Practice Squad to Active Roster
November 7	LB	Jackson Jeffcoat	Placed on Reserve/Injured List
November 9	WR	LaRon Byrd	Signed to Practice Squad
November 9	LB	Carlos Fields	Signed to Practice Squad
November 9	DL	Anthony Johnson	Signed to Practice Squad
November 9	WR	Corey Washington	Released from Practice Squad
November 10	С	Brian de la Puente	Signed as Free Agent
November 10	С	Kory Lichtensteiger	Placed on Reserve/Injured List (Designated for Return)
November 19	RB	Christine Michael	Signed to Practice Squad
November 19	RB	Mack Brown	Released from Practice Squad
November 23	TE	Je'Ron Hamm	Signed from Practice Squad to Active Roster
November 23	TE	Anthony McCoy	Waived

DATE	POS	NAME	TRANSACTION
November 23	LB	Derrick Mathews	Signed to Practice Squad
November 23	LB	Lynden Trail	Signed to Practice Squad
November 23	CB	Deveron Carr	Released from Practice Squad
November 27	CB	Dashaun Phillips	Signed from Practice Squad to Active Roster
November 27	CB	Chris Culliver	Placed on Reserve/Injured List
November 30	CB	Jeremy Harris	Signed to Practice Squad
December 5	LB	Carlos Fields	Signed from Practice Squad to Active Roster
December 5	S	Trenton Robinson	Waived (Designated Injured)
December 10	RB	Mack Brown	Signed to Practice Squad
December 11	RB	Pierre Thomas	Signed as Free Agent
December 11	DE	Stephen Paea	Placed on Reserve/Injured List
December 14	S	Trenton Robinson	Waived from Reserve/Injured with Injury Settlement
December 15	TE	Alex Smith	Signed as Free Agent
December 15	TE	Derek Carrier	Placed on Reserve/Injured List
December 15	RB	Christine Michael	Released from Practice Squad
December 16	TE	Ray Hamilton	Signed to Practice Squad
December 21	WR	Andre Roberts	Placed on Reserve/Injured List
December 21	WR	Colin Lockett	Signed to Practice Squad
December 21	TE	Ray Hamilton	Placed on Practice Squad/Injured List
December 22	TE	Marcel Jensen	Signed to Active Roster from Buffalo's Practice Squad

NAME	POS	TRANSACTION	DATE
Aaitui, Isaako	NT	Waived	May 4
Agnew, Ray	FB	Signed to Practice Squad	September 7
Agnew, Ray	FB	Released from Practice Squad	September 15
Akey, Robb	DL	Named Defensive Line Coach	February 2
Allen, Tovar	Т	Signed as College Free Agent	May 18
Allen, Tovar	Т	Waived	June 2
Amerson, David	CB	Waived	September 21
Barry, Joe	DC	Named Defensive Coordinator	January 20
Bates, Houston	LB	Signed as College Free Agent	May 18
Bates, Houston	LB	Waived	September 5
Bates, Houston	LB	Signed to Practice Squad	September 6
Bates, Houston	LB	Signed from Practice Squad to Active Roster	September 12
Bates, Houston	LB	Waived	September 14
Bates, Houston	LB	Signed to Practice Squad	September 16
Bates, Houston	LB	Signed from Practice Squad to Active Roster	November 7
Beauharnais, Steve	LB	Waived	May 4
Bell, Braylon	WR	Signed Reserve/Futures Contract	January 5
Bell, Braylon	WR	Waived	May 4
Bell, Reggie	WR	Signed as College Free Agent	May 6
Bell, Reggie	WR	Waived	September 5
Blackmon, Will	CB	Signed as Free Agent	September 15
Blakeney, Issac	WR	Signed to Practice Squad	October 5
Blakeney, Issac	WR	Placed on Practice Squad/Injured List	October 16
Blakeney, Issac	WR	Released from Practice Squad/Injured with Settlement	October 22
Bowen, Stephen	DE	Released	February 27
Bridget, Jr., Courtney	CB	Waived	May 8
Brown, Mack	RB	Signed as Free Agent	July 27
Brown, Mack	RB	Waived	September 5
Brown, Mack	RB	Signed to Practice Squad	October 20
Brown, Mack	RB	Released from Practice Squad	November 19
Brown, Mack	RB	Signed to Practice Squad	December 10
Brun, Jr., Ernst	TE	Signed as Free Agent	August 16
Brun, Jr., Ernst	TE	Waived	August 31
Byrd, LaRon	WR	Signed to Practice Squad	November 9
Callahan, Bill	OL	Named Offensive Line Coach	January 15
Campbell, Jordan	FB	Signed Reserve/Futures Contract	January 9
Campbell, Jordan	FB	Waived (Designated Injured)	September 5
Campbell, Jordan	FB	Waived from Reserve/Injured with Injury Settlement	September 24
Carr, Deveron	CB	Signed to Practice Squad	October 12
Carr, Deveron	CB	Released from Practice Squad	November 23
Carrier, Derek	TE	Acquired via Trade from San Francisco	August 21
Carrier, Derek	TE	Placed on Reserve/Injured List	December 15
Cavanaugh, Matt	QB	Named Quarterbacks Coach	January 28
Chester, Chris	G	Released	May 27
Clark, Mike	SC	Named Head Strength and Conditioning Coach	January 27
Cofield, Jr., Barry	NT	Released	February 27

NAME	POS	TRANSACTION	DATE
Cofield, Takoby	OL	Signed as College Free Agent	May 8
Cofield, Takoby	Т	Waived	September 5
Cofield, Takoby	Т	Signed to Practice Squad	September 6
Compton, Tom	Т	Re-signed	February 27
Cook, Brey	OL	Signed as College Free Agent	May 7
Cook, Brey	Т	Waived	May 18
Coughman, Edawn	Т	Waived	May 4
Crawford, Corey	DE	Signed as College Free Agent	May 7
Crawford, Corey	DE	Waived	September 5
Crawford, Corey	DE	Signed to Practice Squad	September 6
Cromartie-Smith, DaMon	DB	Waived (Injury Settlement)	September 5
Crowder, Jamison	WR	Draft Choice (Round 4, No. 105 Overall)	May 2
Crowder, Jamison	WR	Signed Contract	May 11
Culliver, Chris	CB	Signed as Unrestricted Free Agent	March 13
Culliver, Chris	CB	Placed on Reserve/Injured List	November 27
Davis, Akeem	S	Waived (Injury Settlement)	September 5
Davis, Akcelli Davis, Dyshawn	LB	Signed as College Free Agent	May 7
Davis, Dyshawn	LB	Waived	August 31
Davis, Ja'Gared	LB	Placed on Active/Non-Football Injury List	July 30
de la Puente, Brian	C	Signed as Free Agent	November 10
Delaire, Ryan	LB	Signed to Practice Squad	September 7
Delaire, Ryan	LB	Signed to Carolina's Active Roster from Practice Squad	September 30
Dixon, Chase	TE	Waived	August 31
Dunbar, Quinton	WR	Signed as College Free Agent	May 11
Dunbar, Quinton Dunbar, Quinton	CB	Waived	September 5
Dunbar, Quinton	СВ	Signed to Practice Squad	September 6
Dunbar, Quinton	СВ	Signed from Practice Squad to Active Roster	September 0 September 29
Everett, Deshazor	СВ	Signed as Free Agent	August 1
Everett, Deshazor	СВ	Waived	September 7
	СВ	Signed to Practice Squad	September 8
Everett, Deshazor		-	-
Everett, Deshazor	CB	Signed from Practice Squad to Active Roster	October 3
Fewell, Perry	DB	Named Defensive Backs Coach	January 27
Fields, Carlos	LB	Signed to Practice Squad	November 9
Fields, Carlos	LB	Signed from Practice Squad to Active Roster	December 5
Forbath, Kai	K	Re-signed	April 16
Forbath, Kai	K	Waived	September 14
Foster, Mason	LB	Signed as Free Agent	September 29
Galette, Junior	LB	Signed as Free Agent	July 31
Galette, Junior	LB	Placed on Reserve/Injured List	August 30
Gayle, James	LB	Signed Reserve/Futures Contract	January 2
Gayle, James	LB	Waived (Designated Injured)	May 18
Goldson, Dashon	S	Acquired via Trade from Tampa Bay	April 3
Grimm, Chad	QC	Named Defensive Quality Control Coach	January 29
Halliday, Connor	QB	Signed as College Free Agent	May 7
Halliday, Connor	QB	Waived (Designated Left Squad)	May 18
Hamilton, Ray	TE	Signed to Practice Squad	December 16

NAME	POS	TRANSACTION	DATE
Hamilton, Ray	TE	Placed on Practice Squad/Injured List	December 21
Hamm, Je'Ron	TE	Waived	September 5
Hamm, Je'Ron	TE	Signed to Practice Squad	September 6
Hamm, Je'Ron	TE	Signed from Practice Squad to Active Roster	November 23
Harold, Sage	LB	Signed as Free Agent	August 14
Harold, Sage	LB	Waived	September 5
Harold, Sage	LB	Signed to Practice Squad	September 30
Harold, Sage	LB	Released from Practice Squad	October 5
Harris, Jeremy	CB	Signed to Practice Squad	November 30
Hasson, Tajh	CB	Signed as College Free Agent	May 28
Hasson, Tajh	CB	Waived	August 31
Hayward, Adam	LB	Placed on Reserve/Injured List	August 22
Highsmith, Alonzo	LB	Waived	August 31
Hill, Michael	RB	Signed as Free Agent	March 30
Hill, Michael	RB	Waived	July 23
Hopkins, Dustin	Κ	Signed as Free Agent	September 14
Horsley, Kenny	DL	Signed Reserve/Futures Contract	January 2
Horsley, Kenny	DL	Waived	May 4
Hoskey, DreQuan	CB	Signed as College Free Agent	August 5
Hoskey, DreQuan	CB	Waived	August 31
Ihenacho, Duke	S	Re-signed	March 4
lhenacho, Duke	S	Placed on Reserve/Injured List	September 15
Jarrett, Kyshoen	S	Draft Choice (Round 6, No. 181 Overall)	May 2
Jarrett, Kyshoen	S	Signed Contract	May 11
Jean Francois, Ricky	DE	Signed as Free Agent	February 27
Jeffcoat, Jackson	LB	Placed on Reserve/Injured List	November 7
Jensen, Marcel	TE	Signed to Active Roster from Buffalo's Practice Squad	December 22
Johnson, Anthony	DL	Signed to Practice Squad	November 9
Johnson, Jeron	S	Signed as Unrestricted Free Agent	March 16
Johnson, Nico	LB	Signed to Practice Squad	September 25
Johnson, Nico	LB	Released from Practice Squad	October 20
Johnson, Rishaw	G	Waived	May 4
Jones, Matt	RB	Draft Choice (Round 3, No. 95 Overall)	May 1
Jones, Matt	RB	Signed Contract	May 11
Jones, Tony	WR	Signed as College Free Agent	May 6
Jones, Tony	WR	Waived (Designated Injured)	August 31
Jones, Tony	WR	Reverted to Reserve/Injured	September 1
Jones, Tony	WR	Waived from Reserve/Injured with Injury Settlement	September 2
Kearse, Frank	DE	Released	September 12
Kearse, Frank	DE	Signed as Free Agent	September 14
Kearse, Frank	DE	Released	September 19
Kearse, Frank	DE	Signed as Free Agent	September 21
Kearse, Frank	DE	Released	October 3
Kearse, Frank	DE	Signed as Free Agent	October 5
Knighton, Terrance	DL	Signed as Unrestricted Free Agent	March 13
Kouandjio, Arie	G	Draft Choice (Round 4, No. 112 Overall)	May 2

NAME	POS	TRANSACTION	DATE
Kouandjio, Arie	G	Signed Contract	May 11
Larsen, Tyler	OL	Signed as Free Agent	February 10
Larsen, Tyler	C/G	Waived	September 5
Lauvao, Shawn	G	Placed on Injured/Reserve List	September 29
Lichtensteiger, Kory	С	Placed on Reserve/Injured List (Designated for Return)	November 10
Lockett, Colin	WR	Waived	September 5
Lockett, Colin	WR	Signed to Practice Squad	October 16
Lockett, Colin	WR	Released from Practice Squad	October 26
Lockett, Colin	WR	Signed to Practice Squad	December 21
Long, Ty	Κ	Signed as College Free Agent	May 7
Long, Ty	Κ	Waived	August 31
Mahina, Devin	TE	Signed as College Free Agent	May 6
Mahina, Devin	TE	Waived	August 31
Mason, Hutson	QB	Signed as College Free Agent	May 18
Mason, Hutson	QB	Waived	June 9
Mathews, Derrick	LB	Signed to Practice Squad	November 23
McCann, Bryan	CB	Signed as Free Agent	August 5
McCann, Bryan	CB	Released	August 31
McCoy, Anthony	TE	Signed as Free Agent	September 7
McCoy, Anthony	TE	Waived	November 23
McCoy, Colt	QB	Re-signed	March 19
McCullum, Dasman	LB	Signed as College Free Agent	May 18
McCullum, Dasman	LB	Waived	August 1
Michael, Christine	RB	Signed to Practice Squad	November 19
Michael, Christine	RB	Released from Practice Squad	December 15
Miller, Gabe	LB	Waived	May 4
Mitchel, Tevin	CB	Draft Choice (Round 6, No. 182 Overall)	May 2
Mitchel, Tevin	CB	Signed Contract	May 11
Mitchel, Tevin	CB	Waived (Designated Injured)	August 5
Nixon, Xavier	Т	Claimed Off Waivers	February 13
Nixon, Xavier	T	Waived	May 7
Nsekhe, Ty	OL	Signed as Free Agent	February 10
Nsekhe, Ty	T UL	Waived	May 4
Nsekhe, Ty	T T	Signed as Free Agent	May 11
•	CB	Waived	May 4
Okoro, Kenny	СБ DL	Signed as Unrestricted Free Agent	March 11
Paea, Stephen			December 11
Paea, Stephen	DE	Placed on Reserve/Injured List	
Paul, Niles	TE	Re-signed	March 6
Paul, Niles	TE	Placed on Reserve/Injured List	August 16
Paulsen, Logan	TE	Placed on Reserve/Injured List	August 16
Phillips, Dashaun	CB	Signed to Practice Squad	September 15
Phillips, Dashaun	CB	Signed from Practice Squad to Active Roster	November 27
Plummer, Terrance	LB	Signed as College Free Agent	May 7
Plummer, Terrance	LB	Waived	September 5
Plummer, Terrance	LB	Signed to Practice Squad	September 6
Plummer, Terrance	LB	Signed from Practice Squad to Active Roster	September 19

NAME	POS	TRANSACTION	DATE
Plummer, Terrance	LB	Waived	October 5
Porter, Tracy	CB	Released	May 27
Powe, Jerrell	NT	Signed as Free Agent	June 1
Powe, Jerrell	NT	Released	September 5
Quigley, Bryce	Т	Signed as Free Agent	June 9
Quigley, Bryce	G	Waived	August 31
Ragone, Dave	QC	Named Offensive Quality Control Coach	February 26
Redd, Jr., Silas	RB	Waived (Designated Injured)	August 16
Redd, Jr., Silas	RB	Reverted to Reserve/Injured	August 18
Reiter, Austin	С	Draft Choice (Round 7, No. 222 Overall)	May 2
Reiter, Austin	С	Signed Contract	May 11
Reiter, Austin	С	Waived	September 5
Reiter, Austin	С	Signed to Practice Squad	September 29
Rice, Jr., Jerry	WR	Waived	May 4
Roberts, Andre	WR	Placed on Reserve/Injured List	December 21
Robertson, Travian	DL	Waived	September 5
Robinson, Trenton	S	Re-signed	March 10
Robinson, Trenton	S	Waived (Designated Injured)	December 5
Robinson, Trenton	S	Waived from Reserve/Injured with Injury Settlement	December 14
Rogers, Justin	CB	Re-signed	March 13
Rogers, Justin	CB	Placed on Injured/Reserve List	September 29
Rogers, Justin	CB	Released from Reserve/Injured (Passed Physical)	October 8
Ross, LaKendrick	DL	Waived	May 18
Rutenbeck, Tyler	WR	Signed as College Free Agent	May 6
Rutenbeck, Tyler	WR	Waived	May 18
Sapp, Ricky	LB	Signed Reserve/Futures Contract	January 8
Sapp, Ricky	LB	Released	May 4
Scherff, Brandon	Т	Draft Choice (Round 1, No. 5 Overall)	April 30
Scherff, Brandon	Т	Signed Contract	May 12
Smith, Alex	TE	Signed as Free Agent	December 15
Smith, Preston	LB	Draft Choice (Round 2, No. 38 Overall)	May 1
Smith, Preston	LB	Signed Contract	May 11
Smith, Willie	Т	Signed as Free Agent	June 2
Smith, Willie	Т	Released	August 31
Spaight, Martrell	LB	Draft Choice (Round 5, No. 141 Overall)	May 2
Spaight, Martrell	LB	Signed Contract	May 11
Spaight, Martrell	LB	Placed on Reserve/Injured List	September 22
Spencer, Evan	WR	Draft Choice (Round 6, No. 187 Overall)	May 2
Spencer, Evan	WR	Signed Contract	May 11
Spencer, Evan	WR	Waived (Designated Injured)	September 5
Spitler, Austin	LB	Signed Reserve/Futures Contract	January 6
Spitler, Austin	LB	Released	May 4
Thomas, Phillip	S	Waived	August 5
Thomas, Pierre	RB	Signed as Free Agent	December 11
		-	
Thomas, Robert	DL	Waived	September 5

	DOG		
NAME	POS	TRANSACTION	DATE
Trail, Lynden	LB	Released from Practice Squad	October 12
Trail, Lynden	LB	Signed to Practice Squad	November 23
Washington, Corey	WR	Signed to Practice Squad	October 26
Washington, Corey	WR	Released from Practice Squad	November 9
Waud, Daryl	DL	Signed as College Free Agent	May 18
Waud, Daryl	DL	Waived (Designated Left Squad)	May 26
Williams, D.J.	TE	Signed as Free Agent	August 16
Williams, D.J.	TE	Waived (Injury Settlement)	September 5
Williams, Trevardo	LB	Waived (Designated Injured)	August 14
Williams, Trevardo	LB	Reverted to Reserve/Injured	August 17
Williams, Trevardo	LB	Waived from Reserve/Injured with Injury Settlement	August 19
Williams, Trey	RB	Signed as College Free Agent	May 6
Williams, Trey	RB	Waived	September 5
Williams, Trey	RB	Signed to Practice Squad	September 6
Williams, Trey	RB	Signed to Dallas' Active Roster from Practice Squad	November 4
Wolfe, Trey	CB	Waived	May 4
Wolfe, Trey	CB	Signed as Free Agent	May 28
Wolfe, Trey	CB	Waived	August 31

(BY POSITION)

NAME	POS	TRANSACTION	DATE
		QUARTERBACKS	
Halliday, Connor	QB	Signed as College Free Agent	May 7
Halliday, Connor	QB	Waived (Designated Left Squad)	May 18
Mason, Hutson	QB	Signed as College Free Agent	May 18
Mason, Hutson	QB	Waived	June 9
McCoy, Colt	QB	Re-signed	March 19
		RUNNING BACKS/FULLBACKS	
Agnew, Ray	FB	Signed to Practice Squad	September 7
Agnew, Ray	FB	Released from Practice Squad	September 15
Brown, Mack	RB	Signed as Free Agent	July 27
Brown, Mack	RB	Waived	September 5
Brown, Mack	RB	Signed to Practice Squad	October 20
Brown, Mack	RB	Released from Practice Squad	November 19
Brown, Mack	RB	Signed to Practice Squad	December 10
Campbell, Jordan	FB	Signed Reserve/Futures Contract	January 9
Campbell, Jordan	FB	Waived (Designated Injured)	September 5
Campbell, Jordan	FB	Waived from Reserve/Injured with Injury Settlement	September 24
Hill, Michael	RB	Signed as Free Agent	March 30
Hill, Michael	RB	Waived	July 23
Jones, Matt	RB	Draft Choice (Round 3, No. 95 Overall)	May 1
Jones, Matt	RB	Signed Contract	May 11
Michael, Christine	RB	Signed to Practice Squad	November 19
Michael, Christine	RB	Released from Practice Squad	December 15
Redd, Jr., Silas	RB	Waived (Designated Injured)	August 16
Redd, Jr., Silas	RB	Reverted to Reserve/Injured	August 18
Thomas, Pierre	RB	Signed as Free Agent	December 11
Williams, Trey	RB	Signed as College Free Agent	May 6
Williams, Trey	RB	Waived	September 5
Williams, Trey	RB	Signed to Practice Squad	September 6
Williams, Trey	RB	Signed to Dallas' Active Roster from Practice Squad	November 4
		WIDE RECEIVERS	
Bell, Braylon	WR	Signed Reserve/Futures Contract	January 5
Bell, Braylon	WR	Waived	May 4
Bell, Reggie	WR	Signed as College Free Agent	May 6
Bell, Reggie	WR	Waived	September 5
Blakeney, Issac	WR	Signed to Practice Squad	October 5
Blakeney, Issac	WR	Placed on Practice Squad/Injured List	October 16
Blakeney, Issac	WR	Released from Practice Squad/Injured with Settlement	October 22
Byrd, LaRon	WR	Signed to Practice Squad	November 9
Crowder, Jamison	WR	Draft Choice (Round 4, No. 105 Overall)	May 2
Crowder, Jamison	WR	Signed Contract	May 11
Dunbar, Quinton	WR	Signed as College Free Agent	May 11
Jones, Tony	WR	Signed as College Free Agent	May 6
Jones, Tony	WR	Waived (Designated Injured)	August 31
Jones, Tony	WR	Reverted to Reserve/Injured	September 1
Jones, Tony	WR	Waived from Reserve/Injured with Injury Settlement	September 2

	B 0 <i>a</i>		
NAME	POS	TRANSACTION	DATE
Lockett, Colin	WR	Waived	September 5
Lockett, Colin	WR	Signed to Practice Squad	October 16
Lockett, Colin	WR	Released from Practice Squad	October 26
Lockett, Colin	WR	Signed to Practice Squad	December 21
Roberts, Andre	WR	Placed on Reserve/Injured List	December 21
Rice, Jr., Jerry	WR	Waived	May 4
Rutenbeck, Tyler	WR	Signed as College Free Agent	May 6
Rutenbeck, Tyler	WR	Waived	May 18
Spencer, Evan	WR	Draft Choice (Round 6, No. 187 Overall)	May 2
Spencer, Evan	WR	Signed Contract	May 11
Spencer, Evan	WR	Waived (Designated Injured)	September 5
Washington, Corey	WR	Signed to Practice Squad	October 26
Washington, Corey	WR	Released from Practice Squad	November 9
		TIGHT ENDS	
Brun, Jr., Ernst	TE	Signed as Free Agent	August 16
Brun, Jr., Ernst	TE	Waived	August 31
Carrier, Derek	TE	Acquired via Trade from San Francisco	August 21
Carrier, Derek	TE	Placed on Reserve/Injured List	December 15
Dixon, Chase	TE	Waived	August 31
Hamilton, Ray	TE	Signed to Practice Squad	December 16
Hamilton, Ray	TE	Placed on Practice Squad/Injured List	December 21
Hamm, Je'Ron	TE	Waived	September 5
Hamm, Je'Ron	TE	Signed to Practice Squad	September 6
Hamm, Je'Ron	TE	Signed from Practice Squad to Active Roster	November 23
lensen, Marcel	TE	Signed to Active Roster from Buffalo's Practice Squad	December 22
Mahina, Devin	TE	Signed as College Free Agent	May 6
Mahina, Devin	TE	Waived	August 31
McCoy, Anthony	TE	Signed as Free Agent	September 7
McCoy, Anthony	TE	Waived	November 23
Paul, Niles	TE	Re-signed	March 6
Paul, Niles	TE	Placed on Reserve/Injured List	August 16
Paulsen, Logan	TE	Placed on Reserve/Injured List	August 16
Smith, Alex	TE	Signed as Free Agent	December 15
Williams, D.J.	TE	Signed as Free Agent	August 16
Williams, D.J.	TE	Waived (Injury Settlement)	September 5
		OFFENSIVE LINE	-
Allen, Tovar	Т	Signed as College Free Agent	May 18
Allen, Tovar	Т	Waived	June 2
Chester, Chris	G	Released	May 27
Compton, Tom	Т	Re-signed	February 27
Cofield, Takoby	OL	Signed as College Free Agent	May 8
Cofield, Takoby	T	Waived	September 5
Cofield, Takoby	T	Signed to Practice Squad	September 6
Cook, Brey	OL	Signed as College Free Agent	May 7
Cook, Brey	T	Waived	May 18
Coughman, Edawn	T T	Waived	May 4
Joughman, Edawn	1	w arveu	Iviay 4

NAME	POS	TRANSACTION	DATE
e la Puente, Brian	С	Signed as Free Agent	November 10
Kouandjio, Arie	G	Draft Choice (Round 4, No. 112 Overall)	May 2
Kouandjio, Arie	G	Signed Contract	May 11
ohnson, Rishaw	G	Waived	May 4
arsen, Tyler	OL	Signed as Free Agent	February 10
arsen, Tyler	C/G	Waived	September 5
auvao, Shawn	G	Placed on Injured/Reserve List	September 29
ichtensteiger, Kory	С	Placed on Reserve/Injured List (Designated for Return)	November 10
lixon, Xavier	Т	Claimed Off Waivers	February 13
lixon, Xavier	Т	Waived	May 7
lsekhe, Ty	OL	Signed as Free Agent	February 10
sekhe, Ty	Т	Waived	May 4
sekhe, Ty	Т	Signed as Free Agent	May 11
uigley, Bryce	Т	Signed as Free Agent	June 9
uigley, Bryce	G	Waived	August 31
eiter, Austin	С	Draft Choice (Round 7, No. 222 Overall)	May 2
eiter, Austin	С	Signed Contract	May 11
leiter, Austin	С	Waived	September 5
eiter, Austin	С	Signed to Practice Squad	September 29
cherff, Brandon	Т	Draft Choice (Round 1, No. 5 Overall)	April 30
cherff, Brandon	Т	Signed Contract	May 12
mith, Willie	Т	Signed as Free Agent	June 2
mith, Willie	Т	Released	August 31
		DEFENSIVE LINE	
aitui, Isaako	NT	Waived	May 4
owen, Stephen	DE	Released	February 27
ofield, Jr., Barry	NT	Released	February 27
Crawford, Corey	DE	Signed as College Free Agent	May 7
rawford, Corey	DE	Waived	September 5
rawford, Corey	DE	Signed to Practice Squad	September 6
lorsley, Kenny	DL	Signed Reserve/Futures Contract	January 2
Iorsley, Kenny	DL	Waived	May 4
ean Francois, Ricky	DE	Signed as Free Agent	February 27
ohnson, Anthony	DL	Signed to Practice Squad	November 9
learse, Frank	DE	Released	September 12
Cearse, Frank	DE	Signed as Free Agent	September 14
learse, Frank	DE	Released	September 19
learse, Frank	DE	Signed as Free Agent	September 21
earse, Frank	DE	Released	October 3
earse, Frank	DE	Signed as Free Agent	October 5
nighton, Terrance	DL	Signed as Unrestricted Free Agent	March 13
aea, Stephen	DL	Signed as Unrestricted Free Agent	March 11
aea, Stephen	DE	Placed on Reserve/Injured List	December 11
owe, Jerrell	NT	Signed as Free Agent	June 1
owe, Jerrell	NT	Released	September 5
Robertson, Travian	DL	Waived	September 5

NAME	POS	TRANSACTION	DATE
Ross, LaKendrick	DL	Waived	May 18
Гhomas, Robert	DL	Waived	September 5
Waud, Daryl	DL	Signed as College Free Agent	May 18
Waud, Daryl	DL	Waived (Designated Left Squad) LINEBACKERS	May 26
Bates, Houston	LB	Signed as College Free Agent	May 18
Bates, Houston	LB	Waived	September 5
Bates, Houston	LB	Signed to Practice Squad	September 6
Bates, Houston	LB	Signed from Practice Squad to Active Roster	September 12
Bates, Houston	LB	Waived	September 14
Bates, Houston	LB	Signed to Practice Squad	September 16
Bates, Houston	LB	Signed from Practice Squad to Active Roster	November 7
Beauharnais, Steve	LB	Waived	May 4
Davis, Dyshawn	LB	Signed as College Free Agent	May 7
Davis, Dyshawn	LB	Waived	August 31
Davis, Ja'Gared	LB	Placed on Active/Non-Football Injury List	July 30
Davis, Ja'Gared	LB	Waived from Non-Football Injury List	July 31
Delaire, Ryan	LB	Signed to Practice Squad	September 7
Delaire, Ryan	LB	Signed to Carolina's Active Roster from Practice Squad	September 30
Fields, Carlos	LB	Signed to Practice Squad	November 9
Fields, Carlos	LB	Signed from Practice Squad to Active Roster	December 5
Foster, Mason	LB	Signed as Free Agent	September 29
Galette, Junior	LB	Signed as Free Agent	July 31
Galette, Junior	LB	Placed on Reserve/Injured List	August 30
Gayle, James	LB	Signed Reserve/Futures Contract	January 2
Gayle, James	LB	Waived (Designated Injured)	May 18
Harold, Sage	LB	Signed as Free Agent	August 14
Harold, Sage	LB	Waived	September 5
Harold, Sage	LB	Signed to Practice Squad	September 30
Harold, Sage	LB	Released from Practice Squad	October 5
Hayward, Adam	LB	Placed on Reserve/Injured List	August 22
Highsmith, Alonzo	LB	Signed as Free Agent	May 18
Highsmith, Alonzo	LB	Waived	August 31
effcoat, Jackson	LB	Placed on Reserve/Injured List	November 7
ohnson, Nico	LB	Signed to Practice Squad	September 25
ohnson, Nico	LB	Released from Practice Squad	October 20
Mathews, Derrick	LB	Signed to Practice Squad	November 23
McCullum, Dasman	LB	Signed as College Free Agent	May 18
McCullum, Dasman	LB	Waived	August 1
Miller, Gabe	LB	Waived	May 4
lummer, Terrance	LB	Signed as College Free Agent	May 7
Plummer, Terrance	LB	Waived	September 5
Plummer, Terrance	LB	Signed to Practice Squad	September 6
Plummer, Terrance	LB	Signed from Practice Squad to Active Roster	September 19
Plummer, Terrance	LB	Waived	October 5
Sapp, Ricky	LB	Signed Reserve/Futures Contract	January 8

NAME	POS	TRANSACTION	DATE
Sapp, Ricky	LB	Released	May 4
Smith, Preston	LB	Draft Choice (Round 2, No. 38 Overall)	May 1
Smith, Preston	LB	Signed Contract	May 11
Spaight, Martrell	LB	Draft Choice (Round 5, No. 141 Overall)	May 2
Spaight, Martrell	LB	Signed Contract	May 11
Spaight, Martrell	LB	Placed on Reserve/Injured List	September 22
Spitler, Austin	LB	Signed Reserve/Futures Contract	January 6
Spitler, Austin	LB	Released	May 4
Trail, Lynden	LB	Signed to Practice Squad	October 5
Trail, Lynden	LB	Released from Practice Squad	October 12
Trail, Lynden	LB	Signed to Practice Squad	November 23
Williams, Trevardo	LB	Waived (Designated Injured)	August 14
Williams, Trevardo	LB	Reverted to Reserve/Injured	August 17
Williams, Trevardo	LB	Waived from Reserve/Injured with Injury Settlement	August 19
		DEFENSIVE BACKS	
Amerson, David	CB	Waived	September 21
Blackmon, Will	CB	Signed as Free Agent	September 15
Bridget, Jr., Courtney	CB	Waived	May 8
Carr, Deveron	CB	Signed to Practice Squad	October 12
Carr, Deveron	CB	Released from Practice Squad	November 23
Cromartie-Smith, DaMon	DB	Waived (Injury Settlement)	September 5
Culliver, Chris	CB	Signed as Unrestricted Free Agent	March 13
Culliver, Chris	CB	Placed on Reserve/Injured List	November 27
Davis, Akeem	S	Waived (Injury Settlement)	September 5
Dunbar, Quinton	CB	Waived	September 5
Dunbar, Quinton	CB	Signed to Practice Squad	September 6
Dunbar, Quinton	CB	Signed from Practice Squad to Active Roster	September 29
Everett, Deshazor	CB	Signed as Free Agent	August 1
Everett, Deshazor	CB	Waived	September 7
Everett, Deshazor	CB	Signed to Practice Squad	September 8
Everett, Deshazor	CB	Signed from Practice Squad to Active Roster	October 3
Goldson, Dashon	S	Acquired via Trade from Tampa Bay	April 3
Hasson, Tajh	CB	Signed as College Free Agent	May 28
Hasson, Tajh	CB	Waived	August 31
Harris, Jeremy	CB	Signed to Practice Squad	November 30
Hoskey, DreQuan	CB	Signed as College Free Agent	August 5
Hoskey, DreQuan	CB	Waived	August 31
Ihenacho, Duke	S	Re-signed	March 4
Ihenacho, Duke	S	Placed on Reserve/Injured List	September 15
Jarrett, Kyshoen	S	Draft Choice (Round 6, No. 181 Overall)	May 2
Jarrett, Kyshoen	S	Signed Contract	May 11
Johnson, Jeron	S	Signed as Unrestricted Free Agent	March 16
McCann, Bryan	CB	Signed as Free Agent	August 5
McCann, Bryan	CB	Released	August 31
Mitchel Terrin	CB	Draft Choice (Round 6, No. 182 Overall)	May 2
Mitchel, Tevin	CD	Drait Choice (Round 0, 100: 182 Overall)	Widy 2

NAME	POS	TRANSACTION	DATE
Mitchel, Tevin	CB	Waived (Designated Injured)	August 5
Okoro, Kenny	CB	Waived	May 4
Phillips, Dashaun	CB	Signed to Practice Squad	September 15
Phillips, Dashaun	CB	Signed from Practice Squad to Active Roster	November 27
Porter, Tracy	CB	Released	May 27
Robinson, Trenton	S	Re-signed	March 10
Robinson, Trenton	S	Waived (Designated Injured)	December 5
Robinson, Trenton	S	Waived from Reserve/Injured with Injury Settlement	December 14
Rogers, Justin	CB	Re-signed	March 13
Rogers, Justin	CB	Placed on Injured/Reserve List	September 29
Rogers, Justin	CB	Released from Reserve/Injured (Passed Physical)	October 8
Thomas, Phillip	S	Waived	August 5
Wolfe, Trey	CB	Waived	May 4
Wolfe, Trey	CB	Signed as Free Agent	May 28
Wolfe, Trey	CB	Waived	August 31
		SPECIALISTS	
Forbath, Kai	Κ	Re-signed	April 16
Forbath, Kai	Κ	Waived	September 14
Hopkins, Dustin	Κ	Signed as Free Agent	September 14
Long, Ty	Κ	Signed as College Free Agent	May 7
Long, Ty	Κ	Waived	August 31
		COACHES	
Akey, Robb	DL	Named Defensive Line Coach	February 2
Barry, Joe	DC	Named Defensive Coordinator	January 20
Callahan, Bill	OL	Named Offensive Line Coach	January 15
Cavanaugh, Matt	QB	Named Quarterbacks Coach	January 28
Clark, Mike	SC	Named Head Strength and Conditioning Coach	January 27
Fewell, Perry	DB	Named Defensive Backs Coach	January 27
Grimm, Chad	QC	Named Defensive Quality Control Coach	January 29
Ragone, Dave	QC	Named Offensive Quality Control Coach	February 26





2015 Redskins Statistics

WON 8, LOST 7	*Indicate	s sellc	out		* RUSHING	No.	. Yds	Avg	Long	TD
09/13 L 10-17	Miami		*76	,512	Morris	183	651	3.6	48	1
09/20 W 24-10	St. Louis				Jones	144	490	3.4	39t	3
09/24 L 21-32	at New Yo				Thompson	28	197	7.0	42	0
					-					
10/04 W 23-20	Philadelp				Cousins	26	48	1.8	13t	5
10/11 L 19-25 OT	at Atlant	a	*70	,178	Thomas LG	8	34	4.3	9	0
10/18 L 20-34	at New Yo	rk Jets	s *78	,160	Thomas TM	4	22	5.5	9	0
10/25 W 31-30	Tampa Bay				Young	6	10	1.7	5	0
					2	2	2		2	0
11/08 L 10-27	at New En	2			Crowder			1.0		
11/15 W 47-14	New Orlea	ns	*75	,086	TEAM	393	1420	3.6	48	9
11/22 L 16-44	at Caroli	na	*74	,418	OPPONENTS	390	1862	4.8	70	10
11/29 W 20-14	New York	Giants	*77	.367	* RECEIVING	No.	Yds	Avg	Long	TD
12/07 L 16-19	Dallas					83	907	10.9	32	11
					Reed					
12/13 W 24-21	at Chicag	0			Garcon	69	728	10.6	36	5
12/20 W 35-25	Buffalo		*80	,124	Crowder	54	495	9.2	31	1
12/26 W 38-24	at Philad	elphia	*69	.596	Thompson	35	240	6.9	23	2
01/03	at Dallas	-	0.5	,050	D. Jackson	30	528	17.6	20 77t.	4
01/03										-
		WAS	OPP		Grant	20	250	12.5	35	1
TOTAL FIRST DOWN	S	298	302		Jones	19	304	16.0	78t	1
Rushing		73	98		Carrier	17	141	8.3	20	1
Passing		197	180		Roberts	11	135	12.3	38	0
2										-
Penalty		28	24		Morris	10	55	5.5	12	0
3rd Down: Made	/Att 87/	202	76/197		Thomas LG	8	79	9.9	15	0
3rd Down Pct.		43.1	38	. 6	Thomas TM	8	79	9.9	15	0
4th Down: Made	/ \ + + C	/11	10/19	~	Ross	6	113	18.8	43	0
	, 1100 0	,		~		-				0
4th Down Pct.		54.5	52	. ७	Young	5	15	3.0	8	0
POSSESSION AVG.		:29	28:31		TEAM	367	3990	10.9	78t	26
TOTAL NET YARDS	5	224	5578		OPPONENTS	321	3957	12.3	62t	27
Avg. Per Game		348.3	371	9	* INTERCEPTIONS	No.	Yds	Avg	Long	TD
2				• -					-	
Total Plays		948	942		Breeland	2	56	28.0	28	0
Avg. Per Play		5.5	5	.9	Riley	2	7	3.5	7	0
NET YARDS RUSHIN	G 1	420	1862		K. Robinson	1	44	44.0	44	0
Avg. Per Game		94.7	124	.1	Goldson	1	35	35.0	35t	1
Total Rushes		393	390		T. Robinson	1	8	8.0	8	0
										-
NET YARDS PASSIN	G 3	804	3716		Blackmon	1	6	6.0	6	0
Avg. Per Game		253.6	247	.7	Dunbar	1	0	0.0	0	0
Sacked/Yards L			34/241		TEAM	9	156	17.3	44	1
			- ,			-				_
Gross Yards		990	3957		OPPONENTS	11	140	12.7	59t	1
Att./Completio	ns 529/	367	518/321		* PUNTING 1	No.Yds A	Avg 1	Net TB	In Lo	ј В
Completion Pct	-	69.4	62	.0	Way (66 3024 45	5.8 39	9.3 7	18 64	1 1
Had Intercepte		11	9				5.1 39			1 1
-			-	~						
PUNTS/AVERAGE		/45.1	64/44).6 6	23 63	3 I
NET PUNTING AVG.	67	/39.3	64/40	.6	* PUNT RETURNS	Ret FC	2 Yds	s Avg	Long	TD
/ /		007					1			0
PENALTTES/YARDS	102/		108/911		Crowder	28 15) 1.57	/	16	
PENALTIES/YARDS	102/		108/911		Crowder	28 15				
FUMBLES/BALL LOS		/11	34/14		D. Jackson	2 1	- 5	5 -2.5	5 2	0
FUMBLES/BALL LOS TOUCHDOWNS		/11 40	34/14 41		D. Jackson TEAM	2 1 30 16	5	5 <u>-2.5</u> 7 4.9	<u>5 2</u> 9 16	0
FUMBLES/BALL LOS		/11	34/14		D. Jackson	2 1	5	5 <u>-2.5</u> 7 4.9	<u>5 2</u> 9 16	0
FUMBLES/BALL LOS TOUCHDOWNS Rushing		/11 40 9	34/14 41 10		D. Jackson TEAM OPPONENTS	2 1 30 16 28 12	- 5 147 2 252	5 <u>-2.5</u> 74.9 29.0	5 <u>2</u> 9 16 9 69t	0 0 1
FUMBLES/BALL LOS TOUCHDOWNS Rushing Passing		/11 40 9 26	34/14 41 10 27		D. Jackson TEAM OPPONENTS * KICKOFF RETURNS	2 1 30 16 28 12 No.	- 5 147 2 252 Yds	5 -2.5 7 4.9 2 9.0 Avg 1	5 2 9 16 9 69t	0 0 2 1 TD
FUMBLES/BALL LOS TOUCHDOWNS Rushing Passing Returns	T 24	/11 40 9 26 5	34/14 41 10 27 4		D. Jackson TEAM OPPONENTS * KICKOFF RETURNS Ross	2 1 30 16 28 12 No. 28	-5 5 147 2 252 Yds 684	5 -2.5 7 4.9 2 9.0 Avg 1 24.4	5 2 9 16 9 69t 101t	0 0 2 1 TD 1
FUMBLES/BALL LOS TOUCHDOWNS Rushing Passing	T 24	/11 40 9 26	34/14 41 10 27	PTS	D. Jackson TEAM OPPONENTS * KICKOFF RETURNS	2 1 30 16 28 12 No.	- 5 147 2 252 Yds	5 -2.5 7 4.9 2 9.0 Avg 1	5 2 9 16 9 69t	0 0 2 1 TD
FUMBLES/BALL LOS TOUCHDOWNS Rushing Passing Returns	T 24	/11 40 9 26 5 Q2 Q3	34/14 41 10 27 4		D. Jackson TEAM OPPONENTS * KICKOFF RETURNS Ross	2 1 30 16 28 12 No. 28	-5 5 147 2 252 Yds 684	5 -2.5 7 4.9 2 9.0 Avg 1 24.4	5 2 9 16 0 69t Long 101t	0 0 2 1 TD 1
FUMBLES/BALL LOS TOUCHDOWNS Rushing Passing Returns * SCORE BY PERIO TEAM	T 24 DS Q1 81 1	/11 40 9 26 5 Q2 Q3 07 58	34/14 41 10 27 4 Q4 ОТ 108 0	354	D. Jackson TEAM OPPONENTS * KICKOFF RETURNS Ross Roberts Thompson	2 1 30 16 28 12 No. 28 7 3		5 -2.5 7 4.9 2 9.0 Avg 1 24.4 33.0 21.0	5 2 9 16 9 69t 101t 99t 36	0 0 1 TD 1 1 0
FUMBLES/BALL LOS TOUCHDOWNS Rushing Passing Returns * SCORE BY PERIO TEAM OPPONENTS	T 24 DS Q1 81 1 71	/11 40 9 26 5 Q2 Q3 07 58 70 100	34/14 41 10 27 4 Q4 OT 108 0 109 6	354 356	D. Jackson TEAM OPPONENTS * KICKOFF RETURNS Ross Roberts Thompson Crowder	2 1 30 16 28 12 No. 28 7 3 1		5 -2.5 7 4.9 2 9.0 Avg I 24.4 33.0 21.0 13.0	5 2 9 16 9 69t 101t 99t 36 13	0 0 TD 1 1 0 0
FUMBLES/BALL LOS TOUCHDOWNS Rushing Rushing Passing Returns SCORE BY PERIO TEAM OPPONENTS * SCORING T	T 24 DS Q1 81 1 71 D-Ru-Pa-Rt	/11 40 9 26 5 Q2 Q3 07 58 70 100 K-PAT	34/14 41 27 4 Q4 OT 108 0 109 6 FG S	354 356 PTS	D. Jackson TEAM OPPONENTS * KICKOFF RETURNS Ross Roberts Thompson Crowder D. Jackson	2 1 30 16 28 12 No. 28 7 3 1 1		5 -2.5 7 4.9 2 9.0 Avg I 24.4 33.0 21.0 13.0 8.0	5 2 9 16 0 69t 101t 99t 36 13 8	0 0 TD 1 1 0 0 0
FUMBLES/BALL LOS TOUCHDOWNS Rushing Rushing Passing Returns SCORE BY PERIO TEAM OPPONENTS * SCORING T	T 24 DS Q1 81 1 71	/11 40 9 26 5 Q2 Q3 07 58 70 100 K-PAT	34/14 41 10 27 4 Q4 OT 108 0 109 6	354 356 PTS	D. Jackson TEAM OPPONENTS * KICKOFF RETURNS Ross Roberts Thompson Crowder D. Jackson	2 1 30 16 28 12 No. 28 7 3 1	- 5 5 147 2 252 Yds 684 231 63 13 8 15	5 -2.5 7 4.9 2 9.0 Avg I 24.4 33.0 21.0 13.0	5 2 9 16 9 69t 101t 99t 36 13	0 0 TD 1 1 0 0 0 0
FUMBLES/BALL LOS TOUCHDOWNS Rushing Rushing Passing Returns SCORE BY PERIO TEAM OPPONENTS * SCORING T	DS Q1 81 1 71 D-Ru-Pa-Rt 0 0 0 0	/11 40 9 26 5 Q2 Q3 07 58 70 100 K-PAT 35/36	34/14 41 27 4 Q4 OT 108 0 109 6 FG S	354 356 PTS 104	D. Jackson TEAM OPPONENTS * KICKOFF RETURNS Ross Roberts Thompson Crowder D. Jackson	2 1 30 16 28 12 No. 28 7 3 1 1		5 -2.5 7 4.9 2 9.0 Avg I 24.4 33.0 21.0 13.0 8.0	5 2 9 16 0 69t 101t 99t 36 13 8	0 0 TD 1 1 0 0 0
FUMBLES/BALL LOS TOUCHDOWNS Rushing Passing Returns * SCORE BY PERIO TEAM OPPONENTS * SCORING Thopkins Reed 1	T 24 DS Q1 81 1 71 D-Ru-Pa-Rt 0 0 0 0 1 0 11 0	/11 40 9 26 5 Q2 Q3 07 58 70 100 K-PAT 35/36	34/14 41 10 27 4 108 0 109 6 FG S 23/26 0 0	354 356 PTS 104 66	D. Jackson TEAM OPPONENTS * KICKOFF RETURNS Ross Roberts Thompson Crowder D. Jackson Thomas LG TEAM	2 1 30 16 28 12 No. 28 7 3 1 1 1 1 40	- 5 147 2 252 Yds 684 231 63 13 8 15 999	5 -2.5 7 4.9 2 9.0 Avg I 2 24.4 33.0 21.0 13.0 8.0 15.0 25.0 25.0	5 2 16 69t 101t 99t 36 13 8 15 101t	0 0 TD 1 1 0 0 0 0
FUMBLES/BALL LOS TOUCHDOWNS Rushing Passing Returns * SCORE BY PERIO TEAM OPPONENTS * SCORING Thopkins Reed 1 Cousins	DS Q1 81 1 71 D-Ru-Pa-Rt 0 0 0 0 1 0 11 0 5 5 0 0	/11 40 9 26 5 Q2 Q3 07 58 70 100 K-PAT 35/36	34/14 41 10 27 4 Q4 OT 109 6 FG S 23/26 0 0 0	354 356 PTS 104 66 30	D. Jackson TEAM OPPONENTS * KICKOFF RETURNS Ross Roberts Thompson Crowder D. Jackson Thomas LG TEAM OPPONENTS	2 1 30 16 28 12 No. 28 7 3 1 1 1 1 40 26	- 5 147 2 252 Yds 684 231 63 13 8 15 999 512	5 -2.5 7 4.9 2 9.0 Avg I 24.4 33.0 21.0 13.0 8.0 15.0 25.0 19.7	5 2 16 69t 101t 99t 36 13 8 15 101t 49	0 0 1 1 1 0 0 0 0 0 0 2 0
FUMBLES/BALL LOS TOUCHDOWNS Rushing Passing Returns * SCORE BY PERIO TEAM OPPONENTS * SCORING Thopkins Reed 1 Cousins Garcon	T 24 DS <u>Q1</u> 81 1 71 D-Ru-Pa-Rt 0 0 0 0 1 0 11 0 5 5 0 0 5 0 5 0	/11 40 9 26 5 07 58 70 100 K-PAT 35/36	34/14 41 10 27 4 108 0 109 6 FG S 23/26 0 0 0 0	354 356 PTS 104 66 30 30	D. Jackson TEAM OPPONENTS * KICKOFF RETURNS Ross Roberts Thompson Crowder D. Jackson Thomas LG TEAM OPPONENTS * FIELD GOALS	2 1 30 16 28 12 No. 28 7 3 1 1 1 1 1 40 26 1-19 20	5 5 147 2 252 Yds 684 231 63 13 8 15 999 512 - 29 3	5 -2.5 7 4.9 2 9.0 Avg I 24.4 33.0 21.0 13.0 8.0 15.0 25.0 19.7 0-39 40	2 2 16 69t Cong 101t 99t 36 13 8 15 101t 49 D-49	0 0 1 1 1 0 0 0 0 0 0 0 0 0 0 0 0 0 0 0
FUMBLES/BALL LOS TOUCHDOWNS Rushing Passing Returns * SCORE BY PERIO TEAM OPPONENTS * SCORING T Hopkins Reed 1 Cousins Garcon D. Jackson	DS Q1 81 1 71 71 D-Ru-Pa-Rt 0 0 0 1 0 5 0 5 0 5 0 5 0 5 0 5 0 4 0	/11 40 9 26 5 07 58 70 100 . K-PAT 35/36	34/14 41 10 27 4 108 0 109 6 FG S 23/26 0 0 0 0 0	354 356 PTS 104 66 30 30 24	D. Jackson TEAM OPPONENTS * KICKOFF RETURNS Ross Roberts Thompson Crowder D. Jackson Thomas LG TEAM OPPONENTS * FIELD GOALS Hopkins	2 1 30 16 28 12 No. 28 7 3 1 1 1 1 1 40 26 1-19 20 0/ 0 6/	-5 147 2 252 Yds 684 231 63 13 8 15 9999 512 -29 30 '6 8	5 -2.5 7 4.9 2 9.0 Avg I 2 24.4 33.0 21.0 13.0 15.0 25.0 19.7 -7 0-39 40 8 3/8 7	2 2 16 16 16 16 16 16 16 16 16 16 16 16 16	0 0 1 TD 1 1 0 0 0 0 0 0 2 0 0 2 0 0 2 0 0
FUMBLES/BALL LOS TOUCHDOWNS Rushing Passing Returns * SCORE BY PERIO TEAM OPPONENTS * SCORING T Hopkins Reed 1 Cousins Garcon D. Jackson	T 24 DS <u>Q1</u> 81 1 71 D-Ru-Pa-Rt 0 0 0 0 1 0 11 0 5 5 0 0 5 0 5 0	/11 40 9 26 5 07 58 70 100 . K-PAT 35/36	34/14 41 10 27 4 108 0 109 6 FG S 23/26 0 0 0 0	354 356 PTS 104 66 30 30 24	D. Jackson TEAM OPPONENTS * KICKOFF RETURNS Ross Roberts Thompson Crowder D. Jackson Thomas LG TEAM OPPONENTS * FIELD GOALS	2 1 30 16 28 12 No. 28 7 3 1 1 1 1 1 40 26 1-19 20 - 0/ 0 6/	-5 147 2 252 Yds 684 231 63 13 8 15 9999 512 -29 30 '6 8	5 -2.5 7 4.9 2 9.0 Avg I 2 24.4 33.0 21.0 13.0 15.0 25.0 19.7 -7 0-39 40 8 3/8 7	2 2 16 69t Cong 101t 99t 36 13 8 15 101t 49 D-49	0 0 1 TD 1 1 0 0 0 0 0 0 2 0 0 2 0 0 2 0 0
FUMBLES/BALL LOS TOUCHDOWNS Rushing Passing Returns * SCORE BY PERIO TEAM OPPONENTS * SCORING T Hopkins Reed 1 Cousins Garcon D. Jackson Jones	DS Q1 81 1 71 71 D-Ru-Pa-Rt 0 0 0 1 0 5 0 5 0 5 0 5 0 5 0 5 0 4 0	/11 40 9 26 5 Q2 Q3 07 58 70 100 K-PAT 35/36	34/14 41 10 27 4 108 0 109 6 FG S 23/26 0 0 0 0 0	354 356 PTS 104 66 30 30 24 24	D. Jackson TEAM OPPONENTS * KICKOFF RETURNS Ross Roberts Thompson Crowder D. Jackson Thomas LG TEAM OPPONENTS * FIELD GOALS Hopkins	2 1 30 16 28 12 No. 28 7 3 1 1 1 1 40 26 1-19 20 - 0/ 0 6/ 0/ 0 0/	- -	5 -2.5 7 4.9 2 9.0 Avg I 2 24.4 33.0 21.0 13.0 13.0 25.0 19.7 -7 0-39 40 3/8 7 0/0 1 10	2 2 16 16 16 16 16 16 16 16 16 16 16 16 16	0 0 1 TD 1 1 0 0 0 0 0 0 0 0 0 0 0 0 0
FUMBLES/BALL LOS TOUCHDOWNS Rushing Passing Returns * SCORE BY PERIO TEAM OPPONENTS * SCORING T Hopkins Reed 1 Cousins Garcon D. Jackson Jones Ross	T 24 DS Q1 4 81 1 71 D-Ru-Pa-Rt 0 0 0 0 1 0 11 0 5 5 0 0 5 5 0 0 5 0 5 0 4 0 4 0 4 3 1 0 2 0 0 2	/11 40 9 26 5 Q2 Q3 07 58 70 100 K-PAT 35/36	34/14 41 10 27 4 108 0 109 6 FG S 23/26 0 0 0 0 0 0 0 0 0 0	354 356 PTS 104 66 30 30 24 24 24 12	D. Jackson TEAM OPPONENTS * KICKOFF RETURNS Ross Roberts Thompson Crowder D. Jackson Thomas LG TEAM OPPONENTS * FIELD GOALS Hopkins Forbath TM TEAM	2 1 30 16 28 12 No. 28 7 3 1 1 1 1 26 1-19 20 - 0/ 0 6/ 0/ 0 0/ 0/ 0 6/		5 -2.5 7 4.9 2 9.0 Avg I 2 24.4 33.0 21.0 13.0 13.0 25.0 19.7 0-39 40 8/8 7 0/0 1	5 2 9 16 9 69t 101t 99t 36 13 8 15 101t 49 9 -49 5 7 / 8 2 7 / 10	0 0 1 1 1 0 0 0 0 0 2 0 0 0 0 2 0 0 0 2 0 0 0 2 0 0 0 2 0 0 0 2 0 0 0 0 0 2 0
FUMBLES/BALL LOS TOUCHDOWNS Rushing Passing Returns * SCORE BY PERIO TEAM OPPONENTS * SCORING T Hopkins Reed 1 Cousins Garcon D. Jackson Jones Ross Thompson	T 24 DS Q1 81 1 71 D-Ru-Pa-Rt 0 0 0 0 1 0 11 0 5 5 0 0 1 0 11 0 5 5 0 0 4 0 4 0 4 3 1 0 2 0 0 2 2 0 2 0	/11 40 9 26 5 Q2 Q3 07 58 70 100 K-PAT 35/36	34/14 41 10 27 4 00 109 6 FG S 23/26 0 0 0 0 0 0 0 0 0 0 0 0 0 0 0 0 0 0 0	354 356 PTS 104 66 30 30 24 24 12 12	D. Jackson TEAM OPPONENTS * KICKOFF RETURNS Ross Roberts Thompson Crowder D. Jackson Thomas LG TEAM OPPONENTS * FIELD GOALS Hopkins Forbath TM TEAM OPPONENTS	2 1 30 16 28 12 28 7 3 1 1 1 1 40 26 1-19 20 0/ 0 6/ 0/ 0 6/ 0/ 0 6/		5 -2.5 7 4.9 2 9.0 Avg I 2 24.4 33.0 21.0 13.0 8.0 15.0 25.0 19.7 O-39 40 3/8 7 0/0 1 8/8 7 0/0 1 8/8 7 15/0 1	2 2 16 16 16 16 16 16 16 16 16 16 16 16 16	0 0 TD 1 1 0 0 0 0 2 0 50+ 2/4 2/4 2/3
FUMBLES/BALL LOS TOUCHDOWNS Rushing Passing Returns * SCORE BY PERIO TEAM OPPONENTS * SCORING T Hopkins Reed 1 Cousins Garcon D. Jackson Jones Ross Thompson Crowder	T 24 DS Q1 6 81 1 71 D-Ru-Pa-Rt 0 0 0 0 1 0 11 0 5 5 0 0 1 0 11 0 5 5 0 0 4 0 4 0 4 3 1 0 4 3 1 0 2 0 0 2 2 0 2 0 1 0 1 0	/11 40 9 26 5 Q2 Q3 07 58 70 100 K-PAT 35/36	34/14 41 10 27 4 108 0 FG S 23/26 0 0 0 0 0 0 0 0 0 0 0 0 0 0 0 0 0 0 0	354 356 PTS 104 66 30 30 24 24 12 12 12	D. Jackson TEAM OPPONENTS * KICKOFF RETURNS Ross Roberts Thompson Crowder D. Jackson Thomas LG TEAM OPPONENTS * FIELD GOALS Hopkins Forbath TM TEAM OPPONENTS Hopkins: () (46G) (440)	2 1 30 16 28 12 No. 28 7 3 1 1 1 40 26 1-19 20 - 0/ 0 6/ 0/ 0 6/ 0/ 0 8/ G, 37G) (200		5 -2.5 7 4.9 2 9.0 Avg I 24.4 33.0 21.0 13.0 8.0 15.0 25.0 19.7 O-39 40 3/ 8 7 70/01 3/ 8 7 83/10 3/ 8 8 83/10	2 2 3 3 3 101t 99t 36 13 8 15 101t 49 -49 -49 -49 -49 -49 -49 -49	0 0 1 TD 1 1 0 0 0 0 0 0 2 0 0 0 2 0 0 0 2 0 0 2 0 0 2 0 0 2 0 0 2 0 0 2 0 0 0 0 2 0
FUMBLES/BALL LOS TOUCHDOWNS Rushing Passing Returns * SCORE BY PERIO TEAM OPPONENTS * SCORING T Hopkins Reed 1 Cousins Garcon D. Jackson Jones Ross Thompson Crowder Carrier	DS Q1 81 1 71 D-Ru-Pa-Rt 0 0 1 0 5 0 5 0 5 0 4 0 2 0 2 0 2 0 1 0 1 0 1 0 1 0 1 0 1 0	/11 40 9 26 5 Q2 Q3 07 58 70 100 K-PAT 35/36	34/14 41 10 27 4 Q4 OT 109 6 FG S 23/26 0 0 0 0 0 0 0 0 0 0 0 0 0 0 0 0 0 0 0	354 356 PTS 104 66 30 30 24 24 12 12 10 6	D. Jackson TEAM OPPONENTS * KICKOFF RETURNS Ross Roberts Thompson Crowder D. Jackson Thomas LG TEAM OPPONENTS * FIELD GOALS Hopkins Forbath TM TEAM OPPONENTS Hopkins: () (46G) (440 52G) (54G, 30G) (35G) (2	2 1 30 16 28 12 No. 28 7 3 1 1 1 40 26 1-19 20 - 0/ 0 6/ 0/ 0 6/ 0/ 0 8/ G, 37G) (200 23G) (35G, 2		5 -2.5 7 4.9 2 9.0 Avg I 24.4 33.0 21.0 13.0 8.0 15.0 25.0 19.7 0-39 40 8/8 8 8/8 8 3/8 8 8 3/10 5 5 3/3G) (50, 22G) 50, 22G)	2 2 3 3 3 101t 99t 36 13 8 15 101t 49 -49 -49 -49 -49 -49 -49 -49	0 0 1 TD 1 1 0 0 0 0 0 0 2 0 0 0 2 0 0 0 2 0 0 2 0 0 2 0 0 2 0 0 2 0 0 2 0 0 0 0 2 0
FUMBLES/BALL LOS TOUCHDOWNS Rushing Passing Returns * SCORE BY PERIO TEAM OPPONENTS * SCORING T Hopkins Reed 1 Cousins Garcon D. Jackson Jones Ross Thompson Crowder Carrier	T 24 DS Q1 6 81 1 71 D-Ru-Pa-Rt 0 0 0 0 1 0 11 0 5 5 0 0 1 0 11 0 5 5 0 0 4 0 4 0 4 3 1 0 4 3 1 0 2 0 0 2 2 0 2 0 1 0 1 0	/11 40 9 26 5 Q2 Q3 07 58 70 100 K-PAT 35/36	34/14 41 10 27 4 108 0 FG S 23/26 0 0 0 0 0 0 0 0 0 0 0 0 0 0 0 0 0 0 0	354 356 PTS 104 66 30 30 24 24 12 12 10 6	D. Jackson TEAM OPPONENTS * KICKOFF RETURNS Ross Roberts Thompson Crowder D. Jackson Thomas LG TEAM OPPONENTS * FIELD GOALS Hopkins Forbath TM TEAM OPPONENTS Hopkins: () (46G) (440)	2 1 30 16 28 12 No. 28 7 3 1 1 1 40 26 1-19 20 - 0/ 0 6/ 0/ 0 6/ 0/ 0 8/ G, 37G) (200 23G) (35G, 2		5 -2.5 7 4.9 2 9.0 Avg I 24.4 33.0 21.0 13.0 8.0 15.0 25.0 19.7 0-39 40 8/8 8 8/8 8 3/8 8 8 3/10 5 5 3/3G) (50, 22G) 50, 22G)	2 2 3 3 3 101t 99t 36 13 8 15 101t 49 -49 -49 -49 -49 -49 -49 -49	0 0 1 TD 1 1 0 0 0 0 0 0 2 0 0 0 2 0 0 0 2 0 0 2 0 0 2 0 0 2 0 0 2 0 0 2 0 0 0 0 2 0
FUMBLES/BALL LOS TOUCHDOWNS Rushing Passing Returns * SCORE BY PERIO TEAM OPPONENTS * SCORING T Hopkins Reed 1 Cousins Garcon D. Jackson Jones Ross Thompson Crowder Carrier Goldson	DS Q1 81 1 71 71 D-Ru-Pa-Rt 0 0 0 0 1 0 11 0 5 0 5 0 0 5 0 5 0 0 4 0 4 0 0 2 0 2 0 2 1 0 1 0 1 0 1 0 1 0 1 0 1 0 1	/11 40 9 26 5 07 58 70 100 K-PAT 35/36	34/14 41 10 27 4 108 0 109 6 FG S 23/26 0 0 0 0 0 0 0 0 0 0 0 0 0 0 0 0 0 0 0	354 356 PTS 104 66 30 30 24 24 12 12 10 6 6	D. Jackson TEAM OPPONENTS * KICKOFF RETURNS Ross Roberts Thompson Crowder D. Jackson Thomas LG TEAM OPPONENTS * FIELD GOALS Hopkins Forbath TM TEAM OPPONENTS Hopkins: () (46G) (440 52G) (54G, 30G) (35G) (2 41G, 33G) (45G, 36G, 460	2 1 30 16 28 12 No. 28 7 3 1 1 1 40 26 1-19 20 - 0/ 0 6/ 0/ 0 6/ 0/ 0 8/ G, 37G) (200 23G) (35G, 2 G, 43N) (47G		5 -2.5 7 4.9 2 9.0 Avg I 2 24.4 33.0 21.0 13.0 13.0 21.0 15.0 25.0 19.7 -7.39 40 3/4 8 8/10 5 06,22G) 28G)	<pre>2 2 2 3 3 4 3 5 1 1 1 1 1 1 1 1 1 3 6 1 3 6 1 3 8 1 5 1 1 1 1 4 9 1 4 1 4</pre>	0 0 1 TD 1 1 0 0 0 0 0 2 2 4 2/4 2/3 3G, , LB,
FUMBLES/BALL LOS TOUCHDOWNS Rushing Passing Returns * SCORE BY PERIO TEAM OPPONENTS * SCORING T Hopkins Reed 1 Cousins Garcon D. Jackson Jones Ross Thompson Crowder Carrier Goldson Grant	DS Q1 81 1 71 7 D-Ru-Pa-Rt 0 0 11 0 11 0 5 0 5 0 5 0 5 0 0 1 0 2 0 2 0 1 0 1 0 1 0 1 0	/11 40 9 26 5 07 58 70 100 K-PAT 35/36	34/14 41 10 27 4 108 0 109 6 FG S 23/26 0 0 0 0 0 0 0 0 0 0 0 0 0 0 0 0 0 0 0	354 356 PTS 104 66 30 24 24 12 12 10 6 6 6	D. Jackson TEAM OPPONENTS * KICKOFF RETURNS Ross Roberts Thompson Crowder D. Jackson Thomas LG TEAM OPPONENTS * FIELD GOALS Hopkins Forbath TM TEAM OPPONENTS Hopkins: () (46G) (446 52G) (54G, 30G) (35G) (2 41G, 33G) (45G, 36G, 460 TM: (45G, 46N) (46G) (4	2 1 30 16 28 12 No. 28 7 3 1 1 1 40 26 1-19 20 0/ 0 6/ 0/ 0 0/ 0/ 0 8/ 3,37G) (206 23G) (35G,2 3,43N) (476 44G,37G) (2		5 -2.5 7 4.9 2 9.0 Avg I 2 24.4 33.0 21.0 13.0 13.0 21.0 15.0 25.0 19.7 -0-39 40 3/10 5 3/20 5 </td <td><pre> 2 2 3 16 3 69t 3 6 101t 99t 3 6 13 8 15 101t 49 0-49 2/ 8 2 / 2 0 3/10 2 3/ 2 0 3/10 2 3/ 2 0 3/10 2 3/ 2 0 3/10 2 3/ 2 3/ 2 3/ 2 3/ 2 3/ 2 3/ 3/ 2 3/</pre></td> <td>0 0 1 1 1 1 1 0 0 0 0 0 0 0 0 0 0 0 0 0</td>	<pre> 2 2 3 16 3 69t 3 6 101t 99t 3 6 13 8 15 101t 49 0-49 2/ 8 2 / 2 0 3/10 2 3/ 2 0 3/10 2 3/ 2 0 3/10 2 3/ 2 0 3/10 2 3/ 2 3/ 2 3/ 2 3/ 2 3/ 2 3/ 3/ 2 3/</pre>	0 0 1 1 1 1 1 0 0 0 0 0 0 0 0 0 0 0 0 0
FUMBLES/BALL LOS TOUCHDOWNS Rushing Passing Returns * SCORE BY PERIO TEAM OPPONENTS * SCORING T Hopkins Reed 1 Cousins Garcon D. Jackson Jones Ross Thompson Crowder Carrier Goldson Grant Hall	DS Q1 81 1 71 D-Ru-Pa-Rt 0 0 0 11 0 0 1 0 5 0 5 0 5 0 4 0 4 3 0 0 2 0 1 0 1 0 1 0 1 0 1 0 1 0 1 0 1 0	/11 40 9 26 5 07 58 70 100 K-PAT 35/36	34/14 41 10 27 4 108 0 109 6 FG S 23/26 0 0 0 0 0 0 0 0 0 0 0 0 0 0 0 0 0 0 0	354 356 PTS 104 66 30 24 24 12 12 10 6 6 6 6	D. Jackson TEAM OPPONENTS ★ KICKOFF RETURNS Ross Roberts Thompson Crowder D. Jackson Thomas LG TEAM OPPONENTS ★ FIELD GOALS Hopkins Forbath TM TEAM OPPONENTS Hopkins: () (46G) (440 52G) (54G, 30G) (35G) (2 41G, 33G) (45G, 36G, 46G) TM: (45G, 46N) (46G) (4 28G, 52G) (54G, 30G) (35	2 1 30 16 28 12 No. 28 7 3 1 1 1 40 26 1-19 20 0/ 0 6/ 0/ 0 0/ 0/ 0 6/ 0/ 0 6/ 0/ 0 8/ 337G) (206 23G) (35G, 2 3,37G) (206 3,37G) (206		5 -2.5 7 4.9 2 9.0 Avg I 2 24.4 33.0 21.0 13.0 13.0 21.0 15.0 25.0 19.7 -7.39 40 0-39 40 336) (5 336) (5 336) (5 2360 336, 336) 36, 336) 36, 406, 336, 406, 406, 406 36, 406, 406	<pre>2 2 2 3 4 4 4 4 4 4 4 4 4 4 4 4 4 4 4 4</pre>	0 0 1 1 1 1 1 0 0 0 0 0 0 0 0 0 0 0 0 0
FUMBLES/BALL LOS TOUCHDOWNS Rushing Passing Returns * SCORE BY PERIO TEAM OPPONENTS * SCORING T Hopkins Reed 1 Cousins Garcon D. Jackson Jones Ross Thompson Crowder Carrier Goldson Grant Hall Morris	DS Q1 81 1 71 71 D-Ru-Pa-Rt 0 0 0 0 1 0 11 0 5 0 5 0 0 5 0 5 0 0 4 0 4 0 4 2 0 2 0 2 2 0 2 0 1 0 1 0 1 0 1 0 1 0 1 1 0 0 1 1	/11 40 9 26 5 07 58 70 100 K-PAT 35/36	34/14 41 10 27 4 108 0 109 6 FG S 23/26 0 0 0 0 0 0 0 0 0 0 0 0 0 0 0 0 0 0 0	354 356 PTS 104 66 30 24 24 12 12 10 6 6 6 6	D. Jackson TEAM OPPONENTS * KICKOFF RETURNS Ross Roberts Thompson Crowder D. Jackson Thomas LG TEAM OPPONENTS * FIELD GOALS Hopkins Forbath TM TEAM OPPONENTS Hopkins: () (46G) (446 52G) (54G, 30G) (35G) (2 41G, 33G) (45G, 36G, 460 TM: (45G, 46N) (46G) (4	2 1 30 16 28 12 No. 28 7 3 1 1 1 40 26 1-19 20 0/ 0 6/ 0/ 0 0/ 0/ 0 6/ 0/ 0 6/ 0/ 0 8/ 337G) (206 23G) (35G, 2 3,37G) (206 3,37G) (206		5 -2.5 7 4.9 2 9.0 Avg I 2 24.4 33.0 21.0 13.0 13.0 21.0 15.0 25.0 19.7 -7.39 40 0-39 40 336) (5 336) (5 336) (5 2360 336, 336) 36, 336) 36, 406, 336, 406, 406, 406 36, 406, 406	<pre>2 2 2 3 4 4 4 4 4 4 4 4 4 4 4 4 4 4 4 4</pre>	0 0 1 1 1 1 1 0 0 0 0 0 0 0 0 0 0 0 0 0
FUMBLES/BALL LOS TOUCHDOWNS Rushing Passing Returns * SCORE BY PERIO TEAM OPPONENTS * SCORING T Hopkins Reed 1 Cousins Garcon D. Jackson Jones Ross Thompson Crowder Carrier Goldson Grant Hall Morris	DS Q1 81 1 71 D-Ru-Pa-Rt 0 0 0 11 0 0 1 0 5 0 5 0 5 0 4 0 4 3 0 0 2 0 1 0 1 0 1 0 1 0 1 0 1 0 1 0 1 0	/11 40 9 26 5 07 58 70 100 . K-PAT 35/36	34/14 41 10 27 4 108 0 109 6 FG S 23/26 0 0 0 0 0 0 0 0 0 0 0 0 0 0 0 0 0 0 0	354 356 PTS 104 66 30 30 24 24 12 12 10 6 6 6 6 6 6	D. Jackson TEAM OPPONENTS ★ KICKOFF RETURNS Ross Roberts Thompson Crowder D. Jackson Thomas LG TEAM OPPONENTS ★ FIELD GOALS Hopkins Forbath TM TEAM OPPONENTS Hopkins: () (46G) (440 52G) (54G, 30G) (35G) (2 41G, 33G) (45G, 36G, 46G) TM: (45G, 46N) (46G) (4 28G, 52G) (54G, 30G) (35	2 1 30 16 28 12 No. 28 7 3 1 1 1 40 26 1-19 20 0/ 0 6/ 0/ 0 0/ 0/ 0 6/ 0/ 0		5 -2.5 7 4.9 2 9.0 Avg I 2 24.4 33.0 21.0 13.0 13.0 21.0 15.0 25.0 19.7 -7 0-39 40 3/8 3/10 5 33G) (5 03G, 22G) 28G) 36, 33G) 36, 40G, G) () (28	<pre> 2 2 3 16 3 69t 36 101t 99t 36 13 8 15 101t 49 9 -49 2/ 8 2 /</pre>	0 0 1 TD 1 1 1 0 0 0 0 0 0 0 0 0 0 0 0 0
FUMBLES/BALL LOS TOUCHDOWNS Rushing Passing Returns ★ SCORE BY PERIO TEAM OPPONENTS ★ SCORING T Hopkins Reed 1 Cousins Garcon D Jackson J Jones Ross Thompson Crowder Carrier Goldson Grant Hall Morris Roberts	DS Q1 81 1 71 D-Ru-Pa-Rt 0 0 1 0 5 5 0 5 0 0 2 0 2 0 2 0 1 0 1 0 1 0 1 0 1 0 1 0 1 0 1 0 1 0	/11 40 9 26 5 07 70 100 K-PAT 35/36	34/14 41 10 27 4 109 6 FG S 23/26 0 0 0 0 0 0 0 0 0 0 0 0 0 0 0 0 0 0 0	354 356 PTS 104 66 30 30 24 24 12 12 12 10 6 6 6 6 6 6 6	D. Jackson TEAM OPPONENTS ★ KICKOFF RETURNS Ross Roberts Thompson Crowder D. Jackson Thomas LG TEAM OPPONENTS ★ FIELD GOALS Hopkins Forbath TM TEAM OPPONENTS Hopkins: () (46G) (440 52G) (54G, 30G) (35G, 460 TM: (45G, 46N) (46G) (4 28G, 52G) (54G, 30G) (35 (51B, 41G, 33G) (45G, 36 OPP: (22G) (52G) (35G, 45G)	2 1 30 16 28 12 No. 28 7 3 1 1 1 40 26 1-19 20- 0/ 0 6/ 0/ 0 6/ 0/ 0 8/ 3,37G) (206 23G) (35G, 2 3,37G) (206 3,37G) (206 3		5 -2.5 7 4.9 2 9.0 Avg I 24.4 33.0 21.0 13.0 8.0 15.0 25.0 19.7 O-39 40 33.6 7 0/0 1 8/8 7 0/25.0 1 3/8 7 0/25.0 1 3/8 8 3/10 5 33G, 33G) (5 5 33G, 33G, 33G, 33G, 33G, 33G, 34, 36 3 3/3, 42, 38 42, 38	2 0 16 0 69t 101t 99t 36 13 15 101t 49 2 0.49 2 0.49 5 101t 49 0.49 5 101t 5 101t 49 0.49 5 0.7 2 <td>0 0 1 TD 1 1 1 0 0 0 0 0 0 0 0 0 0 0 0 0</td>	0 0 1 TD 1 1 1 0 0 0 0 0 0 0 0 0 0 0 0 0
FUMBLES/BALL LOS TOUCHDOWNS Rushing Passing Returns * SCORE BY PERIO TEAM OPPONENTS * SCORING T Hopkins Reed 1 Cousins Garcon D. Jackson Jones Garcon D. Jackson Jones Ross Thompson Crowder Carrier Goldson Grant Hall Morris Roberts Forbath TM	DS Q1 81 1 71 D-Ru-Pa-Rt 0 0 1 0 5 5 0 5 0 0 2 0 2 0 2 0 1 0 1 0 1 0 1 0 1 0 1 0 1 0 1 0 1 0 1 0 1 0 1 0	/11 40 9 26 5 Q2 Q3 07 58 70 100 K-PAT 35/36	34/14 41 10 27 4 108 0 FG S 23/26 0 0 0 0 0 0 0 0 0 0 0 0 0 0 0 0 0 0 0	354 356 PTS 104 66 30 24 24 12 12 10 6 6 6 6 6 6 6 6 4	D. Jackson TEAM OPPONENTS ★ KICKOFF RETURNS Ross Roberts Thompson Crowder D. Jackson Thomas LG TEAM OPPONENTS ★ FIELD GOALS Hopkins Forbath TM TEAM OPPONENTS Hopkins: () (46G) (44G) 52G) (54G, 30G) (35G) (2 41G, 33G) (45G, 36G, 46G) TM: (45G, 46N) (46G) (4 28G, 52G) (54G, 33G) (45G, 33 OPP: (22G) (52G) (35G, 28G) (35G, 39G, 49N) (22 1000 -	2 1 30 16 28 12 No. 28 7 3 1 1 1 40 26 1-19 20- 0/ 0 6/ 0/ 0 6/ 0/ 0 8/ 3,37G) (200 23G) (35G,2 3,37G) (200 3,37G) (5 -2.5 7 4.9 2 9.0 Avg I 24.4 33.0 21.0 13.0 8.0 15.0 25.0 19.7 0-39 40 3/8 7 0/0 1 3/8 7 3/8 7 3/8 8 3/10 5 3/8 8 3/10 5 3/8 8 3/8 8 3/10 5 3/8 8 3/10 5 3/8 8 3/8 8 3/10 5 3/8 8 3/9 8 3/10 5 3/8 8 3/8 8 3/8 8 3/9 3 3/10 5 3/10 5 3/10 5 <	<pre>2 2 2 3 3 4 3 5 1 1 1 1 1 1 1 1 1 1 1 1 1 1 1 1 1 1</pre>	0 0 1 TD 1 1 1 0 0 0 0 0 0 0 0 0 0 0 0 0
FUMBLES/BALL LOS TOUCHDOWNS Rushing Passing Returns * SCORE BY PERIO TEAM OPPONENTS * SCORING T Hopkins Reed 1 Cousins Garcon D. Jackson Jones Ross Thompson Crowder Carrier Goldson Grant Hall Morris Roberts Forbath TM Bates	DS Q1 81 1 71 D-Ru-Pa-Rt 0 0 0 11 0 0 5 5 0 5 0 0 2 0 2 0 1 0 1 0 1 0 1 0 1 0 1 0 1 0 1 0 1 0 1 0 1 0 1 0 1 0 1 0 1 0 0 0 0 0	/11 40 9 26 5 07 58 70 100 K-PAT 35/36 1/ 1	34/14 41 10 27 4 Q4 OT 109 6 FG S 23/26 0 0 0 0 0 0 0 0 0 0 0 0 0 0 0 0 0 0 0	354 356 PTS 104 66 30 30 24 24 12 12 10 6 6 6 6 6 6 6 6 6 6 6 4 2	D. Jackson TEAM OPPONENTS ★ KICKOFF RETURNS Ross Roberts Thompson Crowder D. Jackson Thomas LG TEAM OPPONENTS ★ FIELD GOALS Hopkins Forbath TM TEAM OPPONENTS Hopkins: () (46G) (440 52G) (54G, 30G) (35G, 460 TM: (45G, 46N) (46G) (4 28G, 52G) (54G, 30G) (35 (51B, 41G, 33G) (45G, 36 OPP: (22G) (52G) (35G, 45G)	2 1 30 16 28 12 No. 28 7 3 1 1 1 40 26 1-19 20- 0/ 0 6/ 0/ 0 6/ 0/ 0 8/ 3,37G) (200 23G) (35G,2 3,37G) (200 3,37G) (5 -2.5 7 4.9 2 9.0 Avg I 24.4 33.0 21.0 13.0 8.0 15.0 25.0 19.7 0-39 40 3/8 7 0/0 1 3/8 7 3/8 7 3/8 8 3/10 5 3/8 8 3/10 5 3/8 8 3/8 8 3/10 5 3/8 8 3/10 5 3/8 8 3/8 8 3/10 5 3/8 8 3/9 8 3/10 5 3/8 8 3/8 8 3/8 8 3/9 3 3/10 5 3/10 5 3/10 5 <	<pre>2 2 2 3 3 4 3 5 1 1 1 1 1 1 1 1 1 1 1 1 1 1 1 1 1 1</pre>	0 0 1 TD 1 1 1 0 0 0 0 0 0 0 0 0 0 0 0 0
FUMBLES/BALL LOS TOUCHDOWNS Rushing Passing Returns * SCORE BY PERIO TEAM OPPONENTS * SCORING T Hopkins Reed 1 Cousins Garcon D. Jackson Jones Garcon D. Jackson Jones Ross Thompson Crowder Carrier Goldson Grant Hall Morris Roberts Forbath TM	DS Q1 81 1 71 D-Ru-Pa-Rt 0 0 0 11 0 0 5 5 0 5 0 0 2 0 2 0 1 0 1 0 1 0 1 0 1 0 1 0 1 0 1 0 1 0 1 0 1 0 1 0 1 0 1 0 1 0 0 0 0 0	/11 40 9 26 5 07 58 70 100 K-PAT 35/36 1/ 1	34/14 41 10 27 4 108 0 FG S 23/26 0 0 0 0 0 0 0 0 0 0 0 0 0 0 0 0 0 0 0	354 356 PTS 104 66 30 30 24 24 12 12 10 6 6 6 6 6 6 6 6 6 6 6 4 2	D. Jackson TEAM OPPONENTS ★ KICKOFF RETURNS Ross Roberts Thompson Crowder D. Jackson Thomas LG TEAM OPPONENTS ★ FIELD GOALS Hopkins Forbath TM TEAM OPPONENTS Hopkins: () (46G) (44G) 52G) (54G, 30G) (35G) (2 41G, 33G) (45G, 36G, 46G) TM: (45G, 46N) (46G) (4 28G, 52G) (54G, 33G) (45G, 33 OPP: (22G) (52G) (35G, 28G) (35G, 39G, 49N) (22 1000 -	2 1 30 16 28 12 No. 28 7 3 1 1 1 40 26 1-19 20- 0/ 0 6/ 0/ 0 6/ 0/ 0 8/ 3,37G) (200 23G) (35G,2 3,37G) (200 3,37G) (5 -2.5 7 4.9 2 9.0 Avg I 24.4 33.0 21.0 13.0 8.0 15.0 25.0 19.7 0-39 40 3/8 7 0/0 1 3/8 7 3/8 7 3/8 8 3/10 5 3/8 8 3/10 5 3/8 8 3/8 8 3/10 5 3/8 8 3/10 5 3/8 8 3/8 8 3/10 5 3/8 8 3/9 8 3/10 5 3/8 8 3/8 8 3/8 8 3/9 3 3/10 5 3/10 5 3/10 5 <	<pre>2 2 2 3 3 4 3 5 1 1 1 1 1 1 1 1 1 1 1 1 1 1 1 1 1 1</pre>	0 0 1 TD 1 1 1 0 0 0 0 0 0 0 0 0 0 0 0 0
FUMBLES/BALL LOS TOUCHDOWNS Rushing Passing Returns * SCORE BY PERIO TEAM OPPONENTS * SCORING Team OPPONENTS * SCORING Garcon D. Jackson Jones Ross Thompson Crarrier Goldson Grant Hall Morris Roberts Forbath TM Bates TEAM 4	DS Q1 81 1 71 D-Ru-Pa-Rt 0 0 0 11 0 0 5 0 5 0 5 0 4 0 4 0 2 0 2 0 1 0 1 0 1 0 1 0 1 0 1 0 1 0 1 0 1 0 1 0 1 0 1 0 1 0 0 0 0 0 0 0 0 0	/11 40 9 26 5 07 58 70 100 K-PAT 35/36 1/ 1 36/37	34/14 41 10 27 4 Q4 OT 109 6 FG S 23/26 0 0 0 0 0 0 0 0 0 0 0 0 0 0 0 0 0 0 0	354 356 PTS 104 66 300 24 24 12 12 12 10 6 6 6 6 6 6 6 6 6 4 4 2 354	D. Jackson TEAM OPPONENTS ★ KICKOFF RETURNS Ross Roberts Thompson Crowder D. Jackson Thomas LG TEAM OPPONENTS ★ FIELD GOALS Hopkins Forbath TM TEAM OPPONENTS Hopkins: () (46G) (44G) 52G) (54G, 30G) (35G) (2 41G, 33G) (45G, 36G, 46G) TM: (45G, 46N) (46G) (4 28G, 52G) (54G, 33G) (45G, 33 OPP: (22G) (52G) (35G, 28G) (35G, 39G, 49N) (22 1000 -	2 1 30 16 28 12 No. 28 7 3 1 1 1 40 26 1-19 20- 0/ 0 6/ 0/ 0 6/ 0/ 0 8/ 3,37G) (200 23G) (35G,2 3,37G) (200 3,37G) (5 -2.5 7 4.9 2 9.0 Avg I 24.4 33.0 21.0 13.0 8.0 15.0 25.0 19.7 0-39 40 3/8 7 0/0 1 3/8 7 3/8 7 3/8 8 3/10 5 3/8 8 3/10 5 3/8 8 3/8 8 3/10 5 3/8 8 3/10 5 3/8 8 3/8 8 3/10 5 3/8 8 3/9 8 3/10 5 3/8 8 3/8 8 3/8 8 3/9 3 3/10 5 3/10 5 3/10 5 <	<pre>2 2 2 3 3 4 3 5 1 1 1 1 1 1 1 1 1 1 1 1 1 1 1 1 1 1</pre>	0 0 1 TD 1 1 1 0 0 0 0 0 0 0 0 0 0 0 0 0
FUMBLES/BALL LOS TOUCHDOWNS Rushing Passing Returns * SCORE BY PERIO TEAM OPPONENTS * SCORING TEAM OPPONENTS * SCORING Team OPONENTS * SCORING Team OPONENTS * SCORING Team Garcon D. Jackson Jones Ross Thompson Crowder Carrier Goldson Grant Hall Morris Roberts Forbath TM Bates TEAM 4 OPONENTS 4	DS Q1 81 1 71 71 D-Ru-Pa-Rt 0 0 0 0 1 0 11 0 5 5 0 0 5 0 5 0 4 0 4 0 4 0 1 0 2 0 2 0 2 0 2 0 1 0 1 0 1 0 1 0 1 0 0 1 0 0 0 1 0 0 0 1 0 0 0 0 0 0 0 0 0 0 0 0 0 0 0 0 0 0 0 0 0 0 0 0 0	/11 40 9 26 5 07 58 70 100 K-PAT 35/36 1/ 1 1/ 1 36/37 37/38	34/14 41 10 27 4 109 6 FG S 23/26 0 0 0 0 0 0 0 0 0 0 0 0 0 0 0 0 0 0 0	354 356 PTS 104 66 300 24 24 12 12 12 10 6 6 6 6 6 6 6 6 6 4 4 2 354	D. Jackson TEAM OPPONENTS ★ KICKOFF RETURNS Ross Roberts Thompson Crowder D. Jackson Thomas LG TEAM OPPONENTS ★ FIELD GOALS Hopkins Forbath TM TEAM OPPONENTS Hopkins: () (46G) (44G) 52G) (54G, 30G) (35G) (2 41G, 33G) (45G, 36G, 46G) TM: (45G, 46N) (46G) (4 28G, 52G) (54G, 33G) (45G, 33 OPP: (22G) (52G) (35G, 28G) (35G, 39G, 49N) (22 1000 -	2 1 30 16 28 12 No. 28 7 3 1 1 1 40 26 1-19 20- 0/ 0 6/ 0/ 0 6/ 0/ 0 8/ 3,37G) (200 23G) (35G,2 3,37G) (200 3,37G) (5 -2.5 7 4.9 2 9.0 Avg I 24.4 33.0 21.0 13.0 8.0 15.0 25.0 19.7 0-39 40 3/8 7 0/0 1 3/8 7 3/8 7 3/8 8 3/10 5 3/8 8 3/10 5 3/8 8 3/8 8 3/10 5 3/8 8 3/10 5 3/8 8 3/8 8 3/10 5 3/8 8 3/9 8 3/10 5 3/8 8 3/8 8 3/8 8 3/9 3 3/10 5 3/10 5 3/10 5 <	<pre>2 2 2 3 3 4 3 5 1 1 1 1 1 1 1 1 1 1 1 1 1 1 1 1 1 1</pre>	0 0 1 TD 1 1 1 0 0 0 0 0 0 0 0 0 0 0 0 0
FUMBLES/BALL LOS TOUCHDOWNS Rushing Passing Returns * SCORE BY PERIO TEAM OPPONENTS * SCORING T Hopkins Reed 1 Cousins Garcon 1 Cousins Garcon 2 D. Jackson 3 Jones Ross Thompson 4 Corwder 4 Carrier Goldson 3 Grant 4 Hall Morris Roberts 4 Forbath TM Bates TEAM 4 OPPONENTS 4 2-Pt Conv: Crowd	DS Q1 81 1 71 71 D-Ru-Pa-Rt 0 0 0 0 1 0 11 0 5 5 0 0 5 5 0 5 0 0 4 0 4 0 2 0 2 0 1 0 1 0 1 0 1 0 1 0 1 0 1 0 1 0 1 0 0 1 0 0 0 1 0 0 0 0 0 0 0 0 0 0 0 0 0 0 0 0 0 0 0 0 0 0 0 0 0 0 0	/11 40 9 26 5 07 58 70 100 K-PAT 35/36 1/ 1 36/37 37/38 -3, OPE	34/14 41 10 27 4 108 0 109 6 FG S 23/26 0 0 0 0 0 0 0 0 0 0 0 0 0 0 0 0 0 0 0	354 356 PTS 104 66 300 24 24 12 12 12 10 6 6 6 6 6 6 6 6 6 6 354 3556	D. Jackson TEAM OPPONENTS * KICKOFF RETURNS Ross Roberts Thompson Crowder D. Jackson Thomas LG TEAM OPPONENTS * FIELD GOALS Hopkins Forbath TM TEAM OPPONENTS Hopkins: () (46G) (440 52G) (54G, 30G) (35G) (2 41G, 33G) (45G, 36G, 46C TM: (45G, 46N) (46G) (4 28G, 52G) (54G, 30G) (35 (51B, 41G, 33G) (45G, 36 OPP: (22G) (52G) (35G, 28G) (35G, 39G, 49N) (22 48G, 25G) () (38G, 34G, 25 COMPERTIMAL COMPARISON (1998) Comparison (1	2 1 30 16 28 12 No. 28 7 3 1 1 1 40 26 1-19 20- 0/ 0 6/ 0/ 0 0/ 0/ 0 8/ G, 37G) (20G 23G) (35G, 2 G, 43N) (47G 44G, 37G) (2 5G) (23G) (3 5G, 43G, 48G) (2 26G, 45G, 21G 20G, 54G) (5 30 30 30 30 30 30 30 30 30 30		5 -2.5 7 4.9 2 9.0 Avg I 2 24.4 33.0 21.0 13.0 13.0 21.0 15.0 25.0 19.7 -0-39 40 03/10 5 33G) (5 -33G) (5 23G, 22G) 28G) 36, 40G, 5) (1) (28 (42G, 38 6, 21G) (3 32G) (34	<pre>2 2 2 2 2 2 2 2 2 2 2 2 2 2 2 2 2 2 2</pre>	0 0 1 TD 1 1 1 0 0 0 0 0 0 0 0 0 0 0 0 0
FUMBLES/BALL LOS TOUCHDOWNS Rushing Passing Returns ★ SCORE BY PERIO TEAM OPPONENTS ★ SCORING T Hopkins Reed 1 Cousins Garcon D Jackson J Jones Ross Thompson Crowder Carrier Goldson Grant Hall Morris Roberts Forbath TM Bates TEAM 4 OPPONENTS 4 2-Pt Conv: Crowd SACKS: Kerrigan	$\begin{array}{c ccccccccccccccccccccccccccccccccccc$	/11 40 9 26 5 Q2 Q3 07 58 70 100 K-PAT 35/36 1/ 1 36/37 37/38 -3, OPF ith 7,	34/14 41 10 27 4 0109 6 FG S 23/26 0 0 0 0 0 0 0 0 0 0 0 0 0 0 0 0 0 0 0	354 356 PTS 104 66 300 24 24 12 12 12 10 66 66 66 66 66 66 63 354 356 , Mui	D. Jackson TEAM OPPONENTS * KICKOFF RETURNS Ross Roberts Thompson Crowder D. Jackson Thomas LG TEAM OPPONENTS * FIELD GOALS Hopkins Forbath TM TEAM OPPONENTS Hopkins: () (46G) (440 52G) (54G, 30G) (35G) (2 41G, 33G) (45G, 36G, 46G) (13, 33G) (45G, 36G, 46G) (28G, 52G) (54G, 30G) (35G) (51B, 41G, 33G) (45G, 36G) OPP: (22G) (52G) (35G, 28G) (35G, 39G, 49N) (22 48G, 25G) () (38G, 34G, 25) rphy 3.5, Hatcher 2,	2 1 30 16 28 12 No. 28 7 3 1 1 1 40 26 1-19 20- 0/ 0 6/ 0/ 0 0/ 0/ 0 8/ G, 37G) (20G 23G) (35G, 2 G, 43N) (47G 44G, 37G) (2 5G) (23G) (3 5G, 43G, 48G) (2 26G, 45G, 21G 20G, 54G) (5 30 30 30 30 30 30 30 30 30 30		5 -2.5 7 4.9 2 9.0 Avg I 2 24.4 33.0 21.0 13.0 13.0 21.0 15.0 25.0 19.7 -0-39 40 03/10 5 33G) (5 -33G) (5 23G, 22G) 28G) 36, 40G, 5) (1) (28 (42G, 38 6, 21G) (3 32G) (34	<pre>2 2 2 2 2 2 2 2 2 2 2 2 2 2 2 2 2 2 2</pre>	0 0 1 TD 1 1 1 0 0 0 0 0 0 0 0 0 0 0 0 0
FUMBLES/BALL LOS TOUCHDOWNS Rushing Passing Returns * SCORE BY PERIO TEAM OPPONENTS * SCORING T Hopkins Reed 1 Cousins Garcon D Jackson Jones Ross Thompson Crowder Carrier Goldson Grant Hall Morris Roberts Forbath TM Bates TEAM 4 OPPONENTS 4 2-Pt Conv: Crowde SACKS: Kerrigan Paea 1.5, Blackm	T 24 DS <u>Q1</u> 81 1 71 D-Ru-Pa-Rt 0 0 0 0 1 0 11 0 5 5 0 0 1 0 11 0 5 5 0 0 1 0 11 0 5 5 0 0 4 0 4 0 4 0 4 0 4 3 1 0 2 0 0 2 0 1 0 1 0 1 0 0 1 1 0 0 1 1 0 0 1 1 0 0 0 1 0 1 0 1 0 1 0 1 0 0 1 1 0 0 0 1 0 1 0 1 0 1 0 1 0 0 1 0 0 0 1 0 1 0 0 0 1 0 1 0 0 1 0 0 1 0 0 1 0 0 0 0 0	/11 40 9 26 5 70 100 K-PAT 35/36 1/ 1 1/ 1 36/37 37/38 -3, OPE ith 7, ompton	34/14 41 10 27 4 Q4 OT 108 0 FG S 23/26 0 0 0 0 0 0 0 0 0 0 0 0 0 0 0 0 0 0 0	354 356 PTS 104 66 30 24 24 12 12 12 10 6 6 6 6 6 6 6 6 6 6 6 6 6 6 6 3354 354 3556 , Muu up)	D. Jackson TEAM OPPONENTS ★ KICKOFF RETURNS Ross Roberts Thompson Crowder D. Jackson Thomas LG TEAM OPPONENTS ★ FIELD GOALS Hopkins Forbath TM TEAM OPPONENTS Hopkins: () (46G) (44G) 52G) (54G, 30G) (35G) (2 41G, 33G) (45G, 36G, 46G) TM: (45G, 46N) (46G) (4 28G, 52G) (54G, 30G) (35G, 2 (51B, 41G, 33G) (45G, 3 (51B, 41G, 33G) (45G, 3 OPP: (22G) (52G) (35G, 2 8G, 25G) () (38G, 34G, 2 rphy 3.5, Hatcher 2, 1, TM 34, OPP 26	2 1 30 16 28 12 No. 28 7 3 1 1 1 40 26 1-19 20 - 0/ 0 6/ 0/ 0 6/ 0/ 0 8/ G,37G) (200 23G) (35G,2 G,43N) (47G) 44G,37G) (2 5G) (23G) (3 5G,46G,43N ,36G,48G) (5 Jean Fran		5 -2.5 7 4.9 2 9.0 Avg I 24.4 33.0 21.0 13.0 8.0 15.0 25.0 19.7 O-39 40 37 8 7 07 0 1 83/10 5 33G) (5 06,22G) 86,33G) 86,33G) 86,40G, 86,40G, 86,21G) () (28 6,22G) (34 2,Knig	<pre>2 2 2 2 3 3 3 4 3 5 1 1 1 1 1 1 1 1 1 1 1 1 3 6 1 3 6 1 3 8 1 5 1 1 1 4 9 0 - 4 9 0 - 4 9 0 - 4 9 0 - 4 9 0 - 4 9 0 - 4 9 0 - 4 9 0 - 4 9 0 - 4 9 0 - 4 9 0 - 4 9 0 - 4 9 0 - 4 9 0 - 4 9 0 - 4 9 0 - 4 9 0 - 4 9 0 - 4 9 0 - 4</pre>	0 0 1 TD 1 1 1 0 0 0 0 0 0 0 0 0 0 0 0 0
FUMBLES/BALL LOS TOUCHDOWNS Rushing Passing Returns * SCORE BY PERIO TEAM OPPONENTS * SCORING T Hopkins Reed 1 Cousins Garcon D Jackson Jones Ross Thompson Crowder Carrier Goldson Grant Hall Morris Roberts Forbath TM Bates TEAM 4 OPPONENTS 4 2-Pt Conv: Crowde SACKS: Kerrigan Paea 1.5, Blackm	T 24 DS <u>Q1</u> 81 1 71 D-Ru-Pa-Rt 0 0 0 0 1 0 11 0 5 5 0 0 1 0 11 0 5 5 0 0 1 0 11 0 5 5 0 0 4 0 4 0 4 0 4 0 4 3 1 0 2 0 0 2 0 1 0 1 0 1 0 0 1 1 0 0 1 1 0 0 1 1 0 0 0 1 0 1 0 1 0 1 0 1 0 0 1 1 0 0 0 1 0 1 0 1 0 1 0 1 0 0 1 0 0 0 1 0 1 0 0 0 1 0 1 0 0 1 0 0 1 0 0 1 0 0 0 0 0	/11 40 9 26 5 70 100 K-PAT 35/36 1/ 1 1/ 1 36/37 37/38 -3, OPE ith 7, ompton	34/14 41 10 27 4 Q4 OT 108 0 FG S 23/26 0 0 0 0 0 0 0 0 0 0 0 0 0 0 0 0 0 0 0	354 356 PTS 104 66 30 24 24 12 12 12 10 6 6 6 6 6 6 6 6 6 6 6 6 6 6 6 3354 354 3556 , Muu up)	D. Jackson TEAM OPPONENTS ★ KICKOFF RETURNS Ross Roberts Thompson Crowder D. Jackson Thomas LG TEAM OPPONENTS ★ FIELD GOALS Hopkins Forbath TM TEAM OPPONENTS Hopkins: () (46G) (44G) 52G) (54G, 30G) (35G) (2 41G, 33G) (45G, 36G, 46G) TM: (45G, 46N) (46G) (4 28G, 52G) (54G, 30G) (35G, 2 (51B, 41G, 33G) (45G, 3 (51B, 41G, 33G) (45G, 3 OPP: (22G) (52G) (35G, 2 8G, 25G) () (38G, 34G, 2 rphy 3.5, Hatcher 2, 1, TM 34, OPP 26	2 1 30 16 28 12 No. 28 7 3 1 1 1 40 26 1-19 20 - 0/ 0 6/ 0/ 0 6/ 0/ 0 8/ G,37G) (200 23G) (35G,2 G,43N) (47G) 44G,37G) (2 5G) (23G) (3 5G,46G,43N ,36G,48G) (5 Jean Fran		5 -2.5 7 4.9 2 9.0 Avg I 24.4 33.0 21.0 13.0 8.0 15.0 25.0 19.7 O-39 40 37 8 7 07 0 1 83/10 5 33G) (5 06,22G) 86,33G) 86,33G) 86,40G, 86,40G, 86,21G) () (28 6,22G) (34 2,Knig	<pre>2 2 2 2 3 3 3 4 3 5 1 1 1 1 1 1 1 1 1 1 1 1 3 6 1 3 6 1 3 8 1 5 1 1 1 4 9 0 - 4 9 0 - 4 9 0 - 4 9 0 - 4 9 0 - 4 9 0 - 4 9 0 - 4 9 0 - 4 9 0 - 4 9 0 - 4 9 0 - 4 9 0 - 4 9 0 - 4 9 0 - 4 9 0 - 4 9 0 - 4 9 0 - 4 9 0 - 4 9 0 - 4</pre>	0 0 1 TD 1 1 1 0 0 0 0 0 0 0 0 0 0 0 0 0
FUMBLES/BALL LOS TOUCHDOWNS Rushing Passing Returns * SCORE BY PERIO TEAM OPPONENTS * SCORING T Hopkins Reed 1 Cousins Garcon D Jackson J Jones Ross Thompson Crowder Carrier Goldson Grant Hall Morris Roberts Forbath TM Bates TEAM 4 OPPONENTS 4 2-Pt Conv: Crowd SACKS: Kerrigan Paea 1.5, Blackm FUM/LOST: Cousin	T 24 DS <u>Q1</u> 81 1 71 D-Ru-Pa-Rt 0 0 0 0 1 0 11 0 5 5 0 0 1 0 11 0 5 5 0 0 1 0 11 0 5 5 0 0 4 0 4 0 4 0 4 0 4 3 1 0 2 0 0 2 0 1 0 1 0 1 0 0 1 1 0 0 1 1 0 0 1 1 0 0 0 1 0 1 0 1 0 1 0 1 0 0 1 1 0 0 0 1 0 1 0 1 0 1 0 1 0 0 1 0 0 0 1 0 1 0 0 0 1 0 1 0 0 1 0 0 1 0 0 1 0 0 0 0 0	/11 40 9 26 5 70 100 K-PAT 35/36 1/ 1 1/ 1 36/37 37/38 -3, OPE ith 7, ompton	34/14 41 10 27 4 Q4 OT 108 0 FG S 23/26 0 0 0 0 0 0 0 0 0 0 0 0 0 0 0 0 0 0 0	354 356 PTS 104 66 30 24 24 12 12 12 10 6 6 6 6 6 6 6 6 6 6 6 6 6 6 6 3354 354 3556 , Muu up)	D. Jackson TEAM OPPONENTS * KICKOFF RETURNS Ross Roberts Thompson Crowder D. Jackson Thomas LG TEAM OPPONENTS * FIELD GOALS Hopkins Forbath TM TEAM OPPONENTS Hopkins: () (46G) (440 52G) (54G, 30G) (35G) (2 41G, 33G) (45G, 36G, 46G) (14G, 33G) (45G, 36G, 46G) (28G, 52G) (54G, 30G) (35G) (51B, 41G, 33G) (45G, 36G) OPP: (22G) (52G) (35G, 28G) (35G, 39G, 49N) (22 48G, 25G) () (38G, 34G, 25) rphy 3.5, Hatcher 2,	2 1 30 16 28 12 No. 28 7 3 1 1 1 40 26 1-19 20 - 0/ 0 6/ 0/ 0 6/ 0/ 0 8/ G,37G) (200 23G) (35G,2 G,43N) (47G) 44G,37G) (2 5G) (23G) (3 5G,46G,43N ,36G,48G) (5 Jean Fran		5 -2.5 7 4.9 2 9.0 Avg I 24.4 33.0 21.0 13.0 8.0 15.0 25.0 19.7 O-39 40 37 8 7 07 0 1 83/10 5 33G) (5 06,22G) 86,33G) 86,33G) 86,40G, 86,40G, 86,21G) () (28 6,22G) (34 2,Knig	<pre>2 2 2 2 3 3 3 4 3 5 1 1 1 1 1 1 1 1 1 1 1 1 3 6 1 3 6 1 3 8 1 5 1 1 1 4 9 0 - 4 9 0 - 4 9 0 - 4 9 0 - 4 9 0 - 4 9 0 - 4 9 0 - 4 9 0 - 4 9 0 - 4 9 0 - 4 9 0 - 4 9 0 - 4 9 0 - 4 9 0 - 4 9 0 - 4 9 0 - 4 9 0 - 4 9 0 - 4 9 0 - 4</pre>	0 0 1 TD 1 1 1 0 0 0 0 0 0 0 0 0 0 0 0 0
FUMBLES/BALL LOS TOUCHDOWNS Rushing Passing Returns * SCORE BY PERIO TEAM OPPONENTS * SCORING T Hopkins Reed 1 Cousins Garcon D. Jackson Jones Ross Thompson Crowder Carrier Goldson Grant Hall Morris Roberts Forbath TM Bates TEAM 4 OPPONENTS 4 2-Pt Conv: Crowd SACKS: Kerrigan Paea 1.5, Blackm FUM/LOST: Cousin 1/0	T 24 DS <u>Q1</u> 81 1 71 D-Ru-Pa-Rt 0 0 0 0 1 0 11 0 5 5 0 0 1 0 11 0 5 5 0 0 4 0 4 0 4 3 1 0 2 0 2 0 1 0 1 0 1 0 0 1 0 0 0 1 1 0 0 1 0 0 0 1 1 0 0 0 1 0 0 0 2 0 0 0 1 0 0 0 1 0 0 0 1 0 0 0 0 0 0 0 0 0 0	/11 40 9 26 5 70 100 K-PAT 35/36 1/ 1 36/37 37/38 -3, OPF ith 7, ompton es 5/4,	34/14 41 10 27 4 Q4 OT 108 0 FG S 23/26 0 0 0 0 0 0 0 0 0 0 0 0 0 0 0 0 0 0 0	354 356 PTS 104 66 300 24 12 12 12 12 10 6 6 6 6 6 6 6 6 6 6 6 6 6 6 6 6 7 354 355 354 355 7 7 7 7 7 7 7 7 7 7 7 7 7 7 7 7 7 7	D. Jackson TEAM OPPONENTS ★ KICKOFF RETURNS Ross Roberts Thompson Crowder D. Jackson Thomas LG TEAM OPPONENTS ★ FIELD GOALS Hopkins Forbath TM TEAM OPPONENTS Hopkins: () (46G) (440 52G) (54G, 30G) (35G) (2 41G, 33G) (45G, 36G, 46G TM: (45G, 46N) (46G) (4 28G, 52G) (54G, 30G) (35G (51B, 41G, 33G) (45G, 36G OPP: (22G) (52G) (35G, 28G) (35G, 39G, 49N) (22 48G, 25G) () (38G, 34G, 2 rphy 3.5, Hatcher 2, 1, TM 34, OPP 26 1, Reed 2/2, Thompson	2 1 30 16 28 12 No. 28 7 3 1 1 1 40 26 1-19 20- 0/ 0 6/ 0/ 0 6/ 0/ 0 8/ G,37G) (20G 23G) (35G,2 G,43N) (47G 44G,37G) (2 5G) (23G) (3 5G,46G,43N ,36G,48G) (3 5G,45G,21G 20G,54G) (5 Jean Fran n 2/0, D.		5 -2.5 7 4.9 2 9.0 Avg I 24.4 33.0 21.0 13.0 8.0 15.0 25.0 19.7 O-39 40 3/ 8 7 0/ 0 1 8/ 8 8 3/10 5 3/ 8 8 3/10 5 0,22G) 28G, 33G, 40G, G) () (28 6,22G) 28G, 33G, 40G, G) () (28 6,22G) (34 2,Knic 2,Knic 2,Knic	<pre>5 2 9 16 9 69t 101t 99t 36 13 8 15 101t 49 9-49 5 7 8 2 7 8 2 8 8 7 8 9 8 9 8 9 8 9 8 9 8 9 8 9 8 9 8 9 8 9</pre>	0 0 1 TD 1 1 1 0 0 0 0 0 0 0 0 0 0 0 0 0
FUMBLES/BALL LOS TOUCHDOWNS Rushing Passing Returns * SCORE BY PERIO TEAM OPPONENTS * SCORING T Hopkins Reed 1 Cousins Garcon D Jackson J Jones Ross Thompson Crowder Carrier Goldson Grant Hall Morris Roberts Forbath TM Bates TEAM 4 OPPONENTS 4 2-Pt Conv: Crowd SACKS: Kerrigan Paea 1.5, Blackm FUM/LOST: Cousin	T 24 DS <u>Q1</u> 81 1 71 D-Ru-Pa-Rt 0 0 0 0 1 0 11 0 5 5 0 0 1 0 11 0 5 5 0 0 4 0 4 0 4 3 1 0 2 0 2 0 1 0 1 0 1 0 0 1 0 0 0 1 1 0 0 1 0 0 0 1 1 0 0 0 1 0 0 0 2 0 0 0 1 0 0 0 1 0 0 0 1 0 0 0 0 0 0 0 0 0 0	/11 40 9 26 5 70 100 K-PAT 35/36 1/ 1 1/ 1 36/37 37/38 -3, OPE ith 7, ompton	34/14 41 10 27 4 Q4 OT 108 0 FG S 23/26 0 0 0 0 0 0 0 0 0 0 0 0 0 0 0 0 0 0 0	354 356 PTS 104 66 300 24 12 12 12 12 10 6 6 6 6 6 6 6 6 6 6 6 6 6 6 6 6 7 354 355 354 355 7 7 7 7 7 7 7 7 7 7 7 7 7 7 7 7 7 7	D. Jackson TEAM OPPONENTS ★ KICKOFF RETURNS Ross Roberts Thompson Crowder D. Jackson Thomas LG TEAM OPPONENTS ★ FIELD GOALS Hopkins Forbath TM TEAM OPPONENTS Hopkins: () (46G) (440 52G) (54G, 30G) (35G) (2 41G, 33G) (45G, 36G, 46G TM: (45G, 46N) (46G) (4 28G, 52G) (54G, 30G) (35G (51B, 41G, 33G) (45G, 36G OPP: (22G) (52G) (35G, 28G) (35G, 39G, 49N) (22 48G, 25G) () (38G, 34G, 2 rphy 3.5, Hatcher 2, 1, TM 34, OPP 26 1, Reed 2/2, Thompson	2 1 30 16 28 12 No. 28 7 3 1 1 1 40 26 1-19 20 - 0/ 0 6/ 0/ 0 6/ 0/ 0 8/ G,37G) (200 23G) (35G,2 G,43N) (47G) 44G,37G) (2 5G) (23G) (3 5G,46G,43N ,36G,48G) (5 Jean Fran		5 -2.5 7 4.9 2 9.0 Avg I 24.4 33.0 21.0 13.0 8.0 15.0 25.0 19.7 O-39 40 3/ 8 7 0/ 0 1 8/ 8 8 3/10 5 3/ 8 8 3/10 5 0,22G) 28G, 33G, 40G, G) () (28 6,22G) 28G, 33G, 40G, G) () (28 6,22G) (34 2,Knic 2,Knic 2,Knic	<pre>5 2 9 16 9 69t 101t 99t 36 13 8 15 101t 49 9-49 5 7 8 2 7 8 2 8 8 7 8 9 8 9 8 9 8 9 8 9 8 9 8 9 8 9 8 9 8 9</pre>	0 0 1 TD 1 1 1 0 0 0 0 0 0 0 0 0 0 0 0 0
FUMBLES/BALL LOS TOUCHDOWNS Rushing Passing Returns * SCORE BY PERIO TEAM OPPONENTS * SCORING T Hopkins Reed 1 Cousins Garcon D. Jackson Jones Ross Thompson Crowder Carrier Goldson Grant Hall Morris Roberts Forbath TM Bates TEAM 4 OPPONENTS 4 2-Pt Conv: Crowd SACKS: Kerrigan Paea 1.5, Blackm FUM/LOST: Cousin 1/0 * PASSING	T 24 DS <u>Q1</u> 81 1 71 D-Ru-Pa-Rt 0 0 0 0 1 0 11 0 5 5 0 0 5 0 5 0 4 0 4 0 4 0 4 0 4 3 1 0 2 0 2 0 1 0 1 0 1 0 0 1 0 1 0 1 0 0 1 0 0 0 1 1 0 0 1 0 0 0 0 0 0 0 0 0 9 26 5 1 10 27 4 er 2, TM 2 8.5, P. Sm on 1, W. C s 9/3, Jon	/11 40 9 26 5 70 100 K-PAT 35/36 1/ 1 36/37 37/38 -3, OPF ith 7, ompton es 5/4,	34/14 41 10 27 4 Q4 OT 109 6 FG S 23/26 0 0 0 0 0 0 0 0 0 0 0 0 0 0 0 0 0 0 0	354 356 PTS 104 66 300 24 12 12 12 12 10 6 6 6 6 6 6 6 6 6 6 6 6 6 6 6 6 7 354 355 354 355 7 7 7 7 7 7 7 7 7 7 7 7 7 7 7 7 7 7	D. Jackson TEAM OPPONENTS ★ KICKOFF RETURNS Ross Roberts Thompson Crowder D. Jackson Thomas LG TEAM OPPONENTS ★ FIELD GOALS Hopkins Forbath TM TEAM OPPONENTS Hopkins: () (46G) (440 52G) (54G, 30G) (35G) (2 41G, 33G) (45G, 36G, 46G) TM: (45G, 46N) (46G) (4 28G, 52G) (54G, 30G) (35G) (51B, 41G, 33G) (45G, 36G) (51B, 41G, 33G) (45G, 36G) (22G) (52G) (52G) (35G, 28G) (35G, 39G, 49N) (22 48G, 25G) () (38G, 34G, 2 rphy 3.5, Hatcher 2, 1, TM 34, OPP 26 1, Reed 2/2, Thompson	2 1 30 16 28 12 No. 28 7 3 1 1 1 40 26 1-19 20- 0/ 0 6/ 0/ 0 6/ 0/ 0 8/ G,37G) (20G 23G) (35G,2 G,43N) (47G 44G,37G) (2 5G) (23G) (3 5G,46G,43N ,36G,48G) (3 5G,45G,21G 20G,54G) (5 Jean Fran n 2/0, D.		5 -2.5 7 4.9 2 9.0 Avg I 24.4 33.0 21.0 13.0 8.0 15.0 25.0 19.7 0-39 40 37,8 7 0-39 40 37,8 7 0-39 40 37,8 7 0 36,40G, 36,40G, 36,40G, 36,40G, 36,40G, 36,22G) (34 2,Knic 32G) (34	<pre>2 2 2 2 2 2 2 2 2 2 2 2 2 2 2 2 2 2 2</pre>	0 0 1 TD 1 1 1 0 0 0 0 0 0 0 0 0 0 0 0 0
FUMBLES/BALL LOS TOUCHDOWNS Rushing Passing Returns * SCORE BY PERIO TEAM OPPONENTS * SCORING T Hopkins Reed 1 Cousins Garcon D. Jackson Jones Ross Thompson Crowder Carrier Goldson Grant Hall Morris Roberts Forbath TM Bates TEAM 4 OPPONENTS 4 2-Pt Conv: Crowd SACKS: Kerrigan Paea 1.5, Blackm FUM/LOST: Cousin 1/0 * PASSING Cousins	T 24 DS <u>Q1</u> 81 1 71 D-Ru-Pa-Rt 0 0 0 0 1 0 11 0 5 5 0 0 5 0 5 0 4 0 4 0 4 0 4 0 4 3 1 0 2 0 2 0 1 0 1 0 1 0 0 1 0 1 0 1 0 0 1 0 0 0 1 1 0 0 1 0 0 0 0 0 0 0 0 0 9 26 5 1 10 27 4 er 2, TM 2 8.5, P. Sm on 1, W. C s 9/3, Jon	/11 40 9 26 5 70 100 K-PAT 35/36 1/ 1 36/37 37/38 -3, OPE ith 7, ompton es 5/4, Att Cmg 528 36	34/14 41 10 27 4 Q4 OT 109 6 FG S 23/26 0 0 0 0 0 0 0 0 0 0 0 0 0 0 0 0 0 0 0	354 356 PTS 104 66 300 24 24 24 12 12 12 10 6 6 6 6 6 6 6 6 6 6 6 6 6	D. Jackson TEAM OPPONENTS ★ KICKOFF RETURNS Ross Roberts Thompson Crowder D. Jackson Thomas LG TEAM OPPONENTS ★ FIELD GOALS Hopkins Forbath TM TEAM OPPONENTS Hopkins: () (46G) (440 52G) (54G, 30G) (35G) (2 41G, 33G) (45G, 36G, 460 TM: (45G, 46N) (46G) (4 28G, 52G) (54G, 30G) (35 (51B, 41G, 33G) (45G, 36 OPP: (22G) (52G) (35G, 28G, 25G) () (38G, 34G, 2 rphy 3.5, Hatcher 2, 1, TM 34, OPP 26 1, Reed 2/2, Thompson Yds/Att TD TD% Int 5 7.56 26 4.9 11	2 1 30 16 28 12 No. 28 7 3 1 1 1 40 26 1-19 20- 0/ 0 6/ 0/ 0 6/ 0/ 0 6/ 0/ 0 6/ 0/ 0 8/ G,37G) (20G 23G) (35G,2 G,43N) (47G 44G,37G) (2 G,43N) (47G 44G,37G) (2 G,43N) (47G 44G,37G) (2 G,43G,48G) (3 5G,46G,48K) (3 5G,46G,48K) (5 Jean Frar n 2/0, D. t Int% Lor 2.1 78		5 -2.5 7 4.9 2 9.0 Avg I 24.4 33.0 21.0 13.0 21.0 13.0 25.0 19.7 0-39 40 3/8 7 0/0 1 8/8 7 3/36) (5 3/36) (<pre> 2 2 2 16 16 69t 69t 69t 101t 99t 36 13 8 15 101t 49 2.7 2.0 67 7 2.2 63 7 2.2 63 7 2.2 63 7 2.2 63 7 2.2 63 7 2.2 63 7 2.2 63 7 2.2 63 7 2.2 63 7 2.2 63 7 2.2 63 7 2.2 63 7 2.2 63 7 2 6 7 7 2 6 7 7 2 6 7 7 7 7 7 7 7 7 7</pre>	0 0 1 TD 1 1 1 0 0 0 0 0 0 0 0 0 0 0 0 0
FUMBLES/BALL LOS TOUCHDOWNS Rushing Passing Returns * SCORE BY PERIO TEAM OPPONENTS * SCORING T Hopkins Reed 1 Cousins Garcon D. Jackson Jones Ross Thompson Crowder Carrier Goldson Grant Hall Morris Roberts Forbath TM Bates TEAM 4 OPPONENTS 4 2-Pt Conv: Crowd SACKS: Kerrigan Paea 1.5, Blackm FUM/LOST: Cousin 1/0 * PASSING Cousins Crowder	T 24 DS <u>Q1</u> 81 1 71 D-Ru-Pa-Rt 0 0 0 0 0 1 0 11 0 5 5 0 0 5 0 5 0 4 0 4 0 4 3 1 0 2 0 2 0 1 0 1 0 1 0 0 1 0	/11 40 9 26 5 07 58 70 100 K-PAT 35/36 1/ 1 36/37 37/38 -3, OPE ith 7, ompton es 5/4, Att Cmg 528 36 1	34/14 41 10 27 4 Q4 OT 109 6 FG S 23/26 0 0 0 0 0 0 0 0 0 0 0 0 0 0 0 0 0 0 0	354 356 PTS 104 66 300 24 24 12 12 12 12 10 6 6 6 6 6 6 6 6 6 6 6 6 6 6 6 6 7 8 7 8	D. Jackson TEAM OPPONENTS ★ KICKOFF RETURNS Ross Roberts Thompson Crowder D. Jackson Thomas LG TEAM OPPONENTS ★ FIELD GOALS Hopkins Forbath TM TEAM OPPONENTS Hopkins: () (46G) (440 52G) (54G, 30G) (35G) (2 41G, 33G) (45G, 36G, 46G) TM: (45G, 46N) (46G) (4 28G, 52G) (54G, 30G) (35 (51B, 41G, 33G) (45G, 36 OPP: (22G) (52G) (35G, 28G) (35G, 39G, 49N) (22 48G, 25G) () (38G, 34G, 2 rphy 3.5, Hatcher 2, 1, TM 34, OPP 26 1, Reed 2/2, Thompson Yds/Att TD TD% Inc 5 7.56 26 4.9 11 0 0.00 0 0.0	2 1 30 16 28 12 No. 28 7 3 1 1 40 26 1-19 20- 0/ 0 6/ 0/ 0 0/ 0/ 0 6/ 0/ 0 8/ 5,37G) (20G 23G) (35G,2 3,43N) (47G 44G,37G) (2 5G) (23G) (3 5G,43G,48G) (2 2G,45G,21G 20G,54G) (5 Jean Frar n 2/0, D. t Int% Lor 2.1 78 0.0		5 -2.5 7 4.9 2 9.0 Avg I 24.4 33.0 21.0 13.0 21.0 13.0 25.0 19.7 D-39 40 3/8 7 0/0 1 8/10 5 8/10 5 8/10 5 8/333() 33,3() 506,226) 286) 36,336) 36,406, 5() () (28 (426,38 5,216) () 326() (34 2,Knig son 1/1 Ek/Lost 5/ 186 0/ 0	<pre>5 2 9 16 9 69t 101t 99t 36 13 8 15 101t 49 9-49 5 7/ 8 2 7/ 2 0 30, 28 () (51 (53N, 22G) (30, 28 () (420 30, 48N () (420 30, 48N () (420 30, 48N () (420 30, 48N () (420 30, 48N () (420 30, 280 () (51 () (51) () (51 () (51) (</pre>	0 0 1 TD 1 1 1 0 0 0 0 0 0 0 0 0 0 0 0 0
FUMBLES/BALL LOS TOUCHDOWNS Rushing Passing Returns * SCORE BY PERIO TEAM OPPONENTS * SCORING T Hopkins Reed 1 Cousins Garcon D. Jackson Jones Ross Thompson Crowder Carrier Goldson Grant Hall Morris Roberts Forbath TM Bates TEAM 4 OPPONENTS 4 2-Pt Conv: Crowd SACKS: Kerrigan Paea 1.5, Blackm FUM/LOST: Cousin 1/0 * PASSING Cousins Crowder TEAM	T 24 DS Q1 81 1 71 D-Ru-Pa-Rt 0 0 0 0 0 1 0 11 0 5 5 0 0 5 0 5 0 4 0 4 0 4 3 1 0 2 0 2 0 1 0 1 0 1 0 0 1 0 1 0 1 0 0 1 0 1 0 1 0 0 1 0 0 0 0 0 0 0 0 0 0 0 0 0 9 26 5 1 10 27 4 er 2, TM 2 8.5, P. Sm on 1, W. C s 9/3, Jon	/11 40 9 26 5 07 5 07 5 07 5 07 5 07 5 07 5 07 5 07 5 07 5 07 5 07 5 07 5 07 5 07 5 07 5 8 7 0 100 0 K-PAT 35/36 100 K-PAT 35/36 100 K-PAT 35/36 100 K-PAT 35/36 100 K-PAT 35/36 100 K-PAT 35/36 100 K-PAT 35/36 100 K-PAT 35/36 100 K-PAT 37/38 -3, OPF ith 7, ompton es 5/4, Att Cmg 528 36 100 Compton 528 36 100 Compton 528 36 100 Compton 528 36 100 Compton 528 36 100 Compton 528 36 100 Compton 528 36 100 Compton 528 36 100 Compton 528 36 100 Compton 528 36 100 Compton 528 36 100 Compton 528 36 100 Compton 528 36 100 Compton 528 36 100 Compton 528 36 100 Compton 528 36 100 Compton 528 36 100 Compton 528 36 100 Compton 528 36 100 Compton 528 36 Compton 528 36 Compton 528 36 Compton 528 Compton 528 Compton 528 Compton Compton Compton Compton Compton Compton Compton Compton Compton Compton Compton Compton Compton Compton Compton Compton Compton Compton Compton Compton Compton Compton Compton Compton Compton Compton Compton Compton Compton Compton Compton Compton Compton Compton Compton Compton Compton Compton Compton Compton Compton Compton Compton Compton Compton Compton Compton Compton Compton Compton Compton Compton Compton Compton Compton Compton Compton Compton Compton Compton Compton Compton Compton Compton Compton Compton Compton Compton Compton Compton Compton Compton Compton Compton Compton Compton Compton Compton Compton Compton Compton Compton Compton Compton Compton Compton Compton Compton Compton Compton Compton Compton Compton Compton Compton Compton Compton Compton Compton Compton Comp	34/14 41 10 27 4 Q4 OT 109 6 FG S 23/26 0 0 0 0 0 0 0 0 0 0 0 0 0 0 0 0 0 0 0	354 356 PTS 104 66 300 24 24 12 12 12 10 66 6 6 6 6 6 6 6 6 6 6 6 6 7 354 356 354 356 Cmp % Cmp % 6 9 0 0 9 0 0 9 0 0 0 0 24 24 12 12 12 12 10 0 6 6 6 6 6 6 6 6 6 6 6 6 6 6 6 6 6	D. Jackson TEAM OPPONENTS ★ KICKOFF RETURNS Ross Roberts Thompson Crowder D. Jackson Thomas LG TEAM OPPONENTS ★ FIELD GOALS Hopkins Forbath TM TEAM OPPONENTS Hopkins: () (46G) (440 52G) (54G, 30G) (35G) (2 41G, 33G) (45G, 36G, 46G) (23G, 52G) (54G, 30G) (35G) (51B, 41G, 33G) (45G, 36G) OPP: (22G) (52G) (35G, 28G) (35G, 39G, 49N) (22 48G, 25G) () (38G, 34G, 2 rphy 3.5, Hatcher 2, 1, TM 34, OPP 26 1, Reed 2/2, Thompson Yds/Att TD TD% Ind 5 7.56 26 4.9 11 0.00 0 0.0 0	2 1 30 16 28 12 No. 28 7 3 1 1 1 40 26 1-19 20- 0/ 0 6/ 0/ 0 0/ 0/ 0 6/ 0/ 0 6/ 0/ 0 8/ G,37G) (20G 23G) (35G,2 G,43N) (47G 44G,37G) (2 G,43C,21G 23G) (35G,2 G,43N) (47G 44G,37G) (2 G,43C,21G 20G,54G) (5 Jean Fran n 2/0, D. t Int% Lor 2.1 78 0.0 2.1 78		5 -2.5 7 4.9 2 9.0 Avg I 24.4 33.0 21.0 13.0 21.0 13.0 25.0 19.7 D-39 40 3/10 5 3/10 5 5/10 5/10 5/10 5/10 5/10 5/10 5/10 5/10	<pre>5 2 9 16 9 69t 101t 99t 36 13 8 15 101t 49 9-49 5 7/ 8 2 7/ 8 2 7 7 7 7 8 7 7 7 8 7 7 7 8 7 7 7 7 8 7 7 7 7 7 7 7 7 7 7 7 7 7</pre>	0 0 1 TD 1 1 1 0 0 0 0 0 0 0 0 0 0 0 0 0
FUMBLES/BALL LOS TOUCHDOWNS Rushing Passing Returns * SCORE BY PERIO TEAM OPPONENTS * SCORING T Hopkins Reed 1 Cousins Garcon D. Jackson Jones Ross Thompson Crowder Carrier Goldson Grant Hall Morris Roberts Forbath TM Bates TEAM 4 OPPONENTS 4 2-Pt Conv: Crowd SACKS: Kerrigan Paea 1.5, Blackm FUM/LOST: Cousin 1/0 * PASSING Cousins Crowder	T 24 DS Q1 81 1 71 D-Ru-Pa-Rt 0 0 0 0 0 1 0 11 0 5 5 0 0 5 0 5 0 4 0 4 0 4 3 1 0 2 0 2 0 1 0 1 0 1 0 0 1 0 1 0 1 0 0 1 0 1 0 1 0 0 1 0 0 0 0 0 0 0 0 0 0 0 0 0 9 26 5 1 10 27 4 er 2, TM 2 8.5, P. Sm on 1, W. C s 9/3, Jon	/11 40 9 26 5 07 5 07 5 07 5 07 5 07 5 07 5 07 5 07 5 07 5 07 5 07 5 07 5 07 5 07 5 07 5 8 7 0 100 0 K-PAT 35/36 100 K-PAT 35/36 100 K-PAT 35/36 100 K-PAT 35/36 100 K-PAT 35/36 100 K-PAT 35/36 100 K-PAT 35/36 100 K-PAT 35/36 100 K-PAT 37/38 -3, OPF ith 7, ompton es 5/4, Att Cmg 528 36 100 Compton 528 36 100 Compton 528 36 100 Compton 528 36 100 Compton 528 36 100 Compton 528 36 100 Compton 528 36 100 Compton 528 36 100 Compton 528 36 100 Compton 528 36 100 Compton 528 36 100 Compton 528 36 100 Compton 528 36 100 Compton 528 36 100 Compton 528 36 100 Compton 528 36 100 Compton 528 36 100 Compton 528 36 100 Compton 528 36 100 Compton 528 36 Compton 528 36 Compton 528 36 Compton 528 Compton 528 Compton 528 Compton Compton Compton Compton Compton Compton Compton Compton Compton Compton Compton Compton Compton Compton Compton Compton Compton Compton Compton Compton Compton Compton Compton Compton Compton Compton Compton Compton Compton Compton Compton Compton Compton Compton Compton Compton Compton Compton Compton Compton Compton Compton Compton Compton Compton Compton Compton Compton Compton Compton Compton Compton Compton Compton Compton Compton Compton Compton Compton Compton Compton Compton Compton Compton Compton Compton Compton Compton Compton Compton Compton Compton Compton Compton Compton Compton Compton Compton Compton Compton Compton Compton Compton Compton Compton Compton Compton Compton Compton Compton Compton Compton Compton Compton Compton Compton Compton Compton Compton Compton Comp	34/14 41 10 27 4 Q4 OT 109 6 FG S 23/26 0 0 0 0 0 0 0 0 0 0 0 0 0 0 0 0 0 0 0	354 356 PTS 104 66 300 24 24 12 12 12 12 10 6 6 6 6 6 6 6 6 6 6 6 6 6 6 6 6 7 8 7 8	D. Jackson TEAM OPPONENTS ★ KICKOFF RETURNS Ross Roberts Thompson Crowder D. Jackson Thomas LG TEAM OPPONENTS ★ FIELD GOALS Hopkins Forbath TM TEAM OPPONENTS Hopkins: () (46G) (440 52G) (54G, 30G) (35G) (2 41G, 33G) (45G, 36G, 460 TM: (45G, 46N) (46G) (4 28G, 52G) (54G, 30G) (35 (51B, 41G, 33G) (45G, 36 OPF: (22G) (52G) (35G, 28G) (35G, 39G, 49N) (22 48G, 25G) () (38G, 34G, 2 rphy 3.5, Hatcher 2, 1, TM 34, OPP 26 1, Reed 2/2, Thompson Yds/Att TD TD% Int 5 7.56 26 4.9 11 0.000 0 0.0 0	2 1 30 16 28 12 No. 28 7 3 1 1 40 26 1-19 20- 0/ 0 6/ 0/ 0 0/ 0/ 0 6/ 0/ 0 8/ 5,37G) (20G 23G) (35G,2 3,43N) (47G 44G,37G) (2 5G) (23G) (3 5G,43G,48G) (2 2G,45G,21G 20G,54G) (5 Jean Frar n 2/0, D. t Int% Lor 2.1 78 0.0		5 -2.5 7 4.9 2 9.0 Avg I 24.4 33.0 21.0 13.0 21.0 13.0 25.0 19.7 D-39 40 3/8 7 0/0 1 8/10 5 8/10 5 8/10 5 8/333() 33,3() 506,226) 286) 36,336) 36,406, 5() () (28 (426,38 5,216) () 326() (34 2,Knig son 1/1 Ek/Lost 5/ 186 0/ 0	<pre>5 2 9 16 9 69t 101t 99t 36 13 8 15 101t 49 9-49 5 7/ 8 2 7/ 2 0 30, 28 () (51 (53N, 22G) (30, 28 () (420 30, 48N () (420 30, 48N () (420 30, 48N () (420 30, 48N () (420 30, 48N () (420 30, 280 () (51 () (51) () (51 () (51) (</pre>	0 0 1 TD 1 1 1 0 0 0 2 2 4 2 4 2 4 2 4 3 G , 1 1 1 1 1 0 0 0 0 2 0 5 0 + 2 4 3 G , 1 1 1 1 0 0 0 0 0 0 1 1 1 1 0 0 0 0 0 1 1 1 1 0 0 0 0 0 1 1 1 1 0 0 0 0 0 1 1 1 1 0 0 0 0 1 1 1 1 0 0 0 0 1 1 1 1 0 0 0 0 1 1 1 1 1 0 0 0 1 1 1 1 1 1 1 1 1 1 1 1 1

REGULAR SEASON DEFENSIVE STATISTICS (ACCORDING TO COACHES' FILM REVIEW)														
Player	Total	Solo	Asst.	TFL	Sacks	Yds	QBP/H	Ints	Yds	PD	FF	FR	Safety	TDs
Dashon Goldson	139	85	54	1	0	0	4	1	35	4	1	2	0	1
Will Compton	117	58	59	2	1	7	1	0	0	5	0	1	0	0
Bashaud Breeland	85	59	26	5	0	0	0	2	56	15	3	2	0	0
Keenan Robinson	69	42	27	0	0	0	2	1	44	2	0	1	0	0
Ryan Kerrigan	63	44	19	16	8.5	62.5	27	0	0	5	2	0	0	0
Trenton Robinson	59	38	21	1	0	0	2	1	8	1	0	0	0	0
Kyshoen Jarrett	59	39	20	0	0	0	3	0	0	2	1	0	0	0
Perry Riley	56	27	29	1	0	0	4	2	7	3	0	0	0	0
Chris Baker	56	30	26	13	5	28	28	0	0	1	3	1	0	0
DeAngelo Hall	55	42	13	1	0	0	1	0	0	2	1	1	0	1
Will Blackmon	50	34	16	1	1	0	0	1	6	9	2	2	0	0
Trent Murphy	44	22	22	4	3.5	23.5	17	0	0	0	1	2	0	0
Preston Smith	40	30	10	10	7	73	21	0	0	2	1	1	0	0
Mason Foster	38	21	17	1	0	0	1	0	0	1	1	1	0	0
Ricky Jean Francois	30	14	16	6	2	10	10	0	0	1	0	0	0	0
Terrance Knighton	29	14	15	5	1.5	11	6	0	0	0	0	0	0	0
Jason Hatcher	27	17	10	5	2	10	32	0	0	2	2	0	0	0
Stephen Paea	24	15	9	5	1.5	12	11	0	0	0	1	0	0	0
Jeron Johnson	21	9	12	0	0	0	0	0	0	0	0	0	0	0
Chris Culliver	16	13	3	0	0	0	0	0	0	2	0	0	0	0
Quinton Dunbar	15	12	3	0	0	0	0	1	0	5	0	0	0	0
Kedric Golston	8	1	7	0	0	0	0	0	0	0	0	0	0	0
David Amerson	3	2	1	0	0	0	0	0	0	1	0	0	0	0
Justin Rogers	3	1	2	0	0	0	0	0	0	0	0	0	0	0
Duke Ihenacho	3	1	2	0	0	0	1	0	0	0	0	0	0	0
Frank Kearse	3	0	3	0	0	0	0	0	0	0	0	0	0	0
Deshazor Everett	3	2	1	0	0	0	0	0	0	0	0	0	0	0
Jackson Jeffcoat	2	1	1	0	0	0	0	0	0	0	1	0	0	0
Houston Bates	2	1	1	1	0	0	0	0	0	0	0	0	0	0
TEAM	0	0	0	0	1	4	0	0	0	0	0	0	0	0

REGULAR SEASON SPECIAL TEAMS STATISTICS (ACCORDING TO COACHES' FILM REVIEW)											
Player	Total	Solo	Asst.	FF	FR	PATs Blk	FG Blk	Punts Blk	Inside 20	Safety	TI
Dashaun Phillips	9	5	4	0	0	0	0	0	0	0	(
Deshazor Everett	9	7	2	0	0	0	0	0	0	0	(
Houston Bates	8	7	1	0	0	0	0	0	0	1	(
Darrel Young	7	3	4	0	0	0	0	0	0	0	(
Jeron Johnson	7	6	1	0	0	0	0	1	0	0	(
Mason Foster	7	3	4	0	0	0	0	0	0	0	(
Dashon Goldson	6	3	3	0	0	0	0	0	0	0	
Will Blackmon	5	4	1	0	0	0	0	0	0	0	
Will Compton	5	5	0	0	0	0	0	0	0	0	
Nick Sundberg	4	2	2	0	0	0	0	0	0	0	
Preston Smith	4	3	1	1	0	0	0	0	0	0	
Derek Carrier	3	3	0	0	0	0	0	0	0	0	
Quinton Dunbar	3	2	1	0	0	0	0	0	0	0	
Carlos Fields	3	2	1	0	0	0	0	0	0	0	
Jackson Jeffcoat	2	2	0	0	0	0	0	0	0	0	
Kyshoen Jarrett	2	2	0	0	0	0	0	0	0	0	
Trent Murphy	2	2	0	0	0	0	0	0	0	0	
Dustin Hopkins	1	1	0	0	0	0	0	0	0	0	
Dustin Hopkins	1	1	0	0	0	0	0	0	0	0	
Keenan Robinson	1	1	0	0	0	0	0	0	0	0	
Rashad Ross	1	1	0	0	0	0	0	0	0	0	
Ryan Grant	1	0	1	0	0	0	0	0	0	0	
Terrance Plummer	1	1	0	0	0	0	0	0	0	0	
Trenton Robinson	1	1	0	0	0	0	0	0	0	0	
DeAngelo Hall	1	0	1	0	0	0	0	0	0	0	
Tress Way	1	1	0	0	0	0	0	0	15	0	
Andre Roberts	0	0	0	0	0	0	0	0	0	0	
TOTAL	95	68	27	1	0	0	0	1	15	1	

RECORD WHEN...

W-L
6-2
2-5
0-0
4-3
2-3
2-1
0-0
7-7
0-0
1-0
5-3
2-4
1-0
0-4
3-1
8-3
5-6

V-L 5-3 2-4 3-1 5-1 1-2 1-4 7-3 1-3 0-1 5-3 1-4 1-1
3-1 5-1 1-2 1-4 7-3 1-3 0-1 5-3 1-4
5-1 1-2 1-4 7-3 1-3 0-1 5-3 1-4
1-2 1-4 7-3 1-3 0-1 6-3 1-4
1-4 7-3 1-3 0-1 5-3 1-4
7-3 1-3 0-1 5-3 1-4
1-3 0-1 5-3 1-4
0-1 5-3 1-4
5-3 1-4
1-4
1-1
2-4
1-2
0-1
3-2
2-1
1-1
1-0
1-0
2-2
5-4
1-3
1-3 0-0

vs. AFC South

vs. AFC

0-0

1-3

	W-L
Redskins Overall	8-7
Redskins at FedExField	6-2
Redskins on the road	2-5
Redskins on Sunday Night	0-0
Redskins on Monday Night	0-1
Redskins on Thursday Night	0-1
Redskins on Saturday Night	1-0
Redskins on grass	8-3
Redskins on artificial turf	0-4
Redskins in a dome	0-1
Redskins in September	1-2
Redskins in October	2-2
Redskins in November	2-2
Redskins in December	3-1
Redskins in January	0-0
Redskins win coin toss	3-2
Redskins lose coin toss	5-5
Redskins total 0-199 net yards	0-1
Redskins total 200-299 net yards	0-4
Redskins total 300-399 net yards	3-2
Redskins total 400+ net yards	5-0
Redskins total 0-99 rushing yards	4-6
dskins total 100-149 rushing yards	2-0
Redskins total 150+ rushing yards	2-1

Redskins total 300-399 net yards	3-2
Redskins total 400+ net yards	5-0
Redskins total 0-99 rushing yards	4-6
Redskins total 100-149 rushing yards	2-0
Redskins total 150+ rushing yards	2-1
Redskins have (a) 100-yard rusher(s)	1-1
Redskins total 0-149 passing yards	0-0
Redskins total 150-199 passing yards	0-3
Redskins total 200-299 passing yards	3-3
Redskins total 300+ passing yards	5-1
Redskins have a 300-yard passer	6-1

								ARTICI									
Player	MIA SUB	STL SUB	@NYG NWT	PHI NWT	@ATL NWT	@NYJ NWT	TB NWT	@NE NWT	NO NWT	@CAR NWT	NYG NWT	DAL NWT	@CHI NWT	BUF NWT	@PHI NWT	@DAL	GP-GS-DNP-IN 2-0-0-0
Amerson, David Agnew, Ray	PS	NWT	NWT	NWT	NWT	NWT	NWT	NWT	NWT	NWT	NWT	NWT	NWT	NWT	NWT		0-0-0-0
Baker, Chris	SUB	SUB	SUB	SUB	DE	SUB	DE	DE	DE	DE	DE	DE	DE	DE	DE		15-10-0-0
Bates, Houston	SUB	PS	PS	PS	PS	PS	PS	SUB		7-0-0-0							
Blackmon, Will	NWT	SUB	SUB	SUB	CB	СВ	CB	CB	SUB	SUB	СВ	СВ	CB	CB	СВ		14-9-0-0
Blakeney, Isaac	NWT	NWT	NWT	NWT	PS	NWT	NWT	NWT	NWT	NWT	NWT	NWT	NWT	NWT	NWT		0-0-0-0
Breeland, Bashaud	SUSP	CB	CB (3)	CB	CB	CB	CB	SUB	CB		14-13-0-0						
Brown, Mack	NWT	NWT	NWT	NWT	NWT	NWT	PS	PS	PS	NWT	NWT	NWT	PS	PS	PS		0-0-0-0
3yrd, LaRon	NWT	NWT	NWT	NWT	NWT	NWT	NWT	NWT	PS		0-0-0-0						
Campbell, Jordan	IR	IR	NWT	NWT	NWT	NWT	NWT	NWT	NWT	NWT	NWT	NWT	NWT	NWT	NWT		0-0-0-0
Carrier, Derek	TE	TE (2)	TE (2)	TE (2)	TE	TE	TE	TE	TE	TE	TE	INA	TE	IR	IR		12-12-0-1
Cofield, Takoby	PS	PS	PS	PS	PS	PS	PS	PS	PS	PS	PS	PS	PS	PS	PS		0-0-0-0
Compton, Tom	INA	INA	SUB	INA	SUB	SUB	SUB	SUB	SUB	SUB	SUB	SUB	SUB	OT (3)	SUB		12-1-0-3
Compton, Will	SUB	SUB	MO	MO	SUB	SUB	SUB	SUB	MIKE		15-9-0-0						
Cousins, Kirk	QB	QB	QB	QB	QB	QB	QB	QB	QB	QB	QB	QB	QB	QB	QB		15-15-0-0
Crawford, Corey	PS	PS	PS	PS	PS	PS	PS	PS	PS	PS	PS	PS	PS	PS	PS		0-0-0-0
Crowder, Jamison	SUB	SUB	SUB	SUB	WR (3)	SUB	WR (3)	WR (3)	SUB	WR (3)	SUB	WR (3)	SUB	SUB	WR (3)		15-6-0-0
Culliver, Chris	CB	SUSP	CB	CB	INA	INA	INA	CB	CB	CB	IR	IR	IR	IR	IR		6-6-0-3
Delaire, Ryan	PS	PS	PS	NWT	NWT	NWT	NWT	NWT	NWT	NWT	NWT	NWT	NWT	NWT	NWT		0-0-0-0
le la Puente, Brian	NWT	NWT	NWT	NWT	NWT	NWT	NWT	NWT	SUB	DNP	DNP	DNP	SUB	SUB	DNP		3-0-4-0
Dunbar, Quinton	PS	PS	PS	SUB	SUB	SUB	SUB	SUB	INA	SUB	SUB	SUB	CB (3)	SUB	SUB		11-1-0-1
Everett, Deshazor	PS	PS	PS	SUB	SUB	SUB	SUB	SUB	SUB	SUB	INA	INA	SUB	SUB	SUB		10-0-0-2
Fields, Carlos	NWT	NWT	NWT	NWT	NWT	NWT	NWT	NWT	PS	PS	PS	SUB	SUB	SUB	SUB		4-0-0-0
orbath, Kai	SUB	NWT	NWT	NWT	NWT	NWT	NWT	NWT	NWT	NWT	NWT	NWT	NWT	NWT	NWT		1-0-0-0
oster, Mason	NWT	NWT	NWT	SUB	SUB	SUB	SUB	SUB	SUB	SUB	SUB	MO	MO	MO	MO		12-3-0-0
Balette, Junior	IR	IR	IR	IR	IR	IR	IR	IR	IR	IR	IR	IR	IR	IR	IR		0-0-0-0
Barçon, Pierre	WR	WR	WR	WR	WR	WR	WR	WR	WR	WR	WR	WR	WR	WR	WR		15-15-0-0
Bayle, James	IR	IR	IR	IR	IR	IR	IR	IR	IR	IR	IR	IR	IR	IR	IR		0-0-0-0
Goldson, Dashon	FS	FS	FS	FS	FS	FS	FS	FS	FS	FS	FS	FS	FS	FS	FS		15-15-0-0
Golston, Kedric	SUB	SUB	SUB	INA	SUB	SUB	SUB	SUB	SUB	SUB	SUB	SUB	SUB	SUB	SUB		13-0-0-1
Grant, Ryan	SUB	SUB	SUB	WR	WR	WR	WR	SUB		14-4-0-0							
Griffin III, Robert	INA	INA	INA	INA	INA	DNP	INA	INA	INA	INA	INA	INA	INA	INA	INA		0-0-1-14
Hamilton, Ray	NWT	NWT	NWT	NWT	NWT	NWT	NWT	NWT	NWT	NWT	NWT	NWT	NWT	PS	PS		0-0-0-0
Hamm, Je'Ron	PS	PS	PS	PS	PS	PS	PS	PS	PS	PS	INA	SUB	INA	INA	INA		1-0-0-4
Hall, DeAngelo	CB	CB	CB	INA	INA	INA	INA	INA	SUB	SUB	SS	SS	SUB	SS	SS		10-8-0-5
Harold, Sage	NWT	NWT	NWT	PS	NWT	NWT	NWT	NWT	NWT	NWT	NWT	NWT	NWT	NWT	NWT		0-0-0-0
Hatcher, Jason	DE	DE	DE	DE	DE	DE	DE	DE	DE	DE	DE	DE	SUB	DE	DE		15-14-0-0
Iayward, Adam	IR	IR	IR	IR	IR	IR	IR	IR	IR	IR	IR	IR	IR	IR	IR		0-0-0-0
Hopkins, Dustin	NWT	SUB	SUB	SUB	SUB	SUB	SUB	SUB	SUB	SUB	SUB	SUB	SUB	SUB	SUB		14-0-0-0
henacho, Duke	SS	IR	IR	IR	IR	IR	IR	IR	IR	IR	IR	IR	IR	IR	IR		1-1-0-0
ackson, DeSean	WR	INA	INA	INA	INA	INA	INA	WR		9-9-0-6							
arrett, Kyshoen	SUB	SUB	SUB	CB (3)	SUB	CB (3)	SUB	CB (3)	SUB	SUB	SUB	SUB	SS	SUB	SUB		15-3-0-0
ean Francois, Ricky	SUB	SUB	SUB	SUB	SUB	SUB	SUB	SUB	SUB	SUB	SUB	SUB	SUB	SUB	SUB		15-0-0-0
effcoat, Jackson	INA	SUB	SUB	SUB	SUB	SUB	SUB	IR		6-0-0-1							
ensen, Marcel	NWT	NWT	NWT	NWT	NWT	NWT	NWT	NWT	NWT	NWT	NWT	NWT	NWT	NWT	INA		0-0-0-1
ohnson, Anthony	NWT	NWT	NWT	NWT	NWT	NWT	NWT	NWT	PS		0-0-0-0						
ohnson, Jeron	SUB	SUB	SUB	SUB	SUB	SUB	SUB	SUB	SS	SS	SUB	SUB	INA	INA	SUB		13-2-0-2
ohnson, Nico	NWT	NWT	NWT	NWT	PS	PS	NWT	NWT	NWT	NWT	NWT	NWT	NWT	NWT	NWT		0-0-0-0
ones, Matt	SUB	SUB	SUB	SUB	SUB	INA	SUB	SUB	SUB	SUB	SUB	SUB	SUB	SUB	INA		13-0-0-2
Kearse, Frank	NWT	NWT	INA	NWT	INA	SUB	INA	INA	INA	INA	INA	INA	SUB	SUB	INA		3-0-0-9
Kerrigan, Ryan	WLB	WLB	WLB	WLB	WLB	WLB	WLB	WLB	WLB	WLB	WLB	WLB	WLB	WLB	WLB		15-15-0-0
Knighton, Terrance	NT	NT	NT	NT	NT	NT	NT	INA	NT		14-14-0-1						
Kouandjio, Arie	INA	INA	INA	SUB	INA	DNP	SUB	SUB	INA		3-0-1-10						
.auvao, Shawn	LG	LG	LG	IR	IR	IR	IR	IR	IR	IR	IR	IR	IR	IR	IR		3-3-0-0
eRibeus, Josh	SUB	SUB	SUB	SUB	SUB	С	С	С	С	С	С	С	С	С	С		15-10-0-0
lichtensteiger, Kory	С	С	С	С	С	INA	INA	INA	IR		5-5-0-3						
.ockett, Colin	NWT	NWT	NWT	NWT	NWT	PS	PS	NWT	PS		0-0-0-0						
.ong, Spencer	INA	INA	INA	LG	LG	LG	LG	LG	LG	LG	LG	LG	LG	LG	LG		12-12-0-3
IcCoy, Anthony	INA	TE (3)	TE (3)	SUB	SUB	TE (2)	SUB	INA	INA	INA	NWT	NWT	NWT	NWT	NWT		6-3-0-4
AcCoy, Colt	DNP	DNP	DNP	DNP	DNP	DNP	DNP	DNP	SUB	DNP	DNP	DNP	DNP	DNP	DNP		1-0-13-0
Aichael, Christine	NWT	NWT	NWT	NWT	NWT	NWT	NWT	NWT	NWT	PS	PS	PS	PS	NWT	NWT		0-0-0-0
Morris, Alfred	RB	RB	RB	RB	RB	RB	RB	RB	RB	RB	RB	RB	RB	RB	RB		15-15-0-0
Aoses, Morgan	RT	RT	RT	RT	RT	RT	RT	RT	RT	RT	RT	RT	RT	RT	RT		15-15-0-0
Aurphy, Trent	SLB	SLB	SLB	SLB	SLB	SLB	SLB	SLB	SLB	SLB	SLB	SLB	SUB	SLB	SLB		15-14-0-0
Jsekhe, Ty	SUB	DNP	SUB	DNP	DNP	LT	SUB	SUB	SUB	SUB	SUB	SUB	SUB	SUB	SUB		12-1-3-0
aea, Stephen	SUB	DE	SUB	SUB	SUB	DNP	SUB	SUB	SUB	SUB	SUB	SUB	IR	IR	IR		11-1-1-0
aul, Niles	IR	IR	IR	IR	IR	IR	IR	IR	IR	IR	IR	IR	IR	IR	IR		0-0-0-0
Paulsen, Logan	IR	IR	IR	IR	IR	IR	IR	IR	IR	IR	IR	IR	IR	IR	IR		0-0-0-0
hillips, Dashaun	NWT	PS	PS	PS	PS	PS	PS	PS	PS	PS	SUB	SUB	SUB	SUB	SUB		5-0-0-0
lummer, Terrance	PS	SUB	SUB	SUB	NWT	NWT	NWT	NWT	NWT	NWT	NWT	NWT	NWT	NWT	NWT		3-0-0-0
Redd, Jr., Silas	IR	IR	IR	IR	IR	IR	IR	IR	IR	IR	IR	IR	IR	IR	IR		0-0-0-0
Reed, Jordan	SUB	TE	TE	TE	INA	INA	SUB	SUB	SUB	SUB	TE (2)	TE	SUB	TE	TE		14-8-0-2
eiter, Austin	NWT	NWT	NWT	PS	PS	PS	PS	PS	PS	PS	PS	PS	PS	PS	PS		0-0-0-0
Riley, Jr. Perry	MO	MO	INA	INA	MO	MO	MO	MO	MO	MO	MO	INA	INA	INA	INA		9-9-0-6
oberts, Andre	SUB	SUB	SUB	INA	SUB	SUB	SUB	SUB	INA	SUB	SUB	INA	INA	INA	IR		9-0-0-5
obinson, Keenan	MIKE	MIKE	MIKE	MIKE	MIKE	MIKE	MIKE	MIKE	INA	INA	INA	DNP	SUB	SUB	SUB		11-8-1-3
tobinson, Trenton	SUB	SS	SS	SS	SS	SS	SS	SS	SUB	INA	INA	NWT	NWT	NWT	NWT		9-7-0-2
ogers, Justin	CB3	INA	INA	IR	NWT	NWT	NWT	NWT	NWT	NWT	NWT	NWT	NWT	NWT	NWT		1-1-0-2
loss, Rashad	INA	SUB	SUB	SUB	SUB	SUB	SUB	INA	SUB	INA	SUB	SUB	SUB	SUB	SUB		12-0-0-3
cherff, Brandon	RG	RG	RG	RG	RG	RG	RG	RG	RG	RG	RG	RG	RG	RG	RG		15-15-0-0
mith, Alex	NWT	NWT	NWT	NWT	NWT	NWT	NWT	NWT	NWT	NWT	NWT	NWT	NWT	SUB	SUB		2-0-0-0
mith, Preston	SUB	SUB	SUB	SUB	SUB	SUB	SUB	SUB	SUB	SUB	SUB	SUB	SLB	SUB	SUB		15-1-0-0
paight, Martrell	SUB	INA	IR	IR	IR	IR	IR	IR	IR	IR	IR	IR	IR	IR	IR		1-0-0-1
pencer, Evan	IR	NWT	NWT	NWT	NWT	NWT	NWT	NWT	NWT	NWT	NWT	NWT	NWT	NWT	NWT		0-0-0-0
undberg, Nick	SUB	SUB	SUB	SUB	SUB	SUB	SUB	SUB	SUB	SUB	SUB	SUB	SUB	SUB	SUB	1	15-0-0-0
homas, Pierre	NWT	NWT	NWT	NWT	NWT	NWT	NWT	NWT	NWT	NWT	NWT	NWT	SUB	SUB	SUB	1	3-0-0-0
	SUB	SUB	SUB	SUB	SUB	SUB	INA	SUB	SUB	SUB	SUB	SUB	INA	INA	SUB		12-0-0-3
hompson Chris		NWT	NWT	NWT	PS	NWT	NWT	NWT	NWT	NWT	NWT	NWT	NWT	NWT	NWT		0-0-0-0
	NW/T		14 1 1	14 44 1	1.0	14441						14 44 1			14.44 1		
Chompson, Chris Crail, Lynden	NWT			\$11D	CUD	CUID	SIID	CUD	CUD	CUD	CI ID	SIID	SUD	CUD	SIID		15 0 0 0
rail, Lynden Vay, Tress	SUB	SUB	SUB	SUB	SUB LT	SUB	SUB	SUB LT	SUB		15-0-0-0						
				SUB LT PS	SUB LT PS	SUB INA PS	SUB LT PS	SUB LT NWT		15-0-0-0 14-14-0-1 0-0-0-0							

					STARTING LINEUPS	LINEUPS					
	WR	T.I	21 1	Ţ	DFFENSE	NSE RT	TR	WR	OR	RB	FR/OTHFR
9/13 MIA	D. Jackson	Trent Williams	S. Lauvao	K. Lichtensteiger	B. Scherff	M. Moses	D. Carrier	P. Garçon	K. Cousins	A. Morris	D. Young
9/20 STL	D. Carrier (TE)	Trent Williams	S. Lauvao	K. Lichtensteiger	B. Scherff	M. Moses	J. Reed	P. Garçon	K. Cousins	A. Morris	A. McCoy (TE)
9/24 @NYG	D. Carrier (TE)	Trent Williams	S. Lauvao	K. Lichtensteiger	B. Scherff	M. Moses	J. Reed	P. Garçon	K. Cousins	A. Morris	A. McCoy (TE)
10/4 PHI	R. Grant	Trent Williams	S. Long	K. Lichtensteiger	B. Scherff	M. Moses	J. Reed	P. Garçon	K. Cousins	A. Morris	D. Carrier (TE)
10/11 @ATL	R. Grant	Trent Williams	S. Long	K. Lichtensteiger	B. Scherff	M. Moses	D. Carrier	P. Garçon	K. Cousins	A. Morris	J. Crowder (WR)
10/18 @NYJ	R. Grant	T. Nsekhe	S. Long	J. LeRibeus	B. Scherff	M. Moses	D. Carrier	P. Garçon	K. Cousins	A. Morris	A. McCoy (TE)
10/25 TB	R. Grant	Trent Williams	S. Long	J. LeRibeus	B. Scherff	M. Moses	D. Carrier	P. Garçon	K. Cousins	A. Morris	J. Crowder (WR)
11/8 @NE	D. Jackson	Trent Willilams	S. Long	J. LeRibeus	B. Scherff	M. Moses	D. Carrier	P. Garçon	K. Cousins	A. Morris	J. Crowder (WR)
11/15 NO	D. Jackson	Trent Williams	S. Long	J. LeRibeus	B. Scherff	M. Moses	D. Carrier	P. Garçon	K. Cousins	A. Morris	D. Young
11/22 @CAR	D. Jackson	Trent Willilams	S. Long	J. LeRibeus	B. Scherff	M. Moses	D. Carrier	P. Garçon	K. Cousins	A. Morris	J. Crowder (WR)
11/29 NYG	D. Jackson	Trent Williams	S. Long	J. LeRibeus	B. Scherff	M. Moses	D. Carrier	P. Garçon	K. Cousins	A. Morris	J. Reed (TE)
12/7 DAL	D. Jackson	Trent Williams	S. Long	J. LeRibeus	B. Scherff	M. Moses	J. Reed	P. Garçon	K. Cousins	A. Morris	J. Crowder (WR)
12/13 @CHI	D. Jackson	Trent Williams	S. Long	J. LeRibeus	B. Scherff	M. Moses	D. Carrier	P. Garçon	K. Cousins	A. Morris	D. Young
12/20 BUF	D. Jackson	Trent Williams	S. Long	J. LeRibeus	B. Scherff	M. Moses	J. Reed	P. Garçon	K. Cousins	A. Morris	T. Compton (OT)
12/26 @PHI	D. Jackson	Trent Williams	S. Long	J. LeRibeus	B. Scherff	M. Moses	J. Reed	P. Garçon	K. Cousins	A. Morris	J. Crowder (WR)
1/3 @DAL											

					DEFENSE	NSE					
	LDE	NT	RDE	SLB	MIKE	OM	WLB	CB	CB	SS	FS
9/13 MIA	J. Rogers (CB)	T. Knighton	J. Hatcher	T. Murphy	K. Robinson	P. Riley	R. Kerrigan	D. Hall	C. Culliver	D. Ihenacho	D. Goldson
9/20 STL	S. Paea	T. Knighton	J. Hatcher	T. Murphy	K. Robinson	P. Riley	R. Kerrigan	D. Hall	B. Breeland	T. Robinson	D. Goldson
9/24 @NYG	B. Breeland (CB)	T. Knighton	J. Hatcher	T. Murphy	K. Robinson	W. Compton	R. Kerrigan	D. Hall	C. Culliver	T. Robinson	D. Goldson
10/4 PHI	K. Jarrett (CB)	T. Knighton	J. Hatcher	T. Murphy	K. Robinson	W. Compton	R. Kerrigan	B. Breeland	C. Culliver	T. Robinson	D. Goldson
10/11 @ATL	C. Baker	T. Knighton	J. Hatcher	T. Murphy	K. Robinson	P. Riley	R. Kerrigan	B. Breeland	W. Blackmon	T. Robinson	D. Goldson
10/18 @NYJ	K. Jarrett (CB)	T. Knighton	J. Hatcher	T. Murphy	K. Robinson	P. Riley	R. Kerrigan	B. Breeland	W. Blackmon	T. Robinson	D. Goldson
10/25 TB	C. Baker	T. Knighton	J. Hatcher	T. Murphy	K. Robinson	P. Riley	R. Kerrigan	B. Breeland	W. Blackmon	T. Robinson	D. Goldson
11/8 @NE	C. Baker	K. Jarrett (CB)	J. Hatcher	T. Murphy	K. Robinson	P. Riley	R. Kerrigan	W. Blackmon	C. Culliver	T. Robinson	D. Goldson
11/15 NO	C. Baker	T. Knighton	J. Hatcher	T. Murphy	W. Compton	P. Riley	R. Kerrigan	B. Breeland	C. Culliver	J. Johnson	D. Goldson
11/22 @CAR	C. Baker	T. Knighton	J. Hatcher	T. Murphy	W. Compton	P. Riley	R. Kerrigan	B. Breeland	C. Culliver	J. Johnson	D. Goldson
11/29 NYG	C. Baker	T. Knighton	J. Hatcher	T. Murphy	W. Compton	P. Riley	R. Kerrigan	B. Breeland	W. Blackmon	D. Hall	D. Goldson
12/7 DAL	C. Baker	T. Knighton	J. Hatcher	T. Murphy	W. Compton	M. Foster	R. Kerrigan	B. Breeland	W. Blackmon	D. Hall	D. Goldson
12/13 @CHI	C. Baker	T. Knighton	Q. Dunbar (CB)	P. Smith	W. Compton	M. Foster	R. Kerrigan	B. Breeland	W. Blackmon	K. Jarrett	D. Goldson
12/20 BUF	C. Baker	T. Knighton	J. Hatcher	T. Murphy	W. Compton	M. Foster	R. Kerrigan	B. Breeland	W. Blackmon	D. Hall	D. Goldson
12/26 @PHI	C. Baker	T. Knighton	J. Hatcher	T. Murphy	W. Compton	M. Foster	R. Kerrigan	B. Breeland	W. Blackmon	D. Hall	D. Goldson
1/3 @DAL											

NIS STATISTICS	
HINCTON BEDGKI	
9015 W/A CI	

		s.	54	44	30	38	61	11	5	55	34	53	00	17	22	¥	4	Ţ	67			s.	9C	16	30	52	56	39	18)5	26	77	00	13	38	56	56	
		Poss.	37:54	37:44	28:30	41:08	27:49	27:21	28:42	22:55	33:34	21:53	36:00	32:47	34:22	29:04	34:04	-	31:29			Poss.	22:06	22:16	31:30			32:39	31:18	37:05	26:26	38:07	24:00	27:13	25:38	30:56	25:56	
		. FG	1	-	0	ŝ	6	7	-	-	4	0	2	ŝ	-	0	-		4			FG.	-	-	m	0	6	7	e	7	0	ŝ	0	4	0	-	-	
		C 2-pt.	0	0		0	0	0	0	0	0	0	0	0	0	0	-		7			f 2-pt.	0	0	0	0	0	0	0	0	0	0	0	0	0	-	0	
	SCORING	PAT		ŝ	-	0	-	2	4	-	ŝ	7	61	0	0	0	e		17		SCORING	PAT	2	-	e	2	-	4	ŝ	ŝ	6	2	61	0	0	7	m	
	SCO	Ret.	0	0	-	0	•		0	0	-	-	0	0	0	0	-		n		SCO	Ret.	1	0	•	0	61	0	-	0	0	0	0	0	0	0	0	
		Pass		-	-	-	-	-	e	-	4	-	-	-	1	4	4		26			Pass	1	-	61	ŝ	0	6	61	7	7	s.	61	0	61	7	-	
		Rush	0	7	0	-	-	0	-	0	0	0	-	0	6	-	0		ų			Rush	0	0	-	0	-	6	0	-	0	0	0	-		1	6	
		TD	-	ŝ	6	6	6	7	4	-	S	2	6	-	ю	5	ŝ		6			QI.	2	-	e	ŝ	61	4	æ	ε	7	2	7	1	ŝ	ю	e	
	FUM	No. (L)	1(0)	1(1)	2(1)	2(1)	1(0)	0 (0)	1(1)	2(1)	1 (0)	5 (4)	1 (0)	2 (1)	1(0)	1(1)	1 (0)		24(11)		FUM	No. (L)	2(1)	2(0)	1(0)	2 (2)	3(1)	2(2)	2(1)	2 (1)	1(0)	1(0)	3 (0)	4 (3)	1(1)	1(0)	7 (20)	
	-	0	8)	<i>~</i>	2	(0)	-	6	â	5	6	~	6	2	<i>©</i>	~	â	-	-			_	(<u> </u>	5	<u>.</u>	a	~	12)	6	ŝ	6	0	6	2	٤)	6	-
	PEN.	No. (Yds.)	11 (88)	7 (53)	7 (58)	10 (110)	5 (51)	3 (15)	4 (20)	4 (27)	5 (26)	9 (68)	7 (80)	9 (73)	8 (63)	5 (6)	8 (70)		102 (807)		PEN.	No. (Yds.)	6 (39)	6 (80)	8 (67)	8 (72)	4 (62)	1 (5)	16 (142)	6 (43)	7 (50)	8 (66)	4 (35)	8 (70)	7 (79)	8 (56)	8 (45)	
		TD	0	0	1	0	0	0	0	0	0	1	0	0	0	0	0		2			Π	0	0	0	0	0	0	0	0	0	0	0	0	0	0	0	
	URNS	Avg.	36.0	23.0	39.5	22.0	26.5	19.2	24.0	16.0	14.5	38.0	19.3	25.0	22.0	16.7	19.0		25.0		URNS	Avg.	27.0	28.0	8.5	0.0	0.0	15.7	15.0	9.0	19.7	15.5	19.0	35.0	19.0	17.0	32.5	
	KO RETURNS	Yds.	36	23	158	22	53	96	48	48	29	190	58	125	44	50	19		999		KO RETURNS	Yds.	54	28	17	0	0	47	15	18	59	31	19	70	38	51	65	
	F	No.	1	-	4	-	2	5	2	ŝ	2	5	б	5	6	ю	-		40		ł	No.	2		6	0	0	e	1	2	3	2	1	2	7	3	6	
		TD	0	0	0	0	0	0	0	0	0	0	0	0	0	0	0		0			QT.	1	0	0	0	0	0	0	0	0	0	0	0	0	0	0	
	FURNS	Avg.	9.5	2.4	10.0	1.0	10.0	0.0	4.0	9.0	6.5	1.5	8.7	0.0	3.5	2.5	5.0		4.8		FURNS	Avg.	37.0	0.0	0.0	45.0	7.0	11.3	6.0	-1.0	10.0	1.0	3.5	10.3	16.0	0.0	-1.0	
	PUNT RETURNS	Yds.	19	12	10	2	10	0	4	6	26	ю	26	0	7	5	10		143		PUNT RETURNS	Yds.		0	-		4	34	18	-2	10	-	14	31	16	0	φ	_
	ΡU	No.	2	2	1	2		0		1	4	2	ŝ	7	6	2	2		30		Dd	No.	2	9		1	6	3		2	1	-	4	ю		1	ŝ	_
KEDSMINS/OPPONENTS TO TALS REDSKINS	PUNTS	NoAvg.	3-41.3	6-40.7	2-18.0	5-44.2	4-50.3	6-48.0	4-47.3	4-47.0	2-43.5	5-53.0	6-44.7	6-42.2	4-43.0	3-46.7	7-49.6		67-45.1		PUNTS	NoAvg.	4-54.3	8-47.6	4-42.8	6-41.8	1-51.0	2-49.0	2-44.5	2-34.5	4-47.3	4-51.8	7-50.4	4-41.5	5-45.6	4-35.0	7-43.6	_
REDSKINS	DU	_	3-7	9-7	2-1	5-4	4-4	99	4-4	4-4	2-7	5-5	9-7	9-7	4-4	3-6	7-1	_	- 19	OPPONENTS	Πd	-	- 1	7-8	4-4	9-7	4.	2-7	2-7	2-0	4-4	4-4	7-5	4-4	5-7	4	7-L	
RED	SND	g TD	0	0	0	0	0	0	0	0	-	0	0	0	0	0	0		1	OPPO	ENTS	g TD	0	0	0	0	-	0	0	0	0	0	0	0	0	0	0	
	INT BY REDSKINS	. Long	0	0	0	0	28	28	0	4	351	0	2	0	0	0	0		4		INT BY OPPONENTS	. Long	2	0	9		591	9	0	13	0	28	0	0	6	0	0	
2	INT BY	. Yds.	0	0	0	0	36	28	0	4	35	0	13	0	0	0	0		156		VT BY	. Yds.	2	0	9	0	76	9	0	13	0	28	0	0	6	0	0	
	_	() No.	0	0	0	0	7		0		7	0	ŝ	0	0	0	0	_	9 ()		I	.) No.	2	0	2	0	7	6	0	-	0	-	0	0		0	0	
		Sk. (Yds.	1 (8)	2 (12)	1 (11)	1(0)	1(0)	1 (5)	1 (12)	1 (4)	3 (23)	5 (35)	0 (0)	3 (26)	3 (25)	1 (11)	2 (14)		26 (186)			Sk. (Yds.)	3 (44)	1 (4)	0 (0)	5 (37)	3 (12)	0 (0)	1 (8)	0 (0)	2 (17)	2 (20)	3 (22)	1 (2)	3 (25)	5 (23)	5 (27)	
		Int.	2	0	6	0	7	7	0	1	0	-1	0	0	1	0	0		11			Int.	0	0	0	0	61		0	-	6	0	ŝ	0	0	0	0	
		Comp.	21	23	30	31	21	25	33	22	20	22	20	22	24	22	31		367			Comp.	22	17	23	15	24	19	21	26	19	21	26	16	19	16	37	
	E	Att. (31	27	49	46	32	44	40	40	25	30	29	31	31	28	46		529		Э	Att. (34	31	32	28	42	26	29	39	28	34	51	29	31	27	56	
	TOTAL OFFENSE	Pass	196	203	305	290	219	196	317	213	301	172	302	193	275	308	351		3841		TOTAL OFFENSE	Pass	226	146	279	270	242	253	289	299	192	226	299	221	290	212	353	
	DTAL 0	Avg.	4.4	4.9	4.4	4.0	2.1	2.0	2.6	2.5	6.7	1.2	2.8	2.8	3.0	4.6	2.6	_	3.6		DTAL 0	Avg.	4.1	5.2	2.7	4.8	5.5	5.4	6.3	4.4	6.3	3.6	2.5	4.0	4.0	7.7	2.8	_
	TC	Att.	37	37	20	32	24	17	19	15	31	12	37	26	33	27	26	_	393		T	Att.	18	13	-		32	41	30	37	25	39	13	24	22	31	16	_
		Rush	161	182	88	127	51	34	50	37	209	14	105	73	66	123	67		1420			Rush	74	67	84	87	176	221	190	161	158	142	33	76	87	240	45	
		Plays I	69	66	70	79	57	62	60	56	59	47	66	60	67	56	74	-	948			Plays I	55	46	63	51	-	_	60	76	55	75	67	54	56		77	
		Yds. F	349	373	393	417	270	225	355	250	510	186	407	266	374	431	418	_	5224			Yds. F	256	213	363	320	418	474	479	460	350	368	332	318	377	452	398	_
	-	Pen. Y	2 3	1	e e	3	1	1	7 3	1	2 5	0	4	2	- -	3	0	-	28 22		-	Pen. Y	2 2	1		-	6 4	_	0	2	3		3	3	3		3	_
	SNV		12 2	10	16	18	13	12	16	12	12	8	12	6	13	13	-		197 2		SNV	Pass Pe		9	13	_	14		12	15	10	17	14	6	14	10	17	
	FIRST DOWNS	sh Pass					-	-	-		-	~	-				21	_	-		FIRST DOWNS		-		+	_		11 0					-				-	
	FIR	ot. Rush	0 6	8	3	5 4	8	4	7 4	6 3	3 9	~	8 5	5 4	4 10	3 7	5 4		13 73		FIR	ot. Rush	-		-				1 9	7 10	6 6	7 8	7 i	6 5	0 4	1 11	3	
		Tot.	20	19	22	25	18	14	27	16	23	6	18	15	24	23	25		298			Tot.	19	Ξ	19	14	29	22	2.	27	16	27	17	16	20	21	23	
			9/13 MIA	9/20 STL	9/24 @NYG	10/4 PHI	10/11 @ATL	10/18 @NYJ	10/25 TB	11/8 @NE	11/15 NO	11/22 @CAR	11/29 NYG	12/7 DAL	12/13 @CHI	12/20 BUF	12/26 @PHI	1/3 @DAL	TOTALS				9/13 MIA	9/20 STL	9/24 @NYG	10/4 PHI	10/11 @ ATL	10/18 @NYJ	10/25 TB	11/8 @NE	11/15 NO	11/22 @CAR	11/29 NYG	12/7 DAL	12/13 @CHI	12/20 BUF	12/26 @PHI	1/3 @DAL

28:31

ន

34 (14)

108 (911)

•

19.7

-7.4

64-44.8

34 (241)

4.8

TOTALS

S
Ĕ
IS
T
ST_{I}
ζΩ,
Ï
SKI
Ä
R
Z
OT5
5
N
H
A
≥
15
20

					PASSING 10 Robert Griffin III					
	ATT	COM	YDS	PERC	YDS/ATT	TD	INT	ΓC	SK (YDS)	RATE
9/13 MIA					Ina	Inactive				
9/20 STL					Ina	Inactive				
9/24 @NYG					Inâ	Inactive				
10/4 PHI					Ina	Inactive				
10/11 @ATL					Ina	Inactive				
10/18 @NYJ					Did	Did Not Play				
10/25 TB					Ina	Inactive				
11/8 @NE					Ina	Inactive				
11/15 NO					Ina	Inactive				
11/22 @CAR					Ina	Inactive				
11/29 NYG					Ina	Inactive				
12/7 DAL					Ina	Inactive				
12/13 @CHI					Ina	Inactive				
12/20 BUF					Ina	Inactive				
12/26 @PHI					Ina	Inactive				
1/3 @DAL										
TOTALS										
					16 Colt McCoy					
	ATT	COM	NDS	PERC	YDS/ATT	Π	INI	ΓG	SK (YDS)	RATE
9/13 MIA					Did P	Did Not Play				
9/20 STL					Did	Did Not Play				
9/24 @NYG					Did	Did Not Play				
10/4 PHI					Did	Did Not Play				
10/11 @ATL					Did	Did Not Play				
10/18 @NYJ					Did	Did Not Play				
10/25 TB					Did	Did Not Play				
11/8 @NE					Did	Did Not Play				
11/15 NO	0	0	0	0.0%	0.0	0	0	0	0	0.0
11/22 @CAR					Did	Did Not Play				
11/29 NYG					Did	Did Not Play				
12/7 DAL					Did	Did Not Play				
12/13 @CHI					Did D	Did Not Play				
12/20 BUF					Did	Did Not Play				
12/26 @PHI				_	Did N	Did Not Play				
1/3 @DAL										
TOTALS	0	0	0	0.0%	0.0	0	0	0	0	0.0

					RUS	HING					
_		80 J	lamison Crov	vder		_		1	8 Kirk Cousin	IS	
	ATT	YDS	AVG.	LG	TD		ATT	YDS	AVG.	LG	TD
9/13 MIA	1	2	2.0	2	0	9/13 MIA	2	-1	-0.5	0	0
9/20 STL	0	0	0.0	0	0	9/20 STL	0	0	0.0	0	0
9/24 @NYG	0	0	0.0	0	0	9/24 @NYG	0	0	0.0	0	0
10/4 PHI	0	0	0.0	0	0	10/4 PHI	1	1	1.0	1	1
10/11 @ATL	1	0	0.0	0	0	10/11 @ATL	1	1	1.0	1	0
10/18 @NYJ	0	0	0.0	0	0	10/18 @NYJ	1	1	1.0	1	0
10/25 TB	0	0	0.0	0	0	10/25 TB	3	15	5.0	8t	1
11/8 @NE	0	0	0.0	0	0	11/8 @NE	0	0	0.0	0	0
11/15 NO	0	0	0.0	0	0	11/15 NO	0	0	0.0	0	0
11/22 @CAR	0	0	0.0	0	0	11/22 @CAR	1	4	4.0	4	0
11/29 NYG	0	0	0.0	0	0	11/29 NYG	4	1	0.3	1	1
12/7 DAL	0	0	0.0	0	0	12/7 DAL	1	6	6.0	6	0
12/13 @CHI	0	0	0.0	0	0	12/13 @CHI	4	13	3.3	9	1
12/20 BUF	0	0	0.0	0	0	12/20 BUF	3	11	3.7	13t	1
12/26 @PHI	0	0	0.0	0	0	12/26 @PHI	5	-4	-0.8	0	0
1/3 @DAL						1/3 @DAL					
TOTALS	2	2	1.0	2	0	TOTALS	26	48	1.8	13t	5

_			31 Matt Jone	5			46 Alfred Morris						
	ATT	YDS	AVG.	LG	TD		ATT	YDS	AVG.	LG	TD		
9/13 MIA	6	28	4.7	9	0	9/13 MIA	25	121	4.8	14	0		
9/20 STL	19	123	6.5	39t	2	9/20 STL	18	59	3.3	35	0		
9/24 @NYG	11	38	3.5	10	0	9/24 @NYG	6	19	3.2	7	0		
10/4 PHI	7	11	1.6	7	0	10/4 PHI	17	62	3.6	16	0		
10/11 @ATL	11	20	1.8	7	1	10/11 @ATL	8	15	1.9	4	0		
10/18 @NYJ			Inactive			10/18 @NYJ	11	21	1.9	6	0		
10/25 TB	9	29	3.2	11	0	10/25 TB	6	5	0.8	5	0		
11/8 @NE	11	27	2.5	10	0	11/8 @NE	4	10	2.5	4	0		
11/15 NO	11	56	5.1	20	0	11/15 NO	15	92	6.1	28	0		
11/22 @CAR	5	0	0.0	2	0	11/22 @CAR	2	0	0.0	2	0		
11/29 NYG	8	19	2.4	12	0	11/29 NYG	23	78	3.4	9	0		
12/7 DAL	18	49	2.7	10	0	12/7 DAL	6	12	2.0	3	0		
12/13 @CHI	18	62	3.4	11	0	12/13 @CHI	11	24	2.2	5	1		
12/20 BUF	10	28	2.8	13	0	12/20 BUF	14	84	6.0	48	0		
12/26 @PHI			Inactive			12/26 @PHI	17	49	2.9	8	0		
1/3 @DAL						1/3 @DAL							
TOTALS	144	490	3.4	39t	3	TOTALS	183	651	3.6	48	1		

_		39	9 Pierre Thon	as		_		25	Chris Thomp	son	
	REC	YDS	AVG.	LG	TD]	ATT	YDS	AVG.	LG	TD
9/13 MIA			Not With Tean	n		9/13 MIA	3	11	3.7	7	0
9/20 STL			Not With Tean	n		9/20 STL	0	0	0.0	0	0
9/24 @NYG			Not With Tean	n		9/24 @NYG	2	29	14.5	26	0
10/4 PHI			Not With Tean	n		10/4 PHI	6	53	8.8	42	0
10/11 @ATL			Not With Tean	n		10/11 @ATL	3	15	5.0	9	0
10/18 @NYJ			Not With Tean	n		10/18 @NYJ	5	12	2.4	8	0
10/25 TB			Not With Tean	n		10/25 TB			Inactive		
11/8 @NE			Not With Tean	n		11/8 @NE	0	0	0.0	0	0
11/15 NO			Not With Tean	n		11/15 NO	2	54	27.0	38	0
11/22 @CAR			Not With Tean	n		11/22 @CAR	4	10	2.5	6	0
11/29 NYG			Not With Tean	n		11/29 NYG	2	7	3.5	8	0
12/7 DAL			Not With Tean	n		12/7 DAL	1	6	6.0	6	0
12/13 @CHI	0	0	0.0	0	0	12/13 @CHI			Inactive		
12/20 BUF	0	0	0.0	0	0	12/20 BUF			Inactive		
12/26 @PHI	4	22	5.5	9	0	12/26 @PHI	0	0	0.0	0	0
1/3 @DAL						1/3 @DAL					
TOTALS	1	12	12.0	9	0	TOTALS	28	197	7.0	42	0

					RUS
	_	3	6 Darrel You	ng	
	ATT	YDS	AVG.	LG	TD
9/13 MIA	0	0	0.0	0	0
9/20 STL	0	0	0.0	0	0
9/24 @NYG	1	2	2.0	2	0
10/4 PHI	1	0	0.0	0	0
10/11 @ATL	0	0	0.0	0	0
10/18 @NYJ	0	0	0.0	0	0
10/25 TB	1	1	1.0	0	0
11/8 @NE	0	0	0.0	0	0
11/15 NO	3	7	2.3	5	0
11/22 @CAR	0	0	0.0	0	0
11/29 NYG	0	0	0.0	0	0
12/7 DAL	0	0	0.0	0	0
12/13 @CHI	0	0	0.0	0	0
12/20 BUF	0	0	0.0	0	0
12/26 @PHI	0	0	0.0	0	0
1/3 @DAL					
TOTALS	6	10	1.7	5	0

					RECI	EIVING					
	-	89) Derek Carri	ier				80 .	Jamison Crov	vder	
	REC	YDS	AVG.	LG	TD		REC	YDS	AVG.	LG	TD
9/13 MIA	2	8	4.0	9	0	9/13 MIA	1	0	0.0	0	0
9/20 STL	0	0	0.0	0	0	9/20 STL	1	7	7.0	7	0
9/24 @NYG	0	0	0.0	0	0	9/24 @NYG	6	45	7.5	15	0
10/4 PHI	2	18	9.0	15	0	10/4 PHI	7	65	9.3	22	0
10/11 @ATL	2	27	13.5	20	1	10/11 @ATL	8	87	10.9	26	0
10/18 @NYJ	4	39	9.8	20	0	10/18 @NYJ	4	40	10.0	18	0
10/25 TB	2	15	7.5	9	0	10/25 TB	5	48	9.6	18	0
11/8 @NE	0	0	0.0	0	0	11/8 @NE	6	50	8.3	16	0
11/15 NO	1	14	14.0	14	0	11/15 NO	4	60	15.0	31	1
11/22 @CAR	2	7	3.5	5	0	11/22 @CAR	1	5	5.0	5	0
11/29 NYG	1	6	6.0	6	0	11/29 NYG	2	12	6.0	9	0
12/7 DAL			Inactive		•	12/7 DAL	3	29	9.7	20	0
12/13 @CHI	1	7	7.0	7	0	12/13 @CHI	1	13	13.0	13	0
12/20 BUF]	Injured Reserv	e		12/20 BUF	3	21	7.0	12	0
12/26 @PHI]	Injured Reserv	e		12/26 @PHI	2	13	6.5	7	0
1/3 @DAL						1/3 @DAL					
TOTALS	17	141	8.3	20	1	TOTALS	54	495	9.2	31	1
		-	8 Pierre Garç		1				14 Ryan Grai		
	REC	YDS	AVG.	LG	TD		REC	YDS	AVG.	LG	TD
9/13 MIA	6	YDS 74	AVG. 12.3	LG 22	0	9/13 MIA	1	YDS 15	AVG. 15.0	LG 15	0
9/20 STL	6 6	YDS 74 23	AVG. 12.3 3.8	LG 22 6	0	9/20 STL	1 3	YDS 15 45	AVG. 15.0 15.0	LG 15 35	0 0
9/20 STL 9/24 @NYG	6 6 5	YDS 74 23 64	AVG. 12.3 3.8 12.8	LG 22 6 19	0 1 0	9/20 STL 9/24 @NYG	1 3 2	YDS 15 45 9	AVG. 15.0 15.0 4.5	LG 15 35 6	0 0 0
9/20 STL 9/24 @NYG 10/4 PHI	6 6 5 7	YDS 74 23 64 55	AVG. 12.3 3.8 12.8 7.9	LG 22 6 19 14	0 1 0 1	9/20 STL 9/24 @NYG 10/4 PHI	1 3 2 5	YDS 15 45 9 45	AVG. 15.0 15.0 4.5 9.0	LG 15 35 6 16	0 0 0 0
9/20 STL 9/24 @NYG 10/4 PHI 10/11 @ATL	6 6 5 7 3	YDS 74 23 64 55 51	AVG. 12.3 3.8 12.8 7.9 17.0	LG 22 6 19 14 21	0 1 0	9/20 STL 9/24 @NYG 10/4 PHI 10/11 @ATL	1 3 2 5 1	YDS 15 45 9 45 4	AVG. 15.0 15.0 4.5 9.0 4.0	LG 15 35 6 16 4	0 0 0 0
9/20 STL 9/24 @NYG 10/4 PHI 10/11 @ATL 10/18 @NYJ	6 6 5 7 3 5	YDS 74 23 64 55 51 28	AVG. 12.3 3.8 12.8 7.9 17.0 5.6	LG 22 6 19 14 21 12	0 1 0 1 0 1	9/20 STL 9/24 @NYG 10/4 PHI 10/11 @ATL 10/18 @NYJ	1 3 2 5 1 2	YDS 15 45 9 45 4 22	AVG. 15.0 15.0 4.5 9.0 4.0 11.0	LG 15 35 6 16 4 16	0 0 0 0 0
9/20 STL 9/24 @NYG 10/4 PHI 10/11 @ATL 10/18 @NYJ 10/25 TB	6 6 5 7 3 5 5	YDS 74 23 64 55 51 28 55	AVG. 12.3 3.8 12.8 7.9 17.0 5.6 11.0	LG 22 6 19 14 21 12 21	0 1 0 1 0 1 0	9/20 STL 9/24 @NYG 10/4 PHI 10/11 @ATL 10/18 @NYJ 10/25 TB	1 3 2 5 1 2 3	YDS 15 45 9 45 4 22 54	AVG. 15.0 4.5 9.0 4.0 11.0 18.0	LG 15 35 6 16 4 16 32	0 0 0 0 0 0 1
9/20 STL 9/24 @NYG 10/4 PHI 10/11 @ATL 10/18 @NYJ 10/25 TB 11/8 @NE	6 6 5 7 3 5 5 4	YDS 74 23 64 55 51 28 55 70	AVG. 12.3 3.8 12.8 7.9 17.0 5.6 11.0 17.5	LG 22 6 19 14 21 12 21 36	0 1 0 1 0 1 0 0	9/20 STL 9/24 @NYG 10/4 PHI 10/11 @ATL 10/18 @NYJ 10/25 TB 11/8 @NE	1 3 2 5 1 2 3 0	YDS 15 45 9 45 4 22 54 0	AVG. 15.0 4.5 9.0 4.0 11.0 18.0 0.0	LG 15 35 6 16 4 16 32 0	0 0 0 0 0 0 1 0
9/20 STL 9/24 @NYG 10/4 PHI 10/11 @ATL 10/18 @NYJ 10/25 TB 11/8 @NE 11/15 NO	6 6 5 7 3 5 5 4 2	YDS 74 23 64 55 51 28 55 70 10	AVG. 12.3 3.8 12.8 7.9 17.0 5.6 11.0 17.5 5.0	LG 22 6 19 14 21 12 21 36 7	0 1 0 1 0 1 0 0 0 0	9/20 STL 9/24 @NYG 10/4 PHI 10/11 @ATL 10/18 @NYJ 10/25 TB 11/8 @NE 11/15 NO	1 3 2 5 1 2 3 0 0	YDS 15 45 9 45 4 22 54 0 0	AVG. 15.0 4.5 9.0 4.0 11.0 18.0 0.0 0.0	LG 15 35 6 16 4 16 32 0 0	0 0 0 0 0 1 0 0 0
9/20 STL 9/24 @NYG 10/4 PHI 10/11 @ATL 10/18 @NYJ 10/25 TB 11/8 @NE 11/15 NO 11/22 @CAR	6 6 5 7 3 5 5 4 2 3	YDS 74 23 64 55 51 28 55 70 10 43	AVG. 12.3 3.8 12.8 7.9 17.0 5.6 11.0 17.5 5.0 14.3	LG 22 6 19 14 21 12 21 36 7 17	0 1 0 1 0 1 0 0 0 0 0	9/20 STL 9/24 @NYG 10/4 PHI 10/11 @ATL 10/18 @NYJ 10/25 TB 11/8 @NE 11/15 NO 11/22 @CAR	1 3 2 5 1 2 3 0 0 0 0	YDS 15 45 9 45 4 22 54 0 0 0 0	AVG. 15.0 15.0 4.5 9.0 4.0 11.0 18.0 0.0 0.0 0.0	LG 15 35 6 16 4 16 32 0 0 0 0	0 0 0 0 0 1 0 0 0 0
9/20 STL 9/24 @NYG 10/4 PHI 10/11 @ATL 10/18 @NYJ 10/25 TB 11/8 @NE 11/15 NO 11/22 @CAR 11/29 NYG	6 6 5 7 3 5 5 4 2 3 3	YDS 74 23 64 55 51 28 55 70 10 43 35	AVG. 12.3 3.8 12.8 7.9 17.0 5.6 11.0 17.5 5.0 14.3 11.7	LG 22 6 19 14 21 12 21 36 7 17 16	0 1 0 1 0 1 0 0 0 0 0 0 0 0	9/20 STL 9/24 @NYG 10/4 PHI 10/11 @ATL 10/18 @NYJ 10/25 TB 11/8 @NE 11/15 NO 11/22 @CAR 11/29 NYG	1 3 2 5 1 2 3 0 0 0 0 1	YDS 15 45 9 45 4 22 54 0 0 0 19	AVG. 15.0 15.0 4.5 9.0 4.0 11.0 18.0 0.0 0.0 0.0 19.0	LG 15 35 6 16 4 16 32 0 0 0 0 19	0 0 0 0 0 0 1 0 0 0 0 0
9/20 STL 9/24 @NYG 10/4 PHI 10/11 @ATL 10/18 @NYJ 10/25 TB 11/8 @NE 11/15 NO 11/22 @CAR 11/29 NYG 12/7 DAL	6 6 5 7 3 5 5 4 2 3 3 5	YDS 74 23 64 55 51 28 55 70 10 43	AVG. 12.3 3.8 12.8 7.9 17.0 5.6 11.0 17.5 5.0 14.3	LG 22 6 19 14 21 12 21 36 7 17	0 1 0 1 0 1 0 0 0 0 0 0 0 0 0 0	9/20 STL 9/24 @NYG 10/4 PHI 10/11 @ATL 10/18 @NYJ 10/25 TB 11/8 @NE 11/15 NO 11/22 @CAR 11/29 NYG 12/7 DAL	1 3 2 5 1 2 3 0 0 0 0 1 0	YDS 15 45 9 45 4 22 54 0 0 0 0 19 0	AVG. 15.0 15.0 4.5 9.0 4.0 11.0 18.0 0.0 0.0 0.0 19.0 0.0	LG 15 35 6 16 4 16 32 0 0 0 0 19 0	0 0 0 0 0 0 1 0 0 0 0 0 0 0
9/20 STL 9/24 @NYG 10/4 PHI 10/11 @ATL 10/18 @NYJ 10/25 TB 11/8 @NE 11/15 NO 11/22 @CAR 11/29 NYG 12/7 DAL 12/13 @CHI	6 6 5 7 3 5 5 4 2 3 3 5 5 5	YDS 74 23 64 55 51 28 55 70 10 43 35 54 52	AVG. 12.3 3.8 12.8 7.9 17.0 5.6 11.0 17.5 5.0 14.3 11.7 10.8 10.4	LG 22 6 19 14 21 12 21 36 7 17 16 23 19	0 1 0 1 0 1 0 0 0 0 0 0 0 0	9/20 STL 9/24 @NYG 10/4 PHI 10/11 @ATL 10/18 @NYJ 10/25 TB 11/8 @NE 11/15 NO 11/22 @CAR 11/29 NYG 12/7 DAL 12/13 @CHI	1 3 2 5 1 2 3 0 0 0 0 1	YDS 15 45 9 45 4 22 54 0 0 0 0 19 0 0 0	AVG. 15.0 15.0 4.5 9.0 4.0 11.0 18.0 0.0 0.0 0.0 0.0 0.0 0.0 0.0 0.0 0.0	LG 15 35 6 16 4 16 32 0 0 0 0 19 0 0 0	0 0 0 0 0 0 1 0 0 0 0 0 0 0 0
9/20 STL 9/24 @NYG 10/4 PHI 10/11 @ATL 10/18 @NYJ 10/25 TB 11/8 @NE 11/15 NO 11/22 @CAR 11/29 NYG 12/7 DAL	6 6 5 7 3 5 5 4 2 3 3 5 5 3	YDS 74 23 64 55 51 28 55 70 10 43 35 54	AVG. 12.3 3.8 12.8 7.9 17.0 5.6 11.0 17.5 5.0 14.3 11.7 10.8	LG 22 6 19 14 21 12 21 36 7 17 16 23	0 1 0 1 0 1 0 0 0 0 0 0 0 0 0 0	9/20 STL 9/24 @NYG 10/4 PHI 10/11 @ATL 10/18 @NYJ 10/25 TB 11/8 @NE 11/15 NO 11/22 @CAR 11/29 NYG 12/7 DAL	1 3 2 5 1 2 3 0 0 0 0 1 0	YDS 15 45 9 45 4 22 54 0 0 0 0 19 0	AVG. 15.0 15.0 4.5 9.0 4.0 11.0 18.0 0.0 0.0 0.0 19.0 0.0	LG 15 35 6 16 4 16 32 0 0 0 0 19 0	0 0 0 0 0 0 1 0 0 0 0 0 0 0
9/20 STL 9/24 @NYG 10/4 PHI 10/11 @ATL 10/18 @NYJ 10/25 TB 11/8 @NE 11/15 NO 11/22 @CAR 11/29 NYG 12/7 DAL 12/13 @CHI 12/20 BUF 12/26 @PHI	6 6 5 7 3 5 5 4 2 3 3 5 5 5	YDS 74 23 64 55 51 28 55 70 10 43 35 54 52	AVG. 12.3 3.8 12.8 7.9 17.0 5.6 11.0 17.5 5.0 14.3 11.7 10.8 10.4	LG 22 6 19 14 21 12 21 36 7 17 16 23 19	0 1 0 1 0 1 0 0 0 0 0 0 0 0 0 0 0 0	9/20 STL 9/24 @NYG 10/4 PHI 10/11 @ATL 10/18 @NYJ 10/25 TB 11/8 @NE 11/8 @NE 11/15 NO 11/22 @CAR 11/29 NYG 12/7 DAL 12/13 @CHI 12/20 BUF 12/26 @PHI	1 3 2 5 1 2 3 0 0 0 0 1 0 0 0	YDS 15 45 9 45 4 22 54 0 0 0 0 19 0 0 0	AVG. 15.0 15.0 4.5 9.0 4.0 11.0 18.0 0.0 0.0 0.0 0.0 0.0 0.0 0.0 0.0 0.0	LG 15 35 6 16 4 16 32 0 0 0 0 19 0 0 0	0 0 0 0 0 0 1 0 0 0 0 0 0 0 0
9/20 STL 9/24 @NYG 10/4 PHI 10/11 @ATL 10/18 @NYJ 10/25 TB 11/8 @NE 11/15 NO 11/22 @CAR 11/29 NYG 12/7 DAL 12/13 @CHI 12/20 BUF	6 6 5 7 3 5 5 4 2 3 3 5 5 5 3	YDS 74 23 64 55 51 28 55 70 10 43 35 54 52 34	AVG. 12.3 3.8 12.8 7.9 17.0 5.6 11.0 17.5 5.0 14.3 11.7 10.8 10.4 11.3	LG 22 6 19 14 21 12 21 36 7 17 16 23 19 18	0 1 0 1 0 1 0 0 0 0 0 0 0 0 0 0 1	9/20 STL 9/24 @NYG 10/4 PHI 10/11 @ATL 10/18 @NYJ 10/25 TB 11/8 @NE 11/15 NO 11/22 @CAR 11/29 NYG 12/7 DAL 12/13 @CHI 12/13 @CHI 12/20 BUF	1 3 2 5 1 2 3 0 0 0 0 1 0 0 1	YDS 15 45 9 45 4 22 54 0 0 0 19 0 0 13	AVG. 15.0 15.0 4.5 9.0 4.0 11.0 18.0 0.0 0.0 0.0 0.0 19.0 0.0 13.0	LG 15 35 6 16 4 16 32 0 0 0 0 19 0 0 13	0 0 0 0 0 0 1 0 0 0 0 0 0 0 0 0 0

_		8	6 Je'Ron Ham	m		_	11 DeSean Jackson				
	REC	YDS	AVG.	LG	TD		REC	YDS	AVG.	LG	TD
9/13 MIA			Practice Squad	1		9/13 MIA	0	0	0.0	0	0
9/20 STL			Practice Squad	1		9/20 STL			Inactive		
9/24 @NYG			Practice Squad	1		9/24 @NYG			Inactive		
10/4 PHI			Practice Squad	1		10/4 PHI			Inactive		
10/11 @ATL			Practice Squad	1		10/11 @ATL			Inactive		
10/18 @NYJ			Practice Squad	1		10/18 @NYJ			Inactive		
10/25 TB			Practice Squad	1		10/25 TB			Inactive		
11/8 @NE			Practice Squad	1		11/8 @NE	3	15	5.0	9	0
11/15 NO			Practice Squad	1		11/15 NO	2	44	22.0	42	0
11/22 @CAR			Practice Squad	1		11/22 @CAR	5	87	17.4	56t	1
11/29 NYG			Inactive			11/29 NYG	2	66	33.0	63t	1
12/7 DAL	0	0	0.0	0	0	12/7 DAL	6	80	13.3	28t	1
12/13 @CHI			Inactive			12/13 @CHI	2	43	21.5	29	0
12/20 BUF			Inactive			12/20 BUF	6	153	25.5	77t	1
12/26 @PHI			Inactive			12/26 @PHI	4	40	10.0	22	0
1/3 @DAL						1/3 @DAL					
TOTALS	0	0	0.0	0	0	TOTALS	30	528	17.6	77t	4

			31 Matt Jones	5		_		4	6 Alfred Mor	ris	
	REC	YDS	AVG.	LG	TD		REC	YDS	AVG.	LG	TD
9/13 MIA	0	0	0.0	0	0	9/13 MIA	0	0	0.0	0	0
9/20 STL	3	23	7.7	18	0	9/20 STL	2	13	6.5	9	0
9/24 @NYG	0	0	0.0	0	0	9/24 @NYG	0	0	0.0	0	0
10/4 PHI	0	0	0.0	0	0	10/4 PHI	2	3	1.5	2	0
10/11 @ATL	1	17	17.0	17	0	10/11 @ATL	0	0	0.0	0	0
10/18 @NYJ			Inactive			10/18 @NYJ	1	11	11.0	11	0
10/25 TB	3	22	7.3	12	0	10/25 TB	1	2	2.0	2	0
11/8 @NE	2	17	8.5	12	0	11/8 @NE	0	0	0.0	0	0
11/15 NO	3	131	43.7	78t	1	11/15 NO	3	14	4.7	7	0
11/22 @CAR	2	12	6.0	7	0	11/22 @CAR	0	0	0.0	0	0
11/29 NYG	1	45	45.0	45	0	11/29 NYG	1	12	12.0	12	0
12/7 DAL	1	5	5.0	5	0	12/7 DAL	0	0	0.0	0	0
12/13 @CHI	2	24	12.0	18	0	12/13 @CHI	0	0	0.0	0	0
12/20 BUF	1	8	8.0	8	0	12/20 BUF	0	0	0.0	0	0
12/26 @PHI		-	Inactive			12/26 @PHI	0	0	0.0	0	0
1/3 @DAL						1/3 @DAL					
TOTALS	19	304	16.0	78t	1	TOTALS	10	55	5.5	12	0

		85	Anthony Mc	Coy		_		8	36 Jordan Ree	d	
	REC	YDS	AVG.	LG	TD		REC	YDS	AVG.	LG	TD
9/13 MIA			Inactive			9/13 MIA	7	63	9.0	25	1
9/20 STL	0	0	0.0	0	0	9/20 STL	6	82	13.7	29	0
9/24 @NYG	0	0	0.0	0	0	9/24 @NYG	6	96	16.0	26	0
10/4 PHI	0	0	0.0	0	0	10/4 PHI	5	37	7.4	15	0
10/11 @ATL	0	0	0.0	0	0	10/11 @ATL			Inactive		
10/18 @NYJ	0	0	0.0	0	0	10/18 @NYJ			Inactive		
10/25 TB	0	0	0.0	0	0	10/25 TB	11	72	6.5	13	2
11/8 @NE			Inactive		•	11/8 @NE	3	18	6.0	9	1
11/15 NO			Inactive			11/15 NO	3	29	9.7	16t	2
11/22 @CAR			Inactive			11/22 @CAR	6	46	7.7	13	0
11/29 NYG			Not With Tean	n		11/29 NYG	8	98	12.3	26	0
12/7 DAL			Not With Tean	n		12/7 DAL	3	33	11.0	16	0
12/13 @CHI			Not With Tean	n		12/13 @CHI	9	120	13.3	32	1
12/20 BUF			Not With Team	n		12/20 BUF	7	84	12.0	24	2
12/26 @PHI			Not With Tean	n		12/26 @PHI	9	129	14.3	28	2
1/3 @DAL						1/3 @DAL					
TOTALS	0	0	0.0	0	0	TOTALS	83	907	10.9	32	11

_		12	2 Andre Robe	rts		_		1	9 Rashad Ros	SS	
	REC	YDS	AVG.	LG	TD		REC	YDS	AVG.	LG	TD
9/13 MIA	3	36	12.0	18	0	9/13 MIA			Inactive		
9/20 STL	1	0	0.0	0	0	9/20 STL	0	0	0.0	0	0
9/24 @NYG	1	18	18.0	18	0	9/24 @NYG	2	27	13.5	20	0
10/4 PHI		-	Inactive		-	10/4 PHI	1	43	43.0	43	0
10/11 @ATL	0	0	0.0	0	0	10/11 @ATL	0	0	0.0	0	0
10/18 @NYJ	1	6	6.0	6	0	10/18 @NYJ	1	16	16.0	16	0
10/25 TB	3	49	16.3	38	0	10/25 TB	0	0	0.0	0	0
11/8 @NE	2	26	13.0	18	0	11/8 @NE		-	Inactive		
11/15 NO			Inactive			11/15 NO	0	0	0.0	0	0
11/22 @CAR	0	0	0.0	0	0	11/22 @CAR		-	Inactive		
11/29 NYG	0	0	0.0	0	0	11/29 NYG	0	0	0.0	0	0
12/7 DAL			Inactive			12/7 DAL	0	0	0.0	0	0
12/13 @CHI			Inactive			12/13 @CHI	2	27	13.5	17	0
12/20 BUF			Inactive			12/20 BUF	0	0	0.0	0	0
12/26 @PHI]	Injured Reserv	e		12/26 @PHI	0	0	0.0	0	0
1/3 @DAL						1/3 @DAL					
TOTALS	11	135	12.3	38	0	TOTALS	6	113	18.8	43	0

					REC	EIVING					
		39	Pierre Thon	ias		_		25	Chris Thomp	son	
	REC	YDS	AVG.	LG	TD		REC	YDS	AVG.	LG	TD
9/13 MIA]	Not With Tear	n		9/13 MIA	0	0	0.0	0	0
9/20 STL]	Not With Tear	n		9/20 STL	1	10	10.0	10	0
9/24 @NYG]	Not With Tear	n		9/24 @NYG	8	57	7.1	26	1
10/4 PHI]	Not With Tear	n		10/4 PHI	2	24	12.0	19	0
10/11 @ATL]	Not With Tear	n		10/11 @ATL	6	33	5.5	14	0
10/18 @NYJ]	Not With Tear	n		10/18 @NYJ	6	26	4.3	13	0
10/25 TB]	Not With Tear	n		10/25 TB			Inactive		
11/8 @NE]	Not With Tear	n		11/8 @NE	2	21	10.5	13	0
11/15 NO]	Not With Tear	n		11/15 NO	1	23	23.0	23	0
11/22 @CAR]	Not With Tear	n		11/22 @CAR	3	7	2.3	6	0
11/29 NYG]	Not With Tear	n		11/29 NYG	1	9	9.0	9	0
12/7 DAL]	Not With Tear	n		12/7 DAL	4	18	4.5	9	0
12/13 @CHI	1	12	12.0	12	0	12/13 @CHI			Inactive		
12/20 BUF	0	0	0.0	0	0	12/20 BUF			Inactive		
12/26 @PHI	7	67	9.6	15	0	12/26 @PHI	1	12	12.0	12t	1
1/3 @DAL						1/3 @DAL					
TOTALS	8	79	9.9	15	0	TOTALS	35	240	6.9	26	2

		3	6 Darrel You	ng	
	REC	YDS	AVG.	LG	TD
9/13 MIA	1	0	0.0	0	0
9/20 STL	0	0	0.0	0	0
9/24 @NYG	0	0	0.0	0	0
10/4 PHI	0	0	0.0	0	0
10/11 @ATL	0	0	0.0	0	0
10/18 @NYJ	1	8	8.0	8	0
10/25 TB	0	0	0.0	0	0
11/8 @NE	0	0	0.0	0	0
11/15 NO	1	-1	-1.0	-1	0
11/22 @CAR	0	0	0.0	0	0
11/29 NYG	0	0	0.0	0	0
12/7 DAL	0	0	0.0	0	0
12/13 @CHI	1	2	2.0	2	0
12/20 BUF	1	6	6.0	6	0
12/26 @PHI	0	0	0.0	0	0
1/3 @DAL					
TOTALS	5	15	3.0	8	0

							DEF	ENS	IVE LINE								
			92	Chris Baker								64 K	Kedric Golston				
	TOT	SOLO	ASST.	SACKS/YDS	PD	INT.	FR	FF		TOT	SOLO	ASST.	SACKS/YDS	PD	INT.	FR	FF
9/13 MIA	4	2	2	0.5/2.5	0	0	0	0	9/13 MIA	0	0	0	0/0	0	0	0	0
9/20 STL	1	0	1	0/0	0	0	0	0	9/20 STL	0	0	0	0/0	0	0	0	0
9/24 @NYG	5	3	2	0/0	0	0	0	0	9/24 @NYG	0	0	0	0/0	0	0	0	0
10/4 PHI	3	1	1	2/15	0	0	0	0	10/4 PHI				Inactive	-	-	-	
10/11 @ATL	4	4	0	1/0	0	0	0	2	10/11 @ATL	0	0	0	0/0	0	0	0	0
10/18 @NYJ	5	2	2	0/0	0	0	0	0	10/18 @NYJ	2	0	2	0/0	0	0	0	0
10/25 TB	8	2	6	0/0	0	0	1	0	10/25 TB	0	0	0	0/0	0	0	0	0
11/8 @NE	7	5	2	0/0	0	0	0	0	11/8 @NE	1	0	1	0/0	0	0	0	0
11/15 NO	6	3	3	0.5/4.5	0	0	0	0	11/15 NO	3	1	2	0/0	0	0	0	0
11/22 @CAR	6	1	5	0/0	0	0	0	0	11/22 @CAR	1	0	1	0/0	0	0	0	0
11/29 NYG	1	1	0	1/6	0	0	0	0	11/29 NYG	0	0	0	0/0	0	0	0	0
12/7 DAL	3	3	0	0/0	0	0	0	1	12/7 DAL	1	0	1	0/0	0	0	0	0
12/13 @CHI	4	3	1	0/0	0	0	0	0	12/13 @CHI	0	0	0	0/0	0	0	0	0
12/20 BUF	1	0	1	0/0	0	0	0	0	12/20 BUF	0	0	0	0/0	0	0	0	0
12/26 @PHI	0	0	0	0/0	1	0	0	0	12/26 @PHI	0	0	0	0/0	0	0	0	0
1/3 @DAL									1/3 @DAL								
TOTALS	56	30	26	5/28	1	0	1	3	TOTALS	8	1	7	0/0	0	0	0	0

			97 J	ason Hatcher					_			99 Ricl	xy Jean Francois				
	ТОТ	SOLO	ASST.	SACKS/YDS	PD	INT.	FR	FF		TOT	SOLO	ASST.	SACKS/YDS	PD	INT.	FR	FF
9/13 MIA	4	2	2	1/1	1	0	0	1	9/13 MIA	0	0	0	0/0	0	0	0	0
9/20 STL	1	0	1	0/0	0	0	0	0	9/20 STL	1	1	0	0/0	0	0	0	0
9/24 @NYG	1	0	1	0/0	0	0	0	0	9/24 @NYG	3	0	3	0/0	0	0	0	0
10/4 PHI	1	1	0	0/0	1	0	0	0	10/4 PHI	1	0	1	0/0	0	0	0	0
10/11 @ATL	4	2	2	0/0	0	0	0	0	10/11 @ATL	1	0	1	0/0	0	0	0	0
10/18 @NYJ	2	1	1	0/0	0	0	0	0	10/18 @NYJ	2	2	0	0/0	0	0	0	0
10/25 TB	3	2	1	0/0	0	0	0	0	10/25 TB	2	0	2	0/0	0	0	0	0
11/8 @NE	0	0	0	0/0	0	0	0	0	11/8 @NE	4	3	1	0/0	0	0	0	0
11/15 NO	1	1	0	0/0	0	0	0	0	11/15 NO	2	1	1	0/0	0	0	0	0
11/22 @CAR	2	1	1	0/0	0	0	0	0	11/22 @CAR	4	2	2	0/0	0	0	0	0
11/29 NYG	1	1	0	0/0	0	0	0	0	11/29 NYG	2	0	2	0/0	0	0	0	0
12/7 DAL	2	2	0	0/0	0	0	0	1	12/7 DAL	1	1	0	0/0	1	0	0	0
12/13 @CHI	1	1	0	0/0	0	0	0	0	12/13 @CHI	0	0	0	0/0	0	0	0	0
12/20 BUF	4	3	1	1/9	0	0	0	0	12/20 BUF	2	1	1	1/3	0	0	0	0
12/26 @PHI	0	0	0	0/0	0	0	0	0	12/26 @PHI	5	3	2	1/7	0	0	0	0
1/3 @DAL									1/3 @DAL								
TOTALS	27	17	10	2/10	2	0	0	2	TOTALS	30	14	16	2/10	1	0	0	0

_			73 1	Frank Kearse						_			98 Ter	rance Knighton				
	TOT	SOLO	ASST.	SACKS/YDS	PD	INT.	FR	FI	F		ТОТ	SOLO	ASST.	SACKS/YDS	PD	INT.	FR	FF
9/13 MIA			No	ot With Team					ור	9/13 MIA	1	1	0	0/0	0	0	0	0
9/20 STL			No	ot With Team						9/20 STL	1	0	1	0/0	0	0	0	0
9/24 @NYG				Inactive						9/24 @NYG	6	1	5	0/0	0	0	0	0
10/4 PHI			No	ot With Team						10/4 PHI	1	0	1	0/0	0	0	0	0
10/11 @ATL				Inactive						10/11 @ATL	2	2	0	0/0	0	0	0	0
10/18 @NYJ	3	0	3	0/0	0	0	0	0	,	10/18 @NYJ	3	2	1	0/0	0	0	0	0
10/25 TB				Inactive	-	-	-	-		10/25 TB	2	2	0	0.5/4	0	0	0	0
11/8 @NE				Inactive						11/8 @NE				Inactive	-	-		
11/15 NO				Inactive						11/15 NO	1	0	1	0/0	0	0	0	0
11/22 @CAR				Inactive						11/22 @CAR	3	0	3	0/0	0	0	0	0
11/29 NYG				Inactive						11/29 NYG	2	1	1	0/0	0	0	0	0
12/7 DAL				Inactive						12/7 DAL	1	0	1	0/0	0	0	0	0
12/13 @CHI	0	0	0	0/0	0	0	0	0	,	12/13 @CHI	2	1	1	1/7	0	0	0	0
12/20 BUF	0	0	0	0/0	0	0	0	0	,	12/20 BUF	2	2	0	0/0	0	0	0	0
12/26 @PHI		-		Inactive						12/26 @PHI	2	2	0	0/0	0	0	0	0
1/3 @DAL										1/3 @DAL								
TOTALS	3	0	3	0	0	0	0	0	,	TOTALS	29	14	15	1.5/11	0	0	0	0

DEFENSIVE LINE

			90 \$	Stephen Paea				
	ТОТ	SOLO	ASST.	SACKS/YDS	PD	INT.	FR	FF
9/13 MIA	0	0	0	0/0	0	0	0	0
9/20 STL	2	1	1	0/0	0	0	0	0
9/24 @NYG	4	3	1	0/0	0	0	0	0
10/4 PHI	2	0	2	0/0	0	0	0	0
10/11 @ATL	1	1	0	0/0	0	0	0	0
10/18 @NYJ			D	id Not Play	-	-	-	
10/25 TB	1	1	0	0.5/4	0	0	0	0
11/8 @NE	3	2	1	0/0	0	0	0	1
11/15 NO	3	1	2	1/8	0	0	0	0
11/22 @CAR	7	5	2	0/0	0	0	0	0
11/29 NYG	1	1	0	0/0	0	0	0	0
12/7 DAL	0	0	0	0/0	0	0	0	0
12/13 @CHI			Inj	ured Reserve			_	
12/20 BUF			Inj	ured Reserve				
12/26 @PHI			Inj	ured Reserve				
1/3 @DAL								
TOTALS	24	15	9	1.5/12	0	0	0	1

							LII	NEB/	ACKERS								
			96 E	Iouston Bates								51 V	Will Compton				
	TOT	SOLO	ASST.	SACKS/YDS	PD	INT.	FR	FF		TOT	SOLO	ASST.	SACKS/YDS	PD	INT.	FR	FF
9/13 MIA	0	0	0	0/0	0	0	0	0	9/13 MIA	0	0	0	0/0	0	0	0	0
9/20 STL			Pr	actice Squad		-	-		9/20 STL	3	2	1	0/0	0	0	0	0
9/24 @NYG			Pr	actice Squad					9/24 @NYG	14	6	8	0/0	0	0	0	0
10/4 PHI			Pra	actice Squad					10/4 PHI	8	5	3	0/0	0	0	0	0
10/11 @ATL			Pr	actice Squad					10/11 @ATL	2	1	1	0/0	0	0	1	0
10/18 @NYJ			Pra	actice Squad					10/18 @NYJ	2	1	1	0/0	0	0	0	0
10/25 TB			Pr	actice Squad					10/25 TB	8	3	5	0/0	0	0	0	0
11/8 @NE	0	0	0	0/0	0	0	0	0	11/8 @NE	10	3	7	0/0	0	0	0	0
11/15 NO	0	0	0	0/0	0	0	0	0	11/15 NO	9	3	6	0/0	1	0	0	0
11/22 @CAR	0	0	0	0/0	0	0	0	0	11/22 @CAR	13	6	7	0/0	1	0	0	0
11/29 NYG	0	0	0	0/0	0	0	0	0	11/29 NYG	11	6	5	0/0	1	0	0	0
12/7 DAL	1	1	0	0/0	0	0	0	0	12/7 DAL	8	4	4	0/0	0	0	0	0
12/13 @CHI	0	0	0	0/0	0	0	0	0	12/13 @CHI	9	4	5	0/0	1	0	0	0
12/20 BUF	1	0	1	0/0	0	0	0	0	12/20 BUF	7	5	2	0/0	1	0	0	0
12/26 @PHI	0	0	0	0/0	0	0	0	0	12/26 @PHI	9	9	4	1/7	0	0	0	0
1/3 @DAL									1/3 @DAL								
TOTALS	2	1	1	0/0	0	0	0	0	TOTALS	117	58	59	1/7	5	0	1	0

	_		54 N	Mason Foster					_	_		53 Ja	ickson Jeffcoat				
	TOT	SOLO	ASST.	SACKS/YDS	PD	INT.	FR	FF		TOT	SOLO	ASST.	SACKS/YDS	PD	INT.	FR	FF
9/13 MIA			No	t With Team					9/13 MIA				Inactive				
9/20 STL			No	t With Team					9/20 STL	0	0	0	0/0	0	0	0	0
9/24 @NYG			No	t With Team					9/24 @NYG	0	0	0	0/0	0	0	0	0
10/4 PHI	0	0	0	0/0	0	0	0	0	10/4 PHI	0	0	0	0/0	0	0	0	0
10/11 @ATL	0	0	0	0/0	0	0	0	0	10/11 @ATL	0	0	0	0/0	0	0	0	0
10/18 @NYJ	0	0	0	0/0	0	0	0	0	10/18 @NYJ	0	0	0	0/0	0	0	0	0
10/25 TB	0	0	0	0/0	0	0	0	0	10/25 TB	2	1	1	0/0	0	0	0	1
11/8 @NE	0	0	0	0/0	0	0	0	0	11/8 @NE		_	Inj	ured Reserve	-	-		
11/15 NO	1	1	0	0/0	0	0	0	0	11/15 NO			Inj	ured Reserve				
11/22 @CAR	1	0	1	0/0	0	0	0	0	11/22 @CAR			Inj	ured Reserve				
11/29 NYG	0	0	0	0/0	0	0	0	0	11/29 NYG			Inj	ured Reserve				
12/7 DAL	8	4	4	0/0	0	0	1	1	12/7 DAL			Inj	ured Reserve				
12/13 @CHI	9	4	5	0/0	0	0	0	0	12/13 @CHI			Inj	ured Reserve				
12/20 BUF	7	4	3	0/0	0	0	0	0	12/20 BUF			Inj	ured Reserve				
12/26 @PHI	12	8	4	0/0	0	0	0	0	12/26 @PHI			Inj	ured Reserve				
1/3 @DAL									1/3 @DAL								
TOTALS	38	21	17	0/0	0	0	1	1	TOTALS	2	1	1	0/0	0	0	0	1

_			91 R	yan Kerrigan								93 T	rent Murphy				
	TOT	SOLO	ASST.	SACKS/YDS	PD	INT.	FR	FF		TOT	SOLO	ASST.	SACKS/YDS	PD	INT.	FR	FF
9/13 MIA	3	3	0	0.5/2.5	1	0	0	0	9/13 MIA	3	2	1	0/0	0	0	0	0
9/20 STL	4	2	2	0/0	0	0	0	1	9/20 STL	2	1	1	0/0	0	0	0	0
9/24 @NYG	1	1	0	0/0	1	0	0	0	9/24 @NYG	5	1	4	0/0	0	0	0	0
10/4 PHI	6	3	3	1/6	0	0	0	0	10/4 PHI	3	2	1	1/7	0	0	1	0
10/11 @ATL	9	7	2	2/12	0	0	0	0	10/11 @ATL	4	2	2	0/0	0	0	0	0
10/18 @NYJ	3	1	2	0/0	0	0	0	0	10/18 @NYJ	2	0	2	0/0	0	0	0	0
10/25 TB	1	1	0	0/0	0	0	0	0	10/25 TB	2	1	1	0/0	0	0	0	0
11/8 @NE	2	1	1	0/0	0	0	0	0	11/8 @NE	5	1	4	0/0	0	0	0	0
11/15 NO	5	3	2	0/0	0	0	0	0	11/15 NO	6	4	2	0.5/4.5	0	0	0	0
11/22 @CAR	3	3	0	1/12	0	0	0	0	11/22 @CAR	5	2	3	0/0	0	0	0	0
11/29 NYG	7	6	1	2/16	1	0	0	0	11/29 NYG	0	0	0	0/0	0	0	0	0
12/7 DAL	4	3	1	0/0	2	0	0	0	12/7 DAL	3	3	0	1/2	0	0	0	0
12/13 @CHI	7	5	2	1/8	0	0	0	0	12/13 @CHI	2	2	0	1/10	0	0	1	1
12/20 BUF	4	3	1	1/6	0	0	0	1	12/20 BUF	2	1	1	0/0	0	0	0	0
12/26 @PHI	4	2	2	0/0	0	0	0	0	12/26 @PHI	0	0	0	0/0	0	0	0	0
1/3 @DAL									1/3 @DAL								
TOTALS	63	44	19	8.5/62.5	5	0	0	2	TOTALS	44	22	22	3.5/23.5	0	0	2	1

							LI	NEB	ACKERS								
			59 Tei	rance Plummer								56 P	erry Riley, Jr.				
	TOT	SOLO	ASST.	SACKS/YDS	PD	INT.	FR	FF		TOT	SOLO	ASST.	SACKS/YDS	PD	INT.	FR	FF
9/13 MIA			Pr	actice Squad					9/13 MIA	6	1	5	0/0	0	0	0	0
9/20 STL	0	0	0	0/0	0	0	0	0	9/20 STL	4	2	2	0/0	0	0	0	0
9/24 @NYG	0	0	0	0/0	0	0	0	0	9/24 @NYG				Inactive		-		
10/4 PHI	0	0	0	0/0	0	0	0	0	10/4 PHI				Inactive				
10/11 @ATL		-	No	ot With Team	_			-	10/11 @ATL	6	5	1	0/0	0	0	0	0
10/18 @NYJ			No	ot With Team					10/18 @NYJ	10	3	7	0/0	0	0	0	0
10/25 TB			No	ot With Team					10/25 TB	2	1	1	0/0	0	0	0	0
11/8 @NE			No	ot With Team					11/8 @NE	1	0	1	0/0	0	0	0	0
11/15 NO			No	ot With Team					11/15 NO	7	4	3	0/0	2	1	0	0
11/22 @CAR			No	ot With Team					11/22 @CAR	12	8	4	0/0	0	0	0	0
11/29 NYG			No	ot With Team					11/29 NYG	8	3	5	0/0	1	1	0	0
12/7 DAL			No	ot With Team					12/7 DAL		-	-	Inactive		-		
12/13 @CHI			No	ot With Team					12/13 @CHI				Inactive				
12/20 BUF			No	ot With Team					12/20 BUF				Inactive				
12/26 @PHI			No	ot With Team					12/26 @PHI				Inactive				
1/3 @DAL									1/3 @DAL								
TOTALS	0	0	0	0/0	0	0	0	0	TOTALS	56	27	29	0/0	3	2	0	0
			52 Ke	enan Robinson	-	_		-	-		-	-	Preston Smith		-		_
-	TOT	SOLO	ASST.	SACKS/YDS	PD	INT.	FR	FF		TOT	SOLO	ASST.	SACKS/YDS	PD	INT.	FR	FF
9/13 MIA	7	4	3	0/0	1	0	0	0	9/13 MIA	2	2	0	1/38	0	0	1	1
9/20 STL	6	4	2	0/0	0	0	0	0	9/20 STL	0	0	0	0/0	1	0	0	0

TOTALS	69	42	27	0/0	3	1	1	0	TOTALS	40	30	10	7/73	2	0	1	2
1/3 @DAL									1/3 @DAL								
12/26 @PHI	1	0	1	0/0	1	0	0	0	12/26 @PHI	7	6	1	3/13	0	0	0	1
12/20 BUF	0	0	0	0/0	0	0	0	0	12/20 BUF	5	3	2	1/5	0	0	0	0
12/13 @CHI	0	0	0	0/0	0	0	0	0	12/13 @CHI	2	2	0	0/0	0	0	0	0
12/7 DAL			D	id Not Play					12/7 DAL	1	1	0	0/0	0	0	0	0
11/29 NYG				Inactive					11/29 NYG	4	3	1	0/0	1	0	0	0
11/22 @CAR				Inactive					11/22 @CAR	3	3	0	1/8	0	0	0	0
11/15 NO				Inactive				-	11/15 NO	1	0	1	0/0	0	0	0	0
11/8 @NE	9	6	3	0/0	1	1	0	0	11/8 @NE	2	1	1	0/0	0	0	0	0
10/25 TB	7	4	3	0/0	0	0	0	0	10/25 TB	5	2	3	0/0	0	0	0	0
10/18 @NYJ	12	9	3	0/0	0	0	0	0	10/18 @NYJ	1	1	0	0/0	0	0	0	0
10/11 @ATL	4	2	2	0/0	0	0	0	0	10/11 @ATL	2	2	0	0/0	0	0	0	0
10/4 PHI	5	4	1	0/0	0	0	1	0	10/4 PHI	5	4	1	1/9	0	0	0	0
9/24 @NYG	18	9	9	0/0	0	0	0	0	9/24 @NYG	0	0	0	0/0	0	0	0	0
9/20 STL	6	4	2	0/0	0	0	0	0	9/20 STL	0	0	0	0/0	1	0	0	0
9/13 WIA	/	4	3	0/0	1	0	0	0	9/15 WIIA	2	2	0	1/30	0	0	1	1

			50 M	artrell Spaight										
	ТОТ	SOLO	ASST.	SACKS/YDS	PD	INT.	FR	FF						
9/13 MIA	0	0	0	0	0	0	0	0						
9/20 STL		-	-	Inactive	-	-	-							
9/24 @NYG			Inj	ured Reserve										
10/4 PHI			Inj	ured Reserve										
10/11 @ATL			Inj	ured Reserve										
10/18 @NYJ	Injured Reserve Injured Reserve													
10/25 TB	Injured Reserve													
11/8 @NE	Injured Reserve													
11/15 NO			Inj	ured Reserve										
11/22 @CAR			Inj	ured Reserve										
11/29 NYG			Inj	ured Reserve										
12/7 DAL			Inj	ured Reserve										
12/13 @CHI			Inj	ured Reserve										
12/20 BUF			Inj	ured Reserve										
12/26 @PHI			Inj	ured Reserve										
1/3 @DAL														
TOTALS	0	0	0	0/0	0	0	0	0						

						Ι	DEFI	ENSI	VE BACKS								
_			39 D	avid Amerson								41 V	Vill Blackmon				
	TOT	SOLO	ASST.	SACKS/YDS	PD	INT.	FR	FF		TOT	SOLO	ASST.	SACKS/YDS	PD	INT.	FR	FF
9/13 MIA	3	2	1	0/0	1	0	0	0	9/13 MIA			No	ot With Team				
9/20 STL	0	0	0	0/0	0	0	0	0	9/20 STL	0	0	0	0/0	0	0	0	0
9/24 @NYG			No	t With Team				_	9/24 @NYG	4	3	1	0/0	0	0	0	0
10/4 PHI			No	t With Team					10/4 PHI	1	1	0	0/0	0	0	0	0
10/11 @ATL			No	t With Team					10/11 @ATL	6	5	1	0/0	2	0	1	0
10/18 @NYJ			No	t With Team					10/18 @NYJ	2	1	1	0/0	0	0	0	0
10/25 TB			No	t With Team					10/25 TB	2	2	0	0/0	1	0	0	0
11/8 @NE			No	t With Team					11/8 @NE	8	3	5	0/0	1	0	1	1
11/15 NO			No	t With Team					11/15 NO	3	2	1	0/0	0	0	0	0
11/22 @CAR			No	t With Team					11/22 @CAR	2	2	0	0/0	1	0	0	0
11/29 NYG			No	t With Team					11/29 NYG	5	3	2	0/0	4	1	0	0
12/7 DAL			No	t With Team					12/7 DAL	3	2	1	0/0	0	0	0	1
12/13 @CHI			No	t With Team					12/13 @CHI	3	2	1	0/0	0	0	0	0
12/20 BUF			No	t With Team					12/20 BUF	6	5	1	1/0	0	0	0	0
12/26 @PHI			No	t With Team					12/26 @PHI	5	3	2	0/0	0	0	0	0
1/3 @DAL									1/3 @DAL								
TOTALS	3	2	1	0/0	1	0	0	0	TOTALS	50	34	16	1/0	9	1	2	2

			26 Ba	shaud Breeland								29 (Chris Culliver				
	TOT	SOLO	ASST.	SACKS/YDS	PD	INT.	FR	FF		ТОТ	SOLO	ASST.	SACKS/YDS	PD	INT.	FR	FF
9/13 MIA			Reserve	e/Suspsended List					9/13 MIA	1	0	1	0/0	1	0	0	0
9/20 STL	1	1	0	0/0	0	0	0	0	9/20 STL		-	Reserv	e/Suspended List	-	-		
9/24 @NYG	2	1	1	0/0	1	0	0	0	9/24 @NYG	4	3	1	0/0	0	0	0	0
10/4 PHI	5	4	1	0/0	1	0	0	0	10/4 PHI	1	1	0	0/0	0	0	0	0
10/11 @ATL	11	7	4	0/0	4	1	0	0	10/11 @ATL				Inactive	-			
10/18 @NYJ	4	3	1	0/0	2	1	2	1	10/18 @NYJ				Inactive				
10/25 TB	13	8	5	0/0	0	0	0	0	10/25 TB				Inactive				
11/8 @NE	3	2	1	0/0	0	0	0	0	11/8 @NE	2	2	0	0/0	0	0	0	0
11/15 NO	9	6	3	0/0	0	0	0	1	11/15 NO	3	2	1	0/0	0	0	0	0
11/22 @CAR	11	8	3	0/0	0	0	0	0	11/22 @CAR	5	5	0	0/0	0	0	0	0
11/29 NYG	5	4	1	0/0	4	0	0	0	11/29 NYG		-	Inj	ured Reserve	-	-	-	
12/7 DAL	6	4	2	0/0	1	0	0	0	12/7 DAL			Inj	ured Reserve				
12/13 @CHI	7	4	3	0/0	1	0	0	0	12/13 @CHI			Inj	ured Reserve				
12/20 BUF	5	4	1	0/0	0	0	0	0	12/20 BUF			Inj	ured Reserve				
12/26 @PHI	3	3	0	0/0	1	0	0	1	12/26 @PHI			Inj	ured Reserve				
1/3 @DAL									1/3 @DAL								
TOTALS	85	59	26	0/0	15	2	2	3	TOTALS	16	13	3	0/0	1	0	0	0

_	Practice Squad 4 @NYG Practice Squad 4 @NYG Practice Squad 4 PHI 0 0 0 0/0 0 0 11 @ATL 0 0 0 0 0/0 0 0 0 11 @ATL 0 0 0 0 0 0 0 0 11 @ATL 0 0 0 0 0 0 0 0 11 @ATL 0 0 0 0 0 0 0 0 25 TB 0											22 De	shazor Everett				
	ТОТ	SOLO	ASST.	SACKS/YDS	PD	INT.	FR	FF		TOT	SOLO	ASST.	SACKS/YDS	PD	INT.	FR	FF
9/13 MIA			Pra	actice Squad					9/13 MIA			Pra	actice Squad				
9/20 STL			Pr	actice Squad					9/20 STL			Pr	actice Squad				
9/24 @NYG			Pra	actice Squad					9/24 @NYG			Pra	actice Squad				
10/4 PHI	0	0	0	0/0	0	0	0	0	10/4 PHI	0	0	0	0/0	0	0	0	0
10/11 @ATL	0	0	0	0/0	0	0	0	0	10/11 @ATL	0	0	0	0/0	0	0	0	0
10/18 @NYJ	$\begin{array}{c ccccccccccccccccccccccccccccccccccc$							0	10/18 @NYJ	0	0	0	0/0	0	0	0	0
10/25 TB								0	10/25 TB	0	0	0	0/0	0	0	0	0
11/8 @NE	0								11/8 @NE	0	0	0	0/0	0	0	0	0
11/15 NO				Inactive					11/15 NO	3	2	1	0/0	0	0	0	0
11/22 @CAR	0	0	0	0/0	0	0	0	0	11/22 @CAR	0	0	0	0/0	0	0	0	0
11/29 NYG	3	3	0	0/0	2	1	0	0	11/29 NYG				Inactive	-			
12/7 DAL	2	2	0	0/0	0	0	0	0	12/7 DAL				Inactive				
12/13 @CHI	2	2	0	0/0	0	0	0	0	12/13 @CHI	0	0	0	0/0	0	0	0	0
12/20 BUF	5	3	2	0/0	1	0	0	0	12/20 BUF	0	0	0	0/0	0	0	0	0
12/26 @PHI	2	2	0	0/0	1	0	0	0	12/26 @PHI	0	0	0	0/0	0	0	0	0
1/3 @DAL									1/3 @DAL								
TOTALS	15	12	3	0/0	5	1	0	0	TOTALS	3	2	1	0/0	0	0	0	0

							DEFI	ENSI	VE BACKS								
			38 Da	ashon Goldson								23 E	DeAngelo Hall				
	ТОТ	SOLO	ASST.	SACKS/YDS	PD	INT.	FR	FF		ТОТ	SOLO	ASST.	SACKS/YDS	PD	INT.	FR	FF
9/13 MIA	7	6	1	0/0	1	0	0	9/13 MIA	8	6	2	0/0	0	0	0	0	
9/20 STL	1	1	0	0/0	0	0	0	0	9/20 STL	4	3	1	0/0	0	0	0	0
9/24 @NYG	11	7	4	0/0	0	0	0	0	9/24 @NYG	5	3	2	0/0	0	0	0	0
10/4 PHI	3	2	1	0/0	0	0	0	10/4 PHI				Inactive	-	-			
10/11 @ATL	14	9	5	0/0	0	0	0	0	10/11 @ATL				Inactive				
10/18 @NYJ	17	10	7	0/0	1	0	0	0	10/18 @NYJ				Inactive				
10/25 TB	14	6	8	0/0	1	0	0	0	10/25 TB				Inactive				
11/8 @NE	TL 14 9 5 0/0 0 0 0 0 10/11 @ATL Inactive YJ 17 10 7 0/0 1 0 0 0 10/11 @ATL Inactive 14 6 8 0/0 1 0 0 0 10/25 TB Inactive 12 8 4 0/0 0 0 0 11/8 @NE Inactive																
11/15 NO	6	6	0	0/0	1	1	0	0	11/15 NO	3	2	1	0/0	1	0	0	0
11/22 @CAR	8	3	5	0/0	0	0	0	0	11/22 @CAR	0	0	0	0/0	0	0	0	0
11/29 NYG	7	3	4	0/0	0	0	0	0	11/29 NYG	5	5	0	0/0	0	0	0	0
12/7 DAL	9	4	5	0/0	0	0	1	1	12/7 DAL	6	3	3	0/0	0	0	0	0
12/13 @CHI	8	5	3	0/0	0	0	0	0	12/13 @CHI	8	6	2	0/0	0	0	0	0
12/20 BUF	9	6	3	0/0	0	0	0	0	12/20 BUF	11	10	1	0/0	1	0	0	0
12/26 @PHI	13	9	4	0/0	0	0	1	0	12/26 @PHI	5	4	1	0/0	0	0	1	1
1/3 @DAL									1/3 @DAL								
TOTALS	139	85	54	0/0	4	1	2	1	TOTALS	55	42	13	0/0	2	0	1	1

	_		30 K	yshoen Jarrett					_	_		24 D	uke Ihenacho				
	TOT	SOLO	ASST.	SACKS/YDS	PD	INT.	FR	FF		ТОТ	SOLO	ASST.	SACKS/YDS	PD	INT.	FR	FF
9/13 MIA	0	0	0	0/0	0	0	0	0	9/13 MIA	3	1	2	0	0	0	0	0
9/20 STL	2	1	1	0/0	0	0	0	0	9/20 STL			Inj	ured Reserve	-	-		
9/24 @NYG	0	0	0	0/0	0	0	0	0	9/24 @NYG			Inj	ured Reserve				
10/4 PHI	5	5	0	0/0	1	0	0	0	10/4 PHI			Inj	ured Reserve				
10/11 @ATL	3	3	0	0/0	1	0	0	0	10/11 @ATL			Inj	ured Reserve				
10/18 @NYJ	7	6	1	0/0	0	0	0	1	10/18 @NYJ	@NYJ Injured Reserve							
10/25 TB	1	0	1	0/0	0	0	0	0	10/25 TB								
11/8 @NE	8	4	4	0/0	0	0	0	0	11/8 @NE			Inj	ured Reserve				
11/15 NO	5	3	2	0/0	0	0	0	0	11/15 NO			Inj	ured Reserve				
11/22 @CAR	4	2	2	0/0	0	0	0	0	11/22 @CAR			Inj	ured Reserve				
11/29 NYG	2	1	1	0/0	0	0	0	0	11/29 NYG			Inj	ured Reserve				
12/7 DAL	5	1	4	0/0	0	0	0	0	12/7 DAL			Inj	ured Reserve				
12/13 @CHI	2	2	0	0/0	0	0	0	0	12/13 @CHI			Inj	ured Reserve				
12/20 BUF	6	4	2	0/0	0	0	0	0	12/20 BUF	, , , , , , , , , ,							
12/26 @PHI	9	6	3	0/0	0	0	0	0	12/26 @PHI	, , , , , , , , , , , , , , , , , , ,							
1/3 @DAL									1/3 @DAL								
TOTALS	59	38	21	0/0	2	0	0	1	TOTALS	3	1	2	0	0	0	0	0

_			20 J	eron Johnson								35 Da	shaun Phillips				
	TOT	SOLO	ASST.	SACKS/YDS	PD	INT.	FR	FF		TOT	SOLO	ASST.	SACKS/YDS	PD	INT.	FR	FF
9/13 MIA	1	0	1	0/0	0	0	0	0	9/13 MIA			Pra	actice Squad				
9/20 STL	0	0	0	0/0	0	0	0	0	9/20 STL			Pr	actice Squad				
9/24 @NYG	0	0	0	0/0	0	0	0	0	9/24 @NYG			Pra	actice Squad				
10/4 PHI	0	0	0	0/0	0	0	0	0	10/4 PHI			Pra	actice Squad				
10/11 @ATL	1	0	1	0/0	0	0	0	0	10/11 @ATL			Pr	actice Squad				
10/18 @NYJ	2	0	2	0/0	0	0	0	0	10/18 @NYJ			Pr	actice Squad				
10/25 TB	0	0	0	0/0	0	0	0	0	10/25 TB			Pr	actice Squad				
11/8 @NE	9	6	3	0/0	0	0	0	0	11/8 @NE			Pr	actice Squad				
11/15 NO	3	0	3	0/0	0	0	0	0	11/15 NO			Pr	actice Squad				
11/22 @CAR	5	3	2	0/0	0	0	0	0	11/22 @CAR			Pr	actice Squad				
11/29 NYG	0	0	0	0/0	0	0	0	0	11/29 NYG	0	0	0	0/0	0	0	0	0
12/7 DAL	0	0	0	0/0	0	0	0	0	12/7 DAL	0	0	0	0/0	0	0	0	0
12/13 @CHI				Inactive		-			12/13 @CHI	0	0	0	0/0	0	0	0	0
12/20 BUF				Inactive					12/20 BUF	0	0	0	0/0	0	0	0	0
12/26 @PHI	0	0	0	0/0	0	0	0	0	12/26 @PHI	0	0	0	0/0	0	0	0	0
1/3 @DAL									1/3 @DAL								
TOTALS	21	9	12	0/0	0	0	0	0	TOTALS	0	0	0	0/0	0	0	0	0

							DEF	EN	ISIV	VE BACKS								
			35 .	Justin Rogers									34 Tr	enton Robinson				
	ТОТ	SOLO	ASST.	SACKS/YDS	PD	INT.	FF	S I	FF		TOT	SOLO	ASST.	SACKS/YDS	PD	INT.	FR	FF
9/13 MIA	3	1	2	0/0	0	0	0		0	9/13 MIA	10	5	5	0/0	0	0	0	0
9/20 STL		-	-	Inactive	-	-	-	-		9/20 STL	7	6	1	0/0	0	0	0	0
9/24 @NYG				Inactive						9/24 @NYG	7	3	4	0/0	0	0	0	0
10/4 PHI			Inj	ured Reserve						10/4 PHI	3	1	2	0/0	0	0	0	0
10/11 @ATL			No	ot With Team						10/11 @ATL	10	7	3	0/0	1	1	0	0
10/18 @NYJ			No	ot With Team						10/18 @NYJ	9	7	2	0/0	0	0	0	0
10/25 TB			No	ot With Team						10/25 TB	9	5	4	0/0	0	0	0	0
11/8 @NE			No	ot With Team						11/8 @NE	4	4	0	0/0	0	0	0	0
11/15 NO			No	ot With Team						11/15 NO	0	0	0	0/0	0	0	0	0
11/22 @CAR			No	ot With Team						11/22 @CAR		-	-	Inactive	-	-	-	
11/29 NYG			No	ot With Team						11/29 NYG				Inactive				
12/7 DAL			No	ot With Team						12/7 DAL			No	ot With Team				
12/13 @CHI			No	ot With Team						12/13 @CHI			No	ot With Team				
12/20 BUF			No	ot With Team						12/20 BUF			No	ot With Team				
12/26 @PHI			No	ot With Team						12/26 @PHI			No	ot With Team				
1/3 @DAL										1/3 @DAL								
TOTALS	3	1	2	0/0	0	0	0		0	TOTALS	59	38	21	0/0	1	1	0	0

						KICKOFI	F RETURNS						
			80 Jamison	n Crowder			_			11 DeSea	n Jackson		
	AIA 0 0 0.0 0.0 0 0 GTL 0 0 0.0 0 0 0 @NYG 0 0 0.0 0 0 0 @NYG 0 0 0.0 0 0 0 @ATL 0 0 0.0 0 0 0 @NYJ 0 0 0.0 0 0 0 @NE 0 0 0.0 0 0 0 MO 0 0 0.0 0 0 0 @CAR 1 13 13.0 0 13 NYG 0 0 0.0 0 0 @CHI <td< th=""><th>LG</th><th>TD</th><th></th><th>NO.</th><th>YDS</th><th>AVG.</th><th>FC</th><th>LG</th><th>TD</th></td<>				LG	TD		NO.	YDS	AVG.	FC	LG	TD
9/13 MIA	NO. YDS AVG. FC LG 3 MIA 0 0.0 0.0 0 0 0 STL 0 0.0 0.0 0 0 0 0 STL 0 0.0 0.0 0 0 0 4 @NYG 0 0 0.0 0 0 0 4 @NYG 0 0 0.0 0 0 0 0 4 @NYG 0 0 0.0 0 0 0 0 4 PHI 0 0 0.0 0.0 0 0 0 11 @ATL 0 0 0.0 0.0 0 0 0 15 @NYJ 0 0 0.0 0.0 0 0 0 25 TB 0 0 0.0 0.0 0 0 0 15 NO 0 0 0.0 0.0 0 0 0 20 PNG 0			0	9/13 MIA	0	0	0.0	0	0	0		
9/20 STL	NO. YDS AVG. FC L MIA 0 0 0.0 0 0 STL 0 0 0.0 0 0 0 @NYG 0 0 0.0 0 0 0 0 @NYG 0 0 0.0 0 0 0 0 PHI 0 0 0.0 0 0 0 0 @ATL 0 0 0.0 0 0 0 0 @ATL 0 0 0.0 0 0 0 0 TB 0 0 0.0 0 0 0 0 @NO 0 0 0.0 0 0 0 0 0 @NO 0 0 0.0 0 0 0 0 @NO 0 0 0.0 0 0 0 0 @NO				0	0	9/20 STL		-	Inac	ctive	-	
9/24 @NYG	0	0	0.0	0	0	0	9/24 @NYG			Inac	ctive		
10/4 PHI	0	0	0.0	0	0	0	10/4 PHI			Inac	ctive		
10/11 @ATL	0	0	0.0	0	0	0	10/11 @ATL			Inac	ctive		
10/18 @NYJ	0 0 0.0 0 ATL 0 0 0.0 0 NYJ 0 0 0.0 0 8 0 0 0.0 0 E 0 0 0.0 0						10/18 @NYJ			Inac	ctive		
10/25 TB	0	0	0.0	0	0	0	10/25 TB			Inac	ctive		
11/8 @NE	0	0	0.0	0	0	0	11/8 @NE	0	0	0.0	0	0	0
11/15 NO	0	0	0.0	0	0	0	11/15 NO	0	0	0.0	0	0	0
11/22 @CAR	1	13	13.0	0	13	0	11/22 @CAR	0	0	0.0	0	0	0
11/29 NYG	0	0	0.0	0	0	0	11/29 NYG	0	0	0.0	0	0	0
12/7 DAL	0	0	0.0	0	6	0	12/7 DAL	1	8	8.0	0	8	0
12/13 @CHI	0	0	0.0	0	0	0	12/13 @CHI	0	0	0.0	0	0	0
12/20 BUF	0	0	0.0	0	0	0	12/20 BUF	0	0	0.0	0	0	0
12/26 @PHI	0	0	0.0	0	0	0	12/26 @PHI	0	0	0.0	0	0	0
1/3 @DAL							1/3 @DAL						
NO. YDS AVG. FC LG 0/13 MIA 0 0 0.0 0 0 0 0/20 STL 0 0 0.0 0 0 0 0 0/24 @NYG 0 0 0.0 0 0 0 0 0/24 @NYG 0 0 0.0 0 0 0 0 10/4 PHI 0 0 0.0 0 0 0 0 10/11 @ATL 0 0 0.0 0 0 0 0 10/15 @NYJ 0 0 0.0 0 0 0 0 10/25 TB 0 0 0.0 0 0 0 1 11/8 @NE 0 0 0.0 0 0 13 1 11/22 @CAR 1 13 13.0 0 13 1 11/29 NYG 0 0 0.0 0 0 1<			0	TOTALS	1	8	8.0	0	8	0			

	_		12 Andre	e Roberts			_			19 Rash	ad Ross		
	NO.	YDS	AVG.	FC	LG	TD		NO.	YDS	AVG.	FC	LG	TD
9/13 MIA	0	0	0.0	0	0	0	9/13 MIA			Practice	e Squad		
9/20 STL	0	0	0.0	0	0	0	9/20 STL	1	23	23.0	0	23	0
9/24 @NYG	0	0	0.0	0	0	0	9/24 @NYG	4	158	39.5	0	101t	1
10/4 PHI			Inac	ctive		-	10/4 PHI	1	22	22.0	0	22	0
10/11 @ATL	0						10/11 @ATL	2	53	26.5	0	27	0
10/18 @NYJ	0	0	0.0	0	0	0	10/18 @NYJ	5	96	19.2	0	25	0
10/25 TB	0	0	0.0	0	0	0	10/25 TB	2	48	24.0	0	30	0
11/8 @NE	2	30	15.0	0	26	0	11/8 @NE			Inac	ctive		
11/15 NO			Inac	tive			11/15 NO	2	29	14.5	0	21	0
11/22 @CAR	4	177	44.3	0	99t	1	11/22 @CAR			Inac	ctive		
11/29 NYG	1	24	24.0	0	24	0	11/29 NYG	1	25	25.0	0	25	0
12/7 DAL			Inac	ctive			12/7 DAL	4	117	29.3	0	41	0
12/13 @CHI			Inac	ctive			12/13 @CHI	2	44	22.0	0	22	0
12/20 BUF			Inac	ctive			12/20 BUF	3	50	16.7	0	19	0
12/26 @PHI		Injured Reserve					12/26 @PHI	1	19	19.0	0	19	0
1/3 @DAL							1/3 @DAL						
TOTALS	7	7 231 33.0 0 99t					TOTALS	28	684	24.4	0	101t	1

			25 Chris	Thompson		
	NO.	YDS	AVG.	FC	LG	TD
9/13 MIA	1	36	36.0	0	36	0
9/20 STL	0	0	0.0	0	0	0
9/24 @NYG	0	0	0.0	0	0	0
10/4 PHI	0	0	0.0	0	0	0
10/11 @ATL	0	0	0.0	0	0	0
10/18 @NYJ	0	0	0.0	0	0	0
10/25 TB	0	0	0.0	0	0	0
11/8 @NE	1	18	18.0	0	18	0
11/15 NO	0	0	0.0	0	0	0
11/22 @CAR	0	0	0.0	0	0	0
11/29 NYG	1	9	9.0	0	9	0
12/7 DAL	0	0	0.0	0	0	0
12/13 @CHI			Inac	ctive		
12/20 BUF			Inac	ctive		
12/26 @PHI	0	0	0.0	0	0	0
1/3 @DAL						
TOTALS	3	63	21.0	0	36	0

						PUNT F	ETURNS						
	/13 MIA 2 23 11.5 1 13 /20 STL 5 12 2.4 2 10 /24 @NYG 1 10 10.0 2 10 /24 @NYG 1 10 10.0 2 10 0/24 @NYG 1 10 10.0 2 10 0/4 PHI 2 2 1.0 2 8 0/11 @ATL 1 10 10.0 0 10 0/18 @NYJ 0 0 - 1 - 0/25 TB 1 4 4.0 0 4 1/8 @NE 1 9 9.0 0 9 1/15 NO 4 26 6.5 0 11 1/22 @CAR 2 3 1.5 0 2 1/29 NYG 2 24 12.0 0 16 2/7 DAL 1 7 7.0 1 7 2/13 @CHI 2 7 3.5 1 6 2/20 BUF 2 5						_			11 DeSea	n Jackson		
	NO. YDS AVG. FC LG 3 MIA 2 23 11.5 1 13 0 STL 5 12 2.4 2 10 4 @NYG 1 10 10.0 2 10 4 @NYG 1 10 10.0 2 10 4 @NYG 1 10 10.0 2 8 11 @ATL 1 10 10.0 0 10 18 @NYJ 0 0 - 1 - 25 TB 1 4 4.0 0 4 3 @NE 1 9 9.0 0 9 15 NO 4 26 6.5 0 11 22 @CAR 2 3 1.5 0 2 29 NYG 2 24 12.0 0 16 7 7.0 1 7 7 1 7 13 @CHI 2 7 <th>LG</th> <th>TD</th> <th></th> <th>NO.</th> <th>YDS</th> <th>AVG.</th> <th>FC</th> <th>LG</th> <th>TD</th>				LG	TD		NO.	YDS	AVG.	FC	LG	TD
9/13 MIA	2	23	11.5	1	13	0	9/13 MIA	0	0	0.0	0	0	0
9/20 STL	5	12	2.4	2	10	0	9/20 STL		-	Inac	ctive		
9/24 @NYG	1	10	10.0	2	10	0	9/24 @NYG			Inac	ctive		
10/4 PHI	2	2	1.0	2	8	0	10/4 PHI			Inac	ctive		
10/11 @ATL	1	10	10.0	0	10	0	10/11 @ATL			Inac	ctive		
10/18 @NYJ	0	0	-	1	-	0	10/18 @NYJ			Inac	ctive		
10/25 TB	$\begin{array}{c ccccccccccccccccccccccccccccccccccc$					0	10/25 TB			Inac	ctive		
11/8 @NE	1	9	9.0	0	9	0	11/8 @NE	0	0	0.0	0	0	0
11/15 NO	4	26	6.5	0	11	0	11/15 NO	0	0	0.0	0	0	0
11/22 @CAR	2	3	1.5	0	2	0	11/22 @CAR	0	0	0.0	0	0	0
11/29 NYG	2	24	12.0	0	16	0	11/29 NYG	1	2	2.0	0	2	0
12/7 DAL	1	7	7.0	1	7	0	12/7 DAL	1	-7	-7.0	1	-7	0
12/13 @CHI	2	7	3.5	1	6	0	12/13 @CHI	0	0	0.0	0	0	0
12/20 BUF	2	5	2.5	1	5	0	12/20 BUF	0	0	0.0	0	0	0
12/26 @PHI	2	10	5.0	3	5	0	12/26 @PHI	0	0	0.0	0	0	0
1/3 @DAL							1/3 @DAL						
TOTALS	28	152	5.4	14	16	0	TOTALS	2	-5	-2.5	1	2	0

												ł	KICKI	NG										
												21	Kai For	bath										
				Ur	nder 1	20	20)-29 Y	'ds	30-	-39 Ya	ls	40-49	9 Yds	50+	Yds		Fota	ıl	OPP	ONENT	KICKOF	F RETU	IRNS
	XP	- 3	XPA	FG	-	FGA	FG	- 1	FGA	FG	- F	GA	FG ·	FGA	FG -	FGA	FG	-	FGA	NO.	YDS	AVG.	ТВ	TD
9/13 MIA	1	-	1	0	-	0	0	-	0	0	-	0	1 .	2	0 -	0	1	-	2	2	54	27.0	1	0
9/20 STL													N	ot Witł	Team									
9/24 @NYG													Ν	ot Witł	n Team									
10/4 PHI		Not With Team Not With Team																						
10/11 @ATL													Ν	ot Witł	n Team									
10/18 @NYJ													N	ot Witł	n Team									
10/25 TB													N	ot Witł	n Team									
11/8 @NE													N	ot Witł	n Team									
11/15 NO													N	ot Witł	n Team									
11/22 @CAR													N	ot Witł	n Team									
11/29 NYG													N	ot Witł	n Team									
12/7 DAL													Ν	ot Witł	n Team									
12/13 @CHI													N	ot Witł	n Team									
12/20 BUF													Ν	ot With	n Team									
12/26 @PHI													N	ot Witł	n Team									
TOTALS	1	-	1	0	-	0	0	-	0	0	-	0	1 .	2	0 -	0	1	-	2	2	54	27.0	1	0
	10	00.09	6		0.0%	ó		0.0%			0.0%		50.	0%	0.0)%		50.0	%					

												3 D	ustin	Нор	okins											
				Uı	nder	20	20)-29	Yds	30-	-39 `	Yds	40	-49	Yds	5	0+ Y	ds		Tota	I	OPP	ONENT	KICKOF	F RETU	JRNS
	XP	-	XPA	FG	-	FGA	FG	-	FGA	FG	-	FGA	FG	-	FGA	FG	-	FGA	FG	-	FGA	NO.	YDS	AVG.	TB	TD
9/13 MIA														No	t With	Tea	m									
9/20 STL	3	-	3	0	-	0	0	-	0	0	-	0	1	-	1	0	-	0	1	-	1	1	28	28.0	4	0
9/24 @NYG	1	-	1	0	-	0	0	-	0	1	-	1	1	-	1	0	-	0	2	-	2	1	4	4.0	3	0
10/4 PHI	2	-	2	0	-	0	1	-	1	2	-	2	0	-	0	0	-	0	3	-	3	0	0	0.0	6	0
10/11 @ATL	1	-	1	0	-	0	1	-	1	0	-	0	0	-	0	1	-	2	2	-	3	0	0	0.0	4	0
10/18 @NYJ	2	-	2	0	-	0	0	-	0	1	-	1	0	-	0	1	-	1	2	-	2	3	47	15.7	1	0
10/25 TB	4	-	4	0	-	0	0	-	0	1	-	1	0	-	0	0	-	0	1	-	1	1	15	15.0	4	0
11/8 @NE	1	-	1	0	-	0	1	-	1	0	-	0	0	-	0	0	-	0	1	-	1	2	18	9.0	1	0
11/15 NO	5	-	5	0	-	0	2	-	2	1	-	1	1	-	1	0	-	0	4	-	4	3	59	19.7	6	0
11/22 @CAR	2	-	2	0	-	0	0	-	0	0	-	0	0	-	0	0	-	0	0	-	0	2	31	15.5	1	0
11/29 NYG	2	-	2	0	-	0	0	-	0	1	-	1	1	-	1	0	-	1	2	-	3	1	19	19.0	4	0
12/7 DAL	1	-	1	0	-	0	0	-	0	1	-	1	2	-	3	0	-	0	3	-	4	2	70	35.0	2	0
12/13 @CHI	3	-	3	0	-	0	0	-	0	0	-	0	1	-	1	0	-	0	1	-	1	2	38	19.0	3	0
12/20 BUF	5	-	5	0	-	0	0	-	0	0	-	0	0	-	0	0	-	0	0	-	0	3	51	17.0	3	0
12/26 @PHI	3	-	4	0	-	0	1	-	1	0	-	0	0	-	0	0	-	0	1	-	1	2	65	32.5	5	0
1/3 @DAL																										
TOTALS	35	-	36	0	-	0	6	-	6	8	-	8	7	-	8	2	-	4	23	-	26	23	445	19.3	47	0
	9	7.2%	6		0.0%	6	1	100.0)%	1	00.0	%		87.59	%		50.0	%		88.59	%					

												5	Tres	s W	ay											
				Ur	nder	20	20	-29	Yds	30	-39	Yds	40	-49	Yds	50	0+ Y	'ds		Tota	ગી	OPPO	ONENT	KICKOFI	F RETU	RNS
	XP	-	XPA	FG	-	FGA	FG	-	FGA	FG	-	FGA	FG	-	FGA	FG	-	FGA	FG	-	FGA	NO.	YDS	AVG.	ТВ	TD
9/13 MIA	0	-	0	0	-	0	0	-	0	0	-	0	0	-	0	0	-	0	0	-	0	0	0	0.0	0	0
9/20 STL	0	-	0	0	-	0	0	-	0	0	-	0	0	-	0	0	-	0	0	-	0	0	0	0.0	0	0
9/24 @NYG	0	-	0	0	-	0	0	-	0	0	-	0	0	-	0	0	-	0	0	-	0	1	13	13.0	0	0
10/4 PHI	0	-	0	0	-	0	0	-	0	0	-	0	0	-	0	0	-	0	0	-	0	0	0	0.0	0	0
10/11 @ATL	0	-	0	0	-	0	0	-	0	0	-	0	0	-	0	0	-	0	0	-	0	0	0	0.0	0	0
10/18 @NYJ	0	-	0	0	-	0	0	-	0	0	-	0	0	-	0	0	-	0	0	-	0	0	0	0.0	0	0
10/25 TB	0	-	0	0	-	0	0	-	0	0	-	0	0	-	0	0	-	0	0	-	0	0	0	0.0	0	0
11/8 @NE	0	-	0	0	-	0	0	-	0	0	-	0	0	-	0	0	-	0	0	-	0	0	0	0.0	0	0
11/15 NO	0	-	0	0	-	0	0	-	0	0	-	0	0	-	0	0	-	0	0	-	0	0	0	0.0	0	0
11/22 @CAR	0	-	0	0	-	0	0	-	0	0	-	0	0	-	0	0	-	0	0	-	0	0	0	0.0	0	0
11/29 NYG	0	-	0	0	-	0	0	-	0	0	-	0	0	-	0	0	-	0	0	-	0	0	0	0.0	0	0
12/7 DAL	0	-	0	0	-	0	0	-	0	0	-	0	0	-	0	0	-	0	0	-	0	0	0	0.0	0	0
12/13 @CHI	0	-	0	0	-	0	0	-	0	0	-	0	0	-	0	0	-	0	0	-	0	0	0	0.0	0	0
12/20 BUF	0	-	0	0	-	0	0	-	0	0	-	0	0	-	0	0	-	0	0	-	0	0	0	0.0	0	0
12/26 @PHI	0	-	0	0	-	0	0	-	0	0	-	0	0	-	0	0	-	0	0	-	0	0	0	0.0	0	0
1/3 @DAL																										
TOTALS	0	-	0	0	-	0	0	-	0	0	-	0	0	-	0	0	-	0	0	-	0	1	13	13.0	0	0
	(0.0%)		0.0%	6		0.0%	6		0.0%	6		0.0%	%		0.09	%		0.0	%					

						PUNTI	NG						
						5 Tress	Way						
				GROSS	NET		INSIDE			OPPONE	NT PUNT I	RETURNS	
	NO.*	YDS	LG	AVG.	AVG.	ТВ	20	BLK	NO.	YDS	AVG.	FC	TD
9/13 MIA	3	124	54	41.3	10.0	1	1	0	2	74	37.0	0	1
9/20 STL	6	244	56	40.7	37.3	1	1	0	0	0	0.0	0	0
9/24 @NYG	1	36	36	36.0	18.0	0	0	1	1	0	0.0	0	0
10/4 PHI	5	221	63	44.2	31.2	1	0	0	1	45	45.0	2	0
10/11 @ATL	4	201	57	50.3	46.8	0	2	0	2	14	7.0	1	0
10/18 @NYJ	6	288	53	48.0	42.3	0	1	0	3	34	11.3	2	0
10/25 TB	4	189	52	47.3	42.8	0	1	0	3	18	6.0	0	0
11/8 @NE	4	188	55	47.0	47.5	0	1	0	2	-2	-1.0	0	0
11/15 NO	2	87	56	43.5	38.5	0	1	0	1	10	10.0	1	0
11/22 @CAR	5	266	57	53.2	53.0	0	3	0	1	1	1.0	2	0
11/29 NYG	6	268	60	44.7	42.3	0	3	0	4	14	3.5	1	0
12/7 DAL	6	253	53	42.2	33.7	1	1	0	3	31	10.3	0	0
12/13 @CHI	4	172	64	43.0	34.0	1	1	0	1	16	16.0	1	0
12/20 BUF	3	140	57	46.7	40.0	1	1	0	1	0	0.0	1	0
12/26 @PHI	7	347	57	49.6	47.1	1	1	0	3	-3	-1.0	0	0
1/3 @DAL													
TOTALS	66	3024	64	45.8	39.3	7	18	1	28	252	9.0	11	1

*Note: Blocked punts are credited as a "team punt" rather than an individual punt

			TAKEAWAYS			
			REDSKINS			
	TAKEAWAY	FORCED BY	REC'D BY/INTERCEPTOR	DOWN-DIST-YD LINE-QT	RT YDS	PTS OFF
9/13 MIA	Fumble	Preston Smith	Preston Smith	3-4-WAS 22-3	0	0
9/20 STL			None			
9/24 @NYG			None			
10/4 PHI	Fumble	Aborted (Ryan Mathews)	Keenan Robinson	1-10-WAS 30-2	0	0
10/4 PHI	Fumble	Aborted (Nelson Agholor)	Trent Murphy	4-16-PHI 14-4	0	0
10/11 @ATL	Interception		Trenton Robinson	2-10-WAS 40-1	8	0
10/11 @ATL	Fumble	Chris Baker	Will Compton	3-3-WAS 16-2	0	0
10/11 @ATL	Interception		Bashaud Breeland	1-10-ATL 35-4	28	3
10/18 @NYJ	Fumble	Kyshoen Jarrett (Eric Decker)	Bashaud Breeland	1-10-NYJ 25-1	-1	7
10/18 @NYJ	Fumble	Bashaud Breeland (Brandon Marshall)	Bashaud Breeland	1-10-NYJ 42-2	0	3
10/18 @NYJ	Interception		Bashaud Breeland	3-3-WAS 44-2	28	3
10/25 TB	Fumble	(Charles Sims)	Chris Baker	2-4-TB 42-4	0	0
11/8 @NE	Fumble	Will Blackmon (Julian Edelman)	Will Blackmon	3-6-WAS 37-1	0	0
11/8 @NE	Interception	(Tom Brady)	Keenan Robinson	3-8-WAS 16-1	44	0
11/15 NO	Interception	(Drew Brees)	Dashon Goldson	3-9-NO 23-4	35t	7
11/15 NO	Interception	(Drew Brees)	Perry Riley, Jr.	1-10-WAS 33-4	0	3
11/22 @CAR			None			
11/29 NYG	Interception	(Eli Manning)	Perry Riley, Jr.	3-11-NYG 48-1	7	0
11/29 NYG	Interception	(Eli Manning)	Will Blackmon	3-9-NYG 7-1	6	0
11/29 NYG	Interception	(Eli Manning)	Quinton Dunbar	3-4-WAS 4-3	0	0
12/7 DAL	Fumble	Dashon Goldson (Darren McFadden)	Dashon Goldson	2-10-DAL 34-1	0	0
12/7 DAL	Fumble	Jason Hatcher (Darren McFadden)	Mason Foster	1-10-DAL 34-3	0	3
12/7 DAL	Fumble	Mason Foster (Devin Street)	Will Blackmon	1-10-DAL 43-4	0	0
12/13 @CHI	Fumble	Trent Murphy (Jay Cutler)	Trent Murphy	1-10-WAS 39-2	0	0
12/20 BUF			None			
12/26 @PHI	Fumble	Bashaud Breeland (Zach Ertz)	Dashon Goldson	1-10-PHI 38-2	14	3
12/26 @PHI	Fumble	Aborted (Sam Bradford)	DeAngelo Hall	3-2-PHI 29-3	17t	7

			OPPONENTS			
	TAKEAWAY	FORCED BY (REDSKIN)	REC'D BY/INTERCEPTOR	DOWN-DIST-YD LINE-QT	RT YDS	PTS OFF
9/13 MIA	Interception	(Kirk Cousins)	Brent Grimes	3-18-WAS 12-2	2	0
9/13 MIA	Interception	(Kirk Cousins)	Brice McCain	3-13 MIA 29-4	0	0
9/20 STL	Fumble	Robert Quinn (Matt Jones)	Robert Quinn	2-7 WAS 41-3	0	7
9/24 @NYG	Interception	(Kirk Cousins)	Prince Amukamara	2-7 WAS 9-1	6	7
9/24 @NYG	Interception	(Kirk Cousins)	Uani' Unga	1-10 NYG 34-3	0	7
9/24 @NYG	Fumble	Trevin Wade (Matt Jones)	Out of End Zone	4-1 NYG 7-4	0	0
10/4 PHI	Fumble	Brandon Graham (Jordan Reed)	Jordan Hicks	2-10-PHI 49-3	0	7
10/11 @ATL	Interception	(Kirk Cousins)	Robert Alford	3-10-WAS 37-2	17	0
10/11 @ATL	Interception	(Kirk Cousins)	Robert Alford	2-8-50-5	59t	6
10/18 @NYJ	Interception	(Kirk Cousins)	Darrelle Revis	2-8-WAS 23-3	6	7
10/18 @NYJ	Interception	(Kirk Cousins)	Marcus Gilchrist	3-10-WAS 30-3	0	7
10/25 TB	Fumble	Jacquies Smith (Kirk Cousins)	Howard Jones	3-7-TB 45-2	43t	7
11/8 @NE	Interception	(Kirk Cousins)	Logan Ryan	1-10-WAS 26-1	13	7
11/8 @NE	Fumble	Alan Branch (Matt Jones)	Rob Ninkovich	3-2-NE 42-3	0	3
11/15 NO			None			
11/22 @CAR	Interception	(Kirk Cousins)	Kurt Coleman	3-5-WAS 41-1	28	7
11/22 @CAR	Fumble	Luke Kuechly (Matt Jones)	Thomas Davis	2-10-WAS 20-2	0	7
11/22 @CAR	Fumble	Kony Ealy (Kirk Cousins)	Kony Ealy	2-16-CAR 32-2	0	3
11/22 @CAR	Fumble	Bené Benwikere (Kirk Cousins)	Bené Benwikere	1-10-WAS 20-3	0	7
11/22 @CAR	Fumble	Josh Norman (Jordan Reed)	Luke Kuechly	1-10-WAS 45-3	0	3
11/29 NYG			None			
12/7 DAL	Fumble	Jeff Heath (DeSean Jackson)	Chris Jones	4-10-DAL 43-4	0	7
12/13 @CHI	Interception	(Kirk Cousins)	Kyle Fuller	2-8-WAS 11-3	9	7
12/20 BUF	Fumble	(Jamison Crowder)	Corey Graham	4-15-BUF 4-2	5	0
12/26 @PHI			None			

		SCORING DRIVES REDSKINS						
	OBTAINED	SCORING PLAY	PLAYS	YDS	DRIVE TIME	WAS-OPP	QT	REMAINING
9/13 MIA	Kickoff	K. Forbath 45 yd. Field Goal	12	53	7:21	3-0	1	7:39
9/13 MIA	Downs	J. Reed 3 yd. pass from K. Cousins (K. Forbath kick)	17	88	8:49	10-0	2	1:49
9/20 STL	Punt	M. Jones 39 yd. run (D. Hopkins kick)	3	72	1:18	7-0	1	7:05
9/20 STL	Punt	D. Hopkins 46 yd. Field Goal	8	38	4:27	10-0	1	0:53
9/20 STL	Punt	P. Garçon 4 yd. pass from K. Cousins (D. Hopkins kick)	12	82	7:44	17-0	2	3:02
9/20 STL	Punt	M. Jones 3 yd. run (D. Hopkins kick)	12	77	6:49	24-10	4	2:38
9/24 @NYG	Kickoff	D. Hopkins 44 yd. Field Goal	10	54	4:08	3-12	2	11:31
9/24 @NYG	Kickoff	D. Hopkins 37 yd. Field Goal	13	61	5:49	6-15	2	1:43
9/24 @NYG	Punt	C. Thompson 4 yd. pass from K. Cousins (K. Cousins-J. Crowder pass)	12	74	3:44	14-25	4	3:40
10/4 PHI	Kickoff	D. Hopkins 20 yd. Field Goal	13	78	7:38	3-0	1	7:22
10/4 PHI	Punt	D. Hopkins 38 yd. Field Goal	10	39	5:11	6-0	1	0:51
10/4 PHI	Punt	K. Cousins 1 yd. run (D. Hopkins kick)	10	68	5:35	13-0	2	5:18
10/4 PHI	Kickoff	D. Hopkins 33 yd. Field Goal	9	65	4:28	16-13	3	3:49
10/4 PHI	Punt	P. Garçon 4 yd. pass from K. Cousins (D. Hopkins kick)	15	90	5:39	23-20	4	0:26
10/11 @ATL	Punt	D. Carrier 7 yd. pass from K. Cousins (D. Hopkins kick)	12	67	6:47	7-0	2	12:12
10/11 @ATL	Kickoff	M. Jones 2 yd. run (pass failed)	3	80	1:15	13-12	4	7:59
10/11 @ATL	Interception	D. Hopkins 28 yd. Field Goal	6	11	3:06	16-12	4	2:38
10/11 @ATL	Kickoff	D. Hopkins 52 yd. Field Goal	4	46	0:24	19-19	4	0:00
10/18 @NYJ	Fumble	P. Garçon 2 yd. pass from K. Cousins (D. Hopkins kick)	7	37	3:45	7-0	1	9:29
10/18 @NYJ	Fumble	D. Hopkins 54 yd. Field Goal	7	19	2:45	10-10	2	2:17
10/18 @NYJ	Interception	D. Hopkins 30 yd. Field Goal	6	40	0:34	13-10	2	0:02
10/25 TB	Kickoff	K. Cousins 8 yd. run (D. Hopkins kick)	7	74	3:53	7-24	2	4:26
10/25 TB	Punt	R. Grant 3 yd. pass from K. Cousins (D. Hopkins kick)	4	60	1:44	14-24	3	11:10
10/25 TB	Onside kick	J. Reed 3 yd. pass from K. Cousins (D. Hopkins kick)	7	51	4:14	21-24	3	6:56
10/25 TB	Kickoff	D. Hopkins 35 yd. Field Goal	11	63	6:22	24-27	4	7:29
10/25 TB	Kickoff	J. Reed 6 yd. pass from K. Cousins (D. Hopkins kick)	11	80	2:00	31-30	4	0:24
11/8 @NE	Kickoff	D. Hopkins 23 yd. Field Goal	16	75	7:43	3-17	2	0:13
11/8 @NE	Punt	J. Reed 3 yd. pass from K. Cousins (D. Hopkins kick)	12	80	3:26	10-27	4	0:25
11/15 NO	Kickoff	J. Reed 16 yd. pass from K. Cousins (D. Hopkins kick)	10	96	6:46	7-0	1	8:14
11/15 NO	Kickoff	J. Crowder 11 yd. pass from K. Cousins (D. Hopkins kick)	8	80	4:54	14-7	1	0:58
11/15 NO	Kickoff	M. Jones 78 yd. pass from K. Cousins (D. Hopkins kick)	2	80	0:52	21-14	2	9:52
11/15 NO	Punt	D. Hopkins 35 yd. Field Goal	7	67	3:54	24-14	2	3:18
11/15 NO	Punt	D. Hopkins 23 yd. Field Goal	8	64	1:42	27-14	2	0:00
11/15 NO	Downs	D. Hopkins 40 yd. Field Goal	8	47	4:15	30-14	3	4:38
11/15 NO	Punt	J. Reed 8 yd. pass from K. Cousins (D. Hopkins kick)	6	44	3:10	37-14	3	0:11
11/15 NO	Downs	D. Hopkins 22 yd. Field Goal	6	18	9:33	47-14	4	9:33
11/22 @CAR	Kickoff	D. Jackson 56 vd. pass from K. Cousins (D. Hopkins kick)	3	71	1:30	7-7	1	8:26
11/29 NYG	Punt	D. Hopkins 41 yd. Field Goal	12	56	7:01	7-0	2	12:23
11/29 NYG	Punt	D. Jackson 63 yd. pass from K. Cousins (D. Hopkins kick)	1	63	0:11	10-0	2	10:18
11/29 NYG	Punt	K. Cousins 1 yd. run (D. Hopkins kick)	9	80	3:55	17-0	2	1:45
11/29 NYG	Punt	D. Hopkins 33 yd. Field Goal	9	35	4:58	20-0	4	11:36
12/7 DAL	Kickoff	D. Hopkins 45 yd. Field Goal	14	58	6:31	3-3	2	0:00
12/7 DAL	Fumble	D. Hopkins 36 yd. Field Goal	6	23	3:07	6-3	3	10:33
12/7 DAL	Kickoff	D. Hopkins 46 yd. Field Goal	8	50	4:19	9-6	4	14:15
12/7 DAL	Kickoff	D. Jackson 28 yd. pass from K. Cousins (D. Hopkins kick)	4	43	0:30	16-16	4	0:44
12/13 @CHI	Kickoff	A. Morris 1 yd. run (D. Hopkins kick)	15	80	8:30	7-0	1	6:30
12/13 @CHI	Punt	K. Cousins 3 yd. run (D. Hopkins kick)	8	93	3:18	14-0	2	14:19
12/13 @CHI	Punt	J. Reed 5 yd. pass from K. Cousins (D. Hopkins kick)	10	62	5:35	21-7	3	8:00
12/13 @CHI	Kickoff	D. Hopkins 47 yd. Field Goal	7	51	2:17	24-21	4	14:07
12/20 BUF	Kickoff	J. Reed 3 yd. pass from K. Cousins (D. Hopkins kick)	10	84	5:38	7-0	1	9:22
12/20 BUF	Punt	K. Cousins 13 yd. run (D. Hopkins kick)	11	66	5:00	14-0	2	12:46
12/20 BUF	Punt	J. Reed 18 yd. pass from K. Cousins (D. Hopkins kick)	5	56	1:46	21-0	2	8:47
12/20 BUF	Kickoff	D. Jackson 77 yd. pass from K. Cousins (D. Hopkins kick)	1	50 77	0:20	21-0	3	8:39
12/20 BUF	Kickoff	P. Garçon 5 yd. pass from K. Cousins (D. Hopkins kick)	13	80	7:32	35-17	4	8.39 11:16
12/20 BUF 12/26 @PHI	Punt	J. Reed 22 yd. pass from K. Cousins (kick failed, wl)	5	69	2:45	7-6	4	5:50
12/26 @PHI 12/26 @PHI	Punt		5 7		2:43 3:40	13-7		1:00
		J. Reed 12 yd. pass from K. Cousins (D. Hopkins kick)		61 25			1	
12/26 @PHI	Fumble	D. Hopkins 28 yd. Field Goal	8	25 54	2:18	16-10 23-10	2	1:43
12/26 @PHI	Punt	C. Thompson 12 yd. pass from K. Cousins (D. Hopkins kick)	11	54 82	4:05	23-10	3	6:58 8:55
12/26 @PHI	Punt	P. Garçon 13 yd. pass from K. Cousins (K. Cousins-J. Crowder)	13	82	7:44	38-17	4	8:55

9/13 MIA K 9/13 MIA Pi 9/20 STL Pi 9/20 STL Fi 9/20 STL Fi 9/20 STL Fi 9/20 STL Fi 9/24 @NYG In 9/24 @NYG K 10/4 PHI Fi 10/4 PHI Fi 10/11 @ATL K 10/11 @ATL Pi	DBTAINED Xickoff Punt Punt Fumble nterception Punt Xickoff Aickoff Xickoff Xickoff Punt Xickoff Punt Sickoff Punt Cickoff	OPPONENTS SCORING PLAY R. Matthews 3 yd. pass from R. Tannehill (A. Franks kick) A. Franks 22 yd. Field Goal G. Zuerlein 52 yd. Field Goal K. Britt 40 yd. pass from N. Foles (G. Zuerlein kick) A. Williams 1 yd. run (J. Brown kick) J. Brown 35 yd. Field Goal J. Brown 36 yd. Field Goal J. Brown 48 yd. Field Goal O. Beckham Jr. 30 yd. pass from E. Manning (J. Brown kick) R. Randle 41 yd. pass from S. Bradford (kick failed, wr) B. Celek 10 yd. pass from S. Bradford (C. Sturgis kick)	PLAYS 9 10 6 2 4 8 9 15 8 3	YDS 80 76 34 49 14 47 50 73	DRIVE TIME 1:22 5:13 3:15 0:54 1:56 3:45 3:59 7:31	WAS-OPP 10-7 10-10 17-3 17-10 0-9 0-12 3-15 6-18	QT 2 4 3 3 1 1 2 3	REMAINING 0:27 11:34 9:33 7:01 6:34 0:39 7:32
9/13 MIA P 9/20 STL P 9/20 STL F 9/24 @NYG In 9/24 @NYG P 9/24 @NYG K 9/24 @NYG In 9/24 @NYG K 10/4 PHI F 10/4 PHI F 10/11 @ATL K 10/11 @ATL P	Punt Punt Fumble Interception Vunt Kickoff Netrception Kickoff Vunt Fumble Kickoff	 A. Franks 22 yd. Field Goal G. Zuerlein 52 yd. Field Goal K. Britt 40 yd. pass from N. Foles (G. Zuerlein kick) A. Williams 1 yd. run (J. Brown kick) J. Brown 35 yd. Field Goal J. Brown 36 yd. Field Goal J. Brown 48 yd. Field Goal O. Beckham Jr. 30 yd. pass from E. Manning (J. Brown kick) R. Randle 41 yd. pass from E. Manning (J. Brown kick) R. Cooper 62 yd. pass from S. Bradford (kick failed, wr) B. Celek 10 yd. pass from S. Bradford (C. Sturgis kick) 	10 6 2 4 8 9 15 8 3	76 34 49 14 47 47 50	5:13 3:15 0:54 1:56 3:45 3:59 7:31	10-10 17-3 17-10 0-9 0-12 3-15	4 3 3 1 1 2	11:34 9:33 7:01 6:34 0:39
9/20 STL Pi 9/20 STL Fi 9/24 @NYG In 9/24 @NYG Pi 9/24 @NYG K 10/4 PHI Fi 10/4 PHI Fi 10/11 @ATL K 10/11 @ATL Pi	Punt Fumble Interception Punt Kickoff Kickoff Kickoff Punt Fumble Kickoff	 G. Zuerlein 52 yd. Field Goal K. Britt 40 yd. pass from N. Foles (G. Zuerlein kick) A. Williams 1 yd. run (J. Brown kick) J. Brown 35 yd. Field Goal J. Brown 36 yd. Field Goal J. Brown 48 yd. Field Goal O. Beckham Jr. 30 yd. pass from E. Manning (J. Brown kick) R. Randle 41 yd. pass from E. Manning (J. Brown kick) R. Cooper 62 yd. pass from S. Bradford (kick failed, wr) B. Celek 10 yd. pass from S. Bradford (C. Sturgis kick) 	6 2 4 8 9 15 8 3	34 49 14 47 47 50	3:15 0:54 1:56 3:45 3:59 7:31	17-3 17-10 0-9 0-12 3-15	3 3 1 1 2	9:33 7:01 6:34 0:39
9/20 STL Fit 9/24 @NYG In 9/24 @NYG P 9/24 @NYG K 9/24 @NYG In 9/24 @NYG K 9/24 @NYG K 9/24 @NYG K 9/24 @NYG K 10/4 PHI K 10/4 PHI F 10/11 @ATL K 10/11 @ATL M 10/11 @ATL P	Fumble nterception Punt Kickoff Kickoff Kickoff Punt Fumble Kickoff	 K. Britt 40 yd. pass from N. Foles (G. Zuerlein kick) A. Williams 1 yd. run (J. Brown kick) J. Brown 35 yd. Field Goal J. Brown 36 yd. Field Goal J. Brown 48 yd. Field Goal O. Beckham Jr. 30 yd. pass from E. Manning (J. Brown kick) R. Randle 41 yd. pass from E. Manning (J. Brown kick) R. Cooper 62 yd. pass from S. Bradford (kick failed, wr) B. Celek 10 yd. pass from S. Bradford (C. Sturgis kick) 	2 4 8 9 15 8 3	49 14 47 47 50	0:54 1:56 3:45 3:59 7:31	17-10 0-9 0-12 3-15	3 1 1 2	7:01 6:34 0:39
9/24 @NYG In 9/24 @NYG P 9/24 @NYG K 9/24 @NYG K 9/24 @NYG In 9/24 @NYG K 9/24 @NYG K 9/24 @NYG K 10/4 PHI K 10/4 PHI F 10/11 @ATL K 10/11 @ATL M 10/11 @ATL P	nterception Punt Kickoff Kickoff nterception Kickoff Vunt Fumble Kickoff	 A. Williams 1 yd. run (J. Brown kick) J. Brown 35 yd. Field Goal J. Brown 36 yd. Field Goal J. Brown 48 yd. Field Goal O. Beckham Jr. 30 yd. pass from E. Manning (J. Brown kick) R. Randle 41 yd. pass from E. Manning (J. Brown kick) R. Cooper 62 yd. pass from S. Bradford (kick failed, wr) B. Celek 10 yd. pass from S. Bradford (C. Sturgis kick) 	4 8 9 15 8 3	14 47 47 50	1:56 3:45 3:59 7:31	0-9 0-12 3-15	1 1 2	6:34 0:39
9/24 @NYG P 9/24 @NYG K 9/24 @NYG K 9/24 @NYG In 9/24 @NYG K 9/24 @NYG K 9/24 @NYG K 10/4 PHI K 10/4 PHI F 10/11 @ATL K 10/11 @ATL M 10/11 @ATL P	Punt Kickoff Kickoff Interception Kickoff Punt Fumble Kickoff	 J. Brown 35 yd. Field Goal J. Brown 36 yd. Field Goal J. Brown 48 yd. Field Goal O. Beckham Jr. 30 yd. pass from E. Manning (J. Brown kick) R. Randle 41 yd. pass from E. Manning (J. Brown kick) R. Cooper 62 yd. pass from S. Bradford (kick failed, wr) B. Celek 10 yd. pass from S. Bradford (C. Sturgis kick) 	8 9 15 8 3	47 47 50	3:45 3:59 7:31	0-12 3-15	1 2	0:39
9/24 @NYG K 9/24 @NYG K 9/24 @NYG In 9/24 @NYG K 10/4 PHI K 10/4 PHI Fi 10/4 PHI Fi 10/11 @ATL K 10/11 @ATL M	Kickoff Kickoff Interception Kickoff Vunt Fumble Kickoff	 J. Brown 36 yd. Field Goal J. Brown 48 yd. Field Goal O. Beckham Jr. 30 yd. pass from E. Manning (J. Brown kick) R. Randle 41 yd. pass from E. Manning (J. Brown kick) R. Cooper 62 yd. pass from S. Bradford (kick failed, wr) B. Celek 10 yd. pass from S. Bradford (C. Sturgis kick) 	9 15 8 3	47 50	3:59 7:31	3-15	2	
9/24 @NYG K 9/24 @NYG In 9/24 @NYG K 10/4 PHI K 10/4 PHI F 10/1 @ATL K 10/11 @ATL K 10/11 @ATL K	Sickoff nterception Sickoff Sickoff Punt Fumble Sickoff	 J. Brown 48 yd. Field Goal O. Beckham Jr. 30 yd. pass from E. Manning (J. Brown kick) R. Randle 41 yd. pass from E. Manning (J. Brown kick) R. Cooper 62 yd. pass from S. Bradford (kick failed, wr) B. Celek 10 yd. pass from S. Bradford (C. Sturgis kick) 	15 8 3	50	7:31			7.32
9/24 @NYG In 9/24 @NYG K 10/4 PHI K 10/4 PHI FI 10/1 @ATL K 10/11 @ATL M 10/11 @ATL M	nterception Kickoff Kickoff Punt Fumble Kickoff	 O. Beckham Jr. 30 yd. pass from E. Manning (J. Brown kick) R. Randle 41 yd. pass from E. Manning (J. Brown kick) R. Cooper 62 yd. pass from S. Bradford (kick failed, wr) B. Celek 10 yd. pass from S. Bradford (C. Sturgis kick) 	8 3			6-18	2	1.54
9/24 @NYG K 10/4 PHI K 10/4 PHI Fr 10/4 PHI Fr 10/11 @ATL K 10/11 @ATL M 10/11 @ATL P	Kickoff Kickoff Punt Fumble Kickoff	R. Randle 41 yd. pass from E. Manning (J. Brown kick) R. Cooper 62 yd. pass from S. Bradford (kick failed, wr) B. Celek 10 yd. pass from S. Bradford (C. Sturgis kick)	3	73			5	7:29
10/4 PHI K 10/4 PHI Pr 10/4 PHI Fr 10/11 @ATL K 10/11 @ATL M 10/11 @ATL Pr	Kickoff Punt Fumble Kickoff	R. Cooper 62 yd. pass from S. Bradford (kick failed, wr) B. Celek 10 yd. pass from S. Bradford (C. Sturgis kick)	-		5:06	6-25	4	13:39
10/4 PHI Pri 10/4 PHI Fri 10/11 @ATL K 10/11 @ATL M 10/11 @ATL Pri	Punt Fumble Kickoff	B. Celek 10 yd. pass from S. Bradford (C. Sturgis kick)	8	41	0:19	14-32	4	3:21
10/4 PHI Fi 10/11 @ATL K 10/11 @ATL M 10/11 @ATL P	Fumble Kickoff			80	3:06	13-6	3	11:54
10/11 @ATL K 10/11 @ATL M 10/11 @ATL P	Kickoff		5	56	1:33	13-13	3	8:17
10/11 @ATL M 10/11 @ATL P		M. Austin 39 yd. pass from S. Bradford (C. Sturgis kick)	15	90	5:39	16-20	4	14:40
10/11 @ATL P		M. Bryant 42 yd. Field Goal	12	56	5:05	7-3	2	7:07
	Missed FG	M. Bryant 28 yd. Field Goal	11	47	4:47	7-6	3	1:54
	Punt	J. Jones fumble recovery in end zone (pass failed)	11	91	6:32	7-12	4	9:14
	Kickoff	D. Freeman 6 yd. run (M. Bryant kick)	10	80	2:14	16-19	4	0:24
	Kickoff	C. Ivory 1 yd. run (N. Folk kick)	11	83	6:01	7-7	1	3:28
	Punt	N. Folk 35 yd. Field Goal	8	74	3:55	7-10	2	11:35
	Kickoff	N. Folk 39 yd. Field Goal	7	47	4:00	13-13	3	11:00
	nterception	R. Fitzpatrick 18 yd. run (N. Folk kick)	1	18	0:08	13-20	3	10:02
	Punt	B. Marshall 35 yd. pass from R. Fitzpatrick (N. Folk kick)	6	76	2:56	13-27	3	5:53
	nterception	E. Decker 2 yd. pass from R. Fitzpatrick (N. Folk kick)	9	73	3:59	13-34	4	14:18
	Punt	M. Evans 40 yd. pass from J. Winston (C. Barth kick)	3	64	1:19	0-7	1	11:55
	Punt	C. Barth 22 yd. Field Goal	8	71	4:26	0-10	1	5:06
	Punt	D. Dye 7 yd. pass from J. Winston (C. Barth kick)	14	72	7:00	0-17	2	11:41
	Kickoff	C. Barth 45 yd. Field Goal	12	53	8:05	21-27	4	13:51
	Kickoff	C. Barth 21 yd. Field Goal	11	91	5:05	24-30	4	2:24
	Kickoff	J. Edelman 8 yd. pass from T. Brady (S. Gostkowski kick)	13	84	5:59	0-7	1	9:01
	nterception	L. Blount 5 yd. run (S. Gostkowski kick)	6	28	1:59	0-14	1	4:30
	Downs	S. Gostkowski 21 yd. Field Goal	10	61	5:03	0-17	2	5:03
	Fumble	S. Gostkowski 21 yd. Field Goal	9	54	4:38	3-20	3	7:32
	Punt	B. Bolden 18 yd. pass from T. Brady (S. Gostkowski kick)	14	88	7:42	3-27	4	11:28
	Kickoff	B. Cooks 4 yd. pass from D. Brees (K. Forbath kick)	5	73	2:22	7-7	1	5:52
	Kickoff	B. Cooks 60 yd. pass from D. Brees (K. Forbath kick)	3	83	1:23	14-14	2	10:44
	nterception	J. Stewart 12 yd. pass from C. Newton (G. Gano kick)	3	31	1:18	0-7	1	9:56
	Kickoff	M. Tolbert 3 yd. pass from C. Newton (G. Gano kick)	13	78	7:45	7-14	1	0:41
	Punt	T. Ginn 2 yd. pass from C. Newton (G. Gano kick)	8	92 24	3:57	14-21	2	8:21
	Fumble	G. Olsen 5 yd. pass from C. Newton (G. Gano kick)	6	24	2:51	14-28	2	5:14
	Fumble	G. Gano 42 yd. Field Goal	8	38	1:54	14-31	2	0:00
	Fumble	D. Funchess 5 yd. pass from C. Newton (G. Gano kick)G. Gano 48 yd. Field Goal	3 10	11	0:59 4:43	14-38 14-41	3 3	13:52 4:04
	Punt Fumble	G. Gano 25 vd. Field Goal	9	48 58	4.43 5:50	14-41	4	4.04 10:36
	Kickoff	R. Randle 40 yd. pass from E. Manning (J. Brown kick)	6	80	1:26	7-20	4	10:10
	Punt	O. Beckham Jr 21 yd. pass from E. Manning (J. Brown kick)	9	80 77	2:23	14-20	4	4:57
	Punt	D. Bailey 38 yd. Field Goal	10	60	5:16	0-3	4	6:31
	Kickoff	D. Bailey 34 yd. Field Goal	10	64	6:59	0-3 6-6	3	3:34
	Missed FG	D. Bailey 20 yd. Field Goal	6	65	3:04	6-9	4	4:22
	Fumble	D. McFadden 6 yd. run (D. Bailey kick)	2	15	0:12	9-16	4	4.22
	Kickoff	D. Bailey 54 yd. Field Goal	5	20	0:35	16-19	4	0:09
	Punt	A. Jeffery 20 yd. pass from J. Cutler (R. Gould kick)	5	58	0:52	14-7	2	0:18
	Kickoff	Z. Miller 9 yd. pass from J. Cutler (R. Gould kick)	10	80	4:18	21-14	3	3:42
	nterception	M. Forte 7 yd. run (R. Gould kick)	3	21	1:18	21-14	3	1:24
	Kickoff	D. Carpenter 32 yd. Field Goal	11	66	6:01	21-21	3	8:59
	Kickoff	M. Gillislee 60 yd. run (D. Carpenter kick)	5	80	1:51	28-10	3	6:48
	Punt	S. Watkins 48 yd. pass from T. Taylor (D. Carpenter kick)	2	85	0:34	35-17	3	3:48
	Punt	S. Watkins 20 yd. pass from T. Taylor (D. Carponer Rek)	8	80	2:43	35-25	4	1:26
	Kickoff	R. Mathews 1 yd. run (C. Sturgis kick)	6	80	2:52	0-7	1	12:08
	Punt	C. Sturgis 34 yd. Field Goal	7	42	2:15	13-10	2	5:56
	Kickoff	D. Murray 4 yd. run (C. Sturgis kick)	6	52	2:13	23-17	3	4:47
	Kickoff	J. Matthews 8 yd. pass from S. Bradford (C. Sturgis kick)	13	80	4:21	38-24	4	4:34

								DRIVE R							
								REDS	KINS						
				FIELD	GOAL	PUI	NTS	I	OST DRIVE	2		DRIVE ENDS			
	Total	TD	FG	Missed	Blk	No.	Blk	Downs	Fumble	Int.	Safety	Half/Game	Pts.	Scoring %	1st Drive
9/13 MIA	10	1	1	1	0	3	0	1	0	2	0	1/0	10	20.0%	Field Goal
9/20 STL	12	3	1	0	0	6	0	0	1	0	0	0/1	24	33.3%	Field Goal
9/24 @NYG	10	1	2	0	0	1	1	0	0	2	1	1/1	21	30.0%	Safety
10/4 PHI	11	2	3	0	0	5	0	0	1	0	0	0/0	23	45.5%	Field Goal
10/11 @ATL	11	2	2	1	0	4	0	0	0	2	0	0/0	19	36.4%	Punt
10/18 @NYJ	12	1	2	0	0	6	0	1	0	2	0	0/0	13	25.0%	Punt
10/25 TB	11	4	1	0	0	4	0	0	1	0	0	0/1	31	45.5%	Punt
11/8 @NE	9	1	1	0	0	4	0	1	1	1	0	0/0	10	22.2%	Interception
11/15 NO	10	4	4	0	0	2	0	0	0	0	0	0/0	47	80.0%	Touchdown
11/22 @CAR	12	2	0	0	0	5	0	0	4	1	0	0/1	14	16.7%	Interception
11/29 NYG	13	2	2	0	1	6	0	1	0	0	0	1/0	20	30.8%	Punt
12/7 DAL	11	1	3	1	0	6	0	0	0	0	0	0/0	16	36.4%	Punt
12/13 @CHI	11	3	1	0	0	4	0	0	0	1	0	1/1	24	36.4%	Touchdown
12/20 BUF	10	5	0	0	0	3	0	0	0	0	0	1/1	35	50.0%	Touchdown
12/26 @PHI	14	4	1	0	0	7	0	0	0	0	0	1/1	38	35.7%	Punt
1/3 @DAL															
TOTALS	167	36	24	3	1	66	1	4	8	11	1	4/5	345	35.9%	

								OPPO	NENTS						
				FIELD	GOAL	PUI	NTS	I	OST DRIVE	E		DRIVE ENDS			
	Total	TD	FG	Missed	Blk	No.	Blk	Downs	Fumble	Int.	Safety	Half/Game	Pts.	Scoring %	1st Drive
9/13 MIA	9	1	1	0	0	4	0	1	1	0	0	0/1	17	22.2%	Punt
9/20 STL	10	1	1	0	0	8	0	1	0	0	0	1/0	10	20.0%	Field Goal
9/24 @NYG	10	3	3	0	0	4	0	0	0	0	0	0/0	32	60.0%	Punt
10/4 PHI	12	3	0	1	0	6	0	0	2	0	0	0/0	20	25.0%	Punt
10/11 @ATL	10	2	2	2	0	1	0	0	1	2	0	0/0	25	40.0%	Interception
10/18 @NYJ	14	4	2	1	0	1	1	0	2	1	0	1/1	34	42.9%	Fumble
10/25 TB	9	2	3	0	0	2	0	0	1	0	0	1/0	30	55.6%	Touchdown
11/8 @NE	11	3	2	0	0	2	0	0	1	1	0	1/1	27	45.5%	Touchdown
11/15 NO	11	2	0	0	0	4	0	2	0	2	0	0/1	14	18.2%	Touchdown
11/22 @CAR	13	5	3	0	0	4	0	0	0	0	1	0/0	44	61.5%	Punt
11/29 NYG	13	2	0	0	0	7	0	0	0	3	0	0/1	14	15.4%	Interception
12/7 DAL	12	1	4	0	0	4	0	0	3	0	0	0/0	19	41.7%	Fumble
12/13 @CHI	10	3	0	1	0	5	0	0	1	0	0	0/0	21	30.0%	Punt
12/20 BUF	10	3	1	0	0	4	0	2	0	0	0	0/0	25	40.0%	Punt
12/26 @PHI	14	3	1	0	0	7	0	1	2	0	0	0/0	24	28.6%	Touchdown
1/3 @DAL															
TOTALS	168	38	23	5	0	63	1	7	14	9	1	4/5	356	36.3%	

				OPENIN	G DRIVES				
		REDS	SKINS		_		OPPO	NENTS	
	PLAYS	YDS	TIME	RESULTS		PLAYS	YDS	TIME	RESULTS
9/13 MIA	12	53	7:21	Field Goal	9/13 MIA	3	9	1:50	Punt
9/20 STL	4	13	2:34	Punt	9/20 STL	4	21	2:52	Punt
9/24 @NYG	3	8	2:13	Safety	9/24 @NYG	6	18	3:44	Punt
10/4 PHI	13	78	7:38	Field Goal	10/4 PHI	3	-8	1:20	Punt
10/11 @ATL	3	8	2:15	Punt	10/11 @ATL	5	35	2:09	Interception
10/18 @NYJ	3	9	1:39	Punt	10/18 @NYJ	1	11	0:07	Fumble
10/25 TB	3	7	1:54	Punt	10/25 TB	3	64	1:19	Touchdown
11/8 @NE	1	0	0:09	Interception	11/8 @NE	13	84	5:59	Touchdown
11/15 NO	10	96	6:46	Touchdown	11/15 NO	5	83	2:22	Touchdown
11/22 @CAR	5	20	2:49	Interception	11/22 @CAR	3	0	0:57	Punt
11/29 NYG	3	7	1:13	Punt	11/29 NYG	9	28	3:09	Interception
12/7 DAL	3	-1	2:10	Punt	12/7 DAL	2	4	0:14	Fumble
12/13 @CHI	15	80	8:30	Touchdown	12/13 @CHI	5	8	3:53	Punt
12/20 BUF	10	84	5:38	Touchdown	12/20 BUF	10	36	6:36	Punt
12/26 @PHI	3	9	0:53	Punt	12/26 @PHI	6	80	2:52	Touchdown
1/3 @DAL					1/3 @DAL				

				IN THE REI	O ZONE				
-				REDSK	INS				
	POSS	TD	FG	MISS/BLK FG	INT	FUM	DOWNS	HALF/GAME	AVG. POINTS
9/13 MIA	1	1	0	0/0	0	0	0	0/0	6.0
9/20 STL	1	1	0	0/0	0	0	0	0/0	6.0
9/24 @NYG	3	1	1	0/0	0	1	0	0/0	3.0
10/4 PHI	4	2	2	0/0	0	0	0	0/0	4.5
10/11 @ATL	3	2	1	0/0	0	0	0	0/0	5.0
10/18 @NYJ	3	1	1	0/0	0	0	1	0/0	3.0
10/25 TB	5	4	1	0/0	0	0	0	0/0	5.4
11/8 @NE	2	1	1	0/0	0	0	0	0/0	4.5
11/15 NO	6	3	3	0/0	0	0	0	0/0	4.5
11/22 @CAR	0	0	0	0/0	0	0	0	0/0	0.0
11/29 NYG	2	1	1	0/0	0	0	0	0/0	4.5
12/7 DAL	1	0	1	0/0	0	0	0	0/0	3.0
12/13 @CHI	3	3	0	0/0	0	0	0	0/0	6.0
12/20 BUF	4	4	0	0/0	0	0	0	0/0	6.0
12/26 @PHI	5	3	1	0/0	0	0	0	1/0	4.2
1/3 @DAL									
TOTALS	43	27	13	0/0	0	1	1	1/0	4.7

				OPPONE	INTS				
	POSS	TD	FG	MISS/BLK FG	INT	FUM	DOWNS	HALF/GAME	AVG. POINTS
9/13 MIA	2	1	0	0/0	0	0	1	0/0	3.0
9/20 STL	0	0	0	0/0	0	0	0	0/0	0.0
9/24 @NYG	3	1	2	0/0	0	0	0	0/0	4.0
10/4 PHI	2	1	0	0/0	0	0	0	0/0	3.0
10/11 @ATL	4	2	1	0/0	0	1	0	0/0	3.8
10/18 @NYJ	4	3	1	0/0	0	0	0	0/0	5.3
10/25 TB	3	1	2	0/0	0	0	0	0/0	4.0
11/8 @NE	6	3	2	0/0	1	0	0	0/0	4.0
11/15 NO	1	1	0	0/0	0	0	0	0/0	6.0
11/22 @CAR	6	5	1	0/0	0	0	0	0/0	5.5
11/29 NYG	1	0	0	0/0	1	0	0	0/0	0.0
12/7 DAL	4	1	3	0/0	0	0	0	0/0	3.8
12/13 @CHI	2	2	0	0/0	0	0	0	0/0	6.0
12/20 BUF	2	0	1	0/0	0	0	0	0/0	1.5
12/26 @PHI	4	3	1	0/0	0	0	0	0/0	5.3
1/3 @DAL									
TOTALS	44	24	14	0/0	2	1	1	0/0	3.5

													31	RD I		VN H EDS			ENC	CY														
	3	&	1	3	&	2	3	&	3	3	&	4	3	&	5	3	&	6	3	&	7	3	&	8	3	&	9	3	&	10+	CO	NV	/ATT	%
9/13 MIA	1	-	1	0	-	0	0	-	1	3	-	3	1	-	1	1	-	1	0	-	1	0	-	0	0	-	0	0	-	6	6	-	14	42.9%
9/20 STL	1	-	1	1	-	1	1	-	2	1	-	1	2	-	2	0	-	0	0	-	1	1	-	4	1	-	1	0	-	3	8	-	16	50.0%
9/24 @NYG	1	-	2	1	-	1	2	-	2	0	-	2	0	-	0	1	-	1	0	-	0	0	-	0	1	-	2	0	-	5	6	-	15	40.0%
10/4 PHI	2	-	3	0	-	1	1	-	1	1	-	1	1	-	1	1	-	1	1	-	3	0	-	1	0	-	1	2	-	4	9	-	17	52.9%
10/11 @ATL	0	-	0	0	-	0	0	-	0	1	-	2	0	-	1	1	-	2	1	-	1	0	-	1	0	-	0	1	-	5	4	-	12	33.3%
10/18 @NYJ	1	-	2	1	-	3	0	-	0	0	-	0	1	-	3	1	-	1	0	-	1	1	-	1	0	-	1	0	-	3	5	-	15	33.3%
10/25 TB	1	-	2	0	-	1	2	-	2	1	-	1	0	-	0	1	-	2	0	-	2	0	-	0	0	-	0	0	-	1	5	-	11	45.5%
11/8 @NE	$\begin{array}{cccccccccccccccccccccccccccccccccccc$								0	0	-	0	0	-	0	1	-	2	1	-	3	2	-	2	1	-	1	1	-	4	7	-	14	50.0%
11/15 NO	2	-	3	2	-	2	0	-	1	2	-	2	0	-	1	0	-	1	0	-	0	0	-	1	0	-	0	0	-	0	6	-	11	54.5%
11/22 @CAR	0	-	0	1	-	1	1	-	1	0	-	0	0	-	2	0	-	0	0	-	0	0	-	0	0	-	2	0	-	3	2	-	9	22.2%
11/29 NYG	2	-	2	1	-	2	0	-	2	0	-	3	1	-	1	0	-	1	0	-	0	0	-	0	0	-	0	0	-	4	4	-	15	26.7%
12/7 DAL	1	-	2	1	-	1	0	-	0	0	-	0	1	-	2	1	-	2	0	-	2	0	-	2	0	-	0	2	-	5	6	-	16	37.5%
12/13 @CHI	1	-	1	1	-	1	1	-	1	0	-	2	1	-	1	1	-	1	1	-	1	0	-	0	0	-	1	1	-	3	7	-	12	58.3%
12/20 BUF	3	-	4	0	-	0	0	-	0	0	-	2	0	-	0	1	-	1	1	-	1	0	-	0	0	-	0	2	-	3	7	-	11	63.6%
12/26 @PHI	0	-	0	0	-	0	0	-	0	0	-	1	1	-	2	1	-	1	0	-	1	0	-	0	0	-	1	3	-	8	5	-	14	35.7%
1/3 @DAL																																		
TOTALS	17	-	24	9	-	15	8	-	13	9	-	20	9	-	17	11	-	17	5	-	17	4	-	12	3	-	10	12	-	57	87	-	202	43.1%
		70.89	%		60.0	%		61.59	%		45.0%	6	4	52.99	%	6	64.79	%	2	29.4%	6		33.39	%	(**)	30.09	%		21.1	%				
				3R	D &	1-3							3RI)&	4-6									3RD	& 7	7+								
		34	-	52		6	5.49	%			29	-	54		5	3.79	6				24	-	96			2	25.09	%						

															OP	PON	IEN	TS																
	3	&	1	3	&	2	3	&	3	3	&	4	3	&	5	3	&	6	3	&	7	3	&	8	3	&	9	3	&	10+	CO	NV	/ATT	%
9/13 MIA	1	-	2	1	-	1	0	-	0	0	-	2	0	-	0	0	-	0	1	-	1	1	-	2	0	-	1	1	-	3	5	-	12	41.7%
9/20 STL	0	-	0	0	-	1	0	-	0	1	-	1	0	-	2	0	-	1	0	-	1	0	-	0	0	-	0	1	-	6	2	-	12	16.7%
9/24 @NYG	0	-	2	0	-	0	1	-	2	1	-	1	0	-	0	0	-	1	0	-	1	1	-	2	0	-	0	1	-	3	4	-	12	33.3%
10/4 PHI	0	-	0	1	-	1	0	-	0	0	-	1	0	-	1	0	-	1	2	-	3	1	-	1	0	-	0	0	-	4	4	-	12	33.3%
10/11 @ATL	1	-	1	0	-	1	0	-	1	1	-	1	2	-	4	1	-	3	0	-	0	1	-	2	0	-	2	0	-	0	6	-	15	40.0%
10/18 @NYJ	1	-	2	1	-	1	1	-	2	0	-	0	0	-	0	1	-	1	1	-	1	0	-	2	1	-	1	1	-	4	7	-	14	50.0%
10/25 TB	1	-	2	2	-	3	1	-	1	0	-	0	1	-	1	0	-	0	1	-	1	0	-	0	1	-	1	0	-	3	7	-	12	58.3%
11/8 @NE	2	-	3	0	-	1	0	-	0	1	-	1	1	-	1	0	-	2	1	-	1	3	-	4	0	-	0	1	-	3	9	-	16	56.3%
11/15 NO	2	-	3	1	-	1	0	-	0	0	-	1	0	-	0	0	-	0	0	-	0	0	-	1	0	-	1	1	-	4	4	-	11	36.4%
11/22 @CAR	1	-	1	1	-	1	1	-	1	1	-	3	1	-	1	0	-	1	0	-	0	1	-	2	0	-	0	1	-	4	7	-	14	50.0%
11/29 NYG	0	-	0	1	-	2	1	-	1	0	-	1	1	-	1	0	-	1	0	-	0	0	-	1	0	-	3	0	-	5	3	-	15	20.0%
12/7 DAL	0	-	2	0	-	1	0	-	0	0	-	1	0	-	1	0	-	0	0	-	0	0	-	0	0	-	1	1	-	3	1	-	9	11.1%
12/13 @CHI	0	-	0	1	-	1	0	-	1	0	-	0	0	-	0	0	-	0	1	-	2	2	-	2	0	-	0	1	-	5	5	-	11	45.5%
12/20 BUF	2	-	3	1	-	1	0	-	2	1	-	1	0	-	1	0	-	1	0	-	0	0	-	0	0	-	2	1	-	2	5	-	13	38.5%
12/26 @PHI	1	-	1	0	-	1	2	-	2	2	-	3	0	-	1	0	-	1	1	-	3	1	-	2	0	-	1	0	-	4	7	-	19	36.8%
1/3 @DAL																																		
TOTALS	12	-	22	10	-	17	7	-	13	8	-	17	6	-	14	2	-	13	8	-	14	11	-	21	2	-	13	10	-	53	76	-	197	38.6%
	4	54.5%	6		58.8	%	4	53.89	%	4	47.19	6	4	12.99	%	1	5.4%	%	5	7.19	6	4	52.4%	6	1	5.49	%		18.9	%				
				3R	D &	1-3							3RI)&	4-6									3RD	& 7	+								
		29	-	52		5	5.8%	6			16	-	44			36%					31	-	101			3	80.79	%						

GAME-BY-GAME INDIVIDUAL HIGH	S
------------------------------	---

	REDSKINS											
		PASSING		RUS	HING	RECE	TACKLES					
	Yards	Attempts	Completions	Yards	Attempts	Yards	Receptions	Total				
9/13 MIA	K. Cousins (196)	K. Cousins (31)	K. Cousins (21)	A. Morris (121)	A. Morris (25)	P. Garçon (74)	J. Reed (7)	D. Hall (8)				
9/20 STL	K. Cousins (203)	K. Cousins (27)	K. Cousins (23)	M. Jones (123)	M. Jones (19)	J. Reed (82)	Multiple (6)	Multiple (6)				
9/24 @NYG	K. Cousins (316)	K. Cousins (49)	K. Cousins (30)	M. Jones (38)	M. Jones (11)	J. Reed (96)	C. Thompson (8)	K. Robinson (13)				
10/4 PHI	K. Cousins (290)	K. Cousins (46)	K. Cousins (31)	A. Morris (62)	A. Morris (17)	J. Crowder (65)	Multiple (7)	W. Compton (7)				
10/11 @ATL	K. Cousins (219)	K. Cousins (32)	K. Cousins (21)	M. Jones (20)	M. Jones (11)	J. Crowder (87)	J. Crowder (8)	D. Goldson (10)				
10/18 @NYJ	K. Cousins (196)	K. Cousins (43)	K. Cousins (25)	A. Morris (21)	A. Morris (11)	J. Crowder (40)	C. Thompson (6)	D. Goldson (13)				
10/25 TB	K. Cousins (317)	K. Cousins (40)	K. Cousins (33)	M. Jones (29)	M. Jones (9)	J. Reed (72)	J. Reed (11)	D. Goldson (14)				
11/8 @NE	K. Cousins (217)	K. Cousins (40)	K. Cousins (22)	M. Jones (27)	M. Jones (11)	P. Garçon (70)	J. Crowder (6)	W. Compton (10)				
11/15 NO	K. Cousins (324)	K. Cousins (25)	K. Cousins (20)	A. Morris (92)	A. Morris (15)	M. Jones (131)	J. Crowder (4)	B. Breeland (9)				
11/22 @CAR	K. Cousins (207)	K. Cousins (30)	K. Cousins (22)	C. Thompson (10)	M. Jones (5)	D. Jackson (87)	J. Reed (6)	B. Breeland (11)				
11/29 NYG	K. Cousins (302)	K. Cousins (29)	K. Cousins (20)	A. Morris (78)	A. Morris (23)	J. Reed (98)	J. Reed (8)	W. Compton (8)				
12/7 DAL	K. Cousins (219)	K. Cousins (31)	K. Cousins (22)	M. Jones (49)	M. Jones (18)	D. Jackson (80)	D. Jackson (6)	Multiple (7)				
12/13 @CHI	K. Cousins (300)	K. Cousins (31)	K. Cousins (24)	M. Jones (62)	M. Jones (18)	J. Reed (120)	J. Reed (9)	Multiple (6)				
12/20 BUF	K. Cousins (319)	K. Cousins (28)	K. Cousins (22)	A. Morris (84)	A. Morris (14)	D. Jackson (153)	J. Reed (7)	D. Hall (9)				
12/26 @PHI	K. Cousnis (365)	K. Cousins (46)	K. Cousins (31)	A. Morris (49)	A. Morris (17)	J. Reed (129)	J. Reed (9)	D. Goldson (10)				
1/3 @DAL												

	OPPONENTS										
		PASSING		RUS	HING	RECE	TACKLES				
	Yards	Attempts	Completions	Yards	Attempts	Yards	Receptions	Total			
9/13 MIA	R. Tannehill (226)	R. Tannehill (34)	R. Tannehill (22)	L. Miller (53)	L. Miller (13)	J. Cameron (73)	J. Landry (8)	R. Jones (12)			
9/20 STL	N. Foles (150)	N. Foles (32)	N. Foles (17)	T. Austin (40)	T. Mason (7)	J. Cook (47)	J. Cook (5)	A. Ogletree (16)			
9/24 @NYG	E. Manning (279)	E. Manning (32)	E. Manning (23)	R. Jennings (32)	A. Williams (14)	R. Randle (116)	Multiple (7)	U. Unga (9)			
10/4 PHI	S. Bradford (270)	S. Bradford (28)	S. Bradford (15)	D. Murray (36)	D. Murray (8)	R. Cooper (72)	Multiple (3)	B. Logan (9)			
10/11 @ATL	M. Ryan (254)	M. Ryan (42)	M. Ryan (24)	D. Freeman (153)	D. Freeman (27)	J. Tamme (94)	J. Tamme (8)	P. Worrilow (9)			
10/18 @NYJ	R. Fitzpatrick (253)	R. Fitzpatrick (26)	R. Fitzpatrick (19)	C. Ivory (146)	C. Ivory (20)	B. Marshall (111)	B. Marshall (7)	D. Harris (11)			
10/25 TB	J. Winston (297)	J. Winston (29)	J. Winston (21)	D. Martin (136)	D. Martin (19)	M. Evans (164)	M. Evans (8)	Multiple (9)			
11/8 @NE	T. Brady (299)	T. Brady (39)	T. Brady (26)	L. Blount (129)	L. Blount (29)	B. LaFell (104)	Multiple (5)	L. Ryan (6)			
11/15 NO	D. Brees (209)	D. Breees (28)	D. Brees (19)	M. Ingram (77)	T. Hightower (11)	B. Cooks (98)	B. Cooks (5)	J. Dunbar (8)			
11/22 @CAR	C. Newton (246)	C. Newton (34)	C. Newton (21)	J. Stewart (102)	J. Stewart (21)	D. Funchess (64)	T. Ginn (5)	Multiple (5)			
11/29 NYG	E. Manning (321)	E. Manning (51)	E. Manning (26)	S. Vereen (15)	R. Jennings (6)	O. Beckham Jr. (142)	O. Beckham Jr. (9)	D. Kennard (10)			
12/7 DAL	M. Cassel (223)	M. Cassel (29)	M. Cassel (16)	D. McFadden (53)	D. McFadden (14)	T. Williams (63)	J. Witten (5)	S. Lee (13)			
12/13 @CHI	J. Cutler (315)	J. Cutler (31)	J. Cutler (19)	M. Forte (45)	J. Langford (11)	A. Jeffery (107)	A. Jeffery (6)	L. Houston (9)			
12/20 BUF	T. Taylor (235)	T. Taylor (27)	T. Taylor (16)	M. Gillislee (81)	L. McCoy (10)	S. Watkins (111)	S. Watkins (5)	P. Brown (11)			
12/26 @PHI	S. Bradford (380)	S. Bradford (56)	S. Bradford (37)	D. Murray (27)	Multiple (5)	Z. Ertz (122)	Z. Ertz (13)	K. Alonso (8)			
1/3 @DAL											

	OVERALL										
		PASSING		RUS	HING	RECE	TACKLES				
	Yards	Attempts	Completions	Yards	Attempts	Yards	Receptions	Total			
9/13 MIA	R. Tannehill (226)	R. Tannehill (34)	R. Tannehill (22)	A. Morris (121)	A. Morris (25)	J. Cameron (73)	J. Landry (8)	R. Jones (12)			
9/20 STL	K. Cousins (203)	N. Foles (32)	K. Cousins (23)	M. Jones (123)	M. Jones (19)	J. Reed (82)	Multiple (6)	A. Olgetree (16)			
9/24 @NYG	K. Cousnis (316)	K. Cousins (49)	K. Cousins (30)	M. Jones (38)	A. Williams (14)	R. Randle (116)	C. Thompson (8)	K. Robinson (13)			
10/4 PHI	K. Cousins (290)	K. Cousins (46)	K. Cousins (31)	A. Morris (62)	A. Morris (17)	R. Cooper (72)	Multiple (7)	B. Logan (9)			
10/11 @ATL	M. Ryan (254)	M. Ryan (42)	M. Ryan (24)	D. Freeman (153)	D. Freeman (27)	J. Tamme (94)	Multiple (8)	D. Goldson (10)			
10/18 @NYJ	R. Fitzpatrick (253)	K. Cousins (43)	K. Cousins (25)	C. Ivory (146)	C. Ivory (20)	B. Marshall (111)	B. Marshall (7)	D. Goldson (13)			
10/25 TB	K. Cousins (317)	K. Cousins (40)	K. Cousins (33)	D. Martin (136)	D. Martin (19)	M. Evans (164)	J. Reed (11)	D. Goldson (14)			
11/8 @NE	T. Brady (299)	K.Cousins (40)	T. Brady (26)	L. Blount (129)	L. Blount (29)	B. LaFell (104)	J. Crowder (6)	W. Compton (10)			
11/15 NO	K. Cousins (324)	D. Brees (28)	K. Cousins (20)	A. Morris (92)	A. Morris (15)	M. Jones (131)	B. Cooks (5)	B. Breeland (9)			
11/22 @CAR	C. Newton (246)	C. Newton (34)	K. Cousins (22)	J. Stewart (102)	J. Stewart (21)	D. Jackson (87)	J. Reed (6)	B. Breeland (11)			
11/29 NYG	E. Manning (321)	E. Manning (51)	E. Manning (26)	A. Morris (78)	A. Morris (23)	O. Beckham Jr. (142)	O. Beckham Jr. (9)	D. Kennard (10)			
12/7 DAL	M. Cassel (222)	K. Cousins (31)	K. Cousins (22)	D. McFadden (53)	M. Jones (18)	D. Jackson (80)	D. Jackson (6)	S. Lee (13)			
12/13 @CHI	J. Cutler (315) Multiple (31)		K. Cousins (24)	M. Jones (62)	M. Jones (18)	J. Reed (120)	J. Reed (9)	L. Houston (9)			
12/20 BUF	K. Cousins (319) K. Cousins (28)		K. Cousins (22)	A. Morris (84)	A. Morris (14)	D. Jackson (153)	J. Reed (7)	P. Brown (11)			
12/26 @PHI	S. Bradford (380)	S. Bradford (56)	S. Bradford (37)	A. Morris (49)	A. Morris (17)	J. Reed (129)	Z. Ertz (13)	D. Goldson (10)			
1/3 @DAL											

REGULAR SEASON HIGHS / LOWS

]	REDSKINS	OP	PONENTS
	HIGH	LOW	HIGH	LOW
Points	47 vs. NO	10 vs. MIA	44 @ CAR	10 vs. STL
First Downs	27 vs. TB	9 @ CAR	29 @ ATL	11 vs. STL
Total Offense	514 vs. NO	186 @ CAR	479 vs. TB	213 vs. STL
Net Yards Rushing	213 vs. NO	14 @ CAR	221 @ NYJ	33 vs. NYG
Net Yards Passing	351 @ PHI	172 @ CAR	353 @ PHI	146 vs. STL
Offensive Plays	79 vs. PHI	47 @ CAR	77 @ ATL	46 vs. STL
Rushing Attempts	37 (multiple), last vs. STL	12 @ CAR	41 @ NYJ	13 (multiple), last vs. NYG
Pass Attempts	49 @ NYG	30 @ CAR	51 vs. NYG	26 @ NYJ
Pass Completions	33 vs. TB	22 (multiple), last vs. DAL	26 (multiple), last vs. NYG	15 vs. PHI
Passes Had Intercepted	2 (multiple), last @ NYJ	0 (multiple), last @ PHI	3 vs. NYG	0 (multiple), last @ PHI
Sacks Allowed	5 @ CAR	0 vs. NYG	5 (multiple), last @ PHI	0 (multiple), last @ NE
Fumbles	5 @ CAR	0 (multiple), last @ NYJ	7 @ PHI	0 vs. BUF
Fumbles Lost	4 @ CAR	0 (multiple), last vs. NYG	3 vs. DAL	0 (multiple), last vs. BUF
Total Turnovers	5 @ CAR	1 (multiple), last vs. DAL	3 (multiple), last vs. DAL	0 vs. STL
Penalties	11 vs. MIA	3 @ NYJ	16 vs. TB	1 @ NYJ
Yards Penalized	110 vs. PHI	6 vs. BUF	142 vs. TB	5 @ NYJ
Time of Possession	41:08 vs. PHI	21:53 @ CAR	38:07 @ CAR	18:52 vs. PHI
Defensive Interceptions	3 vs. NYG	0 (multiple), last @ PHI	2 (multiple), last @ NYJ	0 (multiple), last @ PHI
Total Takeaways	3 (multiple), last vs. NYG	0 (multiple), last @ CAR	5 @ CAR	0 (multiple), last @ PHI
Drive (plays)	17 vs. MIA	1 (multiple), last vs. BUF	15 @ NYG	1 (multiple), last @ NYJ
Drive (yards)	96 vs. NO	-9 @ CAR	92 @ CAR	-7 @ PHI
Third Down Conversions	7/11 vs. BUF (63.6%)	2/9 @ CAR (22.2%)	7/12 (58.3%) vs. TB	1/9 vs. DAL (11.1%)

REDSKINS

123 by Matt Jones vs. STL

Yards Rushing Rushing Attempts Rushing TDs Receptions Yards Receiving Receiving TDs Combined Yards (rush/rec) All-Purpose Yards (rush/rec/ret) Yards Passing Pass Attempts Pass Completions **TD** Passes Interceptions Thrown Longest Run Longest Pass Completion Longest Kickoff Return Longest Punt Return Longest Interception Return Longest Punt Longest Field Goal Touchdowns Scored Points Scored

25 by Alfred Morris vs. MIA 2 by Matt Jones vs. STL 11 by Jordan Reed vs. TB 153 by DeSean Jackson vs. BUF 2 (multiple), last by Jordan Reed @ PHI 187 by Matt Jones vs. NO 187 by Matt Jones vs. NO 365 by Kirk Cousins @ PHI 49 by Kirk Cousins @ NYG 33 by Kirk Cousins vs. TB 4 (multiple), last by Kirk Cousins @ PHI 2 (multiple), last by Kirk Cousins @ NYJ 48 by Alfred Morris vs. BUF 78t from Kirk Cousins to Matt Jones vs. NO 101t by Rashad Ross @ NYG 16 by Jamison Crowder vs. NYG 44 by Keenan Robinson @ NE 64 by Tress Way @ CHI 54 by Dustin Hopkins @ NYJ 2 (multiple), last by Jordan Reed @ PHI 17 by Dustin Hopkins vs. NO

OPPONENTS

153 by Devonta Freeman @ ATL 27 by Devonta Freeman @ ATL 1 (multiple), last by D. Murray and R. Mathews @ PHI 13 by Zach Ertz @ PHI 164 by Mike Evans vs. TB 2 (multiple), last by Sammy Watkins vs. BUF 197 by Devonta Freeman @ ATL 197 by Devonta Freeman @ ATL 380 by Sam Bradford @ PHI 56 by Sam Bradford @ PHI 37 by Sam Bradford @ PHI 5 by Cam Newton @ CAR 3 by Eli Manning vs. NYG 70 by Mark Ingram 62t by Sam Bradford vs. PHI 49 by Josh Huff @ PHI 69t by Jarvis Landry vs. Miami 59t by Robert Alford @ ATL 63 by Matt Darr vs. MIA 54 by Dan Bailey vs. DAL 2 (multiple), last by Sammy Watkins vs. BUF 14 by Graham Gano @ CAR

20-YARD PLAYS FROM SCRIMMAGE

		REDSKINS			OPPONENTS
	YDS	PLAY		YDS	PLAY
/13 MIA	25	Kirk Cousins pass to Jordan Reed	9/13 MIA	27	Ryan Tannehill pass to Jordan Cameron
/13 MIA	22	Kirk Cousins pass to Pierre Garçon	9/13 MIA	27	Ryan Tannehill pass to Jordan Cameron
20 STL	39t	Matt Jones run	9/13 MIA	26	Ryan Tannehill pass to Greg Jennings (11) + penalty (15)
20 STL	35	Alfred Morris run	9/13 MIA	22	Ryan Tannehill pass to Lamar Miller
20 STL	35	Kirk Cousins pass to Ryan Grant	9/13 MIA	20	Ryan Tannehill pass to Jarvis Landry
20 STL	29	Kirk Cousins pass to Jordan Reed	9/20 STL	40t	Nick Foles pass to Kenny Britt
20 STL	25	Matt Jones run	9/24 @NYG	41t	Eli Manning pass to Rueben Randle
/20 STL	21	Kirk Cousins pass to Jordan Reed	9/24 @NYG	30	Eli Manning pass to Rueben Randle
/24 @NYG	26	Kirk Cousins pass to Jordan Reed	9/24 @NYG	30t	Eli Manning pass to Odell Beckham, Jr.
/24 @NYG	26	Chris Thompson run	9/24 @NYG	23	Eli Manning pass to Daniel Fells
/24 @NYG	20	Kirk Cousins pass to Jordan Reed	9/24 @NYG	22	Eli Manning pass to Larry Donnell
/24 @NYG	20	Kirk Cousins pass to Rashad Ross	10/4 PHI	62t	Sam Bradford pass to Riley Cooper
0/4 PHI	43	Kirk Cousins pass to Rashad Ross	10/4 PHI	45	Sam Bradford pass to Nelson Agholor
0/4 PHI	42	Chris Thompson run	10/4 PHI	44	Sam Bradford pass to Jordan Matthews
0/4 PHI	22	Kirk Cousins pass to Jamison Crowder	10/4 PHI	39t	Sam Bradford pass to Miles Austin
0/4 PHI	21	Kirk Cousins pass to Pierre Garçon	10/4 PHI	30	DeMarco Murray run
0/11 @ATL	26	Kirk Cousins pass to Jamison Crowder	10/11 @ATL	25	Matt Ryan pass to Jacob Tamme
0/11 @ATL	21	Kirk Cousins pass to Pierre Garçon	10/11 @ATL	21	Devonta Freeman run (6) + penalty (15)
0/11 @ATL	20	Kirk Cousins pass to Derek Carrier	10/11 @ATL	20	Matt Ryan pass to Julio Jones (20)
0/18 @NYJ	20	Kirk Cousins pass to Derek Carrier	10/18 @NYJ	54	Chris Ivory run
0/25 TB	45	Kirk Cousins pass to Andre Roberts (38) + penalty (7)	10/18 @NYJ	35	Ryan Fitzpatrick pass to Eric Decker
0/25 TB	32	Kirk Cousins pass to Ryan Grant	10/18 @NYJ	35t	Ryan Fitzpatrick pass to Brandon Marshall
0/25 TB	26	Matt Jones run (11) + penalty (15)	10/18 @NYJ	32	Chris Ivory run
0/25 TB	21	Kirk Cousins pass to Pierre Garçon	10/18 @NYJ	24	Ryan Fitzpatrick pass to Chris Ivory
1/8 @NE	36	Kirk Cousins pass to Pierre Garçon	10/18 @NYJ	23	Ryan Fitzpatrick pass to Chris Ivory
1/15 NO	78t	Kirk Cousins pass to Matt Jones	10/25 TB	49	Doug Martin run
1/15 NO	42	Kirk Cousins pass to DeSean Jackson	10/25 TB	40t	Jameis Winston pass to Mike Evans
1/15 NO	38	Chris Thompson run	10/25 TB	29	Jameis Winston pass to Louis Murphy
1/15 NO	31	Kirk Cousins pass to Jamison Crowder	10/25 TB	25	Jameis Winston pass to Louis Mulphy Jameis Winston pass to Mike Evans
1/15 NO	29	Kirk Cousins pass to Matt Jones	10/25 TB	23	Jameis Winston pass to Mike Evans
1/15 NO	29	Alfred Morris run	10/25 TB 10/25 TB	24	Doug Martin run
1/15 NO	20	Kirk Cousins pass to Matt Jones	10/25 TB 10/25 TB	20	Jameis Winston pass to Mike Evans
1/15 NO	24	Kirk Cousins pass to Chris Thompson	10/25 TB 11/8 @NE	48	Tom Brady pass to Brandon LaFell
1/15 NO	20	Matt Jones run	11/8 @NE	24	Tom Brady pass to Julian Edelman
1/22 @CAR	56t	Kirk Cousins pass to DeSean Jackson	11/8 @NE	24	LeGarrette Blount run
1/22 @CAR 1/22 @CAR	20	Kirk Cousins pass to DeSean Jackson Kirk Cousins pass to DeSean Jackson	11/15 NO	70	Mark Ingram run
		Kirk Cousins pass to DeSean Jackson Kirk Cousins pass to DeSean Jackson	11/15 NO 11/15 NO	60t	Drew Brees pass to Brandin Cooks
1/29 NYG		*	11/13 NO 11/22 @CAR	35	Cam Newton pass to Devin Funchess
1/29 NYG 1/29 NYG	45 26	Kirk Cousins pass to Matt Jones	11/22 @CAR 11/22 @CAR	33 34	*
	20	Kirk Cousins pass to Jordan Reed	11/22 @CAR 11/29 NYG		Cam Newton pass to Greg Olsen Eli Manning pass to Odell Beckham Jr.
1/29 NYG 1/29 NYG	20 20	Kirk Cousins pass to Jordan Reed		46	
		Kirk Cousins pass to Jordan Reed	11/29 NYG 11/29 NYG	40t	Eli Manning pass to Rueben Randle
2/7 DAL		Kirk Cousins pass to Pierre Garçon (23) + penalty (15)	11/29 NYG		Eli Manning pass to Odell Beckham Jr.
2/7 DAL		Kirk Cousins pass to DeSean Jackson	11/29 NYG		Eli Manning pass to Will Tye
2/7 DAL		Kirk Cousins pass to Jamison Crowder			Eli Manning pass to Odell Beckham Jr.
2/13 @CHI	32	Kirk Cousins pass to Jordan Reed	12/7 DAL	42	Matt Cassel pass to Dez Bryant
2/13 @CHI		Kirk Cousins pass to DeSean Jackson	12/7 DAL		Matt Cassel pass to Terrance Williams
2/13 @CHI		Kirk Cousins pass to Jordan Reed	12/7 DAL		Matt Cassel pass to Terrance Williams
2/20 BUF	77t	Kirk Cousins pass to DeSean Jackson	12/7 DAL	22	Lucky Whitehead run
2/20 BUF	48	Alfred Morris run	12/13 @CHI		Jay Cutler pass to Alshon Jeffery
2/20 BUF		Kirk Cousins pass to DeSean Jackson	12/13 @CHI	36	Jay Cutler pass to Deonte Thompson
2/20 BUF		Kirk Cousins pass to DeSean Jackson	12/13 @CHI	30	Jay Cutler pass to Zach Miller
2/20 BUF	24	Kirk Cousins pass to DeSean Jackson	12/13 @CHI	26	Jay Cutler pass to Zach Miller
2/20 BUF	24	Kirk Cousins pass to Jordan Reed	12/13 @CHI	24	Jay Cutler pass to Marc Mariani
2/26 @PHI	28	Kirk Cousins pass to Jordan Reed	12/13 @CHI	20t	Jay Cutler pass to Alshon Jeffery
2/26 @PHI		Kirk Cousins pass to Pierre Garçon	12/20 BUF	60t	Mike Gillislee run
2/26 @PHI		Kirk Cousins pass to Ryan Grant	12/20 BUF	48t	Tyrod Taylor pass to Sammy Watkins
2/26 @PHI	22t	Kirk Cousins pass to Jordan Reed	12/20 BUF	37	Tyrod Taylor pass to Nick O'Leary
2/26 @PHI	22	Kirk Cousins pass to DeSean Jackson	12/20 BUF	26	Tyrod Taylor pass to Sammy Watkins
			12/20 BUF	20t	Tyrod Taylor pass to Sammy Watkins
			12/26 @PHI	43	Sam Bradford pass to Jordan Matthews
			12/26 @PHI		Sam Bradford pass to Jordan Matthews

					INSTANT REPLAYS		
					CHALLENGE BY REDSKINS		
	QT	TIME	DOWN	YDS	PLAY	RULING ON THE FIELD	REVIEW RESULT
9/13 MIA					None		
9/20 STL					None		
9/24 @NYG					None		
10/4 PHI					None		
10/11 @ATL					None		
10/18 @NYJ					None		
10/25 TB	3	15:00	1	10	Jameis Winston pass to Vincent Jackson	Completion	Reversed
11/8 @NE	3	5:35	2	20	Tom Brady pass to Dion Lewis	Down by Contact	Upheld
11/15 NO					None		
11/22 @CAR					None		
11/29 NYG	1	4:34	4	7	Brad Wing punt and ball downed by Dwayne Harris at 1	Touchback	Reversed
12/7 DAL					None		
12/13 @CHI					None		
12/20 BUF	3	4:22	1	10	Tyrod Taylor pass to Nick O'Leary for 37 yards	Runner stayed inbounds	Upheld
12/26 @PHI					None		

CHALLENGE BY OPPONENTS

	QT	TIME	DOWN	YDS	PLAY	RULING ON THE FIELD	REVIEW RESULT
9/13 MIA					None		
9/20 STL					None		
9/24 @NYG					None		
10/4 PHI					None		
10/11 @NYJ					None		
10/18 @ATL					None		
10/25 TB					None		
11/8 @NE					None		
11/15 NO					None		
11/22 @CAR	2	8:29	2	2	Cam Newton pass to Ted Ginn for touchdown	Incomplete	Reversed
11/29 NYG					None		
12/7 DAL					None		
12/13 @CHI					None		
12/20 BUF					None		
12/26 @PHI	3	12:12	3	13	Sam Bradford incomplete pass to Riley Cooper	Incomplete	Upheld

CHALLENGE BY REVIEW ASSISTANT

	QT	TIME	DOWN	YDS	PLAY	RULING ON THE FIELD	REVIEW RESULT
9/13 MIA					None		
9/20 STL					None		
9/24 @NYG	1	1:33	1	10	Eli Manning pass intercepted by DeAngelo Hall	Interception	Reversed
9/24 @NYG	4	5:55	3	14	Kirk Cousins pass to Pierre Garçon and fumble	Fumble	Reversed
10/4 PHI	2	5:27	2	1	Kirk Cousins fumble and run	Touchdown	Upheld
10/4 PHI	3	:10	2	10	Kirk Cousins pass to Jordan Reed and fumble	Fumble	Upheld
10/11 @ATL	3	2:26	3	3	Matt Ryan sack and fumble	Fumble	Upheld
10/11 @ATL	4	:56	3	2	Matt Ryan pass to Devonta Freeman	Completion	Reversed
10/18 @NYJ	2	5:09	1	10	Ryan Fitzpatrick pass to Brandon Marshall and fumble	Fumble	Upheld
10/18 @NYJ	2	1:17	1	10	Ryan Fitzpatrick pass to Quincy Enunwa	Completion	Upheld
10/25 TB					None		
11/8 @NE					None		
11/15 NO					None		
11/22 @CAR					None		
11/29 NYG	2	1:55	3	4	Kirk Cousins pass to Jamison Crowder	Touchdown	Reversed
11/29 NYG	2	1:50	4	1	Kirk Cousins run	Touchdown	Upheld
12/7 DAL	4	12:18	1	10	Matt Cassel pass to Devin Street and fumble	Fumble	Upheld
12/7 DAL	4	1:56	2	10	Matt Cassel pass to Dez Bryant	Completion	Reversed
12/7 DAL	4	1:47	4	10	DeSean Jackson punt return and fumble	Fumble	Upheld
12/13 @CHI	1	6:57	2	12	Kirk Cousins pass to Jordan Reed for touchdown	Touchdown	Reversed (Down at 1)
12/20 BUF					None		
12/26 @PHI	2	4:15	1	10	Sam Bradford pass to Zach Ertz and fumble	Fumble	Upheld

		TEAM TOTALS
Won in Overtime		
By Redskins:	12/20/14 10/11/15	at Dallas Cowboys, 20-17 OT (last score at 9:43 by Kai Forbath 40-yard field goal) at Atlanta Falcons, 25-19 OT (last score at 12:15 by Robert Alford 59-yard interception return)
By Opponent:	10/11/15	at Atlanta Factoris, 25-19 O1 (last score at 12.15 by Robert Anord 59-yard interception return)
Won by Scoring in the L	ast Two Min	utes of Regulation
By Redskins:	10/4/15	vs. Tampa Bay Buccaneers, 31-30 (last score at :24 on 6-yard touchdown pass to Jordan Reed & extra point by Dustin Hopkins)
By Opponent:	12/7/15	vs. Dallas Cowboys, 19-16 (last score at :09 on 54-yard field goal by Dan Bailey)
Tied Game by Scoring in	n the Last Tw	o Minutes of Regulation
By Redskins:	12/7/15	loss vs. Dallas Cowboys, 19-16 (tied game, 16-16, at :44 on 28-yard touchdown pass to DeSean Jackson
By Opponent:	11/3/13	& extra point by Dustin Hopkins) win vs. San Diego Chargers, 30-24 OT (tied game at 24 with 0:03 by Nick Novak 19-yard field goal)
Shutout By Padskins:	9/30/91	ve Dhiladalahia Eaglas 23.0
By Redskins: By Opponent:	9/30/91 12/7/14	vs. Philadelphia Eagles, 23-0 vs. St. Louis Rams, 24-0
- II		
Held Opponent without		
By Redskins: By Opponent:	11/18/12 12/7/14	win vs. Philadelphia Eagles, 31-6 loss vs. St. Louis Rams, 24-0
Ву Орронена.	12/ // 14	ioss vs. 5t. Louis Kanis, 24-0
Game Finished in a Tie		
Redskins Home:	11/23/97	vs. New York Giants, 7-7
Redskins Away:	10/5/69	at San Francisco 49ers, 17-17
Scoreless First Half, Bot	th Teams	
Redskins Home:	10/19/08	win vs. Cleveland Browns, 14-11
Redskins Away:		None since 1970
Scoreless First Half		
By Redskins:	12/20/15	win vs. Buffalo Bills, 35-25 (led 21-0 at halftime)
By Opponent:	12/7/14	loss vs. St. Louis Rams, 24-0 (trailed 6-0 at halftime)
Won by 20 or More Poin	nts	
By Redskins:	11/15/15	vs. New Orleans Saints, 47-14
By Opponent:	11/22/15	at Carolina Panthers, 44-16
Won After Trailing by 2	20 or More Po	sints
By Redskins:	10/25/15	vs. Tampa Bay Buccaneers, 31-30 (trailed 24-0 in 2nd quarter)
By Opponent:	9/12/99	vs. Dallas Cowboys, 41-35 OT (trailed 14-35 in 4th quarter)
Held a 28 or More Point	bea I t	
By Redskins:	11/15/15	win vs. New Orleans Saints, 47-14 (33)
By Opponent:	11/22/15	loss at Carolina Panthers, 44-16 (28)
Held a 21 or More Point	-Lood	
By Redskins:	12/26/15	win at Philadelphia Eagles, 38-24 (21)
By Opponent:	11/22/15	loss at Carolina Panthers, trailed 44-16 in the 4th quarter (28)
Scored 20 or More Point By Redskins:	ts in a Quarte 10/20/13	er win vs. Chicago Bears, 45-41 (21 points in 2nd quarter)
By Opponent:	11/30/14	loss at Indianapolis, 49-27 (21 points in 3rd quarter)
~		
Scored 20 or More Point By Redskins:	ts in a Half 12/26/15	win at Philadelphia Eagles, 38-24 (22 points in 2nd half)
By Opponent:	11/22/15	loss at Carolina Panthers, 44-16 (31 points in 1st half)
Touchdowns Scored by		
By Redskins: By Opponent:	12/26/15 10/25/15	win at Philadelphia Eagles, 38-24 (4 offense, 1 defense) win vs. Tampa Bay Buccaneers, 31-30 (2 offense, 1 defense)
5 11		
Touchdowns Scored by		-
By Redskins:	12/7/97	win vs. Arizona Cardinals, 38-28 (3 offense, 1 defense, 1 special teams)
By Opponent:	9/5/88	loss at New York Giants, 27-20 (1 offense, 1 defense, 1 special teams)
Safety Scored		
By Redskins:	11/22/15	Houston Bates at Carolina Panthers (Pushed P Brad Nortman out of bounds in end zone)
By Opponent:	9/24/15	Rashad Jennings at New York Giants (Punt by P Tress Way blocked through end zone)
Two-Point Conversion		
By Redskins:	12/26/15	Kirk Cousins pass to Jamison Crowder at Philadelphia Eagles
By Opponent:	12/20/15	Tyrod Taylor run vs. Buffalo Bills

		TEAM TOTALS
No Penalties in Game		
By Redskins:	11/16/03	loss at Carolina Panthers, 20-17
By Opponent:	11/5/89	loss vs. Dallas Cowboys, 13-3
50 or More Points Sco	ored in a Game	
By Redskins:	10/23/05	win vs. San Francisco 49ers, 52-17
By Opponent:	11/15/10	loss vs. Philadelphia Eagles, 59-28
40 or More Points Sco	ored in a Game	
By Redskins:	11/15/15	win vs. New Orleans Saints, 47-14
By Opponent:	11/22/15	loss at Carolina Panthers, 44-16
		OFFENSIVE TOTALS
500 or More Total Ne		
By Redskins:	11/15/15	win vs. New Orleans Saints, 47-14 (510; 209 rushing, 301 passing)
By Opponent:	9/15/13	loss at Green Bay Packers, 38-20 (580; 139 rushing, 441 passing)
400 or More Total Ne	t Yards of Offe	nse
By Redskins:	12/26/15	win at Philadelphia Eagles, 38-24 (418; 67 rushing, 351 passing)
By Opponent:	12/20/15	win vs. Buffalo Bills, 35-25 (452; 240 rushing, 212 passing)
300 or More Net Yard	ds Rushing by T	leam
By Redskins:	11/3/85	win at Atlanta Falcons, 44-10 (307)
By Opponent:	11/29/59	loss at New York Giants, 45-14 (351)
200 or More Net Yard	ds Rushing by T	leam -
By Redskins:	11/15/15	win vs. New Orleans Saints, 47-14 (209)
By Opponent:	12/20/15	win vs. Buffalo Bills, 35-25 (240)
Individual 200-Yard l	Rushing Game	
By Redskins:	12/30/12	Alfred Morris (33-200-3 TDs) vs. Dallas Cowboys
By Opponent:	12/30/06	Tiki Barber (23-234-3 TDs) vs. New York Giants
Individual 150-Yard l	Rushing Game	
By Redskins:	12/30/12	Alfred Morris (33-200-3 TDs) vs. Dallas Cowboys
By Opponent:	12/8/13	Jamaal Charles (19-151-1 TD) vs. Kansas City Chiefs
Individual 100-Yard l	Rushing Game	
By Redskins:	9/20/15	Matt Jones (19-123-2 TDs) vs. St. Louis Rams
By Opponent:	11/22/15	Jonathan Stewart (21-102-1 TD) at Carolina Panthers
Two 100-Yard Rushe	na in the Some (Come
By Redskins:	12/4/05	Clinton Portis (27-136-2 TDs) & Rock Cartwright (9-118) at St. Louis Rams
By Opponent:	11/3/96	Darick Holmes (22-122-3 TDs) & Thurman Thomas (23-107-1 TD) at Buffalo Bills
Conceptive 100 Ver	d Duching Com	ee (Fomo Foogen)
Consecutive 100-Yard	9/13/15 -	
By Redskins:	9/20/15	Alfred Morris (25-121) vs. Miami Dolphins / Matt Jones (19-123-2 TDs) vs. St. Louis Rams
By Opponent:	10/11/15 -	Devonta Freeman (27-153-1 TD) at Atlanta Falcons / Chris Ivory (20-146-1 TD) at New York Jets /
	10/25/15	Doug Martin (19-136-0) vs. Tampa Bay Buccaneers / LaGarrette Blount (29-129-1 TD) at New England Patriots
Combined 200-Yard	Rushing by Two) Players
By Redskins:	12/30/12	263 by Alfred Morris (33-200-3 TDs) & Robert Griffin III (6-63-1 TD) vs. Dallas Cowboys
By Opponent:	9/9/13	238/212 by LeSean McCoy (31-184-1 TD) & Michael Vick (9-54-1 TD)/Bryce Brown (9-28) vs. Philadelphia Eagles
Individual with 30 or	More Carries	
By Redskins:	12/30/12	Alfred Morris (33-200-3 TDs) vs. Dallas Cowboys
By Opponent:	9/9/13	LeSean McCoy (31-184-1 TD) vs. Philadelphia Eagles
Individual with 25 or	More Carries	
By Redskins:	9/13/15	Alfred Morris (25-121) vs. Miami Dolphins
By Opponent:	11/8/15	LaGarrette Blount (29-129) at New England Patriots
Rushing Play of 60 or	· More Varde	
Rusning Flay of 00 of	10/14/12	76t hu Dohart Criffin III un Minnasoto Vikingo

By Redskins:10/14/1276t by Robert Griffin III vs. Minnesota VikingsBy Opponent:12/20/1560t by Mike Gillislee vs. Buffalo Bills

OFFENSIVE TOTALS

		OFFENSIVE TOTALS
Rushing Play of 40 or M	ore Yards	
By Redskins:	12/20/15	48 by Alfred Morris vs. Buffalo Bills
By Opponent:	11/15/15	70 by Mark Ingram vs. New Orleans Saints
Individual with Two or I	More Rushin	g Touchdowns
By Redskins:	9/20/15	Matt Jones (19-123-2 TDs) vs. St. Louis Rams
By Opponent:	11/2/14	Matt Asiata (10-26-3 TDs) at Minnesota Vikings
400 Net Yards Passing b	y Team	
By Redskins:	9/21/14	loss at Philadelphia Eagles, 37-34 (427)
By Opponent:	9/15/13	loss at Green Bay Packers, 38-20 (441)
300 Net Yards Passing b	y Team	
By Redskins:	12/26/15	win at Philadelphia Eagles, 46-31-4 TDs (351)
By Opponent:	12/26/15	win at Philadelphia Eagles, 56-37-1 TD (353)
Individual with 50 or Mo	ore Pass Atte	empts
By Redskins:	9/22/13	Robert Griffin III (50-32-326-1 INT-0 TDs) vs. Detroit Lions
By Opponent:	12/26/15	Sam Bradford (56-37-380-0 INT-1 TD) at Philadelphia Eagles
Individual with 40 or Mo	ore Pass Atte	empts
By Redskins:	12/26/15	Kirk Cousins (46-31-365-4 TDs) at Philadelphia Eagles
By Opponent:	12/26/15	Sam Bradford (56-37-380-1 TD) at Philadelphia Eagles
Individual with 30 or Mo	ore Pass Con	npletions
By Redskins:	12/26/15	Kirk Cousins (46-31-365-4 TDs) at Philadelphia Eagles
By Opponent:	12/26/15	Sam Bradford (56-37-380-1 TD) at Philadelphia Eagles
Individual with 25 or Mo	ore Pass Con	npletions
By Redskins:	12/26/15	Kirk Cousins (46-31-365-4 TDs) at Philadelphia Eagles
By Opponent:	12/26/15	Sam Bradford (56-37-380-1 TD) at Philadelphia Eagles
No Sacks Allowed		
By Redskins:	11/29/15	win vs. New York Giants (29 attempts by Kirk Cousins)
By Opponent:	11/8/15	loss at New England Patriots (39 attempts by Tom Brady)
Individual 400-Yard Pas	sing Game	
By Redskins:	9/21/14	Kirk Cousins (48-30-427-3 TDs-1 INT) at Philadelphia Eagles
By Opponent:	9/15/13	Aaron Rodgers (42-34-480-0 INTs-4 TDs) at Green Bay Packers
Individual 300-Yard Pas	sing Game	
By Redskins:	12/26/15	Kirk Cousins (46-31-365-4 TDs) at Philadelphia Eagles
By Opponent:	12/26/15	Sam Bradford (56-37-380-1 TD) at Philadelphia Eagles
Consecutive 300-Yard P	assing Game	s (Same Season)
Der Der Jeleinen	12/13/15 -	Kirk Cousins (31-24-300-1 INT-1 TD) at Chicago Bears; Kirk Cousins (28-22-319-4 TDs) vs. Buffalo Bills; Kirk Cousins (46-31-
By Redskins:	12/26/15	365-4 TDs) at Philadelphia Eagles
By Opponent:	9/21/14 - 9/25/14	Nick Foles (41-27-325-3 TDs) at Philadelphia Eagles; Eli Manning (39-28-300-4 TDs-1 INT) vs. New York Giants
)/23/14	
Individual with Four or By Redskins:	More Touch 12/26/15	down Passes Kirk Cousins (46-31-365-4 TDs) at Philadelphia Eagles
By Opponent:	11/22/15	Cam Newton (34-21-246-5 TDs) at Carolina Panthers
by opponent.	11/22/13	
Individual with Five or I By Redskins:	More Toucho 11/10/91	down Passes Mark Rypien (31-16-442-6 TDs) vs. Atlanta Falcons
By Opponent:	11/10/91	Cam Newton (34-21-246-5 TDs) at Carolina Panthers
Individual with 10 on M	ana Dagantia	-
Individual with 10 or Mo By Redskins:	10/25/15	
By Opponent:	10/23/13	Jordan Reed (11-72-2 TDs) vs. Tampa Bay Buccaneers Zach Ertz (13-122) at Philadelphia Eagles
Terdinal 200 March P	ululus Car	
Individual 200-Yard Red By Redskins:	10/21/01	Rod Gardner (6-208-1 TD) vs. Carolina Panthers
	10/21/01	
By Opponent:	11/10/14	Mike Evans (7-209-2 TDs) vs. Tampa Bay Buccaneers

		OFFENSIVE TOTALS
Individual 150-Yard R	eceiving Game	
By Redskins:	12/20/15	DeSean Jackson (6-153-1 TD) vs. Buffalo Bills
By Opponent:	10/25/15	Mike Evans (8-164-1 TD) vs. Tampa Bay Buccaneers
Individual 100-Yard R	-	
By Redskins: By Opponent:	12/26/15 12/26/15	Jordan Reed (9-129-2 TDs) at Philadelphia Eagles Zach Ertz (13-122) & Jordan Matthews (6-104-1 TD) at Philadelphia Eagles
By Opponent.	12/20/13	Zach Ertz (15-122) & Jordan Maturews (0-104-1 1D) at riniadelphia Eagles
Two 100-Yard Receive	rs in the Same	Game
By Redskins:	9/21/14	Pierre Garçon (11-138-1 TD) & DeSean Jackson 5-117-1 TD) at Philadelphia Eagles
By Opponent:	12/26/15	Zach Ertz (13-122) & Jordan Matthews (6-104-1 TD) at Philadelphia Eagles
Consecutive 100-Yard	Receiving Com	ec (Sama Season)
Consecutive 100-1 aru	12/13/15 -	Jordan Reed (9-120-1 TD) at Chicago Bears; DeSean Jackson (6-153-1 TD) vs. Buffalo Bills; Jordan Reed (9-129-2 TDs) at
By Redskins:	12/26/15	Philadelphia Eagles
D.O.	12/13/15 -	Alshon Jeffery (6-107-1 TD) at Chicago Bears; Sammy Watkins (5-111-2 TDs) vs. Buffalo Bills; Zach Ertz (13-122) & Jordan
By Opponent:	12/26/15	Matthews (6-104-1 TD) at Philadelphia Eagles
Pass Play of 80 or Mor		
By Redskins:	9/21/14	81t by Kirk Cousins to DeSean Jackson at Philadelphia Eagles
By Opponent:	11/22/12	85t by Tony Romo to Dez Bryant at Dallas Cowboys
Pass Play of 60 or Mor	e Yards	
By Redskins:	12/20/15	77t by Kirk Cousins to DeSean Jackson vs. Buffalo Bills
By Opponent:	11/15/15	60t by Drew Brees to Brandin Cooks vs. New Orleans Saints
Dage Diam of 40 on Mon	o Vondo	
Pass Play of 40 or Mor		774 hu Kish Cousing to Defense Ladvan an Duffeda Dilla
By Redskins:	12/20/15	77t by Kirk Cousins to DeSean Jackson vs. Buffalo Bills
By Opponent:	12/26/15	43 by Sam Bradford to Jordan Matthews at Philadelphia Eagles
Individual with Four o	r More Touchd	own Receptions
By Redskins:		Never
By Opponent:	11/18/07	Terrell Owens (8-173-4 TDs) at Dallas Cowboys
Individual with Thusa	an Mana Tauah	down Descentions
Individual with Three of By Redskins:	10/1/06	Santana Moss (4-138-3 TDs) vs. Jacksonville Jaguars
By Opponent:	12/14/14	Odell Beckham (12-143-3 TDs) at New York Giants
by opponent.	12/11/11	
Led Team in Both Rus	hing and Receiv	ving Yards in the Same Game
By Redskins:	1/1/12	Evan Royster (20-113 rushing, 5-52 receiving) at Philadelphia Eagles
By Opponent:	10/27/14	DeMarco Murray (19-141 rushing, 4-80 receiving) at Dallas Cowboys
100-Yard Rusher & 10	0-Vard Receive	or in the Same Game
By Redskins:	11/7/13	Alfred Morris (26-139) & Pierre Garçon (7-119-1 TD) at Minnesota Vikings
By Opponent:	11/8/15	LaGarrette Blount (29-129-1TD) & Brandon LaFell (5-102) at New England Patriots
		& 300-Yard Passer in the Same Game
By Redskins:	9/15/13	Alfred Morris (13-107), Pierre Garçon (8-143-1 TD) & Robert Griffin III (40-26-320-1 INT-3 TDs) at Green Bay Packers
By Opponent:	9/15/13	James Starks (20-132-1 TD), James Jones (11-178), Randall Cobb (9-128-1 TD) & Aaron Rodgers (42-34-480-0 INTs-4 TDs) at Green Bay Packers
* ** * * * * * * *		
	8	Touchdown and One Receiving Touchdown in the Same Game
By Redskins: By Opponent:	11/15/10 12/29/13	Keiland Williams (16-89-2 TDs rushing, 4-50-1 TD receiving) vs. Philadelphia Eagles Jerrel Jernigan (2-57-1 TD rushing, 6-90-1 TD receiving) at New York Giants
by opponent.	12/27/15	Scholseningan (2-57-1 1D rushing, 0-90-1 1D receiving) at new Tork Glains
Individual with at Leas	t One Rushing	Touchdown and One Touchdown Pass in the Same Game
By Redskins:	12/20/15	Kirk Cousins (28-22-319-4 TDs passing; 3-11-1 TD rushing) vs. Buffalo Bills
By Opponent:	10/18/15	Ryan Fitzpatrick (26-19-253-2 TDs passing, 4-31-1 TD rushing) at New York Jets
No Turnovers		
By Redskins:	12/26/15	win at Philadelphia Eagles, 38-24
By Opponent:	12/20/15	win vs. Buffalo Bills, 35-10
Touchdown Scored on		
By Redskins:	12/20/15	win vs. Buffalo Bills, 35-25
By Opponent:	12/26/15	win at Philadelphia Eagles, 38-24

		DEFENSIVE TOTALS
Held Opponent Und	ler 200 Net Yards	of Total Offense
By Redskins:	9/14/14	win vs. Jacksonville Jaguars, 41-10 (148; 25 rushing, 123 passing)
By Opponent:	11/22/15	loss at Carolina Panthers, 44-16 (186; 14 rushing, 172 passing)
Held Opponent Und		
By Redskins:	9/20/15	win vs. St. Louis Rams, 24-10 (213; 67 rushing, 146 passing)
By Opponent:	12/7/15	loss vs. Dallas Cowboys, 19-16 (267; 74 rushing, 193 passing)
Held Opponent Und		5
By Redskins:	12/26/15	win at Philadelphia Eagles, 38-24 (45)
By Opponent:	11/22/15	loss at Carolina Panthers, 44-16 (14)
Held Opponent Und		-
By Redskins:	12/26/15	win at Philadelphia Eagles, 38-24 (45)
By Opponent:	12/26/15	win at Philadelphia Eagles, 38-24 (67)
Held Opponent Und		-
By Redskins:	12/26/15	win at Philadelphia Eagles, 38-24 (45)
By Opponent:	12/26/15	win at Philadelphia Eagles, 38-24 (67)
Held Opponent Und	ler 100 Net Yards	Passing
By Redskins:	11/23/08	win at Seattle Seahawks, 20-17 (89)
By Opponent:	11/23/14	loss at San Francisco 49ers, 17-13 (77)
Held Opponent Und	ler 150 Net Yards	Passing
By Redskins:	9/14/14	win vs. Jacksonville Jaguars, 41-10 (123)
By Opponent:	11/23/14	loss at San Francisco 49ers, 17-13 (77)
Interception Return	for a Touchdow	n
By Redskins:	11/15/15	Dashon Goldson vs. New Orleans Saints (35 yards)
By Opponent:	10/11/15	Robert Alford at Atlanta Falcons (59 yards)
 –		
Individual with Thr By Redskins:	ee or More Intero 10/24/10	ceptions DeAngelo Hall at Chicago Bears (4)
By Opponent:	10/16/11	Kurt Coleman vs. Philadelphia Eagles (3)
Individual with Two	or More Interes	ntions
By Redskins:	o or More Interce 11/3/13	ptions DeAngelo Hall at Denver Broncos (2)
By Opponent:	10/11/15	Robert Alford at Atlanta Falcons (2)
Coven on Man G. 1	a hr Taa	
Seven or More Sack By Redskins:	s by Team 9/14/14	win vs. Jacksonville Jaguars, 41-10 (10)
By Opponent:	9/14/14 12/14/14	loss at New York Giants, 24-13 (7)
Six or More Sacks b By Redskins:	y Team 9/14/14	win vs. Jacksonville Jaguars, 41-10 (10)
By Opponent:	9/14/14	loss at New York Giants, 24-13 (7)
By Opponent.	12/14/14	1055 at 110W 10IK Oldill5, 24-13 (7)
Five or More Sacks	-	
By Redskins:	12/26/15	win at Philadelphia Eagles, 38-24 (5)
By Opponent:	11/22/15	loss at Carolina Panthers, 44-16 (5)
Individual with Fou		
By Redskins:	9/14/14	Ryan Kerrigan vs. Jacksonville Jaguars (4)
By Opponent:	12/1/13	Justin Tuck vs. New York Giants (4)
Individual with Thr	ee or More Sacks	
By Redskins:	12/26/15	Preston Smith at Philadelphia Eagles (3)
By Opponent:	12/1/13	Justin Tuck vs. New York Giants (4)
Individual with Two	o or More Sacks	
By Redskins:	12/26/15	Preston Smith at Philadelphia Eagles (3)
By Opponent:	12/7/15	DeMarcus Lawrence vs. Dallas Cowboys (2)
Fumble Returned fo	or Touchdown	
By Redskins:	12/26/15	DeAngelo Hall at Philadelphia Eagles (17 yards)
By Opponent:	10/25/15	Howard Jones vs. Tampa Bay Buccaneers (43 yards)

		SPECIAL TEAMS TOTALS
Kickoff Return for		
By Redskins:	11/22/15	Andre Roberts at Carolina Panthers (99 yards)
By Opponent:	9/21/14	Chris Polk at Philadelphia Eagles (102 yards)
Punt Return for a	Touchdown	
By Redskins:	10/26/08	Santana Moss at Detroit Lions (80 yards)
By Opponent:	9/13/15	Jarvis Landry vs. Miami Dolphins (69 yards)
Blocked Punt		
By Redskins:	10/18/15	Jeron Johnson at New York Jets
By Opponent:	9/24/15	Rashad Jennings at New York Giants
Missed Extra Point	Attempt	
By Redskins:	12/26/15	Dustin Hopkins at Philadelphia Eagles (wide left)
By Opponent:	10/4/15	Caleb Sturgis vs. Philadelphia Eagles (wide right)
Blocked Field Goal	Attempt	
By Redskins:	11/4/12	DeAngelo Hall vs. Carolina Panthers
By Opponent:	11/29/15	Jay Bromley vs. New York Giants
Blocked Field Goal	returned for a TI)
By Redskins:	9/24/72	Mike Bass vs. St. Louis Cardinals (32 yards)
By Opponent:	1/8/00	Ron Rice vs. Detroit Lions (94 yards)
Individual with Fiv	e or More Field G	coals
By Redskins:	11/4/07	Shaun Suisham at New York Jets (5)
By Opponent:	9/26/11	Dan Bailey at Dallas Cowboys (6)
Individual with Fou	ur or More Field (Goals
By Redskins:	11/15/15	Dustin Hopkins vs. New Orleans Saints (4)
By Opponent:	12/7/15	Dan Bailey vs. Dallas Cowboys (4)
Individual with Th	ree or More Field	Goals
By Redskins:	11/15/15	Dustin Hopkins vs. Dallas Cowboys (3)
By Opponent:	12/7/15	Dan Bailey vs. Dallas Cowboys (4)
Individual with 70-j	vard or Moro D	st
By Redskins:	9/25/14	Tress Way vs. New York Giants (77 yards)
By Opponent:	9/23/14	Donnie Jones at Philadelphia Eagles (70 yards)
Individual with 60-j	vard or More Pur	ht .
By Redskins:	12/13/15	Tress Way at Chicago Bears (64 yards)
By Opponent:	9/13/15	Matt Darr vs. Miami Dolphins (63 yards)
Individual with 50-	vard or More Fiel	d Goal
By Redskins:	10/18/15	Dustin Hopkins at New York Jets (54 yards)
By Opponent:	12/7/15	Dan Bailey vs. Dallas Cowboys (54 yards)
Back to Back Kicko	off Roturns for To	uchdowns
Back to Back Kicke By Redskins:	9/23/73	Herb Mul-Key at St. Louis Cardinals (97 yards)
By Opponent:	9/23/73	Don Shy at St. Louis Cardinals (97 yards)
Blocked Punt, Retu By Redskins:	irned for Touchdo 11/7/04	wn Rashad Ross at New York Jets (recovery in end zone)
By Opponent:	9/7/14	Alfred Blue at Houston (5 yards)
by Opponent.	2/ 1/ 14	Alled Dide at Houston (5 yards)
Successful Onside I		ue Tampa Ray Ruccanaars (kickad hy Dustin Honking recovered by Trenton Debiason)
By Redskins:	10/25/15	vs. Tampa Bay Buccaneers (kicked by Dustin Hopkins, recovered by Trenton Robinson)
By Opponent:	11/8/15	at New England Patriots (kicked by Stephen Gostkowski, recovered by Jonathan Freeny)
No Punts	11 / 100	
By Redskins:	11/5/00	loss at Arizona Cardinals, 16-15
By Opponent:	9/30/62	win vs. St. Louis Cardinals, 24-14





2015 Redskins Bios

STAFF BIOS



JAY GRUDEN

HEAD COACH

12th NFL Season // 2nd with Redskins

Jay Gruden is entering his second season with the Washington Redskins in 2015 after being named the 29th head coach in franchise history on January 9, 2014.

Previously a decorated quarterback in the college and Arena Football League ranks and a successful NFL assistant, Gruden assumed control of the Redskins in 2014 and guided the team through a campaign in which three different quarterbacks (Robert Griffin III, Kirk Cousins and Colt Mc-Coy) recorded victories as starters. He installed an offensive system that helped the Redskins to team records in completions (364) and completion percentage (66.5) and helped produce two Pro Bowlers in his first season, earning repeat berths for tackle Trent Williams and running back Alfred Morris.

Excluding interim coaches, Gruden, 46 at the time of his hiring, became the team's youngest head coaching hire since hiring eventual Pro Football Hall of Famer Joe Gibbs at 40 years of age in 1981. He became the first Redskins coach hired directly from an offensive coordinator role on another team since Norv Turner in 1994.

Before joining the Redskins, Gruden spent his previous three seasons as offensive coordinator for the Cincinnati Bengals. In his tenure in Cincinnati, the Bengals averaged 10 wins a season, making three consecutive playoff appearances and earning an AFC North championship in 2013. Members of the Bengals' offense accounted for seven Pro Bowl selections in his three seasons in Cincinnati.

Gruden was tasked with the development of quarterback Andy Dalton, a 2011 second-round pick. In three seasons together, Gruden helped Dalton to a 30-18 regular season record as a starter (.625), as Dalton's 30 wins in that time frame ranked tied for fifth-most among NFL quarterbacks. Dalton's 80 passing touchdowns rank third-most in NFL history for a quarterback in his first three seasons, trailing only Dan Marino (98) and Peyton Manning (85).

Prior to joining the Bengals, Gruden served two years with the Florida Tuskers of the United Football League from 2009-10. In 2009, Gruden served as offensive coordinator as the Tuskers compiled a 6-0 regular season record and earned a UFL championship game berth. In 2010, he assumed the roles of head coach and general manager and led the Tuskers to their second consecutive championship game appearance.

Gruden coached for seven seasons (2002-08) with the Tampa Bay Buccaneers, earning a Super Bowl championship ring as an offensive assistant in 2002. There he worked under his brother, Jon, then the Bucs' head coach, and current Redskins President Bruce Allen, the Bucs' general manager from 2004-08. Gruden helped guide the Buccaneers to the team's first league championship, a 48-21 victory in Super Bowl XXXVII.

Gruden also ranks among the most outstanding players and coaches in the history of the Arena Football League, having won six combined league championships – four as a quarterback and two as a head coach. Gruden played quarterback (2002-03) and served as head coach (2004-08) of the AFL's Orlando Predators, all while simultaneously working as an offensive assistant with the Buccaneers. In all, Gruden served as head coach of the Predators for nine seasons (1998-2001 and 2004-08), leading the Predators to four championship game appearances and two league titles as a coach. During a two-year hiatus from coaching the Predators in 2002-03, he returned to the playing field as Orlando's quarterback, leading the Predators to playoff appearances in both seasons.

In his eight seasons as a player in the AFL, Gruden completed 1,673of-2,775 passes (60.3 percent) for 21,578 yards with 398 touchdowns and 99 interceptions. In addition to his time with Orlando, he spent six seasons (1991-96) at quarterback for the Tampa Bay Storm, winning four AFL titles and being named MVP of ArenaBowl VII in 1993. He was also named the 1992 AFL Most Valuable Player and was honored with induction into the AFL Hall of Fame in 1999.

Gruden played quarterback for four seasons for former Redskins draft pick Howard Schnellenberger at the University of Louisville (1985-88) and was a two-time team MVP.

Gruden was born March 4, 1967 in Tiffin, Ohio. He and his wife, Sherry, have three sons — J.J., Joey and Jack.

GRUDEN FOOTBALL HISTORY

1985-88	Quarterback	University of Louisville
	•	University of Louisville
1989	Student Assistant	University of Louisville
1990	Quarterback	Barcelona Dragons (WLAF)
1990	Quarterback	Sacramento Surge (WLAF)
1990-91	Graduate Assistant	University of Louisville
1991-96	Quarterback	Tampa Bay Storm (AFL)
1997	Offensive Coordinator	Nashville Kats (AFL)
1998-2001	Head Coach	Orlando Predators (AFL)
2002-08*	Offensive Assistant	Tampa Bay Buccaneers
2002-03*	Quarterback	Orlando Predators
2004-08*	Head Coach	Orlando Predators
2009	Offensive Coordinator	Florida Tuskers (UFL)
2010	Head Coach	Florida Tuskers
2011-13	Offensive Coordinator	Cincinnati Bengals
2014-Present	Head Coach	Washington Redskins

*Held jobs concurrently



2015 WASHINGTON REDSKINS MEDIA GUIDE

THE GRUDEN FILE

GRUDEN BY THE NUMBERS

21,578

Career passing yards in the AFL

<u>4,778</u>

Career postseason passing yards in the AFL, third-most all-time

4.136 Passing yards by Gruden's 2013 Bengals, a team record

1999

Year of induction into the AFL Hall of Fame

<u>398</u> Career AFL passing touchdowns

84.0

Percentage of goal-to-go drives culminating in TDs for the 2013 Bengals, tops in the NFL

<u>80</u>

Andy Dalton passing TDs under Gruden, third-most in an NFL player's first three years

<u>66.5</u>

2014 Redskins' completion percentage in Gruden's first season, a team record

<u>13</u> Combined years as a quarterback in the NCAA, WLAF and AFL

10

NFL seasons coaching with the Buccaneers (2002-08) and Bengals (2011-13)

Arena Bowl championships (four as a player, two as a coach)

NFL teams, including Gruden's Bengals, to make three playoff appearances from 2011-13

<u>4</u>

Ranking by the AFL on its 2012 list of the league's 25 Greatest Players

REDSKINS COACHING HISTORY

The Washington Redskins have had 28 different head coaches preside over 29 head coaching tenures in team history.

	6	/
1.	Lud Wray	1932
2.	Lone Star Dietz	1933-34
3.	Eddie Casey	1935
4.	Ray Flaherty	1936-42
5.	Arthur "Dutch" Bergman	1943
6.	Dudley DeGroot	1944-45
7.	A.G. "Turk" Edwards	1946-48
8.	John Whelchel	1949
9.	Herman Ball	1949-51
10.	Dick Todd	1951 (Interim)
11.	Earl "Curly" Lambeau	1952-53
12.	Joe Kuharich	1954-58
13.	Mike Nixon	1959-60
14.	Bill McPeak	1961-65
15.	Otto Graham	1966-68
16.	Vince Lombardi	1969
17.	Bill Austin	1970
18.	George Allen	1971-77
19.	Jack Pardee	1978-80
<i>20</i> .	Joe Gibbs**	1981-92
21.	Richie Petitbon	1993
22.	Norv Turner	1994-2000
23.	Terry Robiskie	2000 (Interim)
24.	Marty Schottenheimer	2001
25.	Steve Spurrier	2002-03
26.	Joe Gibbs**	2004-07
27.	Jim Zorn	2008-09
28.	Mike Shanahan	2010-13
29.	Jay Gruden	2014-Present

Pro Football Hall of Famers *bolded and italicized.* ** Considered both the 20th and 26th head coach in franchise history

AFL HALL OF FAMER - CAREER STATS

				PA	SSING				R	USHING	Ì
Year	Team	Comp	Att	Pct	Yds	Rating	TD	Int	Att	Yds	TD
1991	Tampa Bay Storm	127	199	63.8	1504	96.4	26	11	17	55	2
1992	Tampa Bay Storm	188	305	61.6	2568	107.6	50	15	13	37	0
1993	Tampa Bay Storm	187	312	59.9	2526	99.9	41	14	15	15	1
1994	Tampa Bay Storm	206	368	56.0	2622	98.1	49	12	9	32	2
1995	Tampa Bay Storm	198	352	56.3	2787	100.2	45	11	20	7	0
1996	Tampa Bay Storm	274	443	61.9	3616	114.0	70	14	8	-14	0
2002	Orlando Predators	310	501	61.9	3621	101.1	68	20	7	-4	0
2003	Orlando Predators	183	295	62.0	2334	123.5	49	2	3	2	0
TOTAL		1673	2775	60.3	21578	105.7	398	99	92	130	5

HONORS: Most Valuable Player (1992), First-Team All-Arena (1992), All-Star Game (1993), First-Team All-Arena (1995), 10th Anniversary Team (1996), AFL Hall of Fame Inductee (1999), All-ArenaBowl Team (1999), Second-Team 15th Anniversary Team (2001), 20 Greatest Players - No. 4 (2006), 25 Greatest Players - No. 4 (2012)

ARENABOWL APPEARANCES: ArenaBowl V Champion (Quarterback, Tampa Bay Storm, 1991), ArenaBowl VII Champion* (Quarterback, Tampa Bay Storm, 1993), ArenaBowl IX Champion (Quarterback, Tampa Bay Storm, 1995), ArenaBowl X Champion (Quarterback, Tampa Bay Storm, 1996), ArenaBowl XII Champion (Head Coach, Orlando Predators, 1998), ArenaBowl XIII Runner-up (Head Coach, Orlando Predators, 1999), ArenaBowl XIV Champion (Head Coach, Orlando Predators, 2000), ArenaBowl XX Runner-up (Head Coach, Orlando Predators, 2006)

* Named ArenaBowl VII Most Valuable Player

AFL COACHING RECORD: 93-61 (.604)



Joe Barry was named the Redskins' defensive coordinator on January 20, 2015.

Barry is entering his 14th NFL season, including his third as a defensive coordinator. Entering the 2015 season, his record including having been a member of a defensive staff that has finished in the Top 10 in total defense five times, including No. 1 overall units in 2002 and 2005. Under Barry, Tampa Bay Buccaneers Hall of Fame linebacker Derrick Brooks was named the 2002 NFL Defensive Player of the Year.

Barry most recently served as linebackers coach for the San Diego Chargers from 2012-14. Prior to his tenure in San Diego, he was the linebackers coach for Southern California from 2010-11. Barry helped mold linebacker Malcolm Smith into a 2011 draft selection who eventually went on to become the MVP of Super Bowl XLVIII.

Barry returned to Tampa Bay for his second stint with the team in 2009, again serving as the team's linebackers coach. During his first tenure with Tampa Bay from 2001-06 the defense allowed the least passing yards per game (177.2), the second-lowest yards per game (285.7) and the second-fewest points per game (17.4). In addition, Buccaneers linebackers were named to the Pro Bowl seven times in his first six seasons.

In 2002, Barry helped lead the Buccaneers to their first championship in franchise history with a 48-21 win against the Raiders in Super Bowl XXXVII. The title game featured the Buccaneers' top-ranked defense (252.8 yards per game) against the Raiders' top-ranked offense (389.8), but the Bucs' defense limited Oakland to 269 yards. Tampa Bay forced five interceptions, three of which were returned for touchdowns, including a gamesealing 44-yard interception return for touchdown by Brooks in the fourth quarter.

Barry served as the defensive coordinator for the Detroit Lions from 2007-08, where he led units that ranked tied for third in the NFL in takeaways (37) in 2007 and 10th in sacks per pass play in 2008. His NFL coaching career began in San Francisco in 2000, serving as a defensive quality control coach.

Barry began his prep career at Ames (Iowa) H.S. before finishing at Fairview H.S. in Boulder, Colo. Barry played linebacker at Michigan from 1989-90 before transferring to USC in 1991, earning varsity letters in the 1992 and '93 seasons. He began his coaching career for the Trojans in 1995. In 1996, he joined the Northern Arizona staff, coaching linebackers and defensive ends for three seasons. Barry was then hired to coach linebackers at Nevada-Las Vegas in 1999.

Barry and his wife, Chris, have two daughters, Camryn and Lauren, and twin sons, Nick and Sam.

BARRY FOOTBALL HISTORY

1989-90	Linebacker	Michigan
1991-93	Linebacker	Southern California
1995	Graduate Asst./Defensive Line	Southern California
1996-98	Linebackers/Defensive Ends Coach	Northern Arizona
1999	Linebackers Coach	Nevada-Las Vegas
2000	Defensive Quality Control	San Francisco 49ers
2001-06	Linebackers Coach 7	ampa Bay Buccaneers
2007-08	Defensive Coordinator	Detroit Lions
2009	Linebackers Coach 7	ampa Bay Buccaneers
2010-11	Linebackers Coach	Southern California
2012-14	Linebackers Coach	San Diego Chargers
2015-Present	Defensive Coordinator	Washington Redskins



BEN KOTWICA Special Teams Coordinator 9th NFL Season // 2nd with Redskins

Ben Kotwica was named as the Redskins' special teams coordinator on January 15, 2014.

Kotwica is entering his ninth NFL season and his second with the Redskins in 2015 after spending the first seven years of his NFL career in various coaching capacities with the New York Jets. Before assuming the role of coordinator for the Jets in 2013, Kotwica assisted with the Jets' special teams in multiple roles across the 2007-12 seasons.

In his first season in Washington in 2014, Kotwica's tutelage and eye for talent helped first-year punter Tress Way (47.5 yards per punt) become the first member of the Redskins to lead the NFL in punting for a season since Sam Baker in 1958. Way's average ranked fourth in team history, a feat he accomplished in a season in which he was given 10 days to earn the punting job after being claimed off waivers late in the preseason. Kotwica also helped kicker Kai Forbath successfully convert 24-of-27 field goals (88.9 percent) in 2014, the third-highest percentage in a single season in franchise history.

Prior to Kotwica's arrival in Washington, the Jets accounted for 10 combined kick and punt return touchdowns during his time as an assistant in New York, tied for most in the AFC and tied for second-most in the NFL. The Jets averaged a league-best 24.6 yards per kick return in those six seasons and had a kick returner finish in the Top 5 in the NFL in kick return four times (Joe McKnight, 2012; Joe McKnight, 2011; Brad Smith, 2010; and Leon Washington, 2007). Kotwica helped Leon Washington earn his first career Pro Bowl berth as a kick returner following the 2008 season.

In addition to his football career, Kotwica's background includes his time as a decorated officer who spent eight years in the United States Army after graduating from the United States Military Academy at West Point. His military career included operations in Bosnia-Herzegovina, Korea and Iraq.

Kotwica was commissioned as a 2nd Lieutenant in the Aviation Branch of the Army and was selected to fly the AH-64 Apache Longbow, the world's best attack helicopter. He was an Attack Helicopter Platoon Leader in support of the 82nd Airborne Division from 1998-2001, where he was responsible for the health and welfare of 20 soldiers.

In 2000, Kotwica deployed to Bosnia-Herzegovina for eight months before returning to the states to attend the Aviation Captain Career course. He completed the course in the top 10 percent of his class. Two years later, he returned overseas to Camp Page, Korea where he served as a Military Intelligence Officer for six months. In early 2003, he was selected to serve as the Battalion Executive Officer for a unit comprised of more than 300 soldiers, 24 attack helicopters and more than \$400 million worth of equipment.

In January 2004, he briefly returned to Fort Hood, Texas to serve as the Training Officer for the 1st Calvary Division. Two months later, he deployed in support of Operation Iraqi Freedom II, serving as a Combat Attack Helicopter Commander and flying more than 1,000 combat hours in support of five maneuver Brigades within the 1st Calvary Division. His missions included convoy security operations; VIP escorts for former President George W. Bush, former Secretary of Defense Donald Rumsfeld and former Secretary of State Condoleezza Rice; and search and destroy missions to suppress insurgent activities.

During his service, Kotwica was awarded with the Army Achievement Medal, the Army Commendation Medal, the Meritorious Service Medal and the Bronze Star.

Kotwica played at Army from 1993-96 and was a three-year starter at linebacker. He was the captain of the only 10-win team in Army history, leading the Black Knights to a 10-2 record and the program's most recent Commander-in-Chief's Trophy in 1996.

2015 WASHINGTON REDSKINS MEDIA GUIDE

Kotwica and his wife, Christina, have four children: daughters, Analyssa and Arianna, and sons, Christian and Brayden.

KOTWICA FOOTBALL HISTORY

1993-96	Linebacker U	Inited States Military Academy
2005-06	Defensive Coordinator	USMA Prep School
2007-08	Quality Control - Defense/Spe	ecial Teams New York Jets
2009-12	Assistant Special Teams Coach	n New York Jets
2013	Special Teams Coordinator	New York Jets
2014-Present	Special Teams Coordinator	Washington Redskins



SEAN MCVAY OFFENSIVE COORDINATOR 7TH NFL SEASON // 6TH WITH REDSKINS

Sean McVay was named the Redskins' offensive coordinator on January 15, 2014. McVay enters the 2015 season in his second season as the team's offensive coordinator after spending three seasons as the team's tight ends coach (2011-13) and one as an offensive assistant (2010).

In his first season as Offensive Coordinator in 2014, McVay helped the offense to a top 10 league ranking in yards per play (5.7) despite starting three different quarterbacks. His work with the three passers was instrumental in setting a team record for completion percentage (66.5 percent) and helped facilitate the explosive debut season of wide receiver DeSean Jackson, who averaged a league-best 20.9 yards per reception and became only the fourth player in team history to lead the NFL in that category.

In 2013, McVay played a crucial role in the development of rookie tight end Jordan Reed, who compiled 45 receptions for 499 yards – both Redskins' single-season rookie tight end records – despite Reed playing in only nine games. Under McVay's tutelage, Reed joined Chris Cooley (2004) as the only Redskins tight ends named to the PFWA All-Rookie Team. In addition, McVay helped tight end Logan Paulsen from an undrafted free agent into a 30-game starter from 2010-13, with Paulsen increasing his reception totals each season.

During Washington's NFC East championship season in 2012, McVay's unit produced despite losing starting tight end Fred Davis to a torn Achilles tendon in Week 7. Davis had led the team in both receptions (24) and receiving yards (325) through seven games before being placed on the Reserve/Injured list. McVay guided a unit that provided reliable receiving options on top of contributing significantly as blockers to the Redskins' league-leading 2,709 rushing yards.

In 2011, McVay played an integral role in Davis' emergence, as the thenfourth-year tight end surpassed his previous career highs despite playing in only 12 games. Davis caught 59 passes for 796 yards, the second-highest total on the team in both categories. Before missing the final four games of the season, Davis was on pace to set a franchise record in receiving yards by a tight end and was on pace to post the first 1,000-yard receiving season by a tight end in Redskins history.

McVay served as an offensive assistant to the Redskins in 2010, in addition to working with the tight ends during the final four weeks of the season following coach Jon Embree's departure. The Redskins offense ranked eighth in the NFL in passing yards per game (244.6) and tight end Chris Cooley ranked second among NFL tight ends in receptions (77) and third in receiving yards (849). The offensive unit also set a franchise record for completions in a season (349), and registered a touchdown pass in 15 consecutive games for the first time in team history. The Redskins' offense led the NFL with nine completions of at least 50 yards, including one in four consecutive games for the first time since 1987.

McVay joined the Redskins prior to the 2010 season after an undefeat-


ed regular season with the Florida Tuskers of the United Football League (UFL). The Tuskers finished a perfect 6-0 before losing in the UFL's inaugural championship game. McVay served as the Tuskers tight ends coach in addition to working closely with the team's running backs. McVay originally entered the National Football League as an offensive assistant with the Tampa Bay Buccaneers in 2008.

During his time in Tampa Bay, McVay worked closely with wide receiver er Antonio Bryant, who recorded career highs in receptions (83), receiving yards (1,248), and touchdowns (seven), en route to winning The Sporting News Comeback Player of the Year Award.

McVay graduated from Miami University (Ohio) where he played wide receiver from 2004-07, earning Miami's Scholar-Athlete Award in 2007. His grandfather, John, served in various roles – including vice president/director of football operations from 1983-94 – for the San Francisco 49ers from 1979-95, overseeing five Super Bowl championship squads and earning induction into the 49ers Hall of Fame in 2013.

MCVAY FOOTBALL HISTORY

2004-07	Wide Receiver	Miami University
2008	Coaching Assistant	Tampa Bay Buccaneers
2009	Tight Ends Coach	Florida Tuskers (UFL)
2010	Offensive Assistant	Washington Redskins
2011-13	Tight Ends Coach	Washington Redskins
2014-Present	Offensive Coordinator	Washington Redskins



Robb Akey was named as the Redskins' defensive line coach on February 2, 2015.

Akey joined the Redskins with 26 years of coaching experience, including serving as the assistant defensive line coach for the Minnesota Vikings in 2014. Akey assisted with a defensive line that featured three new starters (defensive end Everson Griffen and defensive tackles Sharrif Floyd and Linval Joseph), helping Griffen post 12.0 sacks and rank second in the NFC and fourth in the NFL among defensive ends in that category. Under Akey's tutelage, Griffen was named NFC Defensive Player of the Month for October after posting an NFC-best six sacks in a four-game span.

Prior to entering the NFL with the Vikings, Akey was the Head Coach at the University of Idaho from 2007-12, leading the Vandals to their second bowl game in school history in 2009. That season, Akey led the second biggest turnaround in college football that year, improving the Vandals to 8-5 from 2-10 a year earlier. Akey's six-year stay at Idaho is tied for the third-longest tenure in Idaho history. In July 2009, Akey traveled overseas to show support for military installations in the Middle East with 4 other NCAA head football coaches.

Before his time at Idaho, Akey spent the previous eight seasons at Washington State, where he mentored the defensive line from 1999-2002 and served as Defensive Coordinator from 2003-06. While coaching the Cougars, Akey led defensive tackle Rien Long to 1st-Team All-America honors as well as the Outland Trophy, given annually to the nation's top interior lineman, in 2002. That season, Akey helped the Washington State defense set a school record for sacks with 55.

As the Cougars' Defensive Coordinator, Akey led one of the best defenses in school history. In 2003, Washington State led the nation in takeaways with 48 in addition to finishing fifth in pass efficiency defense and sixth in rush defense. While at Washington State, Akey helped the Cougars finish

with three consecutive 10-win seasons and top-10 finishes from 2001-03, including winning the 2002 PAC-10 Championship and earning a trip to the 2003 Rose Bowl.

Akey spent 4 seasons (1995-98) at Northern Arizona, starting as Special Teams Coordinator and Linebacker Coach before being promoted to Defensive Coordinator in 1996.

Akey received his first coaching job in 1988 at his alma mater, Weber State. He started as an assistant defensive line coach for one season before being promoted to defensive line coach. Akey coached at Weber State from 1988-94, spending time as the defensive line coach, special teams coordinator and recruiting coordinator. From 1984-87, Akey appeared at tight end, outside lineabcker and defensive end during his four-year playing career at Weber State. Akey finished his career as the Wildcat leader in sacks and was named first-team All-Big Sky as a senior in 1987 in addition to receiving honorable mention All-American honors.

A native of Colorado Springs, Colo., Akey is a 1984 graduate of Wasson H.S. Akey and wife, Molly, have two sons, Jack and Daniel.

AKEY FOOTBALL HISTORY

1984-87	Tight End/Linebacker/Defensive End	d Weber State
1988	Assistant Defensive Line Coach	Weber State
1989-94	Special Teams/Defensive Line Coach	Weber State
1995	Special Teams/Linebackers Coach	Northern Arizona
1996-98	Defensive Coordinator	Northern Arizona
1999-2002	Defensive Line Coach	Washington State
2003-06	Defensive Coordinator	Washington State
2007-12	Head Coach	Idaho
2014	Assistant Defensive Line Coach	Minnesota Vikings
2015-Present	Defensive Line Coach	Washington Redskins



Bradford Banta was named the Redskins' assistant special teams coach on February 4, 2014. He is entering his second season with the team in 2015.

Prior to joining the Redskins, Banta spent six seasons with the Detroit Lions in various coaching capacities. From 2012-13, Banta served as the Lions' assistant linebackers coach. Under his guidance in 2012, the Lions linebacker corps of Stephen Tulloch, Justin Durant and DeAndre Levy led the Lions in total tackles, finishing with 112, 103 and 81, respectively. In 2013, he contributed to a breakout season for Levy, who led all NFL linebackers with six interceptions.

Banta served as the Lions' assistant special teams coach for four seasons from 2008-11. Banta helped John Wendling tie for first in the NFL in special teams tackles over the 2010-12 seasons (51). Under Banta in 2011, kicker Jason Hanson finished with 126 points, the fourth-best single-season total in Lions history, and Hanson's five 50-yard field goals made him the first player in NFL history to kick 50 50-yard field goals in his career.

In 2010, the Lions' kick return unit was the third-most improved unit in the NFL in kickoff return average with 3.5 more yards per return than in 2009. Detroit also had the NFL's 10th-most significant improvement in punt return average in 2010 (8.8 avg. in 2009, 12.1 avg. in 2010). Detroit had the fourth-most improved kickoff coverage unit, allowing an average of 2.7 less yards per each kick return in 2010.

Before joining the Lions as a coach in 2008, Banta spent the 2007 season as a tight ends coach for the University of Tennessee-Chattanooga.

After being drafted by the Indianapolis Colts in the fourth round of the 1994 NFL Draft, Banta spent six seasons with the Colts and established himself as one of the league's best long snappers. He joined the New York Jets for the 2000 season before playing three seasons with the Detroit Lions from 2001-03. He finished his 11-year playing career with Buffalo in 2004.

Upon his retirement from the NFL, Banta worked with George Wright Construction, as a supervisor, for a year and in Chase's Home Financial Division for nearly two years in Chattanooga, Tenn.

Banta was a two-year starter at tight end at the University of Southern California (1989-93) as well as a four-time letter-winner. He earned Honorable Mention All-Pac 10 Conference honors as a junior and senior and received his bachelor's degree in communications with a minor in sociology in 1993.

A native of Baton Rouge, La., Banta was a Parade All-American as a senior at University High School and helped them to the state championship (1988) while playing tight end and linebacker. He and his wife, Amy, have three children.

BANTA FOOTBALL HISTORY					
1989-93	Tight End		Southern California		
1994-99	Tight End/Long Sna	pper	Indianapolis Colts		
2000	Tight End/Long Sna	pper	New York Jets		
2001-03	Tight End/Long Sna	Tight End/Long Snapper			
2004	Tight End/Long Sna	Tight End/Long Snapper			
2007	Tight Ends Coach	University of	of Tennessee-Chattanooga		
2008-11	Assistant Special Tea	ms Coach	Detroit Lions		
2012-13	Assistant Linebacker	Assistant Linebackers Coach			
2014-Present	Assistant Special Tea	ams Coach	Washington Redskins		



Malcolm Blacken enters his third season as the Redskins' Director of Player Development in 2015 after being named to the position on March 13, 2013.

Blacken's hiring served to start his third stint with Washington, having previously served as a strength and conditioning coach for the Redskins on two previous occasions (1996-2000 and 2010). In his last season in Washington in 2010, Blacken was responsible for assisting with all aspects of the Redskins' strength and conditioning program.

From 2011-12, Blacken served as the Director of Speed, Strength & Conditioning for the University of Colorado. He worked directly with the football program on a day-to-day basis while overseeing the speed, strength and conditioning needs of all 16 of Colorado's varsity programs.


In between his first two stops in Washington, Blacken spent nine years as Detroit Lions' strength and conditioning coach from 2001-09. Blacken was an assistant strength coach for the University of Virginia's football program in 1995 and worked with all other sports in the Cavaliers' athletic department as well. For three years (1992-94), Blacken served as the head strength and conditioning coach for George Mason University, where he oversaw the program for all of the university's varsity sports.

Blacken began his coaching career at the University of South Carolina in 1990-91 as the football program's assistant strength and conditioning coach.

Blacken graduated from Virginia Tech in 1989 with bachelor's degrees in art and physical education. He was a Hokies running back from 1984-88

and was a four-time letter winner. While at Virginia Tech, Blacken was a two-time winner of the Super Iron Hokie Award (1987-88), which is given yearly to the football program's strongest player at each position.

Off the field, Blacken is an accomplished artist whose paintings have been displayed across the country. Recently, he participated in the 2014 NFLPA Smocks & Jocks Jazz Brunch and Art Auction during Super Bowl Week in New York City. More about Blacken's art can be be accessed by visiting ArtByMalcolm.com.



The Washington Redskins named Bill Callahan as the team's offensive line coach on January 15, 2015.

Callahan is entering his 17th NFL season in 2015 as part of a career that includes head coaching stints at both the pro and collegiate levels as well as the 2002 AFC Championship with the Oakland Raiders.

Entering 2015, Callahan has been a member of an offensive staff that has finished in the Top 5 in the NFL in rushing or passing 10 times, including a No. 1 overall finish in rushing twice (2000, 2009) and passing once (2002). Callahan has had 10 offensive linemen combine for 22 Pro Bowl selections during his career.

Prior to joining the Redskins, Callahan most recently served as offensive coordinator/offensive line coach for the Dallas Cowboys from 2012-14 and helped guide the franchise to its first NFC East title since 2009 in his final season. In 2014, the Cowboys finished second in the NFL in rushing (147.1) with running back DeMarco Murray leading the league in rushing and setting a Dallas franchise record with 1,845 yards. Callahan had two offensive linemen named to The Associated Press' 2014 All-Pro team (tackle Tyron Smith and guard Zack Martin) and had another (center Travis Frederick) selected with Smith and Martin to the Pro Bowl.

Callahan, 58 at the time of his hiring, served as assistant head coach/ offensive line coach of the New York Jets from 2008-11. During his tenure with the Jets, the offense ranked second in the NFL in rushing yards per game (137.9) and appeared in two consecutive AFC Championship games (2009-10). In his four seasons, Callahan coached three offensive linemen to nine Pro Bowl appearances (Nick Mangold, 4; D'Brickashaw Ferguson, 3; and Alan Faneca, 2) and helped Mangold earn AP All-Pro honors in the 2009-10 seasons.

Prior to his time in New York, Callahan served as head coach at the University of Nebraska from 2004-07, leading the Cornhuskers to a Big 12 Conference Championship Game appearance in 2006 and two bowl invitations in his four seasons.

Callahan spent six seasons with the Oakland Raiders from 1998-2003, serving as offensive coordinator for four years before becoming the 13th head coach in Raiders history from 2001-02. In 2002, Oakland's offense set a team record for total offense with an NFL-best 6,237 yards and led the NFL in passing yards (4,689) en route to an appearance in Super Bowl XXXVII. He became the fourth rookie head coach in NFL history to earn a Super Bowl berth.

Before joining the Raiders, Callahan coached the offensive line for the Philadelphia Eagles from 1995-97. His unit helped the Eagles rank second in the NFC in passing, fifth in rushing and third in total offense in 1997. Prior to joining the Eagles, Callahan accrued 15 seasons of coaching experience in various capacities at Illinois (1980-86), Northern Arizona (1987-88), Southern Illinois (1989) and Wisconsin (1990-94).

Callahan started at quarterback for three seasons (1975-77) at Illinois Benedictine (lisle, Ill.) where he earned honorable-mention all-America honors in 1976 and 1977 and graduated with a BA in Physical Education in 1978. In 2004, he was inducted into the Benedictine University Athletics Hall of Fame.

Callahan was born in Chicago, where he attended Mendel Catholic H.S. He and his wife, Valerie, have four children: daughters Cathryn and Jaclyn, and sons Brian and Daniel.

CAI	LLAHAN FOOTBALL H	IISTORY
1975-77	Quarterback	Benedictine (Ill.)
1978	Assistant Coach	Oak Lawn H.S. (Ill.)
1979	Assistant Coach	De La Salle H.S. (Ill.)
1980-81	Associate Coach	Illinois
1982-83	Special Teams/Tight Ends Coach	Illinois
1984-85	Offensive Line Coach	Illinois
1986	Quarterbacks Coach	Illinois
1987-88	Offensive Line Coach	Northern Arizona
1989	Offensive Coordinator	Southern Illinois
1990-94	Offensive Line Coach	Wisconsin
1995-97	Offensive Line Coach	Philadelphia Eagles
1998	Offensive Coordinator/Tight Ends Coach	Oakland Raiders
1999-2001	Offensive Coordinator/Off. Line Coach	Oakland Raiders
2002-03	Head Coach	Oakland Raiders
2004-07	Head Coach	Nebraska
2008-11	Assistant Head Coach/Off. Line Coach	New York Jets
2012-14	Offensive Coordinator/Off. Line Coach	Dallas Cowboys
2015-Present	Offensive Line Coach	Washington Redskins



Matt Cavanaugh was named as the Redskins' quarterbacks coach on January 28, 2015.

Cavanaugh joined the Redskins in 2015 with 22 seasons of previous coaching experience across the professional and collegiate levels. The 2015 season will mark the 32nd NFL season of Cavanaugh's career, including 14 combined seasons as a quarterback for the New England Patriots, San Francisco 49ers, Philadelphia Eagles and New York Giants from 1978-91 and 17 seasons as an NFL coach.

Cavanaugh most recently served as quarterbacks coach of the Chicago Bears from 2013-14. In 2013, under Cavanaugh's tutelage, the Bears' quarterbacks rewrote the franchise singleseason record books setting team records in passer rating (96.9), passing yards (4,450), passing touchdowns (32) and completion percentage (64.4). It was his second stint in Chicago after having served as the team's offensive coordinator from 1997-98.

Cavanaugh spent four seasons working with quarterbacks for the New York Jets from 2009-12. During those four seasons, the Jets made two AFC Championship game appearances.

Cavanaugh joined the Jets after four seasons as the offensive coordinator and quarterbacks coach at his alma mater, the University of Pittsburgh, in 2005-08. It was his second stint at Pitt after making his coaching debut in 1993 working with the Panthers' tight ends. As offensive coordinator, Cavanaugh helped tutor future NFL running backs LeSean McCoy and LaRod Stephens-Howling.

Cavanaugh served as the Baltimore Ravens' offensive coordinator from 1999-2004, a tenure that included the franchise's 34-7 Super Bowl XXXV victory in 2000. During that season, the Ravens ground game churned out a franchise-record 2,199 yards, fifth most in the NFL.

Prior to his first tenure in Chicago from 1997-98, Cavanaugh served as quarterbacks coach for the San Francisco 49ers in 1996, helping Steve

Young lead the NFL in passer rating (97.2) and completion percentage (67.7). He got his first taste of NFL coaching in 1994, working as the quarterbacks coach of the Arizona Cardinals, a position he held for two years.

Cavanaugh won two Super Bowl titles as a backup quarterback with the New York Giants (Super Bowl XXV) and the 49ers (Super Bowl XIX). He was a second-round selection (50th overall) of the Patriots in 1978 NFL Draft, spending five seasons with New England (1978-82) before stints with the 49ers (1983-85), Eagles (1986-89) and Giants (1990-91). He appeared in 112 career contests with 19 starts, completing 305-of-579 passes for 4,332 yards and 28 touchdowns.

As a collegiate quarterback, Cavanaugh guided Pitt to the 1976 National Championship and was named the Sugar Bowl MVP after a 27-3 victory over Georgia. He earned All-America honors as a senior in 1977. Cavanaugh earned his bachelor's degree from Pitt in administration of justice.

À native of Youngstown, Ôhio, Cavanaugh attended Chaney H.S. He is married to his wife, Maria. He has three children: Amy, Andrew, and Mollie.

CAVANAUGH FOOTBALL HISTORY

1974-77	Quarterback	Pittsburgh
1978-82	Quarterback	New England Patriots
1983-85	Quarterback	San Francisco 49ers
1986-89	Quarterback	Philadelphia Eagles
1990-91	Quarterback	New York Giants
1993:	Tight Ends Coach	Pittsburgh
1994-95	Quarterbacks Coach	Arizona Cardinals
1996	Quarterbacks Coach	San Francisco 49ers
1997-98	Offensive Coordinator	Chicago Bears
1999-2004	Offensive Coordinator	Baltimore Ravens
2005-08	Offensive Coordinator/QBs Coach	Pittsburgh
2009-12	Quarterbacks Coach	New York Jets
2013-14	Quarterbacks Coach	Chicago Bears
2015-Present	Quarterbacks Coach	Washington Redskins



MIKE CLARK Head Strength and Conditioning

12TH NFL SEASON // 1ST WITH REDSKINS

Mike Clark was named as the Redskins' head strength and conditioning coach on January 27, 2015.

Clark is entering his 12th NFL season after having most recently served as Strength and Conditioning Coordinator for the Chicago Bears from 2013-14. Prior to his tenure in Chicago, he spent three seasons (2010-12) as the strength and conditioning coach for the Kansas City Chiefs from 2010-12 after serving in the same capacity for six years with the Seattle Seahawks from 2004-09. He was named the NFL Strength and Conditioning Coach of the Year by American Football Monthly in 2005 and was a part of the Seahawks staff that advanced to Super Bowl XL under Head Coach Mike Holmgren.

Prior to joining the NFL ranks, Clark was inducted into the USA Strength and Conditioning Coaches Hall of Fame in 2003 after 25 years working at the collegiate level.

Clark served as the strength and conditioning coach for 14 seasons at Texas A&M (1990-2003), adding the duties of assistant athletic director in 2000. During his time with the Aggies, he was named the Strength Coach of the Year in 1993 and 2000 by the Collegiate Strength and Conditioning Coaches Association. Clark also served as president of the Collegiate Strength and Conditioning Coaches Association in 2000.

Prior to his time at Texas A&M, Clark served as the strength and conditioning coach at USC (1988-89), Oregon (1983-87), Kansas (1982) and Wyoming (1981).

The native of Wichita, Kan., was the defensive coordinator and linebackers coach at Topeka (Kan.) H.S. from 1979-80. He originally entered the coaching ranks as a graduate assistant with Kansas (1977-78).

Clark played high school football at Oak Park H.S. in Kansas City and continued as a center at Ottawa (Kan.) University. He and his wife, Kris, have three children, Matthew, J.J. and Alicia.

CLARK FOOTBALL HISTORY

1977-78	Graduate Assistant	Kansas
1979-80	Defensive Coordinator/LBs Coach	Topeka (Kan.) H.S.
1981	Strength and Conditioning Coach	Wyoming
1982	Strength and Conditioning Coach	Kansas
1983-87	Strength and Conditioning Coach	Oregon
1988-89	Strength and Conditioning Coach	Southern California
1990-2003	Strength and Conditioning Coach	Texas A&M
2004-09	Strength and Conditioning Coach	Seattle Seahawks
2010-12	Strength and Conditioning Coach	Kansas City Chiefs
2013-14	Strength and Conditioning Coord.	Chicago Bears
2015-Present	Head Strength and Conditioning	Washington Redskins



Shane Day joined the Redskins as an assistant offensive line coach on February 4, 2014.

In his first season in Washington, Day helped guide a unit that produced a repeat Pro Bowl selection (tackle Trent Williams) and paved the way for Pro Bowl running back Alfred Morris to produce a third consecutive 1,000-yard rushing season.

Day joined the Redskins in 2014 with 13 years of previous coaching experience across the high school, collegiate and professional levels. He spent the 2012-13 seasons as the quarterbacks coach for the University of Connecticut. In 2013, Day helped the Huskies reverse an 0-9 start to the season, helping the team throw for seven touchdowns to only one interception in a three-game winning streak to close the season after adding play-calling duties.

Day joined the Redskins in 2014 as a veteran of five NFL seasons, having assisted the San Francisco 49ers in a quality control role from 2007-09 and coaching quarterbacks for the Chicago Bears from 2010-11. As a member of the Bears' staff, Day helped the Bears to an 11-5 record in 2010, securing an NFC North championship and an NFC Championship Game appearance. He worked alongside offensive coordinator and former NFL head coach Mike Martz during his time in Chicago.

Prior to his time with the Bears, Day spent three seasons with the San Francisco 49ers, helping the team's quarterbacks in 2007, running backs in 2008 and offensive line in 2009. During Day's time in San Francisco, running back Frank Gore gained 3,258 rushing yards, fifth-most in the NFL in that three-year span.

Day was an offensive quality control coach at Michigan in 2005-06. Among his duties in Ann Arbor were the evaluation of quarterback recruits and the development of the quarterbacks already in the program. Day helped the Wolverines earn a berth in the 2007 Rose Bowl against USC.

Day began his coaching career at Auburn (Wash.) Riverside H.S., where

he spent one season coaching the wide receivers (2001) and three overseeing the quarterbacks (2002-04), adding the duties of offensive coordinator during his final two years.

Day played collegiate football as a wide receiver at Rhodes College in Memphis, Tenn., where he also lettered in baseball. A native of Manhattan, Kan., he graduated from Kansas State in 1999 with a degree in English.

Day and his wife Christie are the parents of a daughter, Vivienne.

DAY FOOTBALL HISTORY

2001	Wide Receivers Coach	Auburn (Wash.) Riverside H.S.
2002	Quarterbacks Coach	Auburn (Wash.) Riverside H.S.
2003-04	Quarterbacks Coach/O.C.	Auburn (Wash.) Riverside H.S.
2005-06	Offensive Quality Control	Michigan
2007-09	Offensive Quality Control	San Francisco 49ers
2010-11	Quarterbacks Coach	Chicago Bears
2012-13	Quarterbacks Coach	UConn
2014-Present	Assistant Offensive Line Cod	ach Washington Redskins
2005-06 2007-09 2010-11 2012-13	Offensive Quality Control Offensive Quality Control Quarterbacks Coach Quarterbacks Coach	Michigan San Francisco 49ers Chicago Bears UConn



Chad Englehart is entering his sixth season with the Redskins as the team's assistant strength and conditioning coach.

Prior to joining the Redskins, Englehart served as the head strength and conditioning coach with the Florida Tuskers of the United Football League in 2009. During that time, he worked with Redskins Head Coach Jay Gruden, who served as the Tuskers' offensive coordinator that season. The Tuskers finished with a perfect 6-0 regular season record before losing in the UFL's inaugural championship game.

In 2008, Englehart served as director of strength and conditioning at X-Cel Sports Performance in Louisiana. Before that, he was head strength and conditioning coach at HS2 Athletic Performance in Mandeville, La. (2007) and at the University of New Orleans (2006).

Englehart holds an M.S. in human movement with a concentration in corrective exercise from A.T. Still University. He also holds a B.S. in kinesiology with a concentration in exercise science from Southeastern Louisiana University. He is a certified strength and conditioning specialist with the National Strength and Condition Association and is a Performance Enhancement Specialist and Corrective Exercise Specialist with the National Academy of Sports Medicine (NASM). Englehart also holds certifications with USA Weightlifting and USA Track and Field in addition to a Functional Movement Screen and TRX Suspension Training certifications as well as a Fitness Nutrition Specialist certification from the NASM.

Englehart and his wife, Lyndsey, have two daughters, Blair and Elise.



DEFENSIVE BACKS

18th NFL Season // 1st with Redskins

The Washington Redskins named Perry Fewell as the team's defensive backs coach on January 27, 2015.

Fewell is entering his 18th NFL season in 2015 after having spent the last five seasons as defensive coordinator of the New York Giants, a stint that included a 21-17 victory over the New England Patriots in Super Bowl XLVI. In Fewell's five seasons in New York from 2010-14, his unit amassed 160 takeaways, second-most in the NFC and third-most in the NFL.

During the team's Super Bowl campaign in 2011, the Giants were fourth in the NFL in both takeaways (35) and turnover differential (plus-14). In four postseason victories that year, the Giants allowed an average of 14.0 points per game, joining the 2000 Baltimore Ravens as the only team since the turn of the century to allow 14 or fewer points per game in a postseason run requiring all four rounds.

Prior to joining the Giants, Fewell spent four seasons as the Buffalo Bills' defensive coordinator from 2006-09. He was the team's interim head coach for the final seven games of the 2009 season, earning three wins. In 2009, his guidance helped rookie safety Jairus Byrd tie for the NFL lead with nine interceptions in only 14 games and helped Byrd become the first Bills rookie to be selected to the Pro Bowl since Greg Bell in 1984.

Fewell coached defensive backs for the Chicago Bears in 2005 when the Bears led the NFC with 24 interceptions and cornerback Nathan Vasher and safety Mike Brown were both selected to the Pro Bowl. Fewell had previously served as secondary coach of the St. Louis Rams from 2003-04.

Fewell entered the NFL as the defensive backs coach for the Jacksonville Jaguars in 1998, a position he held through the 2002 season. Jacksonville's pass defense ranked third in the NFL during a 14-2 season in 1999.

Fewell spent 13 years coaching at the collegiate level prior to entering the NFL. He began his coaching career as a graduate assistant at the University of North Carolina from 1985-86. He was the defensive backs coach at Army in 1987, and the following year, he began a four-year stint as the wide receivers coach at Kent State. In 1992, he returned to West Point, where he spent three seasons as the defensive line coach. Fewell's final college job was at Vanderbilt, where he coached the secondary from 1995-97 and was also assistant head coach in his final season there.

Fewell lettered as a defensive back at Lenoir-Rhyne (N.C.) from 1980-83 and was part of the university's Hall of Fame class in 2011. A native of Gastonia, N.C., he was on the football and track teams at South Point H.S. in Belmont, N.C., and was inducted into the Belmont Sports Hall of Fame in 2001. He also earned induction into the Gaston County, N.C. Hall of Fame in June 2012.

Fewell and his wife, Kathleen, have two sons.

FEWELL FOOTBALL HISTORY

1980-83	Defensive Back	Lenoir-Rhyne	
1985-86:	Graduate Assistant	North Carolina	
1987:	Defensive Backs Coach	U.S. Military Academy	
1988-91:	Wide Receivers Coach	Kent State	
1992-94:	Defensive Line Coach	U.S. Military Academy	
1995-97:	Secondary Coach	Vanderbilt	
1998-2002:	Defensive Backs Coach	Jacksonville Jaguars	
2003-04:	Secondary Coach	St. Louis Rams	
2005:	Defensive Backs Coach	Chicago Bears	
2006-09*:	Defensive Coordinator	Buffalo Bills	
2010-14:	Defensive Coordinator	New York Giants	
2015-Present	Defensive Backs Coach	Washington Redskins	
*Served as Interim Head Coach for final seven games of 2009 season			



The Washington Redskins named Chad Grimm as a defensive quality control coach on January 29, 2015.

Grimm is entering his seventh NFL season after spending the last two years in the same capacity with the San Diego Chargers. Grimm spent his first four NFL seasons with the Arizona Cardinals after entering the league in 2009 as an offensive quality control coach.

Grimm comes from a football pedigree. He is the son of Russ Grimm, a Pro Football Hall of Famer and three-time Super Bowl champion who stands as one of the most decorated players in Redskins history. Russ – a founding member of the franchise's famed "Hogs" – played 11 seasons in Washington from 1981-91 and served in various assistant roles for the team from 1992-2000. His brother, Cody, played at Virginia Tech and was a seventh-round draft pick by Tampa Bay in 2010 who played safety for the Buccaneers from 2010-12.

Grimm played collegiately as a linebacker and special teamer at Virginia Tech from 2003-06. The Fairfax native played both football and lacrosse at Oakton H.S. in Vienna, Va., helping the school reach the state finals in both sports for the first time in school history.

GRIMM FOOTBALL HISTORY

2003-06	Linebacker	Virginia Tech
2009-12	Offensive Quality Control	Arizona Cardinals
2013-14	Defensive Quality Control	San Diego Chargers
2015-Present	Defensive Quality Control	Washington Redskins



IKE HILLIARD WIDE RECEIVERS

17th NFL Season // 3rd with Redskins

Ike Hilliard returned for his second stint as the Redskins' wide receivers coach on January 20, 2014.

In his return to Washington in 2014, Hilliard oversaw the incorporation of free agent signing DeSean Jackson into the team's offense. Jackson led the Redskins with 1,169 receiving yards on 56 receptions, becoming the fifth member of the Redskins to post 1,000 receiving yards in his first season in Washington (Bobby Mitchell in 1962, Henry Ellard in 1994, Laveranues Coles in 2003 and Santana Moss in 2005). Jackson averaged an NFL-best 20.9 yards per reception and was the first member of the Redskins to finish a season as the NFL leader in yards per reception since Henry Ellard (19.5 in 1996).

Hilliard served as wide receivers coach for the Buffalo Bills in 2013, helping mold a young group that included rookie second-round pick Robert Woods (40 receptions for 587 yards with three touchdowns) and rookie third-round pick Marquise Goodwin (17 receptions for 283 yards with three touchdowns).

In his first stint with the Redskins in 2012, Hilliard guided the team's

receivers to the franchise's first division title since 1999. He integrated free agents Pierre Garçon and Joshua Morgan into the offense, helping Garçon lead the team in receiving yards (633 in only 10 games) and helping Morgan lead the Redskins in receptions (48). Hilliard also oversaw the resurgence of veteran slot receiver Santana Moss, who caught 41 passes for 573 yards and eight touchdowns, his most since recording nine receiving touchdowns in his first season in Washington in 2005. The group's toughness on the perimeter also helped the offense rush for a league-best 2,709 yards, a franchise record.

In 2011, Hilliard served as the assistant wide receivers coach for the Miami Dolphins. He helped in the development of wide receiver Brandon Marshall, who was selected for his third Pro Bowl and first as a member of the Dolphins. Additionally, Marshall finished third in the AFC in receiving yards with 1,214 and recorded his fifth-consecutive 1,000-plus yard season.

Prior to joining the Dolphins, Hilliard spent two seasons coaching for the Florida Tuskers of the United Football League. Hilliard worked as a volunteer coach with the Tuskers in 2009 under current Redskins Defensive Coordinator Jim Haslett, who served as the team's head coach. Hilliard was elevated to the position of Receivers Coach for 2010 under current Redskins Head Coach Jay Gruden.

As a player, Hilliard was a first-round selection in the 1997 NFL Draft (No. 7 overall). He played 12 seasons, eight with the New York Giants (1997-2004) and four with the Tampa Bay Buccaneers (2005-08). In 161 career games (106 starts), Hilliard caught 546 passes for 6,397 yards and 35 touchdowns.

Hilliard played collegiately at the University of Florida from 1994-96, catching 126 passes for 2,214 yards and 26 touchdowns. He earned first-team All-SEC and All-America honors as a junior and, in the final game of the season, finished with seven catches for 150 yards and three touchdowns in leading the Gators to a 52-20 Sugar Bowl win to secure the school's first national championship.

Hilliard is a native of Patterson, La.

HILLIARD FOOTBALL HISTORY 1994-96 Wide Receiver Florida 1997-2004 Wide Receiver New York Giants 2005-08 Wide Receiver Tampa Bay Buccaneers Florida Tuskers (UFL) 2009 Volunteer Coach Wide Receivers Coach Florida Tuskers 2010 Assistant Wide Receivers Coach Miami Dolphins 2011 Washington Redskins 2012 Wide Receivers Coach 2013 Wide Receivers Coach **Buffalo Bills** 2014-Present Wide Receivers Coach Washington Redskins



Randy Jordan was named the Redskins' running back coach on January 26, 2014.

Jordan is a veteran of nine NFL seasons as a player from 1993-2002, appearing in 122 career games with the Raiders and Jaguars. He was the recipient of the NFL Unsung Hero Award and the Ed Block Courage Award in 2001 and served as special teams captain for the Raiders' AFC Championship team in 2002.

In his first season in Washington in 2014, Jordan helped running back Alfred Morris earn his second consecutive Pro Bowl berth, making Morris the first Redskins running back selected to consecutive Pro Bowls

2015 WASHINGTON REDSKINS MEDIA GUIDE

since Stephen Davis in 1999-2000. Morris posted joined Davis as the only backs in tema history to record three consecutive 1,000-yard rushing seasons. Jordan's work was also evident in the play of fullback Darrel Young, who matched his career highs in rushing touchdowns (three) and receiving touchdowns (two) en route to a career-high five total touchdowns in 2014.

Before joining the Redskins, Jordan spent two years as the running backs coach at the University of North Carolina. In his first season with UNC in 2012, Jordan's Tar Heels averaged 193.8 rushing yards per game, third-most in the Atlantic Coast Conference and the program's highest average since 1994. That season, he tutored tailback Giovani Bernard – who played for current Redskins Head Coach Jay Gruden in Cincinnati in 2013 – to one of the best seasons in UNC history, helping Bernard average 122.8 rushing yards per game, most in the ACC and 11th in the nation.

Jordan was part of an offensive staff that helped Carolina set more than 35 school records, including total points, points per game and total offense.

Jordan coached running backs at Texas A&M for four seasons from 2008-11. In 2011, the Aggies averaged 199.1 rushing yards per game, fourth-most in the Big 12 Conference, and had two different backs – Cyrus Gray and Christine Michael – finish among the top five in the conference in rushing yards per game. Under Jordan's tutelage, Gray was a three-time All-Big 12 performer and exiting ranking third in conference history in all-purpose yards.

Jordan came to Aggieland from the University of Nebraska where he served as the running backs coach for the Cornhuskers from 2004-07. Jordan helped shape the I-back position, coaching two 1,000-yard rushers in Cody Ross in 2004 and Marlon Lucky in 2007. He oversaw a committee of backs in 2006 that produced nearly 2,400 rushing yards and 26 rushing touchdowns, as an improved effort on the ground helped NU move from 107th in 2005 to 23rd nationally in rushing offense in 2006.

Jordan began his coaching career with the Oakland Raiders as a special teams assistant midway through the 2003 season. He played nine years in the NFL as a running back, playing in 122 career games from 1993 through 2002. He began his career with the Los Angeles Raiders before joining the expansion Jacksonville Jaguars in 1995 and playing three seasons. Jordan holds the distinction of scoring the very first touchdown for the Jacksonville club, a 71-yard reception against Cincinnati in 1995.

After the 1997 season, Jordan rejoined the Raiders' organization where he played five more seasons. In 1998, Jordan rushed for 159 yards for the Raiders. He had a career-high 213 yards rushing and three touchdowns in helping the Raiders reach the AFC Championship Game in 2000. He also caught 27 passes for 299 yards and a touchdown that same season.

Jordan finished his career with 574 yards rushing and seven touchdowns, while making 58 catches for 596 yards and two touchdowns. Jordan was also a standout special teams player. He finished his career with 801 yards on 38 career kick returns, including a season best of 553 yards on 26 returns for Jacksonville in 1996. He also recorded 64 career tackles on special teams.

Jordan played for the University of North Carolina and head coach Mack Brown from 1989-92. He earned three letters for the Tar Heels rushing for 1,134 yards and nine touchdowns in his career, including 618 yards and seven touchdowns in 1991.

Jordan earned his degree in speech communication from North Carolina in 1993. He was born in Manson, N.C. Jordan and his wife, Romonda, have a daughter, Raven, and two sons, Jalen and Justin.

JORDAN FOOTBALL HISTORY

1989-92	Running Back	North Carolina
1993	Running Back	Los Angeles Raiders
1995-97	Running Back	Jacksonville Jaguars
1998-2002	Running Back	Oakland Raiders
2003	Special Teams Assistant	Oakland Raiders
2004-07	Running Backs Coach	Nebraska
2008-11	Running Backs Coach	Texas A&M
2012-13	Running Backs Coach	North Carolina
2014-Present	Running Backs Coach	Washington Redskins



PAUL KELLY Director of Football Operations 17th NFL Season // 6th with Redskins

Paul Kelly enters his 17th NFL season and his sixth as the Redskins' Director of Football Operations in 2015. Kelly, who was named to the post on February 16, 2010, works directly with Head Coach Jay Gruden and is responsible for coordinating the team's daily operations, including all travel and accommodations for home and away games, managing all football department budgets, coordination of training camp logistics and managing the year-round football schedule.

Additionally, Kelly serves as the coaching staff's liaison on all matters relating to the athletic training, equipment, video and the public relations departments, serving as the point of communication in administering every Redskins practice and team function, including all mini-camps, OTA days and training camp.

Kelly previously spent five seasons with the Tampa Bay Buccaneers (2004-08) and six seasons with the Oakland Raiders (1998-2003). He spent the 2009 season assisting the broadcast team of ESPN's Monday Night Football.

In his five seasons with the Buccaneers, Kelly worked directly with Head Coach Jon Gruden in organizing football operations for the club and directed many of the day-to-day operations of the team. During Kelly's five seasons as a member of the Buccaneers' staff, the Buccaneers captured NFC South titles in 2005 and 2007.

Kelly spent six seasons (1998-2003) as an assistant on the Oakland Raiders coaching staff, which included three consecutive Division Championships (2000, 2001 & 2002). In 2002, he helped Head Coach Bill Callahan guide Oakland to its first Super Bowl appearance in 19 years as the Raiders represented the AFC in Super Bowl XXXVII.

Kelly graduated with a degree in business administration with an emphasis in new ventures and small business management from California State University Hayward in 1990. Prior to joining the Raiders, he owned and managed his own San Francisco Bay Area-based businesses.

Kelly and his wife, Catherine, have three children. His oldest, Colin, is a student at William & Mary. His daughter, Lauren, and son, Hunter, are high school students.



The Washington Redskins added Joe Kim as an assistant strength and conditioning/skill development coach during the 2015 offseason.

Kim joined the Redskins with 22 years of NFL experience as a consultant and assistant strength coach. He has worked for nine other NFL teams, most recently as a strength/skill development specialist with the Chicago Bears in 2014. In addition to his time in Chicago, his NFL tenure includes coaching or consulting stints with the Cleveland Browns, Dallas Cowboys, Green Bay Packers, Denver Broncos, Buffalo Bills, Miami Dolphins, New York Giants, Kansas City Chiefs.

Last season, Kim helped guide defensive lineman Stephen Paea – who signed with the Redskins as an unrestricted free agent during the 2015

2015 WASHINGTON REDSKINS MEDIA GUIDE

offseason – to a career-high six sacks. As a pass rush consultant with the Chiefs from 2010-12, he helped develop Pro Bowl linebackers Tamba Hali and Justin Houston, who combined for 51.0 sacks across those three seasons.

In 2010, Kim consulted with both the Giants and Chiefs, helping both teams finish in the Top 10 in the NFL in sacks. Three of the NFL's top nine sack leaders from that season were Kim students — Hali (No. 2, 14.5 sacks), and Justin Tuck and Osi Umenyiora (tied for seventh with 11.5 each).

Kim is a 7th Dan Black Belt recognized by the World Taekwondo Federation, Kukkiwon and USA Taekwondo. He has produced more than 250 black belts as well as several national and international champions. He was a multi-time member of the U.S. National Taekwondo team, earning bronze medals at the 1990 Pan Am Games and World Cup. Kim is a two-time U.S. Olympic Festival gold medalist and national champion.

Kim began his martial arts career in 1974 under the direction of his father, Myung Hwan Kim. He earned his first degree Black Belt in 1980 at 11 years of age. He attended St. Edward H.S. in Lakewood, Ohio. He and his wife, Jeana, have two daughters, Katie and Lexi.

KIM FOOTBALL HISTORY

1992-95	Asst. Strength Coach/Pass Rush Specialist	Cleveland Browns
1998	Pass Rush Consultant	Dallas Cowboys
1999-2000	Asst. Strength Coach/Pass Rush Specialist	Cleveland Browns
2001-06	Pass Rush Consultant	Miami Dolphins
2005	Pass Rush Consultant	Green Bay Packers
2007	Pass Rush Consultant	Denver Broncos
2009	Pass Rush Consultant	Penn State
2009	Pass Rush Consultant	Buffalo Bills
2010	Pass Rush Consultant	New York Giants
2010-12	Pass Rush Consultant	Kansas City Chiefs
2014	Strength/Skill Development Specialist	Chicago Bears
2015-Present	Asst. S&C/Skill Development W	Vashington Redskins



Bret Munsey was hired to oversee Special Projects as part of the team's coaching staff during the 2014 offseason. He handles special projects and serves as a special teams assistant.

Prior to joining the Redskins, Munsey served as a National Football Scout for the Philadelphia Eagles during the 2013 season. He spent the 2012 season as the head coach of the Orlando Predators of the Arena Football League. Prior to his stint in Orlando, he served two seasons as the director of player personnel for the Florida Tuskers of the UFL (2009-10), working with current Redskins head coach Jay Gruden. In 2011, the team moved to Virginia Beach, and as Director of Personnel, Munsey helped guide the Virginia Destroyers to the 2011 UFL Championship.

From 2006-08, Munsey served as head coach of the AFL's Philadelphia Soul, Munsey finished with a 35-20 overall record, including a 13-3 record and Arena Bowl title in 2008. In his first season with the Soul, Munsey led the team to their first postseason appearance in franchise history in his first season, finishing with a 9-7 record.

From 2003-05, Munsey served as the the secondary coach and director of player personnel for the Predators in his first stint in Orlando, working alongside Gruden, who was the team's head coach at the time. In 2002, Munsey was the head coach of the Tennessee Valley Vipers in the AF2 league, where he was named the league's coach of the year. He spent one season with the Carolina Cobras of the AFL in 2001, after beginning his coaching career in 2000 as the defensive coordinator of the Augusta Stallions of AF2.

A native of Winter Park, Fla., Munsey was a three-sport star at Winter Park H.S. He played collegiately at Concord University (W.Va.) and played professionally for the Predators from 1991-95.

MUNSEY FOOTBALL HISTORY

1991-95	Receiver/Defensive Back	Orlando Predators (AFL)
2000	Defensive Coordinator	Augusta Stallions (af2)
2001	Head Coach Te	nnessee Valley Vipers (af2)
2002	Defensive Coordinator	Carolina Cobras (AFL)
2003-05	Personnel Dir./Secondary	Orlando Predators (AFL)
2006-08	Head Coach	Philadelphia Soul (AFL)
2009-10	Director of Personnel	Florida Tuskers (UFL)
2011-12	Director of Personnel	Virginia Destroyers (UFL)
2012	Head Coach	Orlando Predators (AFL)
2013	National Scout	Philadelphia Eagles
2014-Present	Special Projects	Washington Redskins



Kirk Olivadotti was named the Redskins' inside linebackers coach on January 16, 2014.

Olivadotti returned to the Redskins – with whom he spent 11 NFL seasons in various capacities from 2000-10 – in 2014 after three years coaching inside linebackers at the University of Georgia from 2011-13. Olivadotti is one of 11 members of the Redskins' assistant coach honor roll, which recognizes coaches with at least 10 seasons of service as an assistant in Washington.

In his first season back in Washington in 2014, Olivadotti's tutelage helped third-year linebacker Keenan Robinson blossom in his first season as a starter. Despite missing three games, Robinson led the Redskins with 108 total tackles (according to STATS, LLC), including a 14-tackle performance in a win vs. Tennessee in which Robinson earned NFC Defensive Player of the Week honors.

At Georgia, Olivadotti coached a linebacker corps that produced NFL draft picks Jarvis Jones and Alec Ogletree. The Bulldogs averaged 10 wins a season in Olivadotti's three years, including ending the 2012 season with a 12-2 record and a No. 5 national ranking.

During Olivadotti's initial 11-season stint with the Redskins, Washington finished in the top 10 in the NFL in overall defense on eight occasions. The Redskins allowed an average of 313.1 yards per game in Olivadotti's 11 years on staff, fourth-fewest in the NFC and seventh-fewest in the NFL in that time frame.

In 2009, he tutored a pair of linebackers to their first Pro Bowl in London Fletcher, who earned his initial trip in his 12th season, and Brian Orakpo, who was one of four NFL rookies selected. Fletcher led the Redskins in tackles with 172 and added two sacks, one interception and 10 passes defensed. He eclipsed the 100-tackle mark for the 11th consecutive season.

Orakpo became the first Redskins defensive rookie to make the Pro Bowl since the 1970 merger. He is only the second Redskins rookie to be chosen, joining kick returner Tony Green (1978). Orakpo finished with 60 tackles, including three for loss, 11 sacks for 76 yards lost, one forced fumble and two passes defensed. He led all rookies in sacks and tied for

most among NFC linebackers with Dallas' DeMarcus Ware. Orakpo's 11 sacks finished tied for seventh in the NFL and fourth in the NFC, and set the franchise rookie record, surpassing the previous mark of six by Dean Hamel (1985) and Andre Collins (1990).

In 2008, Olivadotti's linebackers played a pivotal role in Washington ranking fourth overall in yards allowed per game (288.8), sixth in points allowed per game (18.5) and eighth in rushing yards allowed per game (95.4 yards).

The previous year, in Olivadotti's first season as linebackers coach, Washington finished eighth in the NFL in overall defense (305.3 yards per game) and fourth in the league in rush defense (91.3 yards per game). The tandem of Fletcher (156 tackles) and Rocky McIntosh (105 tackles) finished as the team's top tacklers.

Throughout his NFL coaching career, Olivadotti has worked with some of the best defensive minds in the NFL, including Ray Rhodes, Marvin Lewis, Gregg Williams, Greg Blache and Jim Haslett. Olivadotti began his NFL coaching career with the Redskins in 2000 as a defensive quality control coach. He served in that role for four seasons and also helped coach the defensive backs.

He continued as quality control coach in 2004, but also took on a role assisting the Redskins' special teams units. In 2006, Olivadotti's role expanded to working with the Redskins' defensive line.

Olivadotti began his coaching career on the college level, working with wide receivers and tight ends at Maine Maritime for one season (1997). He moved to Indiana State as an assistant coach for two years (1998-99) before making the transition to Washington and the NFL.

Olivadotti was a four-year letter winner as a wide receiver at Purdue from 1993-96. He earned his bachelor's degree in education and his master's degree in education administration, both from Purdue. He is the son of Tom Olivadotti, a long-time defensive coach in the NFL with Cleveland, Miami, Minnesota, the New York Giants and Houston. Kirk and his wife, Keely, have a daughter, Kasyn, and a son, Kruz.

OLIVADOTTI FOOTBALL HISTORY

1993-96	Wide Receiver	Purdue
1997	Wide Receivers/Tight Ends Coach	Maine Maritime
1998-99	Assistant Coach	Indiana State
2000-03	Def. Quality Control/DB Assistant	Washington Redskins
2004-05	Def. Quality Control/ST Assistant	Washington Redskins
2006	Def. Line Assistant/ST Assistant	Washington Redskins
2007-09	Linebackers Coach	Washington Redskins
2010	Defensive Assistant	Washington Redskins
2011-13	Inside Linebackers Coach	Georgia
2014-Present	Inside Linebackers Coach	Washington Redskins



Wes Phillips was named the Redskins' tight ends coach on January 17, 2014.

In his first season in Washington in 2014, Phillips guided Niles Paul to a breakout campaign, as the special teams standout became shattered career highs in receptions (39) and receiving yards (507) after entering the season with 14 career catches and 228 career receiving yards to his credit in his first three years in the league. Phillips also oversaw the development of Jordan Reed, who finished third on the team with a career-high 50 receptions in

his sophomore campaign.

Prior to joining the Redskins, Phillips spent seven season in various capacities with the Dallas Cowboys. He joined Dallas in 2007 as the club's quality control/offensive assistant coach before relinquishing his role as a quality control coach in 2011 to become the club's assistant offensive line coach in addition to continuing to assist special teams. In 2013, Phillips was named the tight ends coach, helping Jason Witten post the second-most touchdowns in a season in his career (eight).

In 2012, Phillips assisted with an offensive line that helped the Cowboys finish with 5,994 net yards, the third-most in a season in franchise history, and set a single- season club record with 4,729 passing yards despite having Phil Costa, the team's starting center, for only three games. In 2011, the unit integrated new starters at four of the five positions, helping Tony Romo post his third career 4,000- yard season while rookie running back DeMarco Murray established a single-game team rushing record with a 253-yard performance against St. Louis (10/23).

In Phillips' four seasons as Dallas' quality control/offensive assistant coach from 2007-10, the Cowboys' offense posted total yardage numbers ranking in the Top 10 in team history three times, including setting single-season club records in 2010 that included 6,390 yards of total offense – marking the first time a Cowboys team topped 6,000 yards in a season in team history – and 4,287 passing yards. The offense as a whole finished second in the league in total offense, averaging 399.4 yards per game.

Before landing in Dallas, Phillips coached quarterbacks at Baylor in 2006. His work with quarterback Shawn Bell paid dividends as Bell established school single-season records despite missing the final three games with a knee injury.

Prior to his one-year stint at Baylor, Phillips spent two seasons as the quarterbacks coach at West Texas A&M University. The Buffaloes celebrated their most successful season in almost 55 years in 2005, finishing 10-2 to post their first winning season since 1998 and the program's first 10- win season since 1950.

WTAMU won the Lone Star Conference with an 8-1 record, its first league title since 1986 and advanced to the quarterfinals of the NCAA D-II Playoffs for the first time in school history. The school led the 2005 Division II ranks in passing offense, racking up 363.8 yards-per-game. He tutored quarterback Dalton Bell, a finalist for the Harlon Hill Trophy, which goes to the top Division II player.

Prior to joining the WTAMU staff, Phillips spent one season as a student assistant coach at his alma mater, UTEP, and played two seasons at quarterback for the San Diego Riptide of the af2.

A three-year letterwinner at UTEP (1999-2001), Phillips was a member of the 2000 Miners team that shared the WAC title, posted the school's highest win total in more than a decade and played in the Humanitarian Bowl. Phillips left the collegiate ranks among the school's single-season leaders in both pass efficiency (ninth – 120.0 in 2001) and completion percentage (eighth – 55.6 in 2001).

Phillips received his degree in philosophy from UTEP in 2001. Phillips and his wife, Anna, were married in 2009 and have one daughter, Ivy, and a son, Mac.

PHILLIPS FOOTBALL HISTORY

Quarterback	UTEP
Quarterback	San Diego Riptide (AF2)
Student Assistant	UTEP
Quarterbacks Coach	West Texas A&M
Quarterbacks Coach	Baylor
Quality Control/Offensive Assistant	t Dallas Cowboys
Assistant Offensive Line Coach	Dallas Cowboys
Tight Ends Coach	Dallas Cowboys
Tight Ends Coach	Washington Redskins
	Quarterback Student Assistant Quarterbacks Coach Quarterbacks Coach Quality Control/Offensive Assistan Assistant Offensive Line Coach Tight Ends Coach



Aubrey Pleasant is entering his third season with the Redskins and his second as a defensive quality control coach in 2015. He served as an offensive assistant in his first season in Washington in 2013.

Following the 2012 NFL season, Pleasant was an offensive staff/head coach intern for the Cleveland Browns before joining the Redskins. Prior his time in Cleveland, he spent two years with the University of Michigan as a defensive graduate assistant, helping the team appear in back-to-back bowl games. Working specifically with the defensive backs in 2011, Michigan allowed 190.5 yards passing per game and 17.4 points per game, ranking No. 16 and sixth in the nation, respectively. Michigan's total defense improved to No.17 in the nation (322.2 ypg.) after ranking No. 110 (450.8 ypg.) in the year prior to Pleasant's arrival. Michigan's defense allowed only 12 touchdown passes, led the Big Ten with 29 takeaways and tied for first in Football Bowl Subdivision (FBS) with 20 fumble recoveries.

In 2012, Pleasant was promoted to Assistant Defensive Backs Coach, helping Michigan's total defense (320.0 ypg.) and passing yards allowed (169.5 ypg.) improve to No. 13 and No. 5 in the country, respectively. Following Michigan's 2012 season, Pleasant was one of 30 coaches nationwide invited to the NCAA Future Football Coaches Academy in San Antonio.

Pleasant coached defensive backs at Grand Blanc (Mich.) H.S. in 2010 and was a behavioral specialist/special needs teacher in the Flint (Mich.) Community School District. His duties included working directly with cognitively-impaired and academically-neglected adult students to help educate them within the Flint school district.

Pleasant was a three-year letterman at Wisconsin from 2005-08, appearing in 41 career games with 14 starts at safety. He finished his collegiate career with 80 tackles, 4.5 tackles for loss, two sacks, one forced fumble and appeared in four consecutive bowl games: Capitol One (2005 and 2006), Outback (2007) and Champs Sports (2008). Pleasant received a master's degree in education while coaching at Michigan and earned his bachelor's degree in sociology from Wisconsin in 2009.

Pleasant is a native of Flint, Mich., where he graduated from the city's Montrose H.S., receiving Class B all-state honorable mention honor at safety his senior year. He attended Flint Northern H.S. and earned all-city running back honors as a sophomore.

PLEASANT FOOTBALL HISTORY

2005-08	Safety	Wisconsin
2010	Defensive Backs	Grand Blanc H.S. (Mich.)
2011-12	Defensive Assistant	Michigan
2013	Offensive Assistant	Washington Redskins
2014-Present	Defensive Quality Control	Washington Redskins



DAVE RAGONE Offensive Quality Control 7th NFL Season // 1st with Redskins

The Washington Redskins named Dave Ragone as an offensive quality control coach on February 26, 2015.

Ragone joins the Redskins with six seasons of NFL experience, including three as an assistant coach for the Tennessee Titans from 2011-13. Ragone spent his first two seasons in Tennessee as the team's wide receivers coach before transitioning to quarterbacks coach in 2013.

In 2012, Ragone oversaw the education of rookie wide receiver Kendall Wright, who led the team and all NFL rookie receivers with 64 receptions. Overall, Wright, Nate Washington and Kenny Britt finished 1-2-3 as the team's leading pass catchers with a combined 155 receptions for 12 touch-downs.

In 2011, Ragone's energy in his first season in Tennessee helped produce career best seasons for four members of his receiving corps. Washington flourished in his seventh NFL season by recording his first 1,000-yard receiving year (74 receptions and 1,023 yards), and Lavelle Hawkins, Damian Williams and Marc Mariani all each set person best receiving numbers.

Ragone joined the NFL coaching ranks after spending one season as quarterbacks coach of the United Football League's Hartford Colonials. Under Ragone, Hartford quarterback Josh McCown led the league in passer rating and touchdown passes.

Ragone spent three seasons as an NFL quarterback from 2003-05 with the Houston Texans after being drafted by the organization in the third round of the 2003 NFL Draft.

In the spring of 2005, he also spent time in NFL Europe with the Berlin Thunder and earned league Offensive MVP honors for his performance. He led the league in passer rating (97.5) and set a league record by throwing 174 consecutive passes without an interception.

Ragone played collegiately at Louisville, where he was a three-time Conference USA Offensive Player of the Year and led his team to three consecutive bowl games. In his sophomore and junior seasons from 2000-01, Ragone won a pair of C-USA Offensive Player of the Year awards as well as a pair of league titles.

A native of Middleburg Heights, Ohio, Ragone was an All-State selection at St. Ignatius H.S. in Cleveland. He and his wife, Marju, have two children, Isabella and Anderson.

DACONE ECOTDALL LUCTODY

N /	AGONE FOUIDALL	TIISTOKI
1998-2002	Quarterback	Louisville
2003-05	Quarterback	Houston Texans
2005	Quarterback	Berlin Thunder
2010	Quarterbacks Coach	Hartford Colonials (UFL)
2011-12	Wide Receivers Coach	Tennessee Titans
2013	Quarterbacks Coach	Tennessee Titans
2015-Present	Offensive Quality Control	Washington Redskins




HAIL TO THE REDSKIN



ACTIVE ROSTER





CHRIS BAKER

Defensive Lineman 6-2 | 325 DOB: 10/8/87



4th NFL Season Hampton Windsor H.S. (Windsor, Conn.)

MILESTONES

NFL debut: 11/9/09 (vs. PIT)... **First NFL start:** 12/15/13 (at ATL)... **Red-skins debut:** 9/23/12 (vs. CIN)... **First sack:** 10/20/13 (vs. CHI, Jay Cutler)

TRANSACTIONS

Signed as a college free agent by the Denver Broncos on April 27, 2009... Waived by the Broncos on Sept. 3, 2010... Signed by the Miami Dolphins to the practice squad on Oct. 7, 2010... Signed to the Dolphins active roster on Nov. 26, 2010... Waived by the Dolphins on July 31, 2011... Signed by the Washington Redskins to the practice squad on Sept. 5, 2011... Signed to Redskins active roster on Dec. 6, 2011.

PRO

Appeared in one game each for Denver (2009) and Miami (2010) before playing in 14 games with Washington in 2012... Played a career-high 15 games with the Redskins in 2013 and notched his first career sack... Entered 2015 credited by STATS, LLC with 81 tackles (48 solo), two sacks and two passes defensed in 46 career games played with 15 starts.

YEAR-BY-YEAR

2015 (REDSKINS)

Recorded three assisted tackles and half a sack vs. MIA (9/13)... Registered an assisted tackle and created pressure on a game-sealing fourth down stop vs. STL (9/20)... Posted six tackles (five solo, one for loss) at NYG (9/24)... Recorded first career multi-sack game vs. PHI (10/4), registering two sacks among three his tackles (two solo)... Became the first member of the Redskins since Ryan Kerrigan in 2011 to record two forced fumbles at ATL (10/11). Also recorded two solo tackles and a sack... Made five tackles (two solo, two for loss) at NYJ (10/18)... Registered six tackles (one solo) and recorded his first career fumble recovery to seal the largest comeback in team history (24 points) vs. TB (10/25)... Tied career high with seven tackles (five solo) at NE (11/8)... Notched four assisted tackles including a half-sack in a win vs. NO (11/15)... Recorded six tackles (one solo) at CAR (11/22)... Recorded a sack in a win vs. NYG (11/29) ... Posted four solo tackles (two for loss) and a forced fumble vs. DAL (12/7)... Made two solo tackles in a win at CHI (12/13)... Assisted on two tackles in a win vs. BUF (12/20)... Posted a solo tackle and a pass defensed in a division-clinching win at PHI (12/26).

2014 (REDSKINS)

Started a career-high 12 games among his career-high-tying 15 games played. Posted career highs in total tackles (39), solo tackles (24) and added one sack... Started at left defensive end at HOU (9/7), contributing three tackles (two solo)... Started at nose tackle vs. JAX (9/14), making three solo tackles... Started at nose tackle and recorded two tackles (one solo) at PHI (9/21)... Made three tackles (one solo) vs. NYG (9/25)... Started at nose tackle and contributed three tackles (one solo) vs. SEA (10/6)... Added three solo tackles in a start at nose tackle at ARI (10/12)... Recorded a solo tackle vs. TEN (10/19)... Started in an overtime win at DAL (10/27), making two tackles (one solo)... Started and recorded three tackles (one solo) at MIN (11/2)... Started on defense vs. TB (10/16)... Inactive at SF (11/23)... Recorded three tackles (two solo) at IND (11/30)... Started at nose tackle and recorded five tackles (four solo, two for loss) and his first sack of the

season vs. STL (12/7)... Started and made five tackles (two solo) at NYG (12/14)... Started at nose tackle and contributed two tackles (one solo) vs. PHI (12/20)... Started and contributed two solo tackles vs. DAL (12/28).

2013 (REDSKINS)

Played in a career-high 15 games and made three starts... Had an assisted tackle in reserve action vs. PHI (9/9)... Saw action as a reserve at GB (9/15)... Inactive vs. DET (9/22)... Had three assisted tackles in reserve at OAK (9/29)... Had a solo tackle in reserve at DAL (10/13)... Registered three tackles (two solo), including his first career sack vs. CHI (10/20)... Had a solo tackle in reserve at DEN (10/27)... Contributed on defense and special teams vs. SD (11/3)... Had an assisted tackle at MIN (11/7)... Posted two tackles at PHI (11/17)... Had a career-high three solo tackles vs. SF (11/25)... Saw action in reserve vs. NYG (12/1)... Had an assisted tackle vs. KC (12/8)... Made his first NFL start at ATL (12/15), collecting four tackles (three solo) and a pass defensed... Started and made an assisted tackle vs. DAL (12/22)... Started at NYG (12/29), recording a career-high seven tackles (six solo), including three for loss.

2012 (REDSKINS)

Appeared in 14 regular season games, registering 26 tackles (14 solo), four quarterback pressures and a pass defensed, all as credited by the coaching staff... Was inactive for the team's season-opening win at NO (9/9) and at STL (9/16)... Made his Redskins debut vs. CIN (9/23), making one solo tackle... Saw action on the defensive line in win at TB (9/30) and vs. ATL (10/7)... Had one solo tackle vs. MIN (10/14)... Had two tackles in reserve at NYG (10/21)... Had a solo tackle in reserve at PIT (10/28)... Had two tackles in reserve vs. CAR (11/4)... Had a pass defensed in a win vs. PHI (11/18)... Saw action in reserve in a Thanksgiving Day win at DAL (11/22)... In a win vs. NYG (12/3) on Monday Night Football, registered three tackles (one solo) in reserve action... Had three tackles (one solo) in a win vs. BAL (12/9)... Had a solo tackle in a win at CLE (12/16)... Saw action on defense and special teams in a win at PHI (12/23)... Had an assisted tackle in a division-clinching win vs. DAL (12/30)... Had an assisted tackle in the NFC Wild Card Round vs. SEA (1/6).

2011 (REDSKINS)

Added to the Redskins' practice squad on Sept. 5... Promoted to the active roster on Dec. 6, but was placed on the Reserve/Injured list a week later with a quadriceps injury.

2010 (BRONCOS/DOLPHINS)

Joined the Dolphins' practice squad on Oct. 7... Saw action at OAK (11/28).

2009 (BRONCOS/DOLPHINS)

Entered the NFL as a college free agent with the Broncos... Appeared in one game vs. PIT (11/9).





COLLEGE

Posted 69 tackles (32 solo), 8.5 sacks (60 yds.) and one blocked kick in 11 games, with eight starts in one season at Hampton University in 2008 after transferring... In 2006-07, played for Penn State University and registered 43 tackles (21 solo) and 4.5 sacks (37 yds.) in 20 games (8 starts) in two seasons... Helped the Nittany Lions rank seventh in the nation against the run (87.9 ypg) in 2007... Led the defensive line with 37 tackles while posting 4.5 sacks in 2007... Saw action in eight games for Penn State as a redshirt freshman in 2006.

PERSONAL

Played two seasons of football at Windsor H.S. in Windsor, Conn... Voted senior class president in high school... In 2014, attended Power Up to Read Celebrations at Oaklands Elementary School in Laurel, Md. and Winterpock Elementary in Chesterfield, Va. Also raised money for afterschool exercise and wellness programs with actor Matthew McConaughey and teammate Alfred Morris at the Movies with Morris event, and provided instruction for prospective student-athletes at the DBOA Football Camp... In 2013, helped the Washington Redskins Charitable Foundation and Macy's send 200 children back to school in style at the Macy's Back to School Shopping Spree. Also made a Play 60 Super School visit to Glebe Elementary School... In 2012, frequently participated in the team's 80th Anniversary Thank You Tour throughout Virginia, Maryland and Washington, D.C... Volunteered at the annual Redskins All-Star Survivors Celebration, an event that provides an afternoon of pampering for area women battling breast cancer... Was a featured panelist at the WRCF and Coca-Cola "4th & Life" program, an event for high school athletes that focuses on being successful on the field and in the classroom ... Spoke to students about the importance of living a healthy lifestyle and led fitness stations at the WRCF and NFL's Play 60 Super School visit... Led exercise station at the WRCF Play 60 Mini-Combine... Christopher Isaiah Baker was born on Oct. 8, 1987, in Windsor, Conn... Nicknamed "Swaggy."

YEAR-BY-YEAR STATS

DEFE	DEFENSE									
Year	Team	G	GS	Tack	Solo	Sack	PD	FF	FR	
2009	Den	1	0	0	0	0	0	0	0	
2010	Mia	1	0	0	0	0	0	0	0	
2012	Was	14	0	15	8	0	1	0	0	
2013	Was	15	3	28	16	1	1	0	0	
2014	Was	15	12	39	24	1	0	0	0	
2015	Was	15	10	53	26	5	1	3	1	
Career		61	25	134	74	7	3	3	1	

*Tackle stats according to STATS, LLC

POSTSEASON

2012 (WAS): 1 G, 1 assisted tackle

CAREER HIGHS

SINGLE-GAME	
Total Tackles:	7, twice, last at New England (11/08/15)
Solo Tackles:	6, at New York Giants (12/29/13)
Sacks:	2, vs. Philadephia (10/04/15)
Forced Fumbles:	2, at Atlanta (10/11/15)
Fumble Recoveries:	1, vs. Tampa Bay (10/25/15)



HOUSTON BATES

Linebacker 6-3 | 250 DOB: 12/20/91



Rookie Louisiana Tech St. Paul's H.S. (Covington, La.)

MILESTONES

NFL debut: 9/13/15 (vs. MIA)

TRANSACTIONS

Originally entered the NFL with the Washington Redskins as a college free agent on May 18, 2015... Waived on September 5, 2015... Signed to the Redskins' practice squad on September 6, 2015... Signed to the Redskins' active roster from the practice squad on September 12, 2015... Waived on September 14, 2015... Signed to the Redskins' practice squad on September 15, 2015... Signed to Redskins' active roster from the practice squad on No-vember 7, 2015.

YEAR-BY-YEAR

2015 (REDSKINS)

Signed to active roster from practice squad one day prior to season opener... Made NFL debut in Week 1 vs. MIA (9/13)... Spent Weeks 2-8 on the team's practice squad... Contributed on special teams at NE (11/8)... Played on defense and special teams in a win vs. NO (11/15)... Recorded a solo tackle and was credited with an intentional safety by the Panthers at CAR (11/22)... Contributed on special teams in a win vs. NYG (11/29)... Posted a solo tackle for loss vs. DAL (12/7)... Played on special teams in a win at CHI (12/13)... Contributed on defense and special teams in a win vs. BUF (12/20) and the division-clinching win at PHI (12/26).

COLLEGE

Played collegiately at Illinois from 2010-13 before transferring to Louisiana Tech for the 2014 season... Started all 14 games as a defensive end at Louisiana Tech in 2014, finishing with 42 tackles (16 for loss) with 10 sacks, 13 hurries, two pass deflections, one forced fumble, one fumble recovery and one interception. Named Most Valuable Player in the Zaxby's Heart of Dallas Bowl after collecting 4.5 sacks and 5.5 tackles for loss against his former Illinois team... Was an Honorable Mention All-Big Ten selection at Illinois in 2013 after starting all 12 games and collecting 40 tackles (12 for loss) with 3.5 sacks, five hurries, two pass breakups, two forced fumbles, two fumble recoveries and a safety... Played in 10 games with two starts for Illinois in 2012, collecting 18 tackles, one forced fumble and one fumble recovery... Played in 13 games with two starts as a redshirt freshman in 2011. Collected 23 tackles (two for a loss) with a sack... Redshirted at Illinois in 2010.

PERSONAL


Attended St. Paul's H.S. in Covington, La., where he was named LHSAA 5A Defensive Player of the Year, All-State and New Orleans All-Metro in 2009... Led team to 10-2 record and a district title that season, racking up 12 sacks and 16 tackles for loss as a senior defensive end... Was rated a three-star prospect by both Rivals.com and Scout.com, and an All-Region selection by Rivals.com... Also played baseball and ran track in high school... Received bachelor's degree in community health from Illinois before transferring to Louisiana Tech... Earned master's degree in Psychology from Louisiana Tech... Was a two-time Academic All-Big Ten Selection... Full name: William Houston Bates... Son of John and Fran Heaton... Born Dec. 20, 1991.

YEAR-BY-YEAR STATS

DEFENSE								
Year	Team	G	GS	Tack	Solo	Sack	INT	PD
2015	Was	9	0	3	3	0	0	0
Career		9	0	3	3	0	0	0

*Tackle stats according to STATS, LLC

ADDITIONAL Safeties: 1 in 2015



WILL BLACKMON

Cornerback 6-0 | 204 DOB: 10/27/84



MILESTONES

NFL debut: 10/22/06 (at MIA)... Redskins debut: 9/20/15 (vs. STL)... First INT: 9/29/13 (vs. IND, Andrew Luck)... First FF: 9/21/08 (vs. DAL, Marion Barber)... First FR: 12/9/07 (vs. OAK, Tim Dwight)... First FR TD: 12/9/07 (vs. OAK, recovered Tim Dwight fumble in end zone)... First KR: 12/23/07 (at CHI, 3 yards)... First PR: 12/9/07 (vs. OAK, 7 yards)... First PR TD: 12/9/07 (vs. OAK, 57 yards)

TRANSACTIONS

Originally selected by the Green Bay Packers in the fourth round (115th overall) of the 2006 NFL Draft... Re-signed with the Packers on March 17, 2010... Released by the Packers on September 5, 2010... Signed with the New York Giants on October 28, 2010... Released by the Giants on January 1, 2011... Signed with the Giants on November 23, 2011... Signed with the Seattle Seahawks on February 13, 2013... Released by the Seahawks on August 27, 2013... Signed with the Jacksonville Jaguars on August 28, 2013... Re-signed with the Jaguars on March 11, 2014... Released by the Jaguars on February 26, 2015... Signed with the Seattle Seahawks on September 5, 2015... Signed with the Washington Redskins on September 15, 2015.

PRO

Joined the Redskins in Week 2 of the 2015 season having previously appeared in 66 regular season games with 14 starts, compiling 93 career tackles (73 solo), 12 passes defensed, six fumble recoveries, five forced fumbles, 2.0 sacks and one interception. Also posted 72 punt returns for 636 yards (8.8 avg.) with three touchdowns and 81 kickoff returns for 1,674 yards (20.7 avg.) from 2006-14... Helped the Giants to a Super Bowl victory in Super Bowl XLVI in 2011... Two-time NFC Special Teams Player of the Week (Week 14 of 2007, Week 1 of 2008).

YEAR-BY-YEAR

2015 (SEAHAWKS/REDSKINS)

Signed with the Seahawks for his second tenure in Seattle on March 9, but was released during final cuts... Joined the Redskins in Week 2... Made Redskins debut vs. STL (9/20)... Recorded three solo tackles at NYG (9/24)... Made a solo tackle vs. PHI (10/4)... Made his first start as a member of the Redskins at ATL (10/11), posting seven tackles (six solo), a pass defensed and a forced fumble... Started at NYJ (10/18), adding a solo tackle... Started and contributed two solo tackles and a pass defensed in a the largest comeback win (24 points) in team history vs. TB (10/25)... Recorded eight tackles (three solo), one forced fumble and one fumble recovery in a start at NE (11/8)... Contributed two tackles (one solo) in reserve in a win vs. NO (11/15)... Registered a solo tackle and a pass defensed at CAR (11/22)... Recorded three tackles (one solo) and his first interception as a member of the Redskins in a win vs. NYG (11/29)... Posted two solo tackles and his second fumble recovery of the season vs. DAL (12/7)... Made two solo tackles in a win at CHI (12/13)... Recorded four solo tackles and a sack in a win vs. BUF (12/20)... Registered three solo tackles in a division-clinching win at PHI (12/26).

2014 (JAGUARS)

Appeared in eight games, making four starts. Accrued 28 tackles (21 solo) with one sack and one forced fumble... Saw extensive action at nickel and led secondary with four solo tackles at PHI (9/7)... Collected four tackles (two solo) at WAS (9/14)... Made three solo tackles vs. IND (9/21)... Started at SD (9/28) and posted season-high five tackles (one for loss)... Started vs. PIT (10/5) and produced five tackles (three solo)... Registered second career sack at TEN (10/12), forcing a Charlie Whitehurst fumble in the process... Finished with two solo tackles vs. CLE (10/19)... Started vs. MIA (10/26) and produced three tackles (two solo)... Inactive (finger) at CIN (11/2)... Placed on Reserve/Injured list on Nov. 4.

2013 (SEAHAWKS/JAGUARS)

Spent the offseason with the Seahawks... Signed with the Jaguars on Aug. 28, a day after being released by Seattle... Played in career-best 15 games for Jacksonville with eight starts, finishing with 41 tackles (31 solo), 10 passes defensed, three tackles for loss, two forced fumbles, one fumble recovery and one interception... Produced three tackles (one solo stop) at OAK (9/15)... Registered a season-high seven tackles (four solo) along with one tackle for loss and one pass defensed at SEA (9/22)... Posted three tackles, his first career INT and a career-high four passes defensed vs. IND (9/29). Intercepted Andrew Luck on a tipped ball on the first drive of the game but an offsides penalty nullified the play. Intercepted Luck on the Colts' next series for his first career pick... Made six tackles (four solo) and forced a fumble at DEN (10/13)... Sealed a win vs. TEN (11/10) with a sack/forced fumble/fumble recovery of QB Ryan Fitzpatrick, returning it 21 yards for a touchdown... Inactive (shoulder) at HOU (11/24)... Finished with five solo tackles including one stop for loss vs. TEN (12/22)... Totaled five tackles (four solo) and one pass defensed at IND (12/29).

2012 (GIANTS/AFL)

Released by the Giants on March 13, 2012... Played for the Arizona Rattlers of the Arena Football League.

2011 (GIANTS)

Appeared in six games, recording two solo tackles... Registered two solo tackles vs. GB (12/4)... Made one special teams tackle at DAL (12/11) and at NYJ (12/24) and made two special teams tackles vs. DAL (1/1)... Played in all four postseason games, helping the Giants to a title in Super Bowl XLVI.

2010 (PACKERS/GIANTS)

Released by the Packers during final cuts... Signed with the Giants on Oct. 28... Contributed one solo tackle and one special teams tackle in five games for New York.

2009 (PACKERS)

Appeared in three games: vs. CIN (9/20), at STL (9/27) and at MIN (10/5).

2008 (PACKERS)

Played in all 16 games and made one start... Posted career highs in punt returns (36), punt return yards (398) and punt return touchdowns (two)... Became only the fourth player in Packers history to return multiple punts for TDs in the same season... Registered 19 tackles (16 solo) on the season and posted two forced fumbles and four fumbles recovered... Made four tackles (three solo) at DET (9/14)... Registered three special teams tackles vs. DAL (9/21)... Started and recorded four solo tackles vs. IND (10/19)...

BLACKMON



Recorded a season-high four special teams tackles at CHI (12/22).

2007 (PACKERS)

Appeared in nine games with one start... Scored his first two NFL touchdowns in the same game in 2007, returning a punt 57 yards and recovering a fumble on a punt return vs. OAK (12/9)... Recorded one pass defense at STL (12/16)... Started at cornerback and recorded one tackle and one special teams tackle vs. DET (12/30).

2006 (PACKERS)

Active for four games... Made NFL debut at MIA (10/22)... Also earned playing time vs. ARI (10/29), at BUF (11/5) and at MIN (11/12).

COLLEGE

Played collegiately in 48 games, including 34 starts, at Boston College... Was a three-year starter from 2003-05, spending his first three years at cornerback (22 starts) before switching to wide receiver as a senior and proceeding to lead team in catches and receiving yards... Earned all-conference distinction final three seasons... Finished career with 141 tackles, eight interceptions, 22 passes broken up, three forced fumbles, and two fumble recoveries... Recorded 3,995 all-purpose yards and six touchdowns as a WR and return specialist. Fell just 222 yards shy of the NCAA Division I-A kickoff return yardage record... Established school records in career kickoff-return yardage (2,700), career kickoff returns (110), single-season kickoff-return yardage (922) and single-season kickoff returns (36)... Started all 12 games at wide receiver as a senior but saw action on both sides of the ball. Earned All-ACC second-team honors at WR and led team in receptions (51) and receiving yards (763) with four touchdowns. Returned 22 kickoffs for 489 yards (22.2-yard average) and 15 punts for 132 yards (8.8-yard average)... Played in all 12 games as a junior, starting nine at cornerback, and becoming first player in school history to return both a punt and kickoff for a TD in the same season. Was a second-team All-Big East selection... Started all 13 games at cornerback as a sophomore and earned second-team All-Big East honors... Saw action in 11 games as a freshman, posting 29 tackles (22 solo), one interception among two passes broken up, one forced fumble and a fumble recovery.

PERSONAL

Attended Bishop Hendricken H.S. in Warwick, R.I., where his No. 27 jersey was retired in 2008... Earned 2001 All-America first-team honors from USA Today, ESPN.com, SuperPrep and PrepStar as a senior... Three-year letterman... Selected to participate in the 2002 U.S. Army All-American Game... Named Gatorade Rhode Island Player of the Year after his senior season, in which he rushed for 1,618 yards and 24 TDs. Also had 100 tackles and three INTs... Chosen as the top player in New England by Super-Prep and PrepStar... Two-time all-state and three-time all-city honoree... Lettered in track three years, winning the 100-meter dash in the Rhode Island state meet (10.87)... Majored in English... Son of Wayne Blackmon... Born Oct. 27, 1984.

YEAR-BY-YEAR STATS

DEFENSE								
Year	Team	G	GS	Tack	Solo	Sack	INT	PD
2006	GB	4	0	0	0	0	0	0
2007	GB	9	1	2	2	0	0	1
2008	GB	16	1	19	16	0	0	0
2009	GB	3	0	0	0	0	0	0
2010	NYG	5	0	1	1	0	0	0
2011	NYG	6	0	2	2	0	0	0
2013	Jax	15	8	41	31	1	1	11
2014	Jax	8	4	28	21	1	0	0
2015	Was	14	9	39	30	1	1	7
Caree	r	80	23	132	103	3	2	19

*Tackle stats according to STATS, LLC

KICK RETURN

Year	Team	KR	Yds	Avg	Lg	TD
2007	GB	1	3	3	3	0
2008	GB	55	1157	21	45	0
2009	GB	10	233	23.3	28	0
2010	NYG	13	238	18.3	42	0
2011	NYG	2	43	21.5	32	0
2013	Jax	0	0	-	-	0
Caree	r	81	1674	20.7	45	0
TO T TO TO						
PUNI	T RETURN					
Year	Team	PR	Yds	Avg	Lg	TD
		PR 8	Yds 106	Avg 13.3	Lg 57t	TD 1
Year	Team			0	0	
Year 2007	Team GB	8	106	13.3	57t	1
Year 2007 2008 2009	Team GB GB	8 36	106 398	13.3 11.1	57t 76t	1 2
Year 2007 2008 2009	Team GB GB GB NYG	8 36 3	106 398 11	13.3 11.1 3.7	57t 76t 6	1 2 0
Year 2007 2008 2009 2010	Team GB GB GB NYG	8 36 3 14	106 398 11 94	13.3 11.1 3.7 6.7	57t 76t 6 22	1 2 0 0
Year 2007 2008 2009 2010 2011	Team GB GB GB NYG NYG Jax	8 36 3 14 6	106 398 11 94 25	13.3 11.1 3.7 6.7 4.2	57t 76t 6 22 16	1 2 0 0 0

ADDITIONAL

Fumbles Forced-Recovered: 0-1 in 2007, 2-4 in 2008, 2-1 in 2013, 1-0 in 2014, 2-2 in 2015

FR Touchdowns: 1 in 2007, 1 in 2013

POSTSEASON 2011 (NYG): 4 GP

CAREER HIGHS

SINGLE-GAME	
Total Tackles:	7, twice, last at DEN (10/13/13)
Solo Tackles:	5, twice, last vs. TEN (12/22/13)
Interceptions:	1, twice, last vs. NY Giants (11/29/15)
Passes Defensed:	4, vs. Indianapolis (09/29/13)
Sacks:	1, three times, last vs. Buffalo (12/20/15)
Forced Fumbles:	1, seven times, last at NE (11/08/15)
Fumble Recoveries:	1, eight times, last vs. DAL (12/07/15)
Punt Returns:	5, vs. Philadelphia (12/19/10)
Punt Return Yards:	78. vs. Minnesota (09/08/08)
Punt Return Average:	37.5, at Minnesota (11/09/08)
Punt Return Touchdowns:	1, three times, last at MIN (11/09/08)
Kick Returns:	8, at New Orleans (11/24/08)
Kick Return Yards:	159, at New Orleans (11/24/08)
Kick Return Average:	32., twice, last vs. GB (12/04/11)



BASHAUD BREELAND

Cornerback 5-11 | 197 DOB: 1/30/92



HONOR ROLL

NFL.com All-Rookie Team (2014)

MILESTONES

NFL debut: 9/7/14 (at HOU)... First NFL start: 9/7/14 (at HOU)... First INT: 10/19/14 (vs. TEN, Charlie Whitehurst)... First FF: 9/21/14 (at PHI, Darren Sproles)... First FR: 10/18/15 (at NYJ, Brandon Marshall)

TRANSACTIONS

Selected by the Washington Redskins in the fourth round (102nd overall) of the 2014 NFL Draft.

PRO

Played in all 16 games as a rookie in 2014, making 15 starts. His 15 starts were the third-most by a rookie cornerback in Redskins history, trailing only Champ Bailey (16 in 1999) and Pro Football Hall of Famer Darrell Green (16 in 1983)... Named to Gil Brandt's 2014 All-Rookie Team... Entered 2015 credited by STATS, LLC with 62 career tackles (53 solo), 13 passes defensed and two interceptions in 16 games with 15 starts.

YEAR-BY-YEAR

2015 (REDSKINS)

Missed Week 1 vs. MIA (9/13) while serving a suspension... Started and contributed a solo tackle in win vs. STL (9/20)... Added three tackles (two solo) and a pass defensed in a start at NYG (9/24)... Recorded five tackles (four solo) and a pass defensed vs. PHI (10/4)... Tied career high with four passes defensed at ATL (10/11), adding eight tackles (six solo) and the third interception of his career... Had a career day in a start at NYJ (10/18), recording two fumble recoveries, a forced fumble and an interception in addition to four tackles (three solo). Became the second NFL player this season to record two fumble recoveries and an interception in a single game (Darrelle Revis). Became the first member of the Redskins to recover two opponent fumbles in a single game since LaVar Arrington on Dec. 29, 2002 vs. Dallas. Was also the first member of the Redskins to record interceptions in consecutive games since London Fletcher in three straight games across Weeks 14-16 of the 2012 season... Posted a career-high 13 tackles (eight solo) in a start vs. TB (10/25). His touchdown-saving tackle of Doug Martin helped force a field goal that allowed Washington to complete the largest comeback win (24 points) in team history vs. TB... Made one tackle at NE (11/8)... Started and recorded a team-high nine tackles (six solo) and a forced fumble in a win vs. NO (11/15)... Registered 11 tackles (eight solo) at CAR (11/22)... Notched five tackles (four solo) and tied his career high with four passes defensed in a win vs. NYG (11/29)... Posted five tackles (four solo) and a pass defensed vs. DAL (12/7)... Made five tackles (four solo) and recorded a crucial pass defensed late in a win at CHI (12/13)... Recorded five tackles (four solo) in a win vs. BUF (12/20)... Notched three solo tackles, his career-high 15th pass defensed of the season and his careerhigh third forced fumble of the season in a division-clinching win at PHI (12/26).

2014 (REDSKINS)

Started 15 of the 16 games in which he appeared as a rookie, posting 62 total tackles (53 solo), 14 passes defensed, two forced fumbles and two interceptions. Became the first Redskins rookie to finish a season with sole possession for the team lead in interceptions since Fred Smoot in 2001... Made his NFL debut at HOU (9/7), starting as a third cornerback and registering a solo tackle... Started as a third cornerback vs. JAX (9/14)... Recorded three solo tackles and the first forced fumble of his career at PHI (9/21)... Started and made three solo tackles vs. NYG (9/25)... Registered three tackles (one solo) in a start vs. SEA (10/6)... Started and made five solo tackles at ARI (10/12)... Started and recorded his first career interception and a then-career-high five solo tackles vs. TEN (10/19) ... Started and had a career day in an overtime win at DAL (10/27), recording career highs in tackles (six, all solo), passes defensed (four) and matching a career high in forced fumbles (one). Had two red zone passes defensed against Dez Bryant and secured the win by knocking down a Tony Romo pass on the final play of overtime... Started and notched five tackles (four solo) and two passes defensed at MIN (11/2)... Started and made three tackles (two solo) vs. TB (11/16)... Started and contributed five tackles (four solo) and a pass defensed at SF (11/23)... Started at IND (11/30) and notched four tackles (three solo)... Started and recorded two solo tackles and a pass defensed vs. STL (12/7)... Started and notched five solo tackles and a team-high three passes defensed at NYG (12/14)... Started and recorded four tackles (two solo) and a crucial lategame interception to set up the team's game-winning field goal drive vs. PHI (12/20)... Started and tied for the team lead with 10 tackles (eight solo) vs. DAL (12/28).

COLLEGE

Played at Clemson from 2010-13, compiling 159 tackles (8.5 for loss), three sacks, six interceptions, 20 pass breakups and two forced fumbles across in 37 career games with 24 starts... Earned second-team All-ACC honors from the media as a junior in 2013, playing 13 games (with 12 starts) and adding 74 tackles, four picks, two sacks, a team-high 13 pass breakups 13 games (12 starts). Tied for fifth in the ACC in interceptions... Appeared in 10 games with five starts as a sophomore in 2012, finishing the year with 32 tackles, a sack and three pass breakups... Had 53 tackles, two interceptions (returned for 93 yards) and four pass breakups during a redshirt freshman campaign that saw him start seven of the 14 games in which he appeared in 2011. Recorded first career interception at Maryland, a one-handed pick with Clemson down 35-17 that sparked the Tigers' rally to a 56-45 victory... Redshirted in 2009.

BREELAND



PERSONAL

Attended Allendale-Fairfax H.S. in Allendale, S.C., where he led his team to a 10-2 record as a senior. Rushed for 1,270 yards and 15 touchdowns that season and was an all-state selection by The State... Ranked as the No. 55 athlete in the nation and the No. 15 player in South Carolina by Rivals. com... Was also a starter on the basketball team and was one of the top track performers in South Carolina. Won a state title in the 400m hurdles as a sophomore and junior and helped his team to the state title in track as a junior... Majored in community recreation, sport, & camp management... Contributed to the Washington Redskins Charitable Foundation in 2014, stressing the importance of staying on the right path on a panel at the Fairfax Juvenile Detention Center, raising money for Redskins Read book drive and visiting hematology patients at a Washington, D.C. Ronald McDonald House... Has a daughter, Jaelle Nicole Breeland... Born Jan. 30, 1992.

YEAR-BY-YEAR STATS

DEFE	DEFENSE								
Year	Team	G	GS	Tack	Solo	Sack	INT	PD	
2014	Was	16	15	62	53	0	2	14	
2015	Was	13	12	74	53	0	2	14	
Caree	r	29	27	136	106	0	4	28	

*Tackle stats according to STATS, LLC

ADDITIONAL

Fumbles Forced-Recovered: 2-0 in 2014, 3-2 in 2015

CAREER HIGHS

SINGLE-GAME Total Tackles: Solo Tackles: Interceptions: Passes Defensed: Forced Fumbles: Fumble Recoveries:

13, vs. Tampa Bay (10/25/15) 8, three times, last at Carolina (11/22/15) 1, four times, last at NY Jets (10/18/15) 4, three times, last vs. NY Giants (11/29/15) 1, five times, last at Philadelphia (12/26/15) 2, at NY Jets (10/18/15)



TOM COMPTON

Tackle 6-5 | 308 DOB: 5/10/89



3rd NFL Season South Dakota Rosemount H.S. (Rosemount, Minn.)

MILESTONES

NFL debut: 9/9/13 (vs. PHI)... **First NFL start:** 10/27/14 (at DAL)

TRANSACTIONS

Selected by the Washington Redskins in the sixth round (193rd overall) of the 2012 NFL Draft... Waived by the Redskins on August 31, 2012... Signed to the Redskins' practice squad on September 2, 2012... Promoted to the Redskins' active roster on December 5, 2012... Re-signed with the Redskins on February 27, 2015.

PRO

Entered 2015 having appeared in 31 career games with nine starts... Started the last nine games of the 2014 season at right tackle after having been used primarily on special teams early in his NFL career... Spent the majority of the 2012 season on the Redskins' practice squad.

YEAR-BY-YEAR

2015 (REDSKINS)

Inactive vs. MIA (9/13) and vs. STL (9/20)... Contributed on offense and special teams at NYG (9/24)... Inactive vs. PHI (10/4)... Played on offense and special teams at ATL (10/11), at NYJ (10/18), vs. TB (10/25), at NE (11/8), vs. NO (11/15), at CAR (11/22), vs. NYG (11/29), vs. DAL (12/7) and at CHI (12/13)... Recorded a start in a win vs. BUF (12/20) when the team opened the game in a tackle-eligible package... Contributed on offense and special teams in a division-clinching win at PHI (12/26).

2014 (REDSKINS)

Played in all 16 games, starting each of the team's final nine games... Played on offense and special teams at HOU (9/7) and vs. JAX (9/14)... Contributed on special teams and as a tackle and eligible tight end at PHI (9/21), vs. NYG (9/25) and vs. SEA (10/6)... Played on offense and special teams at ARI (10/12)... Played 24 snaps at right tackle in addition to contributing on special teams vs. TEN (10/19)... Made first career NFL start at right tackle, helping Colt McCoy and the Redskins to 409 total yards in an overtime win vs. DAL (10/27)... Started at right tackle at MIN (11/2) and vs. TB (11/16)... Started at right tackle and helped Alfred Morris post 125 rushing yards at SF (11/23)... Started at right tackle and helped protect for Colt McCoy's career-high 392 passing yards at IND (11/30)... Started at right tackle vs. STL (12/7), at NYG (12/14), vs. PHI (12/20) and vs. DAL (12/28).

2013 (REDSKINS)

Played in 15 games... Made his NFL debut on special teams vs. PHI (9/9)... Played on special teams at GB (9/15), vs. DET (9/22), at OAK (9/29), at DAL (10/13), vs. CHI (10/20) and at DEN (10/27)... Played four plays on offense as an extra blocker vs. SD (11/3), including all three of fullback Darrel Young's touchdown runs... Contributed on offense and special teams at MIN (11/7)... Active but did not play at PHI (11/17)... Played on special teams vs. SF (11/25)... Contributed on offense and special teams vs. NYG (12/1)... Saw action on special teams vs. KC (12/8)... Played on offense and special teams at ATL (12/15)... Played on special teams vs. DAL (12/22) and at NYG (12/29).

2012 (REDSKINS)

Signed to the active roster from the practice squad in Week 13... Inactive vs. BAL (12/9) and at CLE (12/16)... Active but did not play at PHI (12/23)... Inactive vs. DAL (12/30)... Inactive in NFC Wild Card Round vs. SEA (1/6).


COLLEGE

After redshirting in 2007, started all 43 games for South Dakota during his time with the Coyotes from 2008-11... As a senior in 2011, started all 11 games, including helping the Coyotes to a 30-17 upset of top-ranked defending champion Eastern Washington... In 2010, was named an All-Great West Conference first-team selection... Started all 11 games at left tackle... Received USD's Most Valuable Lineman Award, helping the Coyotes average 150.9 rushing yards, 207.1 passing yards and 23.4 points per game... As a sophomore in 2009, was named All-Great West Conference honorable mention, starting all 10 games at right tackle for the Coyotes... Was an integral part of a USD offense that averaged 460 yards per game (fourth in the nation), 202 rushing yards per game (11th in the nation) and 258 passing yards per game (16th in the nation)... In 2008, started all 11 games at right tackle on offensive line that helped the Coyotes rank in the top 10 nationally in scoring offense, total offense and rushing offense.

PERSONAL

Attended Rosemount (Minn.) H.S., where he was a two-year starter on the offensive line... Led his high school team to section championship and a state semifinal berth... Helped pave way for a 1,000-yard rusher... Decorated gingerbread houses with Pediatric Oncology patients at INOVA Fairfax in 2014... Son of John and Karen Compton... Born on May 10, 1989... Majored in Political Science at USD.

YEAR-BY-YEAR STATS							
GAMES/	STARTS						
Year	Team	GP	GS				
2013	Was	15	0				
2014	Was	16	9				
2015	Was	12	1				
Career		43	10				



WILL COMPTON

LINEBACKER 6-1 | 230 DOB: 9/19/89



MILESTONES

NFL debut: 12/29/13 (at NYG)... First NFL start: 10/12/12 (at ARI)... First FR: 10/11/15 (at ATL, Matt Ryan)... First sack: 12/26/15 (at PHI, Sam Bradford)

TRANSACTIONS

Originally entered the NFL with the Washington Redskins as a college free agent on May 2, 2013... Waived on August 31, 2013... Signed to the Redskins' practice squad on September 1, 2013... Signed to the Redskins' active roster on December 24, 2013.

PRO

Former college free agent who made his NFL debut in Week 17 of the 2013 season and provided valuable depth in all 16 games in 2014... Entered 2015 credited by STATS, LLC with 52 tackles (35 solo) in 17 career games with five starts.

YEAR-BY-YEAR

2015 (REDSKINS)

Made season debut vs. MIA (9/13)... Posted two tackles (one solo) in relief duty vs. STL (9/20)... Started in place of Perry Riley, Jr. at NYG (9/24), recording 11 tackles (eight solo)... Posted a team-high seven tackles (five solo) in a start vs. PHI (10/4)... Made two solo tackles and recorded his first career fumble recovery at ATL (10/11)... Registered an assisted tackle at NYJ (10/18)... Posted four tackles (two solo) in the largest comeback win (24 points) in team history vs. TB (10/25)... Led team with 10 tackles (four solo) at NE (11/8)... Started and contributed eight tackles (two solo) and a pass defensed in a win vs. NO (11/15)... Started and recorded nine tackles (two solo) and a pass defensed at CAR (11/22)... Led team with eight tackles (four solo) in a win vs. NYG (11/29)... Tied for team lead with seven tackles (four solo) vs. DAL (12/7)... Recorded four solo tackles in a win at CHI (12/13)... Posted five tackles (one solo) in a win vs. BUF (12/20)... Registered nine tackles (eight solo) and his first career sack in a divisionclinching win at PHI (12/26).

2014 (REDSKINS)

Appeared in all 16 games, making five starts. Compiled 52 tackles (35 solo) on the year... Played on special teams at HOU (9/7)... Recorded a solo tackle vs. JAX (9/14)... Made a key special teams tackle at PHI (9/21)... Contributed two tackles (one solo) vs. NYG (9/25)... Made two solo tackles vs. SEA (10/6)... Made first career start at ARI (10/12), recording two tackles (both solo)... Started vs. TEN (10/19) and registered six tackles (four solo)... Contributed on defense and special teams in an overtime win at DAL (10/27), adding an assisted tackle... Played on defense and special teams at MIN (11/2)... Contributed an assisted tackle vs. TB (11/16)... Played on special teams at SF (11/23)... Contributed on defense and special teams at IND (11/30)... Earned third start of the season and posted a then-career-high 14 tackles (nine solo) vs. STL (12/7)... Started at NYG (12/14), finishing second on the team with nine tackles (five solo)... Recorded a career-high 15 tackles (11 solo) in a start vs. PHI (12/20)... Played on defense and special teams vs. DAL (12/28).

2013 (REDSKINS)

Spent the first 16 weeks of the season on the team's practice squad... Signed to the team's active roster in Week 17... Made NFL debut on special teams at NYG (12/29).

COLLEGE

Appeared in 50 games with 37 starts as a linebacker at Nebraska... Finished career with 247 tackles, ranking 12th at Nebraska all-time in that category... Two-time All-Big Ten selection... Finished career with four fumble recoveries, one interception returned for a touchdown, 5.0 sacks and 14.5 tackles for a loss... In 2012, named to the All-Big Ten team after recording a teamhigh three fumble recoveries and 110 tackles as a senior... Returned an interception 24 yards for a touchdown and had 3.0 sacks... In 2011, recorded 82 tackles and seven tackles for a loss, earning an All-Big Ten selection... In 2010, had 15 tackles and one sack in nine games... As a redshirt freshman in 2009, won the starting linebacker job and earned freshman All-Big 12 honors... Helped Nebraska lead the nation in scoring defense with 40 tackles and half a sack... Redshirted in 2008.

PERSONAL


Attended North County H.S. in Bonne Terre, Mo... Was a four-star recruit and ranked the No. 3 player in the state of Missouri by Rivals.com... Ranked the No. 13 middle linebacker in the nation by Scout.com... As a senior, registered 107 tackles, 4.0 sacks, two interceptions, one forced fumble and one recovered fumble... On offense, had 500 rushing yards, 1,000 all-purpose yard and 14 touchdowns... Received first-team all-state honors from Missouri Sportswriters and Broadcasters Association... As a junior, recorded 71 tackles and an interception, earning all-district and all-conference honors... Finishing with 455 rushing yards and 855 receiving yards, earning firstteam all-state honors as a receiver... In 2014, participated in the Get the Ball Rolling Flag Football Experience with 120 middle school students at Redskins Park and played video games with active military members stationed overseas during a Redskins Salute: Pros vs. GI Joes event... Was a business administration major... Born Sept. 19, 1989.

YEAR-BY-YEAR STATS

DEFE	DEFENSE									
Year	Team	G	GS	Tack	Solo	Sack	INT	PD		
2013	Was	1	0	0	0	0	0	0		
2014	Was	16	5	52	35	0	0	0		
2015	Was	15	9	87	47	1	0	2		
Caree	er	32	14	139	82	1	0	2		

*Tackle stats according to STATS, LLC

ADDITIONAL Fumbles Forced-Recovered: 0-1 in 2015



KIRK COUSINS

Quarterback 6-3 | 202 DOB: 8/19/88

4th NFL Season Michigan State Holland Christian H.S. (Holland, Mich.)

MILESTONES

NFL debut: 10/7/12 (vs. ATL)... First start: 12/16/12 (at CLE)... First win as starter: 12/16/12: (at CLE, 38-21)... First fourth-quarter comeback win: 12/9/12 (vs. BAL, 31-28 in OT)... First completion: 10/7/12 (vs. ATL, 4 yards to Joshua Morgan)... First passing TD: 10/7/12 (vs. ATL, 77 yards to Santana Moss)... First multi-passing TD game: 12/16/12 (at CLE, 2)... First 300-yard passing game: 12/16/12 (at CLE, 329 yards)... First 400-yard passing game: 9/21/14 (at PHI, 427 yards).

TRANSACTIONS

Selected by the Washington Redskins in the fourth round (102nd overall) of the 2012 NFL Draft.

PRO

Entered 2015 having appeared in 15 regular season games and one postseason game with nine regular season starts... Completed 33-of-48 passes (68.8 percent) for 466 yards with four touchdowns, three interceptions and a passer rating of 101.6 in his rookie season in 2012... With Robert Griffin III, was part of quarterback duo in 2012 that made the Redskins the first team since the 1970 AFL-NFL merger to have two different rookie quarterbacks lead fourth-quarter comeback wins in the same season and the first team in history with two rookie quarterbacks with 300-yard passing games in a single season.

YEAR-BY-YEAR

2015 (REDSKINS)

Started vs. MIA (9/13) and completed 21-of-31 passes for 196 yards with one touchdown... Started vs. STL (9/20), completing 23-of-27 passes for 203 yards and a touchdown in a Week 2 win... Started at NYG (9/24) and matched career highs in passing attempts (49) and completions (30) for 316 yards with one touchdown... Recorded 31 completions on 46 attempts for 290 yards with one touchdown and no interceptions vs. PHI (10/4) in addition to scoring his first career rushing touchdown. Engineered a 15play, 90-yard drive culminating with a four-yard touchdown pass to Pierre Garçon to complete his first fourth-quarter come-from-behind victory as a starter... Completed 21-of-32 passes for 219 yards with a touchdown and two interceptions at ATL (10/11), forcing overtime with a four-play, 46yard drive in 24 seconds to set up a Dustin Hopkins game-tying field goal... Completed 25-of-43 passes for 196 yards with one touchdown and two interceptions at NYJ (10/18)... Completed 33-of-40 passes for 317 yards with three touchdowns and no interceptions, and also rushed three times for 15 yards with a rushing touchdown in the largest comeback win (24 points) in team history vs. TB (10/25). Earned NFC Offensive Player of the Week honors for the performance, as his career-high 33 completions tied Jason Campbell's franchise record (Nov. 18, 2007 against Dallas)... Became the first Redskins quarterback to record at least three passing touchdowns and at least one rushing touchdown in a single game since Trent Green on Nov. 22, 1998. Also became the first Redskins quarterback since 1960 to record three 30-completion games in a single season. According to the Elias Sports Bureau, became the first player to throw game-winning passes in the final 30 seconds of the fourth quarter twice in the same calendar month since Drew Bledsoe in December 2005... Completed 22-of-40 passes for 217 yards with

one touchdown at NE (11/8)... Completed 20-of-25 passes for 324 yards with a career-high four touchdowns and no interceptions for a passer rating of 158.3 in a 47-14 rout vs. NO (11/15). Earned NFC Offensive Player of the Weeks honors, as his perfect passer rating was the Redskins' first among quarterbacks with at least 20 attempts in records available dating back to 1950 and was the first by any NFL quarterback in 2015 with a minimum of 20 attempts. Became the first Redskins quarterback to pass for at least 300 yards and post a rating of at least 150.0 in a game since Pro Football Hall of Famer Sammy Baugh on Oct. 31, 1948... Completed 22-of-30 passes (73.3 percent) for 207 yards with one touchdown and one interception at CAR (11/22)... Completed 20-of-29 passes for 302 yards with one touchdown and no interceptions for a passer rating of 114.4 in a win vs. NYG (11/29). Also added a rushing touchdown... Completed 22-of-31 passes for 219 yards with one touchdown and no interceptions for a passer rating of 101.4 vs. DAL (12/7). Registered a passer rating of 100.0 or better in four consecutive home games, the longest such streak by a Redskins quarterback (min. 15 attempts in each game) since at least 1960... Completed 24-of-31 passes for 300 yards with one passing touchdown, one rushing touchdown and one interception with a passer rating of 104.2 in a win at CHI (12/13)... Completed 22-of-28 passes for 319 yards and tied his career high with four passing touchdowns and added a 13-yard rushing touchdown in a win vs. BUF (12/20). The 300-yard passing game was his team-record sixth of the season (Sonny Jurgensen in 1967, Jay Schroeder in 1986 and Mark Rypien in 1989 all had five). With his 14th completion of the day broke the Redskins' franchise record for pass completions in a single season (327, Jason Campbell in 2009). Became only the fourth Redskins quarterback since 1950 to record at least four passing touchdowns and a rushing touchdown in a single game, joining Trent Green (Nov. 22, 1998 vs. Arizona), Rypien (Nov. 10, 1991 vs. Atlanta) and Norm Snead (Oct. 28, 1962 at the New York Giants). Finished regular season home slate having thrown 232 consecutive pass attempts at home without an interception dating back to Week 1, the longest such home streak in team history according to the Elias Sports Bureau. His 117.0 passer rating in home games this season was the best by a Redskins quarterback since at least 1950, surpassing the 111.8 mark set by Jurgensen in 1970... Completed 31-of-46 passes for 365 yards with four touchdowns and zero interceptions with a passer rating of 120.3 in a division-clinching win at PHI (12/26). Added to his single-season team records in 300-yard passing games (seven) and extended his career-long streak of games with a touchdown pass to 15, becoming the first Redskins quarterback to open a season with a touchdown in 15 consecutive games since the NFL instituted the 16-game schedule in 1978 and tying Joe Theismann (15 in 1984-85) for the second-longest streak of consecutive games with a touchdown pass in team history. Was his third four-touchdown game of the season, tying Jurgensen (three in 1964 and 1967) for the most in a single season by a Redskins quarterback since 1960. Tied Robert Griffin III for the longest streak of 100.0-plus passer rating games (five in 2012) by a Redskins quarterback since 1960.

2014 (REDSKINS)

Set career highs in games played (six), games started (five), pass attempts (204), completions (126), passing yards (1,710), passing touchdowns (10) and rushing attempts (seven) in 2014... Active but did not play at HOU (9/7)... Entered in relief vs. JAX (9/14) and completed 22-of-33 passes of 250 yards with two touchdowns and a 109.4 passer rating en route to a 41-10 win. Completed his first 12 passes, the longest consecutive completion streak of his career, exceeding his 10 consecutive completions vs. DAL in



2013... Started at PHI (9/21) and completed 30-of-48 passes for 427 yards with three touchdowns and a passer rating of 103.4. Recorded career highs in completions (30), passing yards (427) and passing touchdowns (three). Was the first 400-yard passing day of his career and the first by a Redskins quarterback since Donovan McNabb vs. Houston on Sept. 19, 2010 (426). Earned FedEx Air Player of the Week honors for his performance... Completed 19-of-33 passes for 257 yards with one touchdown and four interceptions in a start vs. NYG (9/25)... Started vs. SEA (10/6) and completed 21-of-36 passes for 283 yards with two touchdowns and no interceptions with a passer rating of 102.0... Started and completed 24-of-38 passes for 354 yards with two touchdowns at ARI (10/12)... Started vs. TEN (10/19) and completed 10-of-16 passes for 139 yards in one half of action... Active but did not play at DAL (10/27)... Inactive at MIN (11/2), vs. TB (11/16), at SF (11/23), at IND (11/30), vs. STL (12/7) and at NYG (12/14)... Active but did not play vs. PHI (12/20) and vs. DAL (12/28).

2013 (REDSKINS)

Appeared in five games, starting the final three of the season... Active but did not play vs. PHI (9/9), at GB (9/15), vs. DET (9/22), at OAK (9/29), at DAL (10/13) and vs. CHI (10/20)... Completed 5-of-9 passes for 48 yards with two interceptions in reserve at DEN (10/27)... Active but did not play vs. SD (11/3), at MIN (11/7), at PHI (11/17), vs. SF (11/25) and vs. NYG (12/1)... Completed 7-of-16 passes for 59 yards in reserve vs. KC (12/8)... Started at ATL (12/15), completing 29-of-45 passes for 381 yards and three touchdowns, all career highs. Became the first Redskins quarterback in the Super Bowl era to throw for 300 yards in each of his first two career starts, according to the Elias Sports Bureau. Threw for 248 yards in the first half, the most in a first half by a Redskins quarterback since Mark Rypien threw for 259 yards in the first two quarters vs. Atlanta on Nov. 10, 1991... Started and completed 21-of-36 passes for 197 yards with one touchdown and one interception vs. DAL (12/22). Also posted two rushing attempts for 10 yards... Started and completed 19-of-49 passes for 169 yards at NYG (12/29).

2012 (REDSKINS)


Played in three regular season games with one start and saw his first postseason action... Was active but did not play as the second quarterback in a season-opening win at NO (9/9), at STL (9/16), vs. CIN (9/23) and at TB (9/30)... Saw his first action vs. ATL (10/7), entering in relief of the injured Robert Griffin III in the third quarter and completing 5-of-9 passes for 111 yards with a touchdown and two interceptions. His first career pass attempt was a four-yard completion to wide receiver Joshua Morgan. In the fourth quarter, he threw the first touchdown pass of his career, finding Santana Moss for a 77-yard touchdown. With the pass, the Redskins became the first team since the 1941 Chicago Cardinals to have two rookie quarterbacks each throw a touchdown pass of 75+ yards in the same season... Active but did not play vs. MIN (10/14), at NYG (10/21), at PIT (10/28), vs. CAR (11/4), vs. PHI (11/18), at DAL (11/22) and vs. NYG (12/3)... Led the first fourth-quarter comeback of his career, replacing Griffin III in the final two minutes of a win vs. BAL (12/9). Led an eight-point fourth-quarter comeback, making the Redskins the first team since the 1970 AFL-NFL merger to have two different rookie quarterbacks lead fourth-quarter comeback wins in the same season. Hit Pierre Garçon for an 11-yard touchdown and then converted the game-tying two-point conversion on a quarterback draw, marking the first time in team history that the Redskins had scored a two-point conversion to send a game to overtime. The comeback was named the NFL GMC Never Say Never Moment of the Week... Made his first career start in a win at CLE (12/16), completing 26-of-37 passes for 329 yards with two touchdowns, all career highs. He and Griffin III became the first duo to each have started a game for the Redskins as rookies in the same season since Heath Shuler and Gus Frerotte in 1994. With Cousins' victory in Week 15 and Griffin III's win in Week 1, the Redskins became the first team in a non-strike season to have two different rookie quarterbacks win their first career starts in the same season since rookies John Elway and Gary Kubiak won their starting debuts with the Denver Broncos in 1983. The game was Cousins' first 300-yard passing performance, as the Redskins became the first team in NFL history to have two different rookie quarterbacks post 300-yard passing games in the same season. Won Pepsi NFL Rookie of the Week and GMC Never Say Never Moment of the Week for his efforts... Active but did not play at PHI (12/23) and vs. DAL (12/30)... Completed three-of-10 passes for 31 yards in relief of an injured Griffin III in the NFC Wild Card Round vs. SEA (1/6).

COLLEGE

Appeared in 45 games, starting 39 of his last 40 contests, completing 723of-1,128 passes (64.10%) for 9,131 yards, 66 touchdowns and 30 interceptions... Gained 9,004 yards on 1,239 plays, an average of 7.33 yards per snap and 200.08 yards per game ... Holds the school career-record with 66 touchdown passes, topping the previous mark of 61 by Jeff Smoker (2000-03)... Exited Michigan State ranking tenth on the Big Ten Conference all-time touchdown passes list (66)... His 25 touchdown passes in 2011 broke the old school season record of 22 by Drew Stanton in 2005... Threw for at least two touchdowns in 19 starts... Set school record for career pass completions (723)... His 34 completions vs. Notre Dame in 2011 were one shy of Smoker's school single-game record (35 vs. Ohio State in 2003)... One of seven players in school history to complete at least 60 percent of his passes for MSU, as his pass completion percentage of 64.1 is second in school history and tied for seventh in Big Ten Conference history... Established a Michigan State career-record with a 146.08 pass efficiency rating, topping the old mark of 142.3 by Gene Glick (1946-49) ... Holds the school record with 9,004 yards in total offense for his career... Was only the second player in Spartan history to be named team captain as a sophomore and the first since 1949... Holds the school career record with 26 games throwing for at least 200 yards... One of only sixteen players in the history of the university to earn Academic All-Big Ten Conference honors all four seasons.

PERSONAI

In the 2013 offseason, published his first book, "Game Changer: Faith, Football, & Finding Your Way," in which he uses a letter written to his 15-year-old self to serve as guidance for young athletes... Attended Holland (Mich.) Christian H.S., where he lettered in football, baseball and basketball... Earned All-Ottawa-Kent Conference honors as a quarterback for the football team, as a pitcher for the baseball squad and as a shooting guard for basketball... Was a three-star prospect by Rivals.com, which rated him Michigan's 27th-best overall prospect... Closed out his career by completing 198-of-366 passes (.541) for 3,204 yards, 40 touchdowns and 18 interceptions in sixteen games, as he had at



least three touchdown passes in nine of those contests... In 2006, Cousins was an All-State and Academic All-State honorable mention choice by the Michigan High School Football Coaches Association, as he went on to set 35 school game-, season- and career-records en route to garnering Area Player of the Year accolades... That season, he completed 130-of-231 throws (.563) for 2,088 yards, 28 touchdowns and 10 interceptions as a senior, leading the Maroons to a program-best 7-3 record while qualifying for the playoffs for the first time in school history... Graduated from Michigan State in December 2011 with a 3.68 grade point average, majoring in Kinesiology... Participated in the Spartan Buddies program, volunteering in the pediatric ward at Sparrow Hospital in Lansing and in the Athletes in Action sports ministry... In the spring of 2013, served as the color analyst on the Big Ten Network broadcast of Michigan State's Green-White Spring Game... Has volunteered at Tyler's Kids Outreach Football Camp and Extreme Recess events at Redskins Park, as well as Ryan Kerrigan's Blitz for the Better Foundation fundraising events, acting as a celebrity waiter at a special dinner event. Helped raise funds for breast cancer research and services for the American Cancer Society at the





SACK Cancer Gala in 2014... Son of MaryAnn and Don Cousins... Father is a minister... Brother, Kyle, lettered four times as a pitcher at Calvin College (Grand Rapids, Mich.)... Married his wife, Julie, in the 2014 offseason... Born Aug. 19, 1988.

CAREER HIGHS

SINGLE-GAME	
Pass Attempts:	49, twice, last at New York Giants (09/24/15)
Pass Completions:	33, vs. Tampa Bay (10/25/15)
Yards Passing:	427, at Philadelphia (09/21/14)
Long (Passing):	81t, at Philadelphia (09/21/14)
Passing Touchdowns:	4, three times, last at Philadelphia (12/26/15)
Passer Rating:	158.3, vs. New Orleans (11/15/15)
Carries:	4, at Chicago (12/13/15)
Rushing Yards:	22, at Cleveland (12/16/12)
Long (Rushing):	17, at Cleveland (12/16/12)
Rushing Touchdowns:	1, five times, last vs. Buffalo (12/20/15)

YEAR-BY-YEAR STATS

PASSI	NG											
Year	Team	G	GS	Att	Comp	Pct	Yds	Yd/A	TD	Int	Lg	Rate
2012	Was	3	1	48	33	68.8	466	9.7	4	3	77t	101.6
2013	Was	5	3	155	81	52.3	854	5.5	4	7	32	58.4
2014	Was	6	5	204	126	61.8	1710	8.4	10	9	81t	86.4
2015	Was	15	15	528	367	69.5	3990	7.6	26	11	78t	99.2
Career	t	29	24	935	607	64.9	7020	7.5	44	30	81t	89.8

RUSH	RUSHING										
Year	Team	Att	Yds	Avg	Lg	TD					
2012	Was	3	22	7.3	17	0					
2013	Was	4	14	3.5	6	0					
2014	Was	7	20	2.9	12	0					
2015	Was	26	48	1.8	13t	5					
Caree	r	40	104	2.6	17	5					

POSTSEASON

2012 (WAS): 1 G, 3-of-10 (30.0%), 31 yds, 40.0 rating; 1 rush for 0 yards

ADDITIONAL

Record as Starter: 10-14 (0.417) career; 10-14 (0.417) with Redskins **Fumbles-Lost:** 1-0 in 2012, 3-2 in 2013, 2-2 in 2014, 8-3 in 2015 **Fourth Quarter Comeback Wins:** 3 (12/9/12 vs. BAL; 10/4/15 vs. PHI; 10/25/15 vs. TB) | **Overtime Wins:** 1 (12/9/12 vs. BAL) **300-Yard Passing Games:** 11 (1 in 2012, 1 in 2013, 2 in 2014, team-record 7 in 2015)



JAMISON CROWDER

WIDE RECEIVER 5-8 | 185 DOB: 6/17/93



Rookie Duke Monroe (N.C.) H.S.

MILESTONES

NFL debut: 9/13/15 (vs. MIA)... First reception: 9/13/15 (vs. MIA, caught for no gain from Kirk Cousins)... First rush: 9/13/15 (vs. MIA, 2 yards)... First receiving TD: 11/15/15 (vs. NO, 11 yards from Kirk Cousins)

TRANSACTIONS

Originally selected by the Washington Redskins in the fourth round (105th overall) of the 2015 NFL Draft.

YEAR-BY-YEAR

2015 (REDSKINS)

Made NFL debut vs. MIA (9/13), returning two punts for 23 yards (11.5 avg.), rushing once for two yards and catching a pass for no gain ... Caught one pass for seven yards in addition to returning five punts for 12 yards vs. STL (9/20)... Recorded then-career highs in receptions (six) and receiving yards (45) in addition to returning one punt for 10 yards at NYG (9/24)... Posted then-career highs in receptions (seven) and receiving yards (65) vs. PHI (10/4), becoming the first Redskins rookie to lead the team in receiving yards in a game since tight end Jordan Reed in Week 8 of the 2013 season... Earned first career start at ATL (10/11), notching career highs in receptions (eight) and receiving yards (87) for a third straight week... Caught four passes for 40 yards at NYJ (10/18)... Started and gained 48 yards on five receptions in the largest comeback win (24 points) in team history vs. TB (10/25)... Gained 50 yards on a team-high six receptions at NE (11/8)... Recorded his first career touchdown on an 11-yard pass from Kirk Cousins in a win vs. NO (11/15). Finished the game with 60 yards on four receptions... Caught one pass for five yards and added a 13-yard kickoff return and two punt returns for three yards at CAR (11/22)... Caught two passes for 12 yards and also recorded a career-long 16-yard punt return in a win vs. NYG (11/29)... Gained 29 yards on three receptions vs. DAL (12/7)... Caught one pass for 13 yards in a win at CHI (12/13)... Gained 21 yards on three receptions in a win vs. BUF (12/20)... Caught two passes for 13 yards in a division-clinching win at PHI (12/26), pushing his season receptions total to 54 to move past Pro Football Hall of Famer Charley Taylor (53 in 1964) for third-most by a Redskins rookie. Also recorded his second twopoint conversion of the season, tying Darnerien McCants (two in 2003) for the most in a single season in team history.

COLLEGE

Played collegiately at Duke from 2011-14, catching 283 passes for 3,641 receiving yards and 23 receiving touchdowns in 52 games with 40 starts. Also rushed 21 times for 135 yards and one touchdown, returned 44 kickoffs for 930 yards and returned 65 punts for 869 yards and four punt return touchdowns... Amassed 5,575 career all-purpose yards and scored 168 points on 28 touchdowns... Earned first-team All-ACC honors at both receiver and return specialist in 2013 and 2014... Was a six-time ACC Player of the Week selection... Finished career ranking second in Duke history in receiving yards, all-purpose yards, punt return yards, and third in touchdown receptions... Served as team captain as a senior in 2014, starting all 13 games and catching 85 passes for 1,044 yards with six receiving touchdowns and returning 22 punts for 280 yards with two punt return touchdowns... Set an ACC record with 108 receptions in 2013.

PERSONAL

Attended Monroe (N.C.) H.S., where he helped Monroe to a three-year record of 29-10 with three state playoff berths... Rushed for 641 yards and 11 touchdowns as a senior, also catching 41 passes for 790 yards and nine touchdowns in addition to posting four returns for scores... Was a 2010 first-team all-state (1A) choice by NCPreps.com and the Rocky River Conference Offensive Player of the Year... Participated in the 74th annual Shrine Bowl of the Carolinas played in December 2010... Also participated in basketball and track and field. Helped Monroe to a 32-1 record and the 2010 1A state basketball championship... Graduated from Duke in December, 2014 with a degree in in sociology while minoring in African and African American studies... Son of Brenda and James Crowder... Born June 17, 1993.

YEAR-BY-YEAR STATS									
RECEIVING									
Year Team	GP	GS	No	Yds	Avg	Lg	TD		
2015 Was	15	6	54	495	9.2				
Career	15	6	54	495	9.2	31	1		
DUCUUNO									
RUSHING	CD	00		371			TD		
Year Team		GS			-	Lg			
2015 Was	15			2	1	2	0		
Career	15	6	2	2	1	2	0		
PUNT RETURN									
Year Team	PR	Yds	Avg	Lg	TD				
2015 Was	28			16					
Career	28	152	5.4	16	0				
KICK RETURN									
Year Team	KR	Yds	Avg	Lg	TD				
2015 Was	1	13	13	13	0				
Career	1	13	13	13	0				

CAREER HIGHS

SINGLE-GAME Receptions: Receiving Yards: Receiving Touchdowns: Punt Returns: Punt Return Yards:

8, at Atlanta (10/11/15) 87, at Atlanta (10/11/15) 1, vs. New Orleans (11/15/15) 5, vs. St. Louis (09/20/15) 24, vs. NY Giants (11/29/15)



BRIAN DE LA PUENTE

Center 6-3 | 306 DOB: 5/13/85



6th NFL Season California San Clemente (Calif.) H.S.

MILESTONES

NFL debut: 9/8/11 (at GB)... **First NFL start:** 10/2/11 (at JAX)... **Redskins debut:** 11/15/15 (vs. NO)

TRANSACTIONS

Originally signed with the San Francisco 49ers as a college free agent on May 1, 2008... Waived by the 49ers on August 20, 2008... Acquired on waivers by the Kansas City Chiefs on September 1, 2008... Waived by the Chiefs on October 29, 2008... Signed to the Chiefs' practice squad on October 30, 2008... Signed to Chiefs' active roster on December 30, 2008... Waived by the Chiefs on August 24, 2009... Acquired on waivers by the Seattle Seahawks on August 25, 2009... Waived by the Seahawks on September 5, 2009... Signed to the Seahawks' practice squad on September 16, 2009... Released by the Seahawks on September 22, 2009... Signed to the Seahawks' practice squad on September 30, 2009... Released by the Seahawks on November 10, 2009... Signed to the Carolina Panthers' practice squad on November 17, 2009... Signed with the San Francisco 49ers on January 22, 2010... Released by the 49ers on September 3, 2010... Signed to the Seahawks' practice squad on September 16, 2010... Released by the Seahawks on September 21, 2010... Signed to the New Orleans Saints' practice squad on October 15, 2010... Signed futures contract with the Saints on January 13, 2011... Resigned with the Saints as an exclusive rights free agent on March 7, 2012... Re-signed with the Saints as a restricted free agent on April 9, 2013... Signed with the Chicago Bears as an unrestricted free agent on April 6, 2014... Signed with the Washington Redskins on November 10, 2015.

PRO

Example of perseverance who bounced around multiple teams' practice squads across the 2008-10 seasons before eventually becoming the starting center for prolific offenses in New Orleans from 2011-13... Joined the Redskins in Week 10 in 2015 after having previously appeared in 56 career regular season games with 50 starts with the Saints (2011-13) and Bears (2014)... Started four postseason games with the Saints (two in 2011, two in 2013).

YEAR-BY-YEAR

2015 (REDSKINS)

Signed with the Redskins in Week 10... Made Redskins debut in reserve on offense vs. NO (11/15)... Active but did not play at CAR (11/22), vs. NYG (11/29) and vs. DAL (12/7)... Played on special teams at CHI (12/13)... Played on offense and special teams in a win vs. BUF (12/20)... Contributed on special teams in a division-clinching win at PHI (12/26).

2014 (BEARS)

Played in eight games with six starts for Chicago... Made Bears debut in reserve vs. BUF (9/7)... Started at center in Weeks 2-5... Active but did not play in Weeks 6-8... Played in reserve in Week 10... Started at left guard in Weeks 11-12... Placed on Reserve/Injured list with an ankle injury on Nov. 26.

2013 (SAINTS)

Started all 16 regular season games and both postseason contests at center.

Contributed to an offensive unit ranked fourth in the NFL in total net yards (6,391)... Started for an offensive unit that gained 465 net yards vs. MIA (9/30)... Blocked for a unit that gained a club-record 625 total yards and had an NFL-record 40 first downs vs. DAL (11/10)... In regular season finale vs. TB (12/29), blocked for an offense that gained 468 net yards... Started for an offense that gained 185 rushing yards in NFC Wild Card Playoff at PHI... In NFC Divisonal Playoff at SEA, blocked for an offense that gained 409 net yards.

2012 (SAINTS)

Started all 16 games at center for the first time in his NFL career as part of an offensive line that surrendered only 26 sacks, tied for the third-lowest total in the NFL. Contributed to an offensive unit that ranked second in the NFL in total net yards (6,575)... Blocked for a unit that rushed for a season-high 163 yards at CAR (9/16)... Helped block for a 446-yard passing performance by quarterback Drew Brees at GB (9/30)... Blocked for a record-setting performance by Brees vs. SD (10/7) when he set the NFL record for consecutive games with at least one touchdown pass (48)... Blocked for an offensive attack that did not allow Brees to be sacked for the first time of the season at TB (10/21)... Blocked for a running attack during a three-game winning streak between Nov. 5-18, when the Saints managed at least 100 rushing yards in each contest... Helped Saints to a 41-0 shutout vs. TB (12/16)... Helped allow Brees to throw for 446 yards and not get sacked once in an overtime win at Dallas (12/23).

2011 (SAINTS)

Played in 16 games and started 12 of the final 13 regular season and both playoff contests at center... Integral part of an offensive line that only relinquished 24 sacks, tied for the second-fewest in the NFL. Contributed to an offense that set an NFL singleseason record with 7,474 net yards, finishing first in passing and sixth in rushing... Made NFL debut on special teams in the opener at GB (9/8)... Started his first career game and helped lead the offense to 503 yards at JAX (10/2)... Started and helped offense total 557 net yards including a season-high 236 yards rushing vs. IND (10/23) and would handle duties in the middle for the remainder of season... Helped pave the way for 463 total yards that included 164 yards rushing vs. ATL (12/26)... Contributed to an offense that set a franchise record with 617 net yards vs. Carolina (1/1)... Made his first postseason start and helped offense set an NFL record with 626 yards in NFC Wild Card Playoff game vs. DET... Contributed to an offense that totaled 472 yards in NFC Divisional Playoff game at SF.

2010 (49ERS/SEAHAWKS/SAINTS)

After going to training camp with 49ers, spent one week on Seattle's practice squad before joining Saints practice squad, Oct. 15, for remainder of season.

2009 (CHIEFS/SEAHAWKS/PANTHERS)

After going to training camp with Chiefs, had stints on Seattle and Carolina practice squads throughout the season.

2008 (49ERS/CHIEFS)

After he was claimed off of waivers by Chiefs from 49ers following final roster cutdown, spent seven games on Chiefs roster, where he was inactive for each contest. Spent remaining nine games on practice squad.

de la Puente

COLLEGE

Played in 26 games with 16 starts at California from 2005-07... Started all 13 games as a senior in 2007 and earned honorable mention All-Pac-10 honors... Part of a 2007 unit that allowed a league-low 11 sacks and helped Justin Forsett rush for 1,546 yards to rank second in conference, second on Golden Bears' all-time single-season list and 15th nationally... Played in 10 games with three starts as a junior in 2006... Saw first action in spot duty in 2005... Was a legal studies major.

PERSONAL

Attended San Clemente (Calif.) H.S., where he earned first-team All-South Coast League, All-CIF Southern Section and All-Orange County as a senior... Led team to CIF semifinals... Played in the 2002 Shrine All-Star Game... Also played basketball and volleyball and was on the track and field team... Learned sign language in high school to communicate better with his youngest sister, who is deaf... Volunteered to fit underprivileged youth and adults with hearing aids during the week of Super Bowl XLVII... Hosted an event in July 2013 in his hometown of San Clemente, Calif. to raise money for the Brain Trauma Foundation... Majored in legal studies... Son of Bob and Carrie de la Puente... Both parents played volleyball in college, father at Cal State Northridge and mother at UCLA... Born May 13, 1985.

YEAR-BY-YEAR STATS **GAMES/STARTS** G GS Year Team 2011 NO 16 12 2012 NO 16 16 2013 NO 16 16 2014 Chi 8 6 2015 Was 4 0 Career 60 50 POSTSEASON G GS Year Team 2011 NO 2 2 2013 NO 2 2 Career 4 4



QUINTON DUNBAR

Cornerback 6-2 | 201 DOB: 7/22/92



Rookie Florida Booker T. Washington H.S. (Miami, Fla.)

MILESTONES

NFL debut: 10/4/15 (vs. PHI)... First INT: 11/29/15 (vs. NYG, Eli Manning)

TRANSACTIONS

Originally entered the NFL with the Washington Redskins as a college free agent on May 11, 2015... Waived on September 5, 2015... Signed to the Redskins' practice squad on September 6, 2015... Signed to the Redskins' active roster on September 29, 2015.

YEAR-BY-YEAR

2015 (REDSKINS)

Transitioned from wide receiver to cornerback in training camp, impressing coaches with his length and physicality... Spent first three weeks of the season on the practice squad... Signed to active roster in Week 4 and made his NFL debut on special teams vs. PHI (10/4)... Contributed on special teams at ATL (10/11)... Made defensive debut at NYJ (10/18), recording a pass defensed, in addition to contributing on special teams... Contributed on defense and special teams vs. TB (10/25)... Played on special teams vs. NE (11/8)... Inactive vs. NO (11/15)... Contributed on defense and special teams at CAR (11/22)... Recorded two solo tackles and the first interception of his career among his career-high two passes defensed in a win vs. NYG (11/29)... Posted two solo tackles vs. DAL (12/7) and in a win at CHI (12/13)... Registered a career-high four tackles (three solo) and a pass defensed in a win vs. BUF (12/20)... Notched two solo tackles and a pass defensed in a division-clinching win at PHI (12/26).

COLLEGE

Played wide receiver collegiately at Florida from 2010-14, playing in 49 games with 33 starts and recording 111 career receptions for 1,500 yards with eight touchdowns... As a senior in 2014, started eight of the 11 games in which he appeared, finishing second on the team with 21 receptions for 353 yards with two touchdowns... Started all 12 games as a junior in 2013, ranking second on the team with 40 catches for 548 yards... Played in 13 games, starting eight, as a sophomore in 2012, catching 36 passes for 383 yards and a team-high four touchdown receptions... As a freshman in 2011, started five of the 12 games in which he played, recording 14 receptions for 216 yards with two touchdowns... Made collegiate debut vs. Miami University in 2010 before redshirting.

PERSONAL

Attended Booker T. Washington H.S. in Miami, where he was rated a fourstar prospect and the No. 24 wide receiver in the country by Rivals.com... Recorded more than 500 receiving yards as a senior a year after catching 39 passes for 703 yards and seven touchdowns during his junior season... Named All-Dade First Team wide receiver in 2008... Received FSWA 4A All-State Honorable Mention in 2008... Son of Twanette Dunbar... Born July 22, 1992.

YEAR-BY-YEAR STATS

DEFE	DEFENSEYearTeamGGSTackSoloSackINTPD2015Was1111211015								
Year	Team	G	GS	Tack	Solo	Sack	INT	PD	
2015	Was	11	1	12	11	0	1	5	
Caree	r	11	1	12	11	0	1	5	
Caree	r	11	1	12	11	0	1	5	

*Tackle stats according to STATS, LLC

CAREER HIGHS

SINGLE-GAME Total Tackles: Solo Tackles: Interceptions: Passes Defensed:

4, vs. Buffalo (12/20/15) 3, vs. Buffalo (12/20/15) 1, vs. NY Giants (11/29/15) 2, vs. NY Giants (11/29/15)



DESHAZOR EVERETT

Cornerback 6-0 | 193 DOB: 2/22/92



Rookie Texas A&M DeRidder (La.) H.S.

MILESTONES

NFL debut: 10/4/15 (vs. PHI)

TRANSACTIONS

Originally entered the NFL with the Tampa Bay Buccaneers as a college free agent on May 4, 2015... Waived by the Buccaneers on July 29, 2015... Signed with the Washington Redskins on August 1, 2015... Waived by the Redskins on September 7. 2015... Signed to the Redskins' practice squad on September 8, 2015... Signed to Redskins' active roster on October 3, 2015.

YEAR-BY-YEAR

2015 (BUCCANEERS/REDSKINS)

Signed with the Buccaneers as a college free agent but was waived on July 29... Signed with the Redskins during training camp... Made the Redskins' 53-man roster after final cuts but was waived a day later and signed to the practice squad... Signed to the Redskins' active roster in Week 4 and made his NFL debut on special teams vs. PHI (10/4)... Contributed on special teams at ATL (10/11), at NYJ (10/18) and vs. TB (10/25)... Played on defense and special teams at NE (11/8). Recorded three tackles (two solo) in a win vs. NO (11/15)... Contributed on defense and special teams at CAR (11/22)... Inactive with a hamstring injury vs. NYG (11/29) and vs. DAL (12/7)... Returned to action on special teams in a win at CHI (12/13)... Contributed on special teams in a win vs. BUF (12/20)... Made two special teams tackles in a division-clinching win at PHI (12/26).

COLLEGE

Played collegiately at Texas A&M from 2011-14, appearing in 50 career games. Recorded 218 total tackles (123 solo), 26 passes defensed, five interceptions and a fumble recovery during his career with the Aggies... As a senior in 2014, ranked second on the team with 73 stops including a teamhigh 45 solo tackles while starting every game at cornerback... Started nine games as a junior in 2013, recording defensive touchdowns in back-to-back games with a 12-yard fumble recovery against SMU and a career-long 34-yard pick-six at Arkansas... As a sophomore in 2012, started in 12 of 13 games, seeing action at cornerback and safety but missing one game due to injury. Intercepted QB A.J. McCarron at the goal line to stop a late Tide rally in the Aggies' 29-24 upset win at No. 1 Alabama... Was a reserve and special teamer as a true freshman in 2011.. Majored in agricultural leadership and development.

PERSONAL

Attended DeRidder (La.) H.S., where he was a two-time All-Louisiana selection... Posted 130 tackles (10 for loss), three sacks and an interception as a senior. Also amassed 618 rushing yards and seven touchdowns on 72 carries on offense... Named PrepStar All-Region... Ranked No. 27 in Louisiana by SuperPrep and was a three-star recruit by Rivals.com... Full name: Deshazor Duntee' Everett... Guardians are Monica and Joseph Bolden... Born Feb. 22, 1992.

YEAR-BY-YEAR STATS

DEFENSEYearTeamGGSTackSoloSackIN2015Was1003200	T DD
	I PD
2015 Was 10 0 3 2 0 0	0
Career 10 0 3 2 0 0	0

*Tackle stats according to STATS, LLC



CARLOS FIELDS

LINEBACKER 6-1 | 242 DOB: 10/3/90



1st NFL Season Winston-Salem State North Vance H.S. (Henderson, N.C.)

MILESTONES

NFL debut: 12/7/15 (vs. DAL)

TRANSACTIONS

Originally entered the NFL with the Oakland Raiders as a college free agent on May 16, 2014... Waived by the Raiders on August 30, 2014... Signed to the Tampa Bay Buccaneers' practice squad on September 1, 2014... Released from the Buccaneers' practice squad on September 30, 2014... Signed to the New York Giants' practice squad on October 15, 2014... Released from the Giants' practice squad on October 28, 2014... Signed to the Indianapolis Colts' practice squad on October 30, 2014... Re-signed with the Colts on January 19, 2015... Waived by the Colts on September 5, 2015... Signed to the Washington Redskins' practice squad on November 9, 2015... Signed to the Redskins' active roster on December 5, 2015.

YEAR-BY-YEAR

2015 (COLTS/REDSKINS)

Spent the offseason with the Colts before being waived during final cuts... Signed to the Redskins' practice squad on Nov. 9 and was promoted to the active roster on Dec. 5... Made NFL debut on special teams vs. DAL (12/7)... Contributed on special teams in wins at CHI (12/13), vs. BUF (12/20) and the division-clinching win at PHI (12/26).

2014 (RAIDERS/BUCCANEERS/GIANTS/COLTS)

Signed with the Raiders as an undrafted free agent... Waived by the Raiders on Aug. 30... Spent time on the practice squads of the Buccaneers, Giants and Colts.

COLLEGE

Played collegiately in 47 games at Winston-Salem State, compiling 321 tackles (183 solo), 8.0 sacks, five interceptions and 34.5 tackles for loss... As a redshirt senior, earned First Team All-America honors by D2Football. com and was named the Central Intercollegiate Athletic Association Co-Defensive Player of the Year after recording 93 tackles (43 solo), two interceptions, 10 passes defensed and one forced fumble in 12 games... Earned First Team All-CIAA honors and was named the CIAA Defensive Player of the Year as a junior, finishing with 116 tackles (67 solo), 1.5 sacks, nine tackles for loss, two interceptions, seven passes defensed and one forced fumble in 15 games... Ranked second on the team with 81 tackles (51 solo) while totaling 12 tackles for loss, 4.5 sacks, two INTs, 11 passes defensed, two forced fumbles and three fumble recoveries in 11 games en route to Second Team All-CIAA honors as a sophomore... Played in nine games as a freshman and recorded 31 tackles (21 solo), five tackles for loss, 2.0 sacks and one pass defensed... Redshirted his true freshman season in 2009.

PERSONAL

Attended North Vance H.S. in Henderson, N.C., where he led North Vance to the Mid-State Conference Championship and was named the MSC Defensive Player of the Year as a senior... Posted over 100 tackles as a senior... Played in the North Carolina East vs. West All-Star Game... Was a two-sport standout that received all-conference honors in football and basketball... Son of Carlos Fields, Sr. and Shelia Seward... Born Oct. 3, 1990.

	YEAR-BY-YEAR STATS									
DEFENSE										
Year	Team	G	GS	Tack	Solo	Sack	INT	PD		
2015	Was	4	0	0	0	0	0	0		
Caree	r	4	0	0	0	0	0	0		

*Tackle stats according to STATS, LLC



MASON FOSTER

LINEBACKER 6-1 | 241 DOB: 3/1/89



5th NFL Season Washington Seaside (Calif.) H.S.

MILESTONES

NFL debut: 9/11/11 (vs. DET)... First NFL start: 9/18/11 (at MIN)... Redskins debut: 10/4/15 (vs. PHI)... First sack: 9/18/11 (at MIN, Donovan McNabb)... First FF: 9/18/11 (at MIN, Adrian Peterson)... First INT: 12/11/11 (at JAX, Blaine Gabbert)... First INT TD: 9/15/13 (vs. NO, Drew Brees, 85 yards)

TRANSACTIONS

Selected by the Tampa Bay Buccaneers in the third round (84th overall) of the 2011 NFL Draft... Signed with the Chicago Bears as an unrestricted free agent on March 25, 2015... Released by the Bears on September 5, 2015... Signed with the Washington Redskins on September 29, 2015.

PRO

Fifth-year NFL veteran who joined the Redskins in Week 4 of the 2015 season having previously appeared in 57 games with 54 starts... Compiled 341 tackles (240 solo), 12 passes defensed, six sacks, five interceptions (two returned for touchdown), two forced fumbles and two recoveries with Tampa Bay from 2011-14.

YEAR-BY-YEAR

2015 (BEARS/REDSKINS)

Spent the offseason with the Bears after signing with Chicago as an unrestricted free agent on March 25... Released by the Bears during final cuts... Signed with the Redskins in Week 4 and made Redskins debut vs. PHI (10/4)... Contributed on special teams at ATL (10/11) and at NYJ (10/18)... Played on defense and special teams vs. TB (10/25) and at NE (11/8)... Registered an assisted tackle vs. NO (11/15) and at CAR (11/22)... Contributed on special teams vs. NYG (11/29)... Made first start as a member of the Redskins vs. DAL (12/7), tying for the team lead with seven tackles (four solo) and recording a forced fumble and a fumble recovery... Tied for team lead with six solo tackles in a win at CHI (12/13)... Made six tackles (three solo) in a win vs. BUF (12/20)... Recorded seven tackles (six solo) in a divisionclinching win at PHI (12/26).

2014 (BUCCANEERS)

Started all 10 games in which he appeared, recording 62 tackles (40 solo) and two passes defensed... Opened season with nine tackles (five solo) vs. CAR (9/7)... Added two solo tackles vs. STL (9/14)... Missed Weeks 3-5 before recording eight tackles (five solo, one for loss) in his return vs. BAL (10/12)... Posted seven tackles (three solo) at CLE... Matched season high with nine tackles (six solo) vs. ATL (11/9)... Had five tackles (three solo) and a pass defensed vs. WAS (11/16)... Recorded eight tackles (seven solo) at CHI (11/23)... Made six tackles (four solo) vs. CIN (11/30)... Did not play in Weeks 14-15 or Week 17... Had a solo tackle and an assisted tackle vs. GB (12/21).

2013 (BUCCANEERS)

Was one of 10 NFL players to have 90+ tackles, 2+ sacks and 3+ interceptions, and was one of two players in that group with two touchdowns... Tied for the NFL lead in interception return touchdowns (two). His 122 interception return yards were the sixth-most in the NFL and the second-most in a season by a Buccaneers linebacker, trailing only Derrick Brooks' 218 in 2002... Started at NYJ (9/8), recording eight tackles, including one for loss, a career-high two sacks and one forced fumble... Against NO (9/15), posted seven tackles, two passes defensed and an interception of Drew Brees, which he returned 85 yards for his first career touchdown... Recorded eight tackles at NE (9/22)... Posted five tackles, including one for loss, and a pass defensed vs. ARI (9/29)... Registered five tackles and a pass defensed vs. PHI (10/13)... Notched four tackles at ATL (10/20)... Recorded five tackles vs. CAR (10/24)... Registered four tackles at SEA (11/3)... Collected six tackles (two for loss) vs. MIA (11/11)... Intercepted Matt Ryan and returned it 37 yards for a touchdown vs. ATL (11/17)... Missed first game of his career at DET (11/24)... Returned to action at CAR (12/1) and notched nine tackles... Led team with nine tackles and recorded one interception vs. BUF (12/8)... Collected seven tackles vs. SF (12/15)... Notched seven tackles, including two for loss, at STL (12/22)... Tallied three tackles and a pass defensed at NO (12/29).

2012 (BUCCANEERS)

Started all 16 contests, ranking second on the team with a career-high 104 tackles... Added one interception, one pass defensed, a career-high 13 tackles for loss and a fumble recovery... Recorded his first sack and fumble recovery of the season at MIN (10/25)... Registered another sack vs. SD (11/11).

2011 (BUCCANEERS)

Played in all 16 contests with 15 starts during rookie season, collecting 83 tackles, two sacks, one interception, five tackles for loss, two passes defensed, one forced fumble and one fumble recovery... Made NFL debut vs. DET (9/11)... Recorded first career start a week later at MIN (9/18), posting his first career 10-tackle game including his first career sack and first career forced fumble. Finalist for Pepsi Rookie of the Week... Recorded a seven-yard sack among five tackles vs. ATL (9/25)... Recovered a fumble at SF (10/9)... Notched first career INT at JAX (12/11), picking off Blaine Gabbert.

COLLEGE

Started 41-of-50 games at Washington from 2007-10, totaling 378 career tackles, including 241 solo tackles, 38.5 TFL, 10.5 sacks, 15 passes defensed, eight forced fumbles, four fumble recoveries, one blocked kick, and four interceptions, including one for a touchdown... Served as a team captain in 2010, starting all 13 games. His 163 tackles in 2010 ranked first in the Pac-10 and second in the nation, and his career 378 tackles ranked eighth in school history... Named Defensive MVP of the 2010 Holiday Bowl win over Nebraska with 12 total tackles, including 3.0 tackles for loss and 2.0 sacks... Named first-team All-America by Scout.com and Rivals.com, in addition to being named first-team All-Pac-10 and Associated Press third-team honors his senior season... Set a school record and led the Pac-10 with six forced fumbles in 2009, the third-most in the nation... Named Huskies' Defensive MVP as a sophomore, after leading the Pac-10 in tackles per game (8.75) and earning Washington defensive player of the week honors four times... One of seven true freshmen to see action in 2007, playing in all 13 games and starting four... Invited to play in the 2011 Senior Bowl.



PERSONAL

Attended Seaside (Calif.) H.S., where he played linebacker and quarterback and was named the Monterey County Player of the Year by the Monterey Herald... Named an All-Central Coast Section first-team linebacker by the San Jose Mercury News and was also an all-league first-teamer as a junior... Led Seaside to a 12-1 overall record, a 5-0 league record, a Monterey Bay league title and the CIF Central Coast Section small school championship in 2006... Completed 68-of-105 passes for 951 yards and 12 touchdowns, carried the ball 105 times for 657 yards and 11 touchdowns, notched one receiving touchdown and had 158 total tackles, eight sacks and five interceptions, two of which he returned for touchdowns that season. Also scored on kickoff returns of 95 and 97 yards... Ranked the No. 68 linebacker recruit in the country by Rivals... Majored in American ethnic studies... Son of William and Margarette Foster... Born March 1, 1989.

COMMUNITY

In June 2013, participated in Tampa Bay's "Cut for a Cure" charity challenge, having his head shaved by pediatric cancer patients to support the Pediatric Cancer Foundation... Led students through football drills and promoted the importance of health and fitness for the opening of the BUCS CARE School Fitness Zone at Sulphur Springs Elementary in December 2012... Signed autographs and interacted with fans during the team's annual Kickoff Party, presented by Miller Lite, in September 2011... Joined Buccaneers teammates and more than 100 UnitedHealthcare employees to pack food boxes at Feeding America Tampa Bay in September 2011 and December 2012... Helped teach football drills and spoke on the importance of living a healthy lifestyle to South London school students in October 2011. Greeted fans at the International Series Fan Rally event at Trafalgar Square, London in October 2011... Distributed candy, signed autographs and played games with over 700 underprivileged children at Lowry Park Zoo for the Buccaneers' annual Halloween Celebration in October 2011... Visited patients at All Children's Hospital and sang Christmas carols to residents of Westminster Palms Retirement Home in December 2011.

YEAR-BY-YEAR STATS

DEFENSE								
Year	Team	G	GS	Tack	Solo	Sack	INT	PD
2011	TB	16	15	83	57	2	1	2
2012	TB	16	16	104	80	2	1	1
2013	TB	15	13	92	63	2	3	7
2014	ТВ	10	10	62	40	0	0	2
2015	Was	12	4	28	19	0	0	0
Career		69	58	369	259	5	5	12

*Tackle stats according to STATS, LLC

ADDITIONAL

Fumbles Forced-Recovered: 1-1 in 2011, 0-1 in 2012, 1-0 in 2013, 1-1 in 2015

INT Touchdowns: 2 in 2013

CAREER HIGHS

SINGLE-GAME	
Total Tackles:	13, at NY Giants (09/16/12)
Solo Tackles:	12, at NY Giants (09/16/12)
Interceptions:	1, five times, last vs. Buffalo (12/08/13)
Interception Touchdowns:	1, twice, last vs. Atlanta (11/17/13)
Passes Defensed:	2, vs. New Orleans (09/15/13)
Forced Fumbles:	1, three times, last vs. Dallas (12/07/15)
Fumble Recoveries:	1, three times, last vs. Dallas (12/07/15)



PIERRE GARÇON

WIDE RECEIVER 6-0 | 216 DOB: 8/8/86



HONOR ROLL

USA Today All-Joe Team (2013)

MILESTONES

NFL debut: 9/14/08 (at MIN)... Redskins debut: 9/9/12 (at NO)... First reception: 11/9/08 (at PIT, 2 yards from Peyton Manning)... First receiving TD: 9/21/09 (at MIA, 48 yards from Peyton Manning)... First multi-TD game: 12/9/10 (at TEN, 2)... First 100-yard receiving game: 11/22/09 (at BAL, 108 yards)... First 150-yard receiving game: 12/4/11 (at NE, 150 yards)... First Super Bowl TD: 2/7/10 (SB XLIV, vs. NO, 19 yards from Peyton Manning)... First 150-yard receiving postseason game: 1/24/10 (vs. NYJ, 151 yards)... First FR TD: 09/30/12 (at TB)

TRANSACTIONS

Selected by the Indianapolis Colts in the sixth round (No. 205 overall) of the 2008 NFL Draft... Signed with the Washington Redskins as an unrestricted free agent on March 13, 2012.

PRO

Entered 2015 having played in 100 regular season games with 83 starts... Amassed 413 career receptions for 5,250 yards and 28 touchdowns through the conclusion of the 2014 season... Tenacious perimeter blocker who contributed to the Redskins' 6,564 rushing yards across the 2012-14 seasons, third-most in the NFL... In 2013, caught 113 passes to break Art Monk's team record for receptions in a season... Became one of the offense's key components in 2012, leading Washington with 633 receiving yards in only 10 games and going 9-1 in games in which he played... Has appeared in five postseason games, starting all five... Has 30 career postseason receptions for 413 yards with three touchdowns.

YEAR-BY-YEAR

2015 (REDSKINS)

Opened the season with a team-high six receptions for 74 yards (12.0 avg.) vs. MIA (9/13)... Caught six passes for 23 yards and recorded his first receiving touchdown of the year vs. STL (9/20)... Caught five passes for 64 yards at NYG (9/24)... Caught seven passes for 55 yards including a game-winning four-yard touchdown reception from Kirk Cousins with 26 seconds remaining vs. PHI (10/4). The touchdown was the 30th of his career... Gained 51 yards on three receptions at ATL (10/11)... Caught five passes for 28 yards including a two-yard touchdown at NYJ (10/18)... Gained 55 yards on five receptions in the largest comeback win (24 points) in team history vs. TB (10/25)... Caught four passes for 70 yards at NE (11/8) and passed Roy Jefferson for 13th-most receiving yards in team history... Caught two passes for 10 yards in a win vs. NO (11/15)... Gained 43 yards on three receptions at CAR (11/22)... Caught three passes for 35 yards in a win vs. NYG (11/29). Moved past Hugh Taylor (272) into the Top 10 in career receptions in team history... Gained 54 yards on five receptions vs. DAL (12/7), moving past Michael Westbrook (277) for ninth-most receptions in team history during the game... Caught five passes for 52 yards in a win at CHI (12/13)... Gained 34 yards on three receptions including an 18-yard catch on third-and-16 to extend a drive he later finished with a five-yard touchdown catch in a win

vs. BUF (12/20)... Caught seven passes for a season-high 80 yards with a touchdown in a division-clinching win at PHI (12/26), recording touchdowns in consecutive games for the first time since Weeks 6-7 of the 2014 season.

2014 (REDSKINS)

Played in all 16 games with 14 starts, compiling 752 receiving yards and three touchdowns on a team-high 68 receptions... Started at HOU (9/7) and posted 77 receiving yards while leading the team in receptions (10). Tied Alvin Garrett (9/5/83 vs. Dallas) and Joe Washington (9/6/81) for the most by a member of the Redskins in a season opener in records dating back to 1960... Started and caught one pass for 12 yards vs. JAX (9/14), concluding a franchise-record streak of 17 consecutive games with 5+ receptions... Started at PHI (9/21) and caught 11 passes for 138 yards and a touchdown to record the 14th 100-yard game of his career and his eighth with the Redskins. Matched career-high with 11 receptions. Combined with DeSean Jackson to become the first two Redskins receivers to accumulate 100 receiving yards in the same game for the first time since Laveranues Coles (180) and Rod Gardner (118) accomplished the feat at Atlanta on Sept. 13, 2003... Caught two passes for 28 yards vs. NYG (9/25) ... Started and caught two passes for 23 yards vs. SEA (10/6)... Gained 31 yards on four receptions with a touchdown in a start at ARI (10/12)... Started vs. TEN (10/19) and recorded five receptions for 87 yards including a 70-yard touchdown from Colt McCoy. The 70-yard reception was his longest since an 88-yard touchdown reception in Week 1 of the 2012 season (at NO)... Caught four passes for 47 yards (11.8 avg.) in an overtime win at DAL (10/27)... Caught three passes for 15 yards in a start at MIN (11/2)... Started vs. TB (11/16), catching one pass for six yards... Started and caught three passes for 34 yards (11.3 avg.) at SF (11/23)... Started and recorded three receptions for nine yards at IND (11/30)... Started and caught nine passes for 95 yards (10.6 avg.) vs. STL (12/7), surpassing 400 career receptions with the performance... Caught four passes for 36 yards in a start at NYG (12/14)... Started and caught four passes for 61 yards including a 23-yarder on the team's late game-winning drive vs. PHI (12/20)... Played in his 100th career regular season game and gained 53 yards on two receptions in a start vs. DAL (12/28).

2013 (REDSKINS)

Started at wide receiver vs. PHI (9/9) and caught a team-high seven passes for 64 yards (9.1 avg.)... Started and posted his ninth career 100-yard receiving game at GB (9/15), catching eight passes for 143 yards (17.9) and a touchdown... Started vs. DET (9/22) and caught a team-high eight passes for 73 yards (9.1 avg.) and also added a 10-yard rush in the first quarter... Started and posted a team-high six receptions for 59 yards (9.8 avg.) and a touchdown at OAK (9/29)... Started at DAL (10/13) and had game highs in receptions (six) and receiving yards (69)... Started and caught five passes for 58 yards (11.6 avg.) vs. CHI (10/20)... Started and registered seven receptions for 46 yards (6.6 avg.) at DEN (10/27)... Started vs. SD (11/3), recording a career-high 172 yards on seven receptions... Started at MIN (11/7) and recorded seven receptions for 119 yards and a touchdown. Surpassed 100 receiving yards in consecutive games for the first time since Weeks 4-5 of the 2011 season as a member of the Indianapolis Colts... Started and caught six passes for 68 yards at PHI (11/17)... Started and caught a game-high eight passes for 48 yards (6.0 avg.) vs. SF (11/25)... Started and tied his career high with nine receptions vs. NYG (12/1), gaining 61 yards and setting a new career high for receiving yards in a season... Started and gained 37 yards on five receptions (7.4 avg.) vs. KC (12/8)... Started vs. ATL (12/15),



catching seven passes for 129 yards including a 53-yard touchdown from Kirk Cousins... Started and caught a career-high 11 receptions, recording 144 receiving yards and a receiving touchdown vs. DAL (12/22). Broke Pro Football Hall of Famer Art Monk's team record for receptions in a single season (106 in 1984) and joined Monk as the only players in team history to record triple-digit catches in a season... Started and caught six passes for 56 yards (9.3 avg.) at NYG (12/29), becoming the third player in NFL history to record at least five receptions in every game of a season since the adoption of the 16-game schedule in 1978 (Jimmy Smith in 2001, Antonio Brown in 2013).

2012 (REDSKINS)

Fought through injury the entire season, starting all 10 regular season games in which he played and leading the Redskins with 633 receiving yards... Finished the year with 44 receptions (14.4 avg.) and four receiving touchdowns... Made his Redskins debut at NO (9/9), and caught four passes for 109 yards (the seventh 100-yard game of his career) and a touchdown before leaving the game in the first half with an foot injury. Caught the first pass attempt (for no gain) and first touchdown (88 yards) in the career of Robert Griffin III. His 88-yard reception was the longest pass play by the Redskins since Ed Rubbert's 88-yard touchdown pass to Anthony Allen in a strike game vs. the St. Louis Cardinals on Oct. 4, 1987, a span of 397 regular season games... Inactive (foot) at STL (9/16) and vs. CIN (9/23)... Returned to action at TB (9/30), starting at wide receiver, catching one pass for 20 yards, and recovering a Robert Griffin III fumble in the end zone for a touchdown... Started and caught three passes for 24 yards (8.0 avg.) vs. ATL (10/7)... Inactive (foot) vs. MIN (10/14), at NYG (10/21), at PIT (10/28) and vs. CAR (11/4)... Returned to action as a starter in a win vs. PHI (11/18), catching three passes for five yards (1.7 avg.)... Started in a Thanksgiving Day win at DAL (11/22), catching four passes for 86 yards (21.5 avg.) and scoring on a 59-yard catch and run in the second quarter. He was originally credited with five catches before a scoring change credited him with one run for seven yards... Started in a win vs. NYG on Monday Night Football (12/3), finishing with a season-high eight receptions for 106 receiving yards with one touchdown. Marked the first time he had receiving touchdowns in consecutive games for the first time since Weeks 4-5 of the 2011 season as a member of the Colts... Started in a win vs. BAL (12/9) and had five receptions for 87 yards (17.4 avg.) including an 11-yard touchdown from Kirk Cousins in the final minute to help force overtime. The touchdown reception was the 20th of his career... Started and had a team-high six receptions for 65 yards (10.8 avg.) in a win at CLE (12/16)... Started and posted team highs in receptions (seven) and receiving yards (87) in a win at PHI (12/23)... Started and had team highs in receptions (three) and receiving yards (46) for a 15.3 average in a division-clinching win vs. DAL (12/30)... Started and led the Redskins in receptions (four) and receiving yards (50) in the NFC Wild Card Round vs. SEA (1/6).

2011 (COLTS)

Played in 16 games, starting all 16... Caught a career-high 70 passes for a career-best 947 yards and tied a career high in touchdowns with six... Had three games of 100+ receiving yards (at TB, vs. KC and at NE). In each of those games, he also had two touchdown receptions... Caught a career-long 87-yard touchdown pass at TB.

2010 (COLTS)

Started 14 games at wide receiver... Was inactive at DEN (9/26) and at JAX (10/3)... Set career-highs with 60 receptions for 784 yards and six touchdowns... Caught four passes for 103 yards and a score at WAS (10/17)... Caught seven passes for 78 yards vs. HOU (11/1)... Caught five passes for 62 yards at NE (11/21) and five passes for 72 yards vs. SD (11/28)... Caught eight passes for 56 yards and a touchdown and added an 11-yard rush vs. DAL (12/5)... Caught six passes for 93 yards and registered his first multitouchdown game with two touchdowns at TEN (12/9)... Caught five passes for 44 yards vs. JAX (12/19) and three passes for 35 yards and a touchdown at OAK (12/26)... Caught seven passes for 78 yards and a touchdown vs. TEN (1/2)... Started in Wild Card Playoffs vs. NYJ (1/8), recording five receptions for 112 yards and a 57-yard touchdown.

2009 (COLTS)

Started 13 of 14 games at wide receiver, opening games 2-14... Inactive vs. NYJ (12/27) and was active but did not play at BUF (1/3)... Finished season with 47 receptions for 765 yards and four receiving touchdowns... Gained 24 yards on three receptions in reserve role vs. JAX (9/13)... Caught game-winning 48-yard touchdown pass vs. MIA (9/21) in first career start... Gained 64 yards on three receptions, including a 53-yard touchdown at ARI (9/27). Also added a 17-yard rush... Caught three passes for 50 yards and a touchdown vs. NE (11/15)... Had a 66-yard reception among his six catches for 108 yards at BAL (11/22), his first career 100-yard game... Caught five passes for 63 yards and a touchdown at HOU (11/29)... Recorded six receptions for 136 yards vs. TEN (12/6)... POSTSEASON: Started three games at wide receiver, compiling 21 receptions for 251 yards with

YEA	R-BY-	YEAR	STATS	

RECE	RECEIVING							
Year	Team	GP	GS	No	Yds	Avg	Lg	TD
2008	Ind	14	0	4	23	5.8	12	0
2009	Ind	14	13	47	765	16.3	66	4
2010	Ind	14	14	67	784	11.7	57t	6
2011	Ind	16	16	70	947	13.5	87t	6
2012	Was	10	10	44	633	14.4	88t	4
2013	Was	16	16	113	1346	11.9	53t	5
2014	Was	16	14	68	752	11.1	70t	3
2015	Was	15	15	69	728	10.6	36	5
Caree	r	115	98	482	5978	12.4	88t	33
RUSH	INC							
Year	Team	GP	GS	Att	Yds	Avg	Lg	TD
2008	Ind	14	0	0	0	Avg	- Lg	0
2000	Ind	14	13	2	10	5	17	0
2010	Ind	14	14	2	6	3	11	0
2010	Ind	16	16	4	28	7	18	0
2012	Was	10	10	2	9	4.5	7	0
2012	Was	16	16	2	19	9.5	, 10	0
2013	Was	16	14	0	0	0	0	0
2015	Was	15	15	0	0	0	0	0
Caree		115	98	12	72	6	18	0
KICK	RETURN							
Year	Team	KR	Yds	Avg	Lg	TD		
2008	Ind	22	475	21.6	1g 39	0		
2008	Ind	0	0	21.0	57	0		
Caree		22	475	21.6	39	0		
	-		170	21.0	07	Ū		
PUNT	TRETURN							
Year	Team	PR	Yds	Avg	Lg	TD		
2008	Ind	1	5	5	5	0		
2011	Ind	16	44	2.8	20	0		
Career		17	49	2.9	20	0		
ADDITIONAL								
Fumbles-Lost: 1-0 in 2009, 2-2 in 2011, 1-1 in 2013								
FR Touchdowns: 1 in 2012 (09/30/12 at TB)								
POSTSEASON								
Year	Team	GP	GS	No	Yds	Avg	Lg	TD
2009	Ind	3	3	21	251	12.0	1 g 36t	2
2009	Ind	5 1	5 1	5	112	12.0 22.4	50t 57t	2 1
2010	1110	1	1	5	112	22.4	3/1	1

4

30

1

5

1

5

50

413

12.5

13.8

30

57t

3

2012 Was

Career

GARÇON



two touchdowns... Caught five passes for 34 yards vs. BAL (1/16) in Divisional Playoffs and also forced a fumble after chasing down a defender on an interception return... Recorded 151 yards and a touchdown on 11 receptions vs. NYJ (1/24) in AFC Championship Game, posting the fourth 10-plus-reception game in franchise history (Raymond Berry, Joseph Addai, Reggie Wayne). Was the third-most receiving yards in team postseason history (221, Wayne; 178, Berry)... Caught five passes for 66 yards and a 19-yard touchdown vs. NO (2/7) in Super Bowl XLIV.

2008 (COLTS)

Appeared in 14 games... Inactive vs. CHI (9/7) and vs. DET (12/14)... Caught four passes for 23 yards on the season, also contributing 21.6 yards per return on 22 kickoff returns... Also ranked third on team with 15 special teams tackles (12 solo)... Had season-high three special teams tackles in first NFL appearance at MIN (9/14)... Returned six kickoffs and average of 25.0 yards at TEN (10/27)... Recorded his first career reception for two yards at PIT (11/9)... Recorded two special teams tackles and posted a 32-yard kickoff return at JAX (12/18)... Caught three passes for 21 yards, returned a kickoff 22 yards and had one special teams tackle vs. TEN (12/28)... Inactive in Wild Card Playoffs at SD (1/3).

COLLEGE

Four-year player who saw action in 51 games at Norwich (Vt.) and Mount Union... Played one year at Norwich before transferring to Mount Union as sophomore... Was combined 246-4,380, 60 TDs receiving and 19-176, 4 TDs rushing... Also was 20-24.6, 1 TD KOR and 10-10.0 PR... 60 TD receptions rank 2nd in NCAA Division III history... Also became sixth player in Division III history to surpass 4,000+ yards receiving... Started 39 of 41 games in three seasons with Mount Union and led team to two national titles... Set school records with 202 receptions and 47 TD receptions... Ranked 2nd in school history with 3,363 receiving yards... Saw action in 14 games as senior... Was 67-955, 14 TDs receiving and 19-176, 4 TDs rushing... Was First-Team All-Ohio Athletic Conference choice and Ed Sherman Award winner as league's most outstanding receiver for second consecutive year... Was 7-119, 1 TD vs. Marietta and had two three-touchdown games... Appeared in 15 games as junior... was 67-1,212, 17 TDs receiving and 7-106, 2 TDs rushing... Also had 18-yard touchdown pass... Saw action in 12 games as sophomore... was 68-1,196, 16 TDs receiving and 10-24.1, 1 TD KOR... Was Second-Team All-OAC choice... Appeared in 10 games and was 44-1,017, 13 TDs as freshman at Norwich... Holds degree in communications.

PERSONAL

Full name is Pierre Andre Garçon... Born in Carmel, N.Y... Attended John I. Leonard (Greenacres, Fla.) H.S.... Earned two letters in football, while also competing in track and soccer... In 2014, invested and became a partner for Ashburn's SpinFire Pizza, which offers made-to-order individual pizzas and salads... Is the son of two Haitian emigrants and identifies himself as Haitian-American.

COMMUNITY

Founded the Pierre Garçon Helping Hands Foundation to provide resources for Haitians affected by the January 2010 earthquake. Flew to Haiti on mission trips and worked with three other charitable organizations to assist the region... From Port-au-Prince, Haiti... Hosted a charity event that raised more than \$30,000 for the Boys & Girls Clubs of Greater Washington during the 2013 offseason and raised more than \$100,000 in the event's second year in 2014... In 2014, participated in the 136th annual White House Easter Egg Roll, attended the Power Up to Read Celebration at Oaklands Elementary School in Laurel, Md and was a presenter at the Cinderella Ball for D.C.-area students with life-threatening illnesses or disabilities... Helped with the Smashing Walnuts Foundation fundraiser honoring the memory of Gabriella Miller in 2013... Helped Russell Athletic donate new football jerseys to Theodore Roosevelt H.S. in Washington, D.C., Thomas Jefferson H.S. in Virginia and Springbrook H.S. in Maryland.

CAREER HIGHS

SINGLE-GAME Receptions: Receiving Yards: Long (Receiving): Receiving Touchdowns: Carries: Rushing Yards: Long (Rushing):

11, twice, last at Philadelphia (09/21/14) 172, vs. San Diego (11/03/13) 88t, at New Orleans (09/09/12)
2, four times, last at TEN (12/09/10)
2, vs. Carolina (11/27/11)
18, at Jacksonville (11/13/11)
18, at Jacksonville (11/13/11)



DASHON GOLDSON

SAFETY 6-2 | 200 DOB: 9/18/84



HONOR ROLL

Redskins Defensive Captain (2015) Buccaneers Defensive Captain (2013) Two-time Pro Bowl selection (2011-12 seasons) First Team All-Pro (2012)

MILESTONES

NFL debut: 10/7/07 (vs. BAL)... Redskins debut: 9/13/15 (vs. MIA)... First NFL start: 9/14/08 (at SEA)... First INT: 9/20/09 (vs. SEA, Seneca Wallace)... First INT TD: 12/12/10 (vs. SEA, 39 yards off of Matt Hasselbeck) First sack: 10/4/09 (vs. STL, Kyle Boller)... First FF: 10/25/09 (at HOU, Steve Slaton)... First FR: 10/25/09 (at HOU, Steve Slaton)... First postseason INT: 1/14/12 (vs. NO, Drew Brees)... First Super Bowl start: 2/3/13 (Super Bowl XLVIII vs. Baltimore)

TRANSACTIONS

Selected by the San Francisco 49ers in the fourth round (126th overall) of the 2007 NFL Draft... Re-signed with the 49ers on August 8, 2011... Signed franchise tender with 49ers on July 26, 2012... Signed with the Tampa Bay Buccaneers as an unrestricted free agent on March 13, 2013... Traded to the Washington Redskins on April 3, 2015.

PRO

Joined the Redskins via trade in the 2015 offseason... Spent first six seasons of his career with the San Francisco 49ers from 2007-12 and two seasons with the Tampa Bay Buccaneers from 2013-14... Enters the 2015 season having previously appeared in 108 regular season games with 91 starts, compiling 480 tackles (379 solo), 45 passes defensed, 15 interceptions (one returned for touchdown), six forced fumbles, six fumbles receovered and three sacks... Started all five postseason games in which he appeared with San Francisco, recording 37 tackles (29 solo), three passes defensed, a forced fumble and an interception he returned 41 yards in the NFC Divisional Round against New Orleans.

YEAR-BY-YEAR

2015 (REDSKINS)

Made Redskins debut vs. MIA (9/13), contributing six solo tackles... Recorded a solo tackle in a win vs. STL (9/20)... Notched 10 tackles (seven solo) at NYG (9/24)... Added three tackles (two solo) vs. PHI (10/4)... Led Redskins with 10 tackles (eight solo) at ATL (10/11)... Recorded a thencareer-high 13 tackles (seven solo) and a pass defensed at NYJ (10/18)... Contributed a career-high 14 tackles (six solo) and a pass defensed in the largest comeback win (24 points) in team history vs. TB (10/25)... Registered nine tackles (five solo) at NE (11/8)... Made his 100th career regular season start and recorded five tackles (all solo) in addition to returning a Drew Brees interception 35 yards for a touchdown, the second of his career and the first by a member of the Redskins since DeAngelo Hall on Oct. 27, 2013... Recorded seven tackles (two solo) at CAR (11/22)... Posted seven tackles (three solo) in a win vs. NYG (11/29)... Registered six tackles (four solo) as well as a forced fumble and fumble recovery vs. DAL (12/7)... Made four solo tackles in a win at CHI (12/13)... Recorded four tackles (two solo) in a win vs. BUF (12/20)... Led the Redskins with 10 tackles (nine solo) and returned a Zach Ertz fumble 14 yards in a division-clinching win at PHI (12/26).

2014 (BUCCANEERS)

Started all 14 games in which he played, finishing second on team in tackles with 80 (62 solo)... Started season opener vs. CAR (9/7) and recorded nine tackles... Started and registered a career-best 11 tackles (nine solo) and a fumble recovery vs. STL (9/14)... Inactive in Weeks 5-6 with an ankle injury... Returned to lineup vs. MIN (10/26) and recorded seven tackles on defense and one on special teams... Logged 10 tackles in start vs. CIN (11/30).

2013 (BUCCANEERS)

Served as a defensive captain in his first season in Tampa, starting all 13 games in which he played and finishing fourth on the team with 70 tackles and third with eight passes defensed... Started in Buccaneers debut at NYJ (9/8), registering seven tackles... Had a season-high nine tackles (all solo) and one pass defensed vs. NO (9/15). Tied for team lead with season-high-tying nine tackles vs. PHI (10/13)... Inactive vs. CAR (10/24) and at SEA (11/3)... Made first interception and forced fumble as a Buccaneer vs. ATL (11/17)... Recorded a fumble recovery on special teams vs. BUF (12/8).

2012 (49ERS)

Earned accolades for his stellar play, earning AP first team All-Pro honors and being selected to his second career Pro Bowl... Started all 16 regular season games for San Francisco for the third time in four years. Played the year on a franchise tender and posted 66 tackles (52 solo), 12 passes defensed, three interceptions, two fumbles recovered and a forced fumble, helping the Niners to an 11-4-1 record, an NFC title and a berth in Super Bowl XLVII... Returned an interception of Lions quarterback Matthew Stafford 20 yards vs. DET (9/16)... Intercepted Seattle's Russell Wilson vs. SEA, helping the Niners' secondary hold the rookie to 9-of-23 passing and a passer rating of 38.7... Started all three postseason games, recording 21 tackles (14 solo) and a forced fumble... Tied for second on the team with nine tackles in Super Bowl XLVII vs. BAL (2/3).

2011 (49ERS)

Started all 14 regular season games in which he appeared, helping the Niners to a 12-2 record in games he played and guiding the Niners to their first NFC West title since 2002... Earned his first career Pro Bowl selection after posting 64 tackles (52 solo), nine passes defensed, a career-high six interceptions, a forced fumble and a fumble recovery during the regular season... Notched interceptions in consecutive games for the first time in his career in Weeks 8-9 in wins vs. CLE (10/30) and at WAS (11/6)... Later recorded interceptions in three consecutive games in Weeks 13-15, picking off A.J. Feeley at STL (12/4), John Skelton (12/11) and Ben Roethlisberger (12/19)... Notched a career-best 11 tackles (all solo) and an interception returned 41 yards in his first career postseason game, a dramatic win vs. NO (1/22).

2010 (49ERS)

Started all 16 games for a second consecutive season, compiling 78 tackles (60 solo), six passes defensed, one sack and one interception (returned 39 yards for a touchdown)... Scored his first career points on a 39-yard return following an interception off of quarterback Matt Hasselbeck vs. SEA (12/12).

GOLDSON

2009 (49ERS)

Became the Niners' full-time starter, opening all 16 games at free safety. Posted 94 tackles (76 solo), six passes defensed, four interceptions (returned for 39 yards), three forced fumbles, two sacks and a fumble recovery for the season... Notched first career interception in Week 2 win vs. SEA (9/20), picking off Seahawks quarterback Seneca Wallace... Recorded first career forced fumble and fumble recovery in a start at HOU (10/25), creating and recovering a Steve Slaton fumble... Notched his first double-digit tackle total in a game with 10 tackles (nine solo) at IND (11/1)... Picked off Bears quarterback Jay Cutler in a win vs. CHI (11/12)... Forced two fumbles in a Week 14 win vs. ARI (12/14)... Returned an interception of Lions quarterback Drew Stanton 34 yards in a win vs. DET (12/27).

2008 (49ERS)

Played in nine games, making two starts. Recorded 17 tackles (15 solo) and a pass defensed... Made first career start at SEA (9/14)... Also started at NO (9/28).

2007 (49ERS)

Appeared in 10 games as a rookie, posting 10 tackles (nine solo) and two passes defensed... Made his NFL debut vs. BAL (10/7).

COLLEGE

Started 32-of-33 games at Washington from 2004-06, totaling 194 tackles, 22 passes defensed, four interceptions for 82 yards and one touchdown, four fumble recoveries and a forced fumble. Played both corner and safety for the Huskies... Named honorable mention All-Pac-10 and led the team in passes defensed as a senior... Made a career-high 80 tackles in 2006, third-most on the team, including three games of 10+ tackles. Recorded 76-yard interception return for a touchdown vs. USC (10/22/05)... Led the team in passes defensed in his first year with the Huskies... Prior to his time at Washington, helped lead Coffeyville (Kan.) Community College to a 9-3 record in 2003... Named a first-team National Junior College Athletic Association All-American... Named Kansas Jayhawk Community College Conference (KJCCC) Defensive Player of the Year in 2003.

PERSONAL

Attended Narbonne H.S. in Harbor City, Calif... As a senior, tallied 130 tackles, 6.0 tackles for loss and six interceptions, including two for touchdowns... Earned first-team All-Marine League honors his final two high school seasons... In 2014, hosted "Goldson's Gobble Gobble Giveaway" with Feeding America in Tampa... Hosted a shopping spree for 50 underprivileged youth in December 2013 as part of his numerous charitable efforts with the Highest Point Foundation, launched in 2009 to provide motivational outlets for children.... In September 2013, helped host a Futbol Americano Celebration at Webb Middle School in celebration of the NFL's Hispanic Heritage Month through football drills, salsa dancing, and Hispanic cultural music... Son of Desrene Williams... Graduated with a degree in American ethnic studies... Born Dashon Hugh Goldson on Sept. 18, 1984 in Carson, Calif.

YEAR-BY-YEAR STATS

DEFE	DEFENSE											
Year	Team	G	GS	Tack	Solo	Sack	INT	PD				
2007	SF	10	0	10	9	0	0	2				
2008	SF	9	2	17	15	0	0	1				
2009	SF	16	16	94	76	2	4	6				
2010	SF	16	16	78	60	1	1	6				
2011	SF	14	14	64	52	0	6	9				
2012	SF	16	16	66	52	0	3	12				
2013	TB	13	13	71	53	0	1	8				
2014	TB	14	14	80	62	0	0	1				
2015	Was	15	15	108	70	0	1	3				
Career	r	123	106	588	449	3	16	48				

*Tackle stats according to STATS, LLC

ADDITIONAL

Fumbles Forced-Recovered: 3-1 in 2009, 1-1 in 2011, 1-2 in 2012, 1-1 in 2013, 0-1 in 2014, 1-2 in 2015 **INT Touchdowns:** 1 in 2010, 1 in 2015 **Rushing:** 1 rush for 31 yards (2012, SF) **Receiving:** 1 reception for 22 yards (2013, TB)

POSTSEASON

1001011001								
Year Team	G	GS	Tack	Solo	Sack	INT	PD	
2011 SF	2	2	16	15	0	1	3	
2012 SF	3	3	21	14	0	0	0	
Career	5	5	37	29	0	1	3	

CAREER HIGHS

SINGLE-GAME	
Total Tackles:	14, vs. Tampa Bay (10/25/15)
Solo Tackles:	10, at Philadelphia (10/02/11)
Interceptions:	1, many times, last vs. New Orleans (11/15/15)
Passes Defensed:	2, five times, last vs. Atlanta (11/17/13)
Sacks:	1, three times, last vs. Arizona (01/02/11)
Forced Fumbles:	2, vs. Arizona (12/14/09)
Fumble Recoveries:	1, eight times, last at Philadelphia (12/26/15)



KEDRIC GOLSTON

Defensive End 6-4 | 318 DOB: 5/30/83



10th NFL Season Georgia Sandy Creek H.S. (Tyrone, Ga.)

MILESTONES

NFL debut: 9/11/06 (vs. MIN)... First sack: 10/15/06 (vs. TEN, Vince Young)... First FF: 10/11/09 (at CAR, DeAngelo Williams)... First FR: 9/24/06 (at HOU, David Carr)

TRANSACTIONS

Originally selected by the Washington Redskins in the sixth round (196th overall) of the 2006 NFL Draft... Re-signed by the Redskins on August 4, 2011... Re-signed by the Redskins as an unrestricted free agent on March 13, 2013.

PRO

Entered 2015 having played in 125 career games with 51 starts... Credited by STATS, LLC with 211 career tackles (134 solo), 7.0 sacks, two forced fumbles and two fumble recoveries through the 2014 season... Blocked an extra point against Arizona on Oct. 21, 2007, the last extra point blocked by the Redskins and the first since Wilber Marshall against San Francisco on Nov. 20, 1988... Blocked a field goal against Chicago on Dec. 6, 2007, the first by a Redskin since Troy Vincent against Dallas on Nov. 5, 2006.

YEAR-BY-YEAR

2015 (REDSKINS)

Contributed on defense and special teams vs. MIA (9/13), vs. STL (9/20) and at NYG (9/24)... Inactive vs. PHI (10/4)... Contributed on defense and special teams at ATL (10/11)... Made four assisted tackles at NYJ (10/18)... Played on defense and special teams in the largest comeback win (24 points) in team history vs. TB (10/25)... Contributed two tackles at NE (11/8)... Made two assisted tackles in a win vs. NO (11/15)... Played on defense and special teams at CAR (11/22), vs. NYG (11/29), vs. DAL (12/7), at CHI (12/13), vs. BUF (12/20) and at PHI (12/26).

2014 (REDSKINS)

Appeared in 11 games in his ninth NFL season, making seven solo tackles... Added one solo tackle at HOU (9/7)... Inactive vs. JAX (9/14), at PHI (9/21) and vs. NYG (9/25)... Played on defense and special teams vs. SEA (10/6), at ARI (10/12) and vs. TEN (10/19)... Contributed a solo tackle in an overtime win at DAL (10/27)... Played on defense and special teams at MIN (11/2), vs. TB (11/16), at SF (11/23) and at IND (11/30)... Inactive vs. STL (12/7)... Made two solo tackles at NYG (12/14)... Registered one solo tackle vs. PHI (12/20)... Made two solo tackles vs. DAL (12/28).

2013 (REDSKINS)

Had two tackles (one solo) vs. PHI (9/9)... Started at defensive end at GB (9/15) and had two tackles (one solo)... Started vs. DET (9/22) and made two tackles... Started and added four tackles (three solo) at OAK (9/29)... Started and added two tackles (one solo) at DAL (10/13)... Started in Washington's win vs. CHI (10/20)... Had two tackles (one solo) at DEN (10/27)... Added an assisted tackle vs. SD (11/3)... Played on defense and special teams at MIN (11/7) and at PHI (11/17)... Started and recorded an assisted tackle vs. SF (11/25)... Started vs. NYG (12/1)... Started and had an assisted tackle vs. KC (12/8)... Contributed a solo tackle at ATL (12/15)... Made two tackles (one solo) vs. DAL (12/22)... Added a solo tackle at NYG (12/29).

2012 (REDSKINS)

Veteran played in all 16 regular season games and supplemented his special teams play with 27 tackles (15 solo) as credited by coaches... Saw action at defensive end and on special teams in the team's season-opening win at NO (9/9)... Played at defensive end and on special teams at STL (9/16)... Played at defensive end and on special teams vs. CIN (9/23) and at TB (9/30)... Had one tackle in reserve duty vs. ATL (10/7)... Had a quarterback pressure vs. MIN (10/14)... Had one tackle as a reserve at NYG (10/21)... Saw action on defense and special teams at PIT (10/28)... Had one tackle in reserve action vs. CAR (11/4)... Had four tackles (three solo) in a win vs. PHI (11/18)... Saw action on defense and special teams in a Thanksgiving Day win at DAL (11/22)... In a win vs. NYG (12/3) on Monday Night Football, had four tackles (two solo) in reserve duty ... Had two tackles (one solo) in a win vs. BAL (12/9)... Saw action on defense and special teams in wins at CLE (12/16) and at PHI (12/23)... Had two assisted tackles in a divisionclinching win vs. DAL (12/30)... Added two assisted tackles in the NFC Wild Card Round vs. SEA (1/6).

2011 (REDSKINS)

Played in nine games, recording 16 tackles (eight solo), 1.5 sacks and a forced fumble... Saw action at defensive end and recorded two tackles (one solo) vs. NYG (9/11)... Saw action at defensive end vs. ARI (9/18)... Saw action at defensive end at DAL (9/26) and recorded six tackles (four solo) and a forced fumble... Saw action at defensive end at STL (10/2) and recorded one tackle (solo)... Saw action at defensive end vs. PHI (10/16) and recorded three tackles (one solo) and .5 sacks... Saw action at defensive end at CAR (10/23) and recorded five tackles (two solo)... Saw action at defensive end at defensive end at BUF (10/30) and recorded four tackles (one solo)... Saw action at defensive end at defensive end vs. SF (11/6) and recorded one tackle (one solo)... Saw action at defensive end at MIA (11/13) and recorded two tackles (one solo)... Placed on Reserve/Injured List on Nov. 15.

2010 (REDSKINS)

Played in 13 games with 13 starts and was inactive at DAL (12/19)... Totaled 57 tackles (32 solo), before finishing the season on Injured Reserve... Started at defensive end vs. DAL (9/12) and had four tackles (four solo). Helped control the defensive line and allow linebackers London Fletcher and Rocky McIntosh to combine for 25 tackles. Contributed to a rush defense which held both Marion Barber and Felix Jones under 40 yards rushing. Helped limit the Dallas offense to seven points... Started at defensive end vs. HOU (9/19). Totaled four tackles (three solo)... Started at defensive end at STL (9/26). Registered seven tackles (four solo) and had one hit on quarterback Sam Bradford... Opened the game at defensive end at PHI (10/3) and had seven tackles (three solo) and a pass defensed. Helped limit running back LeSean McCoy to 64 rushing yards. Controlled the line of scrimmage allowing linebackers London Fletcher and Rocky McIntosh combine for 32 tackles... Started at defensive end vs. GB (10/10) and totaled six tackles (two solo). Controlled the line of scrimmage, allowing linebackers Lorenzo Alexander, London Fletcher and Brian Orakpo to combine for four sacks. Helped prevent the Packers from scoring on their final seven possessions of the game. The Packers 13 points were the fewest they scored in 38 regular season games... Opened the game at defensive end and had two tackles vs. IND (10/17)... Started at defensive end at CHI (10/24). Had two tackles (one solo) and two quarterback pressures. Helped limit the Bears to just 66 rushing yards... Had two tackles (two solo) at DET (10/31)... Started at defensive end vs. PHI (11/15) and had four tackles (three solo)...

GOLSTON



Had three tackles (one solo) at TEN (11/21)... Started at defensive end vs. MIN (11/28). Had seven tackles (two solo). Part of a defense which held the Vikings to 299 total yards... Had five tackles (two solo) and one hit on the quarterback at NYG (12/5)... Started at defensive end vs. TB (12/12) and led all defensive linemen with four tackles (three solo)... Declared inactive at DAL (12/19) with groin and elbow injuries... Placed on Injured Reserve on December 25 with an injured groin.

2009 (REDSKINS)

Played in all 16 regular season games with six starts... Recorded 50 tackles (25 solo), tied his career high with two sacks, and also added his first career forced fumble... Finished second on the team behind Andre Carter with six tackles for loss... Notched four tackles (two solo), including one for a loss, and his first sack of the season at ATL (11/8)... Totaled two tackles (solo), including one for a loss, and his second sack of the season at SD (1/4).

2008 (REDSKINS)

Played in 13 regular season games with 12 starts... Was inactive (with bone spurs in his ankle) in three contests (at NYG, 11/30; at BAL, 12/7 and vs. PHI, 12/21)... Totaled 37 tackles and a career-high two sacks... Tied his season-high with six tackles and a sack of quarterback Ben Roethlisberger vs. PIT (11/3).

2007 (REDSKINS)

Played in 15 regular season games and one postseason contest; inactive against DET (10/7)... Totaled 18 tackles and one sack for the season; his sack on quarterback Eli Manning vs. NYG (9/23) was the first of his career... Blocked an extra point against ARI (10/21), the first extra point blocked by the Redskins since Wilber Marshall against San Francisco on November 20, 1988... Blocked a field goal against CHI (12/6), the first field goal blocked by the Redskins since Troy Vincent against Dallas on November 5, 2006.

2006 (REDSKINS)

Played in all 16 regular season games with 13 starts... Recorded a careerbest 59 tackles... Made his first professional start at DT at HOU (9/24) and recorded three tackles (one solo) and his first career fumble recovery.

COLLEGE

Played in 10 games as a senior at Georgia, with nine starts after being hampered by an elbow injury... Recorded 21 tackles (13 solo), 1.5 sacks and 28 quarterback pressures, which ranked second on the team... Helped lead the defense that held LSU to 74 yards rushing in the SEC Championship Game... Winner of the 2005 Leon Farmer Strength and Conditioning Award... Recipient of the Coaches Leadership Award for defense as a junior... Suffered a broken shoulder blade during practice, which limited him to eight games during his sophomore season... A member of the Bulldogs team that won Georgia's first SEC Championship in 20 years, defeated FSU for the Nokia Sugar Bowl title and set a school record for most victories in a season (13)... Named Freshman All-America third-team and Freshman All-SEC first-team by The Sporting News... Majored in child and family development.

PERSONAL

Is an avid fan of NASCAR... Attended Sandy Creek H.S. and is a native of Tyrone, Ga... Honored as a Parade Magazine All-American and Georgia Sports Writers Association All-American... All-time sack leader (45) at Sandy Creek... Lettered in basketball and finished second in state in wrestling his junior year... Participated in the NFL's business management and entrepreneurial programs at the Harvard Business School and the Wharton School of the University of Pennsylvania, which prepares players for their post-playing careers... Co-owns "The Studio – Mind.Body.Soul" in Ashburn, which provides Reformer Pilates and Studio Barre training for customers in Loudoun County and beyond... Also owns "Golston Real Estate," based in nearby Sterling, Va... He and his wife, Christal, have four children: Tori, Kedric II, Kaden and Avery... Daughter, Tori, is a successful child model who has appeared in Macy's billboards in Times Square and in advertisements for Target, Toys "R" Us and Linens N Things.

COMMUNITY

Has been active in the community during his time in Washington... Attended the Burgundy & Gold Youth For Tomorrow Banquet... Participated in Tyler Polumbus' Tyler's Kids Outreach Football Camp at Redskins Park... Participated in Ryan Kerrigan's first Blitz for the Better Foundation fundraising event... Contributed at the Adopt a Child Shopping Spree... Attended Darrell Green's annual Christmas With The Redskins party to benefit more than 150 underserved children during the holidays.... In 2010, participated in the Ashburn Volunteer Fire Department Visit, A.C.E.S. Foundation Bowling Fundraiser, NASCAR Day at Old Dominion Speedway with Youth for Tomorrow, A.C.E.S. Foundation 'Big Play' Back-to-School Giveaway, PLAY 60 Guinness World Record Attempt and Renaldo Wynn's Adopt a Child for the Holidays. During the 2010 offseason, was awarded a grant by the NFL Youth Football Fund to help support his youth football camp... In July 2010, co-hosted "Ride to Provide," a charity bike event which helped raise money for the ACES Foundation and other children's charities... Joined the Tigerlily Foundation during the 2009 offseason to host its Annual Kickoff for Breast Cancer to raise awareness and funds to continue its mission of providing full-lifecycle assistance to young women affected by breast cancer... Joined teammates at Jason Taylor Foundation's "Cool Gear for the School Year" to assist deserving area children pick out new clothes from Old Navy in 2008... Attended the seventh annual "Dancing with the Stars" Sweetheart Ball on Valentine's Day of 2008 to help raise money for Joe Gibbs' Youth for Tomorrow Foundation.

YEAR-BY-YEAR STATS

DEFE	NSE								
Year	Team	G	GS	Tack	Solo	Sack	PD	FF	FR
2006	Was	16	13	44	34	0.5	3	0	1
2007	Was	15	0	12	8	1	0	0	1
2008	Was	13	12	28	19	2	1	0	0
2009	Was	16	5	33	21	2	2	1	0
2010	Was	13	13	34	19	0	1	0	0
2011	Was	9	0	16	8	1.5	0	1	0
2012	Was	16	0	16	8	0	0	0	0
2013	Was	16	8	21	10	0	0	0	0
2014	Was	11	0	7	7	0	0	0	0
2015	Was	14	0	9	0	0	0	0	0
Caree	r	139	51	220	134	7	7	2	2

*Tackle stats according to STATS, LLC

POST	SEASON	ſ							
Year	Team	G	GS	Tack	Solo	Sack	PD	FF	FR
2007	Was	1	0	3	3	0	0	0	0
2012	Was	1	0	2	0	0	0	0	0
Caree	r	2	0	5	3	0	0	0	0

CAREER HIGHS

SINGLE-GAMETotal Tackles:6, thrSolo Tackles:5, three timSacks:1, sixPasses Defensed:1, sevenForced Fumbles:5Fumble Recoveries:5

6, three times, last time at Dallas (9/26/11) 5, three times, last time vs. Cleveland (10/19/08) 1, six times, last time at Buffalo (10/30/11) 1, seven times, last time at Detroit (10/31/10) 1, twice, last time at Dallas (09/26/11) 1, twice, at Minnesota (12/23/07)

2015 WASHINGTON REDSKINS MEDIA GUIDE



RYAN GRANT

WIDE RECEIVER 6-0 | 193 DOB: 12/19/90



MILESTONES

NFL debut: 9/7/14 (at HOU)... First NFL start: 10/27/14 (at DAL)... First reception: 9/14/14 (vs. JAX, 3 yards from Kirk Cousins)... First receiving TD: 10/25/15 (vs. TB, 3 yards from Kirk Cousins)

TRANSACTIONS

Selected by the Washington Redskins in the fifth round (142nd overall) of the 2014 NFL Draft.

YEAR-BY-YEAR

2015 (REDSKINS)

Caught one pass for 15 yards in season opener vs. MIA (9/13)... Recorded three receptions for 45 yards in a start vs. STL (9/20), including a careerlong 35-yarder... Gained nine yards on two receptions at NYG (9/24)... Posted five receptions for 45 yards in a start vs. PHI (10/4)... Caught one pass for four yards at ATL (10/11)... Gained 22 yards on two receptions at NYJ (10/18)... Caught three passes for 54 yards including the first touch-down of his career in the largest comeback win (24 points) in team history vs. TB (10/25)... Played on offense and special teams at NE (11/8), vs. NO (11/15) and at CAR (11/22)... Recorded a 19-yard reception in a win vs. NYG (11/29)... Played on offense and special teams vs. DAL (12/7) and at CHI (12/13)... Added a 13-yard catch in a win vs. BUF (12/20)... Recorded a 24-yard reception in a division-clinching win at PHI (12/26).

2014 (REDSKINS)

Played in all 16 games as a rookie with two starts, catching seven passes for 68 yards on the year... Made NFL debut on offense and special teams at HOU (9/7)... Caught five passes for 57 yards vs. JAX (9/14)... Contributed on offense and special teams at PHI (9/21), vs. NYG (9/25), vs. SEA (10/6) and at ARI (10/12)... Saw action on offense vs. TEN (10/19)... Made first NFL start at DAL (10/27)... Played on offense and special teams at MIN (11/2) and vs. TB (11/16)... Started in a four-receiver set at SF (11/23)... Played on offense and special teams at MIN (11/2) and vs. TB (11/16)... Started in a four-receiver set at SF (11/23)... Played on offense and special teams at NID (11/30)... Caught one pass for four yards vs. STL (12/7)... Contributed on offense and special teams at NYG (12/14) and vs. PHI (12/20)... Caught one pass for seven yards vs. DAL (12/28).

COLLEGE

Played at Tulane from 2009-13, starting 31 of the 47 games in which he appeared and finishing his career with 196 receptions for 2,769 yards and 21 touchdowns. His receptions and yardage figures finished fifth in school history... As a senior in 2013, led the Green Wave for the second consecutive year with 77 receptions for 1,039 yards and nine touchdowns in 13 games with 12 starts... Earned All-Conference USA honors from the league's coaches as a junior in 2012, starting all 12 games and recording 76 passes for 1,149 yards and six touchdowns. Led C-USA in receiving yards per game (95.8) that season... Redshirted in 2011 with a sports hernia... Started six of 12 games played in 2010, compiling 515 receiving yards with four touchdowns on 33 receptions... Played in nine games as a true freshman in 2009 and caught nine passes for 39 yards.

PERSONAL

Attended West Brook H.S. in Beaumont, Texas, where he lettered three times and helped the Bruins to a combined 27-8 record during his career... Won a District 21-5A title as a senior and advanced to the state playoffs all three seasons... Named first-team all-district as a senior after catching 42 passes for 717 yards and seven touchdowns... Named a two-star recruit by Rivals.com and Scout.com... Majored in business management and minored in marketing... Visited hematology patients at a Washington, D.C. Ronald McDonald House and also stressed the importance of staying on the right path on a panel at the Fairfax Juvenile Detention Center in 2014... Son of Greta Roberts and Reginald Grant... Full name: Ryan Joseph Grant... Born on Dec. 19, 1990 in Beaumont, Texas.


YEAR-BY-YEAR STATS

RECEIVING										
Year Team	GP	GS	No	Yds	Avg	Lg	TD			
2014 Was	16	2	7	68	9.7	21	0			
2015 Was	15	4	20	250	12.5	35	1			
Career	31	6	27	318	11.8	35	1			

CAREER HIGHS

SINGLE-GAME Receptions: Receiving Yards: Long (Receiving): Receiving Touchdowns:

5, twice, last vs. Philadelphia (10/04/15) 57, vs. Jacksonville (09/14/14) 35, vs. St. Louis (9/20/15) 1, vs. Tampa Bay (10/25/15)



ROBERT GRIFFIN III

Quarterback 6-2 | 222 DOB: 2/12/90

4th NFL Season Baylor Copperas Cove H.S. (Copperas Cove, Texas)

HONOR ROLL

Offensive Captain (2012-13) Pro Bowl Selection (2012 season) AP Offensive Rookie of the Year (2012) PFW/PFWA Rookie of the Year; All-Rookie Team (2012) Sporting News Rookie of the Year (2012) Redskins Ed Block Courage Award (2013)

MILESTONES

NFL debut: 9/9/12 (at NO)... First win as starter: 9/9/12: (at NO)... First completion: 9/9/12 (at NO, no gain to Pierre Garçon)... First passing TD: 9/9/12 (at NO, 88 yards to Pierre Garçon)... First four-TD game passing: 11/18/12 (vs. PHI, 4)... First 300-yard passing game: 9/9/12 (at NO, 320 yards)... First rushing TD: 9/16/12 (at STL, 5 yards)... First multi-TD game rushing: 9/16/12 (at STL, 2)... First 100-yard rushing game: 10/14/12 (vs. MIN, 138 yards)... First postseason passing TD: 1/6/13 (vs. SEA, 4 yards to Evan Royster)

TRANSACTIONS

Selected by the Washington Redskins in the first round (second overall) of the 2012 NFL Draft.

PRO

Dynamic athlete who Entered 2015 having started 35 games plus a postseason game in his first three NFL seasons... Holds NFL rookie records for passer rating (102.4), percentage of passes had intercepted (1.27) and rushing yards by a quarterback (815)... Became the first Redskin quarterback to earn AP Rookie of the Year honors and joined running back Mike Thomas (1975) and Pro Football Hall of Famer Charley Taylor (1964) as the only three Redskins to win the award... Completed 258-of-393 passes (65.6 percent) for 3,200 yards with 20 touchdowns and a passer rating of 102.4 as a rookie in 2012... In 2013, joined Sonny Jurgensen (1966-67), Joe Theismann (1983-84), Mark Rypien (1991-92) and Jason Campbell (2008-09) as the only Redskins to post consecutive 3,000-yard passing seasons... Was the fifth quarterback in NFL history to post 3,000 passing yards in each of his first two NFL seasons, joining Peyton Manning (1998-99), Andy Dalton (2011-12), Cam Newton (2011-12) and Ryan Tannehill (2012-13).

YEAR-BY-YEAR

2015 (REDSKINS)

Inactive in Weeks 1-5... Active but did not play at NYJ (10/18)... Inactive in Week 7... Bye in Week 8... Inactive in Weeks 9-16.

2014 (REDSKINS)

Played in nine games, starting seven... Started at HOU (9/7) and completed 29-of-37 passes for 267 yards with a passer rating of 96.7. Completion percentage of 78.4 was the second-highest of his career and his best since completing 93.3 percent of his passes vs. PHI in 2012... Started vs. JAX (9/14), completing 2-of-3 passes for 38 yards and adding 22 yards on two rushing attempts before exiting with an injury... Inactive with an ankle injury from Weeks 3-8... Made his return in Week 9 at MIN (11/2), starting and completing 18-of-28 passes for 251 yards and one touchdown and adding 24 rushing yards on seven carries... Started vs. TB (11/16) and completed 23of-32 passes for 207 yards with one touchdown... Started at SF (11/23) and completed 11-of-19 passes for 106 yards... Active but did not play at IND (11/30)... Completed three-of-four passes for 33 yards in relief of Colt Mc-Coy vs. STL (12/7)... Entered at NYG (12/14) in the first quarter in relief of McCoy and completed 18-of-27 passes for 236 yards with a touchdown and added 46 yards on five rushing attempts. Moved into the Top 10 in team history in career yards and passing touchdowns with the performance... Started and completed 16-of-23 passes for 220 yards in a win vs. PHI (12/20), including engineering a game-winning field goal drive in the final two minutes. Surpassed 1,000 career pass attempts in the game and moved past Jay Schroeder for 10th in team history... Completed 27-of-41 passes for 336 yards with one touchdown and added a rushing touchdown in a start vs. DAL (12/28). Passed Eddie LeBaron (8,068) for eighth-most passing yards in team history... Tied LeBaron, Mark Rypien and Norm Snead for the fourth-most career rushing touchdowns by a Redskins quarterback (eight) and became the 10th player in team history with 40 career passing touchdowns.

2013 (REDSKINS)

Voted by his teammates as an offensive captain prior to the season... Started the first 13 games of the season, completing 60.1 percent of his passes and throwing 16 touchdowns... Started vs. PHI (9/9) and posted then-career highs in completions (30) and pass attempts (49) and a career-high in passing yards (329). Threw two fourth-quarter touchdowns to Leonard Hankerson... Started at GB (9/15) and completed 26-of-40 passes for 320 yards with three passing touchdowns... Started vs. DET (9/22) and registered career highs in completions (32) and pass attempts (50), and reaching 326 passing yards to become the first Redskin in the Super Bowl era to post three consecutive 300-yard passing games. Also added 37 rushing yards on six carries (6.2 avg.)... Started at OAK (9/29) and completed 18-of-31 passes for 227 yards and one passing touchdown. Also added three rushing attempts for 10 yards... Started at DAL (10/13), completing 19-of-39 passes for 246 yards and adding nine rushing attempts for 77 yards, both season highs... Started and completed 18-of-29 passes for 298 yards and two touchdowns vs. CHI (10/20). Also posted season highs in rushing attempts (11) and rushing yards (84). Engineered a fourth quarter comeback, the third of his career in its entirety... Started at DEN (10/27) and completed 15-of-32 passes for 132 yards with one touchdown and two interceptions... Started vs. SD (11/3) and completed 23-of-32 passes for 291 yards and one interception. Directed a 10-play, 78-yard game-winning drive on the first possession of overtime... Started at MIN (11/7), completing 24-of-37 passes for 281 yards with a season-high-tying three touchdowns and a seasonhigh passer rating of 114.8... Started and completed 17-of-35 passes for 264 yards and two touchdowns at PHI (11/17). Also added 44 rushing yards on 10 carries... Started vs. SF (11/25), completing 16-of-26 passes for 118 yards with an interception. Added 27 rushing yards on four carries (6.8 avg.)... Started vs. NYG (12/1) and completed 24-of-32 passes for 207 yards and one touchdown. Added 88 yards on 12 rushing attempts. Connected on his first 12 passes of the game, matching his career best for consecutive completions (12 - at DAL, 2012)... Started and completed 12-of-26 passes for 164 yards with one touchdown and one interception vs. KC (12/8)... Inactive at ATL (12/15), vs. DAL (12/22) and at NYG (12/29).

GRIFFIN III



2012 (REDSKINS)

Started 15 regular season games in helping lead Washington to a 10-6 record and its first division title since 1999... Selected by his teammates as an offensive captain at midseason... Earned his first career Pro Bowl selection, becoming the first Redskins offensive rookie to earn a selection since Larry Brown in 1969... Named PFW/PFWA Rookie of the Year and Offensive Rookie of the Year... Completed 258-of-393 passes (65.6 percent) for 3,200 yards with 20 touchdowns and a passer rating of 102.4... Set NFL rookie records for passer rating (102.4) and percentage of passes had intercepted (1.27) and fell just short of the league rookie record for completion percentage... Shattered virtually every Redskins rookie passing record and every team record for rushing by a quarterback... Made his NFL debut as the starting quarterback in a season-opening win at NO (9/9), becoming the first player born in the 1990s to start at quarterback in NFL history. Completed 19-of-26 passes for 320 yards and two touchdowns and finished with a passer rating of 139.9. Became the first player in NFL history to compile 300-plus passing yards, two or more passing touchdowns and no interceptions in an NFL debut. Threw his first career touchdown on an 88yard pass to Pierre Garçon, the longest pass play by the Redskins since Ed Rubbert's 88-yard touchdown pass to Anthony Allen in a strike game vs. the St. Louis Cardinals on Oct. 4, 1987, a span of 397 regular season games... Started at STL (9/16) and completed 20-of-29 passes for 206 yards with one touchdown, one interception and a quarterback rating of 86.3. Added 11 carries for 82 yards and his first two career rushing touchdowns, with his 82 rushing yards being the most by a Redskins quarterback since the 1970 merger, surpassing Joe Theismann's 64 rushing yards at Chicago on 11/9/80. Became the first Redskins quarterback to rush for two TD since Mark Rypien vs. Indianapolis on Nov. 7, 1993, a span of 297 regular season games and was the first Redskins rookie QB to do so since Norm Snead at Dallas on 11/19/61... Started vs. CIN (9/23), completing 21-of-34 passes for 221 yards with one touchdown and a 90.4 passer rating. Also added 74 yards on 13 carries with one touchdown. The rushing touchdown was his third of the season, tying him with Al Dorow (1954) and Norm Snead (1961) for the team record for rushing touchdowns a Redskins rookie quarterback... Started at quarterback and registered his first fourthquarter comeback win at TB (9/30). Finished the game 26-of-35 for 323 yards (all career highs) and added seven carries for 43 yards and a touchdown on the ground. Engineered a seven-play, 56-yard drive in 1:39 to set up Billy Cundiff for a 41-yard game-winning field goal with three seconds remaining. Scored his fourth rushing touchdown of the season on a fiveyard run in the second quarter, tying Joe Theismann (1979) and Eddie LeBaron (1955) for the Redskins record of rushing touchdowns by a quarterback in a single season. Became the sixth NFL quarterback since the 1970 merger to register at least four rushing touchdowns in the first four games of a season, joining Cam Newton (2011), Kordell Stewart (1997), Bubby Brister (1988), Steve Grogan (1976) and Terry Bradshaw (1972). With 1,170 passing yards through four games, joined Cam Newton (2011) and Ryan Tannehill (2012) as the only players to reach 1,000 passing yards in their first four games of their rookie seasons. His 300-yard passing performance was the second of his career and the 100th by a Redskins quarterback in team history... Started vs. ATL (10/7) and completed 10-of-15 passes for 91 yards before exiting the game in the third quarter with a head injury. Rushed once for seven yards, giving him 241 on the season, breaking Sammy Baugh's team record for rushing yards by a rookie quarterback in a season (240 in 1937)... Started vs. MIN (10/14) and completed 17-of-22 passes for 182 yards and a touchdown. Also tied a career high in rushing attempts (13) and set a career high with 138 rushing yards with two rushing touchdowns. Set a franchise record for single-game rushing yardage by a quarterback with the first 100-yard rushing effort by a QB in team history. Broke the team record for rushing yards by a quarterback in a single season, surpassing Harry Gilmer, who had 365 rushing yards in 1952 and saw action at both quarterback and left halfback in that season (the previous high by a Redskins player who played strictly quarterback was Joe Theismann, who rushed for 314 yards in 1984). Ended the evening with a 76-yard touchdown run, the longest by a quarterback in team history and the longest by an NFL quarterback since Pittsburgh's Kordell Stewart rushed for an 80yard touchdown against Carolina on Dec. 22, 1996. The run was the longest by any Redskin since Clinton Portis had a 78-yard run vs. the Kansas City Chiefs on Oct. 18, 2009. Became only the second individual quarterback in team history with at least one rushing touchdown and one passing touchdown in three games in a season since 1950 (Joe Theismann, 1980). Joined Michael Vick as the only NFL quarterbacks since 1970 to rush for at least 130 yards and two touchdowns in a game. His six rushing touchdowns are the most by a Redskins quarterback in a single season in team history. He was previously tied with Joe Theismann (1979) and Eddie LeBaron (1955)... Started at NYG (10/21) and completed 20-of-28 passes for 258 yards with two touchdowns, and added 89 rushing yards on nine carries (9.9 avg.). Had a 108.9 passer rating, marking the third time he had eclipsed 100.0 in a game... Started at PIT (10/28), completing 16-of-34 passes for 177 yards with one touchdown and no interceptions. Threw the eighth touchdown

							YEAR	-BY-YEA	R STAT	S				
PASSI	NG													
Year	Team	G	GS	Α	tt	Comp	Pct	Yds	Yd/A	TD	Int	Lg	Rate	
2012	Was	15	15	39	93	258	65.6	3200	8.1	20	5	88t	102.4	
2013	Was	13	13	45	56	274	60.1	3203	7.0	16	12	62t	82.2	
2014	Was	9	7	21	14	147	68.7	1694	7.9	4	6	274	82.2	
Career	r	37	35	10	63	679	63.9	8097	7.6	40	23	88t	90.6	
RUSH														
Year	Team		Att	Yds	Avg	0	TD							
2012	Was		120	815	6.8	76t	7							
2013	Was		86	489	5.7	26	0							
2014	Was		38	176	4.6	23	1							
Career	r	1	244	1480	6.1	76t	8							
	TIONAL													
			21 (40	(0) care	$er \cdot 1/_{-}$	21(400) TA	rith Redskins							
				,		9-5 in 2014)						
					· · · · ·			6/12 vs. NYG)	1 in 2013 (1	0/20/13 at 1	СНІ)			
	me Wins						2 at 1D, 12/3	/12 vs. N1G)	, 1 111 2013 (1	0/20/15 at				
						·	2014)							
500-18	iru Passii	ng Gai	mes: /	(5 m 20	12, 3 11	n 2013. 1 ir	12014)							

POSTSEASON: 2012 (WAS): 1 G (1 GS), 10-for-19 (52.6%), 84 yds, 2 TD, 1 INT, 77.5 rating; 5 carries for 21 yds

GRIFFIN III

pass of his rookie season, finding wide receiver Santana Moss for a oneyard touchdown on fourth down in the second quarter... Started vs. CAR (11/4) and completed 23-of-39 passes for 215 yards. With 23 completions, he tied Norm Snead's team record for completions in a rookie season (172, set in 1961). Also rushed 13 times for 76 yards, making he and running back Alfred Morris the first rookie quarterback-running back tandem in NFL history to each amass 500 rushing yards in a season... Started in a win vs. PHI (11/18) and completed 14-of-15 passes (93.3 percent) for 200 yards with a career-high four touchdowns, finishing with a perfect 158.3 passer rating and also contributing 84 rushing yards on 12 carries. Became only the third NFL player (Randall Cunningham, Michael Vick) and first rookie ever with 200 pass yards, 75 rush yards and four passing TD in a single game. Was five attempts short of meeting the 20-attempt minimum needed to qualify for team records for completion percentage (Mark Brunell - 89.3 on Sept. 24, 2006 vs. Houston) and passer rating (Sonny Jurgensen - 149.3, Sept. 15, 1968 at Chicago). Became only the third rookie to surpass both 2,000 passing yards and 500 rushing yards in a season, joining Vince Young in 2006 (2,199 passing yards, 552 rushing yards) and Cam Newton in 2011 (4,051 passing yards, 706 rushing yards)... In a Thanksgiving Day win at DAL (11/22), completed 19-of-27 passes for 304 yards and four touchdowns. Became the first rookie in NFL history and the first player in Redskins history to pass for four touchdowns in consecutive games. In the game, he broke single-season team records for passing yards by a rookie (Norm Snead's 2,337 in 1961) and passing touchdowns by a rookie (Eddie LeBaron's 14 in 1952). He became the first player in NFL history to have four 60-yard passing touchdowns and a 60-yard rushing touchdown in a season. His four passing touchdowns are the most in a single game by a Redskins quarterback on Thanksgiving Day, surpassing the three Thanksgiving Day touchdowns thrown by Jim Ninowski (Nov. 28, 1968) and Danny Wuerffel (Nov. 28, 2002). Griffin III's 304 yards are also the most by a Redskins quarterback on Thanksgiving Day, surpassing Ninowski's 280... Started in a win vs. NYG on Monday Night Football (12/3), completing 13of-21 passes for 163 yards with one touchdown. Helped the Redskins overcome a six-point deficit entering the fourth quarter, becoming the first rookie quarterback for the Redskins to engineer a fourth-quarter comeback when trailing after three quarters since Harry Theofiledes on Dec. 15, 1968 vs. Detroit. Also rushed for 72 yards on five carries, surpassing Cam Newton's former NFL record for rushing yards in a season by a rookie quarterback (706 in 2011)... Started in a win vs. BAL (12/9), completing 15-of-26 passes for 246 yards and a touchdown. Threw his 18th touchdown pass of the season on a four-yard throw to Joshua Morgan in the first quarter... Inactive at CLE (12/16) with a sprained LCL... Started in a win at PHI (12/23) and completed 16-of-24 passes for 198 yards with two touchdowns. Surpassed 3,000 passing yards for the season, marking the 20th time in team history a Redskin has done so ... Started and completed 9-of-18 passes for 100 yards. Finished the season with NFL rookie records for passer rating (102.4, surpassing Russell Wilson's 100.0 passer rating this season and Ben Roethlisberger's 98.1 from the 2004 season) and for percentage of passes intercepted (1.3 percent, breaking Charlie Batch's 1.98 percent). Concluded 2012 with team rookie records for completions (258), pass attempts (393), passing yards (3,200), passing touchdowns (20), completion percentage (65.6) and passer rating (102.4). He also holds team records for rushing attempts (120), rushing yards (815) and rushing touchdowns (seven) for a quarterback of any experience level. He became the fourth NFL quarterback to rush for 800 yards in a season, joining Randall Cunningham, Bobby Douglass and Michael Vick (twice)... Started in the NFC Wild Card Round vs. SEA (1/6), becoming the first quarterback born in the 1990s (Feb. 12, 1990) to start an NFL playoff game. Completed 10-of-19 passes for 84 yards with two touchdowns and an interception. He also added 21 yards rushing on five carries. Was the first rookie quarterback to start a playoff game for the Redskins since Pro Football Hall of Famer Sammy Baugh started the 1937 NFL Championship on Dec. 12, 1937.



COLLEGE

Played in 41 games at Baylor, starting 40, eventually being named the recipient of the 77th Heisman Memorial Trophy (the first in Baylor history) following the 2011 season... In addition, also won the Davey O'Brien Award, Walter Camp Award, Johnny Unitas Golden Arm Award and Chic Harley Award, as well as earning national Player of the Year recognition from Sporting News, Yahoo! Sports and Fox Sports in 2011... Is the only player in school history to complete over 600 passes (800), attempt over 1,000 throws (1,192), compile a pass completion percentage over .650 (.671), throw for over 6,000 yards (10,366), amass more than 40 touchdown passes (78), compete in more than 1,100 total plays (1,720) and gain over 8,000 yards in total offense (12,620)... Exited Baylor with the lowest percentage of passes intercepted in NCAA FBS history (1.43%), and his pass efficiency rating of 189.48 in 2011 ranks second in NCAA season annals... Holds school single-season records with 454 pass attempts in 2010, along with a pass completion percentage of 72.3 percent, 37 touchdown tosses, 4,293 yards passing, 4,992 yards in total offense and most yards gained per pass attempt (10.68) in 2011... Was also a Track & Field All-American after finishing third at NCAA Outdoor Championships in 400-meter hurdles (49.55)... Won Big 12 gold medal in 400-meter hurdles with third-fastest time (49.22) in school history.

PERSONAL

Graduated from Baylor in December 2010, with a degree in Political Science, three years after enrolling at the university... Selected to the Texas UIL All-Century Boys Track and Field prep team in May 2010... Added 2010 and 2011 Academic All-District VI and Academic All-Big 12 Conference honors... Was a nine-time member of the Big 12 Commissioner's Honor Roll and three-time Dean's List honoree... Was rated the third-best dual-threat quarterback in the country by Rivals.com while starring for the Copperas Cove (Texas) H.S. Bulldawgs... Received a four-star prospect rating from Rivals and was a member of the Texas Top 100 list... Posted a 25-4 record at Copperas Cove, earning first-team Waco Tribune-Herald Super Centex honors as a utility player and honorable mention Class 4A All-State recognition from the Associated Press in 2007... Son of Jacqueline and Robert Griffin, Jr... In the 2013 offseason, married his college sweetheart, Rebecca... Born Robert Lee Griffin III on Feb. 12, 1990 in Japan, where his parents were stationed in the military.

GRIFFIN III

COMMUNITY

Started a foundation called the "Family Of 3 Foundation," in which he assists three new families a year financially or through other means. Foundation aims to ensure that future generations will have access to the necessary tools, guidance, and motivation needed to attain sustained success in life... Has annually volunteered his time to the Redskins' All-Star Survivors Celebration for area women battling breast cancer as well as the team's Redskins Salute to Play 60 event at Joint Base Andrews ... Was active in the community between Washington Redskins Charitable Foundation events and personal initiatives in 2014. Led a Friday Night Lights camp for 300 boys and girls at Anacostia (D.C.) High School along with other Redskins players... Participated in the 136th annual White House Easter Egg Roll... Raised money for afterschool exercise and wellness programs with actor Matthew McConaughey and teammate Alfred Morris at the Movies with Morris event ... Participated in the Get the Ball Rolling Flag Football Experience with 120 middle school students at Redskins Park... Granted dialysis patient Jamia Johnson's wish to meet the team and play catch... Helped raise funds for breast cancer research and services for the American Cancer Society at the SACK Cancer Gala... Hosted families of deceased veterans at Redskins Park in support of the Tragedy Assistance Program for Survivors... Hosted 50 children from Horton's Kids youth organization for Desean Jackson's Shop with a Jock event... In 2013, worked with the Make-A-Wish Foundation and the Washington Redskins Charitable Foundation to host eight-yearold Lateef Brock for a day during an offseason practice at Redskins Park... Participated in the Smashing Walnuts Foundation Fundraiser in honor of Gabriella Miller in 2012.



CAREER HIGHS

SINGLE-GAME	
Pass Attempts:	50, vs. Detroit (9/22/13)
Pass Completions:	32, vs. Detroit (9/22/13)
Yards Passing:	329, vs. Philadelphia (09/09/13)
Long (Passing):	88t, at New Orleans (09/09/12)
Passing Touchdowns:	4, twice, last at Dallas (11/22/12)
Passer Rating:	158.3, vs. Philadelphia (11/18/12)
Carries:	13, vs. Minnesota (10/14/12)
Rushing Yards:	138, vs. Minnesota (10/14/12)
Long (Rushing):	76t, vs. Minnesota (10/14/12)
Rushing Touchdowns:	2, twice, last vs. Minnesota (10/14/12)

TOUCHDOWN PASS TRACKER


By Target:		By Distance:	
PLAYER	TD	YARDS	TD
Santana Moss	8	1-10	19
Pierre Garcon	6	11-20	5
Aldrick Robinson	5	21-30	6
Leonard Hankerson	4	31+	10
Logan Paulsen	4	By Location:	
Jordan Reed	3	LOCATION	TD
Darrel Young	3	Home	16
DeSean Jackson	2	Away	24
Joshua Morgan	2	Away	24
Roy Helu, Jr.	1		
Niles Paul	1	Regular season games	
Chris Thompson	1		

RANKS IN REDSKINS HISTORY

Category	Rank	No.	
Pass Attempts:	10th	1,063	
Pass Completions:	8th	679	
Yards Passing:	9th	8,097	
Passing Touchdowns:	11th	40	
Rushing Attempts by QB:	3rd	244	
Rushing Yards by QB:	2nd	1,480	
Rushing Touchdowns by QB:	T-4th	8	

ROOKIE AWARDS AND HONORS

Offensive Captain 2013 NFL Pro Bowl Selection AP Offensive Rookie of the Year PFW/PFWA Rookie of the Year PFW/PFWA Offensive Rookie of the Year PFW/PFWA All-Rookie Team Sporting News Rookie of the Year SOTL.com Rookie of the Year Rolling Stone Rookie of the Year NFL Offensive Rookie of the Month (September and November) NFC Offensive Player of the Week (Weeks 1 and 11) NFL Pepsi Rookie of the Week (Weeks 1, 4, 5, 11-13, 16) FedEx Air Player of the Week (Weeks 1 and 12) ESPN.com Division MVP and All-NFC East Team Fox Galloping Gobbler Award (Thanksgiving)



DEANGELO HALL

Defensive Back 5-10 | 198 DOB: 11/19/83



12th NFL Season Virginia Tech Deep Creek H.S. (Chesapeake, Va.)

HONOR ROLL

Defensive Captain (2010-11, 2014) Three-time Pro Bowler (2005, 2006, 2010 seasons) 2011 Pro Bowl MVP

MILESTONES

NFL debut: 10/24/04 (at KC)... Redskins debut: 11/16/08 (vs. DAL)... 100th NFL game: 12/26/10 (at JAX)... 100th NFL start: 10/16/11 (vs. PHI)... First INT: 11/28/04 (vs. NO, Aaron Brooks)... First multi-INT game: 09/17/06 (vs. TB, 2)... First four-INT game: 10/24/10 (at CHI)... 30th career INT: 10/24/10 (at CHI, Jay Cutler)... 40th career INT: 9/22/13 (vs. DET, Matthew Stafford)... First TD: 01/02/05 (at SEA, 48 yard INT return, Matt Hasselbeck)... First FF: 12/12/04 (vs. OAK, Chris Hetherington)... First FR: 10/16/05 (at NO, Antowain Smith)... First multi-FR game: 12/12/05 (vs. NO, 2)... First sack: 12/12/04 (vs. OAK, Kerry Collins)... First reception: 09/17/06 (vs. TB, no gain from Michael Vick)

TRANSACTIONS

Originally selected by the Atlanta Falcons in the first round (eighth overall) of the 2004 NFL Draft... Traded to the Oakland Raiders on March 21, 2008... Waived by the Oakland Raiders on November 5, 2008... Signed by the Washington Redskins as a free agent on November 8, 2008... Re-signed by the Redskins on March 3, 2009... Released by the Redskins on March 11, 2013... Signed by the Redskins on April 4, 2013... Re-signed by the Redskins on February 19, 2014.

PRO

Entered 2015 having played in 152 career games, with 146 starts, and threepostseason contests (all starts) in 2004 and 2012... Credited by STATS, LLC with 731 career tackles (575 solo), 43 interceptions, 137 passes defensed, 10 forced fumbles, 14 fumble recoveries and two sacks through the 2014 season... Was selected to the Pro Bowl with the Atlanta Falcons in 2005 and 2006 and with the Washington Redskins in 2010, earning Pro Bowl MVP honors in the game following the 2010 season... Tied an NFL record with four interceptions at Chicago in 2010... Was the first player in NFL history to record five fumble returns for touchdowns and five interception returns for touchdowns.

YEAR-BY-YEAR

2015 (REDSKINS)

Tied for team lead with eight tackles (six solo) with a pass defensed vs. MIA (9/13)... Recorded four tackles (three solo) in a win vs. STL (9/20)... Made four tackles (three solo) at NYG (9/24) before exiting with a toe injury... Inactive vs. PHI (10/4), at ATL (10/11), at NYJ (10/18), vs. TB (10/25) and at NE (11/8)... Transitioned to safety following the injury... Returned to action in a win vs. NO (11/15), recording two assisted tackles... Contributed on defense at CAR (11/22)... Started at safety and recorded four solo tackles in a win vs. NYG (11/29)... Posted four tackles (two solo) vs. DAL (12/7)... Tied for team lead with six solo tackles in a win at CHI (12/13)... Led Redskins with nine tackles (eight solo) and a pass defensed in a win vs. BUF (12/20)... Posted four solo tackles, a forced fumble and a fumble recovery he

returned 17 yards for a division-clinching score at PHI (12/26). Became the first player in NFL history to record at least five interception return touchdowns and five fumble return touchdowns in a career. Tied Jessie Tuggle for second-most fumble returns for touchdowns in NFL history (five).

2014 (REDSKINS)

Played in three games — starting all three — before suffering a seasonending Achilles injury. Recorded 16 tackles (12 solo), a forced fumble and a fumble recovery on the season... Named by his teammates as the defensive captain prior to the season... Started and appeared in his 150th career NFL game at HOU (9/7), leading the team with eight tackles (seven solo)... Started and added three tackles (two solo) vs. JAX (9/14)... Started and recorded five tackles (three solo), one forced fumble and one fumble recovery at PHI (9/21) before exiting the game with an injured Achilles.

2013 (REDSKINS)

Started all 16 games for a fourth consecutive season... Credited by coaches with 106 tackles (79 solo), third-most on the team... Scored a team-record three defensive touchdowns (two via interception return, one via fumble return)... Started at cornerback vs. PHI (9/9) and had six tackles (three solo) and a fumble recovery he returned 75 yards for a touchdown. The fumble recovery touchdown was Hall's fourth of his career, the most among active NFL players and tied with four players for the third-most career fumble return touchdowns in NFL history... Started at GB (9/15) and had seven tackles (five solo) with a forced fumble... Started vs. DET (9/22) and added four tackles (three solo) and scored his second touchdown of the year on a 17-yard first quarter interception return. The pick made him the fifth active player to reach 40 career interceptions, joining Ed Reed, Charles Woodson, Champ Bailey and Asante Samuel. The interception return for touchdown was the fourth of his career, making Hall only the second player in NFL history to score at least four touchdowns by both interception return and by fumble return (Ronde Barber)... Started at OAK (9/29) and added two assisted tackles... Started at DAL (10/13), posting seven tackles (five solo) and a pass defensed and helping limit Dez Bryant to only 36 receiving yards... Started vs. CHI (10/20), posting four tackles (three solo) and three passes defensed... Started at DEN (10/27) and posted four solo tackles, three passes defensed and two interceptions, one of which he returned 26 yards for a touchdown. The defensive touchdown was his third of the season (two via interception return, one via fumble return), making him the first player in Redskins history to score three defensive touchdowns in a season. The picksix was the fifth in his career, making him the sixth active player with at least five career interception returns for touchdowns (Charles Woodson, Charles Tillman, Ed Reed, Asante Samuel and Lance Briggs). The two interceptions pushed him past Vernon Dean (1982-87) and Lemar Parrish (1978-81) into the Top 10 in team history... Started and posted five tackles (three solo) vs. SD (11/3)... Started and led the Redskins with 11 tackles (seven solo) and a forced fumble at MIN (11/7)... Started and added two solo tackles at PHI (11/17)... Started vs. SF (11/25), recording a solo tackle, a pass defensed and his career-high third forced fumble of the season... Started and registered seven tackles (five solo) vs. NYG (12/1)... Started and added six tackles (all solo) vs. KC (12/8)... Started and recorded four tackles (two solo) and a pass defensed at ATL (12/15)... Started vs. DAL (12/22), notching four solo tackles and two passes defensed, including his fourth interception ... Started and made four solo tackles at NYG (12/29).

HALL

2012 (REDSKINS)

Started all 16 regular season games and finished third on the team in tackles (115, 89 solo) as credited by the coaching staff... Credited with 16 passes defensed in addition to one sack, one fumble recovered and four interceptions... Started at cornerback and registered two tackles (both for loss), including the first full sack of his career, dropping Drew Brees for a seven-yard loss in a season-opening win at NO (9/9)... Started at cornerback at STL (9/16) and led the team with eight tackles (all solo), a pass defensed and a fumble recovery - the 10th fumble recovery of his career, making him the 20th active player to reach double digits in fumble recoveries... Started and had 13 tackles (11 solo) and a pass defensed vs. CIN (9/23)... Had five tackles, two passes defensed and an interception as a starter at TB (9/30)... Started and registered nine tackles (five solo) vs. ATL (10/7)... Started and posted seven tackles and had a game-ending interception of QB Christian Ponder in the end zone vs. MIN (10/14)... Started and had three tackles and a pass defensed at NYG (10/21)... Registered six tackles (five solo) as a starter at PIT (10/28)... Started and had three tackles and two passes defensed vs. CAR (11/4)... Started and had an interception of QB Nick Foles in addition to seven tackles (six solo) in a win vs. PHI (11/18)... Started and had three tackles (two solo), two passes defensed and an interception in a Thanksgiving Day win at DAL (11/22). It was Hall's second consecutive game with an interception, marking the first time he had at least one interception in consecutive games since October 2010. He also had a 43-yard onside kick return in the final minute that he downed inside the 5-yard line to allow the offense to kneel out the clock... Started in a win vs. NYG (12/3) on Monday Night Football and registered four tackles (three solo)... Started and posted seven tackles (four solo) in a win vs. BAL (12/9)... Started and registered six tackles (four solo) in a win at CLE (12/16)... Started and had five solo tackles in a win at PHI (12/23)... Started and had three tackles and three passes defensed and was given a game ball by NBC's Sunday Night Football for his role in a division-clinching win vs. DAL (12/30)... Started and had six tackles (two solo) in the NFC Wild Card Round vs. SEA (1/6).

2011 (REDSKINS)

Named a defensive captain for the second consecutive season... Named NFC Defensive Player of the Week for his performance in Week 12... Started all 16 games... Totaled 111 tackles (75 solo), three interceptions, one forced fumble and 16 passes defensed... Started vs. NYG (9/11) and recorded eight tackles (four solo) and one pass defensed... Started vs. ARI (9/18) and finished with six tackles (four solo) and one pass defensed... Started at DAL (9/26) and recorded six tackles (six solo)... Started at STL (10/2) and recorded six tackles (five solo) and two passes defensed... Started at left corner vs. PHI (10/16) and recorded five tackles (three solo) and one interception... Started at CAR (10/23) and recorded five tackles (four solo) and one pass defensed... Started at BUF (10/30) and recorded seven tackles (six solo)... Started vs. SF (11/6) and recorded 13 tackles (eight solo) and one forced fumble... Started at MIA (11/13) and recorded eight tackles (four solo) and one pass defensed... Started vs. DAL (11/20) and recorded eleven tackles (nine solo)... Started at SEA (11/27) and recorded seven tackles (two solo), seven passes defensed and one interception, a performance that earned him recognition as the NFC Defensive Player of the Week... Started vs. NYJ (12/4) and recorded seven tackles (six solo) and one pass defensed ... Started vs. NE (12/11) and recorded nine tackles (six solo)... Started at NYG (12/18) and recorded seven tackles (five solo), two passes defensed and one interception... Started vs. MIN (12/24) and recorded two tackles (two solo) and one pass defensed... Started at PHI (1/1/12) and recorded three tackles (two solo) and two passes defensed.

2010 (REDSKINS)

Named a defensive captain... Earned his first trip to the Pro Bowl as a member of the Washington Redskins, where he won MVP honors... Named NFC Defensive Player of the Week for his performance in Week 7... Started all 16 games and led all Redskins with six interceptions, which tied him for fifth in the NFL and tied his career high... Also finished third on the team in tackles, with 112 (79 solo)... Totaled two forced fumbles, two fumble recoveries

and 16 passes defensed ... Finished tied for first in the NFL in takeaways (8) ... Started vs. DAL (9/12) and registered 12 tackles (10 solo), including one tackle for a loss, two passes defensed, one forced fumble and a fumble recovery, which he returned 32 yards for a touchdown. The fumble recovery for a touchdown, which came after he stripped the ball from running back Tashard Choice, was the first of Hall's career and also accounted for the only touchdown scored by the Redskins... Opened the game and led his position group with 13 tackles (nine solo) vs. HOU (9/19)... Started at STL (9/26) and led all Redskins cornerbacks with nine tackles (six solo). Also had a pass defensed ... Opened the game at PHI (10/3) and registered seven tackles (three solo), one pass defensed and an interception. His interception came in the endzone in the final play of regulation to clinch the Washington victory. Helped limit receivers DeSean Jackson and Jeremy Maclin to a combined four catches for 34 yards and no touchdowns... Had 12 tackles (eight solo) vs. GB (10/10)... Totaled seven tackles (four solo) vs. IND (10/17)... Started at CHI (10/24). Tied an NFL record by intercepting four passes, one of which he returned 92 yards for a touchdown. Became 19th NFL player and third Redskin to record four interceptions in the same game. He is the first NFL player to do so since Denver's Deltha O'Neal on Oct. 7, 2001. Sammy Baugh (11/14/43 vs. Detroit) and Dan Sandifer (10/31/48 vs. Boston) were the other Redskins to do so. Hall's 92-yard interception return for a touchdown was the longest of his career and tied for the third-longest in Redskins history. Coupled with his 32-yard fumble return for a touchdown in Week 1 against DAL, Hall became the first Redskins defender to score two defensive touchdowns in the same season since Andre Collins in 1994. It was his third career interception for a touchdown and his sixth career defensive return for a touchdown. Also had nine tackles (seven solo) and four passes defensed. Helped hold quarterback Jay Cutler to a 54.3 passer rating. Was named NFC Defensive Player of the Week for his performance. His jersey from the game is now displayed in the Pro Football Hall of Fame... Started at DET (10/31). Had six tackles (four solo), two passes defensed and one interception. The interception gave him six on the season, matching a career high and are the most by a Redskin since Matt Stevens had six in 1999 ... Had eight tackles (five solo) and one pass defensed vs. PHI (11/15)... Started at TEN (11/21)... Opened the game vs. MIN (11/28). Totaled four tackles (four solo) while helping hold quarterback Brett Favre to just 172 passing yards and no touchdowns. Part of a defense which held the Vikings to 299 total yards ... Totaled two tackles (two solo) and helped hold quarterback Eli Manning to 161 yards and a 62.2 passer rating at NYG (12/5)... Started vs. TB (12/12). Had four tackles (three solo) and two passes defensed. Forced and recovered a fumble from Buccaneers running back LeGarrette Blount, which led to the Redskins first touchdown of the day... Had three tackles (three solo) at DAL (12/19)... Started at JAX (12/26). Led all cornerbacks with six tackles (two solo)... Totaled eight tackles (seven solo) and two passes defensed vs. NYG (1/2).

2009 (REDSKINS)

Played in 13 games with 12 starts, declared inactive for three games with a knee sprain (at PHI, 11/29; vs. NO, 12/6; and at OAK, 12/13)... Led the Redskins with four interceptions... Also totaled 64 tackles (44 solo), nine passes defensed and one fumble recovery... Had 10 tackles (seven solo) at CAR (10/11) and intercepted his third pass of the season off quarterback Jake Delhomme leading to running back Clinton Portis' first rushing touchdown of the season... Notched four tackles (three solo) and an interception vs. DEN (11/15)... Sustained a knee sprain against at DAL (11/23) after recovering his first fumble of the season, but returned to total nine tackles.

2008 (RAIDERS/REDSKINS)

Started in eight games with the Oakland Raiders and played in seven games with four starts for the Redskins... Tied for sixth in the NFL in interceptions (5) and fifth in passes defensed (21) in 2008 with Oakland and Washington... Tallied 49 tackles, three interceptions, 13 passes defensed, one fumble recovery, one forced fumble and a half-sack as a member of the Raiders... Released by the Raiders on November 5... Signed with the Redskins on Nov. 8... Totaled 27 tackles (21 solo), two interceptions, eight passes defensed and one fumble recovery with the Redskins... Made his Redskins debut at

HALL

DAL (11/16) and had three tackles and intercepted Dallas quarterback Tony Romo... Made his first start with the Redskins at BAL (12/7) and had four tackles, one pass defensed, one fumble recovery (returned for 10 yards) and one special teams stop.

2007 (FALCONS)

Tallied a career-high 71 tackles to go along with five interceptions for 80 yards, 16 passes defensed, one fumble recovery, one fumble forced and a touchdown... Posted one tackle, one pass defensed and one interception (19 yards) at MIN (9/9); the interception marked the 13th of his career and second on opening day (9/12/05 vs. PHI)... Recorded one tackle, one fumble recovery (56 yards – in the first quarter for a touchdown) and one pass defensed at TEN (10/7)... Amassed a career high 11 tackles and tied a career high with four passes defensed in addition to recording one interception (33 yards) vs. NYG (10/15).

2006 (FALCONS)

Earned second consecutive Pro Bowl nod after tallying 56 tackles, a teamhigh four interceptions, one fumble recovery and a career-high 16 passes defensed... According to STATS Inc., less than half (48.7 percent) of the passes thrown his direction were completed... Had two tackles, one interception and two passes defensed against ARI (10/1); his interception was returned 37 yards for a touchdown... Had a then-career-best two interceptions vs. TB (9/17).

2005 (FALCONS)

Started 15 games and led the team with a career-high six interceptions... Also tallied 68 tackles, 10 passes defensed, two fumble recoveries, one forced fumble and one touchdown on the way to his first Pro Bowl selection... Registered eight punt returns for 82 yards and two kickoff returns for 45 yards... Matched up against WR Terrell Owens in the season opener and posted four tackles and one interception as he kept the Pro Bowl receiver out of the end zone before a nationally televised audience on ABC's "Monday Night Football" vs. PHI (9/12).

2004 (FALCONS)

Saw action in 10 games with nine starts after missing the first six games of the season with a hip injury suffered in the preseason... Registered 37 tackles, two interceptions, one forced fumble, six passes defensed and a half-sack; also returned one kickoff for 48 yards... Tied for second on the team with eight passes defensed and third with two interceptions... Posted first career interception vs. NO (11/28).

COLLEGE

Recorded 190 tackles, 20 passes defensed, eight interceptions, two forced fumbles, one fumble recovery and seven receptions for 86 yards with one touchdown in his three-year career at Virginia Tech... Returned 56 punts for 839 yards and five touchdowns... His five punt returns for touchdowns rank second in Big East Conference history to current teammate Santana Moss (6, Miami)... All-America first-team selection as a punt returner as a junior... Semi-finalist for the Jim Thorpe Award, given to the nation's top defensive back, as he ranked sixth on the team with a career high 93 tackles... Tallied 56 tackles, 12 passes defensed, four interceptions and one forced fumble in 10 starts as a sophomore... Registered 42 tackles and three interceptions as a freshman.

PERSONAL

Lettered in basketball, football and track at Deep Creek H.S. in Chesapeake, Va... Rushed for more than 1,300 yards and 30 touchdowns as a senior... First team all-state selection as a defensive back and kick returner as he intercepted nine passes and posted more than 100 tackles... Averaged 9.8 yards per carry as a junior and added seven picks... Placed sixth at the junior nationals in the 60-meter dash as a junior... Majored in secondary education... Served as an NFL Network analyst during the 2015 Scouting Combine... Married with six children: Tyrel (13), Mya (9), TaLia (8), Bre (5), and twins, Jaden and DJ (3)... Has participated in several community events during his time in Washington, among them the CareFirst Legislative Reception, Coca-Cola's Get the Ball Rolling Flag Football Experience, Darrell Green's annual Christmas With The Redskins event, the team's 80th Anniversary Thank You Tour throughout Virginia, Maryland and Washington, D.C. in 2012, numerous PLAY 60 events, the Brian Mitchell Youth Football Camp, Macy's Redskins Coat Giveaway Event, London's Bridge Holiday events and more.

	YEAR-BY-YEAR STATS											
DEFENSE												
Year	Team	G	GS	Tack	Solo	Sack	INT	PD				
2004	Atl	10	9	36	30	0.5	2	6				
2005	Atl	15	15	66	59	0	6	10				
2006	Atl	16	16	58	51	0	4	16				
2007	Atl	16	15	70	63	0	5	16				
2008	Oak/Was	15	12	74	63	0.5	5	21				
2009	Was	13	12	58	46	0	4	9				
2010	Was	16	16	95	65	0	6	16				
2011	Was	16	16	90	65	0	3	16				
2012	Was	16	16	90	64	1	4	14				
2013	Was	16	16	78	57	0	4	13				
2014	Was	3	3	16	12	0	0	0				
2015	Was	10	7	45	36	0	0	2				
Caree	r	162	153	776	611	2	43	139				

*Tackle stats according to STATS, LLC

KICK RETURN

MON	NLIUNI					
Year	Team	KR	Yds	Avg	Lg	TD
2004	Atl	1	48	48	48	0
2005	Atl	2	45	22.5	23	0
2007	Atl	0	0	-	-	0
2009	Was	0	0	-	-	0
2012	Was	1	43	43	43	0
Career		4	136	34	48	0
PUNT	FRETURN					
Year	Team	PR	Yds	Avg	Lg	TD
2004	Atl	0	0	-	-	0
2005	Atl	8	82	10.3	27	0
2007	Atl	5	41	8.2	16	0
2009	Was	2	-2	-1	0	0
2012	Was	1	0	0	0	0
2012	vvas	1	0	0	0	0
Caree		16	121	7.6	27	0

ADDITIONAL

Fumbles Forced-Recovered: 1-0 in 2004, 1-3 in 2005, 0-1 in 2006, 1-1 in 2007, 0-2 in 2008, 0-1 in 2009, 2-2 in 2010, 1-0 in 2011, 0-1 in 2012, 1-1 in 2013, 2-2 in 2014, 1-1 in 2015

INT Touchdowns: 1 in 2004, 1 in 2006, 1 in 2010, 2 in 2013 **FR Touchdowns:** 1 in 2005, 1 in 2007, 1 in 2010, 1 in 2013, 1 in 2015

CAREER HIGHS

SINGLE-GAME Total Tackles: Solo Tackles: Interceptions: Passes Defensed: Forced Fumbles: Fumble Recoveries:

13, vs. Houston (09/19/10) 11, vs. NY Giants (10/15/07) 4, at Chicago (10/24/10) 5, at Seattle (11/27/11) 1, 11 times, last at Philadelphia (12/26/15) 2, vs. New Orleans (12/12/05)



JE'RON HAMM

Tight End 6-3 | 236 DOB: 6/15/92



1st NFL Season Louisiana-Monroe Leesville (La.) H.S.

MILESTONES

NFL debut: 12/7/15 (vs. DAL)

TRANSACTIONS

Originally entered the NFL with the New Orleans Saints as a college free agent on May 12, 2014... Waived by the Saints on August 21, 2014... Signed to the Washington Redskins' practice squad on September 9, 2014... Waived on September 5, 2015... Signed to the Redskins' practice squad on September 6, 2015... Signed to the Redskins' active roster from the practice squad on November 23, 2015.

YEAR-BY-YEAR

2015 (REDSKINS)

Spent the offseason with the Redskins before being waived during final cuts... Re-signed to the team's practice squad a day later... Spent Weeks 1-12 on the team's practice squad before signing to the active roster on Nov. 23... Inactive vs. NYG (11/29)... Made NFL debut on offense and special teams vs. DAL (12/7)... Inactive at CHI (12/13), vs. BUF (12/20) and at PHI (12/26).

2014 (SAINTS/REDSKINS)

Signed with the Saints on May 12 but was waived on Aug. 21... Signed to the Redskins' practice squad in Week 2.

COLLEGE

Appeared in 46 career games for Louisiana-Monroe from 2010-13, recording 111 career receptions for 1,587 yards and 10 touchdowns... As a senior in 2013, finished season with 24 receptions for 304 yards (12.7 avg.) and two touchdowns... As a junior in 2012, named All-Sun Belt honorable mention after recording 62 receptions for 915 yards (14.8 avg.) and six touchdowns... Caught 17 passes for 257 yards and a touchdown as a sophomore in 2011... Recorded eight receptions for 111 yards with one touchdown as a freshman in 2010.

PERSONAL

Attended Leesville (La.) H.S., where he earned All-District first-team honors as a senior... Earned All-Vernon Parish first team and All-Central Louisiana honors after setting single-season school records with 750 receiving yards and eight touchdowns as a senior... Also lettered in basketball.... Son of Ronald and Sonya Hamm, both of whom are pastors... Welcomed and distributed toys for 1,100 children at the team's annual Skins Santa Shoppe in 2014... Full name: Je'Ron Marquis Hamm... Born June 15, 1992 in Sulzbach-Rosenburg, Germany.

YEAR-BY-YEAR STATS

RECEIVING											
Year	Team	GP	GS	No	Yds	Avg	Lg	TD			
2015	Was	1	0	0	0	0	0	0			
Caree	r	1	0	0	0	0	0	0			



JASON HATCHER

Defensive End 6-6 | 299 DOB: 7/13/82

10th NFL Season Grambling State Jena (La.) H.S.

HONOR ROLL

Pro Bowl selection (2013 season)

MILESTONES

NFL debut: 9/10/06 (at JAX)... First NFL start: 9/26/10 (at HOU)... Redskins debut: 9/7/14 (at HOU)... First sack: 9/17/06 (vs. WAS, half sack of Mark Brunell)... First full sack: 11/23/06 (vs. TB, Bruce Gradkowski)... First multi-sack game: 9/18/11 (at SF, 2)... First INT: 11/6/11 (vs. SEA, Tarvaris Jackson)... First FF: 10/21/07 (vs. MIN, Adrian Peterson)... First FR: 10/14/07 (vs. NE, Tom Brady, returned 29 yards for touchdown)

TRANSACTIONS

Selected by the Dallas Cowboys in the third round (92nd overall) of the 2006 NFL Draft... Signed a contract extension with the Cowboys on August 3, 2011... Signed with the Washington Redskins as an unrestricted free agent on March 14, 2014.

PRO

Joined the Redskins in March 2014 as one of the Redskins' most high-profile acquisitions in free agency... Former rotational defensive lineman who turned into one of the NFC East's most disruptive men in the trenches... Signed in Washington following a Pro Bowl season in 2013 in which he led Dallas with a career-high 11 sacks, including eight against divisional opponents... Entered 2015 having previously appeared in 132 career regular season games with 55 starts... As a Cowboy from 2006-13, compiled 205 tackles (143 solo), 27.0 sacks, seven passes defensed, four forced fumbles, four fumbles recovered and one interception.

YEAR-BY-YEAR

2015 (REDSKINS)

Registered four tackles (three solo) including the team's first sack of the season vs. MIA (9/13)... Recorded an assisted tackle in win vs. STL (9/20)... Contributed on defense and special teams at NYG (9/24) and vs. PHI (10/4)... Posted three solo tackles at ATL (10/11)... Made a solo tackle at NYJ (10/18)... Contributed three tackles (two solo, one for loss) in the largest comeback win (24 points) in team history vs. TB (10/25)... Added a quarterback hit at NE (11/8)... Recorded two tackles (one solo) in a win vs. NO (11/15)... Played on defense and special teams at CAR (11/22)... Recorded a solo tackle in a win vs. NYG (11/29)... Posted two solo tackles and a forced fumble vs. DAL (12/7)... Contributed on defense and special teams in a win at CHI (12/13)... Registered three solo tackles including a nine-yard sack in a win vs. BUF (12/20)... Contributed defensively in a division-clinching win at PHI (12/26).

2014 (REDSKINS)

Started all 13 games in which he appeared in his debut season in Washington, adding 25 tackles (15 solo), 5.5 sacks and a fumble recovery... Made his Redskins debut at HOU (9/7), starting and compiling five tackles (four solo) with a pass defensed... Started and notched 2.5 sacks among the Redskins' team-record-tying 10 sacks vs. JAX (9/14)... Started at PHI (9/21) and made two solo tackles... Contributed a solo tackle in a start vs. NYG (9/25)... Started and added four assisted tackles vs. SEA (10/6)... Recorded an assisted tackle (a half-sack) in a start at ARI (10/12)... Started vs. TEN (10/19) and notched two tackles (one solo)... Started and contributed defensively to an overtime win in his return to DAL (10/27)... Made two solo tackles and contributed his fourth sack of the season in a start at MIN (11/2)... Started and recorded a solo tackle vs. TB (11/16)... Started and recorded a sack among his three solo tackles at SF (11/23)... Started and recorded his first fumble recovery as a member of the Redskins at IND (11/30)... Started and made one assisted tackle — a half-sack — vs. STL (12/7)... Inactive at NYG (12/14) and vs. PHI (12/20)... Placed on Reserve/Injured list in Week 17.

2013 (COWBOYS)

Started all 15 games in which he played at defensive tackle... Posted a careerhigh 11 sacks, smashing his previous career high of 4.5 set in 2011... Became the first Cowboy other than DeMarcus Ware to lead Dallas in sacks alone since Greg Ellis in 2004... Posted eight sacks in NFC East play, tied with St. Louis' Robert Quinn for the second-most sacks against divisional opponents in the NFL... Finished with three tackles, three pressures and one sack vs. NYG (9/8)... Tied for third on the team with six tackles at KC (9/15) while adding one sack, one tackle for loss, two pressures and one pass breakup... Posted two tackles, three pressures and one sack - his third consecutive game with a sack, the longest streak of his career - vs. STL (9/22) as part of a defense that yielded the Rams only 18 total yards in the first half... Finished with five tackles, one tackle for loss, two pressures and two pass breakups at SD (9/29)... Had four tackles and one pressure vs. DEN (10/6)... Finished with four tackles, one tackle for loss, two pressures, two sacks and a forced fumble vs. WAS (10/13)... Had seven tackles, one sack and four pressures as the defense held LeSean McCoy to 55 yards on 18 carries at PHI (10/20)... Recorded three tackles, two pressures and the lone sack for the team at DET (10/27)... Posted three tackles and one tackle for loss vs. MIN (11/3) before suffering a neck stinger early in the fourth quarter... Inactive at NO (11/10) with a neck strain... Had two tackles, two pressures and two sacks at NYG (11/24)... Finished with one tackle, one tackle for loss, and two pressures vs. OAK (11/28)... Posted two tackles and one pressure at CHI (12/9)... Had two tackles and a hurry vs. GB (12/15)... Made two tackles at WAS (12/22)... Registered his third multi-sack game of the season, dropping Nick Foles twice among his four tackles vs. PHI (12/29). Forced a fumble on a third quarter sack of Foles.

2012 (COWBOYS)

Started all 16 games for the first time in his career and finished fifth on the squad with a career-high 77 tackles. Was third with 4.0 sacks and 25 pressures and fourth with a career-high tying three tackles for losses... Had four tackles, one sack and two pressures in the opening win at NYG (9/5)... Finished the game at SEA (9/16) with seven tackles... Added five tackles and a pair of pressures in the home-opening win over TB (9/23)... Had five tackles against CHI (10/1), three with two pressures and a half sack at CAR (10/21) and five with two pressures against NYG (10/28) ... Posted three tackles, one for a loss and led the team with a season-best three pressures at ATL (11/4)... Was in on two tackles, had three pressures and recovered a fumble in the end zone for a touchdown in the win at PHI (11/11)... Had a career-best eight tackles, one pressure and a half sack split with Ware against CLE (11/18)... Added a sack, one pressure and six tackles on Thanksgiving Day against WAS (11/22)... Posted four tackles, two pressures and a sack in the come-frombehind win at CIN (12/9)... Had five tackles, a pass breakup and a pressure in the overtime win against PIT (12/16) before adding seven tackles, two for losses, three pressures and a breakup against NO (12/23)... Tied his career-

HATCHER



high with eight tackles with one pressure in the season finale at WAS (12/30).

2011 (COWBOYS)

Started 10 of the 13 games he played and notched 36 tackles with three for losses while setting a career best with 4.5 sacks and intercepting his first career pass... His 4.5 sacks were third on the team... Started in place of Marcus Spears in the season opener at NYJ (9/11) and recorded four tackles, one tackle for a loss and one pressure... Started once again in the overtime win at SF (9/18) and had four tackles, one pressure and a pair of sacks - his first multi-sack game... Had one tackle in the home-opening win over WAS (9/26) before a calf injury sidelined him in the second quarter... Returned to the field at PHI (10/30) and had four tackles... In the win over SEA (11/6), intercepted his first career pass while adding a tackle, one tackle for a loss and a pass breakup... In the win over WAS (11/20), had two tackles, a sack, a tackle for a loss and three pressures... Had four tackles, two pressures and a sack at ARI (12/4)... Closed out the season at NYG (1/1/12) with a season-high six tackles, one pressure and a split-sack.

2010 (COWBOYS)

Played in 13 games with one start, totaling 17 tackles, a sack and two quarterback pressures while missing three games due to injury (groin)... Logged a season-high four tackles at WAS (9/12) in the season opener... Made his first career start at HOU (9/26) as the team opened in its nickel package, but did not record any statistics... Suffered a groin injury against NYG (10/25) in the second quarter and did not return... Missed the next three games against JAX (10/31), at GB (11/7) and at NYG (11/14) due to the injury... Returned to action against DET (11/21) and tied his season-best with four tackles along with one pressure, a sack and a fumble recovery.

2009 (COWBOYS)

In 16 games played, totaled 29 tackles, one sack, a career-high 27 quarterback pressures - fifth on the team - and a pass breakup... Opened the season at TB (9/13) with two tackles, one pass breakup and tied for the team lead with three quarterback pressures... Recorded two tackles and recovered a fumble against CAR (9/28)... Played in his 50th career game at DEN (10/4) and notched two tackles... Registered season-highs in tackles (four) and quarterback pressures (four) against OAK (11/26)... Notched his lone sack of the season against PHI (1/3).

2008 (COWBOYS)

Registered career-highs in tackles (36) along with 15 quarterback pressures, one sack, a tackle for loss and a pass breakup while playing in all 16 contests... Posted a season-high five tackles at STL (10/19)... Recorded his lone sack of the season at PIT (12/7) and notched a season-high tying five tackles.

2007 (COWBOYS)

Played in all 16 games in the defensive line rotation recording 35 tackles, 2.0 sacks, three tackles for a loss, nine quarterback pressures and one forced fumble... Recorded his first sack of the season at BUF (10/8) along with three tackles, two pressures and a tackle for loss... Had his first career fumble recovery which he returned 27 yards for a touchdown following a Greg Ellis sack and forced a fumble of Tom Brady against NE (10/14). Also added one tackle for loss... Forced a fumble that was recovered by Bradie James that led to a field goal against MIN (10/21). Also had two tackles... Recorded a season-high and career-best seven tackles and one sack at WAS (12/30).

2006 (COWBOYS)

Played in 14 games as a rookie, missing two with an ankle sprain, and recorded 13 tackles, 2.5 sacks, one tackle for a loss and seven quarterback pressures... In his NFL debut at JAX (9/10), played mainly on third downs on the defensive line... Split a sack on the final play of the game against WAS (9/17) and added two quarterback pressures... Suffered a sprained ankle in the first half against HOU (10/15) causing him to miss the next two games... Recorded two quarterback pressures against IND (11/19) and helped limit the Colts to a season low 14 points... Had his first solo sack - a 10-yard takedown of Bruce Gradkowski - and two tackles against TB (11/23)... Posted a second quarter sack of Michael Vick on third down and added two tackles at ATL (12/16)... Against PHI (12/25) had a season-high three tackles... In his postseason debut at SEA (1/6) recorded one quarterback pressure.

COLLEGE

Finished his career at Grambling with 111 tackles, 31.5 tackles for a loss, and 18.5 sacks... Also had three passes defensed, 14 quarterback pressures and three blocked kicks... Recorded 65 tackles, including a season-high eight stops in three different games during his senior year... Played his first full season at defensive end as a junior and finished the year with 33 tackles, 10 tackles for a loss and 5.0 sacks... Also blocked two kicks and broke up one pass... As a sophomore, started at tight end and caught one pass for 14 yards and a two-point conversion before moving to defensive end midway through the year... Finished the season with 13 tackles, 3.0 sacks and one pass break-up... Granted a medical redshirt after rupturing his right anterior cruciate ligament in 2002... Ineligible as a true freshman (NCAA academic requirements).

PERSONAL

Attended Jena (La.) H.S., where he lettered in football and basketball... As a senior, helped his team go 10-3 and earned all-state honors after catching 28 passes for 1,028 yards as a tight end... Majored in physical education at Grambling and hopes to become a head football coach... He and his wife, Natasha, have two sons, DiCarlos and Jason, Jr., and a daughter, Tamia.

YEAR-BY-YEAR STATS

DEFENSE											
Year	Team	G	GS	Tack	Solo	Sack	PD	FF	FR		
2006	Dal	14	0	15	11	2.5	0	0	0		
2007	Dal	16	0	27	22	2	0	1	1		
2008	Dal	16	0	17	11	1	0	0	0		
2009	Dal	16	0	13	9	1	1	0	1		
2010	Dal	13	1	13	9	1	0	0	1		
2011	Dal	13	10	28	20	4.5	2	1	0		
2012	Dal	16	16	51	27	4	1	0	1		
2013	Dal	15	15	41	34	11	3	2	0		
2014	Was	13	13	25	15	5.5	1	0	1		
2015	Was	15	14	20	16	2	1	1	0		
Caree	r	147	69	250	174	34.5	9	5	5		

*Tackle stats according to STATS, LLC

POSTSEASON

Year	Team	G	GS	Tack	Solo	Sack	PD	FF	FR
2006	Dal	1	0	0	0	0	0	0	0
2007	Dal	1	0	2	1	0	0	0	0
2009	Dal	2	0	0	0	0	0	0	0
Caree	r	4	0	2	1	0	0	0	0

ADDITIONAL

Interceptions: 1 in 2011; FR Touchdowns: 1 in 2007, 1 in 2012

CAREER HIGHS

SINGLE-GAMETotal Tackles:7, twice, last time vs. Washington (12/30/12)Solo Tackles:6, twice, last time vs. Kansas City (09/15/13)Sacks:2, four times, last vs. Philadelphia (12/29/13)Interceptions:1, vs. Seattle (11/06/11)Forced Fumbles:1, five times, last vs. Dallas (12/07/15)Fumble Recoveries:1, five times, last at Indianapolis (11/30/14)

2015 WASHINGTON REDSKINS MEDIA GUIDE



Dustin Hopkins

Kicker 6-2 | 193 DOB: 10/1/90



MILESTONES

NFL debut: 9/20/15 (vs. STL)... Redskins debut: 9/20/15 (vs. STL)... First FG: 9/20/15 (vs. STL, 46 yards).

TRANSACTIONS

Selected by the Buffalo Bills in the sixth round (177th overall) of the 2013 NFL Draft... Waived by the Bills on August 25, 2014... Signed to the New Orleans Saints' practice squad on December 17, 2014... Waived by the Saints on September 5, 2015... Signed with the Washington Redskins on September 14, 2015.

YEAR-BY-YEAR

2015 (SAINTS/REDSKINS)

Spent the offseason with the Saints before being waived during final cuts... Signed with the Redskins in Week 2... Made NFL debut in win vs. STL (9/20), converting a 46-yard field goal and three PATs... Went 2-for-2 on field goal attempts at NYG (9/24), converting from 44 and 37 yards... Made a career-high three field goals in a 3-for-3 performance vs. PHI (10/4), also converting on two PATs... Went 2-for-3 on field goals at ATL (10/11), including a then-career-long 52-yarder with no time remaining to force overtime. Became the first Redskins kicker to force overtime with a gametying field goal in the final minute of regulation since John Hall vs. the New York Giants on Sept. 21, 2003... Recorded a career-long 54-yard field goal at NYJ (10/18), the longest Redskins field goal since Graham Gano's teamrecord 59-yard field goal on Nov. 6, 2011. Became the first Redskins kicker to record a field goal of 50 yards or more in consecutive games since John Hall in Weeks 5-6 of the 2003 season... Converted a 35-yard field goal and also kicked the NFL's first successful onside kick of the season in the largest comeback win (24 points) in team history vs. TB (10/25)... Hit a 23-yard field goal at NE (11/8)... Converted a career-high four field goals on four attempts against his former team vs. NO (11/15), pushing his career-best streak of consecutive made field goals to 10... Was 2-for-2 on PATs at CAR (11/22)... Went 2-for-3 on field goals and 2-for-2 on PATs in a win vs. NYG (11/29)... Converted three-of-four field goal attempts vs. DAL (12/7)... Converted his only field goal attempt — a 47-yarder into the wind at Solider Field — early in the fourth quarter in a three-point win at CHI (12/13)... Went 5-for-5 on PATs in a win vs. BUF (12/20)... Converted a 28-yard field goal and went 4-for-5 on PATs in a division-clinching win at PHI (12/26). Exceeded the 100-point mark for the season during the game, posting the 25th 100-point season in team history.

2014 (BILLS/SAINTS)

Signed to the Saints' practice squad on Dec. 17 after spending the offseason with the Bills.

2013 (BILLS)

Inactive for each of the first five games with a groin injury before being placed on Injured Reserve on Oct. 7.


COLLEGE

Played collegiately at Florida State, setting a new NCAA career scoring record for kickers (466 points) during a storied four-year career... Also established new NCAA, ACC and Florida State records with 88 career field goals... His 88th career field goal in the Orange Bowl over Northern Illinois pushed him past Georgia's Billy Bennett (87, 2000-03)... Kicked at least one field goal in 46 career games to set the all-time NCAA record... AP All-American (Second Team) as a senior when he posted 140 points to set a new conference all-time single season scoring mark, as he made 25-of-30 field goal attempts... As a junior in 2011, converted 22-of-27 field goal attempts and was a first-team All-ACC selection.

PERSONAL

Attended Clear Lake H.S. in Houston, where he was a two-time Texas 5A All-State selection and USA Today first-team All-American as a senior... Participated in the Under Armour All-America game... Also started in the secondary for Clear Lake... Boasted better than a 4.0 weighted GPA... Son of Jim and Karen Hopkins... Born Oct. 1, 1990.

YEAR-BY-YEAR STATS											
KICKING											
Year	Team	G	FG	Pct.	Lg	PAT	Pct.	Pts.			
2015	Was	14	23/26	88.5	54	35/36	97.2	104			
Caree	r	14	23/26	88.5	54	35/36	97.2	104			
-	OFFS			_							
Year	Team	KO	TB	Pct	Yds	Avg					
2015	Was	69	47	68.1	4437	64.3					
Caree	r	69	47	68.1	4437	64.3					
Game-Winning FGs: None Career-Best Streak: 10 (Weeks 5-11, 2015)											



DESEAN JACKSON

WIDE RECEIVER 5-10 | 178 DOB: 12/1/86

8th NFL Season California Long Beach (Calif.) Polytechnic H.S.

HONOR ROLL

Three-time Pro Bowler (2009, 2010, 2013 seasons) The Sporting News All-Pro First Team (2009) Associated Press All-Pro Second Team (2009)

MILESTONES

NFL debut: 9/7/08 (vs. STL)... First NFL start: 9/7/08 (vs. STL)... Redskins debut: 9/7/14 (at HOU)... 100th NFL game: 12/14/14 (at NYG)... First reception: 9/7/08 (vs. STL, 47 yards from Donovan McNabb)... First receiving TD: 9/28/08 (at CHI, 22 yards from Donovan McNabb)... First multi-receiving TD game: 10/13/13 (at TB, 2)... First 100-yard receiving game: 19/7/08 (vs. STL, 106 yards)... First 150-yard receiving game: 12/13/09 (at NYG, 178 yards)... First 200-yard receiving game: 12/12/10 (at DAL, 210 yards)... First rushing attempt: 9/21/08 (vs. PIT, one yard)... First rushing touchdown: 11/9/08 (vs. NYG, nine yards)... First punt return: 9/7/08 (eight yards)... First punt return touchdown: 10/5/08 (68 yards)... First kick return: 9/21/08 (vs. PIT, 12 yards)

TRANSACTIONS

Selected by the Philadelphia Eagles in the second round (49th overall) of the 2008 NFL Draft... Designated Eagles' franchise player on March 1, 2012... Re-signed with the Eagles on March 14, 2012... Released by the Eagles on March 28, 2014... Signed with the Washington Redskins on April 2, 2014.

PRO

Driven competitor who is one of the league's most explosive playmakers... Three-time Pro Bowler in 2009, 2010 and 2013 and became the first player in NFL history to earn a Pro Bowl berth at two positions in 2009... In his first season in Washington in 2014, averaged 20.9 yards per reception on 56 catches, becoming the first member of the Redskins to finish a season as the NFL leader in yards per reception since Henry Ellard in 1996... Joined the Redskins as a free agent in the 2014 offseason after having previously appeared in 87 regular season games with 86 starts... In his first six seasons with Philadephia, amassed 356 receptions for 6,117 yards (17.2 avg.) with 32 receiving touchdowns and 57 rushing attempts for 373 yards (6.5 avg.) and three rushing touchdowns. Also returned 131 punts for 1,294 yards (9.9 avg.) with four touchdowns and added 29 yards on four kick returns in that span... Became one of only two players in NFL history to have recorded a rushing touchdown, receiving touchdown and punt return touchdown in each of his first three seasons, joining Dick Todd, who accomplished the feat with the Redskins from 1939-41.

YEAR-BY-YEAR

2015 (REDSKINS)

Made 100th career start vs. MIA (9/13) but exited game early with a hamstring injury... Inactive in Weeks 2-7... Returned in Week 9 at NE (11/8), catching three passes for 15 yards... Caught two passes for 44 yards vs. NO (11/15)... Gained 87 yards on five receptions including a 56-yard touchdown at CAR (11/22)... Caught two receptions for 66 yards including a 63-yard touchdown in a win vs. NYG (11/29). Moved past Joey Galloway (22) into sole possession of fifth-most total touchdowns of 50 yards or more since the 1970 merger. Also tied Lance Alworth for fourth-most total touchdowns of 60 yards or more all-time... Gained 80 yards on six receptions vs. DAL (12/7), including a 28-yard touchdown in the final minute... Gained 43 yards on two receptions in a win at CHI (12/13)... Gained a season-high 153 receiving yards on six receptions including a 77-yard touchdown in a win vs. BUF (12/20). The touchdown was his 20th career total touchdown of 60 yards or longer, tying Pro Football Hall of Famer Bobby Mitchell for third-most in NFL history... Caught four passes for 40 yards in a division-clinching win at PHI (12/26).

2014 (REDSKINS)

Played in 15 games with 13 starts, leading the Redskins with 1,169 receiving yards on 56 receptions and a team-high six receiving touchdowns... Led NFL with 20.9 yards per catch, becoming the fourth player in team history to accomplish the feat (Henry Ellard in 1996, Jim Podoley in 1957 and Hugh Taylor in 1950)... Posted the ninth season in team history with at least 20.0 yards per reception, joining Hugh Taylor (1950, 1952, 1953), Charlie Brown (1982), Bill Anderson (1959), Bobby Mitchell (1963), Jim Podoley (1957) and Clint Didier (1986)... Became the fifth member of the Redskins to post 1,000 receiving yards in his first season in Washington (Bobby Mitchell in 1962, Henry Ellard in 1994, Laveranues Coles in 2003 and Santana Moss in 2005).. Became the first player in team history to post 1,100 receiving yards on fewer than 60 receptions and was the first NFL player to accomplish the feat since Vincent Jackson in 2011... Started in his Redskins debut at HOU (9/7), catching eight passes for 62 yards (7.8 avg.)... Started and caught one pass for 19 yards vs. JAX (9/14) before exiting with an injury... Started in his return to PHI (9/21) and posted a then-season-high 117 receiving yards on four receptions including an 81-yard bomb for a touchdown. The 100-yard receiving game was the 21st of his career and his first with the Redskins. Combined with Pierre Garçon to become the first two Redskins receivers to accumulate 100 receiving yards in the same game for the first time since Laveranues Coles (180) and Rod Gardner (118) accomplished the feat at Atlanta on Sept. 13, 2003... Caught one pass for nine yards vs. NYG (9/25)... Posted a season-high 157 receiving yards on five receptions with a 60-yard touchdown vs. SEA (10/6)... Started and caught three passes for 115 yards including a 64-yard touchdown at ARI (10/12). Was his 20th career total touchdown of 50 yards or more, passing teammate Santana Moss for sole possession of the 10th-most total touchdowns of 50-plus yards in the NFL since the 1970 merger, joining Jerry Rice, Randy Moss, Terrell Owens, Steve Smith, Joey Galloway, Ken Burrough, Devin Hester, Mel Gray and Stanley Morgan as the only players to score 20 total touchdowns of 50 yards or more since the merger. Became the first member of the Redskins to record three 50-plus-yard total touchdowns in a season since Santana Moss in 2008... Started vs. TEN (10/19), catching three passes for 49 yards (16.3 avg.) and drawing a fourth quarter pass interference call to set up Kai Forbath's gamewinning 22-yard field goal... Caught six passes for a game-high 136 yards in an overtime win vs. DAL (10/27)... Started and recorded a game-high 120 receiving yards on four receptions and caught one receiving touchdown at MIN (11/2). Became the first member of the Redskins to record five 100yard receiving games in the first nine games of a season since Pro Football Hall of Famer Bobby Mitchell in 1962. Recorded four 100-yard games in a five-game span for the first time in his career... Started and caught four passes for 35 yards and added a two-yard rush vs. TB (11/16)... Caught two passes for 39 yards at SF (11/23)... Started and recorded 84 yards and a touchdown on five receptions (16.8 avg.) at IND (11/30)... Inactive vs. STL (12/7)... Started and caught three passes for 15 yards and added a nine-yard



rush at NYG (12/14)... Recorded four receptions for 126 yards (31.5 avg.) in a win vs. his former team vs. PHI (12/20). Broke 1,000 yards on the season, becoming the fifth member of the Redskins to post 1,000 receiving yards in his first season in Washington (Bobby Mitchell in 1962, Henry Ellard in 1994, Laveranues Coles in 2003 and Santana Moss in 2005). Registered his sixth 100-yard receiving game, the fourth time a Redskins receiver has done so since 1960 (Bobby Mitchell, 7 in 1962 and 6 in 1963; Art Monk, 6 in 1985)... Caught two passes for 86 yards with a touchdown in a start vs. DAL (12/28) and became the first player in team history to post 1,100 receiving yards on fewer than 60 receptions in a single season. Scored on a 69-yard touchdown reception from Robert Griffin III, his fourth of the season of 50 yards or more, the most by a member since Santana Moss in 2005. The touchdown of 50-plus yards was Jackson's 21st of his career, tied with Ken Burrough and Devin Hester for the sixth-most total touchdowns of 50-plus yards in the NFL since the 1970 merger.

2013 (EAGLES)

Earned Pro Bowl honors for the third time in his career after logging career highs in receptions (82), yards (1,332), touchdowns (9) and 100-yard games (five). Played in all 16 games, starting all 16 for the first time in his career... Ranked ninth in the NFL in both yardage and yards per catch (16.2)... Marked his third 1,000-yard season... His 82 catches were fourth-most in team history... Grabbed seven passes for 104 yards, including a 25-yard TD pass from Vick at WAS (9/9)... Snagged nine passes vs. SD (9/15) for 193 yards and a touchdown, tying Tommy McDonald (five) for the most 150+ yard receiving games in team history... Earned NFC Offensive Player of the Week honors with a seven-catch, 132-yard and one-touchdown performance at NYG (10/6)... Posted a career-high two TD receptions at TB (10/13), both from Nick Foles... Led team with 150 yards on five catches at OAK (11/3), including a 46-yard touchdown from Foles and a 59-yard grab to set up another touchdown... Grabbed a 55-yard touchdown pass from Foles at GB (11/10) after the ball deflected off the hands of two Packers defensive backs... Recorded a 19-yard touchdown reception from Foles vs. DET (12/8)... Recorded a career-high 10 catches for 195 yards and a touchdown at MIN (12/15).

2012 (EAGLES)

Played in 11 games, starting all 11... Caught 45 passes for 700 yards with two touchdowns... Recorded seven receptions for 114 yards, including a 49-yarder vs. BAL (9/16)... Hauled in six passes for 99 yds. vs. NYG (9/30), including a 19-yard touchdown... Snared a 77-yard touchdown pass from Michael Vick at NO (11/5) as part of a 100-yard night.

2011 (EAGLES)

Played in 15 games, starting all 15... Led the Eagles with 961 receiving yards and teamed with Jeremy Maclin and Brent Celek to become the first trio of Eagles to each post 800+ yards in team history... Posted 102 receiving yards on six catches at STL (9/11), including a six-yard touchdown from Vick... Racked up a season-high 171 yards on six catches vs. SF (10/2), including grabs of 61 and 45 yards from Vick... At NYG (11/20), set up a FG with a 32-yard catch from Vince Young, set up a touchdown with a 51-yard punt return, and set up the game-winning touchdown with a 10-yard catch and run from Young on 3rd-and-4... Hauled in a 34-yard touchdown pass from Vick at MIA (12/11)... 62-yard touchdown from Michael Vick vs. WAS (1/1) was his longest of the season, as he totaled four catches for 86 yards in the game.

2010 (EAGLES)

Started all 14 games in which he appeared... Led the Eagles with 1,056 receiving yards and led the NFL with a 22.5 yards per catch average... Grabbed a 45-yard touchdown pass from Vick at DET (9/19) as part of a 135-yard receiving day. Also caught a 53-yard bomb from Vick to set up another touchdown... Racked up 153 receiving yards (five catches) at JAX (9/26), including a 61-yard catch and run for a touchdown from Vick... Scored on a 31-yard rush and a 34-yard reception in the first quarter vs. ATL (10/17). Became the first WR to post a rushing and receiving touchdown in each of his first three NFL seasons since Jerry Rice (1985-87)... Piled up 109 receiving yards (seven catches) vs. IND (11/7), including a nine-yard touchdown and a 58-yard grab from Vick... Snagged an 88-yard touchdown from Vick on first play at WAS (11/15), the longest opening play from scrimmage in team history... Broke a fourth quarter tie in consecutive games at DAL (12/12) and at NYG (12/19).

2009 (EAGLES)

Played in 15 games, starting all 15... Averaged 52.8 yards per score in 2009, the highest in NFL history among players with at least 10 touchdowns in a season, breaking a record set by Chicago's Harlon Hill (50.6 in 1956)... Led the NFL with a 15.2 punt return average, the fourth-highest single-season average in team history. Also returned two punts for touchdowns, tying Brian Westbrook for the most by an Eagle in a season... His 18.6 yards per catch average finished second in the NFL among players with 30+ receptions... Posted a then-career high in receiving yards (1,156), fourth-most in the NFC... His nine touchdowns and 1,156 receiving yards were the highest totals by an Eagle since Terrell Owens' 14 touchdowns and 1,200 yards in 2004... Garnered five NFC honors in the regular season: NFC Special Teams POW at CAR (9/13) and at NYG (12/13), NFC Offensive POW at WAS (10/26) and NFC Special Teams POM in September and December... Had five 100-yard games in 2009... Garnered NFC Special Teams POM honors in December with a 14.4-yard punt return average and a 72-yard punt return for a touchdown at NYG (12/13)... Notched NFC Special Teams POM honors in Sept. with a 22.2 punt return average and an 85-yard punt return for a touchdown vs. CAR (9/13)... Earned NFC Special Teams POW honors at NYG (12/13) when he had a 72-yard punt return for a touchdown, his second of the season and the third of his career to set a new team record. Also had a 60-yard touchdown reception and posted a career-high 178 yards... Earned NFC Offensive POW honors at WAS (10/26) with a careerlong 67-yard rushing touchdown on the game's opening drive. Also caught a 57-yard touchdown pass from Donovan McNabb, becoming the second player in team history to have a rushing and receiving touchdown of 50+ yards in the same game (Bosh Pritchard vs. WAS on 10/23/49)... Earned NFC Special Teams POW honors for his performance at CAR (9/13) when he broke an 85-yard punt return for a touchdown, the second of his career and the second-longest in team history (Vai Sikahema, 87 yards on 11/22/92 at NYG). His 106 punt return yards that day was the 3rd-highest total in franchise history behind Vai Sikahema (111) and Reno Mahe (108).

2008 (EAGLES)

Played in all 16 games, starting 15... Led the team and finished second among all NFL rookie receivers in receptions (62) and receiving yards (912) in 2008... Scored touchdowns via rushing, receiving and punt return in 2008, becoming the 12th player in Eagles history to achieve that feat and the first since RB Brian Westbrook in 2003... Started in his NFL debut vs. STL (9/7) and recorded six catches for 106 yards - the second-highest total in team history for a rookie... Eclipsed the 100-yard receiving mark in each of his first two games (9/7 vs. STL., 9/15 at DAL), making him only the second player in NFL history to start a career with two consecutive 100-yard games (Eagles WR Don Looney, 1940)... Snagged his first-career touchdown, a 22-yarder from Donovan McNabb, to go along with five receptions for 71 yards at CHI (9/28)... Scored his first-career punt return touchdown on a 68-yard return in the first quarter vs. WAS (10/5)... Scored his firstcareer rushing touchdown on a nine-yard direct snap vs. NYG (11/9)... Recorded a 21.8-yard average on five punt returns, including returns of 62 and 30 yards in a playoff win in the NFC Wild Card Round at MIN (1/4). His 109 punt return yards were the most ever in an Eagles postseason game and his 62-yard return was the second-longest in Eagles postseason history... Scored his first-career postseason touchdown on a 62-yard pass from Donovan McNabb in the NFC Championship game at ARI (1/18).



COLLEGE

Played collegiately at California from 2005-07, appearing in 36 games with 34 starts... Recorded 162 career receptions for 2,423 yards (15.0 avg.) with 22 receiving touchdowns and added 24 rushing attempts for 199 yards (8.3 avg.) and one rushing touchdown. Also returned 38 career punts for 633 yards (16.7 avg.) with six touchdowns... As a junior in 2007, caught 65 passes for 762 yards (11.7 avg) and six touchdowns en route to first-team AFCA All-American honors. Added All-Pac-10 Conference second-team honors as a receiver and punt returner, gaining 132 yards and a TD on 11 carries (12.0 avg) and returning 12 punts for 129 yards (10.8 avg)... Captured the inaugural Randy Moss Award as the top return man in the nation and earned consensus All-American honors as a returner in 2006, leading the NCAA with an 18.2-yard average and school and league season-records with four touchdowns on 25 punt returns for a school-record 455 yards... Was named first-team All-Pac 10 Conference as a receiver and punt returner after starting all 13 games at receiver, hauling in 59 passes for a careerhigh 1,060 yards (18.0 avg) and nine touchdowns... As a true freshman in 2005, started 10 of 11 games at receiver, finishing with 38 catches for 601 yards (15.8 avg) and seven TDs.

PERSONAL

Attended Long Beach (Calif.) Polytechnic H.S, where he received the 2004 Glenn Davis Award from the Los Angeles Times as Southern California's Player of the Year... Registered 60 receptions for 1,075 yards and scored 15 total touchdowns as a senior in leading his team to a CIF Southern Section championship. Also played emergency defensive back in section title game against Los Alamitos H.S. and recorded two interceptions, including one he returned 68 yards for a touchdown... Earned U.S. Army All-American Bowl Most Valuable Player honors in San Antonio after he caught seven passes for 141 yards and passed for a 45-yard touchdown... Created The DeSean Jackson Foundation for Pancreatic Cancer in honor of his father, Bill, who passed away from pancreatic cancer in 2009. The foundation raises money and awareness and also works to improve the quality of life for patients and their immediate family members... In his first season in Washington in 2014, he hosted 50 children from Horton's Kids youth organization for Shop with a Jock event, spoke to Dogwood Elementary students about the importance of preventing bullying and participated in teammate Robert Griffin III's Friday Night Lights camp for 300 boys and girls at Anacostia (D.C.) High School... In 2011, when then-13-year-old Nadin Khoury made a brave appearance on "The View" to tell his story of being beaten by six older students to a national TV audience, Jackson made it a point to visit him on set and lift his spirits. Jackson regularly speaks with Nadin and took him to the ESPYs as a special guest... Graced the cover of EA Sports NCAA Football 2009... In 2011, took part in a Nike and Foot Locker TV ad along with NBA stars Amar'e Stoudemire and Chris Bosh. Also appeared with Ray Lewis, Shawne Merriman and Tony Gonzalez on a Funny or Die web show entitled "Field of Dreams2: NFL Lockout with Taylor Lautner"... In 2010, was joined by Dwight Howard, Chris Johnson, Tyson Gay, Maurice Greene and Shaquille O'Neal in a relay race on an episode of ABC's "Shaq Vs."... Majored in social welfare... Is the founder and CEO of Jaccpot Records and has five artists in that record label company as of the 2014 offseason... Has four older brothers who all played football in college — Byron (San Jose St.), Derrick (Idaho St.), Travis (Utah St.) and Jay (Santa Monica Junior College). Also has an older sister, Adreea... Born on Dec. 1, 1986.

YEAR-BY-YEAR STATS

RECE	IVING							
Year	Team	GP				vg	Lg	TD
2008		16				1.7	60	2
2009		15	15 6	52 11	156 18 056 22	3.6	71t	9
2010		14					91t	6
2011		15			61 16		62t	4
2012		11				5.6	77t	2
2013		16			332 16		61t	9
2014		15			169 20		81t	
2015		9		30 52	28 17 314 1 7	7.6	77t	4
Caree	r	111	108 4	142 78	314 17	7.7	91t	42
RUSH	IING							
	Team	Rush	n Yds	Avg	Lg	TD)	
2008	Phi	17	96	5.6				
2009	Phi	11	137	12.5	67t	1		
2010	Phi	16	104	6.5	31t	1		
2011	Phi	7	41	5.9	18	0		
2012	Phi	3	-7	-2.3	5	0		
2013	Phi	3	2	0.7	8	0		
2014	Was	4	7	1.8	9	0		
2015	Was	0	0	0	0	0		
		(1		< a		-		
Caree	r	61	380	6.2	67t	3		
		61	380	6.2	67t	3		
KICK	RETURN						,	
KICK	RETURN Team	61 KR 1	Yds	6.2 Avg 12)	
KICK Year	RETURN Team Phi	KR		Avg	Lg	TD	I	
KICK Year 2008	RETURN Team Phi Phi	KR 1	Yds 12	Avg 12	Lg 12	TD 0	,	
KICK Year 2008 2009	RETURN Team Phi Phi Phi	KR 1 1	Yds 12 0	Avg 12 0	Lg 12 0	TD 0 0	,	
KICK Year 2008 2009 2011	RETURN Team Phi Phi Phi Phi	KR 1 1 1	Yds 12 0 7	Avg 12 0 7	Lg 12 0 7	TD 0 0 0	,	
KICK Year 2008 2009 2011 2013	RETURN Team Phi Phi Phi Phi Was	KR 1 1 1 1	Yds 12 0 7 10	Avg 12 0 7 10	Lg 12 0 7 10	TD 0 0 0 0	,	
KICK Year 2008 2009 2011 2013 2015 Caree	RETURN Team Phi Phi Phi Phi Was r	KR 1 1 1 1 1	Yds 12 0 7 10 8	Avg 12 0 7 10 8.0	Lg 12 0 7 10 8	TD 0 0 0 0 0		
KICK Year 2008 2009 2011 2013 2015 Caree PUNT	RETURN Team Phi Phi Phi Phi Was r RETURN	KR 1 1 1 1 5	Yds 12 0 7 10 8 37	Avg 12 0 7 10 8.0 7.4	Lg 12 0 7 10 8 12	TD 0 0 0 0 0 0 0		
KICK Year 2008 2009 2011 2013 2015 Caree PUNT Year	RETURN Team Phi Phi Phi Was r T RETURN Team	KR 1 1 1 1 5 PR	Yds 12 0 7 10 8 37 Yds	Avg 12 0 7 10 8.0 7.4 Avg	Lg 12 0 7 10 8 12 Lg	TD 0 0 0 0 0 0 0 TD		
KICK Year 2008 2009 2011 2013 2015 Caree PUNT Year 2008	RETURN Team Phi Phi Phi Phi Was r RETURN Team Phi	KR 1 1 1 1 5 PR 50	Yds 12 0 7 10 8 37 Yds 440	Avg 12 0 7 10 8.0 7.4 Avg 8.8 15 2	Lg 12 0 7 10 8 12 Lg 68t 85t	TD 0 0 0 0 0 0 TD 1		
KICK Year 2008 2009 2011 2013 2015 Caree PUNT Year 2008 2009	RETURN Team Phi Phi Phi Was r F RETURN Team Phi Phi	KR 1 1 1 1 5 PR 50 29	Yds 12 0 7 10 8 37 Yds 440 441	Avg 12 0 7 10 8.0 7.4 Avg 8.8 15 2	Lg 12 0 7 10 8 12 Lg 68t 85t	TD 0 0 0 0 0 0 0 0 1 2		
KICK Year 2008 2009 2011 2013 2015 Caree PUNT Year 2008 2009 2010	RETURN Team Phi Phi Phi Was r RETURN Team Phi Phi Phi	KR 1 1 1 1 5 PR 50 29 20	Yds 12 0 7 10 8 37 Yds 440 441 231	Avg 12 0 7 10 8.0 7.4 Avg 8.8 15.2 11.6	Lg 12 0 7 10 8 12 Lg 68t 85t 65t	TD 0 0 0 0 0 0 TD 1 2 1		
KICK Year 2008 2009 2011 2013 2015 Caree PUNT Year 2008 2009 2010 2011	RETURN Team Phi Phi Phi Was r F RETURN Team Phi Phi Phi Phi	KR 1 1 1 1 5 PR 50 29 20 17	Yds 12 0 7 10 8 37 Yds 440 441 231 114	Avg 12 0 7 10 8.0 7.4 Avg 8.8 15.2 11.6 6.7	Lg 12 0 7 10 8 12 Lg 68t 85t 65t 51	TD 0 0 0 0 0 0 0 0 0 0 0 0 0 0 0 0 0 0 0		
KICK Year 2008 2009 2011 2013 2015 Caree PUNT Year 2008 2009 2010 2011 2012	RETURN Team Phi Phi Phi Was r F RETURN Team Phi Phi Phi Phi Phi Phi	KR 1 1 1 1 5 PR 50 29 20 17 1	Yds 12 0 7 10 8 37 Yds 440 441 231 114 -3	Avg 12 0 7 10 8.0 7.4 Avg 8.8 15.2 11.6 6.7 -3	Lg 12 0 7 10 8 12 Lg 68t 85t 65t 51 -3	TD 0 0 0 0 0 0 0 0 0 0 0 0 0 0 0 0 0 0 0		
KICK Year 2008 2009 2011 2013 2015 Caree PUNT Year 2008 2009 2010 2011 2012 2013	RETURN Team Phi Phi Phi Was r RETURN Team Phi Phi Phi Phi Phi Phi Phi	KR 1 1 1 1 5 PR 50 29 20 17 1 14	Yds 12 0 7 10 8 37 Yds 440 441 231 114 -3 71	Avg 12 0 7 10 8.0 7.4 Avg 8.8 15.2 11.6 6.7 -3 5.1	Lg 12 0 7 10 8 12 Lg 68t 85t 65t 51 -3 32	TD 0 0 0 0 0 0 0 0 0 0 0 0 0 0 0 0 0 0 0		
KICK Year 2008 2009 2011 2013 2015 Caree PUNT Year 2008 2009 2010 2011 2012 2013 2014	RETURN Team Phi Phi Phi Was r F RETURN Team Phi Phi Phi Phi Phi Phi Phi Phi Was	KR 1 1 1 5 PR 50 29 20 17 1 14 14	Yds 12 0 7 10 8 37 Yds 440 441 231 114 -3 71 0	Avg 12 0 7 10 8.0 7.4 Avg 8.8 15.2 11.6 6.7 -3 5.1 0	Lg 12 0 7 10 8 12 Lg 68t 85t 65t 51 -3 32 0	TD 0 0 0 0 0 0 0 0 0 0 0 0 0 0 0 0 0 0 0		
KICK Year 2008 2009 2011 2013 2015 Caree PUNT Year 2008 2009 2010 2011 2012 2013	RETURN Team Phi Phi Phi Was r RETURN Team Phi Phi Phi Phi Phi Phi Phi Was Was	KR 1 1 1 1 5 PR 50 29 20 17 1 14	Yds 12 0 7 10 8 37 Yds 440 441 231 114 -3 71 0 -5	Avg 12 0 7 10 8.0 7.4 Avg 8.8 15.2 11.6 6.7 -3 5.1	Lg 12 0 7 10 8 12 Lg 68t 85t 65t 51 -3 32 0 2	TD 0 0 0 0 0 0 0 0 0 0 0 0 0 0 0 0 0 0		

ADDITIONAL

Fumbles-Lost: 4-2 in 2008, 3-1 in 2009, 4-1 in 2010, 1-1 in 2011, 1-0 in 2012, 1-0 in 2013, 1-1 in 2015



Punt Returns:

Punt Return Yards:

Punt Return Average:

Punt Return Touchdowns:

CAREER HIGHS

SINGLE-GAME	
Receptions:	10, at Minnesota (12/15/13)
Receiving Yards:	210, at Dallas (12/12/10)
Long (Receiving):	91t, at Dallas (12/12/10)
Receiving Touchdowns:	2, at Tampa Bay (10/13/13)
Carries: 3,	three times, last vs. Indianapolis (11/07/10)
Rushing Yards:	67, at Washington (10/26/09)
Long (Rushing):	67t, at Washington (10/26/09)
Rushing Touchdowns:	1, three times, last vs. Atlanta (10/17/10)
Punt Returns:	8, vs. St. Louis (09/07/08)
Punt Return Yards:	106, at Carolina (09/13/09)
Long (Punt Return):	85t, at Carolina (09/13/09)
Punt Return Touchdowns	: 1, four times, last at NY Giants (12/19/10)
SINGLE-SEASON	
Receptions:	82 (2013)
Receiving Yards:	1,332 (2013)
Receiving Touchdowns:	9 (2009 and 2013)
Receiving Average:	22.5 (2010)
Carries:	17 (2008)
Rushing Yards:	137 (2009)
Rushing Touchdowns:	1 (2008, 2009, 2010)
Rushing Average:	12.5 (2009)

POSTSEASON YEAR-BY-YEAR STATS

POSTSEASON RECEIVING										
Year	Team	GP	GS	Rec	Yds	Avg	Lg	TD		
2008	Phi	3	3	11	207	18.8	62t	1		
2009	Phi	1	1	3	14	4.7	6	1		
2010	Phi	1	1	2	47	23.5	28	0		
2013	Phi	1	1	3	53	17.7	40	0		
Caree	r	6	6	19	321	16.9	62t	2		
POSTSEASON PUNT RETURN										
P051	SEASON PUN'I	RET	URN							
Year	SEASON PUN1 Team	'RET PR	URN Yd	s Av	y g L	g TI	D			
					U .	0	D			
Year	Team	PR	Yd		.4 62	0	D			
Year 2008	Team Phi	PR 7	Yd 12	2 17	.4 62 5 8	2 0 0	D			
Year 2008 2009	Team Phi Phi	PR 7 2	Yd 12 9	2 17 4.5 14	.4 62 5 8 14	2 0 0 4 0	D			
Year 2008 2009 2010	Team Phi Phi Phi Phi	PR 7 2 1	Yd 12 9 14	2 17 4.5 14 29	.4 62 5 8 14 29	2 0 0 4 0 9 0	D			

ADDITIONAL POSTSEASON

Fumbles-Lost: 1-1 in 2008

2008: 1 rush, 2 yards (2.0 avg.)

50 (2008)

441 (2009)

15.2 (2009)

2 (2009)



KYSHOEN JARRETT

Defensive Back 5-10 | 200 DOB: 5/4/93



Rookie Virginia Tech East Stroudsburg (Pa.) South H.S.

MILESTONES

NFL debut: 9/13/15 (vs. MIA)... First NFL start: 10/4/15 (vs. PHI)... First FF: 10/18/15 (at NYJ, Eric Decker)

TRANSACTIONS

Originally selected by the Washington Redskins in the sixth round (181st overall) of the 2015 NFL Draft.

YEAR-BY-YEAR

2015 (REDSKINS)

Drafted as a safety, but also volunteered to play nickel corner during training camp and contributed significantly in both roles... Made NFL debut in Week 1 vs. MIA (9/13)... Registered two tackles (one solo) vs. STL (9/20)... Played on defense and special teams at NYG (9/24)... Made first NFL start as a nickel back and played nearly every defensive snap vs. PHI (10/4), accruing five solo tackles and a pass defensed... Posted three tackles (all solo) and a pass defensed at ATL (10/11)... Posted a career-high seven tackles (six solo) and the first forced fumble of his career at NYJ (10/18)... Added an assisted tackle in the largest comeback win (24 points) in team history vs. TB (10/25)... Tied career high with seven tackles (three solo) in a start at NE (11/8)... Recorded three solo tackles in a win vs. NO (11/15)... Registered three tackles (two solo) at CAR (11/22)... Notched two tackles (one solo) in a win vs. NYG (11/29)... Posted five tackles (one solo) vs. DAL (12/7)... Started at safety and recorded three tackles (one solo) in a win at CHI (12/13)... Made four tackles (two solo) in a win vs. BUF (12/20)... Posted a career-high eight tackles (six solo) and a pass defensed in a divisionclinching win at PHI (12/26).

COLLEGE

Played collegiately at Virginia Tech from 2011-14, playing in 53 games with 38 starts... Recorded 249 career tackles (155 solo) and five interceptions... Also returned 52 punts for 463 yards with one touchdown... Played in all 13 games with 12 starts as a senior in 2014, leading the Hokies with 88 tackles. Intercepted two passes and added five tackles in a win over eventual National Champion Ohio State, earning Nagurski National Defensive Player of the Week honors for his performance... Was a third-team All-ACC selection in 2013 after notching 71 tackles and two interceptions in 13 starts as a junior. Also returned 26 punts for 139 yards... As a sophomore in 2012, started all 13 games and ranked second on the team with 83 tackles (4.5 for loss). Also averaged 13.9 yards per punt return, ninth-best in the nation, and scored a touchdown on a 94-yard punt return at Pitt... Played in all 14 games in 2011.

PERSONAL

Attended East Stroudsburg (Pa.) South H.S., where he was an All-America selection by SuperPrep and PrepStar and a unanimous selection for Mountain Valley Conference Most Valuable Player as a senior... Recorded 36 tackles and four interceptions as a senior and also ran for 1,200 yards and 11 touchdowns... Earned first-team All-MVC honors at running back and defensive back his final year and was selected to play in the prestigious Big 33 Football Classic... Was listed as the No. 175 player in the country, the No. 18 cornerback in the nation and the No. 5 player in the state of Penn-sylvania by Rivals.com... Majored in human development... Son of Vinise Capers... First name pronounced "KY-shawn"... Born May 4, 1993.

YEAR-BY-YEAR STATS

DEFENSE											
Year	Team	G	GS	Tack	Solo	Sack	INT	PD			
2015	Was	15	4	53	35	0	0	4			
Caree	r	15	4	53	35	0	0	4			


*Tackle stats according to STATS, LLC

ADDITIONAL Fumbles Forced-Recovered: 1-0 in 2015

CAREER HIGHS

SINGLE-GAME Total Tackles: Solo Tackles: Passes Defensed: Forced Fumbles:

8, at Philadelphia (12/26/15) 6, twice, last at Philadelphia (12/26/15) 1, four times, last at Philadelphia (12/26/15) 1, at NY Jets (10/18/15)



RICKY JEAN FRANCOIS

Defensive End 6-3 | 297 DOB: 11/23/86

7th NFL Season LSU Carol City H.S. (Miami Gardens, Fla.)

MILESTONES

NFL debut: 12/20/09 (at PHI)... Redskins debut: 9/13/15 (vs. MIA)... First NFL start: 10/9/11 (vs. TB)... First sack: 10/17/10 (vs. OAK, Jason Campbell)... First multi-sack game: 11/24/13 (at ARI, 2)... First FF: 10/17/10 (vs. OAK, Jason Campbell)... First FR: 9/28/14 (vs. TEN, Kendall Wright)... First postseason sack: 1/4/14 (vs. KC, Alex Smith)

TRANSACTIONS

Originally selected by the San Francisco 49ers in the seventh round (224th overall) of the 2009 NFL Draft... Signed with the Indianapolis Colts as an unresricted free agent on March 14, 2013... Released by the Colts on February 23, 2015... Signed with the Washington Redskins on February 27, 2014.

PRO

Joined the Redskins in the 2015 offseason having previously appeared 77 career regular season games with 28 starts, compiling 95 tackles (64 solo), 8.5 sacks, eight passes defensed, one forced fumble and one fumble recovery across the 2009-14 seasons... Brings track record of team success to Washington, having played for four consecutive division winners (2011-12 49ers, 2013-14 Colts) in his last four seasons... Played in 10 postseason games with two starts from 2011-14, including an appearance in Super Bowl XLVII... Was drafted in San Francisco by current Redskins General Manager Scot McCloughan.

YEAR-BY-YEAR

2015 (REDSKINS)

Made Redskins debut vs. MIA (9/13)... Added a solo tackle in win vs. STL (9/20)... Notched four tackles (one solo) at NYG (9/24)... Contributed an assisted tackle vs. PHI (10/4)... Made two tackles (one solo, including one for loss) at ATL (10/11)... Posted two tackles (one solo) at NYJ (10/18)... Assisted on two tackles in the largest comeback win (24 points) in team history vs. TB (10/25)... Contributed four tackles (one solo) at NE (11/8)... Added two tackles (one solo) in a win vs. NO (11/15)... Recorded two assisted tackles at CAR (11/22)... Added two assisted tackles in a win vs. NYG (11/29)... Posted an assisted tackle and a pass defensed vs. DAL (12/7)... Played on defense and special teams in a win at CHI (12/13)... Recorded two tackles (one solo) including his first sack as a member of the Redskins in a win vs. BUF (12/20)... Recorded two solo tackles (both for loss) including a sack in a division-clinching win at PHI (12/26). Marked back-to-back contests with a full sack for the first time since Weeks 6-7 of the 2014 seaon.

2014 (COLTS)

Appeared in all 16 games, posting career highs in starts (13), tackles (28), tackles for loss (seven), passes defensed (four), sacks (3.0) and fumble recoveries (one)... Started at defensive tackle vs. PHI (9/15), tallying three tackles (one for loss) and one pass defensed... Started in a Week 4 victory vs. TEN (9/28) and finished the contest with one tackle and one fumble recovery, the first of his career... At HOU (10/9), started and collected five solo tackles, one pass defensed and tallied his first sack of the season when he brought down Texans quarterback Ryan Fitzpatrick in the second quarter... Compiled three tackles and a sack in a Week 7 start vs. CIN (10/19)... Recovered a blocked punt at PIT (10/26)... Notched two tackles and a sack

in a Week 15 victory vs. HOU (12/14). Set a new single-season career-high with 3.0 sacks, surpassing his previous best of 2.5 sacks set in 2013... Compiled one tackle and half of a sack in the team's AFC Wild Card Playoff win against CIN (1/4)... In the team's AFC Divisional Playoff victory at DEN (1/11), finished with one tackle and was part of a defensive unit that held the Broncos to 288 net yards... Added two tackles in the AFC Champion-ship Game at NE (1/18).

2013 (COLTS)

Started all 10 games in which he participated and finished the season with 19 tackles (13 solo), 2.5 sacks and two passes defensed... Started his first game in a Colts uniform in regular season opener vs. OAK (9/8). Contributed with four solo tackles in the victory... Notched three tackles and split a sack — his first as a member of the Colts — vs. DEN (10/20)... Posted with his first career multiple-sack game when he brought down Cardinals quarterback Carson Palmer vs. ARI (11/24). Also added five solo tackles and one pass defensed... Started his first career postseason game at defensive tackle during the team's Wild Card Playoff win vs. KC (1/4). Compiled three tackles and recorded his first career postseason sack when he brought down Chiefs quarterback Alex Smith in the third quarter... Started at defensive tackle in the Divisional Playoff at NE (1/11) and finished with two tackles (one for loss).

2012 (49ERS)

Played in all 16 games for the third consecutive season, making three starts and totaling a then-career-high in tackles (51, according to the coaching staff) while adding 2.0 sacks... Capped the regular season registering 21 tackles (13 solo) and 2.0 sacks in the final three games... Added five tackles (three solo) in three postseason games... Posted seven tackles (four solo) at MIN (9/23)... In his first start of the season, was part of defense that held NYJ (9/30) to 145 total yards on offense in 34-0 road win... Notched his second career sack at NE (12/16)... Registered a career-high 10 tackles (six solo) at SEA (12/23)... Notched his second sack of the season vs. ARI (12/30).... Competed in NFC Divisional Playoff game vs. GB (1/12) and the NFC Championship game at ATL (1/20)... Totaled two tackles in a Super Bowl XLVII loss vs. BAL (2/3).

2011 (49ERS)

Appeared in all 16 games for a second consecutive season, making two starts and totaling 32 tackles (14 solo) according to the coaching staff and two passes defensed... Made two tackles (one solo) and one pass defensed in two postseason games... Made his first NFL career start vs. TB (10/9) and posted six tackles... Helped limit the Rams to just 31 yards rushing without allowing a rushing first down vs. STL (12/4). The game marked the first time the 49ers defense did not allow a rushing first down since Nov. 29, 2010 at ARI... Set a then-career-high with eight tackles and one pass defensed in the regular season finale at STL (1/1)... Posted two tackles (one solo) and a pass defensed in NFC Divisional Playoff game vs. NO (1/14).

2010 (49ERS)

Played in all 16 games and posted 23 tackles (13 solo) according to the coaching staff, one sack and a forced fumble... Recorded four tackles (three solo) at KC (9/26)... Registered his first career sack and forced fumble on quarterback Jason Campbell vs. OAK (10/17)... Saw extended action at GB (12/5) and tallied four tackles... Made four tackles (one solo) vs. ARI (1/2).

JEAN FRANCOIS



2009 (49ERS)

Appeared in three games late in his rookie season... Made his NFL debut at PHI (12/20) on special teams... Saw his first action on defense vs. DET (12/27).

COLLEGE

Played at LSU from 2005-08, appearing in 25 games with nine starts and posting 56 tackles, 5.5 sacks, three passes defensed, three fumble recoveries and a forced fumble during his career... As a junior in 2008, played in 11 games with six starts at defensive tackle, recording 20 tackles, 2.0 sacks, two passes defensed and a fumble recovery... As a sophomore in 2007, started two games and was named Defensive Most Outstanding Player in the BCS National Championship Game, registering six tackles, a half of a sack and a blocked field goal, in LSU's win over Ohio State... As a redshirt freshman in 2006, played in 12 games (one start) and tallied 27 tackles, 5.5 tackles for loss, 3.0 sacks, one pass defensed, one forced fumble, and one fumble recovery... Redshirted in 2005.

PERSONAL

Attended Carol City H.S. in Miami Gardens, Fla., where he was rated the No.1 defensive line prospect in Florida by Rivals.com... Named the Dade (Fla.) County Male Athlete of the Year in both 2004 and 2005, becoming the first two-time winner of the award in its 49-year history... Named to the prep All-America team by both Riddell and Tom Lemming... Member of the Orlando Sentinel Top 100 for Florida... As a senior, named first-team all-state with 93 tackles, 15.0 sacks, six forced fumbles, three fumble recoveries and three interceptions, while setting the Florida state record for sacks in a game (6.5).... Won state championships in the shot put and discus as both a junior and senior. Recorded the nation's third-best toss in the shot put with a throw of 65-5 in 2005... Assisted his family and fellow countrymen following the earthquake that left nearly one million people homeless in Haiti. He first worked to obtain donations, getting GMC to donate 50 brand new 2010 trucks... Majored in general studies with an emphasis in communication studies and sports studies.... Born Ricky Barkley Jean Francois in Carol City, Fla on Nov. 23, 1986... Son of Zora Jones... Last name pronounced "zahn fran-SWAH."

YEAR-BY-YEAR STATS

DEFENSE											
Year	Team	G	GS	Tack	Solo	Sack	PD	FF	FR		
2009	SF	3	0	0	0	0	0	0	0		
2010	SF	16	0	11	9	1	0	1	0		
2011	SF	16	2	15	12	0	2	0	0		
2012	SF	16	3	22	12	2	0	0	0		
2013	Ind	10	10	19	13	2.5	2	0	0		
2014	Ind	16	13	28	18	3	4	0	1		
2015	Was	15	0	26	9	2	1	0	0		
Caree	r	92	28	121	73	10.5	9	1	1		

*Tackle stats according to STATS, LLC

POSTSEASON											
Year	Team	G	GS	Tack	Solo	Sack	PD	FF	FR		
2011	SF	2	0	0	0	0	1	0	0		
2012	SF	3	0	1	1	0	0	0	0		
2013	Ind	2	2	3	3	1	0	0	0		
2014	Ind	3	0	0	0	0.5	0	0	0		
Caree	r	10	2	4	4	1.5	1	0	0		

CAREER HIGHS

SINGLE-GAME Total Tackles: Solo Tackles: Sacks: Passes Defensed: Forced Fumbles: Fumble Recoveries:

6, twice, last vs. Arizona (12/30/12) 5, at Arizona (11/24/13) 2, at Arizona (11/24/13) 1, several times, last vs. Dallas (12/07/15) 1, vs. Oakland (10/17/10) 1, vs. Tennessee (09/28/14)



MARCEL JENSEN

Tight End 6-6 | 270 DOB: 2/12/90



2nd NFL Season Fresno State Rodriguez H.S. (Fairfield, Calif.)

MILESTONES

NFL debut: 9/21/14 (vs. IND)... First reception: 9/21/14 (8 yards)

TRANSACTIONS

Originally entered the NFL with the Jacksonville Jaguars as a college free agent on May 12, 2014... Waived by the Jaguars on August 31, 2014... Signed to the Jaguars' practice squad on September 2, 2014... Signed to the Jaguars' active roster on September 16, 2014... Waived by the Jaguars on September 23, 2014... Signed to the Jaguars' practice squad on September 24, 2015... Released from the Jaguars' practice squad on October 14, 2014... Re-signed with the Jaguars on December 29, 2014... Waived by the Jaguars on May 11, 2015... Claimed off waivers by the Denver Broncos on May 12, 2015... Waived by the Broncos on September 5, 2015... Signed to the Atlanta Falcons' practice squad on November 24, 2015... Signed to the Buffalo Bills' practice squad on December 9, 2015... Signed to the Buffalo Bills' practice squad on December 9, 2015... Signed to the Buffalo Bills' practice squad on December 9, 2015... Signed to the Buffalo Bills' practice squad on December 9, 2015... Signed to the Buffalo Bills' practice squad on December 9, 2015... Signed to the Buffalo Bills' practice squad on December 9, 2015... Signed to the Sequence Sequence

YEAR-BY-YEAR

2015 (JAGUARS/BRONCOS/FALCONS/BILLS/REDSKINS)

Claimed by the Broncos a day after being waived by the Jaguars in May... Waived during final cuts... Spent the first 11 weeks of the season on the Atlanta Falcons' practice squad before being released on Nov. 24... Signed to the Bills' practice squad for Weeks 14-15... Signed to the Redskins' active roster in Week 16... Inactive at PHI (12/26).

2014 (JAGUARS)

Appeared in one game for Jacksonville and spent five weeks on the club's practice squad... Signed to active roster and made his NFL debut vs. IND (9/16), finishing with one catch for 8 yards.

COLLEGE

Started 18 of the 38 games in which he played at Fresno State... Shifted from defensive end to tight end as a freshman... Selected second-team All-Mountain West Conference selection as a senior after starting nine-of-13 games and finishing with 26 receptions for 353 yards (13.5 avg.) with three touchdowns... Helped the Bulldogs lead the FBS in passing (394.8 avg.) and rank third in total offense (547.8 avg.)... Named an All-Mountain West honorable mention as a junior in addition to receiving the 2012-13 Mountain West Scholar-Athlete Award... Started eight-of-13 games and caught 20 passes for 339 yards (17.0) with four touchdowns.

PERSONAL

Attended Rodriguez H.S. in Fairfield, Calif., where he led his team to a Solano County Athletic Conference championship with an 11-2 record as a senior defensive end... Was also a three-year letterman in basketball... Named school's Defensive Basketball Player of the Year, League MVP runner-up, first-team All-League and first-team All-City... Majored in criminology at Fresno State... Full name: Marcel Esteban Jensen... Son of Mark and Carolyn... Married wife, Che'mique, in the summer of 2012 and the couple had their first son, Josiah, in March of 2013... Born Feb. 12, 1990, in Fairfield, Calif.

YEAR-BY-YEAR STATS

RECEIVING Year Team	GP	GS	No	Yds	Avg	Lg	TD
2014 Jax	1	0	1	8	8.0	8	0
Career	1	0	1	8	8.0	8	0



JERON JOHNSON

SAFETY 5-10 | 212 DOB: 6/12/88



5th NFL Season Boise State Dominguez H.S. (Compton, Calif.)

MILESTONES

NFL debut: 9/11/11 (at SF)... Redskins debut: 9/13/15 (vs. MIA)... First NFL start: 11/9/14 (vs. NYG)... First sack: 12/9/12 (vs. ARI, Ryan Lindley)... First FF: 12/9/12 (vs. ARI, Ryan Lindley)... First FR: 11/16/14 (at KC, Paul Richardson own fumble)

TRANSACTIONS

Originally signed by the Seattle Seahawks as a college free agent on July 26, 2011... Re-signed with the Seahawks on March 7, 2014... Signed with the Washington Redskins as an unrestricted free agent on March 16, 2015.

PRO

Joined the Redskins after four seasons with Seattle from 2011-14. Appeared in 46 games with one start as a member of the Seahawks... Part of Seahawks teams that won Super Bowl XLVIII and appeared in Super Bowl XLIX.

YEAR-BY-YEAR

2015 (REDSKINS)

Made Redskins debut vs. MIA (9/13)... Saw action in a reserve role vs. STL (9/20)... Contributed on special teams at NYG (9/24) and vs. PHI (10/4)... Made a solo tackle at ATL (10/11)... Blocked a punt in the fourth quarter at NYJ (10/18), the Redskins' first blocked punt since Dec. 24, 2006 at St. Louis (Vernon Fox). The punt was recovered in the end zone by Rashad Ross for a touchdown. Also added two assisted tackles on defense... Played on defense and special teams in the largest comeback win (24 points) in team history vs. TB (10/25)... Notched six tackles (five solo) at NE (11/8)... Played on defense and special teams in a win vs. NO (11/15)... Recorded five tackles (three solo) at CAR (11/22)... Contributed on special teams in a win vs. NYG (11/29) and vs. DAL (12/7)... Inactive with a hamstring injury at CHI (12/13) and vs. BUF (12/20)... Played on defense and special teams in a division-clinching win at PHI (12/26).

2014 (SEAHAWKS)

Played in 15 regular season games and one postseason game for eventual NFC Champions... Notched 11 tackles (eight solo), a pass defensed and a fumble recovery in the regular season... Made his first career start vs. NYG (11/9), collecting a team-high eight total tackles and a pass defensed.

2013 (SEAHAWKS)

Played in seven games for the eventual Super Bowl XLVIII champions... Made two solo tackles and a special teams tackle vs. MIN (11/17).

2012 (SEAHAWKS)

Played in all 16 games and both postseason contests and recorded the first sacks (2.0) of his career... Added eight special teams tackles (four solo)... Notched first career sack, bringing down Christian Ponder vs. MIN (11/4)... Added strip-sack of Ryan Lindley vs. ARI (12/9), the first forced fumble of his career.

2011 (SEAHAWKS)

Appeared in eight games, recording two tackles (one solo)... Made NFL debut in Week 1 at SF (9/11).

COLLEGE

Played collegiately at Boise State from 2007-10, starting 44 games for the Broncos and leading the team in tackles in each of his final three seasons... Earned all-conference honors three consecutive years... Named first-team All-WAC in 2010 after recording 82 total tackles (45 solo) as a senior... Named second-team All-WAC in 2008 and 2009... Finished career ranked 12th in career tackles (318) at Boise State... Redshirted in 2006.

PERSONAL

Attended Dominguez H.S. in Compton, Calif., where he was a four-year letterman and was named San Gabriel Valley League defensive MVP as both a junior and senior... Named to the Press Telegram Dream Team... Earned First-Team All-CIF honors... Finished senior season with 148 tackles, five sacks, two interceptions, five forced fumbles, three fumble recoveries, one defensive touchdown and a punt return for a touchdown... Majored in communications... First name pronounced "jeh-RON"... Born on June 12, 1988.

YEAR-BY-YEAR STATS

DEFENSE											
Year	Team	G	GS	Tack	Solo	Sack	INT	PD			
2011	Sea	8	0	2	1	0	0	0			
2012	Sea	16	0	4	3	2	0	0			
2013	Sea	7	0	2	2	0	0	0			
2014	Sea	15	1	11	8	0	0	1			
2015	Was	13	2	15	9	0	0	0			
Caree	r	59	3	34	23	2	0	1			

*Tackle stats according to STATS, LLC

ADDITIONAL

Fumbles Forced-Recovered: 1-0 in 2012, 0-1 in 2014 **Blocked Punts:** 1 in 2015

POSTSEASON

Year	Team	G	GS	Tack	Solo	Sack	INT	PD
2012	Sea	2	0	0	0	0	0	0
2014	Sea	1	0	0	0	0	0	0
Caree	r	3	0	0	0	0	0	0

CAREER HIGHS

SINGLE-GAME	
Total Tackles:	
Solo Tackles:	5
Sacks:	
Passes Defensed:	
Forced Fumbles:	
Fumble Recoveries:	

8, vs. NY Giants (11/09/14) 5, twice, last at New England (11/08/15) 1, vs. Arizona (12/09/12) 1, vs. NY Giants (11/09/14) 1, vs. Arizona (12/09/12) 1, at Kansas City (11/16/14)



MATT JONES

Running Back 6-2 | 231 DOB: 3/7/93



Rookie Florida Armwood H.S. (Seffner, Fla.)

MILESTONES

NFL debut: 9/13/15 (vs. MIA)... First rushing attempt: 9/13/15 (vs. MIA, no gain)... First rushing TD: 9/20/15 (vs. STL, 39 yards)... First 100-yard rushing game: 9/20/15 (vs. STL)... First multi-TD game: 9/20/15 (vs. STL)... First receiving TD: 11/15/15 (vs. NO, 78 yards from Kirk Cousins)

TRANSACTIONS

Originally selected by the Washington Redskins in the third round (95th overall) of the 2015 NFL Draft.

YEAR-BY-YEAR

2015 (REDSKINS)

Gained 28 yards on six carries (4.7 avg.) in NFL debut vs. MIA (9/13)... Recorded career highs in rushing attempts (19), rushing yards (123) and rushing touchdowns (two) in win vs. STL (9/20), earning FedEx Ground Player of the Week honors. The 100-yard rushing game was the first by a Redskins rookie since Alfred Morris on Dec. 30, 2012. Scored a 39-yard touchdown on his first carry, the Redskins' longest rush since Morris' 45-yard touchdown run at Dallas in Week 6 of the 2013 season, a span of 30 games... Gained 38 yards on a team-high 11 carries at NYG (9/24)... Carried seven times for 11 yards vs. PHI (10/4)... Led team with 11 carries for 20 yards at ATL (10/11), including a two-yard rushing touchdown. Also caught one pass for 17 yards... Inactive with a toe injury at NYJ (10/18)... Gained 29 yards on nine carries and caught three passes for 22 yards in the largest comeback win (24 points) in team history vs. TB (10/25)... Rushed 11 times for 27 yards and caught two passes for 17 yards at NE (11/8)... Rushed 11 times for 56 yards and caught three passes for 151 yards with a touchdown in a win vs. NO (11/15). His 78-yard touchdown reception marked the longest by a Redskins running back since Larry Brown on Nov 5, 1972 (89 yards). His 131 receiving yards were the most by a Redskins running back since Dec. 16, 1962 (Dick James, 140 yards)... Gained 12 yards on two receptions and carried the ball five times at CAR (11/22)... Rushed eight times for 19 yards and added a 45-yard reception in a win vs. NYG (11/29). Became the first Redskins running back since at least 1994 to record a reception of 45 yards or more in multiple games in a single season... Rushed 18 times for 49 yards and added a five-yard reception vs. DAL (12/7)... Gained 62 yards on 18 carries and added two receptions for 24 yards, including a crucial 18-yard catch on a deflected ball on the team's penultimate drive at CHI (12/13)... Rushed 10 times for 28 yards and caught an eight-yard pass vs. BUF (12/20)... Inactive with a hip injury at PHI (12/26).

COLLEGE

Played collegiately at Florida from 2012-14, starting 15 of the 28 games in which he played, recording 297 career carries for 1,431 yards (4.8 avg.) with 11 rushing touchdowns and 19 receptions for 100 yards with one receiving touchdown... Started 10 of the 11 games in which he played in 2014, finishing with a team-high 817 rushing yards on 166 carries (4.9 avg.) with seven total touchdowns (six rushing). Had a career-high 192 yards and two touchdowns in upset win against Georgia... Suffered a season-ending knee injury in 2013 after compiling 339 rushing yards on 79 carries (4.3 avg.) and two touchdowns through five games. Had 176 yards rushing at Kentucky, the most by a Gator running back since Ciatrick Fason had 210 vs. Kentucky in 2004.. Played in 12 games in 2012, recording 52 carries for 275 yards and three touchdowns in addition to three receptions for 10 yards.

PERSONAL

Attended Armwood H.S. in Seffner, Fla., where he helped lead his team to a 15-0 record and the FHSAA Class 6A Championship his senior year... Rushed for 896 yards and 10 touchdowns as a senior despite missing four games... Earned Honorable Mention All-State honors... Rated a four-star prospect by ESPN, Scout.com and Rivals.com... Native of Tampa, Fla... Son of Barbara Singleton... Born March 7, 1993.

YEAR-BY-YEAR STATS

RUSHING Year Team 2015 Was Career	GP 13 13	GS 0 0	Att 144 144	Yds 490 490	Avg 3.4 3.4	Lg 39t 39t	TD 3 3
RECEIVING Year Team 2015 Was Career	GP 13 13	GS 0 0	No 19 19	Yds 304 304	Avg 16 16	Lg 78t 78t	TD 1 1

ADDITIONAL

Fumbles-Lost: 5-4 in 2015

CAREER HIGHS

SINGLE-GAME	
Carries:	19, vs. St. Louis (9/20/15)
Rushing Yards:	123, vs. St. Louis (9/20/15)
Long (Rushing):	39, vs. St. Louis (9/20/15)
Rushing Touchdowns:	2, vs. St. Louis (9/20/15)
Receptions:	3, three times, last vs. New Orleans (11/15/15)
Receiving Yards:	131, vs. New Orleans (11/15/15)
Long (Receiving):	78t, vs. New Orleans (11/15/15)
Receiving Touchdowns	: 1, vs. New Orleans (11/15/15)



FRANK KEARSE

Defensive End 6-5 | 310 DOB: 10/28/88



4th NFL Season Alabama A&M Savannah (Ga.) H.S.

MILESTONES

NFL debut: 10/16/11 (at ATL)... **First NFL start:** 12/11/11 (vs. ATL)... **First sack:** 12/24/11 (vs. TB, half-sack of Josh Freeman)

TRANSACTIONS

Selected by the Miami Dolphins in the seventh round (231st overall) of the 2011 NFL Draft... Waived by the Miami Dolphins on September 4, 2011... Signed to the Dolphins' practice squad on September 6, 2011... Signed to the Carolina Panthers' active roster on September 21, 2011... Waived by the Panthers on October 26, 2012... Signed to the Panthers' practice squad on October 30, 2012... Signed to the Panthers' active roster on November 28, 2012... Waived by the Panthers on September 4, 2013... Signed to the Tennessee Titans' practice squad on November 26, 2013... Signed to the Dallas Cowboys' active roster on December 18, 2013... Waived by the Cowboys on May 12, 2014... Signed by the Washington Redskins on May 17, 2014... Released by the Redskins on September 12, 2015... Signed by the Redskins on September 19, 2015... Signed by the Redskins on September 3, 2015... Signed by the Redskins on October 5, 2015.

PRO

Entered 2015 having previously appeared in 31 career games with eight starts... Joined Washington as a free agent in the 2014 offseason after having previously spent time with the Dolphins, Panthers, Titans and Cowboys... Credited by STATS, LLC with 38 total tackles (27 solo) and 4.5 sacks as of the conclusion of the 2014 season.

YEAR-BY-YEAR

2015 (REDSKINS)

Released on the Saturday prior to game day in Weeks 1, 2 and 4... Inactive at NYG (9/24)... Inactive at ATL (10/11)... Contributed two assisted tackles at NYJ (10/18)... Inactive vs. TB (10/25), at NE (11/8), vs. NO (11/15), at CAR (11/22), vs. NYG (11/29) and vs. DAL (12/7)... Played on defense and special teams at CHI (12/13)... Posted an assisted tackle in a win vs. BUF (12/20)... Inactive at PHI (12/26).

2014 (REDSKINS)

Set career highs in games player (15), total tackles (14), solo tackles (11) and sacks (three)... Inactive at HOU (9/7)... Made Redskins debut vs. JAX (9/14), recording an eight-yard sack as part of the Redskins' team-record-tying 10 sacks... Recorded two solo tackles at PHI (9/21)... Added an assisted tackle vs. NYG (9/25)... Posted a career high in both total tackles (five) and solo tackles (four) and added his then-career-high second sack of the season... Played on defense at ARI (10/12)... Added another sack vs. TEN (10/19)... Contributed on defense and special teams in an overtime win at DAL (10/27) and at MIN (11/2)... Made three tackles (two solo) vs. TB (11/16)... Contributed on defense and special teams at SF (11/23)... Played on defense and special teams at SF (11/23)... Played on defense and special teams at SF (11/24)... Played on defense and special teams at SF (11/27), at NYG (12/14), vs. PHI (12/20) and vs. DAL (12/28).

2013 (PANTHERS/TITANS/COWBOYS)

Spent the offseason with the Panthers before being released in early Sep-

tember... Signed to the Titans' practice squad on Nov. 26 and later signed to the Cowboys' active roster on Dec. 18... Appeared in the final two games of the season for Dallas, recording one tackle.

2012 (PANTHERS)

Played in eight games with four starts and was inactive for three games in two stints on Carolina's roster in addition to spending four games on the practice squad... Recorded eight tackles and one sack... Made opening day roster and played in three of the first six games before being waived (10/26) and signed to the Panthers' practice squad (10/30)... Promoted to the active roster on Nov. 28 and started the last four games at nose tackle following a season-ending injury to Ron Edwards... Collected first career solo sack vs. ATL (12/9), dropping quarterback Matt Ryan for an eight-yard loss.

2011 (DOLPHINS/PANTHERS)

Played in six games with four starts at nose tackle for Carolina... Inactive for eight games after being signed as a free agent from Miami's practice squad on Sept. 21... Notched 11 tackles, half a sack and one pass defensed... Started the last four games following season-ending injuries to defensive tackles Sione Fua and Terrell McClain... Made first NFL start vs. ATL (12/11)... Teamed with defensive tackle Jason Shirley to sack Buccaneers quarterback Josh Freeman for a five-yard loss vs. TB (12/24).

COLLEGE

Played in 44 games with 40 starts at Alabama A&M... Finished career with 129 tackles, 32 tackles for loss, six sacks, six quarterback pressures, three forced fumbles, two fumble recoveries, two interceptions and four passes defensed... Started 11 games as a senior in 2010, earning second-team All-Southwestern Athletic Conference honors and ranking second on the Bull-dogs with 57 tackles... Played in the Texas vs. The Nation and HBCU Bowl, two postseason all-star games... Was a second-team All-SWAC selection in 2009 after starting 12 games and producing 33 tackles, 3.5 sacks, three quarterback pressures, one forced fumble and one fumble recovery... Started 11 games in 2008 and collected 30 tackles, one sack, one quarterback pressure, two interceptions and three passes defensed... Played in 10 games with six starts as a freshman in 2007, notching nine tackles, 2.5 tackles for loss, 0.5 sacks, one quarterback pressure and one fumble recovery.

PERSONAL

Attended Savannah (Ga.) H.S... Graduated with a degree in social work from Alabama A&M... Born Oct. 28, 1988... Last name pronounced "KEERse"

YEAR-BY-YEAR STATS									
DEFE	DEFENSE								
Year	Team	G	GS	Tack	Solo	Sack	PD	FF	FR
2011	Car	6	4	10	7	0.5	1	0	0
2012	Car	8	4	13	8	1	0	0	0
2013	Dal	2	0	1	1	0	0	0	0
2014	Was	15	0	14	11	3	0	0	0
2015	Was	3	0	3	0	0	0	0	0
Career 34 8 41 27 4.5 1 0 0									
*Tackle stats according to STATS, LLC									

2015 WASHINGTON REDSKINS MEDIA GUIDE



RYAN KERRIGAN

LINEBACKER 6-4 | 260 DOB: 8/16/88



HONOR ROLL

Pro Bowl selection (2012 season) PFW/PFWA All-Rookie Team (2011) NFLPA Community MVP (Week 3, 2014) 2014 Media Good Guy Award 2015 Redskins Walter Payton Man of the Year

MILESTONES

NFL debut: 9/11/11 (vs. NYG)... First sack: 9/18/11 (vs. ARI, Kevin Kolb)... First multi-sack game: 11/13/11 (at MIA, 2)... First INT: 9/11/11 (vs. NYG, Eli Manning)... First TD: 9/11/11 (vs. NYG, 9 yard INT return, Eli Manning)... First FF: 9/26/11 (at DAL, Laurent Robinson)... First FR: 11/18/12 (vs. PHI, LeSean McCoy)

TRANSACTIONS

Selected by the Washington Redskins in the first round (16th overall) of the 2011 NFL Draft... Signed contract extension on July 28, 2015.

PRO

Entered 2015 having started all 64 regular season games in which he has appeared... Credited by STATS, LLC with 284 tackles (182 solo), 38.0 sacks, two interceptions (both returned for touchdowns), 15 forced fumbles and two fumbles recovered through the 2014 season... Ranked sixth on the Redskins' all-time sack list (38.0) after his first four seasons... Named to the Pro Bowl following the 2012 season and to the 2011 PFW/PFWA All-Rookie Team... Was the only NFL player to accumulate 10 sacks and two interception return touchdowns from 2011-12... Scored a touchdown in his NFL debut, intercepting a pass from Eli Manning and returning it nine yards... Set a Redskins' rookie franchise record with four forced fumbles in 2011.

YEAR-BY-YEAR

2015 (REDSKINS)

Named the team's 2015 Walter Payton Man of the Year for his play on the field and work in the Washington, D.C. metro area community... Recorded two tackles (one solo), a pass defensed and a half-sack vs. MIA (9/13)... Made four tackles (two solo) and was credited with a forced fumble in a win vs. STL (9/20)... Registered a solo tackle at NYG (9/24)... Recorded four solo tackles (two for loss) including a sack vs. PHI (10/4)... Posted two sacks among his three solo tackles, passing Brian Orakpo (40.0) for fifth on the Redskins all-time sack list. The multi-sack game was the seventh of his career and his first since Week 14 of 2014... Added an assisted tackle at NYJ (10/18)... Made one solo tackle vs. TB (10/25) prior to exiting the game with a hand injury... Contributed two tackles (one solo) in contests at NE (11/8) and vs. NO (11/15)... Recorded three tackles (two solo) including a sack at CAR (11/22), moving into sole possession of fourth-place in career sacks in team history... Registered three solo tackles, two sacks and a pass defensed in a win vs. NYG (11/29). Moved past Monte Coleman (43.5) for thirdmost sacks in franchise history since 1982... Posted two solo tackles (one for loss) and a pass defensed vs. DAL (12/7)... Recorded five tackles (four solo) including an eight-yard sack in a win at CHI (12/13). Became only the fifth NFL player since 1982 to record 7.5 sacks in each of his first five seasons (Jared Allen, Derrick Thomas, DeMarcus Ware and Reggie White)... Recorded three solo tackles and a sack in a win vs. BUF (12/20). On the sack, he forced the 17th fumble of his career... Made three solo tackles in a division-clinching win at PHI (12/26).

2014 (REDSKINS)

Started all 16 games for the fourth consecutive season and posted a careerhigh 13.5 sacks... Tied Ken Harvey (13.5 in 1994) and Dexter Manley (13.5 in 1984) for fourth-most sacks by a member of the Redskins since sacks became official in 1982. Coy Bacon unofficially recorded 15.0 in 1979... Tied for the league lead in forced fumbles (five), becoming the first member of the Redskins to finish atop league rankings in that category since LaVar Arrington in 2003 (six)... Started at HOU (9/7), recording three tackles (two solo) and the 11th forced fumble of his career... Started vs. JAX (9/14), tying a team record with four sacks among the Redskins' team-record-tying 10 sacks on the day. Tied Phillip Daniels (12/18/05), Ken Harvey (11/23/97), Dexter Manley (10/2/88) and Brian Orakpo (12/13/2009). Pushed past Darryl Grant (27.0) for ninth on the Redskins' all-time sack list... Started and added a solo tackle at PHI (9/21) ... Started and recorded a sack among his three solo tackles vs. NYG (9/25) to move past Bruce Smith (28.5) for eighth in sacks in franchise history ... Started and registered five tackles (two solo) including a sack vs. SEA (10/6)... Recorded a career-high nine tackles (seven solo) with a half-sack and a forced fumble in a start at ARI (10/12)... Made four tackles (two solo) in a start vs. TEN (10/19)... Started and recorded six tackles (five solo) with a sack in an overtime win at DAL (10/27)... Started and made three solo tackles at MIN (11/2)... Started and made three tackles (two solo, two for loss) vs. TB (11/16)... Started and recorded three tackles (two solo) including a sack to tie his single-season career high (8.5) at SF (11/23)... Started vs. STL (12/7) and improved upon his single-season career high in sacks, collecting two sacks to push his season total to 11.5 and Passed Andre Carter (34.0) and Dave Butz (35.5) on the team's all-time sack list. The multi-sack game was the sixth of his career. Also forced the 14th fumble of his career, passing Ken Harvey (13) for most by a member of the Redskins since 1994... Started and recorded two solo tackles including a sack at NYG (12/14). Pushed career-high sack total to 12.5 and tied Marco Coleman (12.5 in 2000) for the sixth-most sacks in a single season in team history... Started and posted six solo tackles, a sack, a forced fumble and a fumble recovery in a win vs. PHI (12/20). Pushed career-high sack total to 13.5, tying Ken Harvey (1994) and Dexter Manley (1984) for fourth in team history, tying Harvey for the most sacks by a Redskins linebacker in a single season. Notched a full sack in five consecutive games for the first time in his career, becoming the first member of the Redskins to accomplish the feat since Fred Stokes in Weeks 1-5 of the 1991 season... Recorded two tackles (one solo) in a start vs. DAL (12/28).

2013 (REDSKINS)

Started at outside linebacker vs. PHI (9/9) and had a career-high eight tackles (seven solo), one sack and was credited with a forced fumble on a Michael Vick lateral that DeAngelo Hall returned 75 yards for a touchdown... Started at GB (9/15), collecting five tackles (all solo) and matching his career high with two sacks... Started vs. DET (9/22) and posted seven tackles (three solo) and a pass defensed... Started at OAK (9/29), and added four tackles (two solo), including a career-high-matching two sacks and a forced fumble. The multi-sack game was the fourth of his career... Started and registered two solo tackles at DAL (10/13)... Started and posted two tackles (one solo) vs. CHI (10/20)... Started at DEN (10/27), registering two

KERRIGAN



solo tackles, a sack and a forced fumble... Started and added three tackles (two solo) vs. SD (11/3)... Started and contributed four tackles (three solo) and a pass defensed at MIN (11/7)... Started and had two solo tackles at PHI (11/17)... Started and added three tackles (two solo) including two for loss vs. SF (11/25)... Started and recorded four solo tackles vs. NYG (12/1)... Started and had a team-high eight tackles (seven solo), including three for loss, vs. KC (12/8)... Started and registered four tackles (one solo) including a 10-yard sack of Matt Ryan at ATL (12/15)... Started and notched five tackles (two solo), including a sack... Started and made three tackles (one solo) vs. NYG (12/29)... Started at IND (11/30) and recorded a sack-fumble on the game's first offensive play to establish a new career high in sacks (9.5) and tie Ken Harvey for the most forced fumbles by a member of the Red-skins since 1994 (13). Led the team with five tackles (all solo).

2012 (REDSKINS)

Started all 16 regular season games for the second straight year... Credited by the coaching staff with 62 tackles (32 solo), 25 quarterback pressures and 11 passes defensed... Added a career-high 8.5 sacks and had his second career interception return touchdown... Started at outside linebacker and played every snap in the team's season-opening win at NO (9/9), registering two tackles (both solo), two quarterback hurries and a sack ... Started at STL (9/16) and finished with two tackles... Started vs. CIN (9/23), registering a four tackles, three quarterback hits, two passes defensed and a half-sack. Also hit Bengals QB Andy Dalton on the pass interecpted by Rob Jackson for a touchdown... Started at TB (9/30) and registered three tackles, including two tackles for loss, a sack and a pass defensed... Started vs. ATL (10/7) and scored the second touchdown of his career, intercepting a Matt Ryan pass and returning it 28 yards for a touchdown in the second quarter. He became the first Redskin since the 1970 AFL-NFL merger to have an interception return for touchdown in each of his first two NFL seasons... Started and had two tackles vs. MIN (10/14) ... Started and had one tackle at NYG (10/21)... Started and registered a sack, a pass defensed and four tackles (all solo) at PIT (10/28)... Started and had one tackle vs, CAR (11/4)... Started in a win vs. PHI (11/18) and had three tackles, one sack, one forced fumble and a fumble recovery. Had his consecutive snaps played streak dating back to his first NFL game end at 1,751 via coaches' decision in the fourth quarter... Started and had four tackles (all solo), one pass defensed and one sack in a Thanksgiving Day win at DAL (11/22)... In a win vs. NYG (12/3) on Monday Night Football, started at outside linebacker and registered four tackles (two solo)... Started and had four solo tackles in a win vs. BAL (12/9)... Started and had three solo tackles and two passes defensed in a win at CLE (12/16)... Started and had five solo tackles, two sacks and a forced fumble in a win at PHI (12/23)... Started and had six tackles (three solo) in a division-clinching win vs. DAL (12/30)... Started and had four tackles in the NFC Wild Card Round vs. SEA (1/6).

2011 (REDSKINS)

Started in all 16 games and played every defensive snap despite not having the luxury of a traditional offseason program... Finished with 70 tackles, nine tackles for loss, 7.5 sacks, and team-highs in forced fumbles (four) and quarterback pressures (42)... Four forced fumbles were a Redskins rookie record... Started at left outside linebacker vs. NYG (9/11) in his first career game and recorded six tackles (one solo) and returned his first career interception nine yards for a touchdown... Started at left outside linebacker vs. ARI (9/18) and finished with three tackles (two solo), his first career sack and two passes defensed... Started at left outside linebacker at DAL (9/26) and recorded four tackles (four solo), one sack and one forced fumble... Was named as the NFL Defensive Rookie of the Month for September... Started at left outside linebacker at STL (10/2) and recorded six tackles (five solo), one sack and a forced fumble... Started at left outside linebacker vs. PHI (10/16) and recorded six tackles (two solo), and one pass defensed... Started at left outside linebacker at CAR (10/23) and recorded three tackles (two solo)... Started at left outside linebacker at BUF (10/30) and recorded five solo tackles... Started at left outside linebacker vs. SF (11/6) and recorded six tackles (four solo) and one sack ... Started at left outside linebacker at MIA (11/13) and recorded six tackles (five solo), two sacks and two forced fumbles... Started at left outside linebacker vs. DAL (11/20) and recorded four tackles (one solo), one sack and one pass defensed... Started at left outside linebacker at SEA (11/27) and recorded five tackles (two solo)... Started at left outside linebacker vs. NYJ (12/4) and recorded seven tackles (four solo) and one pass defensed... Started at left outside linebacker vs. NE (12/11) and recorded one solo tackle... Started at left outside linebacker at NYG (12/18) and recorded three tackles (two solo) and one sack... Started at left outside linebacker vs. NE (12/18) and recorded three tackles (two solo) and one sack... Started at left outside linebacker at PHI (1/1/12) and recorded two solo tackles.

COLLEGE

Finished career tied for the all-time Football Bowl Subdivision record with 14 fumbles forced (Big Ten record), tied for second all-time at Purdue with 33.5 sacks and fifth in Purdue history in tackles for loss with 57.0... As a senior, was a team co-captain and received team's Most Valuable Player Award for defense... Was the first unanimous All-American at Purdue since 1980 and merely the seventh in school history... Named first team All-America by the American Football Coaches Association, The Walter Camp Football Foundation, the Football Writers Association of America, the Associated Press and The Sporting News... Also earned SI.com first team All-American, Rivals.com first team All-American, Collegefootballnews.com first team All-American, Big Ten Defensive Player of the Year (coaches and media votes), Big Ten Defensive Lineman of the Year (coaches), first team All-Big Ten (coaches and media), Academic All-Big Ten... Was runner up for the Ted Hendricks Award (nation's outstanding defensive end), semifinalist for Chuck Bednarik Award, Rotary Lombardi Award and Ronnie Lott IMPACT Trophy... Led the Football Bowl Subdivision in tackles for loss in the regular season (26.0), tied for second in fumbles forced (5), third in the FBS in sacks (12.5) and led the Big Ten in all three categories... Started all 12 games and totaled 70 tackles (50 solo), 26 tackles for a loss, 12.5 sacks, five forced fumbles and two fumble recoveries... As a junior, received team's Pit Bull Award - Defense (exemplified and sustained tenacity and intense play) for spring practice and was named to Ted Hendricks Award watch list (nation's outstanding defensive end)... Earned second team All-American by Rivals.com, honorable mention All-American by College Football Insiders and SI.com, first team All-Big Ten by media and second team by coaches, second team Academic All-American, Academic All-District V and Academic All-Big Ten... Received team's Most Valuable Player Award for defense... Started all 12 games and led nation with school-record-tying seven forced fumbles (also James Looney, 1979), which are second-most in Big Ten history (Jonal Saint-Dic of Michigan State had eight in 2007)... Topped Big Ten and ranked third nationally with 13.0 sacks... Ranked fourth in Big Ten with 18.5 tackles for loss, fourth on team with 66 tackles (41 solo, 25 assists), and had two pass breakups and one fumble recovery... As a sophomore, named honorable mention All-Big Ten by media, Academic All-Big Ten and Academic All-District V... Appeared in all 12 games, including 11 starts and ranked seventh in Big Ten in sacks (7.0) and 10th in tackles for loss (11.5)... Totaled 56 tackles (31 solo), four passes defensed, one interception and two forced fumbles... As a freshman, appeared in 12 games and totaled 18 tackles (12 solo) and one sack.

PERSONAL

Attended Muncie (Ind.) Central H.S. and lettered four times in football and baseball, starting in each of his last three seasons on the gridiron... Also lettered twice in basketball (freshman and junior years)... Received a three-star prospect rating and was rated the 88th-best player in the nation by Scout.com... Lined up at defensive end and tight end, earning Defensive Lineman of the Year in Mr. Football voting, adding All-State, All-Division 4A and All-North Central League honors in 2006... Recorded 90 tackles and led the state with 19.0 quarterback sacks as a senior... On offense, he pulled down 40 passes for 789 yards (19.73 avg.) and six touchdowns, as the

KERRIGAN

team compiled a 7-6 record... On the basketball court, he was a reserve on the Muncie Central team that lost to future NBA draft picks Greg Oden and Mike Conley at Lawrence North in the 2006 Class 4A title game... Threw out a first pitch with former MLB player Javy Lopez at opening night of the AA Richmond Flying Squirrels of the Eastern League in 2013... Born Patrick Ryan Kerrigan... Father, Brendan, played football at Ball State... Comes from athletic family, as his brother, Kyle, was a member of the DePauw swim team and his sisters Kristina and Kaitlin played volleyball at the University of Indidanapolis and Grace College, respectively.

COMMUNITY



In 2013, launched Ryan Kerrigan's Blitz for the Better Foundation, which provides opportunities, support and resources to children and families in need in the Greater Washington, D.C. area. Served as a waiter with several teammates at Ruth's Chris Steak House at the organization's launch fundraiser, raising more \$100,000 for seriously ill, special needs and physically challenged children in both 2013 and 2014... Pro-

moted healthy lifestyle habits by participating in the 136th annual White House Easter Egg Roll in 2014. Also raised money for afterschool exercise and wellness programs with actor Matthew McConaughey and teammate Alfred Morris at the Movies with Morris event and raised money for pediatric cancer research at the Make-A-Wish Foundation Evening of Wishes Gala in 2014... Participated in the Smashing Walnuts Foundation fundraiser in honor of Gabriella Miller in 2013 among his other charitable endeavors... In 2012, participated in the team's 80th Anniversary Thank You Tour throughout Virginia, Maryland and Washington, D.C... Brought smiles to hospital patients by dressing up in costume and visiting with children at the WRCF Pediatric Halloween Party... In 2011, helped the Washington Redskins Charitable Foundation and the U.S. Marine Corps provide 1,100 youth in need with a toy during the holiday season at the annual Skins Santa Shoppe... Participated in the 4th & Life program, a program for high school athletes focusing on what it takes to be successful on the field, in the classroom, and in the workplace... Led kids in fitness activities as part of NFL's PLAY 60 campaign, helping kids get 60 minutes of exercise a day.

YEAR-BY-YEAR STATS

DEFE	INSE							
Year	Team	G	GS	Tack	Solo	Sack	INT	PD
2011	Was	16	16	64	42	7.5	1	4
2012	Was	16	16	54	42	8.5	1	8
2013	Was	16	16	66	47	8.5	0	3
2014	Was	16	16	64	51	13.5	0	1
2015	Was	15	15	39	31	8.5	0	3
Caree	r	79	79	287	213	46.5	2	19

*Tackle stats according to STATS, LLC

ADDITIONAL

Fumbles Forced-Recovered: 4-0 in 2011, 2-1 in 2012, 4-0 in 2013, 5-1 in 2014, 1-0 in 2015

INT Touchdowns: 1 in 2011, 1 in 2012

POSTSEASON

Year	Team	G	GS	Tack	Solo	Sack	INT	PD	
2012	Was	1	1	4	2	0	0	0	
Caree	r	1	1	4	2	0	0	0	

CAREER HIGHS

SINGLE-GAME	
Total Tackles:	9, at Arizona (10/12/14)
Solo Tackles	7, last at Arizona (10/12/14)
Interceptions:	1, twice, last time vs. Atlanta (10/07/12)
Sacks:	4, vs. Jacksonville (09/14/14)
Passes Defensed:	2, three times, last time at Cleveland $(12/16/12)$
Forced Fumbles:	2, at Miami (11/13/11)
Fumbles Recovered:	1, twice, last vs. Philadelphia (12/20/14)



TERRANCE KNIGHTON

Nose Tackle 6-3 | 354 DOB: 7/4/86



7th NFL Season Temple Windsor (Conn.) H.S.

MILESTONES

NFL debut: 9/13/09 (at IND)... First NFL start: 9/13/09 (at IND)... Redskins debut: 9/13/15 (vs. MIA)... First partial sack: 11/8/09 (vs. KC, Matt Cassel)... First full sack: 12/13/09 (vs. MIA, Chad Henne)... First FF: 11/22/09 (vs. BUF, Marshawn Lynch)... First FR: 12/13/09 (vs. MIA, own team fumble by Derek Cox)... First INT: 10/31/10 (at DAL, Jon Kitna)

TRANSACTIONS

Selected by the Jacksonville Jaguars in the third round (72nd overall) of the 2009 NFL Draft... Signed with the Denver Broncos as an unrestricted free agent on March 13, 2013... Signed with the Washington Redskins as an unrestricted free agent on March 13, 2015.

PRO

Joined the Redskins as an unrestricted free agent after having previously appeared in 93 career games with 81 starts with the Jaguars (2009-12) and Broncos (2013-14)... Enters the 2015 season with 201 career tackles (131 solo), 12.5 sacks, 11 passes defensed, three forced fumbles, two fumbles recovered and two interceptions... Started at nose tackle in Super Bowl XL-VIII.

YEAR-BY-YEAR

2015 (REDSKINS)

Made Redskins debut vs. MIA (9/13), recording a solo tackle... Recorded an assisted tackle in helping hold the Rams to 67 rushing yards in a win vs. STL (9/20)... Notched six tackles (three solo) at NYG (9/24)... Played on defense and special teams vs. PHI (10/4)... Posted two solo tackles at ATL (10/11)... Recorded three tackles (one solo) at NYJ (10/18)... Recorded two tackles (one solo) and a half-sack in the largest comeback win (24 points) in team history vs. TB (10/25). The game was the 100th regular season contest of his career... Inactive with cluster headaches at NE (11/8)... Made a solo tackle for loss vs. NO (11/15)... Registered three tackles (one solo) at CAR (11/22)... Made three tackles (one solo, one for loss) in a win vs. NYG (11/29)... Contributed defensively vs. DAL (12/7)... Recorded a seven-yard sack in a win at CHI (12/13)... Made two solo tackles and played a crucial role in a goal line stand to end the first half in a win vs. BUF (12/20)... Posted two solo tackles in a division-clinching win at PHI (12/26).

2014 (BRONCOS)

Started all 16 games for a second consecutive season, recording 30 tackles (18 solo), three passes defensed and two sacks in helping the Broncos repeat as AFC West champions... Defensed two passes vs. KC (9/14)... Recorded a full sack among his three solo tackles vs. MIA (11/23).

2013 (BRONCOS)

Started all 16 games in his first season with the Broncos, finishing with 31 tackles (18 solo), three sacks, one interception, five tackles for loss and one fumble recovery... Started in his Broncos debut vs. BAL (9/5) and made two tackles... Sacked Andrew Luck for a 7-yard loss at IND (10/20)... Made a pair of tackles, including one sack vs. WAS (10/27)... Registered a sack for his third-straight game, dropping Philip Rivers for a 3-yard loss at SD (11/10)... Recovered his first career opponent fumble and returned it 13

yards at NE (11/25)... Made his second career interception on a pass deflected by Von Miller vs. TEN (12/8)... Started all three playoff games, finishing with 12 tackles and one sack... Posted three tackles in his playoff debut vs. SD (1/12)... Tied for third on the team with four tackles, including two for a loss and one fourth-down sack of Tom Brady in the AFC Championship Game vs. NE (1/19)... Made five tackles, including one for a loss in Super Bowl XLVIII vs. SEA (2/2).

2012 (JAGUARS)

Played all 16 games for the third time in his career, making four starts and totaling 32 tackles (20 solo), two sacks, three passes defensed and two forced fumbles... Notched a sack and forced fumble in the season opener at MIN (9/9)... Forced a fumble and recorded a sack at OAK (10/21).

2011 (JAGUARS)

Started all 13 games in which he played and tallied 29 tackles (17 solo)... Missed games 9-11 with an ankle injury... Recorded six solo tackles at CAR (9/25).

2010 (JAGUARS)

Started all 16 games for a second consecutive season and recorded 34 tackles (24 solo), four sacks, one interception and four passes defensed... Tied for fifth among AFC defensive tackles with four sacks... Recorded the first multi-sack game of his career, recording 1.5 sacks vs. PHI (9/26)... Notched five tackles vs. TEN (10/18)... Posted his first career interception at DAL (10/31).

2009 (JAGUARS)

Became the first defensive lineman in team history to start every game as a rookie... Recorded 45 tackles (34 solo), 1.5 sacks, one pass defensed, one forced fumble and a fumble recovery... Played every defensive snap and added four tackles in his NFL debut at IND (9/13)... Recorded first partial sack vs. KC (11/8) and added his first full career sack vs. MIA (12/13).

COLLEGE

Started three seasons at Temple from 2005-08, totaling 184 career tackles (105 solo), seven sacks, 26 tackles for loss, three forced fumbles, six fumble recoveries and four blocked kicks in 46 games played (34 starts)... Accumulated at least 50 tackles in each of his final three seasons for the Owls, earning the team's defensive MVP honor as a junior... Served as a team captain as a senior... Played in all 12 games with 11 starts as a senior, finishing the season with 54 tackles (35 solos), five break-ups, a team-best three fumble recoveries, a blocked kick and a sack... Became Temple's first First Team All-MAC honoree in 2008.

PERSONAL

Attended Windsor (Conn.) H.S., where he was a two-year letterman at defensive end and tight end... Was high school teammates with fellow Redskins defensive lineman Chris Baker... Earned All-State honors from the coaches association and Hartford Courant All-Area accolades in 2003... Earned all-state honors in football as a junior and was named an All-CCC West League selection on the hardwood... Spent the 2004 season at Milford Academy in New Berlin, N.Y... Mother is Rochelle Knighton... Born on July 4, 1986, in Hartford, Conn.

2015 WASHINGTON REDSKINS MEDIA GUIDE

KNIGHTON



DEFE	NSE								
Year	Team	G	GS	Tack	Solo	Sack	PD	FF	FR
2009	Jax	16	16	45	34	1.5	1	1	1
2010	Jax	16	16	34	24	4	4	0	0
2011	Jax	13	13	29	17	0	0	0	0
2012	Jax	16	4	32	20	2	2	2	0
2013	Den	16	16	31	18	3	1	0	1
2014	Den	16	16	30	18	2	3	0	0
2015	Was	14	14	28	16	1.5	0	0	0
Caree	r	107	95	229	147	14	11	3	2

*Tackle stats according to STATS, LLC

ADDITIONAL


Interceptions: 1 in 2010, 1 in 2013

POSTSEASON

Year	Team	G	GS	Tack	Solo	Sack	PD	FF	FR
2013	Den	3	3	12	10	1	0	0	0
2014	Den	1	1	3	1	0	0	0	0
Caree	r	4	4	15	11	1	0	0	0

CAREER HIGHS

SINGLE-GAME	
Total Tackles:	9, at Tennessee (11/01/09)
Solo Tackles:	6, twice, last at Carolina (09/25/11)
Sacks:	1.5, vs. Philadelphia (09/26/10)
Interceptions:	1, twice, last vs. Tennessee (12/08/13)
Forced Fumbles:	1, three times, last at Oakland (10/21/12)
Fumbles Recovered:	1, twice, last at New England (11/24/13)



ARIE KOUANDJIO

Guard 6-5 | 310

DOB: 4/23/92



MILESTONES

NFL debut: 10/4/15 (vs. PHI)

TRANSACTIONS

Originally selected by the Washington Redskins in the fourth round (112th overall) of the 2015 NFL Draft.

YEAR-BY-YEAR

2015 (REDSKINS)

Inactive vs. MIA (9/13), vs. STL (9/20) and at NYG (9/24)... Made NFL debut on special teams vs. PHI (10/4)... Inactive at ATL (10/11)... Active but did not play at NYJ (10/18)... Contributed on special teams vs. TB (10/25)... Played on offense and special teams at NE (11/8)... Inactive vs. NO (11/15), at CAR (11/22), vs. NYG (11/29), vs. DAL (12/7), at CHI (12/13), vs. BUF (12/20) and at PHI (12/26).

COLLEGE

Played collegiately at Alabama from 2010-14, appearing in 40 games with 27 starts and helping the Crimson Tide to two SEC championship titles and two BCS National Championships... Started all 14 games as a senior in 2014, earning first-team All-SEC and second-team All-American honors from the Associated Press. Also earned first-team All-SEC honors from the league's coaches... As a junior in 2013, started all 13 games at left guard, blocking for an offense that produced Alabama's second-highest total yardage figure in a single season in school history... Appeared in 11 games as a sophomore in the 2012... Played in two games prior to injury as a redshirt freshman in 2011... Redshirted in 2010.

PERSONAL

Attended DeMatha Catholic H.S. in Hyattsville, Md., less than 10 miles from FedExField... Was a U.S. Army All-American in high school, ranking as the No. 15 offensive tackle in the nation by Rivals.com and 117th overall prospect as a four-star recruit in the Rivals250... Ranked second in the Rivals.com Maryland Postseason Top 20... Brother, Cyrus, played at Alabama from 2011-13 and was drafted by the Buffalo Bills in the 2014 NFL Draft... Son of Jean-Claude and Georgette Kouandjio... Emigrated from Cameroon in 1999... Name pronounced "R-ree" "KWAN-joe"... Born April 23, 1992.

YEAR-BY-YEAR STATS

GAMES/STARTS						
Year	Team	GP	GS			
2015	Was	3	0			
Career		3	0			



Josh Leribeus

Center/Guard 6-2 | 315 DOB: 7/2/89



4th NFL Season SMU Berkner H.S. (Richardson, Texas)

MILESTONES

NFL debut: 11/4/12 (vs. CAR)... First NFL start: 9/25/14 (vs. NYG)

TRANSACTIONS

Selected by the Washington Redskins in the third round (71st overall) of the 2012 NFL Draft.

PRO

2012 third-round pick who played in five regular season games and an NFC Wild Card game as a rookie in 2012... Played seven games with one start in 2014.

YEAR-BY-YEAR

2015 (REDSKINS)

Contributed on special teams vs. MIA (9/13) and vs. STL (9/20)... Saw extensive action at left guard in place of injured Shawn Lauvao at NYG (9/24)... Contributed on special teams vs. PHI (10/4)... Played on offense and special teams at ATL (10/11)... Started at center in place of an injured Kory Lichtensteiger at NYJ (10/18)... Started at center in the largest comeback win (24 points) in team history vs. TB (10/25)... Started at center at NE (11/8)... Started at center vs. NO (11/15), blocking for the Redskins' first combined 300-yard passing game/200-yard rushing game since Super Bowl XXII... Started at center at CAR (11/22)... Started at center and helped Kirk Cousins throw for his fourth 300-yard game of the season in a win vs. NYG (11/29)... Started at center for Cousins' team-record-setting sixth 300-yard passing game of the season in a win vs. BUF (12/20)... Started at center in a division-clinching win at PHI (12/26).

2014 (REDSKINS)

Played in seven games with one start... Contributed on special teams at HOU (9/7)... Appeared in reserve vs. JAX (9/14)... Contributed in place of his injured teammates at PHI (9/21)... Made first career start at left guard vs. NYG (9/25)... Active but did not play vs. SEA (10/6), at ARI (10/12), vs. TEN (10/19), at DAL (10/27) and at MIN (11/2)... Played on offense and special teams vs. TB (11/16)... Contributed on special teams at SF (11/23) and at IND (11/30)... Inactive vs. STL (12/7), at NYG (12/14), vs. PHI (12/20) and vs. DAL (12/28).

2013 (REDSKINS)

Inactive for all 16 games.

2012 (REDSKINS)

Appeared in five regular season games in his rookie year... Was inactive for the Redskins' season-opening win at NO (9/9), at STL (9/16), and vs. CIN (9/23)... Active but did not play at TB (9/30)... Inactive vs. ATL (10/7), MIN (10/14), at NYG (10/21) and at PIT (10/28)... Made his NFL debut on special teams vs. CAR (11/4)... Played on special teams in a win vs. PHI (11/18) and at DAL (11/22)... Inactive vs. NYG (12/3), vs. BAL (12/9) and at CLE (12/16)... Played special teams in a win at PHI (12/23)... Saw significant action in place of Kory Lichtensteiger in a division-clinching win vs. DAL (12/30), helping Alfred Morris to a career-high 200 rushing yards... Played

his first career postseason games in NFC Wild Card Round vs. SEA (1/6), replacing an injured Kory Lichtensteiger early in the contest.

COLLEGE

Played in 36 games with 28 starts in three seasons at Southern Methodist, where he blocked for 2011 Conference USA leading rusher Zach Line (1,224 rushing yards)... In 2011, started all 13 games at left guard and was a member of a Mustangs offense that averaged 274.8 passing yards per game (third in C-USA)... As a sophomore in 2009, started all 13 games at left guard and was named an honorable mention All-C-USA selection by the league's coaches... Blocked for an offense that set single-season school records in total offense (5,093), passing yards (3,666) and points (380)... Helped lead the Mustangs to their first bowl appearance since 1984, defeating Nevada, 45-10, in the 2009 Hawaii Bowl... In 2008, following a redshirt year, played in 10 games with two starts, blocking for an offense that passed for a school-record-tying 29 touchdowns.

PERSONAL

Attended Berkner H.S. in Richardson, Texas... Was named an All-Area selection by The Dallas Morning News following his senior season at Berkner... Was rated the 23rd-best guard prospect in America by ESPN. com... Was one of the top 25 offensive lineman in the state according to Dave Campbell's Texas Football and was labeled a "Player to Watch" by the same publication... Ranked No. 41 on the DMN's Area Top 100 list... Was a three-star Rivals.com and Scout.com prospect... Was ranked the No. 60 offensive guard in the nation by Scout.com and No. 63 by Rivals... Last name pronounced luh-REE-bus... Decorated gingerbread houses with Pediatric Oncology patients at INOVA Fairfax in 2014... In 2013, participated in Tyler Polumbus' Tyler's Kids Outreach Football Camp at Redskins Park... Born on July 2, 1989.

YEAR-BY-YEAR STATS									
GAMES/STARTS									
Year	Team	GP	GS						
2012	Was	5	0						
2014	Was	7	1						
2015	Was	15	10						
Career		27	11						
POSTSEASON 2012 (WAS): 1 G									



SPENCER LONG

Guard 6-5 | 311 DOB: 11/8/90



2nd NFL Season Nebraska Elkhorn (Neb.) H.S.

MILESTONES

NFL debut: 9/21/14 (at PHI)... First NFL start: 10/4/15 (vs. PHI)

TRANSACTIONS

Selected by the Washington Redskins in the third round (78th overall) of the 2014 NFL Draft.

YEAR-BY-YEAR

2015 (REDSKINS)

Inactive vs. MIA (9/13), vs. STL (9/20) and at NYG (9/24)... Made first NFL start at left guard vs. PHI (10/4), helping the offense go 90 yards on its final drive for a come-from-behind victory... Started at left guard at ATL (10/11) and at NYJ (10/18)... Started at left guard in the largest comeback win (24 points) in team history vs. TB (10/25)... Started at left guard at NE (11/8)... Started at left guard vs. NO (11/15), blocking for the Redskins' first combined 300-yard passing game/200-yard rushing game since Super Bowl XXII... Started at left guard at CAR (11/22)... Started at left guard and helped Kirk Cousins throw for his fourth 300-yard game of the season in a win vs. NYG (11/29)... Started at left guard vs. DAL (12/7)... Started at left guard in a win at CHI (12/13)... Started at left guard for Cousins' team-record-setting sixth 300-yard passing game of the season in a win vs. BUF (12/20)... Started at left guard in a division-clinching win at PHI (12/26).

2014 (REDSKINS)

Played in five games as a rookie... Inactive at HOU (9/7) and vs. JAX (9/14)... Made NFL debut on special teams at PHI (9/21)... Played on offense and special teams vs. NYG (9/25)... Inactive vs. SEA (10/6), at ARI (10/12), vs. TEN (10/19), at DAL (10/27), at MIN (11/2) and vs. TB (11/16)... Active but did not play at SF (11/23)... Inactive at IND (11/30)... Active but did not play vs. STL (12/7)... Appeared on special teams at NYG (12/14)... Contributed on offense and special teams vs. PHI (12/20) and vs. DAL (12/28).

COLLEGE

Played at Nebraska from 2009-13, blossoming from a walk-on into starting all 33 career games in which he played for the Huskers... As a senior in 2013, started the first six games at right guard before suffering a knee injury at Purdue... In 2012, was a consensus first-team All-Big Ten honoree after starting every game at right guard for a second straight season and helping the Nebraska offense lead the Big Ten in both rushing offense and total offense. Earned second-team All-American honors from the Associated Press and Walter Camp... Started every game in 2011, helping the Huskers top 200 rushing yards seven times, including a trio of 300-yard rushing games (Washington, Wyoming and a season-high 346 yards at Minnesota). Earned second-team All-Big Ten honors from the media... Redshirted as a walk-on in 2009 and did not appear in game action in 2010... One of 16 football student-athletes to earn prestigious National Football Foundation Scholar-Athlete Awards, which carries an \$18,000 postgraduate scholarship, which he intends to put toward medical school.

PERSONAL

Attended Elkhorn (Neb.) H.S., where he helped the Antlers to a 7-3 record in their first season of Class A participation in 2008... Was an honorablemention all-area selection... Was also a member of the Antlers' 2008 state championship baseball team. Thrice named an Academic All-Big Ten selection and was a Capital One/CoSIDA First-Team Academic All-American in 2013... Son of Doug and Ann Long. Brother, Jake, was his teammate at Nebraska... Born Nov. 8, 1990.

COMMUNITY

Quickly became involved in the community as a rookie in 2014... Raised money for Redskins Read book drive to help promote literacy... Assisted teammate Tyler Polumbus at Tyler's Kids Outreach Extreme Recess, a football camp for children with physical and developmental disabilities... Stressed the importance of staying on the right path on a panel at the Fairfax Juvenile Detention Center... Visited hematology patients at a Washington, D.C. Ronald McDonald House... Welcomed Richmond children to training camp at the Bon Secours training camp facility in Richmond... Greeted fans before a cooking demonstration and Q&A about healthy eating habits at Fit Fest in Richmond.

YEAR-BY-YEAR STATS							
GAMES/STARTS							
Year	Team	G	GS				
2014	Was	5	0				
2015	Was	12	12				
Career		17	12				



COLT MCCOY

Quarterback 6-1 | 215 DOB: 9/5/86



6th NFL Season Texas Jim Ned H.S. (Tuscola, Texas)

MILESTONES

NFL debut: 10/17/10 (at PIT)... First NFL start: 10/17/10 (at PIT)... Redskins debut: 10/19/14 (vs. TEN)... First win as starter: 10/24/10 (at NO, 30-17)... First fourth-quarter comeback win: 9/25/11 (at MIA, 17-16)... First completion: 10/17/10 (at PIT, 8 yards to Brian Robiskie)... First passing TD: 10/17/10 (at PIT, 12 yards to Benjamin Watson)... First multi-passing TD game: 12/19/10 (at CIN, 2)... First 300 yard passing game: 10/2/11 (vs. TEN, 350)... First rushing touchdown: 11/7/10 (vs. NE, 16 yards)

TRANSACTIONS

Selected by the Cleveland Browns in the third round (85th overall) of the 2010 NFL Draft... Traded to the San Francisco 49ers on April 1, 2013... Signed with the Washington Redskins as an unrestricted free agent on April 3, 2014... Re-signed with the Redskins on March 19, 2015.

PRO

Entered 2015 having appeared in 33 regular season games with 25 starts, completing 501-of-831 passes (60.3 percent) for 5,458 yards with 25 touch-downs as of the conclusion of the 2014 season.

YEAR-BY-YEAR

2015 (REDSKINS)

Active but did not play in Weeks 1-9... Saw action in reserve vs. NO (11/15)... Active but did not play in Weeks 11-16.

2014 (REDSKINS)

Appeared in five games with four starts, completing 91-of-128 passes (71.7 percent) for 1,057 yards with four touchdowns and a team-high passer rating of 96.4... Inactive at HOU (9/7), vs. JAX (9/14). Active but did not play at PHI (9/21), vs. NYG (9/25), vs. SEA (10/6) and at ARI (10/12)... Entered in relief vs. TEN (10/19) and completed 11-of-12 passes for 128 yards with one touchdown and a passer rating of 138.9. Engineered the second fourthquarter comeback win of his career and his first since Sept. 25, 2011 vs. Miami as a member of the Cleveland Browns. With a 70-yard touchdown pass to Pierre Garçon on his first attempt, became the first Redskins player to throw a touchdown pass on his first pass attempt with the team since wide receiver Brandon Banks (Dec. 11, 2011 vs. NE)... Made his first start as a member of the Redskins in overtime win at DAL (10/27), his first NFL start since Dec. 8, 2011 as a member of the Cleveland Browns. Completed 25-of-30 passes for 299 yards and a passer rating of 94.3. Completion percentage of 83.3 was the highest of his career among games he has started and was the fourth-highest completion percentage by a Redskins quarterback with at least 20 attempts since the 1970 AFL-NFL merger. Scored on a seven-yard run in the third quarter, the second rushing touchdown of his career and his first since Nov. 7, 2010 as a member of the Browns. Earned GMC Never Say Never Moment of the Week for his performance... Active but did not play at MIN (11/2), vs. TB (11/16) and at SF (11/23)... Started at IND (11/30) and completed 31-of-47 passes with a passer rating of 113.1 and set career highs in passing yards (392) and passing touchdowns (three). The 300-yard passing effort was the second of his career and his first since Oct. 2, 2011... Started and completed 20-of-32 passes for 199 yards with two interceptions vs. STL (12/7)... Started and completed four-of-seven passes

for 39 yards at NYG (12/14) before exiting the game with a neck injury. Also recorded a 19-yard run, his longest rush since posting a career-long 20-yarder as a member of the Cleveland Browns on Nov. 27, 2011.

2013 (49ERS)

Appeared in relief in four games, throwing one pass — a 13-yard completion to Bruce Miller at JAX (10/27).

2012 (BROWNS)

Saw action in three games... Completed 9-of-17 attempts for 79 yards and one touchdown in an appearance at DEN (12/23).

2011 (BROWNS)

Started all 13 games in which he appeared... Completed 265-of-463 passes for 2,733 yards with 14 touchdowns and 11 interceptions... Threw a touchdown pass in each of the Browns' first five games, the first Brown to do so since Derek Anderson in 2007... Completed 19-of-39 passes for 210 yards and two touchdowns vs. MIA (9/25), as he completed a 14-yard touchdown pass to WR Mohamed Massaquoi with :43 remaining in regulation to lift the Browns to a 17-16 victory. Connected on 9-of-13 passes for 75 yards on the game-winning drive... Set Browns single-game records with 40 completions and 61 attempts for a career-high 350 yards vs. TEN (10/2). His 350 yards passing were the most by a Brown since Derek Anderson threw for 364 yards in November 2007... Tied his career-high for touchdown passes in a game with two in four contests.

2010 (BROWNS)

Played in eight games, starting all eight... Completed 135-of-222 passes for 1,576 yards and six touchdowns, setting a Browns rookie record with a 60.8 completion percentage and 74.5 passer rating. Led all NFL rookies in completion percentage... Made NFL debut at PIT (10/17), completing 23-of-33 passes for 281 yards and one touchdown. Also added 22 yards rushing on four carries... Earned his first win as an NFL starter at NO (10/24), as he completed 9-of-16 passes for 74 yards in a 30-17 victory. Also caught his first career pass for a 13-yard gain from RB Peyton Hillis... Recorded a 101.6 QB rating vs. NE (11/7), completing 14-of-19 passes for 174 yards while adding his first career rushing touchdown, a 16-yard scamper, to help beat the Patriots... Threw for 241 yards on 17-of-28 passing with a touchdown and carried four times for a career-high 39 yards at JAX (11/21)... Completed 19-of-25 passes for 243 yards with two touchdowns, resulting in a career-high passer rating of 132.6 at CIN (12/19).

COLLEGE

Starred at Texas from 2006-09, earning 45 victories in 53 career starts to finish as the winningest quarterback in NCAA history at the time... Completed 1,157-of-1,645 passes for 13,253 yards with 112 touchdowns and 45 interceptions, while adding 447 rushes for 1,571 yards and 20 touchdowns... At the time, was the only quarterback in college annals to win at least 10 or more games in each of his four seasons... Finished his collegiate career owning 47 school records... Career pass completion percentage of 70.33 ranked second in NCAA history behind Colt Brennan (70.39)... His 13,253 passing yards ranked sixth in college football annals and his 112 passing touchdowns ranked seventh all-time in NCAA history... As a senior in 2009, received the Maxwell Award, Davey O'Brien Award and Johnny Unitas Golden Arm Award. Also was named the Big-12 Player of the Year...





Completed 332-of-470 passes for 3,521 yards, 27 touchdowns and 12 interceptions in 2009... In 2008, completed a school-record 332 completions on 433 attempts, setting an NCAA season-record with his completion percentage of 76.67 and threw for a career-high 3,859 yards and 34 touchdowns... Completed 276-of-424 passes for 3,303 yards, 22 touchdowns and a passer rating of 139.16 in 2007... Named Big 12 Offensive Freshman of the Year and All Big-12 Second Team, completing 217-of-318 passes for 2,570 yards and 29 touchdowns in 2006.

PERSONAL

Attended Jim Ned H.S. in Tuscola, Texas, where his father, Brad, served as head coach of the football team. Was a two-time Associated Press 2A Offensive MVP and first-team all-state pick... Finished his prep career as the all-time leading passer in Texas 2A history and sixth overall across all size classifications in Texas history, completing 536-of-849 pass attempts for 9,344 yards. and 116 touchdowns... Was also a four-year starter in basketball and was an all-state selection as a junior... Was a three-time regional qualifier in track, including the mile relay and 110M hurdles. His wife, Rachel, was a middle-distance track and field athlete for Baylor University... Grandfather, Burl McCoy, is a member of the Abilene Christian University Sports Hall of Fame for his exploits both as an athlete and as the former women's basketball coach... Brother, Case, played quarterback at Texas as well... Graduated with a degree in sports management... In 2014, participated in Robert Griffin III's Friday Night Lights camp for 300 boys and girls at Anacostia (D.C.) High School, volunteered at the Redskins' annual All-Star Survivors Celebration, participated in the Get the Ball Rolling Flag Football Experience with 120 middle school students at Redskins Park and distributed Thanksgiving food to 3,000 Prince George's County residents in need at the team's annual Harvest Feast... Born Daniel Colt McCoy on Sept. 5, 1986 in Hobbs, N.M.

CAREER HIGHS

SINGLE-GAME 61, vs. Tennessee (10/02/11) **Pass Attempts: Pass Completions:** 40, vs. Tennessee (10/02/11) Yards Passing: 392, at Indianapolis (11/30/12) Long (Passing): 56, vs. Cincinnati (09/11/11) **Passing Touchdowns:** 3, at Indianapolis (11/30/12) Passer Rating: 138.9, vs. Tennessee (12 att., 10/19/14) **Carries:** 9, vs. Seattle (10/23/11) **Rushing Yards:** 39, at Jacksonville (11/21/10) Long (Rushing): 20, at Cincinnati (11/27/11) **Rushing Touchdowns:** 1, twice, last at Dallas (10/27/14)

YEAR-BY-YEAR STATS

Lg	Rate
47	74.5
56	74.6
21	85.2
70t	96.4
-	-
70t	78.2
	47 56 21 70t

RUSH	IING					
Year	Team	Att	Yds	Avg	Lg	TD
2010	Cle	28	136	4.9	18	1
2011	Cle	61	212	3.5	20	0
2012	Cle	4	15	3.8	15	0
2013	SF	6	-6	-1	-1	0
2014	Was	16	66	4.1	20	1
Caree	r	115	423	3.7	20	2

ADDITIONAL

Record as Starter: 7-18 (0.280) career; 1-3 (0.250) with Redskins **Fumbles-Lost:** 1-0 in 2010, 11-2 in 2011, 5-1 in 2014 **Fourth Quarter Comeback Wins:** 2 (9/25/11 vs. MIA, 10/19/14 vs. TEN) **300-Yard Passing Games:** 2 (1 in 2011, 1 in 2014)



ALFRED MORRIS

RUNNING BACK 5-10 | 224 DOB: 12/12/88



4th NFL Season Florida Atlantic Pine Forest H.S. (Pensacola, Fla.)

HONOR ROLL

Two-time Pro Bowl selection (2013-14 seasons) Redskins Walter Payton Man of the Year (2013) Second-team *Associated Press* All-Pro (2012) PFW/PFWA All-Rookie Team (2012)

MILESTONES

NFL debut: 9/9/12 (at NO)... First rushing TD: 9/9/12 (at NO, 1 yard)... First multi-TD game rushing: 9/9/12 (at NO, 2)... First 100-yard rushing game: 9/30/12 (at TB, 113 yards)... First 200-yard rushing game: 12/30/12 (vs. DAL, 200 yards)... First reception: 9/30/12 (at TB, -4 yards from Robert Griffin III)

TRANSACTIONS

Selected by the Washington Redskins in the sixth round (173rd overall) of the 2012 NFL Draft.

PRO

Entered 2015 having started all 48 regular season games and one postseason game in his first three NFL seasons from 2012-14... His 2,888 rushing yards from 2012-13 were second in the NFL to only Adrian Peterson. His 2,888 yards in those years rank ninth-most in NFL history among players in their first two seasons.... In his debut season, set the Redskins single-season rushing record with 1,613 yards on 335 carries and 13 touchdowns, all team rookie records... His 1,613 rushing yards as a rookie were secondmost in the NFL in 2012 behind only MVP Adrian Peterson and were the third-most by a rookie in NFL history, behind Eric Dickerson and George Rogers.

YEAR-BY-YEAR

2015 (REDSKINS)

Gained game-high 121 rushing yards on 25 carries vs. MIA (9/13), recording his 12th career 100-yard rushing game to tie him with Earnest Byner, Terry Allen and George Rogers for fifth-most in franchise history. Became the sixth player in franchise history to reach 4,000 career rushing yards as a member of the Redskins, joining John Riggins, Clinton Portis, Larry Brown, Stephen Davis and Terry Allen... Started vs. STL (9/20), recording 18 carries for 59 yards and pushing him past Allen for fifth-most career rushing yards in team history... Rushed for 19 yards on six carries at NYG (9/24)... Recorded 17 carries for 62 yards vs. PHI (10/4), including a 16yard gain to jump start the Redskins' 90-yard game-winning drive... Rushed eight times for 15 yards at ATL (10/11)... Gained 21 yards on 11 carries and caught one pass for 11 yards at NYJ (10/18)... Carried six times for five yards and caught one pass for two yards in the largest comeback win (24 points) in team history vs. TB (10/25)... Rushed four times for 10 yards at NE (11/8)... Gained 92 yards on 15 carries and caught three passes for 14 yards in a win vs. NO (11/15)... Limited with a rib injury to two carries at CAR (11/22)... Recorded 78 rushing yards on 23 carries in a win vs. NYG (11/29). Moved past Earnest Byner (990) for sixth-most rushing attempts in team history and became only the sixth player to record 1,000 carries with the Redskins (John Riggins, Clinton Portis, Larry Brown, Stephen Davis and Terry Allen)... Gained 12 yards on six carries vs. DAL (12/7)... Gained 24 yards on 11 carries with a touchdown at CHI (12/13)... Led team with 84 yards on 14 carries including a career-long 48-yard run in a win vs. BUF (12/20)... Rushed 17 times for a team-high 49 yards in a division-clinching win at PHI (12/26).

2014 (REDSKINS)

Started all 16 games for a third straight season, gaining 1,074 rushing yards on 265 carries and posting career highs in receptions (17) and receiving yards (155).... Earned his second consecutive Pro Bowl berth, becoming the first Redskins running back selected to consecutive Pro Bowls since Stephen Davis in 1999-2000... Started at HOU (9/7), gaining 91 yards on 14 carries (6.5 avg.)... Started vs. JAX (9/14), gaining 85 yards on 22 carries (3.9 avg.) with two touchdowns. Eclipsed the 3,000-yard career rushing mark in his 34th career game, the fastest in team history. Scored his 22nd career rushing touchdown, tying Don Bosseler for ninth in team history... Gained 77 yards on 23 carries at PHI (9/21) and entered the Top 10 in career rushing yardage in Redskins history, surpassing Don Bosseler (3,112)... Recorded 12 carries for 63 yards with a touchdown vs. NYG (9/25), passing Ladell Betts (3,176) for ninth-most rushing yardage in franchise history and tying him with Cliff Battles (23) for eighth-most rushing touchdowns in franchise history. Also matched his previous career highs in receptions (three) and receiving yards (27)... Started and gained 29 yards on 13 carries vs. SEA (10/6)... Started and rushed for 41 yards on 13 carries and caught one pass for 14 yards at ARI (10/12)... Started and recorded 18 carries for 54 yards (3.0 avg.) vs. TEN (10/19)... Started and gained 73 yards on 18 rushing attempts at DAL (10/27), passing Mike Thomas (3,359) for No. 8 on the Redskins' all-time rushing yardage list in the process. Scored his fourth rushing touchdown of the year on a five-yard touchdown run, the 24th of Morris' career, pushing him past Cliff Battles (23) into sole possession of eighth place on the Redskins' all-time list. Extended his streak of consecutive games against Dallas with at least one rushing touchdown to five games, the longest in team history. Recorded a season-long 29-yard carry in the third quarter... Started and gained a then-season-high 92 yards on 19 carries and matched season high with two rushing touchdowns at MIN (11/2). Passed Earnest Byner for sole possession of seventh in team history with his 26th career rushing touchdown. Recorded rushing touchdowns in consecutive games for the first time since Weeks 8-9 of the 2013 season... Started and recorded 96 rushing yards on 20 carries and posted a career-high 36 receiving yards on two receptions vs. TB (11/16). Passed Cliff Battles (3,511) for seventh-most career rushing yards in team history and passed Don Bosseler (775) and Ladell Betts (776) for ninth-most rushing attempts in team history... Recorded a season-high 125 rushing yards on 21 carries with one rushing touchdown in a start at SF (11/23). Was his 11th career 100-yard rushing game and his first since Week 10 of the 2013 season at Minnesota... Started at IND (11/30) and gained 67 yards on 17 carries (3.9 avg.) and added three receptions for 16 yards... Gained six yards on eight carries and caught one pass for 11 yards in a start vs. STL (12/7)... Started and accrued 49 yards on 14 carries at NYG (12/14)... Started and gained 83 yards on 21 carries with one touchdown vs. PHI (12/20). Broke the 1,000-yard mark on the day, becoming only the fourth player in Redskins history to post three career 1,000-yard rushing seasons with the Redskins (Clinton Portis, 4; John Riggins, 4; Stephen Davis, 3). Joined Stephen Davis (1999-2001) as the only players in team history to rush for 1,000 yards in three consecutive seasons... Started vs. DAL (12/28) and gained 43 yards on 12 carries, passing Earnest Byner (3,950) for sixth-most rushing



yards in team history.

2013 (REDSKINS)

Started all 16 games, rushing 276 times for 1,275 yards (4.6 avg.) with seven touchdowns... Started and rushed 12 times for 45 yards (3.8 avg.) with one touchdown vs. PHI (9/9)... Started and posted his eighth career 100-yard rushing game at GB (9/15), carrying 13 times for 107 yards with a careerhigh 8.2 avg. per carry... Started vs. DET (9/22) and recorded 73 yards on 15 carries (4.9 avg.) and scored the 15th rushing touchdown of his career on a 30-yard run in the second quarter... Started at OAK (9/29) and registered 71 yards on 16 carries (4.4 avg.)... Started at DAL (10/13) and rushed for 81 yards and matched his then-season high with 16 carries (5.1 avg.). Scored his third rushing touchdown of the season on a then-career-long 45-yard run in the third quarter... Had game highs in carries (19) and rushing yards (95) vs. CHI (10/20)... Started and rushed for 93 yards on 17 carries (5.5 avg.) and a touchdown at DEN (10/27)... Started and recorded his ninth career 100-yard rushing game vs. SD (11/3), carrying 25 times for 121 yards (4.8 avg.) and a touchdown... Started and posted season highs in rushing attempts (26) and rushing yards (139) at MIN (11/7). The 100yard game was the 10th of Morris' career, tying him with Clinton Portis for eighth-most 100-yard rushing games in team history. He posted consecutive 100-yard rushing games for the first time since posting three straight in Weeks 12-14 last season... Started and gained 93 yards on 22 carries (4.2 avg.) at PHI (11/17)... Started and gained 52 yards on 14 carries (3.7 avg.) vs. SF (11/25)... Started and rushed 11 times for 26 yards (2.4 avg.) and a touchdown vs. NYG (12/1). Also added career highs in receptions (three) and receiving yards (27)... Started and gained 31 yards on 12 carries (2.6 avg.) vs. KC (12/8)... Started and rushed 18 times for 98 yards (5.4 avg.) at ATL (12/15)... Started and gained 88 yards on 24 carries and added a rushing touchdown vs. DAL (12/22). Became the 13th player in team history to rush for 20 career touchdowns with the Redskins... Started and gained 62 rushing yards on 16 carries (3.9 avg.) at NYG (12/29). Also added two receptions for 21 yards (10.5 avg.).

2012 (REDSKINS)

Selected by the Redskins with the draft pick received from Minnesota in exchange for QB Donovan McNabb... Started all 17 games (including postseason) for Washington and rushed 335 times for 1,613 yards and 13 touchdowns, all team rookie records. His 1,613 rushing yards broke Clinton Portis' team record (1,516 in 2005) and were the third highest total by a rookie in NFL history... Named a Pro Bowl Alternate... Started at running back in his NFL debut in a season-opening win at NO (9/9), finishing the game with 28 carries for 96 yards and the first two touchdowns of his career. Became the third Redskins rookie since the merger to score a rushing touchdown in Week 1, joining Michael Westbrook (1995) and Kelvin Bryant (1986) ... Started at running back at STL (9/16) and had 16 carries for a team-high 89 yards, in the process becoming the first Redskins running back to post 85-plus-yard games in Weeks 1-2 since Stephen Davis in 1999... Started at running back vs. CIN (9/23), registering 17 rushing attempts for 78 yards and one touchdown on the ground. His third touchdown in the first three weeks made him the first Redskins rookie to score three rushing touchdowns in the first three weeks since Ray McDonald (1967)... Started at running back at TB (9/30), notching his first 100-yard rushing day with 113 yards on 21 carries (5.4 avg.). He and Robert Griffin III beacme the first pair of rookie teammates in NFL history to each rush for four touchdowns over their team's first four games, according to the Elias Sports Bureau... Started vs. ATL (10/7), and had a then-career-high 115 yards on 18 carries. He joined Eric Dickerson as the only rookies in NFL history to rush for at least 75 yards in each of their team's first five games, according to the Elias Sports Bureau. He joined Larry Brown (1972), John Riggins (1983), George Rogers (1986), Earnest Byner (1991) and Terry Allen (1996) as the only backs in team history since the merger to open a season with at least 75 yards in the first five games of a season... Started and rushed 16 times for 47 yards (2.9 avg.) with a touchdown vs. MIN (10/14)... Started at NYG (10/21) and rushed 22 times for a career-high 120 yards (5.5 avg.), marking his third career 100-yard rushing performance. Also had a career-high two receptions for 10 yards (5.0 avg.). Earned Pepsi Rookie of the Week honors... Started at PIT (10/28) and rushed 13 times for 59 yards (4.5 avg.). Became the first Redskins rookie since at least 1970 to have seven 50-yard rushing games in the first eight games of a season... Started vs. CAR (11/4), and rushed for 76 yards on 13 carries (5.8 avg.). His 793 rushing yards through nine games, the most by a rookie through nine games since Adrian Peterson rushed for 1,081 yards through nine games as a rookie with Minnesota in 2007... Started in a win vs. PHI (11/18) and gained 76 rushing yards on 20 carries, giving him 869 rushing yards through 10 games, making him the 12th NFL rookie since the 1970 AFL-NFL merger to rush for 850 yards or more in the first 10 games of a season. Was the first Redskins rookie to accomplish the feat... Rushed for 113 yards on 24 carries (4.7 avg.) with one touchdown in a Thanksgiving Day win at DAL (11/22)... Started on Monday Night Football vs. NYG (12/3) and rushed for a career-high 124 yards on 22 carries, his fifth 100-yard rushing effort of the season. Morris' five 100-yard rushing games became the most by a Redskins rookie in a single season since the 1970 NFL-AFL merger. With a 19-yard run in the first quarter, he eclipsed 1,000 rushing yards for the season and became the first 1,000-yard rusher for the Redskins since Clinton Portis in 2008. It represents the 23rd 1,000-yard rushing season by a Redskins player in team history and only the second by a rookie. Morris broke the Redskins' record for rushing yards by a rookie with a 16-yard gain in the third quarter that pushed him past Reggie Brooks' former rookie record of 1,063 rushing yards for the Redskins during the 1993 season... Started in a win vs. BAL (12/9) and notched his third straight 100-yard rushing day, being credited with 23 carries for 122 yards and one touchdown. The league later amended his yardage total to 129, a career high. The 100-yard rushing game was his sixth of the season, marking the most 100-yard rushing games in a season by a Redskin since 2008 (Clinton Portis - six). Earned Pepsi Rookie of the Week honors for the performance, his second such award of the season ... Started in a win at CLE (12/16) and finished the game with 26 carries for 87 rushing yards and two touchdowns. The two rushing touchdowns gave him nine on the season, surpassing Skip Hicks (eight in 1998) to set the Redskins' record for rushing touchdowns in a rookie season. The game was his' second multi-touchdown game of his career and his first since his NFL debut at New Orleans in Week 1... Started in a win at PHI (12/23) and gained 91 yards on 22 carries with one rushing touchdown. With the touchdown, he tied Pro Football Hall of Famer Charley Taylor for the Redskins' rookie record for total touchdowns in a season (10 in 1964). His 10 touchdowns this season mark the 12th double-digit rushing touchdown season in team history and the first since Clinton Portis in 2007 (11)... Started in a divisionclinching win vs. DAL (12/30) and rushed 33 times for 200 rushing yards with three touchdowns, all career highs. Finished the season with 1,613 yards, breaking Clinton Portis' team record for rushing yards in a season (1,516 in 2005). Finished second in the NFL in rushing yards (1,613) and rushing touchdowns (13) this season behind Minnesota's Adrian Peterson and Houston's Arian Foster, respectively. His three rushing touchdowns vs. DAL tied a Redskins' team record, marking the 22nd time a Redskin has rushed for three touchdowns in a game. The 200-yard performance was a Redskins rookie record and the first by a Redskin of any experience level since Gerald Riggs' team-record 221 yards on Sept. 17, 1989, vs. Philadelphia. The game was his seventh 100-yard rushing performance of the season, the most by a Redskin since Portis in 2005 (nine).

COLLEGE

Left Florida Atlantic as the school's all-time leading rusher, finishing his career with 3,529 career rushing yards... His 733 career carries and 27 career rushing touchdowns are also school records... Also added 30 receptions for 300 yards and four receiving touchdowns in his career... Finished his career with 16 games of 100 rushing yards or more, including six of his final eight games with the program... Played in 47 games at Florida Atlantic, starting 35... Twice named the University and the Athletic Department's 2012 Male Student Athlete of the Year... Was the team's Co-MVP for his play in 2011...

MORRIS



As a senior, finished second in the Sun Belt in rushing yards (1,186) and was named second-team All-Sun Belt... As a junior, was 72 yards shy of becoming the first player in FAU history to post consecutive 1,000-yard seasons... As a sophomore in 2009, secured the Sun Belt rushing title and the school record with 1,392 rushing yards... Played for legendary coach Howard Schnellenberger, a former Redskins draft pick.

PERSONAL

Played in two all-star games, including the East/West Shrine game... Attended Pine Forest (Fla.) H.S., where he saw action on both sides of the ball... Rushed for 1,049 yards as a senior and recorded 17 touchdowns for the Eagles... Defensively, he recorded 147 tackles and five interceptions... Was named Northwest Florida MVP and first-team All-State and was a game MVP... Participated in the PSA All-Star Game... Was an exercise science major at FAU... Was a consistent member of the FAU Athletic Department's 3.0 GPA list... Son of Yvonne and Ronald Morris... Born in Pensacola, Fla on Dec. 12, 1988... Famously drives a 1991 Mazda 626 — referred to as "The Bentley" — which he purchased from his pastor while in college.

COMMUNITY

Was named the Redskins' 2013 Walter Payton Man of the Year for his contributions both on the field and in the community. Was so instrumental to the Washington Redskins Charitable Foundation's impact on area children that he contributed at the Leadership Council Meeting to help the Foundation achieve its mission... In 2014, combined his love of movies and philanthropy by working with WRCF and the just keep livin foundation to create the Movies with Morris event. He hosted and raised money for afterschool exercise and wellness programs with actor Matthew McConaughey at Alamo Drafthouse in Ashburn, having several teammates host special showings of their favorite films... Was active in nearly all WRCF events and teammate events in 2014, including the annual IIIB Pink Tie Gala, Fuel Up to Play 60 Mini-Combines, Ryan Kerrigan's Blitz for the Better foundation Ruth's Chris celebrity waiter night, Back to School Shopping Sprees, the Walking with Anthony Foundation dinner and silent auction, Redskins Salute to Play 60 at Joint Base Andrews, Hometown Huddle events, dressing in a Captain America costume at Georgetown Pediatric Hospital, USO Turkeys for Troop, Harvest Feast, Leckie (D.C.) Elementary School renovation, Covered for the Holidays, Skins Santa Shoppe and more... In 2013, Participated in a surprise school visit to Glen Forest Elementary School in Fairfax, Va... Helped Macy's send 200 children back to school in style at the Macy's Back to School Shopping Spree... Received the "Role Model of the Year" Award from the National Conference on Citizenship... Attended the Salute to Play 60 Military challenge kickoff event at Joint Base Andrews... Contributed to the High School Football Forum... Volunteered at the All-Star Survivors Celebration at Redskins Park to support women battling breast cancer... Participated in Hometown Huddle, which helps motivate children to be active and adopt healthy eating habits... Participated in the Georgetown Pediatric Halloween Party, dressing up as Captain America and visiting children at Georgetown Hospital... Participated in Coca-Cola's Get the Ball Rolling Flag Football Experience... Worked with his teammates for the Kaiser Thriving Schools Play 60 Mini-Combine... Made a Play 60 Super School visit to Glebe Elementary School... Attended and distributed food at the Redskins' annual Harvest Feast event ... Worked as a celebrity waiter for Ryan Kerrigan's Blitz for the Better Foundation fundraising event at Ruth's Chris Steak House... Attended Darrell Green's annual Christmas With The Redskins party... Volunteered during the Smashing Walnuts Foundation fundraiser in honor of Gabriella Miller... Assisted the Washington Redskins Charitable Foundation with the annual Skins Santa Shoppe event to distribute more than 1,000 toys to underserved youth.

YEAR-BY-YEAR STATS

RUSH	IING							
Year	Team	GP	GS	Att	Yds	Avg	Lg	TD
2012	Was	16	16	335	1613	4.8	39t	13
2013	Was	16	16	276	1275	4.6	45t	7
2014	Was	16	16	265	1074	4.1	30	8
2015	Was	15	15	183	651	3.6	48	1
Caree	r	63	63	1059	4613	4.4	48	29
RECE	IVING							
RECE Year	IVING Team	GP	GS	No	Yds	Avg	Lg	TD
		GP 16	GS 16	No 11	Yds 77	Avg 7.0	Lg 20	TD 0
Year	Team					0	•	
Year 2012	Team Was	16	16	11	77	7.0	20	0
Year 2012 2013	Team Was Was	16 16	16 16	11 9	77 78	7.0 8.7	20 17	0 0
Year 2012 2013 2014	Team Was Was Was Was	16 16 16	16 16 16	11 9 17	77 78 155	7.0 8.7 9.1	20 17 26	0 0 0

ADDITIONAL

Fumbles-Lost: 4-3 in 2012, 5-4 in 2013, 2-0 in 2014

POSTSEASON

	02110 011							
Year	Team	GP	GS	Att	Yds	Avg	Lg	TD
2012	Was	1	1	16	80	5.0	18	0
NFL t	otals	1	1	16	80	5.0	18	0

CAREER HIGHS

SINGLE-GAME	
Carries:	33, vs. Dallas (12/30/12)
Rushing Yards:	200, vs. Dallas (12/30/12)
Long (Rushing):	48, vs. Buffalo (12/20/15)
Rushing Touchdown	3 , vs. Dallas (12/30/12)
	3, multiple times, last vs. New Orleans (11/15/15)
Receiving Yards:	27, twice, last vs. NY Giants (09/25/14)
Long (Receiving):	26, vs. NY Giants (09/25/14)

RANKS IN REDSKINS HISTORY

Category	Rank	No.
Rushing Average:	1st	4.36
Rushing Yards:	5th	4,613
Rushing Attempts:	5th	1,059
Rushing Touchdowns:	7th	29



MORGAN MOSES

Tackle 6-6 | 318 DOB: 3/3/91



2nd NFL Season Virginia Meadowbrook H.S. (Richmond, Va.)

HONOR ROLL

2015 Redskins Ed Block Courage Award

MILESTONES

NFL debut: 9/14/14 (vs. JAX)... First NFL start: 11/24/14 (at SF)

TRANSACTIONS

Selected by the Washington Redskins in the third round (66th overall) of the 2014 NFL Draft.

YEAR-BY-YEAR

2015 (REDSKINS)

Earned the Redskins' 2015 Ed Block Courage Award, earning the starting right tackle role a year after a Lisfranc injury prematurely ended his rookie season... Started at right tackle and helped the Redskins rush for 161 yards vs. MIA (9/13)... Helped the Redskins post 182 rushing yards in a start at right tackle vs. STL (9/20)... Started at right tackle vs. NYG (9/24)... Started at right tackle vs. PHI (10/4), helping the offense go 90 yards on its final drive for a come-from-behind victory... Started at right tackle at ATL (10/11) and at NYJ (10/18)... Started at right tackle in the largest comeback win (24 points) in team history vs. TB (10/25)... Started at right tackle at NE (11/8)... Started at right tackle vs. NO (11/15), blocking for the Redskins' first combined 300-yard passing game/200-yard rushing game since Super Bowl XXII... Started at right tackle at CAR (11/22)... Started at right tackle and helped Kirk Cousins throw for his fourth 300-yard game of the season in a win vs. NYG (11/29)... Started at right tackle vs. DAL (12/7)... Started at right tackle in a win at CHI (12/13)... Started at right tackle for Cousins' team-record-setting sixth 300-yard passing game of the season in a win vs. BUF (12/20)... Started at right tackle and fought through an ankle injury in a division-clinching win at PHI (12/26).

2014 (REDSKINS)

Played in eight games and made one start as a rookie... Inactive at HOU (9/7)... Made NFL debut vs. JAX (9/14)... Inactive at PHI (9/21)... Contributed on special teams vs. NYG (9/25)... Saw action on offense and special teams vs. SEA (10/6)... Inactive at ARI (10/12) and vs. TEN (10/19)... Played on special teams at DAL (10/27) and at MIN (11/2)... Saw significant action in relief of an injured Trent Williams vs. TB (11/16)... Made first career NFL start at left tackle and helped Alfred Morris post 125 rushing yards at SF (11/23)... Contributed on special teams at IND (11/30)... Active but did not play vs. STL (12/7).


COLLEGE

Played at Virginia from 2010-13, starting 43 of the 48 career games in which he played — 30 at right tackle and 12 at left tackle... Received All-ACC third-team honors as a senior in 2013 while helping Kevin Parks become the Cavaliers' first 1,000-yard rusher in a season since 2004... Was a Coaches All-ACC honorable mention selection as a junior in 2012, starting 11 of 12 games and helping UVA amass more than 500 yards of total offense multiple times in a season for the first time since 2004... Was one of 13 players to start all 13 games for the Cavaliers in 2011... Appeared in 11 of Virginia's 12 games as a freshman, making his collegiate debut against Richmond. Made first collegiate start against UNC, becoming the seventh true freshman nationally to start at offensive tackle in 2010 when he started at right tackle against the Tar Heels.

PERSONAL

Attended Meadowbrook H.S. in Richmond, Va., and also played prep football at Fork Union Military Academy in 2009... Two-time all-state, all-region and all-district selection... Two-time Richmond Times-Dispatch firstteam All-Met selection... Was a Parade and SuperPrep All-American who was rated as a four-star prospect by Rivals.com and Scout.com... Listed as the No. 2 player in Virginia for the class of 2009 by Rivals.com... Visited hematology patients at a Washington, D.C. Ronald McDonald House and also stressed the importance of staying on the right path on a panel at the Fairfax Juvenile Detention Center in 2014... Son of Marion and Morris Moses... Born March 3, 1991.

YEAR-BY-YEAR STATS					
GAMES/STARTS					
Year	Team	G	GS		
2014	Was	8	1		
2015	Was	15	15		
Career		23	16		



TRENT MURPHY

Linebacker 6-5 | 258 DOB: 12/22/90

2nd NFL Season Stanford Brophy College Prep (Phoenix, Ariz.)

MILESTONES

NFL debut: 9/7/14 (at HOU)... First NFL start: 10/27/14 (at DAL)... First sack: 11/2/14 (at MIN, Teddy Bridgewater)

TRANSACTIONS

Selected by the Washington Redskins in the second round (47th overall) of the 2014 NFL Draft.

YEAR-BY-YEAR

2015 (REDSKINS)

Contributed three assisted tackles in a start vs. MIA (9/13)... Recorded two tackles (one solo) in a win vs. STL (9/20)... Added three assisted tackles at NYG (9/24)... Notched two tackles (one solo) vs. PHI (10/4), also adding a sack and a fumble recovery on a last-ditch cross-field lateral to end the game... Posted four tackles (two solo) at ATL (10/11)... Added an assisted tackle at NYJ (10/18) and vs. TB (10/25)... Recorded three tackles at NE (11/8)... Registered five tackles (one solo) and a half-sack in a win vs. NO (11/15)... Recorded three tackles (two solo) at CAR (11/22)... Contributed on defense and special teams in a win vs. NYG (11/29)... Posted two solo tackles and a sack vs. DAL (12/7)... Set a new single-season career high by pushing his sack total to 3.5 with a 10-yard sack in a win at CHI (12/13). Forced and recovered a fumble on the play... Posted a solo tackle in a win vs. BUF (12/20)... Contributed on defense and special teams in a division-clinching win at PHI (12/26).

2014 (REDSKINS)

Played in 15 games with eight starts as a rookie, compiling 32 tackles (22 solo), 2.5 sacks, two forced fumbles and a fumble recovery as a rookie... Contributed on defense and special teams in NFL debut at HOU (9/7) and vs. JAX (9/14)... Made one solo tackle at PHI (9/21)... Recorded a careerhigh four tackles (one solo) vs. NYG (9/25)... Added a solo tackle vs. SEA (10/6)... Contributed on defense at ARI (10/12)... Made three tackles (one solo) vs. TEN (10/19)... Made first career start in an overtime win at DAL (10/27), adding a solo tackle and the first fumble recovery and pass defensed of his career... Started and contributed four tackles (three solo) including his first NFL sack at MIN (11/2)... Started and recorded a sack for a second consecutive game among his two tackles vs. TB (11/16)... Started and registered five tackles (four solo) and a forced fumble at SF (11/23)... Started and made three solo tackles at IND (11/30)... Started and added three tackles (two solo) including a split-sack with Jason Hatcher... Started and posted six tackles (four solo) at NYG (12/14)... Started and exited the game with an injury vs. PHI (12/20)... Made three assisted tackles at NE (11/8).

COLLEGE

Played at Stanford from 2009-13, starting 42 of the 44 career games in which he appeared... Finished career with 32.5 career sacks (third in Stanford history) and 52.5 career tackles for loss (fifth)... Was a consensus All-American as a redshirt senior in 2013, earning first-team honors from Walter Camp, AFCA, FWAA, SI.com, ESPN.com, Phil Steele and The Sporting News, as well as second-team honors from the Associated Press, USA Today, Athlon Sports and CBSSports.com after leading the nation with 15.0 sacks. Team captain recorded 62 tackles (37 solo), two forced fumbles, six pass breakups and one blocked kick in addition to adding a 30-yard interception return for touchdown against Washington State... Was an All-Pac-12 performer at defensive end in 2012, starting all 14 games and leading the Cardinal with 10.0 sacks, the program's most since 2004. Notched his first career interception at Washington and returned it 40 yards for a touchdown... Started all 13 games and posted 40 tackles and 6.5 sacks in 2011... Limited by injury to two games in 2010 after not appearing in game action in 2009... Also participated in track and field in spring 2011, throwing a 158-5 in discus at the Payton Jordan Invitational.

PERSONAL

Attended Brophy College Preparatory in Phoenix, where he was the Arizona Republic All-State Defensive Player of the Year in 2008... Posted 59 tackles, 9.5 sacks, three fumble recoveries and two blocked field goals as a team captain as a senior... Helped team to runner-up Arizona Division 5A1 finish as a senior one year after winning a state title as a junior... Also lettered in basketball and track. Was a state champion in discus after throwing 193, a school record... Rated as the nation's 41st-best strong side defensive end and 19th-best recruit in Arizona by Rivals.com... Majored in science, technology and society and minored in political science... Hobbies include team roping, volunteering, steer wrestling, fishing and spending time with family... Full name: Trenton Allen Murphy... Son of Jerry and Laurie Murphy... Older sister, Kayli, played basketball at Arizona State... Born Dec. 22, 1990.

COMMUNITY

Was active with the Washington Redskins Charitable Foundation as a rookie in 2014... Raised money for Redskins Read book drive to help promote literacy... Stressed the importance of staying on the right path on a panel at the Fairfax Juvenile Detention Center... Visited hematology patients at a Washington, D.C. Ronald McDonald House... Greeted fans before a cooking demonstration and Q&A about healthy eating habits at Fit Fest in Richmond... Welcomed Richmond children to training camp at the Bon Secours training camp facility in Richmond... Helped provide school supplies and clothes to hundreds of kids in Richmond for the Back to School Shopping Spree presented by Macy's... Taught children the importance of exercising for 60 minutes a day at Andrews Air Force Base for the Redskins Salute to Play 60 event... Coached women through football drills at Redskins Park on WOW Ladies Night Out... Welcomed and distributed toys for 1,100 children in the Redskins' locker room at FedExField at the team's annual Skins Santa Shoppe.

YEAR-BY-YEAR STATS

DEFE	NSE							
Year	Team	G	GS	Tack	Solo	Sack	INT	PD
2014	Was	15	8	32	22	2.5	0	1
2015	Was	15	14	31	11	3.5	0	0
Caree	r	30	22	63	33	6	0	1

*Tackle stats according to STATS, LLC

ADDITIONAL Fumbles Forced-Recovered: 2-1 in 2014, 1-2 in 2015

2015 WASHINGTON REDSKINS MEDIA GUIDE



TY NSEKHE

TACKLE 6-8 | 325 DOB: 10/27/85



1st NFL Season Texas State Bowie H.S. (Arlington, Texas)

MILESTONES

NFL debut: 9/16/12 (vs. WAS)... First NFL start: 10/18/15 (at NYJ)... Redskins debut: 9/13/15 (vs. MIA)

TRANSACTIONS

Originally entered the NFL with the Indianapolis Colts as a free agent on August 1, 2012... Waived by the Colts on September 1, 2012... Claimed off waivers by the St. Louis Rams on September 2, 2012... Waived by the Rams on September 27, 2012... Signed to the Rams' practice squad on September 30, 2012... Waived by the Rams on September 3, 2013... Signed with the New Orleans Saints on January 6, 2014... Waived by the Saints on September 9, 2014... Signed with the Washington Redskins on February 10, 2015... Waived by the Redskins on May 4, 2015... Signed with the Redskins on May 11, 2015.

YEAR-BY-YEAR

2015 (REDSKINS)

Contributed in reserve vs. MIA (9/13)... Active but did not play vs. STL (9/20)... Played on special teams at NYG (9/24)... Active but did not play vs. PHI (10/4) and at ATL (10/11)... Made first NFL start at NYJ (10/18), opening the game at left tackle in place of an injured Trent Williams... Played on offense and special teams in the largest comeback win (24 points) in team history vs. TB (10/25)... Contributed on special teams at NE (11/8)... Played on offense and special teams in a win vs. NO (11/15)... Played on offense and special teams at CAR (11/22), vs. NYG (11/29), vs. DAL (12/7)... Saw extended action following various injuries to Morgan Moses in wins at CHI (12/13) and vs. BUF (12/20)... Contributed on offense and special teams in a division-clinching win at PHI (12/26).

2014 (SAINTS)

Joined the Saints on Reserve/Future contract before eventually being waived after Week 1... Also spent part of the 2014 season on the practice roster of the CFL's Montreal Alouettes.

2013 (RAMS)

Spent the offseason with the team but was waived on Sept. 3.

2012 (AFL/COLTS/RAMS)

Signed with the San Antonio Talons of the AFL on April 26... Recorded one tackle and five receptions for 32 yards in 11 games with 10 for San Antonio... Entered the NFL as a free agent with the Colts on Aug. 1... Waived by Indianapolis on Sept. 1 but claimed a day later by St. Louis... Appeared in two games for St. Louis, making his NFL debut vs. WAS (9/16)... Waived by the Rams on Sept. 27 but signed to the team's practice squad on Sept. 30.

2011 (AFL)

Played in 18 games with 17 starts for the Philadelphia Soul of the AFL... Caught eight passes for 91 yards with three touchdowns... Added three solo tackles and an assisted tackle... Joined the Soul on March 1.

2010 (AFL)

Played with the Dallas Vigilantes of the AFL.

2009 (af2)

Signed by the Corpus Christi Sharks of af2.

COLLEGE

Played at Texas State and Tarleton State during his collegiate career spanning 2003-06.

PERSONAL

Attended Bowie H.S. in Arlington, Texas, where he earned first-team allarea honors in 2002 and 2003... Last name pronounced "en-SECK-he"... Son of Diane Nsekhe... Born Oct. 27, 1985.

YEAR-BY-YEAR STATS

GAMES/STARTS						
Year	Team	G	GS			
2012	Stl	2	0			
2015	Was	12	1			
Career		14	1			



DASHAUN PHILLIPS

CORNERBACK 5-11 | 182 DOB: 1/3/91



1st NFL Season Tarleton State Duncanville (Texas) H.S.

MILESTONES

NFL debut: 11/29/15 (vs. NYG)

TRANSACTIONS

Originally entered the NFL with the Dallas Cowboys as a college free agent on May 12, 2014... Waived by the Cowboys on August 28, 2014... Signed to the New York Jets' practice squad on October 7, 2014... Waived by the Jets on September 5, 2015... Signed to the Washington Redskins' practice squad on September 15, 2015... Signed to the Redskins' active roster on November 27, 2015.

YEAR-BY-YEAR

2015 (JETS/REDSKINS)

Spent the offseason with the Jets before being waived on Sept. 5... Signed to the Redskins' practice squad in Week 2... Signed to the Redskins' active roster in Week 12 and made his NFL debut on special teams in a win vs. NYG (11/29)... Made a special teams tackle vs. DAL (12/7)... Contributed on special teams at CHI (12/13), vs. BUF (12/20) and at PHI (12/26).

2014 (COWBOYS/JETS)

Joined the Cowboys as a college free agent... Waived Aug. 28... Signed to the Jets' practice squad in October.

COLLEGE

Played collegiately at Division II Tarleton State from 2010-13, compiling 175 career tackles (110 solo), 12 interceptions (including one returned for touchdown) and three forced fumbles... Earned First-Team All-Lone Star Conference honors as a senior, posting 50 tackles and seven pass breakups... Was a Don Hansen First Team All-Super Region Four selection... Recorded 32 tackles and an interception as a junior in 2012... Led the conference and team with seven interceptions and 15 passes defensed during his redshirt sophomore season in 2011... Registered three interceptions, including one he returned for a touchdown, as a redshirt freshman in 2010.


PERSONAL

Attended Duncanville (Texas) H.S., where he was named the school's Most Valuable Player as a defensive back... Led team in interceptions as a junior with six... Named Academic All-District... Named first team All-District as a junior and senior... Tabbed as Defensive Back of the Year in District 8-5A in 2008... Member of District Championship team in 2008... Lettered three years in both football and track... Named team captain as a senior... Son of Cassandra Phillips... Has four siblings, Zion, Asia, Tara, and Jack... Majored in kinesiology... Born Jan. 3, 1991.

YEAR-BY-YEAR STATS

DEFENSE								
Year Team	G	GS	Tack	Solo	Sack	INT	PD	
2015 Was	5	0	0	0	0	0	0	
Career	5	0	0	0	0	0	0	

*Tackle stats according to STATS, LLC



RDAN

Tight End 6-2 237 DOB: 7/3/90



FLORIDA

HONOR ROLL

PFWA All-Rookie Team (2013)

MILESTONES

NFL debut: 9/9/13 (vs. PHI)... First NFL start: 10/27/13 (at DEN)... First reception: 9/9/13 (vs. PHI, 11 yards from Robert Griffin III)... First rec. TD: 9/15/13 (at GB, 3 yards from Robert Griffin III)... First 100-yard receiving game: 10/20/13 (vs. CHI)... First multi-TD game: 10/25/15 (vs. TB)

TRANSACTIONS

Selected by the Washington Redskins in the third round (85th overall) of the 2013 NFL Draft.

PRO

Entered 2015 having appeared in 20 games with six starts in his first two NFL seasons... Played in nine games with four starts as a rookie in 2013... Named to PFWA All-Rookie Team in 2013 after setting team records in receptions (45) and receiving yards (499) by a rookie tight end.

YEAR-BY-YEAR

2015 (REDSKINS)

Posted a team-high seven receptions for 63 yards (9.0 avg.) with a fouryard touchdown in season opener vs. MIA (9/13)... Gained a team-high 82 receiving yards on six receptions in a win vs. STL (9/20)... Led team with 96 receiving yards on six receptions at NYG (9/24). Led team in receiving yards in back-to-back weeks for the first time since Weeks 7-8 of his rookie season in 2013... Caught five passes for 37 yards vs. PHI (10/4). His 24 receptions through four games were the most by a Redskins tight end through four weeks in franchise history, surpassing Chris Cooley's 22 in Weeks 1-4 of the 2009 season... Inactive with a concussion at ATL (10/11)and at NYJ (10/18)... Recorded career highs in receptions (11) and receiving touchdowns (two), gaining 72 receiving yards and scoring with 24 seconds remaining to seal the largest comeback win (24 points) in team history vs. TB (10/25). His 11-catch performance was the 22nd by a member of the Redskins since 1950 and the first since Pierre Garçon in Week 3 of 2014. Became the first member of the Redskins to record multiple receiving touchdowns in a game since Leonard Hankerson in Week 1 of the 2013 season and the first Redskins tight end to do so since Fred Davis on Dec. 13, 2009 at Oakland... Caught three passes for 18 yards with a touchdown at NE (11/8), recording touchdowns in consecutive games for the first time in his career... Notched his second career multi-touchdown game in a win vs. NO (11/15), scoring twice and gaining 29 yards on three receptions. Became the first Redskins tight end to post multiple two-touchdown games in a single season since Jerry Smith in 1970. Became the first member of the Redskins to record a touchdown reception in three straight games since Pierre Garcon in Weeks 12-14 of the 2012 season and was the first Redskins tight end to do so since Fred Davis in Weeks 12-15 of the 2009 season... Gained 46 yards on a team-high six receptions at CAR (11/22)... Broke career highs for receptions and receiving yards in a single season after compiling team highs in receptions (eight) and receiving yards (98) in a win vs. NYG (11/29)... Caught three passes for 33 yards vs. DAL (12/7)... Led the Redskins with nine receptions for 120 yards with a touchdown in a win at CHI (12/13). Registered the third 100-yard game of his career and his first of the season. Pushed his career totals against Chicago to 18 receptions for 254 yards with two touchdowns in two games... Posted a team-high seven receptions, gaining 84 yards with two receiving touchdowns in a win vs. BUF (12/20). The multi-touchdown game was Reed's third of the season, as he became the first Redskins tight end to record at least three multi-touchdown games in a season since 1967 (four by Jerry Smith) ... Caught a team-high nine passes for a season-high 129 yards with two receiving touchdowns in a divisionclinching win at PHI (12/26). Broke the Redskins' single-season tight end receiving yardage record of 849 (Chris Cooley in 2008 and 2010, Jerry Smith in 1967) with the performance and tied the single-season receptions mark by a tight end (Chris Cooley, 83 in 2010). Tied Pro Football Hall of Famer Bobby Mitchell (11 in 1962) for the fifth-most receiving touchdowns in a single season in team history. Marked only eighth time a member of the Redskins has recorded 10 receiving touchdowns in a season in team history, joining Smith (12 in 1967) as the only Redskins tight ends to accomplish the feat. Tied Smith for the most multiple-touchdown games in a single season by a Redskins tight end in team history (four). Became the third Redskins player since 1960 to record multiple receiving touchdowns in consecutive games (Smith in 1967, Mitchell in 1962). Became the first member of the Redskins to record 10 receiving touchdowns in a single season since Gary Clark in 1991.

2014 (REDSKINS)

Played in 11 games with two starts, recording a career-high 50 receptions for 465 yards... Caught one pass for four yards at HOU (9/7) before exiting with an injury... Inactive vs. JAX (9/14), at PHI (9/21), vs. NYG (9/25) and vs. SEA (10/6)... Returned at ARI (10/12), catching eight passes for 92 yards... Tied for the team lead with five receptions vs. TEN (10/19), gaining 54 yards... Caught a game-high seven passes for 40 yards in an overtime win at DAL (10/27)... Made one reception for 17 yards at MIN (11/2)... Started and caught two receptions for 22 yards vs. TB (11/16)... Inactive at SF (11/23)... Tied a career high in receptions (nine) and gained 123 yards at IND (11/30)... Started and caught three passes for 25 yards vs. STL (12/7)... Recorded three receptions for 13 yards at NYG (12/14)... Caught two passes for five yards vs. PHI (12/20)... Tied a season high with nine receptions for 70 yards vs. DAL (12/28).

2013 (REDSKINS)

Appeared in nine games with four starts before an injury ended his season prematurely... Registered 45 receptions for 499 yards, both franchise records by a rookie tight end... Made his NFL debut vs. PHI (9/9), catching five passes for 38 yards (7.6 avg.)... Caught three passes for 18 yards (6.0 avg.) at GB (9/15), recording his first career touchdown on a three-yard pass from Robert Griffin III in the fourth quarter... Caught five passes for a career-high 50 yards (10.0 avg.) vs. DET (9/22) before leaving the game with a quad contusion... Inactive at OAK (9/29)... Compiled four receptions for a then-career-high 58 yards at DAL (10/13), including a career-long 29yard reception in the second quarter... Set career highs in receptions (nine) and receiving yards (134) and had a touchdown reception vs. CHI (10/20), setting the Redskins' mark for receiving yards in a game by a rookie tight end. The record was previously held by Jerry Smith, who registered 78 receiving yards on six catches vs. Dallas on Nov. 28, 1965. Was targeted nine times and caught all nine passes, becoming the first Redskin to be targeted

REED

at least nine times and catch every pass in records available dating back to 1991... Made his first NFL start at DEN (10/27), catching eight passes for 90 yards (11.3 avg.). His 90 yards pushed his season total past Stephen Alexander (383 in 1998) for the most yards by a rookie tight end in team history... Started in a three-tight-end set vs. SD (11/3), catching four passes for 37 yards. With his fourth reception, broke Alexander and Chris Cooley's team season record for receptions by a rookie tight end (37 in 1998 and 2004, respectively). Also added his first career NFL rushing attempt, gaining 18 yards... Started and caught six passes for 62 yards (10.3 avg.) and a touchdown at MIN (11/7)... Started and had one catch for 12 yards at PHI (11/17) before exiting the game with an injury... Inactive vs. SF (11/25), vs. NYG (12/1), vs. KC (12/8) and at ATL (12/15)... Placed on the Reserve/ Injured list on Dec. 20.

COLLEGE

Started 26-of-36 games played at Florida - 25 as a tight end and one at quarterback... Caught 79 passes for 945 yards (12.0 avg.) with six receiving touchdowns in his career and also gained 328 yards with five rushing touchdowns on 77 carries... Amassed 35 yards on a kickoff return and completed 26-of-47 passes for 252 yards, three touchdowns and one interception... Dressed as a quarterback for nine games... In 2012, was named All-SEC first-team by the Associated Press and second-team by the league's coaches after leading the team with a career-high 45 receptions for 559 yards with three touchdowns... His 45 receptions were the most by a Florida tight end since Aaron Hernandez set the school position season-record with 68 catches in 2009... Twenty-three of his grabs resulted in first downs, and 23 of his catches were for at least 10 yards, including 11 for 20 yards or longer... In 2011, appeared in 11 games, finishing second on the team with 28 receptions for 307 yards and a pair of touchdowns... Caught his first receiving touchdown of the season when he nabbed a 31-yard catch from John Brantley on fourth-and-19 vs. the Bulldogs... Played in 12 games in 2010, including starting at quarterback against Penn State in the Outback Bowl... Recorded six catches for 79 yards with one touchdown, gained 335 rushing yards on 77 attempts (4.3 avg.) with five touchdowns, and completed 26-of-46 passes (56.3 percent) for 252 yards, three touchdowns and one interception... Saw action for the first time as a Gator and had a two-yard touchdown reception for his first career catch vs. South Florida... Rushed for a team-high 68 yards on 24 carries and completed eight-of-13 passes for 60 yards in the Gators' win over Penn State in the Outback Bowl.

PERSONAL

Attended New London (Conn.) H.S., where he was a three-year starter at quarterback for the Whalers and led the team to an undefeated regular season record in 2007... Completed 122-of-222 passes for 1,706 yards and 28 touchdowns while throwing just two interceptions as a junior... Also rushed for 370 yards and eight touchdowns on 53 carries... Was a finalist for the 2008 Joe Montana High School Quarterback of the Year Award... Rated the nation's 10th-best dual-threat quarterback and the second-best prospect from the state of Connecticut by Rivals.com... Member of the ESPNU Top 150 squad in 2008... Participated in several community service events at Florida through the Goodwill Gators program, including twice assembling and distributing food during Thanksgiving and a video game challenge with a local youth club... Was a religion major at Florida... Born July 3, 1990 in New London, Conn.

YEAR-BY-YEAR STATS


RECE	IVING							
Year	Team	GP	GS	No	Yds	Avg	Lg	TD
2013	Was	9	4	45	499	11.1	38	3
2014	Was	11	2	50	465	9.3	30	0
2015	Was	13	7	83	907	10.9	32	11
Caree	r	33	13	178	1871	10.5	38	14
RUSH	IING							
RUSH Year	IING Team	GP	GS	No	Yds	Avg	Lg	TD
		GP 9	GS 4	No 1	Yds 18	Avg 18	Lg 18	TD 0
Year	Team					0	0	
Year 2013	Team Was	9	4	1	18	18	18	0

ADDITIONAL

Fumbles-Lost: 1-1 in 2014, 2-2 in 2015

CAREER HIGHS

SINGLE-GAME	
Receptions:	11, vs. Tampa Bay (10/25/15)
Receiving Yards:	134, vs. Chicago (10/20/13)
Long (Receiving):	38, vs. Chicago (10/20/13)
Receiving Touchdowns:	2, four times, last at Philadelphia (12/26/15)
Carries:	1, vs. San Diego (11/03/13)
Rushing Yards:	18, vs. San Diego (11/03/13)
Long (Rushing):	18, vs. San Diego (11/03/13)



PERRY RILEY, JR.

LINEBACKER 6-0 | 238 DOB: 5/3/88



6th NFL Season LSU Stephenson H.S. (Ellenwood, Ga.)

MILESTONES

NFL debut: 9/26/10 (at STL)... First sack: 12/24/11 (vs. MIN, Joe Webb)... First FF: 9/16/12 (at STL, Danny Amendola)... First FR: 12/4/11 (vs. NYJ, Jeremy Kerley)... First postseason sack: 1/6/13 (vs. SEA, Russell Wilson)

TRANSACTIONS

Selected by the Washington Redskins in the fourth round (103rd overall) of the 2010 NFL Draft... Re-signed by the Redskins on March 11, 2014.

PRO

Entered 2015 having played in 70 career regular season games with 54 starts... Credited by STATS, LLC with 394 tackles (234 solo), 9.5 sacks, 23 passes defensed, two forced fumbles and four fumbles recovered through the 2014 season... In 2013, became the first player other than London Fletcher to lead the Redskins in tackles since 2006.

YEAR-BY-YEAR

2015 (REDSKINS)

Recorded three tackles (one solo) vs. MIA (9/13)... Posted four tackles (two solo) in a win vs. STL (9/20)... Inactive with a calf injury at NYG (9/24) and vs. PHI (10/4)... Recorded five tackles (four solo) at ATL (10/11)... Made eight tackles (three solo) at NYJ (10/18)... Posted two tackles (one solo) in the largest comeback win (24 points) in team history vs. TB (10/25)... Played on defense and special teams at NE (11/8)... Made six tackles (four solo) and recorded the second interception of his career in a win vs. NO (11/15)... Registered nine tackles (two solo) and a pass defensed at CAR (11/22)... Recorded six tackles (three solo) and his career-high second interception of the season in a win vs. NYG (11/29)... Inactive with a foot injury vs. DAL (12/7), at CHI (12/13), vs. BUF (12/20) and at PHI (12/26).

2014 (REDSKINS)

Started all 14 games in which he played, posting 93 tackles (60 solo) with two sacks and a forced fumble... Started and registered six tackles (four solo) at HOU (9/7)... Recorded six tackles (one solo) and posted a careerhigh 1.5 sacks in a start vs. JAX (9/14)... Started at PHI (9/21) and posted two tackles (one solo)... Started and made six tackles (four solo) vs. NYG (9/25)... Started and led team with 10 tackles (seven solo) vs. SEA (10/6)... Inactive with a knee injury at ARI (10/12) and vs. TEN (10/19)... Started and recorded four tackles (all solo), a sack and a pass defensed in an overtime victory at DAL (10/27)... Started and made a team-high nine tackles (six solo) at MIN (11/2)... Contributed four tackles (two solo) in a start vs. TB (11/16)... Started and recorded six tackles (four solo) at SF (11/23)... Started and forced a fumble on a solo tackle at IND (11/30)... Started vs. STL (12/7) and recorded 10 tackles (nine solo) including a season-high three tackles for loss... Started and posted a team-high 10 tackles (six solo) and also added two passes defensed at NYG (12/14) ... Started and registered 12 tackles (eight solo) and a pass defensed vs. PHI (12/20)... Started and recorded eight tackles (two solo) vs. DAL (12/28).

2013 (REDSKINS)

Started all 16 games for Washington for the second straight season and became the first Redskin other than London Fletcher to lead the team in

tackles since 2006... Credited by the coaching staff with 153 tackles (94 solo). Also posted a career-high eight passes defensed, three sacks and the first interception of his career... Started at jack linebacker vs. PHI (9/9) and registered a team- and career-high 15 tackles (eight solo) and added a sack and a fumble recovery... Started at jack linebacker and posted four tackles (three solo) at GB (9/15)... Started at jack linebacker and had a game-high 10 tackles (three solo) vs. DET (9/22)... Started at jack linebacker at OAK (9/29) and contributed nine tackles (seven solo)... Started at jack linebacker and posted five tackles (four solo) and a sack at DAL (10/13)... Started at jack linebacker and led Washington with seven tackles (four solo) vs. CHI (10/20)... Started at jack linebacker at DEN (10/27), amassing a game-high 11 tackles (10 solo)... Started at jack linebacker and had six solo tackles and a pass defensed vs. SD (11/3)... Started at jack linebacker and recorded three tackles (one solo) at MIN (11/7)... Started at jack linebacker and added five solo tackles at PHI (11/17)... Started at jack linebacker and registered five tackles (two solo) and two passes defensed vs. SF (11/25)... Started at jack linebacker and recorded a team-high nine tackles and a pass defensed vs. NYG (12/1)... Started at jack linebacker and posted two tackles (one solo), a pass defensed and the first interception of his career vs. KC (12/8)... Started at jack linebacker and recorded eight tackles (six solo) at ATL (12/15). Stuffed Steven Jackson on fourth-and-goal from the 1-yard line in the third quarter... Started and had a team-high eight tackles (three solo) vs. DAL (12/22)... Started at jack linebacker at NYG (12/29), compiling four tackles (all solo), a sack and two passes defensed in the season finale.

2012 (REDSKINS)

Started all 16 regular season games... Was second on the team with 167 tackles (92 solo), according to the coaching staff... Added a career-high 3.5 sacks and was credited by the coaches with 14 quarterback pressures and eight passes defensed, as well as a forced fumble and a fumble recovery... Started at jack linebacker and had a team-high five tackles (four solo) in a season opening win at NO (9/9)... Started at jack linebacker at STL (9/16), registering five tackles, a pass defensed and the first forced fumble of his career... Started at jack linebacker vs. CIN (9/23) and registered 11 tackles and a sack... Started at jack linebacker at TB (9/30) and had one tackle... Started at jack linebacker and had 11 tackles and a fumble recovery vs. ATL (10/7)... Started at jack linebacker and led the Redskins with 13 tackles (six solo) vs. MIN (10/14)... Started at NYG (10/21) and led the Redskins with eight tackles (five solo) and added two passes defensed... Started at PIT (10/28) and compiled eight tackles (five solo)... Started and had five tackles (four solo) vs. CAR (11/4)... Started and had six tackles (all solo, three for loss), a sack and a pass defensed in a win vs. PHI (11/18)... Started and had a team-high eight tackles (six solo) in a Thanksgiving Day win at DAL (11/22)... In a win vs. NYG (12/3) on Monday Night Football, started at jack linebacker and registered six tackles (four solo)... Started and had a team-high 15 tackles (six solo) in a win vs. BAL (12/9)... Started and had five tackles (two solo) in a win at CLE (12/16)... Started and registered eight tackles (all solo) and a sack in a win at PHI (12/23)... Started and had nine tackles in a division-clinching win vs. DAL (12/30)... In his first postseason action in the NFC Wild Card Round vs. SEA (1/6), had eight tackles (seven solo) and his first career postseason sack.

2011 (REDSKINS)

Saw action on special teams vs. NYG (9/11)... Saw action at linebacker vs. ARI (9/18)... Saw action on special teams at DAL (9/26)... Saw action on special teams at STL (10/2) and recorded one solo tackle... Saw action

RILEY, JR.

on special teams vs. PHI (10/16)... Saw action on special teams at CAR (10/23)... Saw action on special teams at BUF (10/30)... Saw action on special teams vs. SF (11/6)... Started at linebacker at MIA (11/13) and recorded 14 tackles (nine solo)... Started at linebacker vs. DAL (11/20) and recorded 11 tackles (five solo)... Started at linebacker vs. DAL (11/27) and recorded 17 tackles (nine solo)... Started at linebacker vs. NYJ (12/4) and recorded eight tackles (five solo) and had a fumble recovery on special teams... Started at linebacker vs. NE (12/11) and recorded eight tackles (five solo) and one pass defensed... Started at linebacker vs. MIN (12/24) and recorded 12 tackles (five solo)... Started at linebacker vs. MIN (12/24) and recorded seven tackles (two solo) and one pass defensed... Started at linebacker vs. MIN (12/24) and recorded seven tackles (two solo) and one pass defensed... Started at linebacker at PHI (1/1/12) and recorded five tackles (four solo), two passes defensed and one fumble recovery.

2010 (REDSKINS)

Appeared in eight games, playing linebacker and on special teams... Totaled three tackles (two solo) and seven special teams stops (five solo)... Declared inactive vs. DAL (9/12) with a foot injury... Ruled inactive vs. HOU (9/19)... Made his NFL debut at STL (9/26) and had one special teams tackle... Declared inactive at PHI (10/3) and vs. GB (10/10)... Saw action at linebacker and on special teams vs. IND (10/17) and had one tackle... Was declared inactive at CHI (10/24), at DET (10/31), vs. PHI (11/15) and at TEN (11/21)... Saw action on special teams vs. MIN (11/28) and had one special teams tackle... Played on special teams at NYG (12/5)... Saw action on special teams vs. TB (12/12) and had one special teams stop... Played inside linebacker and on special teams at DAL (12/19). Had two tackles (one solo) and one special teams stop... Played linebacker and special teams at JAX (12/26). Had three special teams tackles (two solo)... Played linebacker and on special teams vs. NYG (1/2).

COLLEGE

Played in 47 career games with 22 starts at Louisiana State... Was a two-year starter at linebacker and recorded 185 career tackles (88 solo), 13 tackles for a loss, two sacks, two interceptions and two fumbles recovered... As a senior, started in all 13 games and finished second on the team in tackles with 97... Recorded double-digit tackles in three games - 14 vs. Louisiana Tech, 12 vs. Florida and 11 vs. Mississippi State... Played in 13 games with nine starts during his junior year... Recorded 60 tackles (37 solo), seven tackles for a loss and 1.5 sacks... Finalist for the 2008 Butkus Award... Registered a team-high and career-best 11 tackles and had one tackle for a loss of a yard against Georgia Tech in the Chick-fil-A Bowl, earning Defensive MVP honors... Recorded first career interception against Arkansas (11/28/08), which represented the first interception by a Tiger linebacker since the 2007 SEC Championship Game.

PERSONAL

Played linebacker, running back and safety under Coach Ron Gartrell at Stephenson (Ga.) H.S.... As a senior, recorded 131 tackles, four interceptions, two sacks, five tackles for a loss and one defensive touchdown... Named to the Atlanta Journal-Constitution's Top 50 for Georgia and the Mobile Register's Super Southeast 120... Recorded 96 tackles, eight sacks and five forced fumbles as a junior in 2004... Volunteered at the team's annual Harvest Feast, Adopt a Kid Shopping Spree and Redskins Salute: Pros vs. GI Joes events during his time in Washington... Son of Perry and Fonda Riley... Has two siblings, Jasmin and Jordan... Majored in general studies with concentrations in African-American studies, communication studies and corrections.

YEAR-BY-YEAR STATS

DEFE	NSE							
Year	Team	G	GS	Tack	Solo	Sack	INT	PD
2010	Was	8	0	1	1	0	0	0
2011	Was	16	8	63	34	1	0	4
2012	Was	16	16	125	70	3.5	0	7
2013	Was	16	16	112	69	3	1	8
2014	Was	14	14	93	60	2	0	4
2015	Was	9	9	43	23	0	2	3
Caree	r	79	63	437	257	9.5	3	26

*Tackle stats according to STATS, LLC

ADDITIONAL

Fumbles Forced-Recovered: 0-2 in 2011, 1-1 in 2012, 0-1 in 2013, 1-0 in 2014

POSTSEASON

10010	LICOIT							
Year	Team	G	GS	Tack	Solo	Sack	INT	PD
2012	Was	1	1	8	7	1	0	0
Career		1	1	8	7	1	0	0

CAREER HIGHS

SINGLE-GAME Total Tackles: Solo Tackles: Sacks: Passes Defensed: Fumble Recoveries: Fumbles Forced: Interceptions:

15, vs. Philadelphia (09/09/13) 9, vs. St. Louis (12/07/14) 1.5, vs. Jacksonville (09/14/14) 2, three times, last vs. SF (11/25/13) 1, four times, last vs. Philadelphia (09/09/13) 1, twice, last at Indianapolis (11/30/14) 1, three times, last vs. NY Giants (11/29/15)



Keenan Robinson

LINEBACKER 6-3 | 240 DOB: 7/7/89



4th NFL Season Texas Plano East H.S. (Plano, Texas)

HONOR ROLL

Redskins Ed Block Courage Award (2014)

MILESTONES

NFL debut: 9/9/12 (at NO)... First NFL start: 9/7/14 (at HOU)... First FR: 9/7/14 (at HOU, Arian Foster)... First INT: 9/25/14 (vs. NYG, Eli Manning)

TRANSACTIONS

Selected by the Washington Redskins in the fourth round (119th overall) of the 2012 NFL Draft.

PRO

Athletic linebacker who emerged and shined at the Redskins' middle linebacker spot in 2014 following the retirement of London Fletcher... Entered 2015 having previously appeared in 24 games with 13 starts.

YEAR-BY-YEAR

2015 (REDSKINS)

Recorded five tackles (three solo) and notched a pass defensed vs. MIA (9/13)... Tied for team lead with six tackles (four solo) in a win vs. STL (9/20)... Notched a game-high 13 tackles (10 solo) at NYG (9/24)... Recorded three tackles (one solo) and a fumble recovery vs. PHI (10/4)... Made four tackles (three solo) at ATL (10/11)... Recorded 10 tackles (three solo) at NYJ (10/18)... Registered seven tackles (two solo) in the largest comeback win (24 points) in team history vs. TB (10/25)... Posted seven tackles (four solo) and his first interception of the season at NE (11/8). Returned the interception 44 yards, the team's longest interception return since a 45-yard return by David Amerson on Sept. 29, 2013 and the longest by a Redskins linebacker since Antonio Pierce on Dec. 18, 2004 (78 yards). Interception broke a streak of 232 consecutive home regular season pass attempts without an interception for Patriots guarterback Tom Brady... Inactive with neck/shoulder injuries vs. NO (11/15), at CAR (11/22) and vs. NYG (11/29)... Active but did not play with neck/shoulder injuries vs. DAL (12/7)... Contributed on special teams at CHI (12/13)... Added an assisted tackle in a win vs. BUF (12/20)... Recorded a pass defensed in a divisionclinching win at PHI (12/26).

2014 (REDSKINS)

Started all 13 games in which he played, leading the Redskins with 108 total tackles (70 solo) and adding 1.5 sacks, one interception and a fumble recovery... Earned team's Ed Block Courage Award for his standout performance in 2014 after consecutive campaigns in which pectoral tears ended his 2012 and 2013 seasons prematurely... Recorded his first NFL start at HOU (9/7), making five tackles (all solo) and notching the first fumble recovery of his career... Tied for team lead with six tackles (four solo) in a start vs. JAX (9/14). Recorded the first partial sack of his career... Started at PHI (9/21), finishing tied second on the team with five tackles (four solo)... Started and made a then-career-high 13 tackles (seven solo) along with his first career interception vs. NYG (9/25)... Started and registered eight tackles (four solo) vs. SEA (10/6)... Registered six tackles (all solo) in a start at ARI (10/12)... Started and led the Redskins with a career-high 14 tackles (seven

solo) vs. TEN (10/19), earning NFC Defensive Player of the Week honors for his performance... Started and led the Redskins with 10 tackles (six solo) and added a sack in an overtime win at DAL (10/27)... Started and notched eight tackles (six solo) at MIN (11/2)... Started and led team with seven tackles (five solo) vs. TB (11/16)... Started and led the Redskins with eight tackles (seven solo) at SF (11/23)... Recorded three tackles (two solo) and a pass defensed at IND (11/30)... Inactive vs. STL (12/7), at NYG (12/14) and vs. PHI (12/20)... Tied for team high with 10 tackles (seven solo) in a start vs. DAL (12/28).

2013 (REDSKINS)

Placed on the Reserve/Injured list on Aug. 26 after sustaining a pectoral injury during training camp.

2012 (REDSKINS)

Played 11 games in his rookie season, getting credit for nine tackles (four solo) on defense and seven special teams tackles according to the coaching staff... Saw action on special teams in a season-opening win at NO (9/9)... Played at linebacker and on special teams at STL (9/16), vs. CIN (9/23), at TB (9/30), vs. ATL (10/7) and vs. MIN (10/14)... Had one tackle on defense and two special teams tackles at NYG (10/21)... Had two tackles (both solo) at PIT (10/28)... Saw action at linebacker and on special teams vs. CAR (11/4)... Had one tackle in a win vs. PHI (11/18)... Had two tackles (both solo) in a Thanksgiving Day win at DAL (11/22)... Placed on the Reserve/ Injured list with a torn pectoral on Nov. 27.

COLLEGE

Played in 51 games, including 39 starts, at outside linebacker during his five-year career... Was a two-time Butkus Award semifinalist... Graduated in December 2011 with a degree in sports management... Posted 317 tackles (172 solo), 5.5 sacks, 25 TFL, 14 pressures, two INTs, two fumble recoveries, three forced fumbles and 14 passes defensed during his career... Named the 2011 Holiday Bowl Defensive MVP... Started all 13 games in 2011, recording 106 tackles, 10 tackles for loss, one sack, one safety, 13 pressures, seven pass breakups and two caused fumbles... Started all 12 games at linebacker and appeared on special teams in 2010... Posted 113 tackles (61 solo), eight TFL, two sacks, two INTs, two fumble recoveries, one forced fumble, two passes defensed and one TD... Started 14 games at outside linebacker in 2009... Compiled 74 tackles (42 solo), 1.5 sacks, five TFL, a pressure and four passes defensed... Appeared in 12 games at outside linebacker in 2008... Notched 24 tackles (16 solo), a sack, two TFL, a pressure and a pass defensed.

K. ROBINSON

PERSONAL

At Plano East (Texas) H.S., was named first-team All-American by both Parade Magazine and USA Today... Was a member of ESPNU's top 150 national prospects... Finished his high school career with 273 tackles... Won the district championship in the triple jump as a junior... Was a three-time member of UT's Athletics Director's Honor Roll... Graduated with a degree in physical culture and sport with a minor in business... Served as a mentor at local middle schools in the Brothers and Brothers program... In 2014, encouraged students at Dumfries (Va.) Elementary to exercise for 60 minutes and read for 20 minutes every day and also participated in the Get the Ball Rolling Flag Football Experience with 120 middle school students at Redskins Park... In 2013, despite being on injured reserve, volunteered at the All-Stars Survivors Celebration at Redskins Park for women battling breast cancer... Was an active member at church functions at Texas... Brother, Aubrey Smith, played cornerback at NAIA Missouri Valley College... Enjoys video games and cooking... Born on July 7, 1989.

YEAR-BY-YEAR STATS

DEFE	NSE							
Year	Team	G	GS	Tack	Solo	Sack	INT	PD
2012	Was	11	0	7	5	0	0	0
2013	Was			Injure	d Reser	ve		
2014	Was	13	13	108	70	1.5	1	3
2015	Was	11	8	57	30	0	1	3
Caree	r	35	21	172	105	1.5	2	6

*Tackle stats according to STATS, LLC

ADDITIONAL

Fumbles Forced-Recovered: 0-1 in 2014, 0-1 in 2015

CAREER HIGHS

SINGLE-GAME Total Tackles: Solo Tackles: Sacks: Interceptions: 1 Fumbles Recovered: 1

15, vs. Tennessee (10/19/14) 10, at New York Giants (09/24/15) 1, at Dallas (10/27/14) 1, twice, last at New England (11/08/15) 1, twice, last vs. Philadelphia (10/04/15)



RASHAD ROSS

WIDE RECEIVER 6-0 | 181 DOB: 2/2/90



1st NFL Season Arizona State Vallejo (Calif.) H.S.

MILESTONES

NFL debut: 9/22/14 (at NYJ)... Redskins debut: 9/20/15 (vs. STL)... First reception: 9/24/15 (at NYG, 7 yards from Kirk Cousins)... First KR TD: 9/24/15 (at NYG, 101 yards)

TRANSACTIONS

Originally entered the NFL with the Tennessee Titans as a college free agent on May 9, 2013... Waived by the Titans on August 31, 2013... Signed to the Titans' practice squad on September 1, 2013... Waived by the Titans on October 29, 2013... Signed to the Kansas City Chiefs' practice squad on November 12, 2013... Waived by the Chiefs on May 12, 2014... Signed by the Washington Redskins on May 23, 2014... Waived by the Redskins on August 26, 2014... Signed to the Chicago Bears' practice squad on September 1, 2014... Signed to the Bears' active roster on September 16, 2014... Waived by the Bears on September 30, 2014... Signed to the Bears' practice squad on October 2, 2014... Released from the Bears' practice squad on October 7, 2014... Signed to the Redskins' practice squad on October 14, 2014... Released from the Redskins' practice squad On November 17, 2014... Signed to the Redskins' practice squad on December 8, 2014.

YEAR-BY-YEAR

2015 (REDSKINS)

Inactive vs. MIA (9/13)... Recorded a 23-yard kickoff return in Redskins debut vs. STL (9/20)... Scored his first career kickoff return touchdown at NYG (9/24) on a 101-yard return in the fourth quarter. The kickoff return touchdown was the Redskins' first since Oct. 31, 2010 (Brandon Banks, 96 yards at DET), and the return tied Brian Mitchell for the second-longest in team history (vs. SD on Dec. 6, 1998). Also recorded first career NFL reception, gaining seven yards on a pass from Kirk Cousins in the fourth quarter and adding another reception for 20 yards later in the game... Caught a career-long 43-yard pass vs. PHI (10/4)... Returned two kickoffs an average of 26.5 yards and drew a 42-yard pass interference penalty on offense at ATL (10/11)... Returned five kickoffs for 96 yards (19.2 avg.), caught one pass for 16 yards and recovered a blocked punt in the end zone at NYJ (10/18) for his second touchdown of the year. The blocked punt returned for touchdown was the Redskins' first since Nov. 7, 2004 vs. Detroit (Walt Harris)... Averaged 24.0 yards on two kickoff returns vs. TB (10/25)... Inactive at NE (11/8)... Gained 29 yards on two kickoff returns vs. NO (11/15)... Inactive at CAR (11/22)... Returned a kickoff 25 yards vs. NYG (11/29)... Gained 117 yards on four kickoff returns including a 41-yarder to set up a game-tying score late in the fourth quarter vs. DAL (12/7)... Caught two passes for 47 yards and averaged 22 yards on two kickoff returns in a win at CHI (12/13)... Averaged 16.7 yards on three kickoff returns in a win vs. BUF (12/20)... Returned a kickoff 19 yards in a division-clinching win at PHI (12/26).

2014 (BEARS/REDSKINS)

Spent the offseason with the Redskins before being waived on Aug. 26... Signed to the Chicago Bears' practice squad and signed to the active roster in Week 3... Made his NFL debut in Week 3 at NYJ and also saw playing time a week later vs. GB... Re-signed with the Redskins on Oct. 14, joining the team's practice squad before being released on Nov. 17... Re-joined the Redskins' practice squad on Dec. 8.

2013 (TITANS/CHIEFS)

Signed with the Titans as a college free agent on May 9... Released during preseason roster cuts but signed to Titans' practice squad a day later... Spent the first eight weeks of the season with Titans before being released on Oct. 29... Signed to the Chiefs' practice squad in Week 10.

COLLEGE

Appeared in 26 career games with 14 starts at Arizona State from 2011-12 and caught 55 receptions for 864 yards and seven touchdowns over two seasons... Also added 28 kickoff returns for 779 yards and two touchdowns, including a 100-yarder against Colorado and a 98-yarder against Boise State in the MAACO Las Vegas Bowl... As a senior in 2012, played in 13 games and hauled in 37 receptions for 610 yards with six touchdowns and returned 15 kickoffs for 384 yards with a touchdown... As a junior in 2011, saw action in 13 contests and collected 254 receiving yards and a touchdown on 18 catches... Attended Butte College as a sophomore in 2010, totaling 368 receiving yards on 17 receptions with three touchdowns and added 180 rushing yards, 498 kickoff return yards and 195 punt return yards... As a freshman at Butte, caught 11 passes for 246 yards (22.4 avg.) and two touchdowns... As a member of the Arizona State outdoor and indoor track teams, set a career time in the 200m (21.01 seconds) at the Pac-12 Championships. Was a member of the Pac-12 Championship first place 4x100m relay and 200m indoor teams... Earned a degree in criminal justice.

YEAR-BY-YEAR STATS

RECEIVING							
Year Team	GP	GS	No	Yds	Avg	Lg	TD
2014 Chi	2	0	0	0	0	0	0
2015 Was	12	0	6	113	18.8	43	0
Career	14	0	6	113	18.8	43	0
KICK RETURN Year Team	KR	Yds	Avg	g Lg	TI	C	
2014 Chi	5	106	21.2	, ,			
2015 Was	28	684	24.4	4 10	lt 1		
Career	33	790	23.9	9 10	1t 1		
ADDITIONAL Blocked Punt Recovery TDs: 1 in 2015 (at NYJ, 10/18/15)							





PERSONAL

Attended Vallejo (Calif.) H.S.... Caught 21 passes for 323 yards with a touchdown and rushed 48 times for 268 yards with two touchdowns as senior in 2008... Added 30 tackles, five interceptions, three pass deflections, one forced fumble and one fumble recovery on defense... Born Feb. 2, 1990.

CAREER HIGHS

SINGLE-GAME Receptions: Receiving Yards: Kickoff Returns: Kickoff Return Yards: Kickoff Return Touchdowns:

2, twice, last at Chicago (12/13/15) 43, vs. Philadelphia (10/04/15) 5, at NY Jets (10/18/15) 158, at NY Giants (09/24/15) 1, at NY Giants (09/24/15)



BRANDON SCHERFF

Guard/Tackle 6-5 | 319 DOB: 12/26/91



Rookie Iowa Denison (Iowa) H.S.

MILESTONES

NFL debut: 9/13/15 (vs. MIA)

TRANSACTIONS

Originally selected by the Washington Redskins in the first round (fifth overall) of the 2015 NFL Draft.

YEAR-BY-YEAR

2015 (REDSKINS)

Started at right guard in NFL Debut and helped the Redskins rush for 161 yards vs. MIA (9/13)... Helped the Redskins post 182 rushing yards in a start at right guard vs. STL (9/20)... Started at right guard at NYG (9/24)... Started at right guard vs. PHI (10/4), helping the offense go 90 yards on its final drive for a come-from-behind victory... Started at right guard at ATL (10/11) and at NYJ (10/18)... Started at right guard in the largest comeback win (24 points) in team history vs. TB (10/25)... Started at right guard at NE (11/8)... Started at right guard vs. NO (11/15), blocking for the Redskins' first combined 300-yard passing game/200-yard rushing game since Super Bowl XXII... Started at right guard at CAR (11/22)... Started at right guard and helped Kirk Cousins throw for his fourth 300-yard game of the season in a win vs. NYG (11/29)... Started at right guard vs. DAL (12/7)... Started at right guard in a win at CHI (12/13)... Started at right guard for Cousins' team-record-setting sixth 300-yard passing game of the season in a win vs. BUF (12/20)... Started at right guard in a division-clinching win at PHI (12/26).

COLLEGE

Played collegiately at Iowa from 2011-14, appearing in 43 games with 36 starts after a redshirt year in 2010... Returned for his senior season in 2014 and started all 13 games, receiving the Outland Trophy, which is awarded annually to the nation's most outstanding interior lineman. Earned unanimous consensus All-American honors and was named first-team All-Big Ten for the second consecutive season. Also won the Rimington-Pace Offensive Lineman of the Year award in the Big Ten Conference... Started in all 13 games in which he appeared as a junior in 2013, earning second-team All-American honors from the Football Writers Association of America and earned first-team All-Big Ten honors from league coaches, Sporting News, Phil Steele and others... As a sophomore in 2012, started in all seven games in which he appeared and played every offensive snap in six games... Started in three of the 10 games in which he appeared as a freshman in 2011... Redshirted in 2010.

PERSONAL

Attended Denison (Iowa) H.S., where he was a five-sport athlete who competed in football, basketball, baseball, tennis and track and field... Played offensive and defensive lineman in his final two seasons after playing quarterback as a sophomore... Earned first team all-state honors on offense as a senior and was second team all-state on defense as a junior... Collected 31 solo tackles and 51 assists with 16 tackles for loss as a team captain as a senior. Recorded 200 receiving yards and five touchdown receptions at tight end as a junior a year after passing for 1,200 yards as a sophomore... Earned first team all-district, all-conference and all-state honors in baseball... Holds school shot put record and won state title in the event as a sophomore, while placing third as a freshman and second as a junior... Is an avid fisherman and hunter... Earned degree in Sports Studies and intends to be a coach following his playing career... Son of Cindy and Bob Scherff... Born Dec. 26, 1991.

YEAR-BY-YEAR STATS							
GAMES/S	STARTS						
Year	Team	G	GS				
2015	Was	15	15				
Career		15	15				



ALEX SMITH

Tight End 6-4 | 250 DOB: 5/22/82



11th NFL Season Stanford Mullen H.S. (Denver, Colo.)

MILESTONES

NFL debut: 9/11/05 (at MIN)... First NFL start: 9/11/05 (at MIN)... Redskins debut: 12/20/15 (vs. BUF)... First reception: 9/11/05 (at MIN, five yards from Brian Griese)... First receiving TD: 9/11/05 (at MIN, 23 yards from Brian Griese)

TRANSACTIONS

Selected by the Tampa Bay Buccaneers in the third round (71st overall) of the 2005 NFL Draft... Traded to the New England Patriots on April 30, 2009... Released by the Patriots on September 5, 2009... Signed with the Philadelphia Eagles on September 8, 2009... Signed with the Cleveland Browns as an unrestricted free agent on May 4, 2010... Re-signed with the Browns on March 3, 2011... Re-signed with the Browns on March 15, 2012... Signed with the Cincinnati Bengals as an unrestricted free agent on April 16, 2013... Re-signed with the Bengals on June 10, 2014... Signed with the New Orleans Saints as an unrestricted free agent on August 7, 2015... Released by the Saints on August 17, 2015... Signed with the Saints on August 19, 2015... Signed with the Washington Redskins on December 15, 2015.

PRO

Joined the Redskins in Week 15 of the 2015 season having previously appeared in 121 games with 56 starts from 2005-14... Caught 163 combined passes for 1,473 yards with 13 touchdowns with the Buccaneers (2005-08), Eagles (2009), Browns (2010-12) and Bengals (2013-14). Also spent time on the roster of the Patriots (2009) and Saints (2015) but did not appear in game action for the franchises.

YEAR-BY-YEAR

2015 (SAINTS/REDSKINS)

Joined the Saints in August, spending two separate preseason stints with the team before being released during final cuts... Signed with the Redskins in Week 15... Made Redskins debut in a win vs. BUF (12/20)... Contributed on offense and special teams in a division-clinching win at PHI (12/26).

2014 (BENGALS)

Appeared in the first two regular season games for the Bengals, recording no offensive stats... Placed on the Reserve/Injured list with an injury to his biceps.

2013 (BENGALS)

Played every regular season game for Cincinnati and earned a start at BAL (11/10) in place of an injured Jermaine Gresham... Posted three catches for 12 yards with a touchdown on the season... Caught a two-yard touchdown pass vs. CLE (11/17)... Contributed to Bengals rankings of sixth in NFL in scoring and 10th in net offense.

2012 (BROWNS)

Played in 12 games, including the Browns' final nine contests... Saw most of his action in season's second half in an H-back role... Caught 12 passes for 47 yards on the year... Recorded season highs of three receptions and 30 yards at CIN (9/16), but left game in fourth quarter with a concussion...

Inactive for Weeks 3-5... Served as lead blocker out of the backfield as Trent Richardson rushed for 122 yards vs. SD (10/28)... Caught three passes for eight yards vs. BAL (11/4), and aided Richardson to a rushing total of 105 yards.

2011 (BROWNS)

Played in Browns' first 14 games, making four starts, before missing final two contests with a shoulder injury... Caught 14 passes for 131 yards with one touchdown on the season... Lone score came on a one-yard pass from Colt McCoy at OAK (10/16).

2010 (BROWNS)

Signed with Cleveland as free agent on May 4... Played in three games, including one start vs. BAL (12/26)... Was active but did not play in two contests and was inactive for 11.

2009 (PATRIOTS/EAGLES)

Following trade to New England and subsequent release by Patriots, signed with Philadelphia and played in every game with five starts for Eagles' 11-5 Wild Card team... Used primarily as a blocker, catching three passes for 25 yards during the regular season... Caught one pass for eight yards in NFC Wild Card round at DAL.

2008 (BUCCANEERS)

Started 12 of the 14 games in which he appeared... Posted his third straight season with three touchdowns catches, finishing the year with 21 receptions for 250 yards... Helped Tampa Bay to win in all three games in which he scored, including a 30-21 win vs. GB (9/28), a 27-3 win vs. CAR (10/12) and a 30-27 victory at KC (11/2)... Also recorded a two-point conversion on a reception at KC.

2007 (BUCCANEERS)

Started all 14 games in which he played, helping the 9-7 Buccaneers to an NFC South title... Caught 32 passes for 385 yards with three touchdowns... Scored Tampa Bay's only two touchdowns at IND (10/7) on passes from Jeff Garcia... Posted a career-high 79 receiving yards on six receptions at SF (12/23)... Recorded a six-yard touchdown catch in Wild Card playoff loss vs. NYG (1/6).

2006 (BUCCANEERS)

Played 14 games with seven starts for Tampa Bay, catching 35 passes for 250 yards with three touchdowns... Recorded a three-yard touchdown catch from Bruce Gradkowski at NO (10/8)... Also scored on a two-yard reception vs. CIN (10/15)... Posted third touchdown of the season on a nine-yard pass from Tim Rattay in a win at CHI (12/17).

2005 (BUCCANEERS)

Played in every game as a rookie with 10 starts, contributing to the Buccaneers' 11-5 NFC South championship squad... Ranked second on team in receptions (41) and third in receiving yards (367), with two touchdowns... Led NFL rookie TEs in receptions and ranked third among all rookies... Scored two touchdowns in his NFL debut at MIN (9/11)... Caught a careerhigh eight passes for 75 yards vs. ATL (12/24).



COLLEGE

Played collegiately at Stanford from 2001-04, playing 44 games with 32 starts... Finished career with 107 receptions for 1,291 yards with eight touchdowns... As a senior, earned multiple second-team All-America nods and finished second in voting for Mackey Award, awarded annually to the nation's top tight end... Redshirted in 2000.

PERSONAL

Attended Mullen H.S. in Denver, where he earned All-American honors in football while also lettering in basketball and track... Named first-team All-State and All-Centennial League following a senior season in which he caught 35 passes for 357 yards and four touchdowns... Helped Mullen win the Colorado 5A Championship as a junior... Majored in economics at Stanford, and participated in NFL Business and Entrepreneurial Program at Stanford graduate school of business in 2009... Founded Easii Foundation in 2007, with goal of helping underprivileged youth gain college scholarships... Crowned EA Sports Madden Bowl champion in 2007 and '08... Has twin boys, Amari and Aiden... Father, Edwin, was the first Bahamian NFL player, playing defensive end for the Denver Broncos from 1973-76... Born May 22, 1982.

YEAR-BY-YEAR STATS

YearTeamGPGSNoYdsAvgLgTD2005TB161041 367 92422006TB14735 250 7.12732007TB141432 385 123332008TB141221 250 11.9 3432009Phi165325 8.3 1102010Cle31166602011Cle144141319.42012012Cle12213473.61702013Cin1613124712014Cin2000002015Was2000002015Was2017 8.5 1702005TB1012121202008TB2017 8.5 1702009Phi104440Career4033 8.3 170POSTSEASONYearTeamGPGSNoYdsAvgLgTD2005TB113144.7110 <t< th=""><th>RECE</th><th>IVING</th><th></th><th></th><th></th><th></th><th></th><th></th><th></th></t<>	RECE	IVING							
2006 TB 14 7 35 250 7.1 27 3 2007 TB 14 14 32 385 12 33 3 2008 TB 14 12 21 250 11.9 34 3 2009 Phi 16 5 3 25 8.3 11 0 2010 Cle 3 1 1 6 6 0 0 2010 Cle 3 1 1 6 6 0 0 2011 Cle 14 4 14 131 9.4 20 1 2012 Cle 12 2 13 47 3.6 17 0 2013 Cin 16 1 3 12 4 7 1 2014 Cin 2 0 0 0 0 0 2015 Was 2 0 16 1473 9 34 13 KR Yds Avg Lg TD	Year	Team	GP	GS	No	Yds	Avg	Lg	TD
2007TB141432385123332008TB14122125011.93432009Phi1653258.31102010Cle31166602011Cle144141319.42012012Cle12213473.61702013Cin1613124712014Cin2000002015Was2000002015Was200000Career12356163147393413KICK RETURNYearTeamKRYdsAvgLgTD2005TB1012121202008TB20178.51702009Phi104440Career40338.3170POSTSEASONYearTeamGPGSNoYdsAvgLgTD2005TB113144.71102007TB113268.7151<	2005	TB	16	10	41	367	9	24	2
2008 TB 14 12 21 250 11.9 34 3 2009 Phi 16 5 3 25 8.3 11 0 2010 Cle 3 1 1 6 6 6 0 2011 Cle 14 4 14 131 9.4 20 1 2012 Cle 12 2 13 47 3.6 17 0 2013 Cin 16 1 3 12 4 7 1 2014 Cin 2 0 0 0 0 0 2014 Cin 2 0 0 0 0 0 2014 Cin 2 0 0 0 0 0 2015 Was 2 0 0 0 0 0 2005 TB 1 0 12 12 12 0 2005 TB 1 0 4 4 4	2006	TB	14	7	35	250	7.1	27	3
2009 Phi 16 5 3 25 8.3 11 0 2010 Cle 3 1 1 6 6 6 0 2011 Cle 14 4 14 131 9.4 20 1 2012 Cle 12 2 13 47 3.6 17 0 2013 Cin 16 1 3 12 4 7 1 2014 Cin 2 0 0 0 0 0 0 2015 Was 2 0 0 0 0 0 0 2015 Was 2 0 0 0 0 0 0 2015 Was 2 0 0 0 0 0 0 2005 TB 1 0 12 12 12 0 200 2005 TB 1 0 4 4 4 0 Career 4 0 33 8.3 <th>2007</th> <th>TB</th> <th>14</th> <th>14</th> <th>32</th> <th>385</th> <th>12</th> <th>33</th> <th></th>	2007	TB	14	14	32	385	12	33	
2010 Cle 3 1 1 6 6 6 0 2011 Cle 14 4 14 131 9.4 20 1 2012 Cle 12 2 13 47 3.6 17 0 2013 Cin 16 1 3 12 4 7 1 2014 Cin 2 0 0 0 0 0 0 2015 Was 2 0 0 0 0 0 0 2015 Was 2 0 0 0 0 0 0 2015 Was 2 0 0 0 0 0 0 Career 123 56 163 1473 9 34 13 KICK RETURN Year Team KR Yds Avg Lg TD 2005 TB 1 0 12 12 12 0 2 2005 TB 1 0<	2008	TB	14	12	21	250	11.9	34	3
2011 Cle 14 4 14 131 9.4 20 1 2012 Cle 12 2 13 47 3.6 17 0 2013 Cin 16 1 3 12 4 7 1 2014 Cin 2 0 0 0 0 0 0 2015 Was 2 0 0 0 0 0 0 2015 Was 2 0 0 0 0 0 0 2015 Was 2 0 0 0 0 0 0 2015 Was 2 0 0 0 0 0 0 Career 123 56 163 1473 9 34 13 KICK RETURN Year Team KR Yds Avg Lg TD 2005 TB 1 0 12 12 12 0 20 2005 TB 1 1	2009	Phi	16	5	3	25	8.3	11	0
2012 Cle 12 2 13 47 3.6 17 0 2013 Cin 16 1 3 12 4 7 1 2014 Cin 2 0 0 0 0 0 0 2015 Was 2 0 0 0 0 0 0 2015 Was 2 0 0 0 0 0 0 2015 Was 2 0 0 0 0 0 0 2015 Was 2 0 0 0 0 0 0 Career 123 56 163 1473 9 34 13 KICK RETURN Year Team KR Yds Avg Lg TD 2005 TB 1 0 12 12 12 0 2008 TB 2 0 17 8.5 17 0 POSTSEASON Year Team GP GS	2010	Cle	3	1	1	6	6	6	0
2013 Cin 16 1 3 12 4 7 1 2014 Cin 2 0 0 0 0 0 0 2015 Was 2 0 0 0 0 0 0 2015 Was 2 0 0 0 0 0 0 Career 123 56 163 1473 9 34 13 KICK RETURN Year Team KR Yds Avg Lg TD 10 2005 TB 1 0 12 12 12 0 20 2008 TB 2 0 17 8.5 17 0 2009 Phi 1 0 4 4 4 0 Career 4 0 33 8.3 17 0 POSTSEASON Year Team GP GS No Yds Avg Lg TD 2005 TB 1 1 3 14 4.7 <th>2011</th> <th>Cle</th> <th>14</th> <th>4</th> <th>14</th> <th>131</th> <th>9.4</th> <th>20</th> <th>1</th>	2011	Cle	14	4	14	131	9.4	20	1
2014 Cin 2 0 0 0 0 0 0 2015 Was 2 0 0 0 0 0 0 Career 123 56 163 1473 9 34 13 KICK RETURN Year Team KR Yds Avg Lg TD 13 2005 TB 1 0 12 12 12 0 20 2005 TB 2 0 17 8.5 17 0 2009 Phi 1 0 4 4 4 0 Career 4 0 33 8.3 17 0 70 POSTSEASON Year Team GP GS No Yds Avg Lg TD 2005 TB 1 1 3 14 4.7 11 0 2005 TB 1 1 3 26 8.7 15 1	2012	Cle	12	2	13	47	3.6	17	0
2015 Was 2 0 0 0 0 0 0 Career 123 56 163 1473 9 34 13 KICK RETURN 163 1473 9 34 13 KICK RETURN 163 1473 9 34 13 KICK RETURN 163 1473 9 34 13 Year Team KR Yds Avg Lg TD 20 20 12 12 12 0 20 20 20 17 8.5 17 0 2009 2009 Phi 1 0 4 4 4 0 33 8.3 17 0 POSTSEASON GP GS No Yds Avg Lg TD 2005 TB 1 1 3 14 4.7 11 0 2007	2013	Cin	16	1	3	12	4	7	1
Career 123 56 163 1473 9 34 13 KICK RETURN KR Yds Avg Lg TD 70 2005 TB 1 0 12 12 12 0 2005 TB 1 0 12 12 12 0 2008 TB 2 0 17 8.5 17 0 2009 Phi 1 0 4 4 4 0 Career 4 0 33 8.3 17 0 POSTSEASON Kar Fear GP GS No Yds Avg Lg TD 2005 TB 1 1 3 14 4.7 11 0 2005 TB 1 1 3 26 8.7 15 1	2014	Cin	2	0	0	0	0	0	0
KICK RETURN Year Team KR Yds Avg Lg TD 2005 TB 1 0 12 12 12 0 2005 TB 2 0 17 8.5 17 0 2009 Phi 1 0 4 4 4 0 Career 4 0 33 8.3 17 0 POSTSEASON Year Team GP GS No Yds Avg Lg TD 2005 TB 1 1 3 14 4.7 11 0 2005 TB 1 1 3 26 8.7 15 1	2015	Was	2	0	0	0	0	0	0
Year Team KR Yds Avg Lg TD 2005 TB 1 0 12 12 12 0 2008 TB 2 0 17 8.5 17 0 2009 Phi 1 0 4 4 4 0 Career 4 0 33 8.3 17 0 POSTSEASON Year Team GP GS No Yds Avg Lg TD 2005 TB 1 1 3 14 4.7 11 0 2007 TB 1 1 3 26 8.7 15 1	Caree	r	123	56	163	1473	9	34	13
Year Team KR Yds Avg Lg TD 2005 TB 1 0 12 12 12 0 2008 TB 2 0 17 8.5 17 0 2009 Phi 1 0 4 4 4 0 Career 4 0 33 8.3 17 0 POSTSEASON Year Team GP GS No Yds Avg Lg TD 2005 TB 1 1 3 14 4.7 11 0 2007 TB 1 1 3 26 8.7 15 1									
2005 TB 1 0 12 12 12 0 2008 TB 2 0 17 8.5 17 0 2009 Phi 1 0 4 4 4 0 Career 4 0 33 8.3 17 0 POSTSEASON Year Team GP GS No Yds Avg Lg TD 2005 TB 1 1 3 14 4.7 11 0 2007 TB 1 1 3 26 8.7 15 1						_			
2008 TB 2 0 17 8.5 17 0 2009 Phi 1 0 4 4 4 0 Career 4 0 33 8.3 17 0 POSTSEASON <td< th=""><th></th><th></th><th></th><th></th><th></th><th></th><th></th><th></th><th></th></td<>									
2009 Phi 1 0 4 4 4 0 Career 4 0 33 8.3 17 0 POSTSEASON Year Team GP GS No Yds Avg Lg TD 2005 TB 1 1 3 14 4.7 11 0 2007 TB 1 1 3 26 8.7 15 1								-	
Career 4 0 33 8.3 17 0 POSTSEASON Year Team GP GS No Yds Avg Lg TD 2005 TB 1 1 3 14 4.7 11 0 2007 TB 1 1 3 26 8.7 15 1									
POSTSEASON GP GS No Yds Avg Lg TD 2005 TB 1 1 3 14 4.7 11 0 2007 TB 1 1 3 26 8.7 15 1									
YearTeamGPGSNoYdsAvgLgTD2005TB113144.71102007TB113268.7151	Caree	ſ	4	U	33	0.3	17	U	
YearTeamGPGSNoYdsAvgLgTD2005TB113144.71102007TB113268.7151	POST	SFASON							
2005 TB 1 1 3 14 4.7 11 0 2007 TB 1 1 3 26 8.7 15 1			GP	GS	No	Yds	Avσ	Lσ	TD
2007 TB 1 1 3 26 8.7 15 1							0	•	
				-					
L2009 Phi 1 0 1 8 8 8 0	2009	Phi	1	0	1	8	8	8	0
$\begin{array}{cccccccccccccccccccccccccccccccccccc$					-				

ADDITIONAL

Fumbles-Lost: 1-1 in 2006, 1-0 in 2013 **Fumbles Forced-Recovered:** 0-1 in 2007, 0-1 in 2011

CAREER HIGHS

SINGLE-GAME Receptions: Receiving Yards: Long (Receiving): Receiving Touchdowns:

8, vs. Atlanta (12/24/2005) 79, at San Francisco (12/23/07) 34, at Dallas (10/26/08) 2, twice, last at Indianapolis (10/07/07)



PRESTON SMITH

Linebacker 6-5 | 271 DOB: 11/17/92



MILESTONES

NFL debut: 9/13/15 (vs. MIA)... **First sack:** 9/13/15 (vs. MIA, Ryan Tannehill)... **First FF:** 9/13/15 (vs. MIA, Ryan Tannehill)... **First FR:** 9/13/15 (vs. MIA, Ryan Tannehill)

TRANSACTIONS

Originally selected by the Washington Redskins in the second round (38th overall) of the 2015 NFL Draft.

YEAR-BY-YEAR

2015 (REDSKINS)

Made NFL debut vs. MIA (9/13), recording his first career sack, forced fumble and fumble recovery on a single play when he jarred the ball loose from Dolphins quarterback Ryan Tannehill and recovered the ball 25 yards downfield. Also forced a fumble on special teams... Registered a pass defensed in a win vs. STL (9/20)... Played on defense and special teams at NYG (9/24)... Recorded three solo tackles including a sack vs. PHI (10/4)... Made two solo tackles at ATL (10/11)... Added an assisted tackle at NYJ (10/18)... Recorded four tackles (two solo) in the largest comeback win (24 points) in team history vs. TB (10/25)... Registered a solo tackle at NE (11/8)... Added an assisted tackle in a win vs. NO (11/15)... Made three tackles (two solo) including a sack at CAR (11/22)... Recorded three tackles (one solo) and a pass defensed in a win vs. NYG (11/29)... Posted a solo tackle vs. DAL (12/7)... Made a solo tackle in a win at CHI (12/13)... Recorded four tackles (two solo) including a five-yard sack in a win vs. BUF (12/20)... Posted four tackles (three solo), three sacks and a forced fumble in a division-clinching win at PHI (12/26), the first multi-sack game of his career. His three sacks were the most in a game by a Redskins rookie since Dec. 13, 2013 (Brian Orakpo, four at Oakland). Pushed his season sack total to seven, the most by a Redskins rookie since 2011 (Ryan Kerrigan, 7.5).

COLLEGE

Played collegiately at Mississippi State from 2011-14, playing in 47 games with 24 starts... Recorded 134 career tackles (27 for loss), 16 sacks, five forced fumbles and two interceptions.... As a senior in 2014, started all 13 games and became the first player in SEC history to be named SEC Defensive Lineman of the Week for three consecutive weeks. Recorded nine sacks and posted at least one tackle for loss in 12 of the team's 13 games en route to first-team All-SEC honors as selected by the league's coaches... Started 11 of the 12 games in which he played as a junior in 2013, compiling 44 tackles (29 solo, 6.5 for loss) with 2.5 sacks. Named Most Outstanding Defensive Player of the Liberty Bowl... As as sophomore in 2012, played in all 13 games and led team with 4.5 sacks... Played in the final eight games of the season as a freshman in 2011.

PERSONAL

Attended Stephenson H.S. in Stone Mountain, Ga., where he was credited with 68 total tackles including nine sacks as a senior for the 9-2 Jaguars... As a junior, played on an 11-1 squad that won the Region 2 crown... Rated a three-star prospect by Rivals.com... Played for Stephenson team that had 29 of 32 senior players sign a college scholarship... Participated in the 2015 Senior Bowl... Majored in interdisciplinary studies... Born Nov. 17, 1992.

YEAR-BY-YEAR STATS

DEFE	NSE								
Year	Team	G	GS	Tack	Solo	Sack	INT	PD	
2015	Was	15	1	29	19	7	0	3	
Caree	r	15	1	29	19	7	0	3	

*Tackle stats according to STATS, LLC

ADDITIONAL

Fumbles Forced-Recovered: 3-1 in 2015



NICK SUNDBERG

Long Snapper 6-0 | 264 DOB: 7/29/87



6th NFL Season California North Canyon H.S. (Phoenix, Ariz.)

MILESTONES

NFL debut: 9/12/10 (vs. DAL)

TRANSACTIONS

Originally entered the NFL with the Carolina Panthers as a college free agent on May 1, 2009... Waived by the Panthers on August 7, 2009... Signed to the Baltimore Ravens' practice squad on December 23, 2009... Signed with the Washington Redskins as a free agent on January 28, 2010... Resigned with the Redskins as a restricted free agent on March 11, 2013.

PRO

Entered 2015 having appeared in 61 career regular season games, all with Washington... Became a cult hero in 2012 after snapping an entire half with a broken arm during the team's season-opening win at NO... Had an 8-0 record in regular season games in which he played in 2012.

YEAR-BY-YEAR

2015 (REDSKINS)

Snapped in season opener vs. MIA (9/13)... Snapped for kicker Dustin Hopkins' NFL debut vs. STL (9/20)... Snapped at NYG (9/24)... Snapped for Hopkins' career-high three field goals vs. PHI (10/4)... Snapped for Hopkins' then-career-long 52-yard game-tying field goal with no time remaining in regulation at ATL (10/11)... Snapped for Hopkins' second consecutive game with a field goal of 50+ yards at NYJ (10/18)... Snapped in the largest comeback win (24 points) in team history vs. TB (10/25)... Snapped at NE (11/8)... Snapped for Hopkins' career-high four field goals in a win vs. NO (11/15)... Snapped at CAR (11/22)... Snapped in a win vs. NYG (11/29)... Snapped for Hopkins' three field goals vs. DAL (12/7)... Snapped in a win at CHI (12/13), including Hopkins' eventual 47-yard game-winner early in the fourth quarter... Played in his 75th career game while snapping for Hopkins' five PATs in a win vs. BUF (12/20)... Snapped in a division-clinching win at PHI (12/26).

2014 (REDSKINS)

Played in all 16 games... Handled long-snapping duties at HOU (9/7) and vs. JAX (9/14)... Snapped for kicks and punts at PHI (9/21) and helped kicker Kai Forbath push his career-long streak to 18 consecutive field goal attempts... Handled long snapping duties vs. NYG (9/25)... Snapped vs. SEA (10/6), including for punter Tress Way's eight punts for 399 yards.... Handled long snapping duties at ARI (10/12)... Snapped for Kai Forbath's career-high four field goals including a game-winning 22-yarder at the end of regulation vs. TEN (10/19)... Snapped for Kai Forbath's two field goals including a 40-yard game-winner in an overtime win at DAL (10/27)... Handled long snapping duties at MIN (11/2) and vs. TB (11/16)... Snapped for eight Tress Way punts and three successful kicks (two field goals, one PAT) for Kai Forbath at SF (11/23)... Snapped for six Tress Way punts and five successful Kai Forbath kicks (two field goals, three PATs) at IND (11/30)... Snapped vs. STL (12/7) and at NYG (12/14)... Snapped vs. PHI (12/20), including on the 26-yard game-winning field goal by Kai Forbath with five seconds remaining... Snapped vs. DAL (12/28).

2013 (REDSKINS)

Played in five games before suffering a season-ending injury... Snapped for all kicks and punts vs. PHI (9/9)... Snapped for all kicks and punts at GB (9/15), including the first point of kicker John Potter's career on a thirdquarter PAT... Snapped for all kicks and punts, including Potter's first career made field goal vs. DET (9/22)... Snapped for all kicks and punts at OAK (9/29)... Snapped at DAL (10/13) before leaving the game with a knee injury... Placed on the Reserve/Injured list on Oct. 15.

2012 (REDSKINS)

Appeared in eight regular season games, with the Redskins finishing the regular season 8-0 in games in which he served as long snapper... Was the long snapper during the Redskins' 40-32 win at NO (9/9), snapping for all 16 points scored by kicker Billy Cundiff (4/4 FG, 4/4 PAT) despite playing with a broken arm for the entire second half... Placed on Reserve/Injured list following the game but was designated for return... Returned to action in Week 11 in a win vs. PHI (11/18)... Snapped in a Thanksgiving Day win at DAL (11/22), including snapping on Kai Forbath's fourth-quarter field goal that pushed Forbath to 10-for-10 in his career... Snapped in a win vs. NYG (12/3) on Monday Night Football... Snapped in a win vs. BAL (12/9)... Snapped in a win at CLE (12/16)... Snapped in a win at PHI (12/23), including for the 17th consecutive made field goal to open kick Kai Forbath's career, setting an NFL record... Snapped in a division-clinching win vs. DAL (12/30)... Made his postseason debut in the NFC Wild Card Round vs. SEA (1/6).

2011 (REDSKINS)

Appeared in all 16 games at long snapper... Snapped for kicker Graham Gano's 4-for-4 performance on PATs vs. NYG (9/11)... Snapped for kicker Graham Gano's 3-for-4 field goal attempts and 1-for-1 PATs vs. ARI (9/18)... Snapped for kicker Graham Gano's 3-for-4 field goal attempts and 1-for-1 PATs at DAL (9/26)... Snapped for kicker Graham Gano's 1-for-1 on field goal attempts and 2-for-2 PATs at STL (10/2)... Snapped for kicker Graham Gano's 2-for-2 on field goal attempts and 1-for-1 PATs vs. PHI (10/16)... Snapped for kicker Graham Gano's 2-for-2 on field goal attempts and 2-for-2 PATs at CAR (10/23)... Snapped for kicker Graham Gano's 0-for-1 field goal attempts at BUF (10/30)... Snapped for kicker Graham Gano's 1-for-1 field goal attempts vs. SF (11/6)... Snapped for kicker Graham Gano's 3-for-5 field goal attempts at MIA (11/13)... Snapped for kicker Graham Gano's 1-for-2 field goal attempts at SEA (11/27)... Snapped for kicker Graham Gano's 4-for-4 field goal attempts vs. NYJ (12/4) ... Snapped for kicker Graham Gano's 2-for-2 field goal attempts vs. NE (12/11)... Snapped for kicker Graham Gano's 3-for-3 field goal attempts at NYG (12/18)... Snapped for kicker Graham Gano's 4-for-4 field goal attempts vs. MIN (12/24)... Snapped for kicker Graham Gano's 1-for-2 field goal attempts at PHI (1/1/12)... Also spent the season snapping for punter Sav Rocca, who had the third-best net punting season in team history (39.0 net yards per punt).

2010 (REDSKINS)

Appeared in all 16 regular season games... Made his NFL debut vs. DAL (9/12) while handling all long snapping duties. ... Handled all long snapping duties vs. HOU (9/19), at STL (9/26) and at PHI (10/3). ... Handled long snapping duties vs. GB (10/10). Snapped for kicker Graham Gano's game-tying and game-winning field goals. ... Handled all long snapping duties vs. IND (10/17), at CHI (10/24), at DET (10/31), vs. PHI (11/15), at TEN (11/21), vs. MIN (11/28), at NYG (12/5), vs. TB (12/12), at DAL (12/19)

SUNDBERG

and at JAX (12/26)... Handled long snapping duties vs. NYG (1/2) and had one special teams tackle.

2009 (RAVENS)

Spent the final two weeks of the regular season and two playoff games as a member of the Baltimore Ravens' practice squad.

COLLEGE

Played in 52 consecutive games as the long snapper at California... Started at long snapper all four years at California.

PERSONAL


Attended North Canyon H.S. in Phoenix, serving as a team captain and earning all-region honorable mention his senior season. Also participated in track and wrestling... Majored in legal studies at California.

COMMUNITY

Has been active with the Washington Redskins Charitable Foundation throughout his tenure with the Redskins... In 2014, led elementary students through drills to promote physical fitness, healthy lifestyle habits and proper nutrition at the Fuel Up to Play 60 Mini-Combine... Greeted fans at the team's annual Draft Day Party... Assisted teammate Tyler Polumbus at Tyler's Kids Outreach Extreme Recess, a football camp for children with physical and developmental disabilities... Raised money for afterschool exercise and wellness programs with actor Matthew McConaughey and teammate Alfred Morris at the Movies with Morris event ... Welcomed Richmond children to training camp at the Bon Secours training camp facility in Richmond... Encouraged students at Dumfries Elementary to exercise for 60 minutes and read for 20 minutes every day... Helped provide school supplies and clothes to hundreds of kids in Richmond for the Back to School Shopping Spree presented by Macy's... Brought joy to 31 women battling breast cancer at the team's annual All-Star Survivors Celebration ... Helped raise funds for breast cancer research and services for the American Cancer Society at the SACK Cancer Gala... Coached women through football drills at Redskins Park on WOW Ladies Night Out... Played video games online with active serving military members stationed overseas during a Redskins Salute: Pros vs. GI Joes event... In 2013, helped with the Recess at Guilford Elementary School event, attended the annual Harvest Feast event and volunteered at the Adopt a Child Shopping Spree... In 2012, volunteered at the annual Redskins All-Star Survivors Celebration, an event that provides an afternoon of pampering for area women battling breast cancer... In 2011, worked with the Washington Redskins Charitable Foundation and the U.S. Marine Corps to provide 1,100 youth in need with a toy during the holiday season at the annual Skins Santa Shoppe... Helped distribute 3,500 whole turkeys and Thanksgiving food baskets at FedExField to Prince George's County residents in need at the team's annual Harvest Feast... Participated in Pros vs. GI Joes video game competition between Redskins players and troops stationed in Kandahar, Afghanistan... Was active with the Washington Redskins Charitable Foundation in 2010, participating in the PLAY 60 Challenge Mini-Combine, Hometown Huddle, Rehabbing with the Troops, Harvest Feast, Renaldo Wynn's Adopt a Child for the Holidays and Skins Santa Shoppe.

YEAR-BY-YEAR STATS

GAMES/STARTS							
Year	Team	GP	GS				
2010	Was	16	0				
2011	Was	16	0				
2012	Was	8	0				
2013	Was	5	0				
2014	Was	16	0				
2015	Was	15	0				
Career		76	0				
POSTSE	POSTSEASON						
2012 (WA	2012 (WAS): 1 G						



PIERRE THOMAS

RUNNING BACK 5-11 | 215 DOB: 12/18/84

HONOR ROLL

2013 Saints Walter Payton Man of the Year

MILESTONES

NFL debut: 10/7/07 (vs. CAR)... First NFL start: 12/30/07 (at CHI)... Redskins debut: 12/13/15 (at CHI)... First TD: 10/14/07 (at SEA, five-yard fumble return on botched punt)... First carry: (at CAR, three yards)... First rushing TD: 10/21/07 (vs. ATL, 24 yards)... First multi-TD game rushing: 9/21/08 (at DEN, 2)... First 100-yard rushing game: 12/30/07 (at CHI, 105 yards)... First reception: 12/16/07 (vs. ARI, two yards from Drew Brees)... First receiving TD: 12/30/07 (at CHI, 11 yards from Drew Brees)... First 100-yard receiving game: 12/30/07 (at CHI, 121 yards)... First game with both rushing TD and receiving TD: 12/7/08 (vs. ATL, one each)... First kickoff return: 10/7/07 (vs. CAR, 23 yards)... First postseason TD: 1/24/10 (vs. MIN, 38-yard pass from Drew Brees)... First Super Bowl TD: 2/7/10 (vs. IND in Super Bowl XLIV, 16-yard pass from Drew Brees)

TRANSACTIONS

Originally entered the NFL as a college free agent with the New Orleans Saints on April 30, 2007... Re-signed with the Saints as a restricted free agent on June 14, 2010... Re-signed with the Saints on March 3, 2011... Re-signed with the Saints on March 12, 2014... Released by the Saints on March 5, 2015... Signed with the San Francisco 49ers on November 3, 2015... Released by the 49ers on November 10, 2015... Signed with the Washington Redskins on December 10, 2015.

PRO

Joined the Redskins in Week 14 of the 2015 season after having previously appeared in 106 career games with 38 starts. Came to Washington having previously compiled 822 carries for 3,757 yards (4.6 avg.) with 48 rushing touchdowns and 327 receptions for 2,608 yards (8.0) with 12 receiving touchdowns... Also recorded 83 kickoff returns for 1,964 yards (23.7 avg.) prior to joining the Redskins... Exited the Saints ranking in the Top 10 in team history in carries (fifth, 818), rushing yards (fourth, 3,745), rushing touchdowns (tied for third, 28), receptions (sixth, 327) and yards from scrimmage (sixth, 5,353) and total touchdowns (seventh, 41)... Posted a 4-1 playoff record with the Saints including a victory in Super Bowl XLIV. Was Saints' leading rusher in the playoffs during 2009 Super Bowl with 36 carries for 143 yards (4.0 avg) with a rushing touchdowns.

YEAR-BY-YEAR

2015 (49ERS/REDSKINS)

Signed with the Niners in Week 9 after being released by the Saints in March... Appeared in one game with San Francisco, rushing four times for 12 yards vs. ATL (11/8)... Released by the Niners on Nov. 10... Signed with the Redskins in Week 14... Made his Redskins debut at CHI (12/13), catching one pass for 12 yards... Played on offense and special teams in a win vs. BUF (12/20)... Rushed four times for 22 yards and caught seven passes for 67 yards in a division-clinching win at PHI (12/26).

8th NFL Season Illinois Thornton-Fractional South H.S. (Lansing, Ill.)

2014 (SAINTS)

Appeared in 11 games, making three starts... Recorded 45 rushing attempts and 45 receptions, gaining 222 rushing yards and 378 receiving yards. Posted two rushing touchdowns and one receiving touchdown... Rushed seven times for 31 yards and caught six passes for 58 yards in season opener at ATL (9/7)... Rushed eight times for 30 yards including a one-yard touchdown on team's opening drive vs. MIN (9/21)... Recorded four carries for 35 yards including a 27-yard touchdown and also finished second on team with eight receptions for 77 yards and a touchdown vs. TB (10/5). With the 15-yard touchdown reception, moved into sole possession of seventh place on club's all-time total touchdowns list (40). Also became sixth player in franchise history to surpass the 6,000 career yards from scrimmage and became the first back in club history to reach the 300 reception mark for his career. Recorded a rushing and receiving touchdown for the fourth time in career, the first since a 2013 contest vs. Dallas... Started and played in his 100th career game at DET(10/19), becoming the 52nd Saint to play in 100 games... Inactive with rib and shoulder injuries in Weeks 8-11... Returned vs. BAL (11/24), carrying five times for 19 yards and catching six passes for 37 yards... Carried twice for 11 yards and tied for the team lead with five catches for 83 yards at CHI (12/15), including a game-long 39-yard reception... Placed on Reserve/Injured list on Dec. 26.

2013 (SAINTS)

Played in all 16 games, starting nine, leading NFL running backs in receiving with 77 grabs for 513 yards with three touchdowns, while also leading the Saints in rushing with 147 rushes for 549 yards with two touchdowns... Became the fourth Saints' running back to surpass 3,500 career yards rushing... Became half of the first Saints running back duo (Darren Sproles) to each surpass 70 receptions... Ranked fourth in the NFL in yards after the catch (671)... Posted the sixth multi-touchdown game of his career in return to his hometown at CHI (10/6), recording nine receptions for 55 yards and two scores and 19 carries for 36 yards... Carried the ball six times for 24 yards and added 66 yards through the air on seven receptions at NYJ (11/3)... Finished second on the team in rushing with 87 yards on 17 carries with one Touchdown and added seven receptions for 24 yards with one touchdown vs. DAL (11/10), for the seventh multi-touchdown game of his career and second of the season... Finished with 73 rushing yards and 57 receiving yards for a season-high 130 total yards from scrimmage at ATL (11/21)... Recorded seven receptions for 62 yards, surpassing 70 grabs on the season, at STL (12/15)... Reached 3,500 rushing yards at CAR, (12/22), becoming just the fourth back in team history to reach the milestone (McAllister, Rogers, Hilliard)... Carried the ball seven times for 20 yards with a score and added a three-yard reception in regular season finale vs. TB (12/29)... Inactive for both postseason contests with a chest injury.

2012 (SAINTS)

Played in 15 games with four starts, before being placed on Injured Reserve (knee) for the team's finale vs. CAR (12/30)... Carried 105 times for 473 yards with one touchdown and posted 39 receptions for 354 yards with a touchdown... Started and rushed nine times for a team-high 110 yards (12.2 avg.), including a career-long rush of 48, as well as posting four receptions for 33 yards at CAR, (9/16)... Started and recorded four receptions for 55 yards vs. Kansas City, (9/23)... Carried nine times for 30 yards and had two receptions for 40 yards, including a grab for a 36-yard gain, vs. SD (10/7)... Started and rushed for a touchdown at TB (10/21), the 24th rushing touchdown of his career, putting him in sole possession of fifth place on the club's





all-time list... Carried six times for 44 yards, and added two receptions for 26 yards and a 38-yard kickoff return vs. PHI (11/5)... Rushed 14 times for a team-high 84 yards at ATL (11/29)... Posted seven receptions for 57 yards at NYG (12/9)... Finished with seven receptions for 61 yards with a touch-down at DAL (12/23).

2011 (SAINTS)

Appeared in all 16 games with seven starts, recording 110 carries for 562 yards (5.1 avg.) with five touchdowns. Also caught a then-career-high 50 passes for 425 yards (8.2 avg.) with one touchdown for 987 total yards from scrimmage... Played in both postseason games, starting one and was club's leading rusher in playoffs with nine carries for 72 yards (8.0 avg.) with a touchdown and also adding seven receptions for 60 yards... Posted a sixyard touchdown grab with 50 seconds left that brought the Saints back in a 30-27 come-from-behind win at CAR (10/9)... Recorded 10 carries for 57 yards (5.7 avg.) and five receptions for 68 yards (13.6 avg.) in a 62-7 win vs. IND (10/23), including a career-long 57-yard first quarter grab... Finished with eight carries for 66 yards (8.3 avg.) including a nine-yard touchdown scamper and season-long 33-yard run vs. TB (11/6)... Led team with 110 total yards from scrimmage to cap an undefeated month of November as he rushed eight times for 63 yards (7.9 avg.) with a 12-yard touchdown run and three receptions for 47 yards vs. NYG (11/28)... Carried eight times for 44 yards with a one-yard touchdown and added two receptions for 41 yards at MIN (12/18)... Carried nine times for 53 yards and scored on a four-yard run vs. ATL (12/26)... In NFC Wild Card Playoff vs. DET (1/7), led the Saints with 66 yards (8.3 avg.) rushing on eight carries, including a postseason career-long 31-yard run in the first quarter as he set a new postseason high for rushing yards and became club's all-time rushing playoff leader. Also finished with six receptions for 55 yards (9.2 avg.) as his 121 total yards from scrimmage led New Orleans... In NFC Divisional Playoff at SF (1/14), suffered a concussion in the first quarter and was sidelined for the remainder of contest, finishing with one carry for six yards and a fiveyard reception.

2010 (SAINTS)

Despite playing in only six games with three starts because of an ankle injury, gained 269 yards on 83 carries with two touchdowns to finish as club's second-leading rusher. Also had 29 receptions for 201 yards and returned seven kickoffs for 154 yards (22.0 avg.)... Led team's rushing attack in opener vs. MIN (9/9), gaining 71 yards on 19 carries with a touchdown and three receptions for 15 yards... Led Saints in rushing and receiving with 18 carries for 46 yards and eight grabs for 57 yards at SF (9/20)... Started and carried nine times for 30 yards and had six catches for 61 yards vs. ATL (9/26)... Inactive for the next nine games with an ankle injury suffered at end of Falcons game... Returned and saw limited action vs. STL (12/12), carrying 12 times for 39 yards and adding four receptions for 29 yards... Gained 63 yards on 19 carries, including a two-yard touchdown run, and caught seven passes for 39 yards and averaged 21.5 yards on a pair of kickoff returns at ATL (12/27)... Inactive for regular season finale vs. TB (1/2) with ankle injury and was placed on Injured Reserve prior to start of postseason.

2009 (SAINTS)

Played in 14 games with six starts and led Saints in rushing for second straight season with 147 carries for 793 yards (5.4 avg.) with six touchdowns and finished sixth in receiving with 39 catches for 302 yards (7.7 avg.) and two touchdowns... Led team with 1,095 total yards from scrimmage... Was Saints' leading rusher in postseason with 36 carries for 143 yards (4.0 avg) with a rushing touchdown and 12 receptions for 111 yards with two receiving touchdowns, leading NFL running backs in postseason receptions and tying for second with three total touchdowns... His team-high 254 total yards from scrimmage in the postseason were the sixth-highest total by an undrafted player all-time... After missing opener and seeing limited action in the second game recovering from a training camp knee injury, sprung into action in the second half at BUF (9/27), running for a career-best 126 yards on 14 carries with a pair of fourth-quarter touchdowns... Churned

out 81 of his 86 rushing yards in the second half and scored the Saints' final touchdown vs. NYJ (10/4), while also catching four passes for 46 yards... For third consecutive week, led Saints in rushing, carrying 15 times for 72 yards vs. NYG (10/18)... Posted 100 total yards from scrimmage, rushing for 91 yards on 14 carries with a 22-yard touchdown and recording two grabs for nine yards with a one-yard score vs. ATL (11/2)... Had 81 total yards from scrimmage as he led the Saints with 13 carries for 50 yards including a 10-yard touchdown run in addition to five receptions for 31 yards vs. CAR (11/8)... Rushed for 92 yards on 11 carries with three catches for 11 yards at TB (11/22)... Led the Saints in rushing with 11 carries for 64 yards, adding three receptions for 23 yards with an 18-yard touchdown vs. NE (11/30)... Led the Saints with 100 total yards from scrimmage, carrying 13 times for 47 yards and registering six receptions for 53 yards at ATL (12/13)... Surpassed 1,000 total yards from scrimmage in a season for first time with 70 combined yards vs. DAL (12/19)... Inactive with rib injury at CAR (1/3)... In NFC Divisional Playoff vs. ARI, carried 13 times for 52 yards along with making four catches for 18 yards... In NFC Championship vs. MIN, led Saints in rushing with 14 carries for 61 yards with one touchdown and added two receptions including a 38-yard touchdown on a screen. Set up game-winning overtime drive with a 40-yard kickoff return and a conversion on a key fourth-and-one. Became only the ninth undrafted player since the merger to score two touchdowns in a postseason contest... In Super Bowl XLIV vs. IND, led Saints with 85 total yards from scrimmage on nine rushes for 30 yards and six receptions for 55 yards, including a 16-yard touchdown in the third quarter.

2008 (SAINTS)

Played in 15 games, with five starts, but was inactive for finale with back and wrist injuries... Led Saints in rushing with 625 yards on 129 carries (4.8 avg.) with nine touchdowns. Also added 31 catches for 284 yards (9.2 avg.) and three touchdowns, and led the team with 31 kickoff returns for 793 yards (25.6 avg.). Posted team-high 72 points... Scored a touchdown in six straight games (Nov. 16-Dec. 21), tying a team record held by Dalton Hilliard... Reached end zone on runs of five and 10 yards at DEN (9/21)... Returned five kickoffs for 168 yards, including a 56-yarder, at MIN (10/6)... Emerged as club's top backfield threat at KC, (11/16), recording 16 carries for 88 yards and a touchdown and four catches for 56 yards... Had 87 yards on 15 attempts with two touchdowns and hauled in three passes for 34 yards vs. GB (11/24)... Scored on a 20-yard touchdown grab at TB (11/30)... Posted Saints' lone 100-yard rushing performance of 2008 with 102 on 16 carries with a touchdown vs. ATL (12/7). Added a seven-yard touchdown catch and an 88-yard kickoff return, earning NFC Special Teams Player of the Week... Recorded a season-high 22 carries for 87 yards, including a 42yard touchdown, and also added seven catches for 59 yards and a touchdown at CHI (12/11). His 146 yards of offense were a season-high, and he added three kickoff returns for 63 yards to end with 209 all-purpose yards... Posted 77 yards on 13 attempts with a touchdown at DET (12/21). Tied team record by scoring a touchdown for his sixth straight game.

2007 (SAINTS)

Played in 12 games with a start and was inactive for four games. One of two undrafted free agents to make opening day roster... Rushed for 252 yards on 52 attempts (4.8 avg.) with one touchdown, caught 17 passes for 151 yards and a touchdown, returned 36 kickoffs for 865 yards (24.0 avg.) and registered five special teams tackles. Also scored on a special teams fumble recovery and added a two-point conversion run... Inactive for first three games... Made NFL debut vs. CAR (10/7), averaging 25 yards on four kickoff returns and posting a three-yard carry... Scored a touchdown in his second career game at SEA, (10/14), scooping up a loose ball on a botched punt snap and carrying it five yards into the end zone to give the Saints a 7-0 lead less than three minutes into the game... Scored first career offensive touchdown on a 24-yard draw vs. ATL (10/21)... Tied a team record with eight kick returns against STL (11/11) totaling 233 yards (second-highest single-game total in team history) to average 29.1 yards with a season-best 64-yard return... Inactive vs. TB (12/2) with bruised kidney suffered previ-



ous week at Carolina... Playing in hometown of Chicago (12/30), made first career start and posted 20 carries for 105 yards and caught 12 passes for 121 yards with an 11-yard touchdown, becoming the first player in Saints history to gain more than 100 yards rushing and receiving in the same game. The 226 total yards from scrimmage marked the third-highest total in club history. Also ran for a two-point conversion following his fourth quarter touchdown catch, gained 16 first downs on 32 touches and forced a fumble by Bears CB Charles Tillman on an interception return.

COLLEGE

Played 40 games at Illinois, finishing his career sixth in school's history with 2,545 rushing yards (5.6 avg.) with 20 touchdowns... Also caught 57 passes for 411 yards and three touchdowns... Broke the school record for career kickoff return yardage with 1,495 yards... Led team in rushing in each of final three seasons, and had eight 100-yard games... Had a school-record 1,495 career kickoff return yards (24.1 avg.), including a 99-yard return for a touchdown... Left Champaign campus ranked second in school history with 4,451 all-purpose yards... Posted nine career 100-yard rushing games.

PERSONAL

Attended Thornton-Fractional South H.S. in Lansing, Ill., where he was a two-time all-state selection by the Chicago Tribune and Chicago Sun-Times... Totaled 5,565 yards in his career, scoring 88 touchdowns and posting 27 100-yard games (11 of over 200). Racked up 2,365 yards and 38 Touchdowns as a senior and was named the Champaign News-Gazette Player of the Year... Earned All-Area and All-Conference honors as a sophomore, junior and senior... Majored in sports management... Full name: Charles Pierre Thomas, Jr... Son of Charles and Greta Jo Thomas... Born Dec. 18, 1984 in Chicago.

COMMUNITY

Formed the iCAN Foundation, a non-profit public charity founded to help prevent and educate youth and adults about the ongoing and rising issues of childhood obesity in the U.S. through its programs and activities and was also designed to promote living a healthy lifestyle through physical activitie as well as proper diet... Named the club's 2013 Man of FOUNDATION the Year (Team Walter Payton Man of the Year



nominee) for his dedication to supporting the community... His annual events include a Christmas Healthy Food & Toy Drive where he delivers toys & healthy snacks to underprivileged children and spends quality time with them as well... Each April, he also hosts a festive Prom of Champions event where 200 youth are invited to attend, along with a guest, who are battling blood disorders and varying cancers (and who otherwise would not be able to attend their school's own prom)... Thomas has also been active on the horticultural front by planting edible gardens at schools in his hometown and also led Let's Mov! Move Your Body Flash Workouts with kids... He also has developed an iCanBeFit! Program with 10n1 Health Fitness... Current programs under his foundation's umbrella include It's Geaux Time (where the Play 60 message is its basis), Football Skills Day, iCan Shopping With a Saint Event, I can Grow Community Carden Projects and Reviving Recess...

КОЗН	IING							
Year	Team	GP	GS	Att	Yds	Avg	Lg	TD
2007	NO	12	1	52	252	4.8	24t	1
2008	NO	15	5	129	625	4.8	42t	9
2009	NO	14	6	147	793	5.4	34t	6
2010	NO	6	3	83	269	3.2	16	2
2011	NO	16	7	110	562	5.1	33	5
2012	NO	15	4	105	473	4.5	48	1
2013	NO	16	9	147	549	3.7	18	2
2014	NO	11	3	45	222	4.9	27t	2
2015	SF/Was	4	0	8	34	4.3	9	0
Caree		109	38	826	3779		48	28
DECE	WINC							
	IVING Team	CD	CS	No	Vde	A	Ιa	TD
Year		GP	GS	No	Yds	Avg	Lg	
2007	NO	12	1	17	151	8.9	17	1
2008	NO	15	5	31	284	9.2	24	3
2009	NO	14	6	39	302	7.7	36	2
2010	NO	6	3	29	201	6.9	23	0
	NO	16	7	50	425	8.5	57	1
2012	NO	15	4	39	354	9.1	36	1
2013	NO	16	9	77	513	6.7	29	3
2014	NO	11	3	45	378	8.4	39	1
2015	SF/Was	4	0	8	79	9.9	15	0
Caree	r	109	38	335	2687	8	57	12
KICK RETURN								
Year	Team	KR	Yds	Avg	Lg	TD		
		KR 36	Yds 865	Avg 24	Lg 64	TD 0		
Year	Team							
Year 2007	Team NO	36	865	24	64	0		
Year 2007 2008	Team NO NO	36 31	865 793	24 25.6	64 88	0 0		
Year 2007 2008 2009	Team NO NO NO	36 31 1	865 793 19	24 25.6 19	64 88 19	0 0 0		
Year 2007 2008 2009 2010	Team NO NO NO NO	36 31 1 7	865 793 19 154	24 25.6 19 22	64 88 19 32	0 0 0 0		
Year 2007 2008 2009 2010 2011	Team NO NO NO NO NO	36 31 1 7 1	865 793 19 154 15	24 25.6 19 22 15	64 88 19 32 15	0 0 0 0 0		
Year 2007 2008 2009 2010 2011 2012	Team NO NO NO NO NO	36 31 1 7 1 5	865 793 19 154 15 91	24 25.6 19 22 15 18.2	64 88 19 32 15 38	0 0 0 0 0 0		
Year 2007 2008 2009 2010 2011 2012 2013	Team NO NO NO NO NO SF	36 31 1 7 1 5 1	 865 793 19 154 15 91 12 15 	24 25.6 19 22 15 18.2 12	64 88 19 32 15 38 12	0 0 0 0 0 0 0		
Year 2007 2008 2009 2010 2011 2012 2013 2015 Caree	Team NO NO NO NO NO SF r	36 31 1 7 1 5 1 1	 865 793 19 154 15 91 12 15 	24 25.6 19 22 15 18.2 12 15	64 88 19 32 15 38 12 15	0 0 0 0 0 0 0 0		
Year 2007 2008 2009 2010 2011 2012 2013 2015 Caree ADDI	Team NO NO NO NO NO SF r TIONAL	36 31 1 7 1 5 1 1 83	865 793 19 154 15 91 12 15 1964	24 25.6 19 22 15 18.2 12 15 23.7	64 88 19 32 15 38 12 15 88	0 0 0 0 0 0 0 0 0 0 0 0	1 in 20	112
Year 2007 2008 2009 2010 2011 2012 2013 2015 Caree ADDI Fumb	Team NO NO NO NO NO SF r TIONAL les-Lost: 1-1 in 2	36 31 1 7 1 5 1 1 83	865 793 19 154 15 91 12 15 1964 2-1 in 2	24 25.6 19 22 15 18.2 12 15 23.7 2009, 1	64 88 19 32 15 38 12 15 88	0 0 0 0 0 0 0 0 0 0 0 0	-1 in 20	013
Year 2007 2008 2009 2010 2011 2012 2013 2015 Caree ADDI Fumb FR To	Team NO NO NO NO NO SF r TIONAL les-Lost: 1-1 in 2 uchdowns: 1 in 2	36 31 1 7 1 5 1 1 83 2008, 2 2007 (865 793 19 154 15 91 12 15 1964 2-1 in 2	24 25.6 19 22 15 18.2 12 15 23.7 2009, 1	64 88 19 32 15 38 12 15 88	0 0 0 0 0 0 0 0 0 0 0 0	-1 in 20)13
Year 2007 2008 2009 2010 2011 2012 2013 2015 Caree ADDI Fumb FR To	Team NO NO NO NO NO SF r TIONAL les-Lost: 1-1 in 2	36 31 1 7 1 5 1 1 83 2008, 2 2007 (ING	865 793 19 154 15 91 12 15 1964 2-1 in 2	24 25.6 19 22 15 18.2 12 15 23.7 2009, 1	64 88 19 32 15 38 12 15 88 1-1 in 2	0 0 0 0 0 0 0 0 0 0 0 0		013
Year 2007 2008 2009 2010 2011 2012 2013 2015 Caree ADDI Fumb FR To POST Year	Team NO NO NO NO NO SF r (TIONAL les-Lost: 1-1 in 2 uchdowns: 1 in 2 SEASON RUSH Team	36 31 1 7 1 5 1 1 83 2008, 2 2007 (ING GP	865 793 19 154 15 91 12 15 1964 2-1 in 2 at SEA	24 25.6 19 22 15 18.2 12 15 23.7 2009, 1 2009, 1 2009, 1 2009, 1	64 88 19 32 15 38 12 15 88 I-1 in 2 Yds	0 0 0 0 0 0 0 0 0 0 0 0	-1 in 20 Lg	013 TD
Year 2007 2008 2009 2010 2011 2012 2013 2015 Caree ADDI Fumb FR To POST Year 2009	Team NO NO NO NO NO SF r (TIONAL les-Lost: 1-1 in 2 uchdowns: 1 in 2	36 31 1 7 1 5 1 1 83 2008, 2 2007 (ING GP 3	865 793 19 154 15 12 15 1964 2-1 in 2 at SEA	24 25.6 19 22 15 18.2 12 15 23.7 2009, 1 2009, 1 2000,	64 88 19 32 15 38 12 15 88 1-1 in 2	0 0 0 0 0 0 0 0 0 0 0 0 0 0 0 0 0 0 0	Lg 12	
Year 2007 2008 2009 2010 2011 2012 2013 2015 Caree ADDI Fumb FR To POST Year 2009 2011	Team NO NO NO NO NO SF r TIONAL les-Lost: 1-1 in 2 uchdowns: 1 in 2 SEASON RUSH Team NO NO	36 31 1 7 1 5 1 1 83 2008, 2 2007 (ING GP 3 2	865 793 19 154 15 91 12 15 1964 2-1 in 2 at SEA GS 2 1	24 25.6 19 22 15 18.2 12 5 23.7 2009, 1 2009, 1 2000,	64 88 19 32 15 38 12 15 88 1-1 in 2 Yds 143 72	0 0 0 0 0 0 0 0 0 0 0 0 0 0 0 0 0 0 0	Lg 12 31	TD 1 1
Year 2007 2008 2009 2010 2011 2012 2013 2015 Caree ADDI Fumb FR To POST Year 2009	Team NO NO NO NO NO SF r TIONAL les-Lost: 1-1 in 2 uchdowns: 1 in 2 SEASON RUSH Team NO NO	36 31 1 7 1 5 1 1 83 2008, 2 2007 (ING GP 3	865 793 19 154 15 91 12 15 1964 2-1 in 2 at SEA GS 2	24 25.6 19 22 15 18.2 12 15 23.7 2009, 1 2009, 1 2000,	64 88 19 32 15 38 12 15 88 1-1 in 2 Yds 143	0 0 0 0 0 0 0 0 0 0 0 0 0 0 0 0 0 0 0	Lg 12	TD 1
Year 2007 2008 2009 2010 2011 2012 2013 2015 Caree ADDI Fumb FR To POST Year 2009 2011 Caree	Team NO NO NO NO NO SF r TIONAL les-Lost: 1-1 in 2 uchdowns: 1 in 2 SEASON RUSH Team NO NO r	36 31 1 7 1 5 1 1 83 2008, 2 2007 (ING GP 3 2 5	865 793 19 154 15 91 12 15 1964 2-1 in 2 at SEA GS 2 1 3	24 25.6 19 22 15 18.2 12 5 23.7 2009, 1 2009, 1 2000,	64 88 19 32 15 38 12 15 88 1-1 in 2 Yds 143 72	0 0 0 0 0 0 0 0 0 0 0 0 0 0 0 0 0 0 0	Lg 12 31	TD 1 1
Year 2007 2008 2009 2010 2011 2012 2013 2015 Caree ADDI Fumb FR To POST Year 2009 2011 Caree POST	Team NO NO NO NO NO NO SF r TIONAL les-Lost: 1-1 in 2 uchdowns: 1 in 2 SEASON RUSH Team NO NO r	36 31 1 7 1 5 1 1 83 2008, 2 2007 (ING GP 3 2 5 IVING	865 793 19 154 15 91 12 15 1964 2-1 in 2 at SEA GS 2 1 3 G	24 25.6 19 22 15 18.2 12 23.7 2009, 1 2009, 1	64 88 19 32 15 38 12 15 88 1-1 in 2 Yds 143 72 215	0 0 0 0 0 0 0 0 0 0 0 0 0 0 0 0 0 0 0	Lg 12 31 31	TD 1 1 2
Year 2007 2008 2009 2010 2011 2012 2013 2015 Caree ADDI Fumb FR To POST Year 2009 2011 Caree	Team NO NO NO NO NO SF r TIONAL les-Lost: 1-1 in 2 uchdowns: 1 in 2 SEASON RUSH Team NO NO r	36 31 1 7 1 5 1 1 83 2008, 2 2007 (ING GP 3 2 5	865 793 19 154 15 91 12 15 1964 2-1 in 2 at SEA GS 2 1 3	24 25.6 19 22 15 18.2 12 5 23.7 2009, 1 2009, 1 2000,	64 88 19 32 15 38 12 15 88 1-1 in 2 Yds 143 72	0 0 0 0 0 0 0 0 0 0 0 0 0 0 0 0 0 0 0	Lg 12 31	TD 1 1

ADDITIONAL POSTSEASON

Fumbles-Lost: 1-1 in 2011 Kickoff Returns: 1 KR for 40 yards (2009)

2

5

1

3

7

19

60

171 9

8.6

0

2

14

38t

2011

Career

NO



CHRIS THOMPSON

RUNNING BACK 5-8 | 193 DOB: 10/20/90



2nd NFL Season Florida State Madison County H.S. (Madison, Fla.)

MILESTONES

NFL debut: 9/9/13 (vs. PHI)... First PR: 9/9/13 (vs. PHI, 5 yards)... First KR: 9/9/13 (vs. PHI, 14 yards)... First receiving TD: 12/14/14 (at NYG, 9 yards from Robert Griffin III)

TRANSACTIONS

Selected by the Washington Redskins in the fifth round (154th overall) of the 2013 NFL Draft... Waived by the Redskins on August 30, 2014... Signed to the Redskins' practice squad on August 31, 2014... Signed to the Redskins' active roster on December 11, 2014.

PRO

Third down back who played in four games during his rookie season in 2013 and two games in 2014.

YEAR-BY-YEAR

2015 (REDSKINS)

Recorded a career-long 36-yard kick return and added 11 rushing yards on three carries. vs. MIA (9/13)... Converted a crucial third down in the fourth of a win vs. STL (9/20), recording his only catch of the day for 10 yards... Caught team-high eight passes for 57 yards with a touchdown and rushed twice for 29 yards at NYG (9/24). Marked first time since Week 11 of 2014 that a running back led the team in receptions in a game (Roy Helu, Jr. vs. Tampa Bay). Became the first member of the Redskins to record a receiving touchdown in consecutive road games against the Giants since Santana Moss across the 2011-12 seasons... Recorded career high in rushing attempts (six) and a then-career-high in rushing yards (53) vs. PHI (10/4). Recorded a career-long 42-yard run on third-and-19 in the first quarter... Rushed three times for 15 yards and caught six passes for 33 yards at ATL (10/11)... Rushed five times for 12 yards and led the team in receptions with six for 26 yards at NYJ (10/18)... Inactive with a back injury vs. TB (10/25)... Caught two passes for 21 yards and recorded an 18-yard kickoff return at NE (11/8)... Rushed twice for a career-high 54 yards and caught one pass for 23 yards vs. NO (11/15)... Gained 10 yards on four carries and caught three passes for seven yards at CAR (11/22)... Rushed twice for seven yards, caught a nine-yard pass and returned a kickoff nine yards in a win vs. NYG (11/29)... Caught four passes for 18 yards and added a six-yard carry vs. DAL (12/7)... Inactive with a shoulder injury at CHI (12/13) and vs. BUF (12/20)... Recorded a 12-yard touchdown reception in a division-clinching win at PHI (12/26).

2014 (REDSKINS)

Spent the first 14 weeks of the season on the team's practice squad before being promoted to the active roster on Dec. 11... Made season debut at NYG (12/14), recorded three rushes for 12 yards and three receptions for 22 yards and a touchdown. Scored a touchdown on the first reception of his career on a nine-yard pass from Griffin III, becoming the first member of the Redskins to score a touchdown on his first career reception since Darrel Young vs. Philadelphia on Nov. 15, 2010... Caught three passes for five yards vs. PHI (12/20)... Inactive vs. DAL (12/28).

2013 (REDSKINS)

Appeared in four games as a rookie as a kick and punt returner. Returned eight kickoffs for 160 yards (20.0 avg.) and seven punts for 36 yards (5.1 avg.)... Made his NFL debut vs. PHI (9/9), returning three kickoffs for 56 yards (18.7 avg.) and one punt for five yards... Returned three kicks for 59 yards (19.7 avg.) and two punts for nine yards (4.5 avg.) at GB (9/15)... Vs. DET (9/22), had two punt returns for 11 yards (5.5 avg.) and recorded two kickoff returns for 45 yards (22.5 avg.)... Had two punt returns for 11 yards at OAK (9/29)... Inactive at DAL (10/13), vs. CHI (10/20), at DEN (10/27), vs. SD (11/3) and at MIN (11/7)... Placed on the Reserve/Injured list on Nov. 12.

COLLEGE

Appeared in 38 games with eight starts at Florida State, rushing 277 times for 1,735 yards with 14 rushing touchdowns as well as compiling 45 receptions for 430 yards with one receiving touchdown... As a senior in 2012, carried 91 times for 687 yards and five touchdowns in only eight games before suffering a season-ending knee injury. Before injury, was on pace to become FSU's first 1,000-yard back since Warrick Dunn in 1996... Was a co-winner of the ACC's Brian Piccolo Award as the Most Courageous player in 2012 after returning from two broken vertebrae in his back suffered at Wake Forest in early October of 2011... Earned All-ACC second team honors from the media and coaches... Turned in three 100-yard rushing performances in 2012, highlighted by his career-best 197 yards against Wake Forest, which included TD runs of 74 and 80 yards... Was given the Leadership Award on offense at the team's annual banquet... Played in the first five games and started twice in 2011... Was fourth on the team in carries (29) and yards (83)... In 2010, led the Seminoles in rushing with 845 yards on 134 carries, including six rushing touchdowns...Appeared in 14 games with six starts that season and was a home run threat, scoring on runs of 90, 83 and 70 yards. Named Chick-fil-A Bowl Offensive MVP after logging 147 yards on a career-high 25 carries against South Carolina.

PERSONAL

Ranked as the nation's second best all-purpose player coming out of Madison County (Fla.) H.S... Was a four-star prospect who earned PrepStar and Under Armour All-American honors... Battled ankle injuries throughout his senior season... Rushed for 2,300 yards and 33 TDs in leading his team to the state championship... Ran for 203 yards and two TDs in the 2007 state championship game... Born on Oct. 20, 1990.

THOMPSON

YEAR-BY-YEAR STATS								
RUSH	IING							
Year	Team	GP	GS	No	Yds	Avg	Lg	TD
2013	Was	4	0	0	0	0	0	0
2014	Was	2	0	3	12	4	7	0
2015	Was	12	0	35	240	6.9	23	2
Caree	r	18	0	41	267	6.5	23	3
	IVING	_					_	
	Team	G	GS	Att	Yds	0	-	TD
	Was	4	0	0	0	0	0	0
	Was	2	0	6	27			1
	Was	12	0	28				0
Caree	r	18	0	31	209	6.7	42	0
VICK	RETURN							
Year	Team	VD	Vda	A	I.a.	TD		
	Was	KR 8	Yds 160	Avg 20	Lg 28	TD 0		
	Was	о 3	63	20 21		0		
Caree		5 11	05 223			0		
Caree	r	11	223	20.5	30	U		
PUNT	FRETURN							
Year	Team	PR	Yds	Avg	Lg	TD		
	Was	7	36	5.1	11	0		
Caree	r	7	36	5.1	11	0		
ADD	TIONAL							
Fumb	les-Lost: 2-0 in 2	2015						

CAREER HIGHS

SINGLE-GAME	
Carries:	6, vs. Philadelphia (10/04/15)
Rushing Yards:	54, vs. New Orleans (11/15/15)
Long (Rushing):	42, vs. Philadelphia (10/04/15)
Receptions:	8, at NY Giants (09/24/15)
Receiving Yards:	57, at NY Giants (09/24/15)
Receiving Touchdowns:	1, last at Philadephia (12/26/15)
Kick Returns:	3, twice, last at Green Bay (09/15/13)
Kick Return Yards:	59, at Green Bay (09/15/13)
Punt Returns:	2, twice, last at Oakland (09/29/13)
Punt Return Yards:	11, twice, last at Oakland (09/29/13)





Punter 6-1 | 215 DOB: 4/18/90

2nd NFL Season Oklahoma Union H.S. (Tulsa, Okla.)

HONOR ROLL

Special Teams Captain (2015)

MILESTONES

NFL debut: 9/7/14 (at HOU)

TRANSACTIONS

Originally entered the NFL with the Chicago Bears as a college free agent on April 28, 2013... Waived by the Bears on August 25, 2013... Signed with the Bears on January 1, 2014... Waived by the Bears on August 18, 2014... Claimed on waivers by the Washington Redskins on August 20, 2014.

YEAR-BY-YEAR

2015 (REDSKINS)

Averaged 41.3 yards per punt on three punts vs. MIA (9/13)... Punted six times for 244 yards (40.7 avg.) with one downed inside the 20 vs. STL (9/20)... Punted once for 36 yards and had a 50-yard kickoff following a safety at NYG (9/24)... Punted five times for an average of 44.2 yards per punt vs. PHI (10/4). Recorded a then-season-long 63-yard punt in the second quarter, his longest punt since registering a career-long 77-yarder in Week 4 in 2014... Averaged 50.3 yards per punt on four punts at ATL (10/11), his best since Sept. 25, 2014 (58.3 vs. NYG)... Punted six times for 48.0 yards per punt with a long of 53 yards at NYJ (10/18)... Averaged 47.3 yards on four punts vs. TB (10/25)... Punted four times for an average of 47.0 yards with a long of 55 at NE (11/8)... Punted twice for an average of 43.5 yards in a win vs. NO (11/15)... Posted season highs in gross punting average (53.2) and net punting average (53.0) at CAR (11/22)... Punted six times for an average of 44.7 yards per punt, including three downed inside the 20 and a long of 60 in a win vs. NYG (11/29)... Punted six times for 253 yards (42.4 average) with one downed inside the 20 vs. DAL (12/7)... Averaged 43.0 yards per punt on four punts against his former team at CHI (12/13), including a season-long 64-yarder... Punted three times for an average of 46.7 yards in a win vs. BUF (12/20)... Averaged 49.6 yards on a season-high seven punts in a division-clinching win at PHI (12/26).

2014 (REDSKINS)

Joined the Redskins via waiver claim in the preseason and punted in all 16 games, averaging 47.5 yards on 77 punts (40.0 net) with 22 punts downed inside the 20... Became the first member of the Redskins to lead the NFL in punting for a season since Sam Baker in 1958... Finished with the fourthbest gross average in team history, trailing only Sammy Baugh's full-season NFL record (51.4 yards per punt in 1940) and Baugh's 1941 and 1942 campaigns (48.7 and 48.2)... 40.0-yard net punting average was the highest by a Redskins punter in records dating back to 1976, surpassing Matt Turk's mark of 39.2 net yards set in both 1996 and 1997... Made NFL debut at HOU (9/7), punting five times with an average of 49.2 yards with two downed inside the 20 and a long of 61... Punted four times for an average of 49.8 yards with a long of 61 vs. JAX (9/14)... Averaged 56.7 yards on three punts with a net of 41.0 yards per punt and a long of 65 at PHI (9/21)... Averaged a career-high 58.3 yards per punt on four punts vs. NYG (9/25), falling 1.1 yards shy of matching Pro Football Hall of Famer Sammy Baugh's team record for punting average in a single game (59.4 at Detroit on Oct. 27, 1940). Recorded a career-long 77-yard punt in the third quarter, tying Steve Cox for the third-longest punt in franchise history (Nov. 1, 1987 at Buffalo)... Punted eight times with an average of 49.9 yards per punt and a long of 59 vs. SEA (10/6)... Punted five times for an average of 47.4 yards with a long of 58 yards at ARI (10/12)... Punted three times with an average of 41.3 yards per punt vs. TEN (10/19)... Averaged 46.2 yards per punt on five punts and had three punts downed inside the 20 in an overtime win at DAL (10/27)... Punted three times at MIN (11/2), averaging 45.3 yards per punt with a long of 51... Punted four times with an average of 44.3 yards per punt and a long of 55 vs. TB (11/16)... Matched career highs in punts (eight) and punts downed inside the 20 (three) at SF (11/23), accumulating 373 yards for an average of 46.6 yards per punt... Averaged 46.5 yards on six punts at IND (11/30), placing three inside the 20... Averaged 45.8 yards on six punts and added a two-yard rushing attempt vs. STL (12/7)... Punted six times with an average of 45.2 yards per punt at NYG (12/14)... Punted three times with an average of 44.3 yards per punt vs. PHI (12/20). Placed all three punts inside the 20... Punted four times with an average of 44.0 yards per punt. Recorded a 60-yard punt in the third quarter, becoming the first Redskins punter to post a 60-yard punt in five games in a single season since Matt Turk in 1998.

2013 (BEARS)

Spent the offseason with the Bears before being released on Aug. 25.

COLLEGE

Appeared in 53 games at Oklahoma from 2008-12, punting 250 times for 10,988 yards (44.0 avg) with 36 touchbacks and 91 punts downed inside the 20... Had 71 punts of 50-plus yards during his career with a long of 85... Exited OU ranking No. 1 in school history with a 44.0 yards-per-punt average... Set Oklahoma career record with 71 punts of 50-plus yards... Named All-Big 12 Honorable Mention by coaches as a senior, placing 22 of his 53 punts inside the opponents' 20-yard line with just eight touchbacks... Named honorable mention All-Big 12 by AP and coaches as a junior after placing 34 of his 63 punts inside the opponents' 20-yard line with just six touchbacks... Was honorable mention All-American by Sports Illustrated, All-Big 12 second team by Phil Steele and All-Big 12 honorable mention by AP and the coaches as a sophomore. Rotated with kickoff duties as well and had nine touchbacks on 70 kickoffs while averaging 63.0 yards per kick... Named Sporting News third-team All-American and first-team All-Big 12 by the Waco Tribune Herald and second-team by AP, coaches, Dallas Morning News and Fort Worth Star-Telegram as a redshirt freshman. Led the Big 12 and ranked No. 3 nationally in punting average that season.

PERSONAL

Attended Union H.S. in Tulsa, Okla., where he was a member of all-state teams for both The Oklahoman and Tulsa World... Named district special teams player of the year as a senior... Handled kicking duties, converting all 42 extra point attempts and 14-of-19 field goal attempts... Selected to play in the 2008 Oil Bowl... Wife, Brianna Way (neé Turang), was an All-American and national champion softball player at Oklahoma... Son of Debra and Leo Way... Born on April 18, 1990.



COMMUNITY

In 2014, encouraged students at Dumfries Elementary to exercise for 60 minutes and read for 20 minutes every day... Brought joy to 31 women battling breast cancer at the team's annual All-Star Survivors Celebration... Led elementary students through drills to promote physical fitness, healthy lifestyle habits and proper nutrition at the Fuel Up to Play 60 Mini-Combine... Distributed Thanksgiving food to 3,000 Prince George's County residents in need at the team's annual Harvest Feast... Distributed winter coats and Redskins knit hats and scarves to over 300 children from the Maryland, D.C. and Virginia areas at the Covered for the Holidays event... Coached women through football drills at Redskins Park on WOW Ladies Night Out... Played video games online with active serving military members stationed overseas during a Redskins Salute: Pros vs. GI Joes event... Involved in local Fellowship of Christian Athletes with his wife, Brianna.

YEAR-BY-YEAR STATS

PUNT	ING								
Year	Team	No.	Yds	Avg	g. L	g Ir	n 20	ТВ	Net
2014	Was	77	3659	47.	5 7	7 22	2	7	40.0
2015	Was	66	3024	45.8	3 6	4 18	3	7	39.3
Career	•	143	6683	46.	7 7	7 40)	14	39.7
KICK	OFF								
Year	Team		KO	TB	Pct	Yds	Avg		
2014	Was		18	9	50	1174	65.2		
2015	Was		1	0	0	50	50		
Career	•		19	9	47.4	1224	64.4		
RUSH	ING								
Year	Team		Att	Yds	Avg	Lg	TD		
2014	Was		1	2	2.0	2	0		
Career	•		1	2	2.0	2	0		

CAREER HIGHS

SINGLE-GAME	
Punts:	8, twice, last at
Punting Yards:	:
Punting Average:	58.3,
Punting Long:	77,
Punts Downed Inside 20:	3, six time
Net Punting Average:	55.5,

twice, last at San Francisco (11/23/14) 399, vs. Seattle (10/06/14) 58.3, vs. NY Giants (09/25/14) 77, vs. NY Giants (09/25/14) 3, six times, last vs. NYG (11/29/15) 55.5, vs. NY Giants (09/25/14)



TRENT WILLIAMS

Tackle 6-5 | 337 DOB: 7/19/88

6th NFL Season Oklahoma Longview H.S. (Longview, Texas)

HONOR ROLL

Offensive Captain (2011-15) Four-time Pro Bowl selection (2012-15 seasons)

MILESTONES

NFL debut: 9/12/10 (vs. DAL)

TRANSACTIONS

Selected by the Washington Redskins in the first round (fourth overall) of the 2010 NFL Draft.

PRO

One of the game's preeminent left tackles who entered 2015 having played in 71 career regular season games with 70 starts... Earned his first career Pro Bowl selection following the 2012 season and followed it up with berths in 2013 and 2014... With his third Pro Bowl selection in 2014, joined Samuels and Jacoby as the only Redskins tackles to make three consecutive trips to the Pro Bowl since the merger... Was the first offensive tackle selected by the Redskins in the first round of the NFL Draft since Samuels in 2000 (third overall).

YEAR-BY-YEAR

2015 (REDSKINS)

Earned his fourth consecutive Pro Bowl selection ... Started at left tackle and helped the Redskins rush for 161 yards vs. MIA (9/13)... Helped the Redskins post 182 rushing yards in a start at left tackle vs. STL (9/20)... Started at left tackle at NYG (9/24)... Started at left tackle vs. PHI (10/4), helping the offense go 90 yards on its final drive for a come-from-behind victory... Started at left tackle at ATL (10/11)... Inactive with multiple injuries at NYJ (10/18)... Started at left tackle in the largest comeback win (24 points) in team history vs. TB (10/25)... Started at left tackle at NE (11/8)... Started at left tackle vs. NO (11/15), blocking for the Redskins' first combined 300yard passing game/200-yard rushing game since Super Bowl XXII... Started at left tackle at CAR (11/22)... Started at left tackle and helped Kirk Cousins throw for his fourth 300-yard game of the season in a win vs. NYG (11/29)... Started at left tackle vs. DAL (12/7)... Started at left tackle in a win at CHI (12/13)... Started at left tackle for Cousins' team-record-setting sixth 300yard passing game of the season in a win vs. BUF (12/20)... Started at left tackle in a division-clinching win at PHI (12/26).

2014 (REDSKINS)

Named offensive captain by his teammates prior to the season... Started all 15 games in which he played and earned his third consecutive Pro Bowl selection... Started at left tackle at HOU (9/7)... Started at left tackle vs. JAX (9/14), helping the Redskins to 41 points and 449 net yards... Started at left tackle and blocked for Kirk Cousins' 427-yard passing day at PHI (9/21)... Started at left tackle vs. NYG (9/25), vs. SEA (10/6) and at ARI (10/12)... Started at left tackle in a comeback win vs. TEN (10/19)... Started at left tackle in an overtime win at DAL (10/27), helping Colt McCoy and the Redskins to 409 total yards... Started at left tackle at MIN (11/2)... Started but exited the game with an injury vs. TB (11/16)... Inactive with knee and

ankle injuries at SF (11/23)... Started at left tackle and helped protect for Colt McCoy's career-high 392 passing yards at IND (11/30)... Started at left tackle vs. STL (12/7) and at NYG (12/14)... Started at left tackle and fought through injury in a win vs. PHI (12/20)... Started at left tackle vs. DAL (12/28).

2013 (REDSKINS)

Made his second consecutive Pro Bowl after starting all 16 games for the second straight seasons... Voted by his teammates as an offensive captain prior to the start of the season... Started at left tackle and helped quarterback Robert Griffin III pass for 329 yards vs. PHI (9/9)... Started at left tackle and helped the Redskins produce a 300-yard passer and 100-yard rusher at GB (9/15)... Started at left tackle vs. DET (9/22) and helped Griffin III throw for 300 yards for a third consecutive week... Started at left tackle at OAK (9/29) and helped the team to its first win of the season... Started at left tackle at DAL (10/13), helping Washington post more than 200 yards both rushing and passing... Started at left tackle vs. CHI (10/20), helping the Redskins post 499 yards and 45 points... Started at left tackle at DEN (10/27)... Started at left tackle vs. SD (11/3) as the Redskins posted 500 yards of offense... Started at left tackle and helped the Redskins to 191 rushing yards at MIN (11/7)... Started at left tackle in another 400-yard offensive performance at PHI (11/17)... Started at left tackle vs. SF (11/25), vs. NYG (12/1) and vs. KC (12/8)... Started at left tackle at ATL (12/15) and helped Kirk Cousins throw for 381 yards... Started at left tackle vs. DAL (12/22) and at NYG (12/29).

2012 (REDSKINS)

Started all 16 regular season games and earned his first career Pro Bowl nod for his performance at left tackle all season... Was named by his teammate as an offensive captain prior to the start of the season ... Started at left tackle and helped Robert Griffin III throw for 320 yards in a season-opening win at NO (9/9)... Started at left tackle and helped the Redskins rush for 176 yards at STL (9/16)... Started at left tackle at CIN (9/23) and eventually left the game with a bone bruise in his knee... Started at left tackle at TB (9/30) and was specifically praised by Mike Shanahan for his toughness and his play in playing the entire game despite missing most of the week of practice with a bone bruise in his knee... Started at left tackle and helped Alfred Morris to his second consecutive 100-yard rushing game vs. ATL (10/7)... Started and helped the Redskins rush for 183 yards vs. MIN (10/14)... Started at NYG (10/21), contributing to the team's 248 rushing yards and 480 yards of total offense... Started at PIT (10/28) and vs. CAR (11/4)... Started in a win vs. PHI (11/18) and helped Robert Griffin III post a perfect passer rating... Started at left tackle in a Thanksgiving Day win at DAL (11/22), helping Griffin III become the first player in team history to throw four touchdown passes in consecutive games... Despite playing with a thigh bruise that significantly limited him during the week, started at left tackle in a win vs. NYG (12/3) on Monday Night Football and helped the Morris rush for a career-high 124 yards while also anchoring a unit that did not allow a sack... Started at left tackle and helped the Redskins rush for 172 yards in a win vs. BAL (12/9)... Started and blocked for Kirk Cousins' 329-yard starting debut in a win at CLE (12/16)... Started in a win at PHI (12/23)... Started and helped Morris to the single-season team record for rushing yardage with a 200-yard effort in a division-clinching win vs. DAL (12/30)... Started his first career postseason game in the NFC Wild Card Round vs. SEA (1/6).



2011 (REDSKINS)

Started 10 games at left tackle... Started at left tackle in a season-opening win vs. NYG (9/11)... Started at left tackle vs. ARI (9/18) and helped pave the way for a running attack that totaled 35 carries for 172 yards (4.9 avg.)... Started at left tackle at DAL (9/26) and helped protect quarterback Rex Grossman, who passed for 250 yards... Started at left tackle at STL (10/2) and helped blocked for a rushing attack that totaled 196 yards, a season high... Started at left tackle vs. PHI (10/16) before exiting with a knee injury... Was inactive at CAR (10/23) and at BUF (10/30)... Started at left tackle vs. SF (11/6) and at MIA (11/13)... Started at left tackle vs. DAL (11/20) and protected quarterback Rex Grossman, who passed for 292 yards and two touchdowns for a quarterback rating of 95.5... Started at left tackle at SEA (11/27) in a comeback road win. Blocked for Grossman, who passed for a season-high 314 yards, as well as running back Roy Helu, who rushed for 108 yards and a touchdown... Started at left tackle vs. NYJ (12/4), blocking for Helu, who rushed for more than 100 yards for the second consecutive game... Placed on Reserve/Suspended by Commissioner List on Dec. 6...

2010 (REDSKINS)

Appeared in 14 games, making 13 starts... Made his NFL debut starting at left tackle vs. DAL (9/12) and helped hold the Dallas defense to only one sack... Opened the game at left tackle vs. HOU (9/19) and helped provide protection for Donovan McNabb to throw for 426 yards, which is the fourth-highest total in team history. Also helped open up lanes for Clinton Portis to rush for two touchdowns for the first time since Oct. 12, 2008 vs. St. Louis. Left the game with 1:20 remaining in the fourth quarter with a knee injury... Declared inactive at STL (9/26) and at PHI (10/3) with a knee/toe injury... Started at left tackle vs. GB (10/10) and provided protection for Donovan McNabb to throw for 357 yards and one touchdown... Started at left tackle vs. IND (10/17) and opened holes for Ryan Torain to gain the first 100-yard rushing game of his career. Held defensive end Dwight Freeney without a sack... Started at left tackle at CHI (10/24). Cleared the way for Ryan Torain to rush for 125 yards and average six yards per carry. Held Julius Peppers without a sack... Started at left tackle at DET (10/31)... Started at left tackle vs. PHI (11/15). Opened holes for running back Keiland Williams to set career highs with 16 rushes for 89 yards (5.6 avg.) and two touchdowns. Provided protection for Donovan McNabb to complete 17-of-31 passing attempts for 295 yards and a season-high two touchdowns... Started at left tackle at TEN (11/21). Provided protection for quarterback Donovan McNabb to complete 30-of-50 passing attempts for 376 yards and one touchdown... Started at left tackle vs. MIN (11/28)... Played at left tackle at NYG (12/5) and provided protection for quarterback Donovan McNabb to complete 26-of-44 passing attempts for 296 yards and one touchdown. Was limited by a shoulder injury... Started at left tackle vs. TB (12/12). Opened holes for running back Ryan Torain to set a career high with 172 yards on 24 carries (7.2 avg.), including 158 yards in the first half and 121 in the first quarter. Provided protection for Donovan McNabb to complete 22-of-35 passing attempts for 228 yards, two touchdowns and have a 100.7 passer rating... Started at left tackle at DAL (12/19) and provided protection for quarterback Rex Grossman to complete 25-of-43 passing attempts for 322 yards and a career-high four touchdowns... Opened the game at left tackle at JAX (12/26)... Started at left tackle vs. NYG (1/2). Provided protection for quarterback Rex Grossman to complete 26-of-44 passing attempts for 336 yards and two touchdowns.

COLLEGE

Started 39-of-50 games during his Oklahoma career, including 12 at left tackle and 27 on the right side... Was named first-team All-American as a senior in 2009, a third-team All-American as a junior in 2008 and a second-team Freshman All-American in 2006... Also earned first-team All-America honors by The NFL Draft Report, American Football Coaches Association, Walter Camp Football Foundation, Associated Press, Dallas Morning News, Fort Worth Star-Telegram, Kansas City Star and Waco Herald Tribune as a senior... Earned consensus first-team All-Big 12 Confer-

ence honors after he shifted to left tackle in his final season and allowed just two quarterback sacks... Played in 11 games as a senior before sustaining a concussion and did not play against Oklahoma State or in the Sun Bowl against Stanford... As the lone returning starter along the offensive line as a senior, the Sooners ranked 11th in the nation with an average of 289.23 passing yards per game and 16th nationally in fewest sacks allowed per game (1.15)... As a junior, started all 14 games, the first contest at left tackle and the remaining 13 games at right tackle... Earned All-Big 12 firstteam honors by the coaches, second-team honors by Dallas Morning News and San Antonio Express News and was an honorable mention selection by Associated Press as a junior... Allowed just a half-sack and two pressures in 517 pass plays while being penalized only twice... Was an instrumental member of an offensive line that helped Oklahoma finish third in the nation in passing (349.36 ypg), total offense (547.86 ypg) and fewest sacks allowed (0.93 spg), while leading the country in scoring (51.14 ppg)... As a sophomore, saw action in all 14 games and had seven starts at right tackle... Helped the Sooners rank fifth in the nation in scoring (42.29 ppg) and fewest sacks allowed (1.0 spg), while averaging 448.93 yards per game, good for 19th in the country... As a freshman, played in 11 games at right tackle and moved into the starting lineup his final six contests... Part of the unit that led the Big 12 and finished 11th in the nation in fewest sacks allowed per game (1.21)... Paved the way for a Sooners rushing attack to average 177.14 yards per game, while the offense averaged 30.29 points, the 19th-best mark in the country.

PERSONAL

Honored in his hometown of Longview, Texas, with "Trent Williams Day" on May 12, 2010 to celebrate his selection in the NFL Draft... Ran a 4.88 40-yard dash at the NFL Combine and boasts a personal best time of 4.78 seconds. Attended Longview H.S., where he played with former Redskins Malcolm Kelly and Robert Henson... Was a unanimous first-team All-District selection as a senior... Earned first-team All-East Texas and secondteam Texas all-state... Served as an ambassador for the American Diabetes Association in 2014, helping raise awareness after losing his grandfather, John L. Hawkins, to type 2 diabetes as a child ... Played in the Max Emfinger All-Star game... Was a second-team all-district 12-5A as a junior... Considered a three-star recruit by Rivals.com as he was rated the 28th-best offensive guard prospect in the nation and also placed 63rd on its Texas Top 100 squad... In 2014, participated in Robert Griffin III's Friday Night Lights camp for 300 boys and girls at Anacostia (D.C.) High School... Played video games online with active serving military members stationed overseas during a Redskins Salute: Pros vs. GI Joes event... Participated in Pros vs. GI Joes video game competition between Redskins players and troops stationed in Kandahar, Afghanistan in 2011... In his first season with the Redskins in 2010, participated in the Draft Day Fan Party and the Skins Santa Shoppe... Parents are Freddie and Veronica Williams... Born July 19, 1988 in Longview, Texas.

	YEAR	BY-YEAR S	ГАТЅ	
GAMES/	STARTS			
Year	Team	GP	GS	
2010	Was	14	13	
2011	Was	10	10	
2012	Was	16	16	
2013	Was	16	16	
2014	Was	15	15	
2015	Was	14	14	
Career		85	84	
POSTSE . 2012 (WA	ASON AS): 1 G (GS)			



DARREL YOUNG

Fullback 5-11 | 251 DOB: 4/8/87



6тн NFL Season Villanova Амітуville H.S. (Амітуville, N.Y.)

HONOR ROLL

Redskins Walter Payton Man of the Year (2014) Media Good Guy Award (2013)

MILESTONES

NFL debut: 9/19/10 (vs. HOU)... First rushing TD: 12/18/11 (at NYG, 6 yards)... First reception: 11/15/10 (vs. PHI, 3 yards from Donovan McNabb)... First receiving TD: 11/15/10 (vs. PHI, 3 yards from Donovan McNabb)

TRANSACTIONS

Entered the NFL with the Washington Redskins as a college free agent on May 6, 2009... Waived by the Redskins on September 5, 2009, but signed to the team's practice squad on September 7, 2009... Released from the Redskins' practice squad on September 24, 2009... Signed with the Redskins as a free agent on January 5, 2010... Re-signed with the Redskins as a restricted free agent on March 11, 2013.

PRO

One of the league's most dynamic fullbacks, who transitioned to the position after playing linebacker at Villanova... Entered 2015 having played in 74 career regular season games with 33 starts... Through 2014, has totaled 45 rushes for 175 yards (3.9 avg.) and seven rushing touchdowns, as well as 39 receptions for 410 yards (10.5 avg.) and six receiving touchdowns in his career... Tied a Redskins single-game record with three rushing touchdowns in an overtime win vs. San Diego in 2013.

YEAR-BY-YEAR

2015 (REDSKINS)

Helped the Redskins rush for 161 yards and caught one pass for no gain vs. MIA (9/13)... Blocked for the Redskins' second straight 150-yard rushing game vs. STL (9/20)... Contributed on offense and special teams at NYG (9/24)... Had one carry for no gain vs. PHI (10/4)... Had a key block on Matt Jones' two-yard touchdown run at ATL (10/11)... Caught one pass for eight yards at NYJ (10/18)... Gained one yard for a first down on one carry in the largest comeback win (24 points) in team history vs. TB (10/25)... Played on offense and special teams at NE (11/8)... Rushed three times for 11 yards and caught one pass in a win vs. NO (11/15)... Played on offense and special teams vs. DAL (12/7)... Caught one pass for two yards at CHI (12/13)... Recorded a six-yard reception in a win vs. BUF (12/20)... Played on offense and special teams in a division-clinching win at PHI (12/26).

2014 (REDSKINS)

Honored as Redskins Walter Payton Man of the Year, posting a career year on the field in addition to making an prodigious impact in the community... Played in 16 games, making 10 starts, and compiling nine carries for 22 yards with three rushing touchdowns and catching 11 passes for 81 yards with two receiving touchdowns... Matched career highs in rushing touchdowns and receiving touchdowns and set a career high with five total touchdowns... Started at HOU (9/7), rushing one time for one yard for the team's first touchdown of the season. Also caught one pass for one yard... Started vs. JAX (9/14) and caught two passes for 27 yards including a 20yard touchdown... Started at PHI (9/21), rushing once for one yard and catching one pass for a four-yard touchdown. Scored a touchdown in three consecutive games for the first time in his career... Rushed once for one yard and caught a pass for nine yards vs. NYG (9/25)... Contributed on offense and special teams vs. SEA (10/6) and at ARI (10/12)... Started and had a season-long 14-yard carry in addition to a 10-yard reception vs. TEN (10/19)... Started and caught one pass for 12 yards in an overtime win at DAL (10/27)... Started at MIN (11/2)... Caught one pass for four yards and recovered a muffed punt on special teams vs. TB (11/16)... Helped Alfred Morris rush for 125 yards at SF (11/23)... Started at IND (11/30)... Contributed on offense and special teams vs. STL (12/7)... Rushed once for three yards and caught a two-yard pass at NYG (12/14)... Scored two rushing touchdowns in a start vs. PHI (12/20) and set a new career high with five total touchdowns. Scored on two one-yard touchdown runs in the third quarter, recording his second career game with multiple rushing touchdowns and his first since a three-touchdown effort in Week 9 vs. San Diego last season. Became only the third NFL player since the 1970 merger to finish a game with two touchdowns on two carries with only two rushing yards, joining Cleveland's Brian Sipe (Nov. 3, 1974) and Philadelphia's Norm Snead (Nov. 23, 1970)... Started and caught one pass for nine yards vs. DAL (12/28).

2013 (REDSKINS)

Played in 13 games with seven starts, adding 12 carries for 41 yards (3.4 avg.) with three rushing touchdowns and four receptions for 71 yards (17.8 avg.) and one touchdown... Played offense and special teams vs. PHI (9/9)... Started and helped the Redskins produce a 300-yard passer and 100-yard rusher at GB (9/15)... Started and contributed on offense and special teams vs. DET (9/22)... Started and helped the team to its first win of the season at OAK (9/29)... Started and had one carry for a career-long 19 yards at DAL (10/13)... Started and had one carry for no gain vs. CHI (10/20)... Contributed on offense and special teams at DEN (10/27)... Tied a team record with three rushing touchdowns including a four-yard game-winning score in an overtime win vs. SD (11/3). Scored his three touchdowns on only five carries, gaining 12 yards (2.4 avg.)... Had a carry for no gain at MIN (11/7)... Started at PHI (11/17), carrying twice for six yards (3.0 avg.) and catching one pass for a career-long 62-yard touchdown... Inactive vs. SF (11/25), vs. NYG (12/1) and vs. KC (12/8)... Contributed on offense at ATL (12/15)... Caught two passes for five yards vs. DAL (12/22)... Played on offense at NYG (12/29).

2012 (REDSKINS)

Played in 16 games with eight starts, becoming one of the most quietly efficient pieces of a Washington attack that was the first in NFL history with 3,600 passing yards and 1,700 rushing yards... Had career highs in rushes (14) and rushing yards (60) while also adding eight receptions for 109 yards (13.6 avg.) with a career-high two receiving touchdowns... Saw action at fullback and on special teams, carrying twice for three yards (1.5 avg.) in a season-opening win at NO (9/9)... Played at fullback and on special teams at STL (9/16)... Started at fullback vs. CIN (9/23)... Started at fullback and had two receptions and tied a career-high with 40 receiving yards at TB (9/30)... Saw action at fullback and on special teams vs. ATL (10/7)... Started at fullback vs. MIN (10/14) and caught the second touchdown reception of his career and first of the season on a six-yard pass from Robert Griffin

2015 WASHINGTON REDSKINS MEDIA GUIDE





III... Saw action at fullback at NYG (10/21) and posted career highs in carries (five) and rushing yards (26) and added one reception for six yards... Saw action at fullback and on special teams at PIT (10/28), carrying once for 10 yards... Had one carry for three yards on a fourth down conversion vs. CAR (11/4)... Helped block for the Redskins to rush for 169 yards in addition to catching one pass for a six-yard touchdown in a win vs. PHI (11/18)... Started in a Thanksgiving Day win at DAL (11/22)... Had two carries for eight yards (4.0 avg) and also recorded one reception for 15 yards in a Monday Night Football win vs. NYG (12/3)... Started and had a careerlong 28-yard reception in a win vs. BAL (12/9)... Started and had three carries for 10 yards (3.3 avg.) and one reception for eight yards in a win at CLE (12/16)... Started in a win at PHI (12/23)... Started and helped running back Alfred Morris break the single-season team record for rushing yardage with a 200-yard effort in a division-clinching win vs. DAL (12/30)... Started and had one carry for three yards in his first career postseason game in the NFC Wild Card Round vs. SEA (1/6).

2011 (REDSKINS)

Set career highs in rushing attempts and yards with six rushes for 33 yards. Also set career highs in receptions and receiving yards with 15 for 146... Saw action at fullback in the team's season-opening win vs. NYG (9/11)... Saw action at fullback vs. ARI (9/18) and helped pave the way for a running attack that totaled 35 carries for 172 yards (4.9 avg.)... Was inactive at DAL (9/26) and at STL (10/2)... Saw action at fullback vs. PHI (10/16) and at CAR (10/23)... Started at fullback at BUF (10/30)... Started at fullback vs. SF (11/6) and recorded one catch for 12 yards... Saw action at fullback at MIA (11/13) and caught one pass for -3 yards... Started at fullback vs. DAL (11/20) and caught one pass for 27 yards, a career long... Started at fullback at SEA (11/27) and caught two passes for 22 yards (11.0 avg.)... Was inactive vs. NYJ (12/4)... Started at fullback vs. NE (12/11) and caught one pass for eight yards and blocked for a 100-yard rushing performance by Roy Helu... Started at fullback at NYG (12/18) and had four rushing attempts for 14 yards (3.5 avg.), including the first rushing touchdown of his career. He also caught one pass for zero yards... Started at fullback vs. MIN (12/24) and recorded two receptions for a career-high 33 yards (16.5 avg.). Helped RB Evan Royster to his first 100-yard rushing performance... Started at fullback at PHI (1/1/12) and had one rushing attempt for 12 yards. Also had a single-game career high four receptions for 40 yards (10.0 avg.) and blocked for Royster to have another 100-yard rushing effort.

2010 (REDSKINS)

Appeared in 15 games, seeing action at fullback and on special teams... Amassed four rushes for 19 yards (4.8 avg.)... Caught one pass, a threeyard touchdown catch... Totaled 14 special teams tackles (11 solo)... Made NFL debut vs. DAL (9/12) in a win on Sunday Night Football... Played on special teams at STL (9/26)... Had one special teams tackle at PHI (10/3). ... Saw action on special teams vs. GB (10/10)... Played special teams vs. IND (10/17), at CHI (10/24) and at DET (10/31)... Saw action at fullback and on special teams vs. PHI (11/15). Had his first career carry (16 yards) and his first reception, a three-yard touchdown pass from quarterback Donovan McNabb. Also had one special teams tackle... Saw action at running back and on special teams at TEN (11/21). Had a career-high three carries for three yards. Also led the team with two special teams tackles... Saw action on special teams vs. MIN (11/28). Had one special teams tackle... Played on special teams at New York (12/5) and had one tackle... Saw action on special teams vs. TB (12/12) and at DAL (12/19)... Played special teams at JAX (12/26) and led the team with six special teams stops (five solo)... Played on special teams vs. NYG (1/2) and had two tackles.

2009 (REDSKINS)

Joined the Redskins as a college free agent on May 6, 2009... Spent training camp with Washington before being released on Sept. 5... A member of the Redskins' practice squad for the first two weeks of the regular season.

COLLEGE

Played in 44 games as a linebacker during his collegiate career at Villanova and totaled 244 total tackles (113 solo), 19.5 tackles for loss, six sacks, one interception, one forced fumble and three blocked kicks... Ranked second on the squad as a senior in 2008 with 73 tackles (41 solo), including two sacks, earning third team All-CAA honors after moving from safety to linebacker... Played in all 11 games as a junior in 2007 and had 78 tackles (second on team), four tackles for loss, one interception and two passes defensed... Recorded a game-high 12 tackles, two tackles for loss and one pass break-up versus Lehigh... As a sophomore, played in all 11 games and had 44 tackles, 4.5 tackles for loss, one sack, one forced fumble and two blocked kicks... Registered 10 tackles (one for loss), one forced fumble and a pass break-up versus Towson... Recorded 13 tackles, three sacks, two tackles for loss, a pass defensed and a blocked kick during his freshman season... Blocked a punt and recovered it for a touchdown versus Northeastern.

PERSONAL

At Amityville (N.Y.) H.S., earned three varsity letters in football and four in track and basketball... Two-time team MVP, three-year captain, All-County and All-League player... Two-time First Team All-Long Island... All-State honoree (2004), Collatta Award winner in 2003 for top linebacker in county, All-County track runner, Team MVP (Basketball and Track), three-year honor roll student and All-County Academic Team for basketball... Majored in communications... Youngest of three children of David and Geneva Young... Born April 8, 1987 in Amityville, N.Y.

YEAR-BY-YEAR STATS

RUSHIN	IG							
Year Te	eam	GP	GS	Att	Yds	Avg	Lg	TD
2010 W	Vas	16	0	4	19	4.8	16	0
2011 W	Vas	13	8	6	33	5.5	12	1
2012 W	Vas	16	8	14	60	4.3	16	0
2013 W	Vas	13	7	12	41	3.4	19	3
2014 W	Vas	16	10	9	22	2.4	14	3
2015 W	Vas	15	3	6	10	1.7	5	0
Career		89	36	51	185	3.6	19	7
RECEIV	ING							
	1110							
Year Te	eam	GP	GS	No	Yds	Avg	Lg	TD
		GP 16	GS 0	No 1	Yds 3	Avg 3	Lg 3t	TD 1
2010 W	eam					0		
2010 W 2011 W	eam Vas	16	0	1	3	3	3t	1
2010 W 2011 W 2012 W	eam Vas Vas	16 13	0 8	1 15	3 146	3 9.7	3t 27	1 0
2010 W 2011 W 2012 W 2013 W	eam Vas Vas Vas	16 13 16	0 8 8	1 15 8	3 146 109	3 9.7 13.6	3t 27 28	1 0 2
2010 W 2011 W 2012 W 2013 W 2014 W	eam Vas Vas Vas Vas	16 13 16 13	0 8 8 7	1 15 8 4	3 146 109 71	3 9.7 13.6 17.8	3t 27 28 62t	1 0 2 1

ADDITIONAL

Fumbles Forced-Recovered: 0-1 in 2012, 0-2 in 2014

POSTSEASON

2012 (WAS): 1 G (GS), 1 rush for 3 yds.



COMMUNITY

Is annually one of the team's stars in the community, frequently volunteering his time with the Washington Redskins Charitable Foundation... Named the Redskins' 2014 Walter Payton Man of the Year after attending 33 community events during the year in addition to serving as a Big Brother to a 12-year-old boy, Xavier, through Big Brothers Big Sisters of America. Among many others, his 2014 efforts included the Power up to Read Celebration, Tyler Polumbus' TKO Extreme Recess, Alfred Morris' Movies with Morris, Rookie Community Club events, Redskins Burgundy & Gold Game to benefit the Global Down Syndrome Foundation, Robet Griffin III's Friday Night Lights Camp, DBOA Football Camp, Redskins Salute Kickoff, Fit Fest in Richmond, Play 60/Read 20 events, Ryan Kerrigan 's Blitz for the Better celebrity waiter night, Back to School Shopping Spree, HelpingAHero.org house dedication, Salute to Play 60, All-Star Survivors Celebration, 4th & Life High School Football Forum, WOW Ladies Night Out, Get the Ball Rolling Flag Football Experience, Georgetown Pediatric Hospital Halloween visit, USO Turkeys for Troops Telethon, Redskins Salute Combine, Fuel Up to Play 60 Mini-Combine, Harvest Feast, Covered for the Holidays, Skins Santa Shoppe and more... Was one of four Redskins, alongside backfield companion Alfred Morris, recognized for his commitment to contribute in the community each week of the 2013 season... In 2013, helped the Washington Redskins Charitable Foundation and Macy's send 200 children back to school in style at the Macy's Back to School Shopping Spree, helped with the Salute to Play 60 Military Challenge kickoff event at Joint Base Andrews, sat on a panel at the 4th & Life High School Football Forum, volunteered at All-Star Survivors Celebration for area women battling breast cancer, volunteered for the Redskins Read Across Prince George's County event, visited hospitalized children at the Georgetown Pediatric Halloween Party, participated in Coca-Cola's Get the Ball Rolling Flag Football Experience, volunteered in the Kaiser Thriving Schools Play 60 Mini-Combine, participated in the Macy's "Believe" Campaign Launch in partnership with the Make-A-Wish Foundation, raising over \$200,000 to grant wishes across America, made a Play 60 Super School visit to Glebe Elementary School, attended a Financial Literacy seminar by Washington Accounting Services at Friendship Collegiate Academy in Washington, D.C. and attended the Smashing Walnuts Foundation Fundraiser in honor of Gabriella Miller... In 2012, joined fans at the annual Draft Day Party at FedExField and participated in the team's 80th Anniversary Thank You Tour throughout Virginia, Maryland and Washington, D.C. Also led an exercise station at the WRCF Play 60 Mini-Combine... In 2011, worked with the Washington Redskins Charitable Foundation and the U.S. Marine Corps to provide 1,100 youth in need with a toy during the holiday season at the annual Skins Santa Shoppe. Also participated in the 4th & Life program, a program for high school athletes focusing on what it takes to be successful on the field, in the classroom, and in the workplace... Spoke to students about the importance of good health, and also lead kids in fitness activities, as part of NFL's PLAY 60 campaign, helping kids get 60 minutes of exercise a day... During the 2010 season, participated in Hometown Huddle, Rehabbing with the Troops, Harvest Feast and 4th & Life High School Football Forum.

36

CAREER HIGHS

SINGLE-GAME Carries: Rushing Yards: Long (Rushing): Rushing Touchdowns: Receptions: Receiving Yards: Long (Receiving): Receiving Touchdowns:

5, twice, last vs. San Diego (11/03/13) 26, at NY Giants (10/21/12) 19, at Dallas (10/13/13) 3, vs. San Diego (11/03/13) 4, at Philadelphia (01/01/12) 62, at Philadelphia (11/17/13) 62t, at Philadelphia (11/17/13) 1, six times, last at PHI (09/21/14)



HAIL TO THE REDSKIN



PRACTICE SQUAD





$\mathcal{R}(\mathbf{0})$

Running Back 5-11 214 DOB: 9/24/91



Rookie

TRANSACTIONS

Originally entered the NFL with the Houston Texans as a college free agent on May 11, 2015... Waived by the Texans on June 2, 2015... Signed with the Washington Redskins on July 27, 2015... Waived by the Redskins on September 5, 2015... Signed to the Redskins' practice squad on October 20, 2015... Released from the Redskins' practice squad on November 19, 2015... Signed to the Redskins' practice squad on December 10, 2015.

COLLEGE

Played collegiately at Florida from 2010-14, where he appeared in 49 games with two starts... Gained 805 career yards on 210 rushing attempts with four rushing touchdowns and served as a key member of the Gators' special teams unit... Played in all 12 games as a senior in 2014, gaining 95 yards on 22 carries including a career-long 47-yarder against Eastern Michigan. Earned the Rex Farrior Most Team Spirited Award... Led the Gators with 543 rushing yards in 2013, posting team highs in rushing yards in three games (Toledo, Tennessee, LSU)... In 2012, redshirt sophomore season was highlighted by critical carries late against Texas A&M to help run out the clock and preserve a win... Saw action on special teams as well, recording two tackles... Contributed at running back and on special teams in 2011... Earned a redshirt after appearing in two games in 2010.

PERSONAL

Attended Martin Luther King, Jr. H.S. in Lithonia, Ga., where he rushed for more than 1,700 combined yards and 20 touchdowns across his junior and senior seasons... Named a four-star prospect by both Scout.com and Rivals. com... Ranked as the No. 12 running back in the country by Scout.com... Named to the Top 150 Dream Team by PrepStar Magazine... Participated in the 2010 Under Armour All-American Game... Born on Sept. 24, 1991.



Laron Byrd

WIDE RECEIVER 6-4 | 230 DOB: 8/19/89



3rd NFL Season Miami (Fla.) Hahnville H.S. (Boutte, La.)

MILESTONES

NFL debut: 10/14/12 (at BUF)... **First reception:** 12/23/12 (vs. CHI, 8 yards from Ryan Lindley)

TRANSACTIONS

Originally entered the NFL with the Arizona Cardinals as a college free agent on April 30, 2012... Waived by the Cardinals on April 4, 2014... Signed with the Dallas Cowboys on May 1, 2014... Waived by the Cowboys on August 30, 2014... Claimed off waivers by the Cleveland Browns on August 31, 2014... Waived by the Browns on October 3, 2014... Signed to the Cowboys' practice squad on October 7, 2014... Released from the Cowboys' practice squad on October 9, 2014... Signed to the Miami Dolphins' practice squad on October 21, 2014... Released from the Dolphins' practice squad on December 2, 2014... Released from the Dolphins on April 15, 2015... Waived by the Dolphins on August 30, 2015... Signed to the Atlanta Falcons' practice squad on November 16, 2015... Released from the Falcons' practice squad on November 3, 2015... Signed to the Washington Redskins' practice squad on November 9, 2015.

YEAR-BY-YEAR

2015 (DOLPHINS/FALCONS/REDSKINS)

Waived by the Dolphins during the preseason... Signed to the Falcons' practice squad on Sept. 16... Waived by the Falcons on Nov. 3 and joined the Redskins' practice squad on Nov. 9.

2014 (CARDINALS/COWBOYS/BROWNS/DOLPHINS)

Played in one game with Cleveland... Inactive twice... Did not record any statistics... Waived by Cleveland on Oct. 3... Spent portions of the rest of the season on the Dallas and Miami practice squads after spending the offseason with the Cardinals.

2013 (CARDINALS)

Spent the entire season on injured reserve after being placed on Reserve/ Injured list on Aug. 7.

2012 (CARDINALS)

Played in four games for Arizona... Inactive for 10 games and dressed but did not play in two games... Recorded one reception for eight yards on the season. Added two special teams tackles... Made NFL debut vs. BUF (10/14) ... Caught one pass for eight yards vs. CHI (12/23).

COLLEGE

Played collegiately at Miami (Fla.), where he was a four-year letterman from 2008-11... Played in 51 career games with 16 starts, recording 106 receptions for 1,254 yards (11.8 avg.) and seven touchdowns... Played in all 12 games with two starts as a senior in 2011, recording 11 receptions for 125 yards and one touchdown. Received the Hurricane media Good Guy Award... Played in 13 games with six starts as a junior in 2010, posting a career-high 41 catches for 441 yards and one touchdown. Hauled in gamewinning touchdown catch against North Carolina... Played in 13 games with eight starts as a sophomore in 2009, gaining 460 yards and scoring one touchdown on 33 catches... Played in all 13 games with three starts as a freshman in 2008, catching a career-best four touchdowns and totaling 21 receptions for 228 yards... Named to the All-ACC Academic team.

PERSONAL

Attended Hahnville H.S. in Boutte, La., where he caught 50 passes for 630 yards and 13 touchdowns as a senior... Was considered the second-best receiver in Louisiana following his senior season... Also played safety and recorded three interceptions, helping lead his team to a 10-3 record... Had 30 receptions for 447 yards and eight touchdowns as a junior... Played mostly at defensive back during his freshman and sophomore seasons... Also played basketball, averaging more than 20 points per game as a junior.... Born Aug. 18, 1989.

YEAR-BY-YEAR STATS

RECEIVING									
Year	Team	GP	GS	No	Yds	Avg	Lg	TD	
2012	Ari	4	0	1	8	8.0	8	0	
2013			Injui	ed Res	erve				
2014	Cle	1	0	0	0	-	-	0	
Caree	r	5	0	1	8	8.0	8	0	



TAKOBY COFIELD

Tackle 6-1 | 310 DOB: 1/22/92



Rookie Duke Tarboro (N.C.) H.S.

TRANSACTIONS

Originally entered the NFL with the Washington Redskins as a college free agent on May 8, 2015... Waived on September 5, 2015... Signed to the Redskins' practice squad on September 6, 2015.

COLLEGE

Played collegiately at Duke, where he played in 51 career games, starting the final 42 consecutive contests at left tackle... As a senior in 2014, earned third-team All-ACC honors after starting all 13 games for an offense that ranked first in the ACC in sacks allowed per passing attempt and second in sacks allowed per game... Started all 14 games as a junior in 2013, helping Duke set school single-season records for first downs, offensive yards and points... In 2012, started all 13 games as a sophomore and helped the Blue Devils become the second team in ACC history to have two 1,000-yard receivers in the same season... Played in 10 games with two starts as a freshman in 2011... Redshirted in 2010.

PERSONAL

Attended Tarboro (N.C.) H.S., where he helped Tarboro to a three-year record of 36-8, including a 15-1 record and the 2-A state title in 2009... Was a three-year letterman in football in addition to participating in track and field... Was an All-Southern selection by the Orlando Sentinel and first team 2-A all-state pick by NCPreps.com in 2009... Participated in the Shrine Bowl of the Carolinas in 2009... Graduated from Duke in December 2014 with a degree in African and African-American Studies and a minor in education... In May, 2012, joined nine teammates on a mission trip to Langano, Ethiopia for water well-digging project... Son of Ava and Toney Cofield... Born Jan. 22, 1992.



COREY CRAWFORD

Defensive End 6-5 | 299 DOB: 12/1/91



Rookie Clemson G.W. Carver H.S. (Columbus, Ga.)

TRANSACTIONS

Originally entered the NFL with the Washington Redskins as a college free agent on May 7, 2015... Waived on September 5, 2015... Signed to the Redskins' practice squad on September 6, 2015.

COLLEGE

Played collegiately at Clemson from 2011-14, appearing in 51 games with 35 starts and posting 155 tackles (25.5 for loss), six sacks, one interception, eight pass breakups, two forced fumbles and two fumbles recovered in his career... Played 11 games with 10 starts as a senior in 2014, contributing 27 tackles (seven for loss), two sacks and one pass breakup... Was an Honorable Mention All-ACC selection as a junior in 2013, contributing 52 tackles (10.5 for loss), three sacks, one interception and two forced fumbles in 13 games with 12 starts... Started all 13 games as a sophomore in 2012, posting 47 tackles, (six for loss), one sack and a team-high two fumbles recovered... Appeared in 14 games as a freshman in 2011, adding 29 tackles (two for loss).

PERSONAL

Attended G.W. Carver H.S. in Columbus, Ga., and also played at Hargrave Military Academy in 2010, where he had four sacks in two games against Fork Union along with an interception and a touchdown off a blocked punt... Rated as the No. 1 prep school player in the nation by 247Sports. com after his season at Hargrave... Named Atlanta Journal-Constitution Defensive Player of the Year and Columbus Ledger Defensive Player of the Year after his senior season at Carver... Ranked the No. 20 defensive end in the nation and No. 30 player in Georgia by Rivals.com... Was first-team AAA all-state by Georgia Sportswriters Association and a first-team all-region selection after posting 87 tackles, 16 sacks, two recovered fumbles, two interceptions and two returns for touchdowns as a senior... Participated in 2015 Senior Bowl... Graduated in December 2014 with a degree in parks, recreation & tourism management... Son of the late Alesia Davis, whom he honored during Clemson's Breast Cancer Awareness week... Born Dec. 1, 1991.



JEREMY HARRIS

CORNERBACK 6-2 | 185 DOB: 4/26/91



3rd NFL Season New Mexico State Dorsey (Calif.) H.S.

MILESTONES

NFL debut: 9/7/14 (at PHI)

TRANSACTIONS

Selected by the Jacksonville Jaguars in the seventh round (208th overall) of the 2013 NFL Draft... Waived by the Jaguars on September 4, 2015... Signed to the Kansas City Chiefs' practice squad on September 8, 2015... Released from the Chiefs' practice squad on October 13, 2015... Signed to the New York Jets' practice squad on October 20, 2015... Released from the Jets' practice squad on November 14, 2015... Signed to the Washington Red-skins' practice squad on November 30, 2015.

YEAR-BY-YEAR

2015 (JAGUARS/CHIEFS/JETS/REDSKINS)

Waived by the Jaguars in the preseason... Signed to the Chiefs' practice squad on Sept. 8 but was released in Week 6... Spent four weeks on the Jets' practice squad... Signed to the Redskins' practice squad in Week 13.

2014 (JAGUARS)

Played in six games, recording five special teams tackles... Made NFL debut at PHI (9/7) on special teams... Saw action for career-high 10 snaps at cornerback vs. MIA (10/26)... Registered a career-high four special teams tackles at CIN (11/2)... Was inactive for the final five games.

2013 (JAGUARS)

Placed on injured reserve on Aug. 25 with a back injury.

COLLEGE

Appeared in 25 games in his last two seasons at New Mexico State after spending two seasons at East Los Angeles Junior College... Career totals at New Mexico State include 83 tackles, 12 pass breakups, two forced fumbles, one interception and one tackle for a loss... Started all 12 games at cornerback as a senior in 2012, earning first-team All-WAC honors. Posted 56 tackles (37 solo), 10 pass breakups, two forced fumbles, one tackle for a loss and one interception... Appeared in 13 games as a junior, tallying 27 tackles and two pass breakups... Started every game at East Los Angeles Junior College for two season... In 2010, tallied 17 tackles, three interceptions (one returned for touchdown), three pass breakups and one fumble recovery. Led the team with 218 yards on kick returns (24.2 yards per return), including one for a TD.


PERSONAL

Attended Dorsey (Calif.) H.S., where he was named a second-team All-District selection in 2007... Helped lead team to a combined 16-8 record during his junior and senior seasons... Also ran track, earning a third place finish in the city meet in 2007 and a second place finish and third in the state in his senior season... Son of Chandra Franklin... Also raised by his grandmother, Joanna Franklin... Born April 26, 1991.

YEAR-BY-YEAR STATS

DEFENSEYearTeamGGSTackSoloSackINTPD2014Jax600000										
Year Team	G	GS	Tack	Solo	Sack	INT	PD			
2014 Jax	6	0	0	0	0	0	0			
Career	6		0			0	0			

*Tackle stats according to STATS, LLC



ANTHONY JOHNSON

Defensive Lineman 6-2 | 317 DOB: 1/24/93



2nd NFL Season LSU Perry Walker H.S. (New Orleans, La.)

MILESTONES

NFL debut: 9/7/14 (vs. NE)... **First FR:** 9/7/14 (vs. NE, Tom Brady)

TRANSACTIONS

Originally entered the NFL with the Miami Dolphins as a college free agent on May 12, 2014... Waived by the Dolphins on September 5, 2015... Signed to the Washington Redskins' practice squad on November 9, 2015.

YEAR-BY-YEAR

2015 (DOLPHINS/REDSKINS)

Waived by the Dolphins during final cuts... Signed to the Redskins' practice squad in Week 10.

2014 (DOLPHINS)

Played in seven games as a rookie... Inactive for six games... Recorded two tackles (one solo) and a fumble recovery... Made NFL debut in season opener vs. NE (9/7) and recovered a fumble... Had one tackle vs. BAL (12/7)... Placed on injured reserve on Dec. 13 with an ankle injury and missed the final three games of the season.

COLLEGE

Played collegiately at LSU from 2011-13, appearing in 40 career games with 16 starts... Recorded career totals of 77 tackles (32 solo) with seven sacks, 22.0 tackles for loss, two pass deflections and one interception... Started all 13 games as a junior in 2013, recording 35 tackles (15 solo) with nine tackles for loss, three sacks, three quarterback pressures, one pass breakup and an interception. Earned second-team All-Southeastern Conference honors... Played in all 13 games with three starts as a sophomore in 2012, recording 30 tackles (11 solo) with three sacks, 10 tackles for loss and a deflected pass... Played in 14 games as a freshman in 2011, posting 12 tackles (six solo), a sack and three tackles for loss... Earned Freshman All-American honors.

PERSONAL

Played four seasons at Perry Walker H.S. in New Orleans, La., where he broke the national high school career record with 67.5 sacks... Selected to Parade All-American team as a senior in 2010 and was awarded the Louisiana Gatorade Player of the Year Award, becoming the first lineman and only third defender in the award's 16 year history... Named first-team USA Today All-USA... Awarded Louisiana 4A Most Outstanding Defensive Player of the Year in both 2009 and 2010... Sang in school's choir and also sang the National Anthem before some of his high school football games... Family was displaced after Hurricane Katrina, moving to Alabama for a period of time; returned to New Orleans and finished his high school career at O.P. Walker... Participated in the Miami Dolphins "All-Community Team" program in 2014... Majored in general studies.... Born Jan. 24, 1993.

YEAR-BY-YEAR STATS

DEFENSE										
Year Team	G	GS	Tack	Solo	Sack	PD	FF	FR		
2014 Mia	7	0	2	1	0	0	0	1		
Career	7	0	2	1	0	0	0	1		

*Tackle stats according to STATS, LLC



COLIN LOCKETT

Wide Receiver 5-11 | 188 DOB: 4/5/91



1st NFL Season San Diego State Diamond Bar (Calif.) H.S.

TRANSACTIONS

Originally entered the NFL with the Cincinnati Bengals as a college free agent on May 12, 2014... Waived by the Bengals on August 30, 2014... Signed to the Bengals' practice squad on August 31, 2014... Released from the Bengals' practice squad on October 14, 2014... Signed to the Washington Redskins' practice squad on December 22, 2014... Re-signed with the Redskins on December 29, 2014... Waived by the Redskins on September 5, 2015... Signed to the Redskins' practice squad on October 26, 2015... Signed to the Redskins' practice squad on October 26, 2015... Signed to the Redskins' practice squad on October 26, 2015... Signed to the Redskins' practice squad on October 26, 2015... Signed to the Redskins' practice squad on October 26, 2015... Signed to the Redskins' practice squad on October 26, 2015... Signed to the Redskins' practice squad on October 26, 2015... Signed to the Redskins' practice squad on October 26, 2015... Signed to the Redskins' practice squad on October 26, 2015... Signed to the Redskins' practice squad on October 26, 2015... Signed to the Redskins' practice squad on October 26, 2015... Signed to the Redskins' practice squad on October 26, 2015... Signed to the Redskins' practice squad on October 26, 2015... Signed to the Redskins' practice squad on October 26, 2015... Signed to the Redskins' practice squad on October 26, 2015...

COLLEGE

Played collegiately in 48 games with 30 starts at San Diego State from 2010-13... As a senior in 2013, Played and started 12 games and had 52 catches for 736 yards and five touchdowns, added a 48-yard rushing touchdown, and returned 31 kickoffs for 761 yards (24.5 avg.). Chosen as a team captain by teammates and named an Honorable Mention All-Mountain West selection on special teams by coaches and media... Played in 12 games with seven starts for Mountain West championship team in 2012, recording 20 catches for 293 yards and three touchdowns while returning 30 kickoffs for 777 yards (25.9 avg.) with two touchdowns... As a sophomore in 2011, played in all 13 games with 11 starts and had 58 catches for 970 yards and eight touchdowns and returned 31 kickoffs for 678 yards (21.9 avg.) with touchdown... Played 11 games on defense and special teams as a redshirt freshman in 2009 and logged eight tackles.

PERSONAL

Attended Diamond Bar (Calif.) H.S., where he was an all-league pick on both offense (second-team wide receiver) and defense (first-team defensive back) in his senior year... Named Diamond Bar defensive player of the year for senior season... Also participated in track and field and was a Sierra League third-place finisher in 300-meter hurdles as a senior... Was an Al-League academic selection... Brother, Bret, played football at UCLA and has played in NFL with New England... Majored in communications at San Diego State... Son of Janice Johnson-Lockett and Frederick Lockett... Born April 5, 1991.



DERRICK MATHEWS

LINEBACKER 6-0 | 221 DOB: 9/25/92



Rookie Houston North Shore H.S. (Houston, Texas)

TRANSACTIONS


Signed to the Washington Redskins' practice squad on November 23, 2015.

COLLEGE

Played collegiately at Houston from 2011-14, starting all 45 games in which he played for the Cougars... Compiled 400 total career tackles (204 solo), 43 tackles for loss, 16 sacks, 14 pass breakups, six forced fumbles and four interceptions (two returned for touchdowns)... Finished career ranking fifth on Houston's all-time tackles list... Was a team captain as a senior in 2014, starting six games and recording 52 tackles before suffering a seasonending ACL injury... Led Houston with 116 tackles as a junior in 2013 and led all American Athletic Conference linebackers with seven sacks. Also returned one interception 29 yards for a touchdown and shared the team's Wilson Whitley Defensive MVP honor... Named honorable mention All-Conference USA in 2012 as a sophomore, finishing 12th in the country with 126 tackles in 12 games... Started all 14 games for the Cougars as a freshman, being named to 2011 Conference USA All-Freshman Team after posting 106 tackles and leading all freshmen with three interceptions.

PERSONAL

Attended North Shore H.S. in Houston, where he was named Houston Chronicle Defensive Player of the Year in 2010 after recording 155 tackles and seven sacks as a senior... Was a three-star recruit according to Rivals. com and Scout.com... Named to the Houston Chronicle's 2010 All-Greater Houston first team after helping North Shore to the third round of the 2010 playoffs... Earned First-Team All-District honors as a sophomore and senior and second-team accolades as a junior... Helped lead North Shore to 28 wins in three years on varsity... Also earned two letters in basketball... Majored in kinesiology... Full name is Derrick Jama'l Mathews... Son of Derrick Mathews, Sr., and Sheena Osbey... Born Sept. 25, 1992.



AUSTIN REITER

Center 6-3 | 296 DOB: 11/27/91



TRANSACTIONS

Originally selected by the Washington Redskins in the seventh round (222nd overall) of the 2015 NFL Draft... Waived by the Redskins on September 5, 2015... Signed to the Redskins' practice squad on September 29, 2015.

COLLEGE

Played collegiately at South Florida from 2010-14, appearing in 46 games with 36 starts... Started all 12 games at center as a senior in 2014, missing only one offensive play. Was a Rimington Award candidate for the second time in his career and was named the team's recipient of the Offensive Lineman Award as well as the Tough Man Award... Started 12 games as a junior in 2013, appearing on the Rimington watch list for the first time in his career... As a sophomore in 2012, started all 12 games at center... Played in 10 games as a freshman in 2011 on offense and on special teams... Redshirted in 2010.

PERSONAL

Attended Lakewood Ranch H.S. in Bradenton, Fla., where he played right tackle on offense and three-technique defensive tackle... His father, Richard Reiter, played offensive line at the collegiate level at the University of Cincinnati... Earned degree in communications and epidemiology in 2013... Born Nov. 27, 1991.



LYNDEN TRAIL

Linebacker 6-7 | 269 DOB: 3/19/91



TRANSACTIONS

Originally entered the NFL with the Houston Texans as a college free agent on May 8, 2015... Waived by the Texans on September 11, 2015... Signed to the Washington Redskins' practice squad on October 5, 2015... Released from the Redskins' practice squad on October 12, 2015... Signed to the Redskins' practice squad on November 23, 2015.

COLLEGE

Played collegiately at Norfolk State from 2012-14 after transferring from Florida... Appeared in 35 career games, starting 27. Posted 255 career tackles (101 solo, 41 for loss), 16 passes broken up, 15 sacks, and eight forced fumbles... Started all 12 games in 2014, becoming the second NSU defensive player in the Division I era (since 1997) to earn first-team All-MEAC honors and some form of FCS All-America recognition in three straight years. Recorded 91 tackles, 11.5 tackles for loss, 5.0 sacks, four pass breakups, two forced fumbles, two blocked kicks and one fumble recovery... Started all 12 games in 2013 and was a finalist for the Buck Buchanan Award (top defender in the FCS) on top of earning first-team All-MEAC honors. Posted 94 total tackles (12.5 for loss), 8.5 sacks and tied for the national lead with five forced fumbles... Played in 11 games with three starts in 2012, earning all-MEAC first team honors. Led Spartans in total tackles (70, including 17 for loss) and tied for the team lead with six sacks... Redshirted at Florida in 2010 and transferred following the 2011 season.

PERSONAL

Attended Booker T. Washington H.S. in Miami, where he recorded 95 tackles, a league-high 22 sacks, a school-record 15 pass deflections and two interceptions as a senior... Was a first-team All-Dade County, all-league and all-state selection... Named a second-team Florida Sportswriters Association 4A all-state selection as a junior, when he posted 77 tackles and 14 sacks... Was a four-star recruit according to Rivals.com and Scout.com... Also ran track in high school... Was Norfolk State's first Senior Bowl invitee... Majored in mass communication... Son of Dorothea Williams... Born March 19, 1991.





Sept. 13, 2015

GAME 1

FedExField (Landover, Md.)

DOLPHINS 17, REDSKINS 10

LANDOVER, Md. - The Washington Redskins lost to the Miami Dolphins, 17-10, in front of an announced crowd of 76,512 people at FedExField in Week 1.

The game kicked off the Redskins' 84th season in franchise history and the franchise's 79th representing Washington, D.C. It was the first of 19 games on the 2015 NFL schedule that represented Super Bowl rematches, and Joe Theismann and Bob Griese served as honorary team captains for the Redskins and Dolphins, respectively.

The Redskins outgained the Dolphins, 349-256, including a 161-74 edge in rushing yards. The Redskins' 161 rushing yards and 37 rushing attempts were both the second-highest totals of the Jay Gruden era (42 carries for 191 yards vs. Jacksonville on Sept. 14, 2014).

Running back Alfred Morris gained a game-high 121 rushing yards on 25 carries, recording his 12th career 100-yard rushing game and tying him with Earnest Byner, Terry Allen and George Rogers for fifth-most 100-yard games in franchise history. Morris also became the sixth player in franchise history to reach 4,000 career rushing yards as a member of the Redskins, joining John Riggins, Clinton Portis, Larry Brown, Stephen Davis and Terry Allen.

Quarterback Kirk Cousins started and completed 21-of-31 passes for 196 yards with one touchdown and two interceptions. The touchdown, a four-yard pass to tight end Jordan Reed, was the 19th passing touchdown of Cousins' career and the fourth receiving touchdown of Reed's career.

Linebacker Preston Smith, the team's second-round draft pick in the 2015 NFL Draft, recorded his first career sack, forced fumble and fumble recovery on a single play in the third quarter.

Despite the loss, the Redskins remain 8-4 all-time in Week 1 games at FedExField. The decision pushed the Redskins to 40-40-4 all-time in season openers, including a 24-22 record in openers since the 1970 merger.

TEAM	QTR	TIME	SCORING PLAY	DRIVE	MIA	WAS
WAS	1	7:39	K. Forbath 45 yd. Field Goal	12-53, 7:21	0	3
WAS	2	1:49	J. Reed 4 yd. pass from K. Cousins (K. Forbath kick)	17-88; 8:49	0	10
MIA	2	0:27	R. Matthews 3 yd. pass from R. Tannehill (A. Franks kick)	9-80, 1:22	7	10
MIA	4	11:34	A. Franks 22 yd. Field Goal	10-76, 5:13	10	10
MIA	4	10:22	J. Landry 69 yd. punt return (A. Franks kick)		17	10

PASSING

MIA: R. Tannehill 22-34 226, 1 TD WAS: K. Cousins 21-31 196, 1 TD, 2 INT

RUSHING

MIA: L. Miller 13-53; J. Landry 1-14; R. Tannehill 3-7; D. Williams 1-0 WAS: A. Morris 25-121; M. Jones 6-28; C. Thompson 3-11; J. Crowder 1-2; K. Cousins 2--1

RECEIVING

MIA: J. Landry 8-53; J. Cameron 4-73; R. Matthews 4-34, 1 TD; G. Jennings 3-29; L. Miller 1-22; K. Stills 1-12; D. Williams 1-3 WAS: J. Reed 7-63, 1 TD; P. Garçon 6-74; A. Roberts 3-36; D. Carrier 2-8; R. Grant 1-15; D. Young 1-0; J. Crowder 1-0

PUNT RETURNS MIA: J. Landry 2-74 1 TD

WAS: J. Crowder 2-23

KICKOFF RETURNS

MIA: L. James 2-54 WAS: C. Thompson 1-36

SACKS

MIA: J. Phillips 1-8 WAS: P. Smith 1-38; J. Hatcher 1-1; R. Kerrigan 0.5-2.5; C. Baker 0.5-2.5

Sept. 20, 2015

GAME 2

FedExField (Landover, Md.)

REDSKINS 24, RAMS 10

LANDOVER, Md. – The Washington Redskins earned their first victory of the 2015 season in Week 2, defeating the St. Louis Rams, 24-10, in front of an announced crowd of 72,460 at FedExField.

A week after rushing for 161 yards against the Miami Dolphins, the Redskins gained 182 rushing yards against the Rams, marking only the third time since 1950 that the Redskins have opened a season with consecutive 150-yard rushing games (1952 and 2012). It represented the first time Redskins had rushed for at least 150 yards in consecutive games since Weeks 10-11 of the 2013 season.

Running back Matt Jones recorded career highs in rushing attempts (19), rushing yards (123) and rushing touchdowns (two). The 100-yard rushing game was the first of Jones' career and the first by a Redskins rookie since Alfred Morris on Dec. 30, 2012 (vs. Dallas). With the back-to-back 100-yard rushing games by Jones and Alfred Morris, the Redskins had two different players recording 100-yard rushing efforts in consecutive games for the first time since Weeks 6-7 of the 2012 season (Robert Griffin III and Morris).

The Redskins held the Rams to zero points in the first half. Prior to Week 2, the last time the Redskins held an opponent scoreless in the first half also came against the Rams on Oct. 2, 2011 (led 14-0, won 17-10). The Redskins' 17-point halftime lead was the team's largest halftime margin since holding a 25-point halftime lead at Dallas on Thanksgiving Day in 2012.

The Redskins improved to 25-13-1 all-time against the Rams, including postseason play. The Redskins are now 23-11-1 all-time against the Rams in regular season play. The win was the Redskins' first against an NFC West opponent since earning a 23-17 victory against the Seattle Seahawks on Nov. 27, 2011.

TEAM	QTR	TIME	SCORING PLAY	DRIVE	STL	WAS
WAS	1	7:05	M. Jones 39 yd. run (D. Hopkins kick)	3-72, 1:18	0	7
WAS	1	0:53	D. Hopkins 46 yd. Field Goal	8-38, 4:27	0	10
WAS	2	3:02	P. Garçon 4 yd. pass from K. Cousins (D. Hopkins kick)	12-82, 7:44	0	17
STL	3	9:33	G. Zuerlein 52 yd. Field Goal	6-34, 3:15	3	17
STL	3	7:01	K. Britt 40 yd. pass from N. Foles (G. Zuerlein kick)	2-49, 0:54	10	17
WAS	4	2:38	M. Jones 3 yd. run (D. Hopkins kick)	12-77, 6:49	10	24

PASSING

STL: N. Foles 17-32 150, 1 TD WAS: K. Cousins 23-27 203, 1 TD

RUSHING

STL: T. Austin 4-40; T. Mason 7-26; N. Foles 1-1; B. Cunningham 1-0 WAS: M. Jones 19-123 2 TD; A. Morris 18-59

RECEIVING

STL: J. Cook 5-47; B. Cunningham 4-27; K. Britt 2-44 1 TD; T. Mason 2-4; L. Kendricks 1-15; C. Givens 1-7; T. Austin 1-6; S. Bailey 1-0 WAS: J. Reed 6-82; P. Garçon 6-23 1 TD; R. Grant 3-45; M. Jones 3-23; A. Morris 2-13; C. Thompson 1-10; J. Crowder 1-7; A. Roberts 1-0

PUNT RETURNS

STL: None WAS: J. Crowder 5-12

KICKOFF RETURNS

STL: B. Cunningham 1-28 WAS: R. Ross 1-23

SACKS

STL: C. Long 1-6; A. Donald 0.5-4; N. Fairley 0.5-4 WAS: S. Paea, 1-4

Sept. 24, 2015

GAME 3

MetLife Stadium (East Rutherford, N.J.)

GIANTS 32, REDSKINS 21

EAST RUTHERFORD, N.J. – The Washington Redskins fell to the New York Giants, 32-21, in front of an announced crowd of 76,081 people at MetLife Stadium in Week 3.

Wide receiver Rashad Ross scored his first career kickoff return touchdown on a 101-yard return in the fourth quarter. His kickoff return touchdown was the Redskins' first since Oct. 31, 2010 (Brandon Banks, 96 yards at Detroit). The 101-yard kickoff return tied Brian Mitchell for the second-longest in team history (vs. SD on Dec. 6, 1998).

Running back Chris Thompson led the Redskins with eight receptions, marking the first time since Week 11 of the 2014 season that a running back led the team in receptions in a game (Roy Helu, Jr. vs. Tampa Bay). He scored on a four-yard reception from Kirk Cousins, Thompson's second career receiving touch-down and his first of the season. Thompson became the first member of the Redskins to record a receiving touchdown in consecutive road games against the Giants since Santana Moss across the 2011-12 seasons.

Tight end Jordan Reed led the Redskins with 96 receiving yards on six receptions, giving him the team lead in receiving yards in back-to-back weeks for the first time since Weeks 7-8 of his rookie season in 2013.

The Redskins' three scoring drives lasted 10, 13 and 12 plays, respectively. Entering the game, the Redskins were averaging 10.67 plays per scoring drive, the second-longest average in the NFL.

TEAM	QTR	TIME	SCORING PLAY	DRIVE	WAS	NYG
NYG	1	12:47	Punt blocked by R. Jennings out of bounds in end zone for a Safety		0	2
NYG	1	6:34	A. Williams 1 yd. run (J. Brown kick)	4-14, 1:56	0	9
NYG	1	0:39	J. Brown 35 yd. Field Goal	8-47, 3:45	0	12
WAS	2	11:31	D. Hopkins 44 yd. Field Goal	10-54, 4:08	3	12
NYG	2	7:32	J. Brown 36 yd. Field Goal	9-47, 3:59	3	15
WAS	2	1:43	D. Hopkins 37 yd. Field Goal	13-61, 5:49	6	15
NYG	3	7:29	J. Brown 48 yd. Field Goal	15-50, 7:31	6	18
NYG	4	13:39	O. Beckham Jr. 30 yd. pass from E. Manning (J. Brown kick)	8-73, 5:06	6	25
WAS	4	3:40	C. Thompson 4 yd. pass from K. Cousins (K. Cousins-J. Crowder pass)	12-74, 3:44	14	25
NYG	4	3:21	R. Randle 41 yd. pass from E. Manning (J. Brown kick)	3-41, 0:19	14	32
WAS	4	3:08	R. Ross 101 yd. kickoff return (D. Hopkins kick)	0-0, 0:13	21	32

PASSING

WAS: K. Cousins 30-49 316, 1 TD, 2 INT NYG: E. Manning 23-32 279, 2 TD

RUSHING

WAS: M. Jones 11-38; C. Thompson 2-29; A. Morris 6-19; D. Young 1-2 NYG: R. Jennings 11-32; A. Williams 14-29 1 TD; S. Vereen 6-23

RECEIVING

WAS: C. Thompson 8-57 1 TD; J. Reed 6-96, J. Crowder 6-45; P. Garçon 5-64; R. Ross 2-27; R. Grant 2-9; A. Roberts 1-18 NYG: R. Randle 7-116 1 TD; O. Beckham Jr. 7-79 1 TD; L. Donnell 3-32; D. Fells 3-27; R. Jennings 3-25

PUNT RETURNS

WAS: J. Crowder, 1-10 NYG: D. Harris, 1-0

KICKOFF RETURNS

WAS: R. Ross 4-158, 1 TD NYG: D. Harris 1-13; S. Vereen 1-4

SACKS

WAS: None NYG: J. Casillas 1-11

Oct. 4, 2015

GAME 4

FedExField (Landover, Md.)

REDSKINS 23, EAGLES 20

LANDOVER, Md. – The Washington Redskins evened their 2015 record at 2-2 with a 23-20 come-from-behind victory against the Philadelphia Eagles in front of an announced crowd of 74,767 people at FedExField in Week 4.

Quarterback Kirk Cousins recorded a career-high 31 completions on 46 attempts for 290 yards with one touchdown and no interceptions. His 31 completions were the most by a Redskins quarterback in a single game against Philadelphia in the 161-game history of the Redskins-Eagles rivalry.

Cousins engineered a 15-play, 90-yard drive in 5:39 to complete his first fourth-quarter come-from-behind victory as a starter. It marked the second time in his career he contributed to a come-from-behind victory in the fourth quarter, joining his contributions as a reserve vs. Baltimore on Dec. 9, 2012. The fourth quarter comeback was the Redskins' first since coming back to defeat the Tennessee Titans, 19-17, in Week 7 last season.

Cousins connected with wide receiver Pierre Garçon for a four-yard touchdown to win the game. The touchdown reception was the 30th of Garçon's career, becoming the 40th active player to reach 30 career receiving touchdowns.

The Redskins' first three scoring drives lasted 13, 10 and 10 plays, respectively. Washington's nine-play scoring drive in the third quarter snapped a streak of eight consecutive scoring drives of 10 plays or more. Per the Elias Sports Bureau, the most recent NFL team to have eight consecutive scoring drives last 10 plays or more was the 2007 Indianapolis Colts (a streak of nine such drives).

The Redskins recorded a 41:08-18:52 advantage in time of possession. The Redskins' 41:08 time of possession is the longest by the team in a game in records available dating back to 1991, surpassing the 41:04 recorded in an overtime contest vs. the New York Giants on Nov. 23, 1997.

TEAM	QTR	TIME	SCORING PLAY	DRIVE	PHI	WAS
WAS	1	7:22	D. Hopkins 20 yd. Field Goal	13-78, 7:38	0	3
WAS	1	0:51	D. Hopkins 38 yd. Field Goal	10-39, 5:11	0	6
WAS	2	5:18	K. Cousins 1 yd. run (D. Hopkins kick)	10-68, 5:35	0	13
PHI	3	11:54	R. Cooper 62 yd. pass from S. Bradford (kick failed, wide right)	8-80, 3:06	6	13
PHI	3	8:17	B. Celek 10 yd. pass from S. Bradford (C. Sturgis kick)	5-56, 1:33	13	13
WAS	3	3:49	D. Hopkins 33 yd. Field Goal	9-65, 4:28	13	16
PHI	4	14:40	M. Austin 39 yd. pass from S. Bradford (C. Sturgis kick)	3-58, 0:21	20	16
WAS	4	0:26	P. Garçon 4 yd. pass from K. Cousins (D. Hopkins kick)	15-90, 5:39	20	23

PASSING

PHI: S. Bradford 15-28 270, 3 TD WAS: K. Cousins 31-46 290, 1 TD

RUSHING

PHI: D. Murray 8-36; R. Mathews 5-20; D. Sproles 4-17; S. Bradford 1-14 WAS: A. Morris 17-62; C. Thompson 6-53; M. Jones 7-11; K. Cousins 1-1 1 TD; D. Young 1-0

RECEIVING

PHI: N. Agholor 3-64; J. Matthews 3-50; R. Cooper 2-72 1 TD; M. Austin 2-51 1 TD; D. Murray 2-12; Z. Ertz 2-11; B. Celek 1-10 1 TD WAS: J. Crowder 7-65; P. Garçon 7-55 1 TD; R. Grant 5-45; J. Reed 5-37; C. Thompson 2-24; D. Carrier 2-18; A. Morris 2-3; R. Ross 1-43

PUNT RETURNS

PHI: D. Sproles 1-45 WAS: J. Crowder 2-2

KICKOFF RETURNS

PHI: None WAS: R. Ross 1-22

SACKS

PHI: B. Graham 1-0 WAS: C. Baker 2-15; P. Smith 1-9; T. Murphy 1-7; R. Kerrigan 1-6

Oct. 11, 2015

GAME 5

Georgia Dome (Atlanta)

FALCONS 25, REDSKINS 19 (OT)

ATLANTA – The Washington Redskins fell to the Atlanta Falcons in overtime, 25-19, in front of an announced crowd of 70,178 people at the Georgia Dome in Week 6. The defeat pushed Washington to 25-15-1 all-time in overtime games.

Kicker Dustin Hopkins converted a career-long 52-yard field goal with no time remaining in regulation to force overtime. He became the first Redskins kicker to force overtime with a game-tying field goal in the final minute of regulation since John Hall vs. the New York Giants on Sept. 21, 2003. Hopkins' 52-yard field goal was the longest by a member of the Redskins since Dec. 24, 2011 (Graham Gano, 53 yards vs. Minnesota).

The field goal came as the culmination of a drive lasting 24 seconds, the team's quickest scoring drive by time since a nine-second drive in Week 3 at Philadelphia last season.

The Redskins won the turnover battle, 3-2. The Redskins forced three takeaways for the first time since Week 13 last season at Indianapolis. In Weeks 4-5, the Redskins recorded multiple takeaways in consecutive games for the first time since Weeks 12-13 last season.

Cornerback Bashaud Breeland tied his career high with four passes defensed, set previously in Week 8 last season at Dallas. In the fourth quarter, Breeland recorded his third career interception, picking off Matt Ryan and recording a career-long 28-yard interception return.

Linebacker Ryan Kerrigan recorded two sacks. The multi-sack game was the seventh of Kerrigan's career and his first since Week 14 last season. Kerrigan moved into fifth-place on the Redskins' all-time sack list with a sack in the first quarter. The sack pushed Kerrigan past Brian Orakpo (40.0) in franchise history.

Defensive lineman Chris Baker recorded two forced fumbles, becoming the first member of the Redskins to record two forced fumbles in a game since Kerrigan on Nov. 13, 2011 at Miami.

TEAM	QTR	TIME	SCORING PLAY	DRIVE	WAS	ATL
WAS	2	12:12	D. Carrier 7 yd. pass from K. Cousins (D. Hopkins kick)	12-67, 6:47	7	0
ATL	2	7:07	M. Bryant 42 yd. Field Goal	12-56, 5:05	7	3
ATL	3	1:54	M. Bryant 28 yd. Field Goal	11-47, 4:47	7	6
ATL	4	9:14	J. Jones fumble recovery in end zone (pass failed)	11-91, 6:32	7	12
WAS	4	7:59	M. Jones 2 yd. run (pass failed)	3-80, 1:15	13	12
WAS	4	2:38	D. Hopkins 28 yd. Field Goal	6-11, 3:06	16	12
ATL	4	0:24	D. Freeman 6 yd. run (M. Bryant kick)	10-80, 2:14	16	19
WAS	4	0:00	D. Hopkins 52 yd. Field Goal	4-46, 0:24	19	19
ATL	5	12:15	R. Alford 59 yd. interception return		19	25

PASSING

WAS: K. Cousins 21-32 219, 1 TD, 2 INT ATL: M. Ryan 24-42 254, 2 INT

RUSHING

WAS: M. Jones 11-20 1 TD, A. Morris 8-15, C. Thompson 3-15, K. Cousins 1-1, J. Crowder 1-0 ATL: D. Freeman 27-153 1 TD, M. Ryan 3-20, T. Coleman 2-3

RECEIVING

WAS: J. Crowder 8-87, C. Thompson 6-33, P. Garçon 3-51, D. Carrier 2-27 1 TD, M. Jones 1-17, R. Grant 1-4 ATL: J. Tamme 8-94, D. Freeman 7-44, J. Jones 5-67, R. White 2-23, L. Hankerson 1-13, N. Williams 1-13

PUNT RETURNS

WAS: J. Crowder 1-10 ATL: E. Weems 2-14

KICKOFF RETURNS

WAS: R. Ross 2-53 ATL: None

SACKS

WAS: R. Kerrigan 2-12, C. Baker 1-0 ATL: N. Stupar 1-0

Oct. 18, 2015

GAME 6

MetLife Stadium (East Rutherford, N.J.)

JETS 34, REDSKINS 20

EAST RUTHERFORD, N.J. – The Washington Redskins fell to the New York Jets, 34-20, in front of a crowd of 78,160 people at MetLife Stadium in Week 6. The game was the first regular season meeting between the Redskins and Jets at MetLife Stadium.

The Redskins registered three takeaways, forcing three turnovers in consecutive games for the first time since Weeks 12-13 last season. The Redskins recorded multiple takeaways for a third consecutive game for the first time since Weeks 15-17 of the 2013 season and produced three first-half takeaways for the first time since Week 13 of 2014 at Indianapolis. With the performance, the Redskins posted a positive turnover margin in three consecutive games for the first time since doing so in four straight contests across Weeks14-17 of the 2012 season.

Cornerback Bashaud Breeland recorded an interception and a career-high two fumble recoveries, joining Darrelle Revis as the only NFL players through Week 6 to record two fumble recoveries and an interception in a single game in 2015.

Breeland recorded interceptions in consecutive games for the first time in his career and became the first member of the Redskins to do so since London Fletcher intercepted a pass in three straight games across Weeks 14-16 of the 2012 season. He became the first member of the Redskins to recover two opponent fumbles in a single game since LaVar Arrington on Dec. 29, 2002 vs. Dallas and became the first member of the Redskins since at least 2000 to recover two opponent fumbles and intercept a pass in the same game

Safety Jeron Johnson blocked a punt in the fourth quarter, the Redskins' first blocked punt since Dec. 24, 2006 at St. Louis (Vernon Fox). The blocked punt was recovered in the end zone by Rashad Ross, the Redskins' first blocked punt touchdown since Nov. 7, 2004 vs. Detroit (Walt Harris).

Kicker Dustin Hopkins recorded a career-long 54-yard field goal in the second quarter. It was the longest field goal by a member of the Redskins since Graham Gano's team-record 59-yard field goal vs. San Francisco on Nov. 6, 2011. Hopkins became the first Redskins kicker to record a field goal of 50 yards or more in consecutive games since John Hall in Weeks 5-6 of the 2003 season.

TEAM	QTR	TIME	SCORING PLAY	DRIVE	WAS	NYI
WAS	1	9:29	P. Garçon 2 yd. pass from K. Cousins (D. Hopkins kick)	7-37, 3:45	7	0
NYJ	1	3:28	C. Ivory 1 yd. run (N. Folk kick)	11-83, 6:01	7	7
NYJ	2	11:35	N. Folk 35 yd. Field Goal	8-74, 3:55	7	10
WAS	2	2:17	D. Hopkins 54 yd. Field Goal	7-19, 2:45	10	10
WAS	2	0:02	D. Hopkins 30 yd. Field Goal	6-40, 0:34	13	10
NYJ	3	11:00	N. Folk 39 yd. Field Goal	7-47, 4:00	13	13
NYJ	3	10:02	R. Fitzpatrick 18 yd. run (N. Folk kick)	1-18, 0:08	13	20
NYJ	3	5:53	B. Marshall 35 yd. pass from R. Fitzpatrick (N. Folk kick)	6-76, 2:56	13	27
NYJ	4	14:18	E. Decker 2 yd. pass from R. Fitzpatrick (N. Folk kick)	9-73, 3:59	13	34
WAS	4	3:59	R. Ross blocked punt recovery in end zone (D. Hopkins kick)		20	34

PASSING

WAS: K. Cousins 25-43 196, 1 TD, 2 INT, J. Crowder 0-1 NYJ: R. Fitzpatrick 19-26 253, 2 TD, 1 INT

RUSHING

WAS: A. Morris 11-21, C. Thompson 5-12, K. Cousins 1-1 NYJ: C. Ivory 20-146, Z. Stacy 13-46, R. Fitzpatrick 4-31, B. Powell 4--2

RECEIVING

WAS: C. Thompson 6-26, P. Garçon 5-28 1 TD, J. Crowder 4-40, D. Carrier 4-39, R. Grant 2-22, R. Ross 1-16, A. Morris 1-11, D. Young 1-8, A. Roberts 1-6 NYJ: B. Marshall 7-111 1 TD, E. Decker 4-59 1 TD, C. Ivory 3-50, Q. Enunwa 2-17, Z. Stacy 2-15, B. Powell 1-1

PUNT RETURNS

WAS: None NYJ: J. Kerley 3-34

KICKOFF RETURNS

WAS: R. Ross 5-96 NYJ: Z. Stacy 2-47, T. Reilly 1-0, K. Davis 1-0

SACKS WAS: None NYJ: S. Richardson 0.5-2.5, M. Wilkerson 0.5-2.5

Oct. 25, 2015

GAME 7

FedExField (Landover, Md.)

REDSKINS 31, BUCCANEERS 30

LANDOVER, Md. – The Washington Redskins recorded their largest comeback in franchise history in Week 7, overcoming a 24-0 deficit to defeat the Tampa Bay Buccaneers, 31-30, in front of an announced crowd of 72,912 people at FedExField. Prior to the 24-point comeback, the Redskins had previously overcome 21-point deficits to win three times in team history, including most recently against Carolina in 1999.

Quarterback Kirk Cousins completed 33-of-40 passes for 317 yards with three touchdowns and no interceptions. He also rushed three times for 15 yards including a rushing touchdown. His career-high 33 completions tied Jason Campbell's franchise record set previously on Nov. 18, 2007 against the Dallas Cowboys.

Cousins posted the sixth game of 300 passing yards, three passing touchdowns and no interceptions by a Redskins quarterback in a win since the 1970 merger, joining Brad Johnson (Week 4 in 1999), Mark Rypien (Week 11 in 1990 and Week 11 in 1991) and Joe Theismann (Week 1 in 1982 and Week 5 in 1983). He became the first Redskins quarterback to record at least three passing touchdowns and at least one rushing touchdown in a single game since Trent Green on Nov. 22, 1998.

Including a comeback victory in Week 4 vs. Philadelphia, Cousins became the first player to throw game-winning passes in the final 30 seconds of the fourth quarter twice in the same calendar month since Drew Bledsoe in December 2005. Cousins became the first Redskins quarterback to engineer multiple fourth-quarter comebacks in a single season since Robert Griffin III (three in 2012).

Tight end Jordan Reed recorded career highs in receptions (11) and receiving touchdowns (two), including the game-winning six-yard touchdown catch in the final minute. He became the first member of the Redskins to record multiple receiving touchdowns in a game since Leonard Hankerson in Week 1 of the 2013 season and was the first Redskins tight end to do so since Fred Davis on Dec. 13, 2009 at Oakland.

TEAM	QTR	TIME	SCORING PLAY	DRIVE	ТВ	WAS
TB	1	11:47	M. Evans 40 yd. pass from J. Winston (C. Barth kick)	3-64, 1:19	7	0
TB	1	5:06	C. Barth 22 yd. Field Goal	8-71, 4:26	10	0
TB	2	11:34	D. Dye 7 yd. pass from J. Winston (C. Barth kick)	14-72, 7:00	17	0
TB	2	8:19	H. Jones 43 yd. fumble return (C. Barth kick)		24	0
WAS	2	4:26	K. Cousins 8 yd. run (D. Hopkins kick)	7-74, 3:53	24	7
WAS	3	11:10	R. Grant 3 yd. pass from K. Cousins (D. Hopkins kick)	4-60, 1:44	24	14
WAS	3	6:56	J. Reed 3 yd. pass from K. Cousins (D. Hopkins kick)	7-51, 4:14	24	21
TB	4	13:51	C. Barth 45 yd. Field Goal	12-53, 8:05	27	21
WAS	4	7:29	D. Hopkins 35 yd. Field Goal	11-63, 6:22	27	24
TB	4	2:24	C. Barth 21 yd. Field Goal	11-91, 5:05	30	24
WAS	4	0:24	J. Reed 6 yd. pass from K. Cousins (D. Hopkins kick)	11-80, 2:00	30	31

PASSING

TB: J. Winston 21-29 297, 2 TD WAS: K. Cousins 33-40 317, 3 TD

RUSHING

TB: D. Martin 19-136; C. Sims 10-49; J. Winston 1-5 WAS: M. Jones 9-29; K. Cousins 3-15 1 TD; A. Morris 6-5; D. Young 1-1

RECEIVING

TB: M. Evans 8-164 1 TD; D. Martin 3-35; L. Stocker 3-22; C. Sims 2-17; L. Murphy 1-29; V. Jackson 1-13; D. Dye 1-7 1 TD; C. Brate 1-6; B. Rainey 1-4 WAS: J. Reed 11-72 2 TD; P. Garçon 5-55; J. Crowder 5-48; R. Grant 3-54 1 TD; A. Roberts 3-49; M. Jones 3-22; D. Carrier 2-15; A. Morris 1-2

PUNT RETURNS

TB: B. Rainey 3-18 WAS: J. Crowder 1-4

KICKOFF RETURNS

TB: B. Rainey 1-15 WAS: R. Ross 2-48

SACKS

TB: J. Smith 1-12 WAS: T. Knighton 0.5-4; S. Paea 0.5-4

Nov. 8, 2015

GAME 8

Gillette Stadium (Foxborough, Mass.)

PATRIOTS 27, REDSKINS 10

FOXBOROUGH, Mass. – The Washington Redskins fell to the New England Patriots, 27-10, in front of an announced crowd of 66,829 people at Gillette Stadium in Week 9.

The Redskins recorded two takeaways, marking the first time since Weeks 14-17 of the 2012 season and Week 1 of the 2013 season that the franchise had posted four multiple-takeaway games in a span of five regular season contests.

Linebacker Keenan Robinson recorded his first interception of the season – the second of his career – in the first quarter, picking off Patriots quarterback Tom Brady. The interception broke a streak of 232 consecutive home regular season pass attempts without an interception for Patriots quarterback Tom Brady, dating back to Dec. 14, 2014 vs. Miami.

Robinson returned the interception 44 yards, the team's longest interception return since a 45-yard return by cornerback David Amerson at Oakland on Sept. 29, 2013. The 44-yard interception return by Robinson was the longest by a Redskins linebacker since Antonio Pierce at San Francisco on Dec. 18, 2004 (78 yards).

Quarterback Kirk Cousins threw his career-high-tying 10th touchdown pass of the season in the fourth quarter, connecting with tight end Jordan Reed for a three-yard touchdown. Cousins became the first Redskins quarterback since Joe Theismann (1983) to throw a touchdown in each of the Redskins first eight games of a season.

With a 36-yard reception in the third quarter, wide receiver Pierre Garçon (3,151) moved past Roy Jefferson (3,119) for 12th-most receiving yards in Redskins history.

TEAM	QTR	TIME	SCORING PLAY	DRIVE	WAS	NE
NE	1	9:01	J. Edelman 8 yd. pass from T. Brady (S. Gostkowski kick)	13-84, 5:59	0	7
NE	1	4:30	L. Blount 5 yd. run (S. Gostkowski kick)	6-28, 1:59	0	14
NE	2	7:56	S. Gostkowski 21 yd. Field Goal	10-61, 5:03	0	17
WAS	2	0:13	D. Hopkins 23 yd. Field Goal	16-75, 7:43	3	17
NE	3	7:32	S. Gostkowski 21 yd. Field Goal	9-54, 4:38	3	20
NE	4	11:28	B. Bolden 18 yd. pass from T. Brady (S. Gostkowski kick)	14-88, 7:42	3	27
WAS	4	0:25	J. Reed 3 yd. pass from K. Cousins (D. Hopkins kick)	12-83, 3:26	10	27

PASSING

WAS: K. Cousins 22-40 217, 1 TD, 1 INT NE: T. Brady 26-39 299, 2 TD, 1 INT

RUSHING

WAS: M. Jones 11-27, A. Morris 4-10 NE: L. Blount 29-129 1 TD, D. Lewis 4-14, B. Bolden 1-12, D. Amendola 1-8, T. Brady, 1--1, J. Garoppolo 1--1

RECEIVING

WAS: J. Crowder 6-50, P. Garçon 4-70, J. Reed 3-18 1 TD, D. Jackson 3-15, A. Roberts 2-26, C. Thompson 2-21, M. Jones 2-17 NE: B. LaFell 5-102, J. Edelman 5-55 1 TD, R. Gronkowski 4-47, D. Lewis 4-39, D. Amendola 4-24, B. Bolden 3-27 1 TD, S. Chandler 1-5

PUNT RETURNS

WAS: J. Crowder 1-9 NE: D. Amendola 1-0, J. Edelman 1--2

KICKOFF RETURNS

WAS: A. Roberts 2-30, C. Thompson 1-18 NE: D. Amendola, 1-18, D. McCourty 1-0

SACKS WAS: None NE: C. Jones 1-4

Nov. 15, 2015

GAME 9

FedExField (Landover, Md.)

REDSKINS 47, SAINTS 14

LANDOVER, Md. – The Washington Redskins defeated the New Orleans Saints, 47-14, in front of an announced crowd of 75,086 people at FedExField in Week 10.

The Redskins' 47 points and 33-point margin of victory were the team's most in each category since recording 52 points in a 35-point win against the San Francisco 49ers on Oct. 23, 2005 (52-17). The Redskins gained 514 offensive yards on 59 plays, the team's highest yardage total since a 559-yard effort against the Atlanta Falcons on Nov. 10, 1991, and averaged 8.7 yards per play. The last time the Redskins averaged at least eight yards per play in a single game was Sept. 29, 1996 against the New York Jets (8.3).

The Redskins matched their win total from a season ago (four) with seven games remaining. The team also extended their home winning streak to four games for the first time since 2012 (Weeks 11-17).

Quarterback Kirk Cousins completed 20-of-25 passes for 324 yards with a career-high four touchdowns and no interceptions for a passer rating of 158.3. Cousins' perfect passer rating (158.3) was the Redskins' first perfect passer rating among quarterbacks with at least 20 attempts in records available dating back to 1950.

Cousins posted the first perfect passer rating (158.3) of any NFL quarterback this season with a minimum of 20 attempts. He became the first Redskins quarterback to pass for at least 300 yards and post a rating of at least 150 in a game since Pro Football Hall of Famer Sammy Baugh on Oct. 31, 1948. Cousins was the first NFL quarterback to record a 158.3 rating with a completion percentage of 80.0 or better, 300-plus passing yards and at least four touchdown passes and no interceptions since Tom Brady on Oct. 21, 2007.

Running back Matt Jones recorded a team-high and career-high 131 receiving yards on three receptions. His 131 receiving yards were the most by a Redskins running back since Dec. 16, 1962 (Dick James, 140 yards). Jones' 78-yard touchdown reception marked the longest by a Redskins running back since Larry Brown on Nov 5, 1972 against the New York Jets (89 yards).

TEAM	QTR	TIME	SCORING PLAY	DRIVE	NO	WAS
WAS	1	8:14	J. Reed 16 yd. pass from K. Cousins (D. Hopkins kick)	10-96, 6:46	0	7
NO	1	5:52	B. Cooks 4 yd. pass from D. Brees (K. Forbath kick)	5-83, 2:22	7	7
WAS	1	0:58	J. Crowder 11 yd. pass from K. Cousins (D. Hopkins kick)	8-80, 4:54	7	14
NO	2	10:44	B. Cooks 60 yd. pass from D. Brees (K. Forbath kick)	3-83, 1:23	14	14
WAS	2	9:52	M. Jones 78 yd. pass from K. Cousins (D. Hopkins kick)	2-80, 0:52	14	21
WAS	2	3:18	D. Hopkins 35 yd. Field Goal	7-67, 3:54	14	24
WAS	2	0:00	D. Hopkins 23 yd. Field Goal	8-64, 1:42	14	27
WAS	3	4:38	D. Hopkins 40 yd. Field Goal	8-47, 4:15	14	30
WAS	3	0:11	J. Reed 8 yd. pass from K. Cousins (D. Hopkins kick)	6-44, 3:10	14	37
WAS	4	14:18	D. Goldson 35 yd. interception return (D. Hopkins kick)		14	44
WAS	4	9:33	D. Hopkins 22 yd. Field Goal	6-18, 3:49	14	47

PASSING NO: D. Brees 19-28 209, 2 TD, 2 INT

WAS: K. Cousins 20-25 324, 4 TD

RUSHING

NO: M. Ingram 5-77; T. Hightower 11-46; C. Spiller 8-24; B. Cooks 1-11 WAS: A. Morris 15-92; M. Jones 11-56; C. Thompson 2-54; D. Young 3-11

RECEIVING

NO: B. Cooks 5-98, 2 TD; M. Colston 3-22; M. Ingram 3-21; B. Watson 3-19; T. Graham 2-25; C. Spiller 2-10; B. Coleman 1-14 WAS: J. Crowder 4-60, 1 TD; M. Jones 3-131, 1 TD; J. Reed 3-29, 2 TD; A. Morris 3-14; D. Jackson 2-44; P. Garçon 2-10; C. Thompson 1-23; D. Carrier 1-14; D. Young 1--1

PUNT RETURNS

NO: M. Murphy 1-10 WAS: J. Crowder 4-26

KICKOFF RETURNS

NO: C. Spiller 3-59 WAS: R. Ross 2-29

SACKS NO: O. Gwacham 1.5-11; J. Byrd 1-11; T. Davison 0.5-1 WAS: S. Paea 1-8; T. Murphy 0.5-4.5; C. Baker 0.5-4.5

Nov. 22, 2015

GAME 10

Bank of America Stadium (Charlotte, N.C.)

PANTHERS 44, REDSKINS 16

CHARLOTTE, N.C. – The Washington Redskins fell to the Carolina Panthers, 44-16, in front of an announced crowd of 74,418 people at Bank of America Stadium in Week 11.

In the first quarter, Kirk Cousins connected with wide receiver DeSean Jackson for a 56-yard touchdown. With the score, Jackson tied Joey Galloway (22) for the fifth-most total touchdowns of 50-plus yards since the 1970 merger. The reception was also Jackson's 31st career reception of 50 yards or more, the most by any player in the NFL since he entered the league in 2008.

With the touchdown pass, Cousins extended his career-best streak of consecutive games with a touchdown pass this season to 10 games. Cousins is the first Redskins quarterback to open a season with a passing touchdown in each of the first 10 games of a season since Pro Football Hall of Famer Sonny Jurgensen in 1967.

Wide receiver Andre Roberts returned a second-quarter kickoff 99 yards for a touchdown, his first career kickoff return touchdown. Including a 101-yard kickoff return touchdown by Rashad Ross in Week 3, the Redskins tied a team record with two kickoff return touchdowns in a single season for the fourth time in team history (2005, 1947, 1942). Roberts recorded a career-high 177 kickoff return yards, surpassing his previous career best of 117 yards, set in Week 11 last season vs. Tampa Bay.

With a sack of Carolina QB Cam Newton in the first quarter, linebacker Ryan Kerrigan moved past Ken Harvey (41.5) for sole possession of fourth place in team history for most sacks since the stat became official in 1982.

TEAM	QTR	TIME	SCORING PLAY	DRIVE	WAS	CAR
CAR	1	9:56	J. Stewart 12 yd. pass from C. Newton (G. Gano kick)	3-31, 1:18	0	7
WAS	1	8:26	D. Jackson 56 yd. pass from K. Cousins (D. Hopkins kick)	3-71, 1:30	7	7
CAR	1	0:41	M. Tolbert 3 yd. pass from C. Newton (G. Gano kick)	13-78, 7:45	7	14
WAS	1	0:27	A. Roberts 99 yd. kickoff return (D. Hopkins kick)	0-0, 0:14	14	14
CAR	2	8:21	T. Ginn 2 yd. pass from C. Newton (G. Gano kick)	8-92, 3:57	14	21
CAR	2	5:14	G. Olsen 5 yd. pass from C. Newton (G. Gano kick)	6-24, 2:51	14	28
CAR	2	0:00	G. Gano 42 yd. Field Goal	8-38, 1:54	14	31
CAR	3	13:52	D. Funchess 5 yd. pass from C. Newton (G. Gano kick)	3-11, 0:59	14	38
CAR	3	4:04	G. Gano 48 yd. Field Goal	10-48, 4:43	14	41
CAR	4	10:36	G. Gano 25 yd. Field Goal	9-58, 5:50	14	44
WAS	4	0:16	B. Nortman tackled in end zone by H. Bates for a Safety		16	44

PASSING

WAS: K. Cousins 22-30 207, 1 TD, 1 INT CAR: C. Newton 21-34 246, 5 TD

RUSHING

WAS: C. Thompson 4-10, K. Cousins 1-4, M. Jones 5-0, A. Morris 2-0 CAR: J. Stewart 21-102, C. Newton 4-16, T. Ginn 2-12, F. Whittaker 2-6, M. Tolbert 7-5, D. Anderson 2-2, B. Nortman 1--1

RECEIVING

WAS: J. Reed 6-46, D. Jackson 5-87 1 TD, P. Garçon 3-43, C. Thompson 3-7, M. Jones 2-12, D. Carrier 2-7, J. Crowder 1-5 CAR: T. Ginn 5-37 1 TD, D. Funchess 4-64 1 TD, J. Cotchery 4-57, G. Olsen 3-54 1 TD, M. Tolbert 2-5 1 TD, B. Bersin 1-15, J. Stewart 1-12 1 TD, F. Whittaker 1-2

PUNT RETURNS

WAS: J. Crowder 2-3 CAR: T. Ginn 1-1, B. Bersin 0-0

KICKOFF RETURNS

WAS: A. Roberts 4-177 1 TD, J. Crowder 1-13 CAR: J. Webb 1-23, M. Tolbert 1-8

SACKS

WAS: R. Kerrigan 1-12, P. Smith 1-8 CAR: M. Addison 1.5-11, B. Benwikere 1-9, K. Ealy 1-6, K. Love 1-6, R. Delaire 0.5-3

Nov. 29, 2015

GAME 11

FedExField (Landover, Md.)

REDSKINS 20, GIANTS 14

LANDOVER, Md. – The Washington Redskins defeated the New York Giants, 20-14, in front of an announced crowd of 77,367 people at FedExField in Week 11. The win moved the Redskins into first place in the NFC East.

The Redskins extended their home winning streak to five games for the first time since 2004-05 seasons (Week 17 in 2004, Weeks 1-9 in 2005). The five-game regular season home winning streak was the team's first in a single season since winning their first six home games in Weeks 1-11 in the team's most recent Super Bowl title season in 1991. The Redskins improved to 5-1 at home, solidifying a 5-1 record through the first six home games of a season for the first time since 1992.

The Redskins recorded three takeaways, their sixth multi-takeaway game of the season. All three takeaways came on interceptions of Giants quarterback Eli Manning. Entering Week 12, Manning had been intercepted only six times through 10 games. The three-interception game was the Redskins' first since Oct. 27, 2013 at Denver.

The Redskins held a 17-0 halftime lead, marking the third time this season the Redskins had held an opponent scoreless in the first half (Week 2 vs. St. Louis and Week 4 vs. Philadelphia). The last time the Redskins held opponents scoreless in the first halves of three games in a single season was during the team's 1991 Super Bowl-winning campaign.

Quarterback Kirk Cousins completed 20-of-29 passes for 302 yards with one touchdown and no interceptions for a passer rating of 114.4. Including 300-yard performances at home vs. Tampa Bay in Week 7 and vs. New Orleans in Week 10, Cousins became the first Redskins quarterback since at least 1960 to record 300-yard passing performances in three consecutive home games.

With a second quarter sack of Manning, linebacker Ryan Kerrigan moved into a tie for third place in sacks in franchise history since the NFL made sacks an official statistic in 1982 (43.5, Monte Coleman). He later moved into sole possession of third place with a third-quarter sack of Manning.

TEAM	QTR	TIME	SCORING PLAY	DRIVE	NYG	WAS
WAS	2	12:23	D. Hopkins 41 yd. Field Goal	12-56, 7:01	0	3
WAS	2	10:18	D. Jackson 63 yd. pass from K. Cousins (D. Hopkins kick)	1-63, 0:11	0	10
WAS	2	1:45	K. Cousins 1 yd. run (D. Hopkins kick)	9-80, 3:55	0	17
WAS	4	11:36	D. Hopkins 33 yd. Field Goal	9-35, 4:58	0	20
NYG	4	10:10	R. Randle 40 yd. pass from E. Manning (J. Brown kick)	6-80, 1:26	7	20
NYG	4	4:57	O. Beckham Jr. 21 yd. pass from E. Manning (J. Brown kick)	9-77, 2:23	14	20

PASSING

NYG: E. Manning 26-51 321, 2 TD, 3 INT WAS: K. Cousins 20-29 302, 1 TD

RUSHING

NYG: S. Vereen 2-15, R. Jennings 6-14, O. Darkwa 2-2, A. Williams 2-1, D. Harris 1-1 WAS: A. Morris 23-78, M. Jones 8-19, C. Thompson 2-7, K. Cousins 4-1 1 TD

RECEIVING

NYG: O. Beckham Jr. 9-142 1 TD, W. Tye 6-74, S. Vereen 4-21, D. Harris 2-28, R. Jennings 2-14, R. Randle 1-36 1 TD, H. Nicks 1-4, J. Cunningham 1-2 WAS: J. Reed 8-98, P. Garcon 3-35, D. Jackson 2-66 1 TD, J. Crowder 2-12, M. Jones 1-45, R. Grant 1-19, A. Morris 1-12, C. Thompson 1-9, D. Carrier 1-6

PUNT RETURNS

NYG: D. Harris 4-14 WAS: J. Crowder 2-24, D. Jackson 1-2

KICKOFF RETURNS

NYG: D. Harris 1-19 WAS: R. Ross 1-25, A. Roberts 1-24, C. Thompson 1-9

SACKS

NYG: None WAS: R. Kerrigan 2-16, C. Baker 1-6

Dec. 7, 2015

GAME 12

FedExField (Landover, Md.)

COWBOYS 19, REDSKINS 16

LANDOVER, Md. – The Washington Redskins fell to the Dallas Cowboys, 19-16, in front of an announced crowd of 80,444 people at FedExField in Week 13. The game was the 17th meeting between the Redskins and Cowboys on Monday Night Football, tying Broncos/Raiders for the most-played matchup in Monday Night Football history.

Quarterback Kirk Cousins completed 22-of-31 passes for 219 yards with one touchdown and no interceptions for a passer rating of 101.4. With the performance, Cousins registered a passer rating of 100.0 or better in four consecutive home games, the longest such streak by a Redskins quarterback (min. 15 attempts in each game) since at least 1960.

Cousins tied the game in the final minute, connecting with wide receiver DeSean Jackson on a 28-yard touchdown pass. Jackson's receiving touchdown was his third of the season and the 40th of his career. Jackson became the 30th active player to reach 40 career touchdown receptions.

The touchdown gave Jackson receiving scores in three consecutive games for the first time since Weeks 14-16 of the 2009 season. Jackson became the second member of the Redskins this season to record a receiving touchdown in three consecutive games, joining tight end Jordan Reed (Weeks 7-10, excluding a bye in Week 8). Prior to the three-game streaks by Jackson and Reed this season, the last time the Redskins had at least two different players record three consecutive games with a receiving touchdown in a single season was 1991 (Art Monk, Terry Orr and Ricky Sanders).

The Redskins recorded three takeaways, all fumbles. It marked the second time this season the Redskins have recorded three takeaways in consecutive games (Weeks 5-6). The Redskins recovered three opponent fumbles in a single game for the fourth time since the turn of the century and for the first time since Oct. 17, 2010 vs. Indianapolis.

TEAM	QTR	TIME	SCORING PLAY	DRIVE	DAL	WAS
DAL	2	6:31	D. Bailey 38 yd. Field Goal	10-60, 5:16	3	0
WAS	2	0:00	D. Hopkins 45 yd. Field Goal	14-58, 6:31	3	3
WAS	3	10:33	D. Hopkins 36 yd. Field Goal	6-23, 3:07	3	6
DAL	3	3:34	D. Bailey 34 yd. Field Goal	11-64, 6:59	6	6
WAS	4	14:15	D. Hopkins 46 yd. Field Goal	8-50, 4:19	6	9
DAL	4	4:22	D. Bailey 20 yd. Field Goal	6-65, 3:04	9	9
DAL	4	1:14	D. McFadden 6 yd. run (D. Bailey kick)	2-15, 0:12	16	9
WAS	4	0:44	D. Jackson 28 yd. pass from K. Cousins (D. Hopkins kick)	4-43, 0:30	16	16
DAL	4	0:09	D. Bailey 54 yd. Field Goal	5-20, 0:35	19	16

PASSING

DAL: M. Cassel 16/29 222 WAS: K. Cousins 22-31 219, 1 TD

RUSHING

DAL: D. McFadden 14-53 1 TD, L. Whitehead 2-35, R. Turbin 6-12, M. Cassel 2--3 WAS: M. Jones 18-49, A. Morris 6-12, K. Cousins 1-6, C. Thompson 1-6

RECEIVING

DAL: J. Witten 5-45, D. Bryant 3-62, T. Williams 2-63, R. Turbin 2-12, D. Street 1-18, J. Hanna 1-11, D. McFadden 1-6, L. Whitehead 1-5 WAS: D. Jackson 6-80 1 TD, P. Garçon 5-54, C. Thompson 4-18, J. Reed 3-33, J. Crowder 3-29, M. Jones 1-5

PUNT RETURNS

DAL: L. Whitehead 3-31 WAS: J. Crowder 1-7, D. Jackson 1--7

KICKOFF RETURNS

DAL: L. Whitehead 2-70 WAS: R. Ross 4-117, D. Jackson 1-8, J. Crowder 0-6, J. Reed 0--6

SACKS

DAL: D. Lawrence 2-15, S. Lee 1-11 WAS: T. Murphy 1-2

Dec. 13, 2015

GAME 13

Soldier Field (Chicago)

REDSKINS 24, BEARS 21

CHICAGO – The Washington Redskins earned a 24-21 victory against the Chicago Bears in front of an announced crowd of 61,026 people at Soldier Field in Week 14. With the victory, the Redskins snapped a nine-game road losing streak and earned their first road victory since Week 8 last season at Dallas.

Quarterback Kirk Cousins completed 24-of-31 passes for 300 yards with one touchdown and one interception, finishing the game with a passer rating of 104.2. Cousins also added a three-yard rushing touchdown. The 300-yard passing performance was Cousins' fifth of the season, adding to his career high and tying a franchise record set three times previously (Sonny Jurgensen in 1967, Jay Schroeder in 1986 and Mark Rypien in 1989).

Cousins extended his career-long streak of games with a touchdown pass to 13. He is the first Redskins quarterback to open a season with a touchdown in 13 consecutive games since Pro Football Hall of Famer Sonny Jurgensen in 1967. He moved into sole possession of the third-longest streak of games with a passing touchdown in team history, trailing only Jurgensen (23 from 1966-68) and Joe Theismann (15 from 1984-85).

With his 24 completions on the day, Cousins (554) moved past No. 12 Norm Snead (531), No. 11 Eddie LeBaron (529), No. 10 Mark Brunell (542) and No. 9 Brad Johnson (544) for ninth-most career completions in franchise history. Cousins also exceeded the 300-completion mark for the season, the fourth 300-completion season in team history, joining Jason Campbell (315 in 2008 and 327 in 2009) and Brad Johnson (316 in 1999).

Tight end Jordan Reed led the Redskins with nine receptions for 120 yards with a touchdown. The 100-yard receiving game was the third of Reed's career and his first of the season. It was the first 100-yard receiving game by a non-running back for the Redskins since Week 16 last season (DeSean Jackson vs. Philadelphia).

In two career games against Chicago, Reed has now caught 18 passes for 254 yards with two touchdowns, exceeding the 100-yard mark in both contests.

The Redskins scored a touchdown on both their opening drive of the game and their opening drive of the second half, marking the first time the team had scored an opening-drive touchdown in both halves since Nov. 29, 2009 at Philadelphia.

TEAM	QTR	TIME	SCORING PLAY	DRIVE	WAS	CHI
WAS	1	6:30	A. Morris 1 yd. run (D. Hopkins kick)	15-80, 8:30	7	0
WAS	2	14:19	K. Cousins 3 yd. run (D. Hopkins kick)	8-93, 3:18	14	0
CHI	2	0:18	A. Jeffery 20 yd. pass from J. Cutler (R. Gould kick)	5-58, 0:52	14	7
WAS	3	8:00	J. Reed 5 yd. pass from K. Cousins (D. Hopkins kick)	10-62, 5:35	21	7
CHI	3	3:42	Z. Miller 9 yd. pass from J. Cutler (R. Gould kick)	10-80, 4:18	21	14
CHI	3	1:24	M. Forte 7 yd. run (R. Gould kick)	3-21, 1:18	21	21
WAS	4	14:07	D. Hopkins 47 yd. Field Goal	7-51, 2:17	24	21

PASSING

WAS: K. Cousins 24-31 300, 1 TD, 1 INT CHI: J. Cutler 19-31 315, 2 TD

RUSHING

WAS: M. Jones 18-62, A. Morris 11-24 1 TD, K. Cousins 4-13 1 TD CHI: M. Forte 10-45 1 TD, J. Langford 11-37, J. Cutler 1-5

RECEIVING

WAS: J. Reed 9-120 1 TD, P. Garçon 5-52, D. Jackson 2-43, R. Ross 2-27, M. Jones 2-24, J. Crowder 1-13, P. Thomas 1-12, D. Carrier 1-7, D. Young 1-2 CHI: A. Jeffery 6-107 1 TD, Z. Miller 5-85 1 TD, J. Langford 3-27, M. Mariani 2-37, D. Thompson 1-36, E. Royal 1-15, M. Forte 1-8

PUNT RETURNS

WAS: J. Crowder 2-7 CHI: E. Royal 1-16

KICKOFF RETURNS

WAS: R. Ross 2-44 CHI: K. Carey 1-22, D. Thompson 1-16

SACKS

WAS: T. Murphy 1-10, R. Kerrigan 1-8, T. Knighton 1-7 CHI: W. Young 1-10, L. Houston 1-9, M. Unrein 1-6

Dec. 20, 2015

GAME 14

FedExField (Landover, Md.)

REDSKINS 35, BILLS 25

LANDOVER, Md. – The Washington Redskins defeated the Buffalo Bills, 35-25, in front of an announced crowd of 80,124 people at FedExField in Week 15. With the win, the Redskins earned victories in consecutive games for the first time since Weeks 7-8 last season and matched their combined win total from the 2013-14 seasons (seven).

Quarterback Kirk Cousins completed 22-of-28 passes for 319 yards and tied his career high with four passing touchdowns. He also added a 13-yard rushing touchdown. Cousins became only the fourth Redskins quarterback since 1950 to record at least four passing touchdowns and a rushing touchdown in a single game, joining Trent Green (Nov. 22, 1998 vs. Arizona), Mark Rypien (Nov. 10, 1991 vs. Atlanta) and Norm Snead (Oct. 28, 1962 at the New York Giants).

Cousins finished the game with a passer rating of 153.7. It was his fourth consecutive game with a passer rating of 100.0 or better, the longest streak of his career, as he became the third Redskins quarterback since 1960 to post a streak of four or more games with a 100.0-plus passer rating (Robert Griffin III, five in 2012; Rypien, four in 1988).

The 300-yard passing game was Cousins' sixth of the season, breaking the Redskins' previous team record of five (Sonny Jurgensen in 1967, Jay Schroeder in 1986, Rypien in 1989). It was his 10th career 300-yard passing game, tied with Rypien for third-most in team history. With his 14th completion of the day – an eight-yard gain to running back Matt Jones – Cousins also broke the Redskins' franchise record for pass completions in a single season (327, Jason Campbell in 2009). Cousins finishes Week 15 with 336 completions this season.

Tight end Jordan Reed posted a team-high seven receptions, gaining 84 yards with two receiving touchdowns. He pushed his season receiving touchdown total to nine, tying Jerry Smith (nine in 1969 and 1970) and Pat Richter (nine in 1968) for second-most by a tight end in a single season in team history.

The multi-touchdown game was Reed's third of the season, as he became the first Redskins tight end to record at least three multi-touchdown games in a season since 1967 (four by Jerry Smith)

With the win, the Redskins snapped a six-game losing streak against the Bills, earning their first victory against Buffalo since Super Bowl XXVI.

TEAM	QTR	TIME	SCORING PLAY	DRIVE	BUF	WAS
WAS	1	9:22	J. Reed 3 yd. pass from K. Cousins (D. Hopkins kick)	10-84, 5:38	0	7
WAS	2	12:46	K. Cousins 13 yd. run (D. Hopkins kick)	11-71, 5:00	0	14
WAS	2	8:47	J. Reed 18 yd. pass from K. Cousins (D. Hopkins kick)	5-56, 1:46	0	21
BUF	3	8:59	D. Carpenter 32 yd. Field Goal	11-66, 6:01	3	21
WAS	3	8:39	D. Jackson 77 yd. pass from K. Cousins (D. Hopkins kick)	1-77, 0:20	3	28
BUF	3	6:48	M. Gillislee 60 yd. run (D. Carpenter kick)	5-80, 1:51	10	28
BUF	3	3:48	S. Watkins 48 yd. pass from T. Taylor (D. Carpenter kick)	2-85, 0:34	17	28
WAS	4	11:16	P. Garçon 5 yd. pass from K. Cousins (D. Hopkins kick)	13-80, 7:32	17	35
BUF	4	1:26	S. Watkins 20 yd. pass from T. Taylor (T. Taylor run)	8-80, 2:43	25	35

PASSING

BUF: T. Taylor 16-27 235, 2 TD WAS: K. Cousins 22-28 319, 4 TD

RUSHING

BUF: M. Gillislee 4-81 1 TD, T. Taylor 9-79, K. Williams 4-41, L. McCoy 10-29, E. Manuel 2-6, A. Dixon 1-5, M. Thigpen 1--1 WAS: A. Morris 14-84, M. Jones 10-28, K. Cousins 3-11 1 TD

RECEIVING

BUF: S. Watkins 5-111 2 TD, R. Woods 4-44, M. Gillislee 2-2, N. O'Leary 1-37, C. Gragg 1-16, C. Hogan 1-13, L. McCoy 1-8, A. Dixon 1-4 WAS: J. Reed 7-84 2 TD, D. Jackson 6-153 1 TD, P. Garçon 3-34 1 TD, J. Crowder 3-21, R. Grant 1-13, M. Jones 1-8, D. Young 1-6

PUNT RETURNS

BUF: M. Thigpen 1-0 WAS: J. Crowder 2-5

KICKOFF RETURNS

BUF: M. Thigpen 3-51 WAS: R. Ross 3-50

SACKS BUF: J. Hughes 1-11 WAS: J. Hatcher 1-9, R. Kerrigan 1-6, P. Smith 1-5, R. Jean Francois 1-3, W. Blackmon 1-0

Dec. 26, 2015

GAME 15

Lincoln Financial Field (Philadelphia)

REDSKINS 38, EAGLES 24

PHILADELPHIA – The Washington Redskins clinched their 15th division title in team history with a 38-24 victory against the Philadelphia Eagles in front of an announced crowd of 69,596 people at Lincoln Financial Field in Week 16. The win completed the team's second "worst-to-first" one-season turnaround in team history (2012) after finishing last in the NFC East in 2014 with a 4-12 record.

Quarterback Kirk Cousins completed 31-of-46 passes for 365 yards with four touchdowns and zero interceptions for a passer rating of 120.3. The fourtouchdown game was Cousins' third of the season, tying Pro Football Hall of Famer Sonny Jurgensen (three in 1964 and 1967) for the most in single season by a Redskins quarterback since 1960.

Tight end Jordan Reed caught a team-high nine passes for a season-high 129 yards with two receiving touchdowns. With the performance, Reed broke the Redskins' single-season receiving yardage record of 849, set previously three times (Chris Cooley in 2008 and 2010, Jerry Smith in 1967). It was Reed's second straight game with multiple touchdown receptions, becoming the third member of the Redskins to post two or more receiving touchdowns in back-to-back contests in a single season (Smith in 1967, Bobby Mitchell in 1962).

With the win, the Redskins improved to 4-0 this season when Reed records two touchdowns and 5-1 when he records at least 70 receiving yards.

Cornerback DeAngelo Hall recorded a 17-yard fumble return for touchdown in the third quarter to establish a two-score lead the team would never relinquish. With the touchdown, Hall tied Jessie Tuggle for second-most fumble returns for touchdowns in NFL history (five) and became the first player in NFL history to record at least five interception return touchdowns and five fumble return touchdowns in a career. The touchdown was the first by the Redskins' defense in Philadelphia since Sean Taylor's 39-yard fumble return to seal a playoff berth at Lincoln Financial Field on Jan. 1, 2006.

The victory was the Redskins' 600th in team history, including postseason play. Washington became the fifth NFL franchise to reach the 600-win mark (Bears, Packers, Giants and Steelers).

TEAM	QTR	TIME	SCORING PLAY	DRIVE	WAS	PHI
PHI	1	12:08	R. Mathews 1 yd. run (C. Sturgis kick)	6-80, 2:52	0	7
WAS	1	5:50	J. Reed 22 yd. pass from K. Cousins (kick failed, wl)	5-69, 2:45	6	7
WAS	1	1:00	J. Reed 12 yd. pass from K. Cousins (D. Hopkins kick)	7-61, 3:40	13	7
PHI	2	5:56	C. Sturgis 34 yd. Field Goal	7-42, 2:15	13	10
WAS	2	1:43	D. Hopkins 28 yd. Field Goal	8-25, 2:18	16	10
WAS	3	6:58	C. Thompson 12 yd. pass from K. Cousins (D. Hopkins kick)	11-54, 4:05	23	10
PHI	3	4:47	D. Murray 4 yd. run (C. Sturgis kick)	6-52, 2:11	23	17
WAS	3	3:15	D. Hall 17 yd. fumble return (D. Hopkins kick)		30	17
WAS	4	8:55	P. Garçon 13 yd. pass from K. Cousins (K. Cousins-J. Crowder pass)	13-82, 7:44	38	17
PHI	4	4:34	J. Matthews 8 yd. pass from S. Bradford (C. Sturgis kick)	13-80, 4:21	38	24

PASSING

WAS: K. Cousins 31-46 365, 4 TD PHI: S. Bradford 37-56 380, 1 TD

RUSHING

WAS: A. Morris 17-49, P. Thomas 4-22, K. Cousins 5--4 PHI: D. Murray 5-27 1 TD, D. Sproles 5-9, R. Mathews 4-5 1 TD, S. Bradford 2-4

RECEIVING

WAS: J. Reed 9-129 2 TD, P. Garçon 7-80 1 TD, P. Thomas 7-67, D. Jackson 4-40, J. Crowder 2-13, R. Grant 1-24, C. Thompson 1-12 1 TD PHI: Z. Ertz 13-122, D. Sproles 7-56, J. Matthews 6-104 1 TD, D. Murray 3-24, N. Agholor 2-35, R. Mathews 2-13, B. Celek 1-18, J. Huff 1-8, J. Krause 1-7, K. Barner 1--7

PUNT RETURNS

WAS: J. Crowder 2-10 PHI: D. Sproles 2-0, K. Barner 1--3

KICKOFF RETURNS

WAS: R. Ross 1-19 PHI: J. Huff 2-65

SACKS

WAS: P. Smith 3-13, W. Compton 1-7, R. Jean Francois 1-7 PHI: F. Cox 2-14





Redskins Records

*Asterisks indicate NFL records

CHAMPIONSHIPS

League Championships

NFC Championships

Division Championships

15.....1936-37, 40, 42-43, 45, 72, 82-84, 87, 91, 99, 2012, 15

GAMES WON

Most Consecutive Games Won

14	1942-43 (includes playoffs)
11	
11	

Most Consecutive Games Without Defeat

17 (16 wins, 1 tie)	
11 (all wins)	
11 (all wins)	

Most Games Won, Season

14	83
14	91
12	86

Most Games Won, Season (Including Playoffs)

17	
16	
14	
14	

Most Consecutive Games Won, Season

11	1991
9	1983
9	1972

Most Consecutive Games Won, Start of Season

11	
7	
5	
5	

Most Consecutive Games Won, End of Season

9	
9	
7	

Most Consecutive Games Without Defeat, Start of Season

11 (all wins) 1	1991
7 (6 wins, 1 tie) 1	
7 (all wins) 1	1940

Most Consecutive Games Without Defeat, End of Season (all wine) 0

9 (all wins)	
	1042
9 (all wills)	
7 (all wins)	

Most Consecutive Home Games Won Most Consecutive Home Games Without Defeat 14 (won 2, tied 1, won 11) 1938-40 11...... (all wins) 1990-91 Most Consecutive Road Games Won Most Consecutive Road Games Without Defeat Most Shutout Games Won or Tied, Season Most Consecutive Shutout Games Won or Tied 2..... Multiple times(Last: 12/23/89 and 09/09/90) Largest Margin of Victory **Overtime Games, Played, Season** Overtime Games, Won, Season GAMES LOST Most Consecutive Games Lost Most Consecutive Games Without Victory

Most Games Lost, Season

13)13
13	94

Most Consecutive Games Lost, Season

9	
8	
8	
8	

Most Consecutive Games Lost, Start of Season

9	
7	
5 Three times	(Last: 1981)

Most Consecutive Games Lost, End of Season

8	
8	
5 Three times	(Last: 1978)

Most Consecutive Games Without Victory, Season

13 (lost 9, tied 1, lost 3)	1961
8 (all losses)	2013
8 (all losses)	1950
8 (all losses)	1935

Most Consecutive Games Without Victory, Start of Season

13 (lost 9, tied 1, lost 3)	
7 (all losses)	
5 Multiple times	(Last: 2001)

Most Consecutive Games Without Victory, End of Season

8	
8	
5	Last: 1978)

Most Consecutive Home Games Lost

10	
9	
8	
8	

Most Consecutive Home Games Without Victory

11	
9	
8	
8	

Most Consecutive Road Games Lost

9	014-15
9	013-14
9	008-09
9	960-61

Most Consecutive Road Games Without Victory

18	
9	
9	
9	

Most Shutout Games Lost or Tied, Season

5 (4 losses, 1 tie)	
5 (4 losses, 1 tie)	
4 (3 losses, 1 tie)	
4 (all losses)	

2 Multiple times	(Last. 1701)
argest Margin of Defeat	
73 vs Bears	
59 vs Browns	
53 vs Giants	
TIE GAMES	
lost Tie Games, Season	
3 2 Six times	
lost Consecutive Tie Games	, , , , , , , , , , , , , , , , , , ,
2	0/15/67 and 10/22/67)
SCORING	
easons Leading League, Scoring	
3	1940, 1983, 1991
POINTS	
ost Points, Season 541	1002
485	
443	
ewest Points, Season	
55	
65	
103	
lost Points, Game	
72* vs Giants	
59 vs Yanks	
56 vs Falcons	11/10/91
lost Points, Both Teams, Game	
113*	
95Redskins (47) vs Packers (48)	
87 Redskins (42) vs Cards (45) 87 Redskins (42) vs Eagles (45)	
ewest Points, Both Teams, Game	
0	st: vs Giants 10/01/39)
•	
45 vs. Lions	
45 vs. Lions 42 vs. Bears	
45 vs. Lions	
45 vs. Lions 42 vs. Bears 42 vs Dodgers Iost Consecutive Games Scoring	
42 vs. Bears 42 vs Dodgers Iost Consecutive Games Scoring 128	
45 vs. Lions 42 vs. Bears 42 vs Dodgers Iost Consecutive Games Scoring	

Most Consecutive Shutout Games Lost or Tied

Fewest Points, Shutout Victory, Game

3 vs Dodgers	
6 vs Eagles	
7 Five times	(Last: vs 49ers, 11/13/55)

Most Points Overcome to Win Game

24 vs Buccaneers (trailed 24-0, won 31-30)	10/25/15
21 vs Panthers (trailed 0-21, won 38-36)	10/03/99
21 vs Lions (trailed 35-13, won 41-38 in overtime)	11/04/90
21 vs Cowboys (trailed 0-21, won 34-31)	11/28/65

Most Points Overcome to Tie Game

21 vs Eagles (traile	d 14-35, tied 35-35)	
----------------------	----------------------	--

Most Points, One Half

43 vs Lions (2nd)	
38 vs Rams (1st)	01/01/84
38 vs Giants (2nd)	
38 vs Cardinals (1st)	

Most Points, Both Teams, One Half

6	65 Redskins (38) vs Giants (27), 2nd	
5	55 Redskins (13) vs Bears (42), 2nd	
5	52 Redskins (14) vs Broncos (38), 2nd	
ļ	52 Redskins (28) vs Panthers (24), 1st	
5	52 Redskins (31) vs Eagles (21), 2nd	
5	52 Redskins (14) vs Cardinals (38), 1st	

Most Points, One Quarter

35	vs Broncos (21	nd)		.01/31/88
28	Multiple times	5	(Last: vs Dallas,	11/22/12)

Most Points, Each Quarter

Q1: 21 Four times	(Last: at Giants, 09/19/99)
Q2: 35 vs Broncos	
Q3: 28 at Eagles	
Q4: 27 vs Lions	

Most Points, Both Teams, Each Quarter

Q1: 28 Multiple times(Last: vs Panthe	ers, 14-14, 11/22/15)
Q2: 42 Redskins (21) vs Eagles (21)	
Q3: 42 Redskins (28) vs Eagles (14)	
Q4: 37 Redskins (24) vs Giants (13)	

Most Points, Both Teams, One Quarter

42 Redskins (21) vs Eagles (21), 2nd	11/27/83
42 Redskins (28) vs Eagles (14), 3rd	
38 Redskins (17) vs Falcons (21), 2nd	

TOUCHDOWNS

Seasons Leading League, Touchdowns

2	
---	--

Most Touchdowns, Season

63	
56	
54	
52	

Fewest Touchdowns, Season

8	
9	
14	

Most Touchdowns, Game

10* vs Giants	.11/27/66
8 vs Falcons	.11/10/91
8 vs Yanks	10/31/48

Most Touchdowns, Both Teams, Game

16* Redskins (10) vs Giants (6)	11/27/66
12 Redskins (4) vs Eagles (8)	11/15/10
12 Redskins (6) vs Eagles (6)	09/28/47

Most Consecutive Games Scoring Touchdowns

86	-00
----	-----

POINTS AFTER TOUCHDOWN

50	

Fewest (One-Point) PATs, Season

8	
12	
13	

Most (One-Point) PATs, Game

9vs Giants	11/27/66
8 vs Falcons	11/10/91
8 vs Yanks	10/31/48

Most (One-Point) PATs, Both Teams, Game

14 Redskins (9) vs Giants (5)	
-------------------------------	--

Most Two-Point Conversions, Season

3	
	Seven times (Last: 2015)

Most Two-Point Conversions, Game

2 vs Philadelphia	
2 vs Dallas	
2 vs San Francisco	

Most Two-Point Conversions, Both Teams, Game

2..... Multiple times (Last: vs Philadelphia, 11/17/13)

FIELD GOALS

Seasons Leading League, Field Goals	
8	Last: 1992
Most Consecutive Seasons Leading League, Field Goals	
2	1976-77
Most Field Goals Attempted, Season	
49*	
47	
43	

Fewest Field Goals Attempted, Season

5	
7	
7	

Most Field Goals Attempted, Game

7 vs	Oilers	
6 Mı	ultiple times (Last: vs Titans, 11/21/10)

Most Field Goal Attempts, Both Teams, Game

11* Redskins (6) vs Giants (5)	11/14/76
11* Redskins (6) vs Bears (5)	11/14/71
10 Redskins (7) vs Oilers (3)	

Most Field Goals, Season

33	
31	
31	

Fewest Field Goals, Season

01	935
0	932

Most Field Goals, Game

5 Multiple times	(Last: vs	Jets, 11/04/07)
------------------	-----------	-----------------

Most Field Goals, Both Teams, Game

9 Redskins (3) vs Cowboys (6)	
8 Redskins (3) vs Bills (5)	
8 Redskins (5) vs Bears (3)	11/14/71

Most Consecutive Games, Scoring Field Goals

20					
20	•	•	•	•	

SAFETIES

Most Safeties, Season	
3	
2 Multiple times	(Last: 2007)

Most Safeties, Game

1 Multiple times(Last: vs Panthers, 11/22/15)

Most Safeties Allowed, Game

2 vs	s Giants	11/05/61

FIRST DOWNS

Seasons Leading League, First Downs	
1	999

Most First Downs, Season	
353	
341	
339	

Fewest First Downs, Season

95	
112	
133	

Most First Downs, Game 39*	1/26/89 10/17/83 11/26/67
35 vs Bears (9 rush/22 pass/4 pen) 33 vs Packers (12 rush/21 pass) 33 vs Browns (9 rush/22 pass/2 pen) 33 vs Browns (2 rush/1 pass/1 pen) Fewest First Downs, Game 4 vs Browns (2 rush/1 pass/1 pen) Most First Downs, Both Teams, Game 57 57 Redskins (25) vs Cardinals (32) 56 Redskins (31) vs Cardinals (25)	1/26/89 10/17/83 11/26/67
 33 vs Packers (12 rush/21 pass)	10/17/83 11/26/67
 33 vs Browns (9 rush/22 pass/2 pen) Fewest First Downs, Game 4	11/26/67
Fewest First Downs, Game 4vs Browns (2 rush/1 pass/1 pen) Most First Downs, Both Teams, Game 57	
4 vs Browns (2 rush/1 pass/1 pen) Most First Downs, Both Teams, Game 57	
4vs Browns (2 rush/1 pass/1 pen) Most First Downs, Both Teams, Game 57Redskins (25) vs Cardinals (32) 56Redskins (31) vs Cardinals (25)	
Most First Downs, Both Teams, Game 57	$11/0^{7}/54$
57	
56 Redskins (31) vs Cardinals (25)	
56 Redskins (33) vs Packers (23)	
55 Redskins (25) vs Cowboys (30)	
Sewest First Downs, Both Teams, Game	
10	12/11/60
Aost First Downs, Rushing, Season	
165	
154	
147	
ewest First Downs, Rushing, Season	
55	
55	
59	
59	
fost First Downs, Rushing, Game 17vs Cowboys	12/20/12
17 vs Cowboys	
15vs Texans	
15vs Colts	
15	
ewest First Downs, Rushing, Game	
0 at Bills	
0 vs Giants	
0 vs Cowboys	09/06/81
0 vs Dolphins	
0 vs Saints	
1 Multiple times (Last: at Panth	ers, 11/22/15)
last First Dorres Ducking Bath Tooms Come	
fost First Downs, Rushing, Both Teams, Game 36*	12/02/51
31	
51 Reaskins (15) vs Lions (16)	
ewest First Downs, Rushing, Both Teams, Game (since 1991	.)
4 Redskins (1) at Cardinals (3)	
4 Redskins (2) vs Cowboys (2)	
5 Redskins (0) vs Bills (5)	
5 Redskins (3) vs Cowboys (2)	
5 Redskins (2) vs Eagles (3)	
fost First Downs, Passing, Season	
217	
204	
202	

Fewest First Downs, Passing, Season 49
49
64
04
Most First Downs, Passing, Game
25vs Lions
23 vs Titans
22 vs Bears
22 vs Browns
Fewest First Downs, Passing, Game
2 vs Cardinals
Most First Downs, Passing, Both Teams, Game
40 Redskins (17) vs Texans (23)
39
38 Redskins (21) vs Eagles (17) 12/26/15
38 Redskins (21) vs Packers (17)10/17/83
Fewest First Downs, Passing, Both Teams, Game (since 1991)
8
9 Redskins (7) vs Eagles (2) 11/25/11
10 Three times (Last: vs Bears, 10/17/04)
Mart Pinet Danne Dan 14a Casaar
Most First Downs, Penalty, Season 44
44
34
51
Fewest First Downs, Penalty, Season
4
6
7
Most First Downs, Penalty, Game
7
6 Multiple times (Last: vs. Eagles, 12/20/14)
Fewest First Downs, Penalty, Game
0 Multiple times (Last: at Eagles, 12/26/15)
Most First Downs, Penalty, Both Teams, Game
12
10 Redskins (6) vs Packers (4) 10/20/02
Fewest First Downs, Penalty, Both Teams, Game
0
0
NET YARDS GAINED RUSHING AND PASSING
Seasons Leading League, Net Yards Gained
1

Most Yards Gained, Season

6,253	
6,139	
6,131	

Fewest Yards Gained, Season

1,432	
2,038	
2,127	

Most Yards Gained, Game

676 vs Lions	11/04/90
625 vs Yanks	
602 vs Broncos	01/31/88

Fewest Yards Gained, Game

64 vs Browns	11/07/54
82 vs Giants	11/05/61
85 vs Steelers	12/16/56

Most Yards Gained, Both Teams, Game

1,045 Redskins (504) vs Cowboys (541)	09/12/99
1,031 Redskins (416) vs Cardinals (615)	11/10/96
1,027 Redskins (676) vs Lions (351)	11/04/90

Fewest Yards Gained, Both Teams, Game

154...... Redskins (103) vs Giants (51) 12/11/60

Most Consecutive Games, 400 or More Yards Gained (since 1940)

3	
3	
3	
3	

Most Consecutive Games, 300 or More Yards Gained (since 1950)

17......1987-88 (regular season games)

RUSHING - ATTEMPTS

Seasons Leading League, Rushing Attempts	
4	
Most Rushing Attempts, Season	
629	
609	
588	
Fewest Rushing Attempts, Season	
304	
315	
320	
Most Rushing Attempts, Game	
64 vs Rams	
62 vs Packers	
Most Rushing Attempts, Both Teams, Game	
99 Redskins (62) vs Packers (37)	
Fewest Rushing Attempts, Both Teams, Game	
36 Redskins (21) vs Lions (15)	

KUSHING - YARDS GAINED

Seasons Leading League, Yards Gained, Rushing

Most Yards Gained Rushing, Season

2,709	
2,625	
2,523	

Fewest Yards Gained Rushing, Season

904	1944
1,037	1965
1,069	1943

Most Yards Gained Rushing, Game

420 vs Giants	
352 vs Rams	
307 vs Falcons	

Fewest Yards Gained Rushing, Game

5 vs Bears	
10 vs Buccaneers	
14 2 Games (Last: at Panth	ners, 11/22/15)

Most Yards Gained Rushing, Both Teams, Game

558 Redskins (42	0) vs Giants (138)	
531 Redskins (25	5) vs Browns (276)	

Fewest Yards Gained Rushing, Both Teams, Game (since 1950)

64 Redskins (48) vs Bears (16)	10/25/64
65 Redskins (77) vs Eagles (-12)	
76 Redskins (18) vs Texans (58)	

RUSHING - AVERAGE GAIN

Highest Average Gain, Rushing, Season

5.2	
4.8	
4.8	

Lowest Average Gain, Rushing, Season

2.6	
2.7	
2.8	

RUSHING - TOUCHDOWNS

Seasons Leading League, Touchdowns, Rushing

4	5, 99

Most Touchdowns, Rushing, Season

30	
27	
23	
23	

Fewest Touchdowns, Rushing, Season

4	1977
4	1932
5 Multiple times(La	ıst: 1982)

Most Touchdowns, Rushing, Game

6 vs Steelers 1	0/14/34
5 vs Browns 1	0/13/91

Most Touchdowns, Rushing, Both Teams, Game 7 Redskins (2) at Bills (5) 11/03/96 7......Redskins (4) vs Giants (3).....11/27/66 PASSING - ATTEMPTS Seasons Leading League, Passing Attempts **Consecutive Seasons Leading League, Passing Attempts** Most Passes Attempted, Season Fewest Passes Attempted, Season Most Passes Attempted, Game 63..... vs Raiders (32)..... 10/29/89 60..... vs Giants (28) 11/23/97 Fewest Passes Attempted, Game 10.....vs Cowboys......10/03/71

Most Pass Attempts, Both Teams, Game

100	Redskins (40) vs 49ers (60)	11/17/86
	Redskins (49) vs Packers (46)	
95	Redskins (36) vs Cardinals (59)	11/10/96
94	Redskins (63) vs Raiders (31)	10/29/89

Most Consecutive Passes Attempted, No Interceptions (reg. season)

PASSING - COMPLETIONS

Seasons Leading League, Passing Completions
91937, 41, 43-45, 47-49, 67
Consecutive Seasons Leading League, Passing Completions
3
Most Passes Completed, Season
367
364
355
Fewest Passes Completed, Season
33
44
Most Passes Completed, Game
43 vs Lions
37 vs Cardinals12/16/84

Fewest Passes Completed, Game

0 vs	Giants	12/11/60

Most Passes Completed, Both Teams, Game				
68 Redskins (31) vs Eagles (37) 12/26/15				
66				
65				

Fewest Passes Completed, Both Teams, Game (since 1950)

6 Redskins (0) vs Giants (6)	
8 Redskins (5) at Steelers (3)	11/18/51
11 Redskins (3) vs Steelers (8)	

PASSING - YARDS GAINED

Seasons Leading League, Passing Yardage

	•	-							
8	 	 	1938,	40,	44,	47-48,	67,	74,	89

Most Consecutive Seasons Leading League, Passing Yardage

2	1947-48

Most Net Y	ds Gained, Passing, Season
4,349	
4,136	
4,047	

Fewest Net Yards Gained, Passing, Season

216	
459	
514	

Most Net Yards Gained, Passing, Game

501 vs Yanks	.10/31/48
482 vs Lions	.11/04/90
454 vs 49ers	.11/10/91

Fewest Yards Gained, Passing, Game

-32 vs Steelers	
-28 vs Steelers	12/07/58
-13 vs Steelers	10/18/59

Most Yards Gained, Passing, Both Teams, Game

871 Redskins (403) vs Texans (468)	09/19/10
849 Redskins (378) vs Vikings (471)	11/02/86
821 Redskins (316) vs Giants (505)	10/28/62

Fewest Yards Gained, Passing, Both Teams, Game (since 1950)

52 Redskins (0) vs Giants (52)	12/11/60
95 Redskins (50) at Steelers (45)	11/18/51
100 Redskins (23) vs Steelers (77)	10/18/59

PASSING - TIMES SACKED

Seasons Leading League, Fewest Times Sacked (since 1982)

Most Times Sacked, Season

61	1998
58	2014
52	1985
52	1977

Fewest Times Sacked, Season

9	
11	
17	

Most Times Sacked, Game

10 at Bills	10/30/11
9 vs Cardinals	11/19/78
9vs Cardinals	10/04/64

Most Times Sacked, Both Teams, Game

13 Redskins (10) vs Jaguars (3)	
13 Redskins (4) at Cardinals (9)	
13 Redskins (8) vs Chiefs (5)	09/18/83

PASSING - COMPLETION PCT

Seasons Leading League, Completion Percentage

Consecutive Seasons Leading League, Completion Percentage

Highest Completion	Percentage, Season	

Highest Completion Percentage, Season	
66.5 (547 atts/364 comp)	
65.8 (442 atts/291 comp)	
64.0 (253 atts/162 comp)	
Lowest Completion Percentage. Season	

Lowest Completion Percentage, Season

18.5 (92 atts/17 comp)	
25.4 (138 atts/35 comp)	
27.4 (175 atts/48 comp)	

PASSING - TOUCHDOWNS

Most Touchdown Passes, Season

33	
31	
30	

Fewest Touchdowns Passes, Season

1	
1	

Most Touchdowns Passes, Game

6 vs Falcons	11/10/91
6 vs Cardinals	11/23/47
6 vs Brooklyn	

Most Touchdowns Passes, Both Teams, Game

11 Redskins (4) vs Giants (7)	10/28/62
9 Redskins (5) vs Bears (4)	11/09/58
9 Redskins (3) vs Rams (6)	12/11/49

PASSING - HAD INTERCEPTED

Most Passes Had Intercepted, Season

35	35
34	63
32	54

Fewest Passes Had Intercepted, Season

6	
8	
9	

Most Passes Had Intercepted, Game

Most Passes Had Intercepted, Both Teams, Game

11	Redskins (7) vs Giants (4)	.12/08/63
11	Redskins (6) vs Pirates (5)	.12/01/35
11	Eagles (7) vs Redskins (4)	11/03/35

PUNTING

Seasons Leading League (Average Distance)

7, most recently	7	 	

Most Consecutive Seasons Leading League (Average Distance)

4	43
---	----

Most Punts, Season

113	
112	
103	
103	

Fewest Punts, Season (since 1940)

33	
45	
48	

Most Punts, Game

14 vs Eagles	
13 vs Giants	
12 vs Eagles	

Fewest Punts, Game

0	Many times		(Last: vs	Cardinals,	11/05/00)
---	------------	--	-----------	------------	-----------

Most Punts, Both Teams, Game

28 Redskins (14) vs Eagles (14)	11/05/39
---------------------------------	----------

Fewest Punts, Both Teams, Game

2 Redskins (1) vs Saints (1)	11/18/90
2 Redskins (1) vs Packers (1)	
2 Redskins (1) vs Eagles (1)	09/17/67

PUNTING - AVERAGE DISTANCE

Highest Average Distance, Punting, Season (since 1939)

)
46.9	
45.5	
45.4	

Lowest Average Distance, Punting, Season (since 1939)

34.5	
37.3	
37.5	

PUNT <u>RETURNS</u>

Seasons Leading League (Average Return)	
5	3, 76, 94-95
Most Consecutive Seasons Leading League (Average Return)	
2	1994-95
Aost Punt Returns, Season	
61	
57	
56	
Fewest Punt Returns, Season	
15	
22	
23	1996
Most Punt Returns, Game	
11vs Buccaneers	10/09/77
10 vs Saints	12/26/82
Most Punt Returns, Both Teams, Game	
16 Redskins (11) vs Buccaneers (5)	10/09/77
15 Redskins (10) vs Saints (5)	12/26/82
PUNT RETURNS - FAIR CATC	HES
Fewest Fair Catches, Season	
-	

2	
2	
4	
4	

Most Fair Catches, Season

28	
27	
24	

Most Fair Catches, Game

5 at Cardinals	
5 vs Steelers	
5 vs Cardinals	

PUNT RETURNS - YARDS GAINED

Most Yards, Punt Returns, Season

688	
675	
615	

Fewest Yards, Punt Returns, Season

45	 0
65	 0
119	 9

Most Yards, Punt Returns, Game

155 vs Rams	
146 vs Steelers	
142 vs Giants	

2015 WASHINGTON REDSKINS MEDIA GUIDE

Fewest Yards, Punt Returns, Game

-28* vs Cowboys	
-10 vs Bills	
-9 vs Eagles	11/10/68

Most Yards, Punt Returns, Both Teams, Game

177 Redskins (0) vs Chiefs (177)	
177 Redskins (55) vs Packers (122)	09/24/50

Fewest Yards, Punt Returns, Both Teams, Game (since 1941)

-9 Redskins (-9) vs Eagles (0)	11/15/10
-8 Redskins (-2) at Eagles (-6)	10/05/80
-8 Redskins (-8) vs Giants (0)	10/13/46

PUNT RETURNS - AVERAGE YARDS

Highest Average, Punt Returns, Season (since 1941)

15.0	
14.1	
13.3	

Lowest Average, Punt Returns, Season (since 1941)

1.7	
4.0	
4.3	

PUNT RETURNS - TOUCHDOWNS

Most Touchdowns, Punt Returns, Season

Most Touchdowns, Punt Returns, Game

Most Touchdowns, Punt Returns, Both Teams, Game

2* Redskins (1) vs Eagles (1) 11/09/52

KICKOFF RETURNS

Seasons Leading League (Average Return)

8*1942, 47, 62-63, 73-74, 81, 95

Most Consecutive Seasons Leading League (Average Return)

2	1962-63, 73	-74
---	-------------	-----

Most Kickoff Returns, Season

78	
74	
73	
73	
71	

Fewest Kickoff Returns, Season

23	
26	
29	
29	

Most Kickoff Returns, Game

9 vs Packers	10/17/83
8 Multiple times	12/08/13)

Most Kickoff Returns, Both Teams, Game

19* Redskins (7) vs Giants (12)
17 Redskins (9) vs Packers (8)

KICK RETURNS - YARDS GAINED

Most Yards, Kickoff Returns, Season

1,720	
1,718	
1,685	

Fewest Yards, Kickoff Returns, Season (since 1941)

580	
616	
628	

Most Yards, Kickoff Returns, Game

239 vs Giants	11/25/62
236 vs Browns	
236 vs Eagles	09/28/47

Most Yards, Kickoff Returns, Both Teams, Game

453	. Redskins (236) vs Eagles (217)	09/28/47
401	. Redskins (193) vs Packers (208)	10/17/83

KICK RETURNS - AVERAGE YARDS

Highest Average, Kickoff Returns, Season (since 1941)		
28.2 (61 returns/1720 yds)		
27.8 (23 returns/640 yds)		
26.8 (64 returns/1718 yds)		

Lowest Average, Kickoff Returns, Season (since 1941)

18.0 (62 returns/1113 yds)	
18.3 (74 returns/1355 yds)	
18.4 (37 returns/682 yds)	

KICK RETURNS - TOUCHDOWNS

Most Touchdowns, Kickoff Returns, Game

1 Multiple times (Last: at Panthers, 11/22/15)
--

Most Touchdowns, Kickoff Returns, Both Teams, Game

2 Redskins (1) vs Eagles (1)	
2 Redskins (1) vs Eagles (1)	

FUMBLES

Fewest Fumbles, Season	
13	
14	
15	

Most Fumbles, Season

36	
35	
35	

Most Fumbles, Game

8vs Raiders	
8 vs Pirates	11/14/37
7 vs Chargers	09/09/01

TEAM RECORDS

Most Fumbles, Both Teams, Game	
13 Redskins (4) vs Cardinals (9)	10/25/76
13 Redskins (6) vs Giants (7)	11/05/50
13 Redskins (8) vs Pirates (5)	11/14/37

FUMBLES LOST

Most Fumbles Lost, Season	
23	
21	
Fewest Fumbles Lost, Season	
6	
6	1000

Most Fumbles Lost, Game

5 vs Falcons	12/15/13
5 vs Oilers	10/30/88

FUMBLES RECOVERED

FUNIDLES NECUVENED	
Most Fumbles Recovered, Season, Own and Opponents'	
40 (own 18, opponents 22)	
35 (own 13, opponents 22)	
Fewest Fumbles Recovered, Season, Own and Opponents'	
12 (6 own, 6 opp)	
Most Fumbles Recovered, Game, Own and Opponents'	
10* vs Cardinals (2 own, 8 opp)	10/25/76
Fewest Own Fumbles Recovered, Season	
2	
Most Own Fumbles Recovered, Season	
26	
Fewest Opponents' Fumbles Recovered, Season (since 1945)	
5	
Most Opponents' Fumbles Recovered, Season	
26	
FUMBLES - TOUCHDOWN	
Most Touchdowns, Fumbles Recovered, Season, Own and Opp	onents'
3Five times	

Most Touchdowns, Fumbles Recovered, Game, Own and Opponents'

2 at Vikings	11/29/84
2 vs Chargers	09/16/73

TURNOVERS

Most Turnovers, Season	
46	
46	

Fewest Turnovers, Season	
14	2
16	2
17	6
Most Turnovers, Game	
10 vs Giants	3
10vs Giants12/04/30	8
9 vs Bears	0
Fewest Turnovers, Game	
0 Multiple times (Last: vs Eagles, 12/26/15)
Most Turnovers, Both Teams, Game	
15 Redskins (10) vs Giants (5) 12/08/6	3
Highest Turnover/Takeaway Ratio, Season	
+43	3
+22	9
+22	4
Lowest Turnover/Takeaway Ratio, Season	
-24	8
-22	

PENALTIES

Seasons Leading League, Fewest Penalties	
4	1954, 57-58, 85
Most Consecutive Seasons Leading League, Fewest Penalt	iec
2	
_	
Seasons Leading League, Most Penalties	
2	
Forward Domalition Concom	
Fewest Penalties, Season 40	1958
21	
21	
Most Penalties, Season	
124	
122	
120	
Fewest Penalties, Game	
0 Multiple times (last vs Pa	nthers, 11/16/03
Most Penalties, Game	
17 vs Giants	
17 vs Steelers	
16 vs Giants	
16 vs Eagles	
16vs Yanks	
Fewest Penalties, Both Teams, Game	
0	

TEAM RECORDS/DEFENSIVE RECORDS

Most Penalties, Both Teams, Game

32..... Redskins (17) vs Giants (15) 09/21/03

YARDS PENALIZED

Seasons Leading League, Fewest Yards Penalized

9.....1953-54, 56-58, 70, 85, 93, 97

Most Consecutive Seasons Leading League, Fewest Yards Penalized

2		1056 50
Э	 	

Fewest Yards Penalized, Season

166	
275	
321	

Most Yards Penalized, Season

1,130	
1,110	
1,047	

Fewest Yards Penalized, Game

0 Multiple times	(Last: vs Panthers, 11/16/03)
------------------	-------------------------------

Most Yards Penalized, Game

178 vs Giants	09/26/71
160 vs Steelers	
142 vs Giants	02/21/03

Most Yards Penalized, Both Teams, Game

226..... Redskins (142) vs Cardinals (124)..... 11/08/53

DEFENSIVE RECORDS

SCORING

1939
1932 1939 1934
1939
1934
9/30/91)
2013
2014
1954

Most Points Allowed, Game

73V	/s Bears	12/08/40
62v	vs Browns	
59v	<i>r</i> s Eagles	11/15/10

Most Points Allowed, One Half

45vs Eagles (1st))
45vs Bears (2nd))
42vs Bears (2nd))

Most Points Allowed, One Quarter

31vs Broncos (4th)	
31vs Bears (2nd)	
28vs Eagles (1st)	
28vs Chiefs (2nd)	
28vs Cardinals (2nd)	

Fewest Touchdowns Allowed, Season

10	934
11	932
11	942

Fewest Touchdowns Allowed, Game

0Multiple times	(Last: vs Eagles, 11/18/12)
-----------------	-----------------------------

Most Touchdowns Allowed, Season

59	2013
57	1954
53	2014

POINTS AFTER TOUCHDOWN

Fewest PATs Allowed, Season 12 12 14 14 1982 16 1945

Most PATs Allowed, Season

59	. 2013
54	. 1954
50	.2014

Most PATs Allowed, Game

8......Multiple times......(Last: vs Eagles, 11/15/10)

FIELD GOALS

Fewest Field Goals Allowed, Season

1	
2	
3	
3	
-	

Most Field Goals Allowed, Season

34	
31 Two times	

Most Field Goals Allowed, Game

6vs Cowboys	
5 Five times	(Last: vs Bills, 12/02/07)

FIRST DOWNS

Fewest First Downs Allowed, Season

79	
82	

DEFENSIVE RECORDS

Most First Downs Allowed, Season
358
340
Most First Downs Allowed, Game
34vs Patriots10/28/07
33vs Browns11/07/54
Fewest First Downs Allowed, Rushing, Season
47
52
Most First Downs Allowed, Rushing, Season
149
146
Most First Downs Allowed, Rushing, Game
25vs Eagles12/02/51
21vs Bills11/03/96
Fewest First Downs Allowed, Passing, Season
34
39
Most First Downs Allowed, Passing, Season
223
207
Most First Downs Allowed, Passing, Game
24vs Saints
24vs Eagles09/17/89
Fewest First Downs Allowed, Penalty, Season 3
3
3
3
3
3
3
3
3
3
3 1957 Most First Downs Allowed, Penalty, Season 1965 35 2014 Most First Downs Allowed, Penalty, Game 2014 Most First Downs Allowed, Penalty, Game 12/26/93 NET YARDS GAINED RUSHING AND PASSING Most Seasons Leading League, Fewest Yards Allowed 1935-37, 39, 46 Most Consecutive Seasons Leading League, Fewest Yards Allowed
3 1957 Most First Downs Allowed, Penalty, Season 1965 35 2014 Most First Downs Allowed, Penalty, Game 2014 Most First Downs Allowed, Penalty, Game 12/26/93 NET YARDS GAINED RUSHING AND PASSING Most Seasons Leading League, Fewest Yards Allowed 1935-37, 39, 46 Most Consecutive Seasons Leading League, Fewest Yards Allowed 1935-37 Fewest Yards Allowed, Season 1935-37
3
3 1957 Most First Downs Allowed, Penalty, Season 1965 35 2014 Most First Downs Allowed, Penalty, Game 2014 Most First Downs Allowed, Penalty, Game 12/26/93 NET YARDS GAINED RUSHING AND PASSING Most Seasons Leading League, Fewest Yards Allowed 5 1935-37, 39, 46 Most Consecutive Seasons Leading League, Fewest Yards Allowed 3* 1935-37 Fewest Yards Allowed, Season 1935-37 1,950 1943 Fewest Yards Allowed, Game 12/11/60 51 vs Giants (-1 rush/52 pass) 12/11/60 51 vs Giants (1 rush/50 pass) 09/27/42 Most Yards Allowed, Season 6,228 2010
3 1957 Most First Downs Allowed, Penalty, Season 1965 35 2014 Most First Downs Allowed, Penalty, Game 2014 Most First Downs Allowed, Penalty, Game 12/26/93 NET YARDS GAINED RUSHING AND PASSING Most Seasons Leading League, Fewest Yards Allowed 5 1935-37, 39, 46 Most Consecutive Seasons Leading League, Fewest Yards Allowed 3* 1935-37 Fewest Yards Allowed, Season 1943 Fewest Yards Allowed, Game 1943 51 1943 Fewest Yards Allowed, Game 12/11/60 51 09/27/42 Most Yards Allowed, Season 09/27/42 Most Yards Allowed, Season 2010 Fewest Yards Allowed, Season 2010
3 1957 Most First Downs Allowed, Penalty, Season 1965 35 2014 Most First Downs Allowed, Penalty, Game 2014 Most First Downs Allowed, Penalty, Game 12/26/93 NET YARDS GAINED RUSHING AND PASSING Most Seasons Leading League, Fewest Yards Allowed 5 1935-37, 39, 46 Most Consecutive Seasons Leading League, Fewest Yards Allowed 3* 1935-37 Fewest Yards Allowed, Season 1935-37 1,950 1943 Fewest Yards Allowed, Game 12/11/60 51 vs Giants (-1 rush/52 pass) 12/11/60 51 vs Giants (1 rush/50 pass) 09/27/42 Most Yards Allowed, Season 6,228 2010

RUSHING

KUSHING
Most Seasons Leading League, Fewest Yards Allowed
4
Most Consecutive Seasons Leading League, Fewest Yards Allowed
2
Fewest Yards Allowed, Rushing, Season
848
946
Fewest Yards Allowed, Rushing, Game
-29vs Rams10/11/42
-12vs Eagles10/29/61
Most Yards Allowed, Rushing, Season
2,536
2,524
Most Yards Allowed, Rushing, Game
382vs Bears
376vs Eagles11/21/48
Fewest Rushing Attempts Allowed, Season
247
329
Fewest Rushing Attempts Allowed, Game
6 10/29/33
9
<i>Just.</i> vo ocultavits, 12/25/05/
Most Rushing Attempts Allowed, Season
625
585
Most Rushing Attempts Allowed, Game
64
Fewest Touchdowns Allowed, Rushing, Season
3
3
Most Touchdowns Allowed, Rushing, Season
26
24Two times(Last: 1998)
Most Touchdowns Allowed, Rushing, Game
5
PASSING
Most Seasons Leading League, Fewest Yards Allowed
7 1939, 42, 45, 52-53, 80, 85
Most Consecutive Seasons Leading League, Fewest Yards Allowed
2
2
Fewest Yards Allowed, Passing, Season
682
002

2015 Washington Redskins Media Guide

928.....

DEFENSIVE RECORDS

Fewest Yards Allowed, Passing, Game
-12vs Cardinals11/21/80
-3vs Giants10/01/39
Most Yards Allowed, Passing, Season
4,511
4,187
Most Yards Allowed, Passing, Game
507vs Cardinals11/10/96
505vs Giants10/28/62
Fewest Touchdowns Allowed, Passing, Season
4
5
Most Touchdowns Allowed, Passing, Season 37
35
55
Most Touchdowns Allowed, Passing, Game
7vs Eagles10/17/54
7vs Giants10/28/62
Fewest Pass Attempts Allowed, Season
159
162
Fewest Pass Attempts Allowed, Game
1
8vs Cowboys
Most Pass Attempts Allowed, Season 636
602
Most Pass Attempts Allowed, Game
63vs Bears10/31/99
62vs Cowboys
Forward Pass Completions Allowed Season
Fewest Pass Completions Allowed, Season
45
62
Fewest Pass Completions Allowed, Game 0vs Eagles10/18/36
1
1
Most Pass Completions Allowed, Season
393
367
Most Pass Completions Allowed, Game
38vs Texans09/19/10
37 Five times

SACKS

Most Sacks, Season	
66	1984
55	
Fewest Sacks, Season	
18	1969
19	2006
Most Sacks, Game	
10vs Jaguars09	9/14/14
10at Buccaneers	
9vs Cardinals12	2/21/80
Most Opponents Yards Lost Attempting to Pass, Season	
529	1984
424	1987
424	1986
Most Opponents Yards Lost Attempting to Pass, Game	
99vs Buccaneers)/09/77
81vs Browns)/30/60
Fewest Opponents Yards Lost Attempting to Pass, Season	
95	2006
110	1956
INTERCEPTIONS BY	
Most Seasons Leading League, Interceptions	
3	, 71, 83
Most Passes Intercepted By, Season	
34	
34	
33	1980
Most Passes Intercepted By, Game	
7vs Eagles11	
6 vs Chargers 10	
)/31/83
6)/31/83
6 7	0/31/83 2006 2014
6 7 11)/31/83 2006 2014 2009
7)/31/83 2006 2014 2009
6 7 11 11)/31/83 2006 2014 2009
6 7 11 11 Most Consecutive Games, One or More Passes Intercepted By)/31/83 2006 2014 2009 1982
6 7 11 11)/31/83 2006 2014 2009 1982
6)/31/83 2006 2014 2009 1982
6 7 11 Most Consecutive Games, One or More Passes Intercepted By 36	0/31/83 2006 2014 2009 1982 962-65
6 7 11 11 Most Consecutive Games, One or More Passes Intercepted By 36 1 Most Yards Returning Interceptions, Season 598	0/31/83 2006 2014 2009 1982 962-65 1973
6 7 11 Most Consecutive Games, One or More Passes Intercepted By 36)/31/83 2006 2014 2009 1982 962-65 1973
67 77 1111 Most Consecutive Games, One or More Passes Intercepted By 36	0/31/83 2006 2014 2009 1982 962-65 1973
6 7 11 11 Most Consecutive Games, One or More Passes Intercepted By 36 1 Most Yards Returning Interceptions, Season 598 535 Most Yards Returning Interceptions, Game	0/31/83 2006 2014 2009 1982 962-65 1973 1965
 6	0/31/83 2006 2014 2009 1982 962-65 1973 1965
6 7 11 11 Most Consecutive Games, One or More Passes Intercepted By 36 1 Most Yards Returning Interceptions, Season 598 535 Most Yards Returning Interceptions, Game	0/31/83 2006 2014 2009 1982 962-65 1973 1965
 6	0/31/83 2006 2014 2009 1982 962-65 1973 1965

25.....

DEFENSIVE RECORDS

Most Yards Returning Interceptions, Both Teams, Game 11/08/42 206 Redskins (23) vs Cardinals (183) 11/08/42 Most Touchdowns, Returning Interceptions, Season 971 4 1984 4 1973 Most Touchdowns, Returning Interceptions, Game 2 2 vs Steelers 12/19/65 2 vs Steeders 12/19/65 2 vs Steeders 11/22/64 2 vs Steeders 10/31/48 Most Touchdowns, Returning Interceptions, Both Teams, Game 3 3 Redskins (0) vs Bears (3) 12/08/40 PUNT RETURNS Fewest Opponents Punt Returns, Season 65 2004 52 1980 Fewest Yards Allowed, Punt Returns, Season 1962 34 1972 1972 Most Yards Allowed, Punt Returns, Season 1972 10 1972 1972 Most Yards Allowed, Punt Returns, Season 1972 19 1972 1972 Highest Avg. Allowed, Punt Returns, Season 16.8								
206Redskins (23) vs Cardinals (183) 11/08/42 Most Touchdowns, Returning Interceptions, Season 1971 4								
206Redskins (23) vs Cardinals (183) 11/08/42 Most Touchdowns, Returning Interceptions, Season 1971 4	Mag	t Vanda Da	turning I.	stancontion	o Dot	h Toon	as Cama	
Most Touchdowns, Returning Interceptions, Season 1971 4 1984 4 1973 Most Touchdowns, Returning Interceptions, Game 12/19/65 2 vs Steelers 12/19/65 2 vs Cowboys 11/22/64 2 vs Cowboys 11/22/64 2 vs Yanks 10/31/48 Most Touchdowns, Returning Interceptions, Both Teams, Game 3 3 Redskins (0) vs Bears (3) 12/08/40 PUNT RETURNS Fewest Opponents Punt Returns, Season 7*	wios							
5		206	Reaskins	(23) vs Car	dinals	(183).		ŧΖ
5								
4 1984 4 1973 Most Touchdowns, Returning Interceptions, Game 12/19/65 2 vs Steelers 11/22/64 2 vs Yanks 10/31/48 Most Touchdowns, Returning Interceptions, Both Teams, Game 10/31/48 Most Touchdowns, Returning Interceptions, Both Teams, Game 12/08/40 PUNT RETURNS 12/08/40 Fewest Opponents Punt Returns, Season 1962 14 1973 Most Opponents Punt Returns, Season 2004 52 1980 Fewest Yards Allowed, Punt Returns, Season 1962 34 1962 39 1972 Most Yards Allowed, Punt Returns, Season 1972 Most Yards Allowed, Punt Returns, Season 1972 Lowest Avg. Allowed, Punt Returns, Season 1972 Highest Avg. Allowed, Punt Returns, Season 1972 Highest Avg. Allowed, Punt Returns, Season 2013 16.8 2013 Most Touchdowns Allowed, Punt Returns, Season 2013 3 2013 3 2013	Mos	t Touchdo	wns, Retu	rning Inter	rceptio	ons, Se	ason	
4 1973 Most Touchdowns, Returning Interceptions, Game 12/19/65 2 vs Cowboys 11/22/64 2 vs Yanks 10/31/48 Most Touchdowns, Returning Interceptions, Both Teams, Game 12/19/65 3 Redskins (0) vs Bears (3) 12/08/40 PUNT RETURNS Fewest Opponents Punt Returns, Season 7* 1962 14 1973 Most Opponents Punt Returns, Season 2004 52 1980 Fewest Yards Allowed, Punt Returns, Season 34 1962 39 1972 Most Yards Allowed, Punt Returns, Season 2004 655 2013 Lowest Avg. Allowed, Punt Returns, Season 1972 Highest Avg. Allowed, Punt Returns, Season 1972 Highest Avg. Allowed, Punt Returns, Season 1972 Highest Avg. Allowed, Punt Returns, Season 2013 16.8 2013 14.4 1946 Most Touchdowns Allowed, Punt Returns, Season 2013 3 1952		5						71
Most Touchdowns, Returning Interceptions, Game 2 vs Steelers 12/19/65 2 vs Cowboys 11/22/64 2 vs Yanks 10/31/48 Most Touchdowns, Returning Interceptions, Both Teams, Game 3 10/31/48 Most Touchdowns, Returning Interceptions, Both Teams, Game 3 12/08/40 PUNT RETURNS Fewest Opponents Punt Returns, Season 12/19/65 7*		4						34
2		4						73
2								
2	Mos	t Touchdo	wns Retu	rning Inter	rcentio	ons Ga	me	
2	10103				-			55
2vs Yanks 10/31/48 Most Touchdowns, Returning Interceptions, Both Teams, Game 3								
Most Touchdowns, Returning Interceptions, Both Teams, Game 3				<i>·</i>				
3		2	vs ranks.	•••••		•••••		ŧð
3								
PUNT RETURNS Fewest Opponents Punt Returns, Season 7* 1962 14 1973 Most Opponents Punt Returns, Season 2004 52 1980 Fewest Yards Allowed, Punt Returns, Season 34 39 1972 Most Yards Allowed, Punt Returns, Season 2004 655 2013 Lowest Avg. Allowed, Punt Returns, Season 1959 2.1 1972 Highest Avg. Allowed, Punt Returns, Season 1959 16.8 2013 14.4 1946 Most Touchdowns Allowed, Punt Returns, Season 2013 3 2013	Mos							
Fewest Opponents Punt Returns, Season 1962 14 1973 Most Opponents Punt Returns, Season 2004 52 1980 Fewest Yards Allowed, Punt Returns, Season 1962 34 1962 39 1972 Most Yards Allowed, Punt Returns, Season 2004 655 2013 Lowest Avg. Allowed, Punt Returns, Season 2013 19 19 2.1 1972 Highest Avg. Allowed, Punt Returns, Season 1972 16.8 2013 14.4 1946 Most Touchdowns Allowed, Punt Returns, Season 2013 3 2013 3 2013		3	Redskins	(0) vs Bears	s (3)	•••••		10
Fewest Opponents Punt Returns, Season 1962 14 1973 Most Opponents Punt Returns, Season 2004 52 1980 Fewest Yards Allowed, Punt Returns, Season 1962 34 1962 39 1972 Most Yards Allowed, Punt Returns, Season 2004 655 2013 Lowest Avg. Allowed, Punt Returns, Season 2013 19 19 2.1 1972 Highest Avg. Allowed, Punt Returns, Season 1972 16.8 2013 14.4 1946 Most Touchdowns Allowed, Punt Returns, Season 2013 3 2013 3 2013								
Fewest Opponents Punt Returns, Season 1962 14 1973 Most Opponents Punt Returns, Season 2004 52 1980 Fewest Yards Allowed, Punt Returns, Season 1962 34 1962 39 1972 Most Yards Allowed, Punt Returns, Season 2004 655 2013 Lowest Avg. Allowed, Punt Returns, Season 2013 19 19 2.1 1972 Highest Avg. Allowed, Punt Returns, Season 1972 16.8 2013 14.4 1946 Most Touchdowns Allowed, Punt Returns, Season 2013 3 2013 3 2013			D		D E'		NIC	
7* 1962 14 1973 Most Opponents Punt Returns, Season 2004 52 1980 Fewest Yards Allowed, Punt Returns, Season 34 34 1962 39 1972 Most Yards Allowed, Punt Returns, Season 2004 655 2013 Lowest Avg. Allowed, Punt Returns, Season 1972 19 19 2.1 1972 Highest Avg. Allowed, Punt Returns, Season 1972 16.8 2013 14.4 1946 Most Touchdowns Allowed, Punt Returns, Season 2013 3 2013 3 1952								
7* 1962 14 1973 Most Opponents Punt Returns, Season 2004 52 1980 Fewest Yards Allowed, Punt Returns, Season 34 34 1962 39 1972 Most Yards Allowed, Punt Returns, Season 2004 655 2013 Lowest Avg. Allowed, Punt Returns, Season 1972 19 19 2.1 1972 Highest Avg. Allowed, Punt Returns, Season 1972 16.8 2013 14.4 1946 Most Touchdowns Allowed, Punt Returns, Season 2013 3 2013 3 1952	Few	est Oppon	ents Punt	Returns, S	eason			
14 1973 Most Opponents Punt Returns, Season 2004 52 1980 Fewest Yards Allowed, Punt Returns, Season 1962 39 1972 Most Yards Allowed, Punt Returns, Season 2004 655 2013 Lowest Avg. Allowed, Punt Returns, Season 1959 1.9 1972 Highest Avg. Allowed, Punt Returns, Season 1959 16.8 2013 14.4 1946 Most Touchdowns Allowed, Punt Returns, Season 2013 3 2013 3 2013							196	52
Most Opponents Punt Returns, Season 2004 52 1980 Fewest Yards Allowed, Punt Returns, Season 1962 39 1972 Most Yards Allowed, Punt Returns, Season 2004 655 2013 Lowest Avg. Allowed, Punt Returns, Season 1959 2.1 1972 Highest Avg. Allowed, Punt Returns, Season 1959 16.8 2013 14.4 1946 Most Touchdowns Allowed, Punt Returns, Season 2013 3 2013 3 2013								
65 2004 52 1980 Fewest Yards Allowed, Punt Returns, Season 34 1962 39 1972 Most Yards Allowed, Punt Returns, Season 2004 655 2013 Lowest Avg. Allowed, Punt Returns, Season 1959 2.1 1972 Highest Avg. Allowed, Punt Returns, Season 1972 Highest Avg. Allowed, Punt Returns, Season 2013 14.4 1946 Most Touchdowns Allowed, Punt Returns, Season 2013 3 2013 3 2013		17	••••••			•••••		5
65 2004 52 1980 Fewest Yards Allowed, Punt Returns, Season 34 1962 39 1972 Most Yards Allowed, Punt Returns, Season 2004 655 2013 Lowest Avg. Allowed, Punt Returns, Season 1959 2.1 1972 Highest Avg. Allowed, Punt Returns, Season 1972 Highest Avg. Allowed, Punt Returns, Season 2013 14.4 1946 Most Touchdowns Allowed, Punt Returns, Season 2013 3 2013 3 2013	M							
52 1980 Fewest Yards Allowed, Punt Returns, Season 34 1962 39 1972 Most Yards Allowed, Punt Returns, Season 2004 655 2013 Lowest Avg. Allowed, Punt Returns, Season 1959 2.1 1972 Highest Avg. Allowed, Punt Returns, Season 1972 Highest Avg. Allowed, Punt Returns, Season 2013 14.4 1946 Most Touchdowns Allowed, Punt Returns, Season 2013 3 2013 3 2013	wios						200	
Fewest Yards Allowed, Punt Returns, Season 1962 39 1972 Most Yards Allowed, Punt Returns, Season 2004 655 2013 Lowest Avg. Allowed, Punt Returns, Season 1959 2.1 1972 Highest Avg. Allowed, Punt Returns, Season 1972 Highest Avg. Allowed, Punt Returns, Season 1972 16.8 2013 14.4 1946 Most Touchdowns Allowed, Punt Returns, Season 2013 3 2013 3 2013								
34		52				•••••		30
34								
39 1972 Most Yards Allowed, Punt Returns, Season 2004 655 2013 Lowest Avg. Allowed, Punt Returns, Season 1959 1.9 1972 Highest Avg. Allowed, Punt Returns, Season 1972 Highest Avg. Allowed, Punt Returns, Season 2013 14.4 1946 Most Touchdowns Allowed, Punt Returns, Season 2013 3 2013 3 1952	Few	est Yards A	Allowed, P	unt Return	1s, Sea	son		
Most Yards Allowed, Punt Returns, Season 2004 655 2013 Lowest Avg. Allowed, Punt Returns, Season 1959 2.1 1972 Highest Avg. Allowed, Punt Returns, Season 2013 16.8 2013 14.4 1946 Most Touchdowns Allowed, Punt Returns, Season 2013 3 2013 1952 1952		34						52
727 2004 655 2013 Lowest Avg. Allowed, Punt Returns, Season 1959 1.9 1972 Highest Avg. Allowed, Punt Returns, Season 1972 Highest Avg. Allowed, Punt Returns, Season 2013 14.4 1946 Most Touchdowns Allowed, Punt Returns, Season 2013 3 2013 1952 1952		39						72
727 2004 655 2013 Lowest Avg. Allowed, Punt Returns, Season 1959 1.9 1972 Highest Avg. Allowed, Punt Returns, Season 1972 Highest Avg. Allowed, Punt Returns, Season 2013 14.4 1946 Most Touchdowns Allowed, Punt Returns, Season 2013 3 2013 1952 1952								
727 2004 655 2013 Lowest Avg. Allowed, Punt Returns, Season 1959 1.9 1972 Highest Avg. Allowed, Punt Returns, Season 1972 Highest Avg. Allowed, Punt Returns, Season 2013 14.4 1946 Most Touchdowns Allowed, Punt Returns, Season 2013 3 2013 1952 1952	Mos	t Yards Al	lowed Pu	nt Returns	Seaso	n		
655 2013 Lowest Avg. Allowed, Punt Returns, Season 1959 2.1 1972 Highest Avg. Allowed, Punt Returns, Season 2013 16.8 2013 14.4 1946 Most Touchdowns Allowed, Punt Returns, Season 2013 3 2013 3 1952	11100						200	14
Lowest Avg. Allowed, Punt Returns, Season 1.9 1959 2.1 1972 Highest Avg. Allowed, Punt Returns, Season 2013 14.4 1946 Most Touchdowns Allowed, Punt Returns, Season 2013 3 2013 3 1952								
1.9 1959 2.1 1972 Highest Avg. Allowed, Punt Returns, Season 2013 16.8 2013 14.4 1946 Most Touchdowns Allowed, Punt Returns, Season 2013 3 2013 3 1952		033	•••••	•••••	•••••	•••••		15
1.9 1959 2.1 1972 Highest Avg. Allowed, Punt Returns, Season 2013 16.8 2013 14.4 1946 Most Touchdowns Allowed, Punt Returns, Season 2013 3 2013 3 1952					0			
2.1 1972 Highest Avg. Allowed, Punt Returns, Season 2013 16.8 2013 14.4 1946 Most Touchdowns Allowed, Punt Returns, Season 2013 3 2013 3 1952	Low	-						
Highest Avg. Allowed, Punt Returns, Season 2013 16.8 2013 14.4 1946 Most Touchdowns Allowed, Punt Returns, Season 2013 3 2013 3 1952		1.9				•••••		59
16.8		2.1				•••••		72
16.8								
16.8	Higl	nest Avg. A	Allowed, P	unt Return	ıs, Sea	son		
14.4 1946 Most Touchdowns Allowed, Punt Returns, Season 2013 3 2013 3 1952	2	-						13
Most Touchdowns Allowed, Punt Returns, Season 3								
3								
3	Maa	t Touchdo	whe Aller	ad Dunt D	otur	s Saaa	0.11	
3	IVIUS							12
2								
		2	Multiple	times		•••••	(Last: 200	8)

KICKOFF RETURNS

Fewest Opponents Kickoff Returns, Season (since 1940)
26	
28	
Most Opponents Kickoff Returns, Season (siz	nce 1940)
91	
77	
Fewest Yards Allowed, Kickoff Returns, Seas	on (since 1940)
566	
625	

Most Yards Allowed, Kickoff Returns, Season (s	ince 1940)
1,772	
1,772	
Lowest Average Allowed, Kickoff Returns, Seaso	on (since 1940)
16.3	
16.8	
Highest Average Allowed, Kickoff Returns, Seas	on
28.2	
27.7	

Most Touchdowns Allowed, Kickoff Returns, Season

FUMBLES

	ients' Fumbles, Season	
46		
42		
ewest Opp	onents' Fumbles, Season	
9		
9		
Most Oppor	ents' Fumbles, Game	
9	vs Cardinals	
Most Oppor	ents' Fumbles Recovered, Season	L
27		
Aost Oppor	ents' Fumbles Recovered, Game	
8	vs Cardinals	
Fewest Opp	onents' Fumbles Recovered, Seaso	on
5		
	Four times	(7

Most Touchdown Returns, Fumbles Recovered, Game

2Two times(Last: vs Vikings, 11/29/84)

TURNOVERS

Fewest Opponents Turnovers, Season	
12	
18	
Most Opponents Turnovers, Season	
Most Opponents Turnovers, Season 61	

Most Opponent Turnovers, Game

10vs Cardinals (9 ints/1 fum)	10/25/76
3vs Chargers (6 ints/2 fum)	10/31/83

*Asterisks indicate NFL records

SERVICE

Most Seasons

20Darrell Green	
16 Monte Coleman	
16Sammy Baugh	

Most Games Played, Career

295 Darrell Green	
215 Monte Coleman	
205Art Monk	

Most Consecutive Games Played, Career

196	.Len Hauss	.1964-77
170	. Mark Moseley	.1974-86
163	. Joe Theismann	.1974-85

Most Consecutive Games Started, Career

SCORING

Most Seasons Leading League, Scoring

1Chip Lohmiller	1991
1Mark Moseley	
1Sam Baker	
1Andy Farkas	

Most Seasons Leading Team (all consecutive)

12 Mark Moseley	
7Chip Lohmiller	
5Curt Knight	

POINTS

Most Points, Career

1,206 Mark Moseley	
787 Chip Lohmiller	
540 Charley Taylor	

Most Points, Season

161 Mark Moseley	
149 Chip Lohmiller	
144John Riggins	

Most Points, No Touchdowns, Season

161 Mark Moseley	
149 Chip Lohmiller	1991
131 Chip Lohmiller	

Most Seasons, 100 or More Points

4Chip Lohmiller	
3Mark Moseley	
2Graham Gano	
2Shaun Suisham	
2Brett Conway	
2Curt Knight	

Most Points, Rookie Season

118Scott Blanton	1996
105 Charlie Gogolak	
97Chip Lohmiller	

Most Points, Game

24Larry Brown vs Eagles (4 TDs)	12/16/73
24Dick James vs Cowboys (4 TDs)	12/17/61
20 Andy Farkas vs Rams (3 TDs, 2 PATs)	09/25/38

Most Consecutive Games Scoring

92 Chip Lohmiller	988-93
91	
70	974-78

TOUCHDOWNS

Most Seasons Leading League, Touchdowns

1Stephen Davis	
1Terry Allen	
1George Rogers	
1John Riggins	
1Larry Brown	
1Richard Todd	1940
1Cliff Battles	1937

Most Seasons Leading Team

5Clinton Portis	
5John Riggins	1979, 1981, 83-85
5Hugh Taylor	
4Stephen Davis	
4Gary Clark	
4Larry Brown	
4Charley Taylor	
4Bobby Mitchell	
4Andy Farkas	

Most Consecutive Seasons Leading Team

5Clinton Portis	
4Stephen Davis	
4Larry Brown	
4Charley Taylor	
4Bobby Mitchell	

Most Touchdowns, Career

90Charley Taylor	
85John Riggins	
65Art Monk	

Most Touchdowns, Season

24John Riggins	
21 Terry Allen	
18George Rogers	

Most Touchdowns, Rookie, Season

13Alfred Morris	2012
10Charley Taylor	
8Skip Hicks	
8Charlie Brown	1982

Most Touchdowns, Game

4Larry Brown vs Eagles	12/16/73
4Dick James vs Cowboys	12/17/61
3Multiple times (Last: Darrel Young v	vs Chargers, 11/3/13)

Most Consecutive Games Scoring Touchdowns

13George Rogers	
13John Riggins	

POINTS AFTER TOUCHDOWN

Most Seasons Leading League, PATs

1Chip Lohmiller	
1Mark Moseley	
1Riley Smith	

Most (Kicking) PATs Attempted, Career

442 Mark Moseley	
267 Chip Lohmiller	
176Curt Knight	

Most (Kicking) PATs Attempted, Season

63 Mark Moseley	
56Chip Lohmiller	
51 Mark Moseley	

Most (Kicking) PATs Attempted, Game

10*Charlie Gogolak vs Giants11/27/6	6
-------------------------------------	---

Most (One-Point) PATs, Career

417 Mark Moseley	
262 Chip Lohmiller	
172Curt Knight	

Most (One-Point) PATs, Season

62	Mark Moseley	
	Chip Lohmiller	
49	Brett Conway	

Most (One-Point) PATs, Game

9*Charlie Gogolak vs Giants	11/27/66
8Chip Lohmiller vs Falcons	11/10/91
8Dick Poillon vs Yanks	10/31/48

Most Consecutive (Kicking) PATs

Highest (Kicking) PAT Percentage, Career (min. 200 PATs)

-	98.1Chip L	ohmiller (262-267)	
	94.6 Mark N	/loseley (417-441)	

Most (Kicking) PATs, No Misses, Season

56 Chip Lohmiller	
41Chip Lohmiller	
41Chip Lohmiller	

Most (Kicking) PATs, No Misses, Game

8Chip Lohmiller vs Falcons	11/10/91
7Nick Novak vs 49ers	10/23/05
7 Mark Moseley vs Giants	09/28/75

Most Two-Point Conversions, Career

3Chris Cooley	
2Jamison Crowder	
2Darnerien McCants	
2Stephen Davis	

Most Two-Point Conversions, Season

2Jamison Crowder	
2Darnierian McCants	

Most Two-Point Conversions, Game

1.....Multiple times....(Last: Jamison Crowder vs Eagles, 12/26/15)

FIELD GOALS

Most Seasons Leading League
4
Most Consecutive Seasons Leading League
2Chip Lohmiller
2Mark Moseley
,
Most Seasons Leading Team (all consecutive)
12
7Chip Lohmiller
5Curt Knight1969-73
Most Field Goals Attempted, Career
397 Mark Moseley
245
175Curt Knight
Most Field Goals Attempted, Season
49*Curt Knight
47
43Chip Lohmiller1991
Most Field Goals Attempted, Game
7Curt Knight vs Oilers10/10/71
6Graham Gano vs Titans11/21/10
6Brett Conway vs Giants11/21/99
6Chip Lohmiller vs Eagles12/22/91
6Chip Lohmiller vs Eagles10/21/90
6Mark Moseley vs Saints10/26/80
6Curt Knight vs Bears11/14/71
Most Field Goals, Career
263
175
101 Curt Knight
Most Field Goals, Season
33
31
31
Most Field Goals, Rookie, Season
26
22Charlie Gogolak
19
17 min Chip Domininer 1900

Most Field Goals, Game

5Shaun Suisham vs Jets	11/04/07
5Chip Lohmiller vs Vikings	10/25/92
5Chip Lohmiller vs Eagles	12/22/91
5Chip Lohmiller vs Bills	12/30/90
5Mark Moseley vs Saints	10/26/80
5Curt Knight vs Colts	
5Curt Knight vs Bears	11/14/71
5Curt Knight vs Oilers	
0	

Most Field Goals, One Quarter

4*Curt Knight vs Giants (2nd)11/15/7	0
--------------------------------------	---

Most Consecutive Games Scoring Field Goals

28Chip Lohmiller	1988-90
15 Mark Moseley	1976-77

Most Consecutive Field Goals

23 Mark Mosele	y1981-82
18Kai Forbath	
17Kai Forbath	

Most Consecutive Field Goals Made to Start a Career

|--|

Longest Field Goal

59 Graham Gano vs. 49ers	11/06/11
57Steve Cox vs Seahawks	09/28/86
56Chip Lohmiller vs Colts	12/22/90

Highest Field Goal Percentage, Career (min. 100 FGA)

80.2 Shaun Suisham (81/101)	
71.4 Chip Lohmiller (175/245)	
66.2 Mark Moseley (263/397)	

Highest Field Goal Percentage, Season (min. 20 FGA)

95.2 Mark Moseley (20/21)	
88.9Kai Forbath (24/27)	
88.5Dustin Hopkins (23/26)	

Most Field Goals, No Misses, Game

5Shaun Suisham vs Jets	11/04/07
5Chip Lohmiller vs Vikings	10/25/92
5Chip Lohmiller vs Bills	12/30/90

Most Field Goals, 50 or More Yards, Career

12 Mark Moseley	r
9Chip Lohmille	er
5Brett Conway	

Most Field Goals, 50 or More Yards, Season

4 Graham Gano	
4 Mark Moseley	
3Brett Conway	
3Chip Lohmiller	

Most Field Goals, 50 or More Yards, Game

2.....Four times (Last: Brett Conway, vs Bears, 10/31/99)

SAFETIES

- Most Safeties, Career
 1......Multiple players......(Last: Houston Bates)
- Most Safeties, Season 1......Multiple players......(Last: Houston Bates, 2015)

Most Safeties, Game

1.....Multiple players.. (Last: Houston Bates at Panthers, 11/22/15)

RUSHING - ATTEMPTS

Most Seasons Leading Team, Attempts	1060 7
6Larry Brown	
5Clinton Portis	
5John Riggins	
Most Consecutive Seasons Leading Team, At	ttempts
6Larry Brown	
4Stephen Davis	
4Dan Bosseler	
Most Attempts, Career	
1,988 John Riggins	
1,667 Clinton Portis	
1,530 Larry Brown	
Most Attempts, Season	
375John Riggins	
356 Stephen Davis	
352 Clinton Portis	
Most Attempts, Rookie, Season	
335Alfred Morris	
235Mike Thomas	
233Reggie Brooks	
Most Attempts, Game	
45*Jamie Morris vs Bengals	
39Earnest Byner vs Patriots	
38Stephen Davis vs Cardinals	
38Jamie Morris vs Eagles	

RUSHING - YARDS GAINED

Most Seasons Leading League, Yards Gained, Rushing

1Larry Brown	1970
1Cliff Battles	
1Jim Musick	
1Cliff Battles	1932

Most Yards Gained, Rushing, Career

7,472 John Riggins	
6,824 Clinton Portis	
5,875 Larry Brown	
5,790 Stephen Davis	

Most Seasons, 1,000 or More Yards Rushing

4Clinton Portis	
4John Riggins	
3Alfred Morris	
3Stephen Davis	

Most Consecutive Seasons, 1,000 or More Yards Rushing

3Alfred Morris	
3Stephen Davis	
2Clinton Portis	
2Clinton Portis	
2Terry Allen	
2Earnest Byner	
2George Rogers	
2John Riggins	
2John Riggins	

Most Yards Gained, Rushing, Season

1,613 Alfred Morris	12
1,516 Clinton Portis	05
1,487 Clinton Portis	08

Most Yards Gained, Rushing, Rookie, Season

1,613 Alfred Morris	
1,063 Reggie Brooks	
919 Mike Thomas	

Most Yards Gained, Rushing, Game

221Gerald Riggs vs Eagles	
215 Cliff Battles vs Giants	
206 George Rogers vs Cardinals	
204 Timmy Smith vs Broncos	01/31/88

Most Games, 200 or More Yards Rushing, Career (Regular Season)

1Alfred Morris	2012-14
1Gerald Riggs	1989-91
1George Rogers	1985-87
1Cliff Battles	1932-37

Most Games, 200 or More Yards Rushing, Season

1Alfred Morris	2012
1Gerald Riggs	1989
1George Rogers	1985
1Cliff Battles	1933

Most Games, 100 or More Yards Rushing, Career (Regular Season)

26 Clinton Portis	
19John Riggins	
19Larry Brown	
18Stephen Davis	

Most Games, 100 or More Yards Rushing, Season

9	Clinton Portis	2005
7	Alfred Morris	
7	Rob Goode	

Most Consecutive Games, 100 or More Yards Rushing

5Clinton Portis	
5Ladell Betts	
5Clinton Portis	
5Rob Goode	

Longest Run From Scrimmage

0	0	
88	Billy Wells vs Cardinals	
85	Reggie Brooks vs Eagles	
80	Rob Goode vs Packers	

RUSHING - AVERAGE GAIN

Highest Average Gain, Rushing, Career (min. 750 att.)

4.36 Alfred Morris (1,059-4,613)	
4.19Stephen Davis (1,383-5,790)	
4.18 Cliff Battles (839-3,511)	

Highest Average Gain, Rushing, Season (min. 100 att.)

6.79 Robert Griffin III (120-815)	
5.42 Frank Atkins (147-797)	
5.41Don Bosseler (119-644)	

Highest Average Gain, Rushing, Game (min. 10 att.)

,	0 ,	0,		,	
	11.9Stephen	Davis (12-143)	vs Bears		.10/31/99
	10.6 Robert G	Griffin III (13-1	38) vs Viking	s	.10/14/12
	10.5 Johnny (Olszewski (18-1	.90) vs Brown	IS	.11/15/59

RUSHING - TOUCHDOWNS

Most Seasons Leading League, Touchdowns, Rushing

1Stephen Davis	1999
1Terry Allen	
1George Rogers	
1John Riggins	
1Rob Goode	1951
1Andy Farkas	
1Cliff Battles	

Most Seasons Leading Team, Touchdowns, Rushing

7John Riggins	
5Clinton Portis	
4Stephen Davis	
4Larry Brown	

Most Consecutive Seasons Leading Team, Touchdowns, Rushing

	0	,	-	0
5Clinton Portis			 	2004-08
5John Riggins			 	
4Stephen Davis			 	
4 Larry Brown			 	

Most Touchdowns, Rushing, Career

79John Riggins	
46Clinton Portis	
45Stephen Davis	
37 Terry Allen	

Most Touchdowns, Rushing, Season

24John Riggins	1983
21Terry Allen	
18George Rogers	1986

Most Touchdowns, Rushing, Rookie, Season

13Alfred Morris	2012
8Skip Hicks	
7Don Bosseler	

Most Touchdowns, Rushing, Game

st Touchdowns, Rusning, Game	
3Darrel Young vs Chargers11/03/13	
3Roy Helu, Jr. vs Bears10/20/13	
3Alfred Morris vs Cowboys12/30/12	
3Clinton Portis vs 49ers10/23/05	
3Stephen Davis vs Rams11/24/02	
3Stephen Davis vs Jets	
3Stephen Davis vs Giants	
3Skip Hicks vs Eagles11/15/98	
3Terry Allen vs Colts10/27/96	
3Terry Allen vs Giants	
3Gerald Riggs vs Bengals09/22/91	
3Earnest Byner vs Dolphins12/02/90	
3John Riggins vs Lions10/13/85	
3Otis Wonsley vs Lions11/11/84	
3John Riggins vs Rams01/01/84	
3Reggie Evans vs Lions10/23/83	
3John Riggins vs Cardinals10/09/83	
3Ray McDonald vs Saints09/24/67	
3Dick James vs Cowboys12/17/61	
3Don Bosseler vs Eagles12/08/57	
3Andy Farkas vs Bears12/19/43	
3Andy Farkas vs Dodgers11/12/39	
3Andy Farkas vs Rams	
3Cliff Battles vs Giants10/17/37	

Most Consecutive Games Rushing for Touchdowns

13George Rogers	
13John Riggins	
10Terry Allen	

PASSING - PASSER RATING

Most Seasons Leading League, Passer Rating

6*Sammy Baugh	1937, 40, 43, 45, 47, 49
2Sonny Jurgensen	

Most Seasons Leading Team, Passer Rating

14Sammy Baugh	
8Joe Theismann	
8Sonny Jurgensen	

Most Consecutive Seasons Leading Team, Passer Rating

8Joe Theismann	1978-85
7Sonny Jurgensen	1964-70
7Sammy Baugh	1945-51
7Sammy Baugh	1937-43

Highest Passer Rating, Career (min. 1500 att.)

85.0 Sonny Jurgensen	1964-74
82.3 Jason Campbell	2005-09
80.2 Mark Rypien	1987-93
77.4 Joe Theismann	1974-85

Highest Passer Rating, Season (min. 150 att.)

109.9 Sammy Baugh	
102.4 Robert Griffin III	
97.9 Mark Rypien	

Highest Passer Rating, Rookie, Season (min. 150 att.)

102.4*Robert Griffin III	2012
76.5Jason Campbell	
71.8 Patrick Ramsey	

PASSING - ATTEMPTS

Most Seasons Leading League, Attempts, Passing	
4Sammy Baugh	
3Sonny Jurgensen	

Most Consecutive Seasons Leading League, Attempts, Passing

2Sonny	Jurgensen	
2Samm	y Baugh	

Most Passes Attempted, Career

3,602 Joe Theismann	
3,155 Sonny Jurgensen	
2,995 Sammy Baugh	

Most Passes Attempted, Season

541Jay Schroeder	
528 Kirk Cousins	
519Brad Johnson	

Most Passes Attempted, Rookie, Season

393Robert Griffin III	
375Norm Snead	
265Heath Shuler	

Most Passes Attempted, Game

58Jay Schroeder vs 49ers	12/01/85
54Jason Campbell vs Cowboys	11/18/07
54Trent Green vs Cardinals	11/22/98
54 Mark Rypien vs Cowboys	11/22/90

PASSING - COMPLETIONS

Most Seasons Leading League, Completions
5Sammy Baugh
4 Sonny Jurgensen 1961, 66-67, 69
Most Consecutive Seasons Leading League, Completions
2Sonny Jurgensen1966-67
2Sammy Baugh1947-48
Most Seasons Leading Team, Completions
13
8Joe Theismann1978-85
7Billy Kilmer
7Sonny Jurgensen1964-70
Most Consecutive Seasons Leading Team, Completions
8Joe Theismann1978-85
7Billy Kilmer1971-77
7Sonny Jurgensen1964-70
7Sammy Baugh1945-51
Most Passes Completed, Career
2,044 Joe Theismann
1,831 Sonny Jurgensen
1,693 Sammy Baugh

Most Passes Completed, Season

367Kirk Cousins	2015
327 Jason Campbell	2009
316Brad Johnson	1999

Most Passes Completed, Rookie, Season

258 Robert Griffin III	
172Norm Snead	
120Heath Shuler	

Most Passes Completed, Game

33 Kirk Cousins vs Buccaneers	10/25/15
33Jason Campbell vs Cowboys	11/18/07
324 Players(Last: Robert Griffin III vs L	ions, 9/22/13)

Most Consecutive Passes Completed

22 Mark Brunell vs Texans	
---------------------------	--

PASSING - COMPLETION PCT

Most Seasons Leading League		
7Sammy Baugh	1940	, 42-43, 45, 47-49

Most Consecutive Seasons Leading League	
3Sammy Baugh	1947-49

Highest Completion Percentage, Career (min. 1,500 att.)

61.2 Jason Campbell	
58.2Sonny Jurgensen	
56.7 Joe Theismann	
56.5	

Highest Completion Percentage, Season (min. 150 att.)

70.33 Sammy Baugh (128-182)1945
69.70 Kirk Cousins (336-482)	
68.69 Robert Griffin (147-214)2014

Highest Completion Percentage, Rookie, Season

65.7 Robert Griffin III	2012
53.1Jason Campbell	2007
51.5 Patrick Ramsey	2002

Highest Completion Percentage, Game (min. 20 att.)

```
88.9 ...... Mark Brunell vs Texans (24-27) ......09/24/06
```

PASSING - YARDS GAINED

Most Seasons Leading League, Yards Gained, Passing

4Sammy Baugh	
3Sonny Jurgensen	

Most Consecutive Seasons Leading League, Yards Gained, Passing

	· ·	•	e e
2Sonny Jurgensen			

Most Seasons Leading Team, Yards Gained, Passing

0	
13Sammy Baugh	
8Joe Theismann	
7Billy Kilmer	
7Sonny Jurgensen	

25,206 Joe Theismann	1974-85
22,585 Sonny Jurgensen	1964-74
21,886 Sammy Baugh	1937-52
Most Seasons, 3,000 or More Yards Passing	
3	1989 91-92
3Joe Theismann	
3Sonny Jurgensen	
5	1900-07, 09
Most Yards Gained, Passing, Season	
4,109 Jay Schroeder	1986
4,005 Brad Johnson	
3,990 Kirk Cousins	2015
Most Yards Gained, Passing, Rookie, Season	
3,200 Robert Griffin III	
2,337 Norm Snead	
1,658 Heath Shuler	
Most Yards Gained, Passing, Game	
471 Brad Johnson vs 49ers	
446	
442 Mark Rypien vs Falcons	11/10/91
Most Games, 400 or More Passing Yards, Career	
2 Mark Rypien	1988-93
2Sonny Jurgensen	1964-74
Most Games, 400 or More Passing Yards, Season	
1Multiple times(Last: Kirk	Cousins, 2014)
Most Games, 300 or More Yards Passing, Career	
15Sonny Jurgensen	
14Joe Theismann	
11Kirk Cousins	
Mark Campan 200 an Mana Vanda Darahan Carana	
Most Games, 300 or More Yards Passing, Season	2015
7Kirk Cousins	
5 Mark Rypien	
5Jay Schroeder	
5Sonny Jurgensen	1967
Most Consecutive Games, 300 or More Yards Passing, Seaso	n
3Kirk Cousins	
3Robert Griffin III	2013
3Sonny Jurgensen	1967
Longest Pass Completion (all TDs)	
99*Sonny Jurgensen (to Allen) vs Bears	09/15/69
99*	
	09/15/62
00* Example Filcho als (to Fowlers) ve Stanlage	
99*Frank Filchock (to Farkas) vs Steelers	
	10/15/39
99*Frank Filchock (to Farkas) vs Steelers PASSING - AVERAGE GA Most Seasons Leading League, Average Gain, Passing	10/15/39

Most Yards Gained, Passing, Career

3	Sammy Baugh	
Highest Ave	erage Gain, Career (1,500 att	.)
7 3 1	Sammy Baugh	1037 52

7.51Sainny Daugh	
7.22 Mark Rypien	
7.16Sonny Jurgensen	

Highest Average Gain, Season (150 att.)

9.17 Sammy Baugh	
8.47 Mark Rypien	

Highest Average Gain, Rookie, Season

8.14	Robert Griffin III	2012
7.22	Al Dorow	1954

Highest Average Gain, Game (20 att.)

18.58*......Sammy Baugh vs Yanks (24 att-446 yds).....10/31/48

PASSING - TOUCHDOWNS

rassing - Iuuun	DOWINS
Most Seasons Leading League, Touchdowns, Pas	sing
2Sammy Baugh	
2Frank Filchock	
Most Seasons Leading Team	
13Sammy Baugh	
8Joe Theismann	
8Sonny Jurgensen	
Most Consecutive Seasons Leading Team	1050.05
8Joe Theismann	
7Sonny Jurgensen	
7Sammy Baugh	
Most Touchdown Passes, Career	
187Sammy Baugh	
179Sonny Jurgensen	
160 Joe Theismann	
Most Touchdown Passes, Season	
31Sonny Jurgensen	
29Joe Theismann	
28Mark Rypien	
28Sonny Jurgensen	
Most Touchdown Passes, Rookie, Season	
20Robert Griffin III.	
14Eddie LeBaron	
11Norm Snead	
Most Touchdown Passes, Game	11/10/01
6 Mark Rypien vs Falcons	
6Sammy Baugh vs Cardinals	
6Sammy Baugh vs Dodgers	10/31/43
Most Games, Four or More Touchdown Passes, O	Career
9Sonny Jurgensen	
5 Mark Rypien	
Most Games, Four or More Touchdown Passes, S	
3Kirk Cousins	
3Sonny Jurgensen	
Most Consecutive Games, Touchdown Passes	
23Sonny Jurgensen	
15Kirk Cousins	
15Joe Theismann	
,,	

PASSING - HAD INTERCEPTED

PASSING - HAD INTER	KCEPTED
Most Consecutive Passes Attempted, No Intercepti	
271Jason Campbell	
162Joe Theismann	
146Brad Johnson	
Most Passes Had Intercepted, Career	
203 Sammy Baugh	
138 Joe Theismann	
116Sonny Jurgensen	
Most Passes Had Intercepted, Season	
27Norm Snead	
23Sammy Baugh	
22Jay Schroeder	
22Norm Snead	
22Norm Snead	
Most Passes Had Intercepted, Game	
6Jay Schroeder vs Giants	
6Sammy Baugh vs Giants	
onning Daugh to Charles manning	
Most Attempts, No Interceptions, Game	00/05/00
50Doug Williams vs Giants	
Most Seasons Leading League, Lowest Percentage,	
Passes Had Intercepted	
5*Sammy Baugh	
Lowest Percentage, Passes Had Intercepted, Career	r (min. 1,000 att.)
2.2Robert Griffin III	
2.3Jason Campbell	
3.4Mark Rypien	
Lowest Percentage, Passes Had Intercepted, Season	n (min. 150 att.)
1.19Jason Campbell (6-506)	
1.27	
1.54Mark Brunell (4-250)	
Lowest Pct. Of Passes Had Intercepted, Rookie, Sea	ason
1.3Robert Griffin III	
3.5Patrick Ramsey	
4.2Sammy Baugh	
PASSING - TIMES SA	CKED
Most Times Sacked, Career	
340 Joe Theismann	
160Sonny Jurgensen	
117Billy Kilmer	
Most Times Sacked, Season	
49 Trent Green	
48Joe Theismann	
43Jason Campbell	
Most Times Sacked, Game	
10John Beck at Bills	10/30/11
0 Is a The signed area of a militable	11/10/70

9.....Joe Theismann vs Cardinals.....11/19/78

PASS RECEPTIONS

Most Seasons Leading League, Receptions

2..... Charley Taylor 1966-67

Most Seasons Leading Team, Receptions

8Charley Taylor	
6Santana Moss	
6Art Monk	
6Hugh Taylor	

Most Consecutive Seasons Leading Team, Receptions

6Santana Moss	
6Hugh Taylor	
4Charley Taylor	
4Charley Taylor	
4Bobby Mitchell	

Most Pass Receptions, Career

888	Art Monk	
649	Charley Taylor	
581	Santana Moss	

Most Seasons, 50 or More Pass Receptions

9Art Monk	
7Charley Taylor	
6Santana Moss	
6Bobby Mitchell	

Most Pass Receptions, Season

113 Pierre Garçon	
106 Art Monk	
93Santana Moss	

Most Pass Receptions, Rookie, Season

72Gary Clark	1985
58Art Monk	
54 Jamison Crowder	2015

Most Pass Receptions, Game

14Roy Helu, Jr. vs 49ers (105 yds)	11/06/11
13 Art Monk vs Lions (168 yds)	11/04/90
13Kelvin Bryant vs Giants (130 yds)	12/07/86
13 Art Monk vs Bengals (230 yds)	12/15/85

Most Consecutive Games, Pass Receptions

```
164 ...... 1983-93
```

RECEIVING - YARDS GAINED

Most Seasons Leading League, Yards Gained, Receiving	
2Bobby Mitchell1962-	63

Most Consecutive Seasons Leading League, Yards Gained, Receiving	
2Bobby Mitchell	

Most Seasons Leading Team, Yards Gained, Receiving

8Charley Taylor	
6Santana Moss	
6Gary Clark	
6Hugh Taylor	

Most Consecutive Seasons Leading Team, Yards Gained, Receiving

6Santana Moss	
6Hugh Taylor	
4Gary Clark	
4Charley Taylor	
4Bobby Mitchell	

Most Yards Gained, Pass Receiving, Career

12,026 Art Monk	.1980-93
9,110 Charley Taylor	.1964-77
8,742 Gary Clark	.1985-92

Most Seasons, 1,000 or More Yards, Pass Receiving

5Art Monk	
5Gary Clark	
3Santana Moss	
3 Henry Ellard	

Most Yards Gained, Pass Receiving, Season

1,483 Santana Moss	
1,436 Bobby Mitchell	
1,397 Henry Ellard	

Most Yards Gained, Pass Receiving, Rookie, Season

926 Gary Clark	
814Charley Taylor	
797 Art Monk	

Most Yards Gained, Pass Receiving, Game

255 Anthony Allen vs Cardinals (7 rec)	10/04/87
241 Gary Clark vs Giants (11)	10/27/86
230Art Monk vs Bengals (13)	12/15/85

Most Games, 100 or More Yards Pass Receiving, Career

36 Art Monk	
28Gary Clark	
23Charley Taylor	
23Bobby Mitchell	1962-68

Most Games, 100 or More Yards Pass Receiving, Season

7Bobby Mitchell	
6DeSean Jackson	
6Art Monk	
6Art Monk	
6Bobby Mitchell	

Most Consecutive Games, 100 or More Yards Pass Receiving

3 Art Monk (weeks 9-11)	1985
3Art Monk (weeks 13-15)	1985

Longest Pass Reception (all TDs)

99*Gerry Allen (from Jurgensen) vs Bears	09/15/68
99*Bobby Mitchell (from Izo) vs Browns	09/15/63
99*Andy Farkas (from Filchock) vs Steelers	

RECEIVING - AVERAGE GAIN

Highest Average Gain, Career (min. 200 rec.)

19.24 Hugh Taylor	1947-54
18.19 Henry Ellard	
16.52 Bobby Mitchell	1962-68

Highest Average Gain, Season (min. 24 rec.)

23.44 Hugh Taylor	
21.56 Charlie Brown	
21.36 Hugh Taylor	

Highest Average Gain, Game (min. 3 rec.)

50.75 Gary Clark vs Falcons (4/208)	11/10/91
49.33 Charley Taylor vs Rams (3/148)	10/22/67
48.33 Andy Farkas vs Cardinals (3/145)	11/19/39

RECEIVING - TOUCHDOWNS

Most Seasons Leading Team

7Gary Clark	
7Hugh Taylor	
5Santana Moss	
5Charley Taylor	

Most Consecutive Seasons Leading Team

6Hugh Taylor	
4Gary Clark	
4Charley Taylor	
4Bobby Mitchell	

Most Touchdowns, Career

79 Charley Taylor	
65Art Monk	
60Jerry Smith	

Most Touchdowns, Season

12Ricky Sanders	
12Jerry Smith	
12Charley Taylor	
12Hugh Taylor	
12	

Most Touchdowns, Rookie, Season

8Charlie Brown	
6Chris Cooley	
6Hugh Taylor	

Most Touchdowns, Game

St Touchdowns, Guine	
3Santana Moss vs Jaguars	10/01/06
3Santana Moss vs Giants	
3 Chris Cooley vs Cowboys	12/18/05
3 Albert Connell vs Jaguars	10/22/00
3 Michael Westbrook vs Cardinals	
3Gary Clark vs Falcons	11/10/91
3Anthony Allen vs Cardinals	
3Art Monk vs Colts	10/07/84
3Alvin Garrett vs Lions	01/08/83
3Jean Fugett vs 49ers	12/07/76
3 Larry Brown vs Eagles	
3Jerry Smith vs Cowboys	11/16/69
3Pat Richter vs Bears	
3Jerry Smith vs Rams	
3Hugh Taylor vs Cardinals	12/12/54
3Hugh Taylor vs Giants	12/07/52
3Hugh Taylor vs Cardinals	
3Hugh Taylor vs Colts	
3Hal Crisler vs Bulldogs	
3Hugh Taylor vs Eagles	

Most Consecutive Games, Receiving Touchdown

6Santana Moss	
6Bobby Mitchell	
5Charlie Brown	

YARDS FROM SCRIMMAGE

Most Scrimmage Yard	s, Career	
12,358 Art Mo	nk	
10,628 Charley	7 Taylor	
8,796 Gary Cl	lark	

Most Scrimmage Yards, Season

1,732 Clinton Portis	
1,705 Clinton Portis	
1,690 Alfred Morris	

Most Scrimmage Yards, Rookie, Season

1,690.	Alfred Morris	
1,569.	Charley Taylor .	
1,402.	Mike Thomas	

Most Scrimmage Yards, Game

255Larry Brown vs Eagles12/	16	5/	7	3	5
-----------------------------	----	----	---	---	---

INTERCEPTIONS BY

Most Seasons Leading League, Interceptions By

1Barry Wilburn	1987
1Mark Murphy	1983
1Paul Krause	1964
1Dan Sandifer	1948
1Sammy Baugh	1943

Most Seasons Leading Team, Interceptions By

4Sammy Baugh	
3Multiple players	Last: DeAngelo Hall, 2009-11)

Most Consecutive Seasons Leading Team, Interceptions By

3	DeAngelo Hall	
3	Fred Smoot	
3	Norb Hecker	
3	Sammy Baugh	

Most Seasons Leading Team

4DeAngelo Hall	
3Fred Smoot	
3Darrell Green	
3 Tom Carter	
3Vernon Dean	
3Ken Houston	
3Brig Owens	
3Paul Krause	
3Norb Hecker	
3Sammy Baugh	

Most Interceptions By, Career

54Darrell Green	
36Brig Owens	
31Sammy Baugh	

Most Interceptions By, Season

13	Dan Sandifer	1948
12	Paul Krause	1964
11	Sammy Baugh	1943

Most Interceptions By, Rookie, Season

13Dan Sandifer	1948
12Paul Krause	1964
7Brig Owens	1966
7Jim Kerr	

Most Interceptions By, Game

4*DeAngelo Hall vs. Bears	10/24/10
4*Dan Sandifer vs Yanks	10/31/48
4*Sammy Baugh vs Lions	11/14/43

Most Consecutive Games, Passes Intercepted By

7Paul Krause	1964
6Barry Wilburn	
6Lemar Parrish	

INTERCEPTIONS - YARDS GAINED

Most Yards Gained, Career

686Brig Owens	
631Darrell Green	
491Sammy Baugh	

Most Yards Gained, Season

258Dan Sandifer	
168George Cheverko	
165Brig Owens	

Most Yards Gained, Rookie, Season

258 Dan Sandifer	
165Brig Owens	1966
140Paul Krause	

Most Yards Gained, Game

110 Jim Steffen vs Cowboys	09/29/63
103Brad Edwards vs Cardinals	
100Barry Wilburn vs Vikings	12/26/87

Longest Return (All TDs)

100	Barry Wilburn vs Vikings	
93	Dick Poillon vs Eagles	
	DeAngelo Hall vs. Bears	
92	Andre Collins vs Buccaneers	

INTERCEPTIONS - TOUCHDOWNS

Most Touchdowns, Career

6	Darrell Green	
3	DeAngelo Hall	
3	Monte Coleman	
3	Andre Collins	
3	Brig Owens	
3	Mike Bass	

| Most Touchdowns, Season

2	DeAngelo Hall	
2	Andre Collins	
2	Vernon Dean	
2	Dale Hackbart	
2	Dan Sandifer	
2	Pug Rentner	
	-	
Most Tou	abdorma Daabia Saaaan	
	chdowns, Rookie, Season 	

2*.....Dan Sandifer vs Yanks......10/31/48

PUNTING

Most Punts, Career

896	Mike Bragg	
388	Matt Turk	
338	Pat Richter	
338	Sammy Baugh	

Most Punts, Season

103 Tom Tupa	
103 Mike Bragg	
93 Matt Turk	

Most Punts, Rookie, Season

76Mike Bragg	1968
74Matt Turk	
54Doug Elmore	

Most Punts, Game

14Sammy Baugh v	rs Eagles	11/05/39
-----------------	-----------	----------

Longest Punt

0	
85Sammy Baugh vs Eagles	12/01/40
81Sammy Baugh vs Lions	11/14/43
77 Tress Way vs Giants	
77Steve Cox vs Bills	11/01/87

PUNTING - AVERAGE YARDAGE

Highest Average, Punting, Career (min. 250 punts)		
45.10 Sammy Baugh	1937-52	
43.77 Matt Turk		
41.96 Pat Richter		

Highest Average, Punting, Season (min. 30 punts)

51.40*Sammy Baugh	1940
48.73 Sammy Baugh	
48.24 Sammy Baugh	

Highest Avg., Punting, Rookie, Season

43.26 Mike Bragg	
42.43 Matt Turk	
42.16 Eddie LeBaron	

Highest Average, Punting, Game (min. 4 punts) 59.40 Sammy Baugh vs Lions (5-297)......10/27/40

PUNTING - NET YARDAGE

Since 1976

Highest Net Average, Punting, Career (min. 250 att.)

Highest Net Average, Punting, Season

40.0 Tress Way	2014
39.2	
39.2	

Highest Net Punting Average, Rookie, Season

37.7Matt Ti	urk1995
33.3Jeff Ha	yes

Highest Net Average, Punting, Game (min. 4 att.)

55.5 Tress Way vs Giants	09/25/14
53.0 Tress Way at Panthers	11/22/15
49.8 Matt Turk vs Broncos	09/27/98
48.0 Reggie Roby vs Buccaneers	

PUNTING - HAD BLOCKED

Most Punts Had Blocked, Career

8Mike Bragg	
7Sammy Baugh	
4Kelly Goodburn	

Most Punts Had Blocked, Season

3Kelly Goodburn	1991
3Sammy Baugh	1943

PUNTING - INSIDE 20

Since 1976

Most Punts Inside the 20, Career

134 Matt Turk	
79Mike Bragg (stat not tracked until 1976)	
76Sav Rocca	2011-13

Most Punts Inside the 20, Season

33 Matt Turk	
32Matt Turk	
30 Tom Tupa	

Most Punts Inside the 20, Game

5......Multiple times......(Last: Hunter Smith, 10/10/10)

PUNT RETURNS

Most Seasons Leading League, Punt Returns

1Eddie Brown	
1Larry Jones	
1Steve Bagarus	
1Andy Farkas	

Most Seasons Leading Team (all consecutive)

9Brian Mitchell1991-99

Most Punt Returns, Career

317Brian Mitchell	
212 Mike Nelms	
129 Antwaan Randle El	

Most Punt Returns, Season

57Eddie Brown	1977
53Larry Jones	1975
49Mike Nelms	1984

Most Punt Returns, Rookie, Season

48Mike Nelms	
42Tony Green	
38Brandon Banks	

Most Punt Returns, Game

11*Eddie Brown vs Buccaneers	10/09/77
10 Mike Nelms vs Saints	12/26/82
9Mike Nelms vs Cardinals	

FAIR CATCHES

Most Fair Catches, Career	
151Brian Mitchell	

Most Fair Catches, Season

25	Andre Roberts	
24	Brian Mitchell	
23	Brian Mitchell	

Most Fair Catches, Game

5 Andre Roberts at Cardinals	10/12/14
5Antwaan Randle El vs Steelers	11/03/08
5Brian Mitchell vs Cardinals	09/14/97

PUNT RETURNS - YARDS GAINED

Most Seasons Leading League, Yards Gained, Punt Returns

1Eddie Brown	1976
1Bert Zagers	1957
1Andy Farkas	

105

Most Seasons Leading Team, Yards Gained, Punt Returns

9	Brian Mitchell	1991-99
5	Mike Nelms	1980-84
5]	Rickie Harris	1965-69
5]	Dick James	1959-63

Most Yards Gained, Punt Returns, Career

3,476 Brian Mitchell	90-99
1,948 Mike Nelms	80-84
1,150 Eddie Brown	75-77

Most Yards Gained, Punt Returns, Season

646Eddie Brown	
600Brian Mitchell	
506Brian Mitchell	

Most Yards Gained, Punt Returns, Rookie, Season

487 Mike Nelms	
443 Tony Green	
431Brandon Banks	

Most Yards Gained, Punt Returns, Game

146 Rickie Harris vs Steelers	11/21/65
142 Ted Wilson vs Giants	10/11/87
118Derrick Shepard vs Cardinals	10/04/87

Longest Punt Return (All TDs)

96Bill Dudley vs Steelers	
90 Jacquez Green vs Eagles	
89Eric Metcalf vs Giants	

PUNT RETURNS - AVG. YARDAG

Highest Average, Career (min. 40 returns)

13.20 Dick Todd	
12.81 Johnny Williams	
12.11 Andy Farkas	

Highest Average, Season (min. 20 returns)

15.25 Johnny Williams	
14.12 Brian Mitchell	
13.46 Eddie Brown	

Highest Average, Rookie, Season

15.25 Johnny Williams	
12.16Rickie Harris	
11.95 Steve Bagarus	

Highest Average, Game

-	39.3	Derrick Shepard vs Cardinals	.10/04/97
		Pervis Atkins vs Eagles	
		.Brian Mitchell vs Giants	

PUNT RETURNS - TOUCHDOWNS

Most Touchdowns, Punt Returns, Career

7	Brian Mitchell	
3	Rickie Harris	
3	Dick Todd	

Most Touchdowns, Punt Returns, Season

2	Brian Mitchell	
2	Brian Mitchell	
2	Mike Nelms	
2	Bert Zagers	
	John Williams	

Most Touchdowns, Punt Returns, Rookie, Season

2John Williams	1952
1Five players (Last: Desmond Howard	rd, 1992)

Most Touchdowns, Punt Returns, Game

1......Multiple times......(Last: Santana Moss vs Lions, 10/26/08)

KICKOFF RETURNS

2Dan Sandifer1948-49	
1Brandon Banks2011	
1Larry Jones	
Most Consecutive Seasons Leading League, Kick Returns	
2Dan Sandifer1948-49	
Most Seasons Leading Team	
9Brian Mitchell	
5Mike Nelms1980-84	
5Dick James1959-63	
Similar Dick Julies	
Most Vieleoff Daturna Carpor	
Most Kickoff Returns, Career 421 Brian Mitchell	
222Rock Cartwright	
175	
Most Kickoff Returns, Season	
64Rock Cartwright2006	
59Brian Mitchell	
58Brian Mitchell	
56Dildii Mitcheli	
Mast Vishoff Deturne Deakie Seesen	
Most Kickoff Returns, Rookie, Season	
46Brandon Banks2010	
38Mike Nelms1980	
34Tony Green1978	
Most Kickoff Returns, Game	
8 Terry Metcalf vs Cardinals	
VICT DETUDNIC VADDO CAINED	1
KICK RETURNS - YARDS GAINED	
Most Yards Gained, Kickoff Returns Career	
9,586 Brian Mitchell	
5,332 Rock Cartwright	
4,128 Mike Nelms	
3,949 Dick James	
Most Yards Gained, Kickoff Returns Season	
1,541 Rock Cartwright	
1,478 Brian Mitchell	
1,408 Brian Mitchell	
Most Yards Gained, Kickoff Returns Rookie, Season	
1,155 Brandon Banks	
870	
870	
0101viike iveiliis	
Mast Vanda Cainad Kiskoff Datuma Cama	
Most Yards Gained, Kickoff Returns Game	
225 Herb Mul-Key vs Cardinals 09/23/73	

225 Herb Mul-Key vs Cardinals	
213Brandon Banks vs Lions	
189Brian Mitchell vs Chargers	12/06/98

Longest Kickoff Return (All TDs)

102 Larry Jones vs Eagles	11/24/74
101Brian Mitchell vs Chargers	12/06/98
101Rashad Ross vs Giants	09/24/15

KICK RETURNS - AVG. YARDAGE

Most Seasons Leading League, Average Yardage, Kick Returns

1Mike Nelms	
1Eddie Saenz	

Highest Average, Career (min. 40 returns)

28.50 Bobby Mitchell	
27.87 Herb Mul-key	
25.98 Joe Scudero	

Highest Average, Season (min. 20 returns)

29.70 Mike Nelms	
29.38 Dick James	
29.22 Larry Jones	

Highest Average, Rookie, Season

29.22 Larry Jones	1974
25.96 Dale Atkeson	
25.59 Tony Green	1978

KICK RETURNS - TOUCHDOWNS

Most Touchdowns, Career

2	Brian Mitchell	
2	Bobby Mitchell	
	Eddie Saenz	
2	Andy Farkas	

Most Touchdowns, Season

2Edd	die Saenz			1947
2Lux		••••••	••••••••••••••••••••••••••••••••••	

Most Touchdowns, Rookie, Season

1......Multiple times...... (Last: Brandon Banks, 2010)

Most Touchdowns, Game

1......Many players......(Last: Andre Roberts at Panthers, 11/22/15)

COMBINED KICK/PUNT RETURNS

Most Combined Kick/Punt Returns, Career

738	Brian Mitchell	
386	Mike Nelms	
253	Dick James	

Most Combined Kick/Punt Returns, Season

103Brian Mitchell	1998
100Larry Jones	1975
91Mike Nelms	1984
91Eddie Brown	1977

Most Combined Kick/Punt Returns, Game

12Eddie Brown vs Buccaneers (P-11/K-1)	10/09/77
12Larry Jones vs Cowboys (6/6)	12/13/75
11Brandon Banks vs. Lions (5/6)	10/31/10
11Larry Jones vs Raiders (6/5)	11/23/75

COMBINED KICK RETURNS - YARDS

Most Yards Ret	urned, Career	
13,062	Brian Mitchell	
6,076	Mike Nelms	

4,743 Dick James	1956-63
------------------	---------

Most Yards Returned, Season

1,930 Brian Mitchell	.1994
1,843 Brian Mitchell	1998
1,723 Brian Mitchell	.1995

Most Yards Returned, Game

271Brandon Banks vs Lions	10/31/10
240Brian Mitchell vs Broncos	
226Brian Mitchell vs Chargers	10/06/98

COMBINED KICK RETURNS - TDs

Most Touchdowns, Career

9Brian Mitchell	
3Rickie Harris	
3Bert Zagers	
3Dick Todd	
3Andy Farkas	

Most Touchdowns, Season

Brian Mitchell	
Brian Mitchell	
Brian Mitchell	
Mike Nelms	
2	
0	
·	
	Brian Mitchell

Most Touchdowns, Game

1......Multiple times.....(Last: Andre Roberts at Panthers, 11/22/15)

FUMBLES

Most Fumbles, Career

47Sammy Baugh	
42Mark Rypien	
42Joe Theismann	

Most Fumbles, Season

15Sammy Baugh	
14Trent Green	
14 Mark Rypien	
13Jason Campbell	

Most Fumbles, Game

FUMBLES RECOVERED

Most Fumb	bles Recovered, Career, Own and Opponents'	
21	Sammy Baugh	1037

21Sammy Baugn	1937-32
16Brad Dusek	1974-81
15 Monte Coleman	1979-94

Most Fumbles Recovered, Season, Own and Opponents'

8Donovan McNabb	.2010
7Sammy Baugh	.1947
6Joe Theismann	

OWN FUMBLES RECOVERED

Most Own Fumbles Recovered, Caree	er
18Sammy Baugh	
16Charley Taylor	
14Joe Theismann	

Most Own Fumbles Recovered, Season

8Donovan McNabb	
7Sammy Baugh	
6Joe Theismann	

Most Own Fumbles Recovered, Game

```
2......Many players.....
```

OPPONENTS' FUMBLES RECOVERED

Most Opponents' Fumbles Recovered, Career

16	Brad Dusek	
16	Chris Hanburger	
14	Monte Coleman	
14	Chris Hanburger	
14	John Paluck	

Most Opponents' Fumbles Recovered, Season

5Ke	en Houston	
5Pa	ul Krause	
5Bo	bb Toneff	

Most Opponents' Fumbles Recovered, Game

2	LaVar Arrington	
2	Shawn Barber	
2	Pat Eilers	
2	Danny Copeland	
	Bashaud Breeland	

YARDS RETURNING FUMBLES

Longest Fumble Return (all TDs)

78Darrell Green vs Colts	10/07/93
76John Paluck vs Giants	12/02/56
75DeAngelo Hall vs Eagles	09/09/13

FUMBLE RETURN TOUCHDOWNS

Most Touchdowns, Career

3	DeAngelo Hall	
	Chris Hanburger	
	Brad Dusek	

Most Touchdowns, Season

2Harold McPhail	
1Multiple times	(Last: DeAngelo Hall, 2015)

COMBINED NET YARDS GAINED

Rushing, Receiving, Returns

Most Consecutive Seasons Leading League, Net Yards Gained

Most Seasons Leading Team, Net Yards Gained

7Brian Mitchell	
6Larry Brown	
4Clinton Portis	

Most Consecutive Seasons Leading Team

 7.....Brian Mitchell
 1993-99

 6.....Larry Brown
 1969-74

COMBINED NET YARDS - ATTEMPTS

Most Attempts, Career

· · · · · · · · · · · · · · · · · · ·	
2,109 John Riggins	
1,834 Clinton Portis	
1,768 Larry Brown	

Most Attempts, Season

1	
384Stephen Davis	
383 Clinton Portis	
382 Clinton Portis	

Most Attempts, Game

45 Jamie Morris vs Bengals	
41Jamie Morris vs Eagles	
39Earnest Byner vs Patriots	

COMBINED NET YARDS - YARDS

Most Yards Gained, Career	
16,900 Brian Mitchell	
12,358 Art Monk	
10,803 Charley Taylor	

Most Yards Gained, Season

2,477 Brian Mitchell	
2,357Brian Mitchell	
2,348 Brian Mitchell	

Most Yards Gained, Rookie, Season

1,690 Alfred Morris	
1,602 Brandon Banks	
1,589 Charley Taylor	

SACKS

Most Seasons Leading Team			
5Dexter Manley			
4Brian Orakpo			
4Andre Carter			
3 Ken Harvey			
3Charles Mann			
3Coy Bacon			

Most Sacks, Career (Unofficial)

97.5 Dexter Manley	
82.0 Charles Mann	
59.5 Dave Butz	

2015 WASHINGTON REDSKINS MEDIA GUIDE

INDIVIDUAL RECORDS/OPPONENT RECORDS

Most Sacks, Career (Since 1982)

-	Dexter Manley.	
82	Charles Mann	
46.5	Ryan Kerrigan	

Most Sacks, Season

18.5 Dexter Manley	
15.0Dexter Manley	
15.0 Coy Bacon	

Most Sacks, Rookie, Season

11.0Brian Orakpo	
7.5Ryan Kerrigan	
7.0Preston Smith	

Most Sacks, Game

4.0Ryan Kerrigan vs Jaguars	09/14/14
4.0Brian Orakpo vs Raiders	12/13/09
4.0 Phillip Daniels vs Cowboys	12/18/05
4.0Ken Harvey vs Giants	11/23/97
4.0Dexter Manley vs Giants	10/02/88
4.0Diron Talbert vs Giants	

Most Seasons, 10 or More Sacks

5Charles Mann	
4Dexter Manley	
3Coy Bacon	

Most Consecutive Seasons, 10 or More Sacks

4.....Dexter Manley......1983-86

OPPONENT RECORDS

SCORING

Longest Field Goal vs Redskins

RUSHING

Most Yards G	ained vs Redskins,	, Career	
2,440	Emmitt Smith		1990-2002

Most Yards Gained vs Redskins, Game

234 Tiki Barber, Giants	
234Bobby Mitchell, Browns	11/15/59

Most Rushing Attempts vs Redskins, Game 40.....Errict Rhett, Buccaneers.....12/04/94

Most Rushing Touchdowns vs Redskins, Game

3......Multiple players(Last: Matt Asiata, Vikings, 11/02/14)

PASSIN

Most Passing Yards Gained vs Redskins, Career
5,083 Eli Manning
Most Passing Yards Gained vs Redskins, Game
522
Most Passing Attempts vs Redskins, Career
776
Most Passing Attempts vs Redskins, Game
62Tony Romo, Cowboys
Most Completions vs Redskins, Career
451Eli Manning, Giants
Most Completions vs Redskins, Game
38Matt Schaub, Texans09/19/10
Most Passing Touchdowns vs Redskins, Career
38 Charlie Conerly 1948-61
Most Passing Touchdowns vs Redskins, Game
7*Y.A Tittle, Giants10/28/62
7*Adrian Burk, Eagles10/17/54

OPPONENT RECORDS

Most Interceptions Thrown vs Redskins, Career 43Jim Hart1967-82
Most Interceptions Thrown vs Redskins, Game 6Ed Luther, Chargers10/31/83
Longest Pass Completion vs Redskins 99 Jim Plunkett (to Cliff Branch), Raiders10/02/83
RECEIVING
Most Receiving Yards Gained vs Redskins, Career 1,437 Roy Green
Most Receiving Yards Gained vs Redskins, Game 269Del Shofner, Giants (11 rec.)10/28/62
Most Receptions vs Redskins, Career 113
Most Receptions vs Redskins, Game 15Zach Ertz, Eagles12/20/14 15Danny Amendola, Rams09/16/12
Most Receiving Touchdowns vs Redskins, Career 15
Most Receiving Touchdowns vs Redskins, Game 4Terrell Owens, Cowboys11/18/07 4Bob Shaw, Rams12/11/49
Longest Reception 99tCliff Branch (from Jim Plunkett), Raiders10/02/83
99tCliff Branch (from Jim Plunkett), Raiders10/02/83
99t

KICKOFF RETURNS

Most Kickoff Returns vs Redskins, Career	
36Vai Sikahema	
Most Kickoff Returns vs Redskins, Game	
8 Maurice Hicks, 49ers	10/23/05
8Erric Pegram, Falcons	11/10/91
8Harlan Huckleby, Packers	10/17/83
Most Kickoff Return Yards Gained vs Redskins, Career	
795	
Most Kickoff Return Yards Gained vs Redskins, Game	
222Allen Rossum, Eagles	11/14/99
Longest Kickoff Return vs Redskins	
105tOllie Matson, Cardinals	10/14/50
PUNT RETURNS	
Most Punt Returns vs Redskins, Career	
29	1987-96
Most Punt Returns vs Redskins, Game	
	09/27/04
8	
8Dedric Ward, Cowboys 8	
8Stump Mitchell, Cardinals	01/02/83
,	01/02/83
8Stump Mitchell, Cardinals 8Leon Bright, Giants	01/02/83
8Stump Mitchell, Cardinals 8Leon Bright, Giants Most Punt Return Yards Gained vs Redskins, Career	01/02/83 09/13/83
8Stump Mitchell, Cardinals 8Leon Bright, Giants	01/02/83 09/13/83
8Stump Mitchell, Cardinals 8Leon Bright, Giants. Most Punt Return Yards Gained vs Redskins, Career 336Vai Sikahema	01/02/83 09/13/83
8Stump Mitchell, Cardinals 8Leon Bright, Giants Most Punt Return Yards Gained vs Redskins, Career	01/02/83 09/13/83 1986-93
 Stump Mitchell, Cardinals. Leon Bright, Giants. Most Punt Return Yards Gained vs Redskins, Career 336 Vai Sikahema Most Punt Return Yards Gained vs Redskins, Game 	01/02/83 09/13/83 1986-93
 Stump Mitchell, Cardinals. Leon Bright, Giants. Most Punt Return Yards Gained vs Redskins, Career 336 Vai Sikahema Most Punt Return Yards Gained vs Redskins, Game 	01/02/83 09/13/83 1986-93

FUMBLE RETURNS

Longest Return vs Redskins

103t Aeneas Williams, Cardinals 11/05/00

TEAM POSTSEASON

CHAMPIONSHIPS

League Championships

NFC Championships

5......1972, 82-83, 87, 91

Division Championships

15.....1936-37, 40, 42-43, 45, 72, 82-84, 87, 91, 99, 2012, 15

GAMES, VICTORIES, DEFEATS

Seasons Participating in Postseason Games

23	

Most Consecutive Seasons Participating in Postseason Games		
4		
Games Played		
41		
Games Won		
23		
Most Consecutive Games Won		
6		
Games Lost		

Most Consecutive Games Lost

SCORING

Most Points, Game			
51	vs Rams	01/01/84	
42	vs Broncos	01/31/88	
41	vs Lions	01/12/92	

Most Points, Both Teams, Game

73 Redskins (0) vs Bears (73)	
62 Redskins (21) vs Bears (41)	
61 Redskins (37) vs Bills (24)	01/26/92

Fewest Points, Both Teams, Game

17 Redskins (0) vs Giants (17)	01/11/87
19 Redskins (16) vs Packers (3)	
20 Redskins (14) vs Bears (6)	

Largest Margin of Victory, Game

44 vs Rams	01/01/84
32 vs Broncos	01/31/88
31 vs Lions	01/12/92

Largest Margin of Defeat, Game	
73* vs Bears	40
29 vs Raiders01/22/	84
21 vs Seahawks01/05/	08
Most Points, Shutout Victory, Game	
28 vs Giants	43
Most Points Overcome to Win Game	
14 vs Bears (trailed 14-0, won 21-17)01/10/	88
Most Points, One Half	
38 vs Rams (led 38-7 vs halftime)01/01/	84
Most Points, One Quarter	
35 vs Broncos (second quarter)01/31/	88
TOUCHDOWNS	
IOUCIDOWINS	
Most Touchdowns, Game	
6vs Broncos01/31/	88
6 vs Rams01/01/	84
Most Touchdowns, Both Teams, Game	
11	40
Fewest Touchdowns, Both Teams, Game	
1Redskins (1) vs Packers (0)12/24/	72
DOINTS AFTER TOUCHDOWN	
POINTS AFTER TOUCHDOWN	
POINTS AFTER TOUCHDOWN Most (One-Point) Points After Touchdown, Game	
	88
Most (One-Point) Points After Touchdown, Game	
Most (One-Point) Points After Touchdown, Game 6vs Broncos01/31/	
Most (One-Point) Points After Touchdown, Game 6	84
Most (One-Point) Points After Touchdown, Game 6vs Broncos01/31/ 6vs Rams	84
Most (One-Point) Points After Touchdown, Game 6	84 92
Most (One-Point) Points After Touchdown, Game 6vs Broncos	84 92 88
Most (One-Point) Points After Touchdown, Game 01/31/ 6 01/31/ 01/01/ 6 01/01/ 01/01/ Most (One-Point) Points After Touchdown, Both Teams, Game 01/26/ 7 Redskins (4) vs Bills (3) 01/26/ 7 Redskins (6) vs Broncos (1) 01/31/	84 92 88 84
Most (One-Point) Points After Touchdown, Game 6 01/31/ 6 01/31/ 6 01/01/ Most (One-Point) Points After Touchdown, Both Teams, Game 7 Redskins (4) vs Bills (3) 7 Redskins (6) vs Broncos (1) 01/31/ 01/31/ 7 Redskins (6) vs Broncos (1) 01/31/ 01/01/	84 92 88 84
Most (One-Point) Points After Touchdown, Game 6 01/31/ 6 01/31/ 6 01/01/ Most (One-Point) Points After Touchdown, Both Teams, Game 7 Redskins (4) vs Bills (3) 7 Redskins (6) vs Broncos (1) 01/31/ 01/31/ 7 Redskins (6) vs Broncos (1) 01/31/ 01/01/	84 92 88 84
Most (One-Point) Points After Touchdown, Game 6 01/31/ 6 01/31/ 6 01/31/ 6 01/31/ 6 01/31/ 6 01/31/ 6 01/01/ Most (One-Point) Points After Touchdown, Both Teams, Game 7 Redskins (4) vs Bills (3) 01/26/ 01/26/ 7 Redskins (6) vs Broncos (1) 01/31/ 01/31/ 7 Redskins (6) vs Rams (1) 01/01/ 01/01/ 7 Redskins (2) vs Vikings (5)	84 92 88 84 76
Most (One-Point) Points After Touchdown, Game 6vs Broncos	 84 92 88 84 76 87
Most (One-Point) Points After Touchdown, Game 6vs Broncos	 84 92 88 84 76 87 74
Most (One-Point) Points After Touchdown, Game 6vs Broncos	 84 92 88 84 76 87 74
Most (One-Point) Points After Touchdown, Game 6vs Broncos	 84 92 88 84 76 87 74
Most (One-Point) Points After Touchdown, Game 6	 84 92 88 84 76 87 74 42
Most (One-Point) Points After Touchdown, Game 6	 84 92 88 84 76 87 74 42
Most (One-Point) Points After Touchdown, Game 6	 84 92 88 84 76 87 74 42
Most (One-Point) Points After Touchdown, Game 6	 84 92 88 84 76 87 74 42
Most (One-Point) Points After Touchdown, Game 6	84 92 88 84 76 87 74 42
Most (One-Point) Points After Touchdown, Game 6 01/31/ 6 vs Broncos 01/31/ 6 vs Rams 01/01/ Most (One-Point) Points After Touchdown, Both Teams, Game 01/26/ 7 Redskins (4) vs Bills (3) 01/26/ 7 Redskins (6) vs Broncos (1) 01/31/ 7 Redskins (6) vs Broncos (1) 01/01/ 7 Redskins (2) vs Vikings (5) 12/18/ Fewest (One-Point) Points After Touchdown, Both Teams, Game 01/21/ 2 Redskins (0) vs Giants (2) 01/11/ 2 Redskins (1) vs Rams (1) 12/22/ 2 Redskins (2) vs Bears (0) 12/13/ Most Two-Point Conversions, Game None 12/13/ Most Field Goals, Game 4 vs Rams 12/28/	 84 92 88 84 76 87 74 42 86
Most (One-Point) Points After Touchdown, Game 6	 84 92 88 84 76 87 74 42 86
Most (One-Point) Points After Touchdown, Game 01/31/ 6 vs Broncos 01/31/ 6 vs Rams 01/01/ Most (One-Point) Points After Touchdown, Both Teams, Game 01/26/ 7 Redskins (4) vs Bills (3) 01/26/ 7 Redskins (6) vs Broncos (1) 01/31/ 7 Redskins (6) vs Broncos (1) 01/01/ 7 Redskins (2) vs Vikings (5) 12/18/ Fewest (One-Point) Points After Touchdown, Both Teams, Game 01/21/ 2 Redskins (2) vs Vikings (5) 12/18/ Fewest (One-Point) Points After Touchdown, Both Teams, Game 01/11/ 2 Redskins (0) vs Giants (2) 01/11/ 2 Redskins (1) vs Rams (1) 12/22/ 2 Redskins (2) vs Bears (0) 12/13/ Most Two-Point Conversions, Game None 12/13/ Most Field Goals, Game 12/28/ 12/28/ 4 vs Rams 12/28/ 4 vs Cowboys 12/31/	 84 92 88 84 76 87 74 42 86
Most (One-Point) Points After Touchdown, Game 6 01/31/ 6 vs Broncos 01/31/ 6 vs Rams 01/01/ Most (One-Point) Points After Touchdown, Both Teams, Game 01/26/ 7 Redskins (4) vs Bills (3) 01/26/ 7 Redskins (6) vs Broncos (1) 01/31/ 7 Redskins (6) vs Broncos (1) 01/01/ 7 Redskins (2) vs Vikings (5) 12/18/ Fewest (One-Point) Points After Touchdown, Both Teams, Game 01/21/ 2 Redskins (0) vs Giants (2) 01/11/ 2 Redskins (1) vs Rams (1) 12/22/ 2 Redskins (2) vs Bears (0) 12/13/ Most Two-Point Conversions, Game None 12/13/ Most Field Goals, Game 4 vs Rams 12/28/	 84 92 88 84 76 87 74 42 86 72

SAFETIES

1	* vs	Bears	12/30/84
-		20010	12/00/01

Most Safeties, Both Teams, Game

1* Redskins (1) vs Bears (0) 12/30/84

FIRST DOWNS

Most First Downs, Game	
25 vs 49ers	01/12/91
25 vs Broncos	01/31/88

Fewest First Downs, Game

9 vs Buccaneers	01/07/06
9 vs Bears	
10vs Buccaneers	01/15/00

Most First Downs, Both Teams, Game

49	Redskins (24)	vs Bills (25)	
----	---------------	---------------	--

Fewest First Downs, Both Teams, Game

19 Redskins (9) vs Bears (10)	
-------------------------------	--

RUSHING FIRST DOWNS

Most First Downs, Rushing, Game

14 vs Dolphins	01/30/83
13 vs Broncos	01/31/88
12 vs Vikings	01/02/93
12 vs Vikings	01/15/83

Fewest First Downs, Rushing, Game

1 vs Buccaneers	01/15/00
2 vs Giants	01/11/87
3 Three times	(Last: vs Seahawks, 01/14/06)

Most First Downs, Rushing, Both Teams, Game

21 Redskins (14) vs Dolphins (7)	01/30/83
19 Redskins (13) vs Broncos (6)	01/31/88
18 Redskins (9) vs Rams (9)	

Fewest First Downs, Rushing, Both Teams, Game

4 Redskins (1) vs Buccaneers (3).	
6 Redskins (4) vs Packers (2)	
7 Three times	(Last: vs Seahawks, 01/05/08)

PASSING FIRST DOWNS

Most First Downs, Passing, Game

18 vs 49ers	01/12/91
16 vs Seahawks	01/05/08
15 vs 49ers	01/09/93
15 vs Vikings	12/18/76

Fewest First Downs, Passing, Game

2 vs Bears	
3 vs Packers	
4 Four times (Last: vs Buce	caneers, 01/07/06)

Most First Downs, Passing, Both Teams, Game

34 Redskins (18) vs 49ers (16)	01/12/91
30 Redskins (12) vs Bills (18)	01/26/92
27 Redskins (16) vs Seahawks (11)	01/05/08
27 Redskins (15) vs 49ers (12)	01/09/93

Fewest First Downs, Passing, Both Teams, Game

7 Redskins (2) vs Bears (5)	
7 Redskins (3) vs Packers (4)	
8 Redskins (4) vs Rams (4)	

PENALTY FIRST DOWNS

Most First Downs, Penalty, Game

3..... Seven times...... (Last: vs Lions, 01/08/00)

Most First Downs, Penalty, Both Teams, Game

5	Redskins (2) vs Bills (3)	01/26/32
4	Four times	(Last: vs Lions, 01/08/00)

NET YARDS GAINED RUSHING AND PASSING

Most Yards Gained, Game

602 vs Broncos	01/31/88
445 vs Rams	01/01/84
441 vs 49ers	01/12/91
441 vs Bears	

Fewest Yards Gained, Game

120 vs Buccaneers	01/07/06
130 vs Packers	
166 vs Bears	

Most Yards Gained, Both Teams, Game

942 Redskins (441) vs Bears (501)	
870 Redskins (415) vs Vikings (455)	01/15/83
822 Redskins (602) vs Broncos (220)	01/31/88

Fewest Yards Gained, Both Teams, Game

358 Redskins (167) vs Buccaneers (191)	01/15/00
362 Redskins (214) vs Rams (148)	
409 Redskins (166) vs Bears (243)	

RUSHING - ATTEMPTS

Most Attempts, Game

52 vs Dolphins	01/30/83
47 vs Vikings	
46 vs Lions	01/08/00

Fewest Attempts, Game

16 vs Giants	.01/11/87
18 vs Vikings	.12/18/76
21 vs 49ers	.01/09/93

Most Attempts, Both Teams, Game

81 Redskins (52) vs Dolphins (29)	01/30/83
78 Redskins (39) vs 49ers (39)	
78 Redskins (34) vs Rams (44)	

Fewest Attempts, Both Teams, Game

48 Redskins (24) vs 49ers (24)	01/12/91
50 Redskins (29) vs Seahawks (21)	01/05/08
50 Redskins (23) vs Buccaneers (27)	01/15/00

RUSHING - YARDS GAINED

Most Yards Gained, Game

280 vs Broncos	01/31/88
276 vs Dolphins	01/30/83
223 vs Lions	01/08/00

Fewest Yards Gained, Game

22 vs Bears	
35 vs Rams	
39 vs Packers	

Most Yards Gained, Both Teams, Game

404 Redskins (22) vs Bears (382)	12/08/40
377 Redskins (280) vs Broncos (97)	01/31/88
372 Redskins (276) vs Dolphins (96)	01/30/83

Fewest Yards Gained, Both Teams, Game

90 Redskins (46) vs Buccaneers (44)	01/15/00
106 Redskins (39) vs Packers (67)	12/13/36
126 Redskins (80) vs 49ers (46)	01/12/91

RUSHING - AVERAGE GAIN

Highest Average Gain, Game

7.0vs	Broncos	01/31/88
5.3 vs	Dolphins	01/30/83
4.9 vs	Vikings	01/15/83

Lowest Average Gain, Game

1.0 vs Rams	12/16/45
1.2 vs Packers	12/13/36
1.6 vs Bears	12/08/40

RUSHING - TOUCHDOWNS

Most Touchdowns, Game

3 vs Falcons	01/04/92
3 vs Rams	01/01/84
3 vs Giants	12/19/43

Most Touchdowns, Both Teams, Game

7 Redskins (0) vs Bears (7)	
4 Redskins (3) vs Falcons (1)	
3 Five times	(Last: vs Vikings, 01/02/93)

PASSING - ATTEMPTS

Most Attempts, Game

Fewest Attempts, Game

13 vs Bears	
14vs Packers	
16 vs Buccaneers	01/07/06

Most Attempts, Both Teams, Game

90 Redskins (33) vs Bills (59)	01/26/92
82 Redskins (50) vs Seahawks (32)	01/05/08
80 Redskins (48) vs 49ers (32)	01/12/91

Fewest Attempts, Both Teams, Game

01/14/73

PASSING - COMPLETIONS

Most Completions, Game 01/05/08 29 01/05/08 27 01/12/91 26 12/18/76

Fewest Completions, Game

5 vs Bears	
7 vs Buccaneers	01/07/06
7 vs Packers	
7vs Packers	

Most Completions, Both Teams, Game

50	1/12/91
49 Redskins (29) vs Seahawks (20)0	1/05/08
47 Redskins (18) vs Bills (29)0	1/26/92

Fewest Completions, Both Teams, Game

15	12/13/42
16 Redskins (7) vs Dolphins (9)	12/13/36
19 Redskins (15) vs Packers (4)	01/30/83
19 Redskins (7) vs Dolphins (12)	12/24/72

PASSING - COMPLETION PCT.

Highest Completion Percentage, Game (min. 20 att.)		
80.0 vs Rams (25-20)	01/01/84	
77.3 vs Giants (22-17)		
73.9 vs Vikings (23-17)	01/15/83	

Lowest Completion Percentage, Game (min. 20 att.)

26.9 vs Packer	s (26-7)	 	
34.6 vs Viking	s (26-9)	 	01/17/88
39.2 vs Bears (51-20)	 	

PASSING - YARDS GAINED

Most Yards Gained, Game

371 vs Bears	
361 vs 49ers	01/12/91
340 vs Broncos	01/31/88

Fewest Yards Gained, Game

41 vs Buccaneers	01/07/06
65 vs Bears	12/13/42
90 vs Rams	12/28/86

Most Yards Gained, Both Teams, Game

663 Redskins (361) vs 49ers (302)	01/12/91
620 Redskins (340) vs Broncos (280)	01/31/88
612 Redskins (265) vs 49ers (347)	01/08/94

Fewest Yards Gained, Both Teams, Game

192 Redskins (104) vs Dolphins (88)	01/14/73
195 Redskins (65) vs Bears (130)	
226 Redskins (90) vs Rams (136)	

PASSING - TIMES SACKED

Most Times Sacked, Game

7 vs Bears	
6 vs Raiders	01/22/84
5vs 49ers	01/09/93

Most Times Sacked, Both Teams, Game

12 Redskins (7) vs Bears (5)	
8 Redskins (0) vs Vikings (8)	01/17/88
8Redskins (6) vs Raiders (2)	

PASSING - TOUCHDOWNS

Most Touchdowns, Game

4 vs Broncos	01/31/88
3 vs Lions	01/08/83
3 vs Bears	12/12/37

Most Touchdowns, Both Teams, Game

7 Redskins (2) vs Bears (5)	
5 Redskins (4) vs Broncos (1)	01/31/88
5 Redskins (2) vs Vikings (3)	
5 Redskins (3) vs Bears (2)	

PASSING - HAD INTERCEPTED

Most Passes Had Intercepted, Game

8 vs Bears	
4 vs Bears	
3 Four times	(Last: vs 49ers, 01/12/91)

PENALTIES

Most Penalties, Game	
9 vs Giants	
8 vs Bears	01/03/87
8 vs Bears	

Most Yards Penalized, Game

83 vs Giants	
82 vs Bills	01/26/92

DEFENSE POSTSEASON

TOTAL NET YARDS

Most Net Yards Allowed, Game

425 vs 49ers	01/08/84
401 vs 49ers	01/09/93
385 vs Raiders	01/22/84

Fewest Net Yards Allowed

Mo

148 vs Vikings	01/02/93
169 vs Cowboys	
176 vs Dolphins	01/30/83

FIRST DOWNS

ost First Downs Allowed	
25 vs Bills	01/26/92
22 vs Seahawks	01/06/13
22 vs 49ers	01/09/93

Fewest First Downs Allowed

7 vs Packers	12/13/36
8 vs Cowboys	12/31/72
8 vs Giants	

RUSHING

Most Yards Allowed Rushing

382 vs Bears	
231 vs Raiders	01/22/84
224 vs Seahawks	01/06/13

Fewest Yards Allowed Rushing

43vs Bills	01/26/92
43 vs Falcons	01/04/92
44vs Buccaneers	01/15/00

PASSING

Most Opponent Passes Attempted

59 vs Bills	
48 vs 49ers	
46 vs Lions	

Fewest Opponent Passes Attempted

10vs Bears	.12/08/40
11 vs Dolphins	.01/14/73
14 vs Giants	

Most Opponent Passes Completed

29 vs Bills	01/26/92
27 vs 49ers	01/08/84
25 vs Buccaneers	01/07/06
25 vs Lions	01/12/92

Fewest Opponent Passes Completed

4 vs Dolphins	
-	
6 vs Vikings	

Most Opponent Net Yards Passing

347 vs 49ers	01/08/84
292 vs 49ers	01/12/91
286 vs Bears	12/26/43

Fewest Opponent Net Passing Yards

57 vs Giants	
69 vs Dolphins	01/14/73
73 vs Cowboys	

SCORING

Most Opponent Points Scored

73 vs Bears	
41 vs Bears	
38 vs Raiders	01/22/84

Fewest Opponent Points Scored

0 vs Giants	
3 vs Cowboys	
3 vs Packers	

Most Opponent Touchdowns Scored

11* vs Bears	
6 vs Bears	
5 vs Vikings	
5 vs Raiders	

Most Opponent Field Goals Scored

2 Five times	.(Last: vs 49ers, 01/09/93)
--------------	-----------------------------

SACKS

Most Sacks by Redskins, Game

7	. vs Bears	12/30/84
6	. vs Raiders	01/22/84
5	. vs 49ers	01/09/93

INTERCEPTIONS

Most Passes Intercepted by Redskins, Game

4 vs Bills	01/26/92
4 vs Falcons	01/04/92
3 vs Bears	

PENALTIES

Most Opponent Penalties

12 vs Lions	
8 vs Rams	
7 Four times	(Last: vs Vikings, 01/02/93)

Fewest Opponent Penalties

2 vs Seahawks	
2 vs Buccaneers	
2 vs Vikings	01/17/88
2 vs Vikings	

INDIVIDUAL POSTSEASON

SERVICE

Most Games, Career	
21 Joe Jacoby	
19 Don Warren	
18 Darrell Green	
18 Jeff Bostic	
Most Games, Head Coach	
24 Joe Gibbs	
Most Championships Won, Head Coach	
3 Joe Gibbs	
Most Games Won, Head Coach	
17 Joe Gibbs	
Most Games Lost, Head Coach	
7 Ioo Cibbo	1001 02 2004 07

7 Joe Gibbs 1981-92, 2004-07

POINTS

Most Points, Career

72 John Riggins	1976-84
63 Mark Moseley	1976-84
55 Chip Lohmiller	1990-92

Most Points, Game

18 John Riggins vs Rams01	/01/84
1801	
18 Andy Farkas vs Giants12	2/19/43

Most Points, Single Postseason

36 Gerald Riggs	

Most Points, No Touchdowns, Single Postseason

TOUCHDOWNS

Most Touchdowns, Career	
12 John Riggins	
8 Art Monk	
7 Gary Clark	
7 Gerald Riggs	
7 Andy Farkas	

Most Touchdowns, Game

3 John Riggins vs Rams	01/01/84
3 Alvin Garrett vs Lions	01/08/83
3 Andy Farkas vs Giants	12/19/43

Consecutive Games Scoring Touchdowns

7 John Riggins	
----------------	--

POINTS AFTER TOUCHDOWN

Most (Kicking) PATs, Career

27 Mark Moseley	

Most (Kicking) PATs, Game

6 Ali Haji-Sheikh vs Broncos	01/31/88
6 Mark Moseley vs Rams	01/01/84
5 Chip Lohmiller vs Lions	01/12/92

Most (Kicking) PATs, No Misses, Career

19	Chip Lohmiller	1990-92

Most Two-Point Conversions, Career

None.....

FIELD GOALS

Most Field Goals Attempted, Career	
18 Chip Lohmiller	. 1990-92

Most Field Goals Attempted, Game

5 Mark Moseley vs 49	ers01/08/94

Most Field Goals, Career

12	2	Chip Lohmiller	1990-92
12	2	Mark Moseley	1976-84

Most Field Goals, Game

4 Jess Atkinson vs Rams	12/28/86
4 Curt Knight vs Cowboys	12/31/72

Longest Field Goal

52 Curt Knight vs Vikings	
48 Brett Conway vs Buccaneers	01/15/00
47 John Hall vs Buccaneers	01/07/06
47 Mark Moseley vs Vikings	

Highest Field Goal Percentage, Career (min. 10 FG)

73.3...... Curt Knight (11-15) 1971-73

SAFETIES

Most Safeties, Game

None.....

RUSHING - ATTEMPTS

Most Attempts, Career

251	John Riggins	1976-84
151	Larry Brown	1971-76
104	Earnest Byner	1990-92

Most Attempts, Game

38 John Riggins vs Dolphins	01/30/83
37 John Riggins vs Vikings	
36 John Riggins vs 49ers	
36 John Riggins vs Cowboys	01/22/83

RUSHING - YARDS GAINED

Most Games, 100 or More Yards Rushing, Career

6..... John Riggins 1976-84

Longest Run From Scrimmage

58 Stephen Davis vs Lions	01/08/00
58t Timmy Smith vs Broncos	01/31/88
44 Alvin Garrett vs Dolphins	01/30/83

RUSHING - AVERAGE GAIN

Highest Average Gain, Career (min. 100 att.)	
4.0 John Riggins	
3.5 Earnest Byner	
3.3 Larry Brown	

Highest Average Gain, Game (min 10 att.)

9.3 Timmy Smith vs Broncos	01/31/88
7.9 Stephen Davis vs Lions	01/08/00
6.8 Brian Mitchell vs Vikings	01/02/93

RUSHING - TOUCHDOWNS

Most Touchdowns, Career

12 John Riggins	1976-84
6 Gerald Riggs	1990-91
5 Andy Farkas	1940-43

Most Touchdowns, Game

3 John Riggins vs Rams	01/01/84
3 Andy Farkas vs Giants	12/19/43

Most Consecutive Games Rushing for Touchdowns

7..... John Riggins 1982-83

PASSING - PASSER RATING

Highest Passe	r Rating, Career (min. 150 att.)	
91.4	. Joe Theismann	. 1974-85
74.5	Mark Bunien	1000-02

74.5 Mark Rypien 1	990-92
68.6 Billy Kilmer 1	971-76

PASSING - ATTEMPTS

Most Passes Attempted, Career

222 Mark Rypien 1	990-92
211 Joe Theismann	974-84
178 Billy Kilmer 1	971-76

Most Passes Attempted, Game

50 Todd Collins vs Seahawks	01/05/08
50 Jay Schroeder vs Giants	01/11/87
49 Billy Kilmer vs Vikings	

PASSING - COMPLETIONS

Most Passes Completed, Career

128Joe Theismann	
121 Mark Rypien	
92Billy Kilmer	

Most Passes Completed, Game

29 Todd Collins vs Seahawks	01/05/08
27 Mark Rypien vs 49ers	01/12/91
26 Billy Kilmer vs Vikings	12/18/86

PASSING - COMPLETION PCT.

Highest Completion Percentage, Career (min. 150 att.)

60.7 Joe Theismann 1	974-84
54.5 Mark Rypien 1	.990-92
51.7 Billy Kilmer	971-76

Highest Completion Percentage, Game (min. 15 comp.)

78.3 Joe Theismann vs Rams	.01/01/84
76.2 Sammy Baugh vs Giants	.12/19/43
73.9 Joe Theismann vs Vikings	.01/15/83

PASSING - YARDS GAINED

Most Yards Gained, Career

1,782 Joe Theismann 197	74-84
1,699 Mark Rypien	90-92
1,060 Billy Kilmer 197	/1-76

Most Yards Gained, Game

361 Mark Rypien vs 49ers	01/12/91
340 Doug Williams vs Broncos	
335 Sammy Baugh vs Bears	12/12/37

Most Games, 300 or More Yards Passing, Career

1 Mark Rypien	
1 Doug Williams	
1 Joe Theismann	
1 Sammy Baugh	

Longest Pass Completion

0		
80t	. Doug Williams vs Broncos	01/31/88
60	. Joe Theismann vs Raiders	01/22/84
52	. Mark Brunell vs Seahawks	01/14/06

PASSING - AVERAGE GAIN

Highest Average Gain, Career (150 att.)

8.45 Joe Theismann	1974-84
7.65 Mark Rypien	1990-92
5.96 Billy Kilmer	1971-76

Highest Average Gain, Game (20 attempts)

13.13 Joe Theismann	vs Rams	01/01/84
11.72 Doug Williams	vs Broncos	
10.15 Sammy Baugh	vs Bears	

PASSING - TOUCHDOWNS

Most Touchdown Passes, Career

11 Joe Theismann	1974-84
8 Mark Rypien	. 1990-92
8 Billy Kilmer	1971-76

Most Touchdown Passes, Game

4Doug Williams vs Broncos0	1/31/88
3 Joe Theismann vs Lions0	1/08/83
3 Sammy Baugh vs Bears 1	2/12/37

PASSING - HAD INTERCEPTED

Lowest Percentage, Passes Had Intercepted, Career (min. 150 att.)

3.3 Joe Theismann	1974-84
3.9 Billy Kilmer	1971-76
4.1 Mark Rypien	1990-92

Most Attempts Without Interception, Game

37 Mark Brunell vs Seahawks	01/14/06
26 Doug Williams vs Vikings	01/07/88
23 Jay Schroeder vs Rams	12/28/86
23 Joe Theismann vs Rams	01/01/84

Most Passes Had Intercepted, Career

9	Mark Rypien		1990	-92
---	-------------	--	------	-----

Most Passes Had Intercepted, Game

5 Frankie Filchock vs Bears 12/08/40

RECEPTIONS

Most Pass Receptions, Career	
69 Art Monk	
56 Gary Clark	
31 Ricky Sanders	
31 Charlie Brown	

Most Pass Receptions, Game

10 Antwaan Randle El vs Seahawks	01/05/08
10 Art Monk vs 49ers	01/12/91
10 Art Monk vs Bears	

RECEIVING - YARDS GAINED

Most Yards Gained, Career

1,062 Art Monk 1	983-92
785 Gary Clark 1	986-92
643 Charlie Brown	982-93

Most Yards Gained, Game

193 Ricky Sanders vs Broncos	01/31/88
171 Charlie Brown vs Rams	
163 Art Monk vs 49ers	01/12/91

Most Games, 100 or More Yards Pass Receiving, Career

4 Art Monk	5-92
2 Gary Clark	5-92
2 Charlie Brown	

Longest Pass Reception

80t Ricky Sanders vs Broncos	1/31/88
600	1/22/84
52 Chris Cooley vs Seahawks	1/14/06

RECEIVING - AVERAGE GAIN

Highest Average Gain, Career (min. 20 rec.)

20.7	Charlie Brown	1982-83
16.7	Ricky Sanders	1986-92
15.4	Art Monk	1983-92

Highest Average Gain, Game (min. 3 rec.)

31.7 Steve Bagarus vs Rams 1	2/16/45
31.0 Charlie Brown vs Raiders0)1/22/84
28.5 Charlie Brown vs Rams0	01/01/84

RECEIVING - TOUCHDOWNS

Most Touchdowns, Career

7 Art Monk	
6 Gary Clark	
5 Alvin Garrett	1982-83

Most Touchdowns, Game

3* Alvin Garrett vs Lions	01/08/83
---------------------------	----------

INTERCEPTIONS BY

Most Interceptions By, Career	
6 Darrell Green	1983-99
4 Barry Wilburn	1986-87

Most Interceptions By, Game

2 Six playersLast: LaRon Landry vs Seahawks, 01/05/08

INTERCEPTIONS - YARDS GAINED

Most Yards Gained, Career

133 Darrell Green	
77 Jeris White	
67 Kurt Gouveia	

Most Yards Gained, Game

77 Jeris White vs Lions	01/08/83
72 Darrell Green vs Rams	01/01/84
56 Brad Edwards vs Bills	01/26/92

INTERCEPTIONS - TOUCHDOWNS

Most Touchdowns, Career	
2 Darrell Green	
1 Darryl Grant	
1 Jeris White	

Most Touchdowns, Game

1 Four times Last: Darrell Green vs Lions, 01/12/92

PUNTING

Most Punts, Career

37	. Steve Cox	. 1986-87
35	. Jeff Hayes	. 1982-84
35	. Mike Bragg	. 1971-76

Most Punts, Game

10 Riley Smith vs Packers	12/13/36
9 Kelly Goodburn vs Eagles	01/05/91
9 Steve Cox vs Giants	

Longest Punt

66 Mike Bragg vs 49ers	12/26/71
61 Roy Zimmerman vs Bears	12/08/40
58 Mike Bragg vs Rams	12/22/74

PUNTING - AVERAGE YARDAGE

Highest Average, Punting, Career (min. 25 punts)

39.5 Mike Bragg	1971-76
38.9 Steve Cox	1986-87
36.9 Kelly Goodburn	1990-92

Highest Average, Punting, Game (min. 4 punts)

52.5 Sammy Baugh vs Bears	
48.3 Sav Rocca vs Seahawks	
46.5 Mike Bragg vs Packers	
46.2 Mike Bragg vs 49ers	

PUNT RETURNS

Most Punt Returns, Career

18Brian Mitchell	1990-99
15 Mike Nelms	1982-84
11 Eric Yarber	1986-87

Most Punt Returns, Game

6 Mike Nelms vs Dolphins	01/30/83
6 Eddie Brown vs Vikings	
5 Brian Mitchell vs Buccaneers	01/15/00

PUNT RETURNS - YARDS GAINED

Most Yards (Gained, Career	
204	Brian Mitchell	1990-99
164	Mike Nelms	1982-84
102	Darrell Green	1983-99

Most Yards Gained, Game

70 Brian Mitchell vs Vikings	01/02/93
60 Mike Nelms vs Lions	
56 Nick Giaquinto vs Rams	01/01/84

Longest Punt Return

34 Darrell Green vs Raiders	01/22/84
15 Brian Mitchell vs Buccaneers	01/15/00
13 Antonio Brown vs Buccaneers	01/07/06

PUNT RETURNS - AVG. YARDAGE

Highest Average, Career (min. 10 returns)	
11.3 Brian Mitchell	
10.3 Mike Nelms	
Highest Average, Game	

23.3 Brian Mitchell vs Vikings	01/02/93
20.0 Mike Nelms vs Lions	01/08/83
18.7 Nick Giaquinto vs Rams	01/01/84

PUNT RETURNS - TOUCHDOWNS

Most Touchdowns, Career	
1 Darrell Green	

Most Touchdowns, Game

KICKOFF RETURNS

Most Kickoff Returns, Career

14	. Brian Mitchell	1990-99
13	. Mike Nelms	1982-84
9	. Alvin Garrett	1982-83

Most Kickoff Returns, Game

6 Rock Cartwright vs Seahawks	01/05/08
6 Eddie Brown vs Vikings	
5 Alvin Garrett vs Raiders	

KICK RETURNS - YARDS GAINED

Most Yards Gained, Career

353 Brian Mitchell	1990-99
308 Mike Nelms	1982-84
178 Alvin Garrett	1982-83

Most Yards Gained, Game

176 Rock Cartwright vs Seahawks	01/05/08
170 Speedy Duncan vs 49ers	12/26/71
136 Eddie Brown vs Vikings	12/18/76

Longest Return

KICK RETURNS - AVG. YARDAGE

Highest Average, Career (min. 10 returns)

25.2	Brian Mitchell	1990-99
23.7	Mike Nelms	1982-84

Highest Average, Game (min. 3 returns)

56.7* Speedy Duncan vs 49ers	
32.0 Mike Nelms vs Dallas	01/22/83
29.3 Rock Cartwright vs Seahawks	01/05/08

KICK RETURNS - TOUCHDOWNS

Most Touchdowns, Career	
1 Brian Mitchell	. 1990-99

Most Touchdowns, Game

1* Brian Mitchell vs Buccaneers01/15/00

FUMBLES

Most Fumbles, Career			
2 Stephen Davis			
2 Brian Mitchell	1990-99		

Most Fumbles, Game

2.....Brian Mitchell vs 49ers......01/09/93

YARDS RETURNING FUMBLES

Longest Fumble Return

49..... Mike Bass vs Dolphins......01/14/83

FUMBLE RETURN TOUCHDOWNS

Most Touchdowns, Career				
3	Brad Dusek			
2	Chris Hanhurger	1065 79		

3 Chris Hanburger 1965-78

SACKS

Most Sacks, Career			
10.0 Charles Mann	3-92		
8.0 Dexter Manley 198	32-87		
7.0 Fred Stokes 199	91-92		

Most Sacks, Game

,		
3.5	Rich Milot vs Bears	
3.0	Fred Stokes vs Vikings	01/02/93
3.0	Wilber Marshall vs Lions	01/12/92
3.0	Charles Mann vs Bears	01/10/88

INTERCEPTIONS BY

Most Interceptions, Career

-	Darrell Green	1983-99
4	Barry Wilburn	1986-87

Most Interceptions, Game

2 Four times Last: LaRon Landry vs Seahawks, 01/05/08

TOP TENS - CAREER

GAMES PLAYED

	PLAYER	YEARS	GAMES
1	Darrell Green		
2	Monte Coleman		
3	Art Monk		
4	Dave Butz		
5	Len Hauss		
6	Don Warren		
7	Chris Hanburger		
8	Jeff Bostic		
9			
10			

SCORING

	PLAYER	YEARS	PTS	TD	PAT	FGM 2-	-PT.
1	Mark Moseley	1974-86	1,206	0	417	263	. 0
2	Chip Lohmiller						
3	Charley Taylor						
4	John Riggins						
5	Curt Knight						
6	Art Monk						
7	Jerry Smith	1965-77	360	60	0	0	. 0
8t	Gary Clark						
8t	Hugh Taylor						
10	Larry Brown						

TOTAL TOUCHDOWNS

	PLAYER	YEARS	TD
1	Charley Taylor	1964-77	
2	John Riggins		
3	Art Monk	1980-93	65
4	Jerry Smith	1965-77	60
5t	Gary Clark		
5t	Hugh Taylor		
7	Larry Brown		
8	Bobby Mitchell		
9	Clinton Portis		
10t	Stephen Davis	1996-02	
10t	Santana Moss		

RUSHING YARDS

	PLAYER	YEARS	YDS	ATT	AVG	LG TI)
1	John Riggins	1976-85	7,472	1,988	3.8	66t 79)
2	Clinton Portis	2004-10	6,824	1,667	4.1	78 46	5
3	Larry Brown	1969-76	5,875	1,530	3.8	75t 35	5
4	Stephen Davis	1996-02	5,790	1,383	4.2	76t 45	5
5	Alfred Morris	2012-15	4,613	1059	4.4	48 29)
6	Terry Allen	1995-98	4,086	1,043	3.9	49t 37	7
7	Earnest Byner	1989-93	3,950	990	4.0	32 25	5
8	Cliff Battles	1932-37	3,511	839	4.2	23	3
9	Mike Thomas	1975-78	3,359		3.8	34 15	5
10	Ladell Betts	2002-09	3,176	776	4.1	27 13	3

RUSHING ATTEMPTS

	PLAYER	YEARS	ATT.
1	John Riggins		1,988
2	00		
3	Larry Brown		1,530
4	'		
5			
6	Terry Allen		1,043
7	Earnest Byner		
8	Mike Thomas		
9	Cliff Battles		
10	Ladell Betts		

RUSHING TOUCHDOWNS

	PLAYER	. YEARS	TD
1	John Riggins	.1976-85	. 79
2	Clinton Portis	.2004-10	. 46
3	Stephen Davis	.1996-02	. 45
4	Terry Allen	.1995-98	. 37
5	Larry Brown	.1969-76	. 35
6	George Rogers	.1985-87	. 31
7	Alfred Morris	.2012-15	. 29
8	Earnest Byner	.1989-93	. 25
9	Cliff Battles	.1932-37	. 23
10	Don Bosseler	.1957-64	. 22

PASSING YARDS

	PLAYERYEARSYDSATT COMP PCT TD INT
1	Joe Theismann 1974-8525,206 3,602 2,04456.7 160138
2	Sonny Jurgensen 1964-7422,585 3,155 1,83158.0 179116
3	Sammy Baugh 1937-5221,886 2,995 1,69356.5 187203
4	Mark Rypien 1988-9315,928 2,207 1,24456.4 10175
5	Billy Kilmer
6	Jason Campbell 2006-0910,860 1,637 1,00261.2 55 38
7	Gus Frerotte
8	Norm Snead
9	Robert Griffin III 2012-148,097 1,06367963984023
10	Eddie LeBaron 1952-598,068 1,10453948.85988

PASSING ATTEMPTS

	PLAYER	YEARS	ATT.
1	Joe Theismann	.1974-85	
2	Sonny Jurgensen		
3	Sammy Baugh		
4	Mark Rypien		
5	Billy Kilmer		
6	Jason Campbell		
7	Gus Frerotte	.1994-98	
8	Eddie LeBaron	.1952-59	1,104
9	Norm Snead	.1961-63	
10	Robert Griffin III	.2012-14	1,063

PASS COMPLETIONS

	PLAYER	. YEARS	COMP.
1	Joe Theismann	.1974-85	2,044
2	Sonny Jurgensen	.1964-74	1,831
3	Sammy Baugh	.1937-52	1,693
4	Mark Rypien		
5	Jason Campbell		
6	Billy Kilmer		
7	Gus Frerotte		
8	Robert Griffin III	.2012-14	
9	Kirk Cousins	.2012-15	
10	Brad Johnson		

PASSING TOUCHDOWNS

	PLAYER	YEARS	TD
1	Sammy Baugh	1937-52	
2	Sonny Jurgensen		
3	Joe Theismann	1974-85	
4	Billy Kilmer		
5	Mark Rypien		
6	Eddie LeBaron		
7	Jason Campbell	2006-09	
8	Gus Frerotte	1994-98	
9	Norm Snead	1961-63	
10	Kirk Cousins	2012-15	

2015 WASHINGTON REDSKINS MEDIA GUIDE

TOP TENS - CAREER

RECEIVING YARDS

	PLAYER	YEARS	YDS.
1	Art Monk		
2	Charley Taylor		9,110
3			
4			
5	Bobby Mitchell		6,492
6	Ricky Sanders		5,854
7			
8			
9			
10			

RECEPTIONS

	PLAYER	YEARS	REC	YDS AVG LG TD	
1	Art Monk	1980-93	888	12,02613.579t65	
2	Charley Taylor	1964-77	649	9,11014.088t79	
3	Santana Moss	2005-14	581	7,86713.578t47	
4	Gary Clark	1985-92	549	8,74215.984t58	
5	Chris Cooley	2004-12	429	4,711 11.0 66t33	
6	Jerry Smith	1965-77	421	5,49613.15660	
7	Ricky Sanders	1986-93	414	5,85414.17136	
8	Bobby Mitchell	1962-68	393	6,492 16.5 99t49	
9	Pierre Garçon	2012-15	294	3,45911.888t17	
10	Michael Westbrook	1995-01	277	4,28015.576t24	

RECEIVING TOUCHDOWNS

	PLAYER	YEARS	TD
1	Charley Taylor		
2			
3	Jerry Smith		
4t			
4t			
6			
7			
8			
9			
10			



SACKS (SINCE 1982)

	PLAYER	YEARS	SACKS				
1	Dexter Manley		*91				
2	•						
3	Ryan Kerrigan						
4	, ,						
5	Ken Harvey						
6	Brian Orakpo						
7							
8	Andre Carter						
9	Bruce Smith						
10	Darryl Grant		*27				
* Inc	* Incomplete Data (stat was not tracked during some included years)						

INTERCEPTIONS

	PLAYER	YEARS	INT	YDS	AVG	LG TI)
1	Darrell Green		54	621	11.5	*83t6	
2	Brig Owens		36	686	19.1	*60t3	
3	Sammy Baugh		*31	*491	*15.8	*740	
4	Mike Bass		30	478	15.9	68t 3	
5	Joe Lavender		*29	*338	*11.7	*51t1	
6	Paul Krause		28	333	11.9		
7t	Pat Fischer		27	412	15.3	*671	
7t	Mark Murphy		27	282	10.4	*480	
9	Ken Houston		24	248	10.3	*370	
10	DeAngelo Hall		23	369	16.0	92t 3	

FIELD GOAL PERCENTAGE

	PLAYER	YEARS	PCT. (min. 50 att.)
1	Kai Forbath		
2	Shaun Suisham		
3	John Hall		
4	Brett Conway		
5	Graham Gano		
6	Scott Blanton		
7	Chip Lohmiller		
8	Mark Moseley		
9	Curt Knight		57.7 (101-175)
10	Sam Baker		

FIELD GOALS MADE

	PLAYER	YEARS	FG
1	Mark Moseley		
2			
3			
4	Shaun Suisham		
5	Kai Forbath		
6	Graham Gano		
7t	Sam Baker		
7t	John Hall		
9	Brett Conway		
10	Scott Blanton		

PUNTING AVERAGE

	PLAYER	YEARS	AVG. (min. 50 punt)
1	Tress Way		· • •
2	Sammy Baugh		
3	Reggie Roby		
4	Tom Tupa		
5	Matt Turk		
6	Sam Baker		
7	Sav Rocca		
8t	Steve Cox		
8t	Eagle Day		
8t	Pat Richter		

2015 Washington Redskins Media Guide

TOP TENS - CAREER

PUNTING YARDS

	PLAYER	YEARS	YDS.
1	Mike Bragg		
2	Matt Turk		16,981
3	Sammy Baugh		15,245
4			
5	Sam Baker		
6	Derrick Frost		
7	Sav Rocca		
8	Bryan Barker		9,048
9			
10	Jeff Hayes		

PUNTS

	PLAYER	YEARS	PUNTS
1	Mike Bragg		
2			
3t	Sammy Baugh		
3t	Pat Richter		
5	Derrick Frost		
6	Sam Baker		
7	Bryan Barker		
8			
9	Jeff Hayes		
10			

KICKOFF RETURN YARDS

	PLAYER	YEARS	YDS	KR	AVG	LG	TD
1	Brian Mitchell	1990-99	9,586	421	22.8	101t	2
2	Rock Cartwright	2002-09	5,332	222	24.4	100t	1
3	Mike Nelms	1980-84	4,128	175	23.6	84	0
4	Dick James	1956-63	3,949	155	25.5	72	0
5	Brandon Banks	2010-12	2,856	119	24.0	96t	1
6	Rickie Harris	1965-70	2,326	102	22.8	54	0
7	Eddie Saenz	1946-51	2,191	93	23.6	94t	2
8	Ladell Betts	2002-09	2,062	86	24.0	94t	1
9	James Thrash	1997-00,04-09	1,903	85	22.5	95t	1
10	Larry Jones	1974-77	1,816	73	24.9	102t	1

PUNT RETURN YARDS

	PLAYER	YEARS	YDS	PR	AVG	LG	TD
1	Brian Mitchell						
2	Mike Nelms	1980-84	1,948	212	9.2	75t	2
3	Eddie Brown	1975-77	1,150	111	10.4	*71t	1
4	Rickie Harris	1965-70	1,005	119	8.4	86t	3
5	Brandon Banks	2010-12	937	100	9.4	55	0
6	Antwaan Randle El.	2006-09	907	129	7.0	87t	1
7	Dick James	1956-63	794	98	8.1	39	0
8	Eddie Saenz	1946-51	643	59	10.9	*32	0
9	Andy Farkas	1938-44	*630	*52	*12.1	*59	1
10	Darrell Green	1983-02	611	51	12.0	*37	0





TOP TENS - SEASON

SCORING

	PLAYER	YEAR	PTS	TD	PAT	FGM	2-PT.
1	Mark Moseley	1983	161	0	62	33	0
2	Chip Lohmiller						
3	John Riggins						
4	Chip Lohmiller						
5							
6	Terry Allen						
7t							
7t	Mark Moseley						
9t							
0.	C_{n+1} (D)						

TOTAL TOUCHDOWNS

	PLAYER	YEAR	TD
1	John Riggins		
2	66		
3			
4			
5			
6t			
6t			
8t	66		
8t			
10t	Seven players tied		

RUSHING YARDS

	PLAYER	YEAR	YDS	ATT	AVG	LG TD
1	Alfred Morris	2012	1,613	335	4.8	39t 13
2	Clinton Portis	2005	1,516	352	4.3	47t 11
3	Clinton Portis	2008	1,487	342	4.3	31 9
4	Stephen Davis	2001	1,432	356	4.0	32 5
5	Stephen Davis	1999	1,405	290	4.8	76t 17
6	Terry Allen	1996	1,353	347	3.9	49t 21
7	John Riggins	1983	1,347	375	3.6	44 24
8	Stephen Davis	2000	1,318	332	4.0	50t 11
9	Clinton Portis	2004	1,315	343	3.8	64t 5
10	Terry Allen	1995	1,309	338	3.9	28 10

RUSHING ATTEMPTS

	PLAYER	YEAR	ATT
1	John Riggins		
2			
3			
4	Terry Allen		
5	Clinton Portis		
6	Clinton Portis		
7	Terry Allen		
8			
9	Stephen Davis		
10			

RUSHING TOUCHDOWNS

	PLAYER	YEAR	TD
1	John Riggins		
2			
3			
4			
5			
6t			
6t	Alfred Moris		
8t	Stephen Davis		
8t	Clinton Portis		
8t	Clinton Portis		
8t	Gerald Riggs		

PASSING YARDS

	PLAYER	YEAR	YDS	ATT	COMP	TD	INT
1	Jay Schroeder	1986	4,109	541	276	22	22
2	Brad Johnson						
3	Kirk Cosuins						
4	Mark Rypien	1989	3,768	476		22	13
5	Sonny Jurgensen						
6	Joe Theismann						
7	Jason Campbell	2009	3,618	507		20	15
8	Joe Theismann	1981	3,568	496	293	19	20
9	Mark Rypien	1991	3,564	421	249	28	11
10	Gus Frerotte						

PASSING ATTEMPTS

	PLAYER	YEAR	ATT
1	Jay Schroeder	1986	
2	Kirk Cousins		
3	Brad Johnson	1999	
4	Trent Green	1998	509
5	Sonny Jurgensen	1967	508
6	Jason Campbell		
7	Jason Campbell		
8	Joe Theismann	1981	
9	Mark Rypien		
10	Joe Theismann		

PASS COMPLETIONS

	PLAYER	YEARS	СОМР.
1	Kirk Cousins		
2	Jason Campbell		
3	Brad Johnson		
4	Jason Campbell		
5			
6	Sonny Jurgensen		
7	Joe Theismann		
8	Mark Rypien		
9	Trent Green		
10t	Jay Schroeder		
10t			

PASSING TOUCHDOWNS

	PLAYER	YEARS	TD
1	Sonny Jurgensen		
2			
3t	Sonny Jurgensen		
3t			
5			
6	Sammy Baugh		
7t	, ,		
7t	Sonny Jurgensen		
7t			
10t			
10t	Mark Brunell		
10t			
10t	Sonny Jurgensen		
10t			

TOP TENS - SEASON

PASSER RATING

	PLAYER	YEAR	RATING
1	Sammy Baugh		109.9
2	Robert Griffin III (R)		
3	Mark Rypien		
4	Joe Theismann		
5	Sammy Baugh		
6	Sonny Jurgensen		
7	Joe Theismann		
8	Brad Johnson		
9	Mark Rypien		
10	Sonny Jurgensen		

RECEIVING YARDS

	PLAYER	YEAR	YDS.
1	Santana Moss		1,483
2	Bobby Mitchell		1,436
3			
4			
5			
6	Pierre Garçon		
7			
8	*		
9			
10			

RECEPTIONS

	PLAYER	YEAR	
1	Pierre Garçon		
2	Art Monk		
3	Santana Moss		
4	Art Monk		
5	Laveranues Coles		
6	Art Monk		
7	Santana Moss		
8t	Jordan Reed		
8t	Chris Cooley		
10	'		

RECEIVING TOUCHDOWNS

	PLAYER	
1t	Ricky Sanders	
1t	Jerry Smith	
1t	Charley Taylor	
1t	Hugh Taylor	
5t	Jordan Reed	
5t	Bobby Mitchell	
7t	Gary Clark	
7t	Bobby Mitchell	
9t	Gary Clark	 9
9t	Bobby Mitchell	 9
9t	Santana Moss	 9
9t	Pat Richter	 9
9t	Jerry Smith	 9
9t	Jerry Smith	
9t	Charley Taylor	
9t	Hugh Taylor	 9
9t	Hugh Taylor	 9
9t	Michael Westbrook	

SACKS (SINCE 1982)

	PLAYER	YEAR	SACKS
1	Dexter Manley		
2	Dexter Manley		
3	Charles Mann		
4t	Ryan Kerrigan		
4t	Ken Harvey		
4t	Dexter Manley		
7	Marco Coleman		
8t	Dave Butz		
8t	Charles Mann		
10t	Andre Carter		
10t	Brian Orakpo (R)		
10t	LaVar Arrington		
10t	Dexter Manley		
10t	Rich Owens		

INTERCEPTIONS

	PLAYER	YEAR	INT
1	Dan Sandifer (R)		
2	Paul Krause (R)		
3	Sammy Baugh		
4	Don Doll		
5t	Dick Alban		9
5t	Mark Murphy		9
5t	Lemar Parrish		9
5t	Barry Wilburn		9
9t	Mike Bass		
9t	Norb Hecker		
9t	Paul Krause		
9t	Joe Lavender		
9t	Brig Owens		

FIELD GOAL PERCENTAGE

GA/G)
)
3)
7)
)
5)
2)
2)
3)
)
3)
3

FIELD GOALS MADE

	PLAYER	YEAR	FG
1	Mark Moseley	1983	33
2t	Graham Gano	2011	31
2t	Chip Lohmiller	1991	31
4t	Chip Lohmiller	1990	30
4t	Chip Lohmiller	1992	30
6t		1971	
6t		1989	
6t	Shaun Suisham	2007	29
9		1995	
10t	Scott Blanton (R)	1996	26
10t	Brett Conway	2001	26
10t	Shaun Suisham	2008	26

TOP TENS - SEASON

PUNTING AVERAGE

	PLAYER	YEAR	AVG.
1	Sammy Baugh		51.4
2	Sammy Baugh		
3	Sammy Baugh		
4			
5			
6			
7	Sam Baker		45.4
8t	Matt Turk		
8t	Matt Turk		
8t	Sammy Baugh		

NET PUNTING AVERAGE

	PLAYER	YEAR	AVG.
1	Tress Way		
2t	Matt Turk		
2t	Matt Turk		
4t	Sav Rocca		
4t	Matt Turk		
6	Matt Turk		
7	Reggie Roby		
8	Sav Rocca		
9	Hunter Smith		
10t	Derrick Frost		
10t	Derrick Frost		

PUNTING YARDS

	PLAYER	YEAR	YDS.
1	Tom Tupa		4,544
2	Matt Turk		4,103
3	Mike Bragg		4,056
4			
5	Pat Richter		
6	Bryan Barker		
7	Tress Way		
8	Reggie Roby		
9			
10	Mike Bragg		

PUNTS

		1 01110	
	PLAYER		PUNTS
1t	Mike Bragg		
1t	66		
3	Matt Turk		
4t	Mike Bragg		
4t	Pat Richter		
6t	Bryan Barker		
6t	Mike Bragg		
8	Mike Connell		
9t	Bryan Barker		
9t	Sav Rocca		
9t	Matt Turk		

KICKOFF RETURN AVERAGE

	PLAYER	YEAR	AVG	ATT.	YDS	LG	TD
1	Mike Nelms	1981	29.7	37	1,099	84	0
2	Dick James	1961	29.4	21	617	48	0
3	Larry Jones (R)	1974	29.2	23	672	102t	1
4	Herb Mul-Key	1973		36	1,011	97t	1
5	Joe Scudero	1955	28.0	25	699	94t	1
6	Dick James	1962	27.8	32	889	72	0
7	Dick James	1963	27.7	30	830	48	0
8	Eddie Saenz	1947	27.5	29	797	94t	2
9	Speedy Duncan	1971	26.8	27	724	48	0
10	Dale Atkeson (R)	1954	26.0	24	623	99t	1

KICKOFF RETURN YARDS

	PLAYER	YEAR	YARDS
1	Rock Cartwright		1,541
2			
3	Brian Mitchell		1,408
4	Rock Cartwright		1,339
5	Brian Mitchell		1,337
6	Rock Cartwright		1,307
7	Brian Mitchell		1,258
8	Brandon Banks		1,174
9	Brandon Banks (R)		1,155
10	Michael Bates		1,150

PUNT RETURN AVERAGE

	PLAYER	. YEAR	ATT	YDS.	AVG	LG	TD
1	Johnny Williams (R)	1952		366	15.3	74t	2
2	Brian Mitchell	1994		452	14.1	78t	2
3	Eddie Brown	1976		646	13.5	71t	1
4	Brian Mitchell	1991		600	13.3	69t	2
5	Eddie Saenz	1947		308	12.8	30	0
6	Brian Mitchell	1995		315	12.6	59t	1
7	Eric Metcalf	2001		412	12.5	89t	1
8	Rickie Harris (R)	1965		377	12.2	57t	1
9	Steve Bagarus (R)						
10	Dan Sandifer (R)						

PUNT RETURN YARDS

	PLAYER	YEAR	YARDS
1	Eddie Brown		
2	Brian Mitchell		
3	Brian Mitchell		
4	Mike Nelms		
5	Mike Nelms		
6t	Eddie Brown		
6t	Brian Mitchell		
8	Tony Green (R)		
9	Brian Mitchell		
10	Brandon Banks (R)		