

2014 WEEKLY GUIDE



Week 1
Redskins at Texans
Sept. 7, 2014





ASHINGTON REDSKINS

AME RELEASE

21300 Redskin Park Drive | Ashburn, VA 20147 | 703.726.7000 @Redskins | www.redskins.com | media.redskins.com



REGULAR SEASON - WEEK 1 WASHINGTON REDSKINS (0-0) at HOUSTON TEXANS (0-0)

Sunday, Sept. 7 — 1 p.m. ET NRG Stadium (71,054) — Houston



REDSKINS OPEN 2014 SEASON IN HOUSTON VS. TEXANS

The Washington Redskins will kickoff their 83rd season in franchise history on Sunday afternoon when they square off with the Houston Texans. Kickoff at NRG Stadium is scheduled for 1 p.m.

The game will be the NFL head coaching debut of Jay Gruden. With a win on Sunday, Gruden can become the 11th coach in team history to win his debut with the Redskins. Including interim head coaches, Gruden will be the 16th coach to make his Redskins debut on the road, and he will attempt to become the first coach to win his Redskins debut while on the road since Jack Pardee at New England on Sept. 3, 1978.

The Redskins hope to once again feature one of the top rushing offenses in the NFL. After finishing No. 1 in rushing offense in 2012 and No. 5 in rushing offense in 2013, the Redskins will aim for a Top 5 finish in the NFL in rushing offense for a third consecutive season for the first time since 1983-85.

"Obviously the strength of our football team at this moment would be - I would say - our running game," Gruden said. "We have to continue to work on that and work on handing that ball off and being good at something, really good at something and I think we are pretty good in the running game."

MEDIA CENTER

KEDSKINS I K.		
Tony Wyllie	Senior Vice President	wylliet@redskins.com
Daniel Sampson	Asst. Director of Communications	sampsond@redskins.co
Ross Taylor	Communications Manager	taylorr@redskins.com

sond@redskins.com rr@redskins.com Susanna Nickell Corporate Communications nickells@redskins.com

MEDIA INFORMATION:

DEDCEMBE DD.

Media Guide and Online Media Portal: http://redskins.1stroundmediagroup.com

MEDIA AVAILABILITY:

Wednesday (9/3): 11:15 a.m.: Open Locker Room

1 p.m.: Practice

Ben Kotwica available coming off the field following practice

Jay Gruden available at the podium Houston Texans Conference Calls 12:10 p.m.: DE J.J. Watt

4:15 p.m.: Head Coach Bill O'Brien

11:15 a.m.: Open Locker Room Thursday (9/4):

1 p.m.: Practice

Jim Haslett available coming off the field following practice

Jay Gruden available at the podium

Friday (9/5): 11 a.m.: Practice

Open Locker Room directly following practice

Sean McVay available coming off the field following practice

Jay Gruden available at the podium

Sunday (9/7): 1 p.m.: Washington Redskins at Houston Texans

GAME CENTER

SERIES HISTORY: Redskins lead overall series, 2-1

Redskins lead regular season series, 2-1

Last meeting: Sept. 19, 2010 (30-27 OT, HOU)

TELEVISION:

Thom Brennaman (play-by-play)

David Diehl (color) Laura Okmin (sidelines)

RADIO: Redskins Radio Network

> Larry Michael (play-by-play) Sonny Jurgensen (color) Chris Cooley (analysis) Rick "Doc" Walker (sidelines)





<u>PRESEASON</u>			
Date	Opponent	TV	Time/Result
Aug. 7 (Thu.)	vs. NEW ENGLAND PATRIOTS	NBC4/CSN	23-6 W
Aug. 18 (Mon.)	vs. CLEVELAND BROWNS	ESPN	24-23 W
Aug. 23 (Sat.)	at Baltimore Ravens	NBC4/CSN	23-17 L
Aug. 28 (Thu.)	at Tampa Bay Buccaneers	NBC4/CSN	24-10 W

REGULAR SEASON

Date	Opponent	TV	Time/Result
Sept. 7	at Houston Texans	FOX	1:00 p.m.
Sept. 14	vs. JACKSONVILLE JAGUARS	CBS	1:00 p.m.
Sept. 21	at Philadelphia Eagles	FOX	1:00 p.m.
Sept. 25 (Thu.)	vs. NEW YORK GIANTS #	CBS	8:25 p.m.
Oct. 6 (Mon.)	vs. SEATTLE SEAHAWKS #	ESPN	8:30 p.m.
Oct. 12	at Arizona Cardinals	FOX	4:25 p.m.*
Oct. 19	vs. TENNESSEE TITANS	CBS	1:00 p.m.*
Oct. 27 (Mon.)	at Dallas Cowboys #	ESPN	8:30 p.m.
Nov. 2	at Minnesota Vikings	FOX	1:00 p.m.*
Nov. 9	BYE		
Nov. 16	vs. TAMPA BAY BUCCANEERS	FOX	1:00 p.m.*
Nov. 23	at San Francisco 49ers	CBS	4:25 p.m.*
Nov. 30	at Indianapolis Colts	FOX	1:00 p.m.*
Dec. 7	vs. ST. LOUIS RAMS	FOX	1:00 p.m.*
Dec. 14	at New York Giants	FOX	1:00 p.m.*
Dec. 20 (Sat.)	vs. PHILADELPHIA EAGLES	TBD	TBD
Dec. 28	vs. DALLAS COWBOYS	FOX	1:00 p.m.*

Nationally televised All times Eastern Home games bolded Homecoming Game * Subject to flexible scheduling



ALUMNI CENTER

Formally organized in 1958, the Washington Redskins Alumni Association was the first organization of its kind in the country. The organization spearheaded the alumni movement among former professional football players and was the model for other alumni groups that later formed in all NFL cities. Now entering its 56th year, the Alumni Association continues to celebrate those who have contributed to more than eight decades of Redskins football dating back to the

team's inception in 1932.

The primary objectives of the Redskins Alumni are promoting a continuing interest in current and past players of the Washington Redskins, as well as promoting and fostering interest and funding for charitable purposes. With respect to the latter, the alumni conduct fundraising events to raise money that can be donated to charitable organizations or used in other ways to help improve the quality of life for youth in the Greater Washington community.

Today, Redskins alumni continue to make their presence known throughout the community. As a very active chapter of the NFL Alumni Association, their motto is "Caring for Kids." In addition to the numerous events and appearances Redskins Alumni participate in throughout the year, they hold two major fundraising events of their own — the Redskins Alumni Charity Golf Classic, now in its 36th year, and the annual Washington Redskins Welcome Home Luncheon, now in its 53rd year.

The alumni have an office at Redskins Park and can be reached at 703-726-7488. Since his arrival in Washington in December of 2009, President/General Manager Bruce Allen has made it a priority to build a bridge to the franchise's historic past. During the Redskins' NFC East title-winning season in 2012, that mission came to the forefront as the team celebrated its 80th anniversary.

"This year, the Washington Redskins will be celebrating our 80th anniversary season. I'm proud to be with the franchise in our nation's capital, one with such a rich tradition and gloried past on and off the field," Allen said in a July 2012 column filling in for *Sports Illustrated's* Peter King. "The current Redskins players, coaches, fans and staff owe a big debt of gratitude to the people who have made the Redskins one of the flagship franchises in sports."

Throughout the 2012 offseason, the Redskins traversed the Washington D.C./Maryland/Virginia area as part of the team's 'Thank You Tour,' which brought players, coaches, alumni, cheerleaders, team officials and more to fans throughout the entire region to help celebrate the team's historic heritage.

That heritage continues to be honored amongst the game's elite, as in August 2011, former Redskin great Chris Hanburger was enshrined in the Pro Football Hall of Fame in Canton, Ohio. He was presented by his son, Chris. Hanburger was voted into the Hall after being a nominee of the seniors committee. In all, he waited 28 years to be elected.

Hanburger joined Darrell Green (2008), Art Monk (2008) and Russ Grimm (2010) to make four players who spent the majority of their careers with the Redskins to earn the honor in the past five years. In addition, former Redskins Bruce Smith (2009) and Deion Sanders (2011) have also been elected over that time. Hanburger said of his election to the Hall of Fame: "It's wonderful, I'm overwhelmed. It's just such a tremendous honor to even be nominated, let alone be voted in. You have to think about all of the men that played before I did, certainly the men that I played with and against, and then you look at the guys playing now. It's just a select few that make it in. I was fortunate to play with players on the Redskins defense that made it all work for me."

On Aug. 22, the Washington Redskins Charitable Foundation and Redskins Alumni Association held the 53rd annual Welcome Home Luncheon at the Gaylord National Resort and Convention Center in National Harbor, Md.



The annual event celebrates the burgundy and gold and kicks off each football season with Redskins players, coaches and alumni.

The Redskins Welcome Home Luncheon is annually the only event where fans and corporate partners have the chance to spend time with the entire Redskins team. Each table is guaranteed at least one player or coach seated with the attendees. Proceeds from the event benefit the youth programs of the Washington Redskins Charitable Foundation and Redskins Alumni Association.

The Redskins used the 2014 event to honor their players for contributions both on and off the field. Tackle Trent Williams earned the 2013 Bobby Mitchell Offensive Player of the Year award, cornerback DeAngelo Hall earned the 2013 Sam Huff Defensive Player of the Year award, quarterback Robert Griffin III won the 2013 Redskins Salute Award for his efforts with the military, and running back Alfred Morris accepted the 2013 Community Service Award. Furthermore, Allen used the luncheon to announce that Super Bowl XXVI MVP Mark Rypien will become the 46th inductee into the Redskins Ring of Fame later this season.

Also among the Redskins Alumni Association's premier events is the team's annual Homecoming celebration, which the Redskins hosted in 2013 during the team's Week 9 win against San Diego. Not including staff and coaches, former players in attendance at various events throughout the weekend accounted for more than 600 seasons of Redskins service, 98 Super Bowl appearances and 56 Super Bowl wins. The team welcomed back 32 of the 80 Greatest Redskins, 19 Ring of Fame members and six Pro Football Hall of Famers as part of the celebration. The team wore their throwback uniforms, a modern interpretation of the ones worn by the franchise during their first year in Washington in 1937, when rookie quarterback Sammy Baugh led the Redskins to their first world championship. This season's Homecoming Weekend is scheduled for the weekend leading up to the Redskins' Oct. 19 date with the Tennessee Titans.



Redskins great Jeff Bostic greets team owner Daniel Snyder at the 53rd Annual Welcome Home Luncheon on Aug. 22. Bostic, a member of the organization's famed "Hogs," was on hand to present Pro Bowl left tackle Trent Williams with the team's 2013 Bobby Mitchell Offensive Player of the Year award.



WHAT TO WATCH FOR THIS SEASON

- The Redskins kicking off their 83rd season in franchise history, dating back to their debut as the Boston Braves in 1932.
- The Redskins representing Washington, D.C., for a 78th straight season, dating back to the team's move to the District prior to the team's 1937 championship season.
- The Redskins earning 12 victories to become the fifth team in NFL history to reach 600 total victories. The Redskins (588-564-27) would join the Bears, Packers, Giants and Steelers as the only teams to accomplish the feat.
- The Redskins improving their NFL-best active home sellout streak. The Redskins have sold out 385 consecutive home games (including postseason). All 138 regular season and postseason games at FedExField have been sellouts.
- Head Coach Jay Gruden beginning the 29th head coaching tenure in Redskins history.
- **Gruden** attempting to become the seventh Redskins head coach to post a winning season in his debut campaign. He would join Ray Flaherty (1936), Arthur "Dutch" Bergman (1943), Dudley DeGroot (1944), Dick Todd (1951 Interim), Vince Lombardi (1969) and George Allen (1971).
- The Redskins finishing in the Top 5 in the NFL in rushing offense for a third consecutive season for the first time since 1983-85. The Redskins finished No. 1 in rushing offense in 2012 and No. 5 in rushing offense in 2013.
- The Redskins finishing in the Top 10 in the NFL in total offense for a third consecutive season for the first time since doing so across six straight seasons from 1986-91. The Redskins finished No. 5 in total offense in 2012 and No. 9 in total offense in 2013.
- The Redskins' offense eclipsing 6,000 total yards for the second time in three seasons and for the fourth time in team history. The Redskins gained 6,131 yards in 2012 and fell only 85 yards shy of meeting the 6,000-yard threshold in 2013 (5,915).
- The following players appearing in enough games to reach 100 career regular season games: **Pierre Garçon** (16), **DeSean Jackson** (13), **Akeem Jordan** (2), **Brandon Meriweather** (11) and **Tyler Polumbus** (13).
- Ryan Clark starting 13 games to reach 150 career regular season starts.
- Barry Cofield extending his streak of 80 consecutive starts, the most among active NFL defensive tackles.
- **Pierre Garçon** can become the first player since Sterling Sharpe (1992-93) to lead the NFL in receptions in consecutive seasons.
- Robert Griffin III can become the fourth player in NFL history to throw for 3,000 yards in each of his first three seasons, joining Peyton Manning, Andy Dalton and Cam Newton.
- Robert Griffin III (36) recording three passing touchdowns to tie Jay Schroeder for 10th-most in Redskins history (39).
- **Griffin III** (1,304) rushing for 511 yards to match Joe Theismann's team record for career rushing yards by a quarterback (1,815).
- **Griffin III** improving upon his seven career rushing touchdowns to move up the Redskins' record books for rushing touchdowns by a quarterback (1. Joe Theismann, 17; 2. Sonny Jurgensen, 10; 3. Sammy Baugh, 9; T4. Eddie LeBaron, Mark Rypien and Norm Snead, 8).
- Griffin III (849) attempting 151 passes to become the 11th quarterback in team history to attempt 1,000 passes with the Redskins (Joe Theismann, Sonny Jurgensen, Sammy Baugh, Mark Rypien, Billy Kilmer, Jason Campbell, Gus Frerotte, Eddie LeBaron, Norm Snead and Jay Schroeder).

- **Griffin III** (6,403) accruing 3,597 passing yards to become the seventh quarterback in team history to post 10,000 passing yards with the Redskins (Theismann, Jurgensen, Baugh, Rypien, Kilmer, Campbell).
- Griffin III (36) passing for 14 touchdowns to become the eighth quarterback in team history to record 50 touchdown passes with Washington (Baugh, Jurgensen, Theismann, Kilmer, Rypien, LeBaron, Campbell).
- DeAngelo Hall starting seven games to reach 150 career regular season starts
- **DeAngelo Hall** (23) chasing No. 9 Ken Houston (24), Nos. 7 Pat Fischer and Mark Murphy (27) and No. 6 Paul Krause (28) on the team's all-time interception list.
- **DeSean Jackson** maintaining his NFL lead in total touchdowns of 50 yards or more since entering the league in 2008 (17).
- Ryan Kerrigan (24.5) recording a half sack to take sole possession of 10th place on the team's all-time sack list.
- Kerrigan (24.5) chasing No. 9 Darryl Grant (27), No. 8 Bruce Smith (29), No. 7 Andre Carter (34), No. 6 Dave Butz (35.5) and others on the team's all-time sack list.
- Alfred Morris (2,888) rushing for 224 yards to tie Don Bosseler (3,112) for 10th in rushing yards in Redskins history.
- Morris (20) chasing Nos. 10 Andy Farkas and Gerald Riggs (21), No. 9 Don Bosseler (22), No. 8 Cliff Battles (23), No. 7 Earnest Byner (25) and No. 6 George Rogers (31) on the team's all-time leaderboard for rushing touchdowns.
- Morris becoming only the fourth player in Redskins history to post three career 1,000-yard rushing seasons with Washington (Clinton Portis, 4; John Riggins, 4; Stephen Davis, 3).
- Morris joining Stephen Davis (1999-2001) as the only players in Redskins history to rush for 1,000 yards in three consecutive seasons.
- Morris rushing for 1,000 yards after having been one of only seven players to have rushed for 1,000 yards in each of the last two seasons (Jamaal Charles, Matt Forte, Frank Gore, Chris Johnson, Marshawn Lynch and Adrian Peterson).
- Santana Moss playing in 13 games to reach 200 NFL regular season games played for his career.
- Moss recording 78 receptions to become the 31st player in NFL history to reach 800 career receptions.
- Moss (48) chasing No. 9 Stephen Davis (49), No. 8 Bobby Mitchell (53), No. 7 Larry Brown (55) and others on the team's all-time total touchdowns list.
- **Brian Orakpo** recording double-digit sacks in consecutive seasons for the first time in his career. Orakpo recorded 10.0 sacks last season.
- Orakpo (39.5) chasing No. 4 Ken Harvey (41.5), No. 3 Monte Coleman (43.5) and others on the team's all-time sack list.
- Tight end **Jordan Reed** returning after posting team records for a rookie tight end with 45 receptions and 499 yards last season.
- **Trent Williams** becoming the first offensive player on the Redskins to earn three straight Pro Bowl appearances since fellow left tackle Chris Samuels accomplished the feat over four years across the 2005-08 seasons.
- Williams earning a Pro Bowl invite to place a Washington left tackle in the annual all-star competition for the seventh time in 10 years. Between Williams (2012-13) and Samuels (2001-02, 05-08), Redskins left tackles have earned Pro Bowl invites in six of the last nine seasons.







WHAT TO WATCH FOR THIS WEEK

- Head Coach **Jay Gruden** beginning the 29th head coaching tenure in Redskins history.
- Gruden attempting to become the 11th coach in franchise history to win his Redskins debut (Eddie Casey, Arthur "Dutch" Bergman, Dick Todd, Earl "Curly" Lambeau, Vince Lombardi, George Allen, Jack Pardee, Richie Petitbon, Steve Spurrier and Mike Shanahan). For more, see "Jay Gruden De-

but Central" on Page 5.

- The Redskins improving to 41-38-4 all-time in season openers since the team's inception in 1932.
- The Redskins improving to 25-20 in season openers since the 1970 AFL-NFL merger. Washington's current 24 Week 1 wins since 1970 are currently tied for eighth-most in the NFL in that time frame.
- The Redskins winning their season opener for the fourth time in the last five seasons.
- The Redskins playing their first of four games at all four of the league's active retractable roof stadiums (Houston, Dallas, Arizona and Indianapolis) this season.
- Safety **Ryan Clark** playing his first game as a member of the Redskins since an NFC Wild Card game against Seattle on Jan. 14, 2006, a span of 3,159 days.
- Nose tackle **Barry Cofield** extending his streak of 80 consecutive starts, the most among active NFL defensive tackles.
- Kicker **Kai Forbath** improving upon his current streak of 14 consecutive made field goal attempts, dating back to last season. His career-best streak is 17, set to open his career in 2012.
- Cornerback DeAngelo Hall playing in his 150th career regular season game.
- Hall intercepting a pass to give him 24 interceptions as a member of the Redskins, which would tie him with Ken Houston for ninth-most in team history.
- Hall returning a fumble for a touchdown to tie Jessie Tuggle for the second-most in NFL history (five). Hall's four career fumble return touchdowns are currently tied for third in NFL history with Bill Thompson, Derrick Thomas, Keith Bulluck and Ronde Barber.
- Hall returning a fumble for a touchdown to become the first player in NFL history with five fumble returns for touchdowns and five interception returns for touchdowns.
- Quarterback **Robert Griffin III** (36) recording three passing touchdowns to tie Jay Schroeder for 10th-most in Redskins history (39).
- **Griffin III** scoring a rushing touchdown to tie Eddie LeBaron, Mark Rypien and Norm Snead for fourth-most rushing touchdowns by a quarterback in Redskins history (eight).
- Running back **Alfred Morris** scoring a rushing touchdown to tie Andy Farkas and Gerald Riggs (21) for 10th-most in team history.
 - Morris rushing for 100 yards for the 11th time in his career.
- Wide receiver **Santana Moss** scoring a touchdown to tie former teammate Clinton Portis for ninth-most total touchdowns in team history (49).
- Linebacker **Brian Orakpo** notching two sacks to tie Ken Harvey (41.5) for fourth on the team's all-time sack list.
- **Orakpo** recording half a sack to become the fifth player in team history to register 40 sacks with the Redskins (Dexter Manley, Charles Mann, Monte Coleman and Ken Harvey).

A WIN WOULD.

- ... be the first in the NFL head coaching career of Head Coach Jay Gruden.
- ... make Gruden the 11th coach in franchise history to win his Redskins head coaching debut.
 - ... be the Redskins' fourth Week 1 win in the last five seasons.
- ... improve Washington to 41-38-4 all-time in season openers and 25-20 in season openers since the 1970 merger.
 - ... snap an eight-game regular season losing streak.
- ... make the Redskins 8-5 against the AFC South since divisional realignment in 2002.
- ... improve the Redskins to 5-2 against AFC squads in their last seven meetings.
 - ... push the Redskins' all-time record against the Texans to 3-1.

REDSKINS SEASON OPENERS SINCE 1970

Date	Game	Result
9/20/1970	at San Francisco	26-17 L
9/19/1971	at St. Louis Cardinals	24-17 W
9/18/1972	at Minnesota	24-21 W
9/16/1973	vs. San Diego	38-0 W
9/15/1974	at NY Giants	13-10 W
9/21/1975	vs. New Orleans	41-3 W
9/12/1976	vs. NY Giants	19-17 W
9/18/1977	at NY Giants	20-17 L
9/3/1978	at New England	16-14 W
9/2/1979	vs. Houston	29-27 L
9/8/1980	vs. Dallas	17-3 L
9/6/1981	vs. Dallas	26-10 L
9/12/1982	at Philadelphia	37-34 (OT) W
9/5/1983	vs. Dallas	31-30 L
9/2/1984	vs. Miami	35-17 L
9/9/1985	at Dallas	44-14 L
9/7/1986	vs. Philadelphia	41-14 W
9/13/1987	vs. Philadelphia	34-24 W
9/5/1988	at NY Giants	27-20 L
9/11/1989	vs. NY Giants	27-24 L
9/9/1990	vs. Phoenix	31-0 W
9/1/1991	vs. Detroit	45-0 W
9/7/1992	at Dallas	23-10 L
9/6/1993	vs. Dallas	35-16 W
9/4/1994	vs. Seattle	28-7 L
9/3/1995	vs. Arizona	27-7 W
9/1/1996	vs. Philadelphia	17-14 L
8/31/1997	at Carolina	24-10 W
9/6/1998	at NY Giants	31-24 L
9/12/1999	vs. Dallas	41-35 (OT) L
9/3/2000	vs. Carolina	20-17 W
9/9/2001	at San Diego	30-3 L
9/8/2002	vs. Arizona	31-23 W
9/4/2003	vs. NY Jets	16-13 W
9/12/2004	vs. Tampa Bay	16-10 W
9/11/2005	vs. Chicago	9-7 W
9/11/2006	vs. Minnesota	19-16 L
9/9/2007	vs. Miami	16-13 (OT) W
9/4/2008	at NY Giants	16-7 L
9/13/2009	at NY Giants	23-17 L
9/12/2010	vs. Dallas	13-7 W
9/11/2011	vs. NY Giants	28-14 W
9/9/2012	at New Orleans	40-32 W
9/9/2013	vs. Philadelphia	33-27 L



JAY GRUDEN DEBUT CENTRAL

A new era will begin Sunday afternoon when Head Coach Jay Gruden dons the headset in Houston for his first game as an NFL head coach. Gruden will seek to become the 11th Redskins head coach to win the first game of his tenure, joining Eddie Casey (1935), Arthur "Dutch" Bergman (1943), Dick Todd (1951), Earl "Curly" Lambeau (1952), Vince Lombardi (1969), George Allen (1971), Jack Pardee (1978), Richie Petitbon (1993), Steve Spurrier (2002) and Mike Shanahan

(2010).

Gruden is 5-1 in coaching debuts in various roles and leagues.

GRUDEN CAREER COACHING DEBUTS:

Team (Role)	Result (Date)
Cincinnati Bengals (OC)	27-17 W (9/11/11)
Florida Tuskers^ (HC/GM)	27-20 W (9/18/10)
Florida Tuskers^ (OC)	35-13 W (10/10/09)
Tampa Bay Buccaneers (Asst.)	26-20 OT L (9/8/02)
Orlando Predators* (HC)	42-27 W (5/1/98)
Nashville Kats* (OC)	47-21 W (5/2/97)

[^] United Football League

Included on this page is a breakdown of debut seasons and debut games by Redskins head coaches throughout the franchise's 82-season history.

REDSKINS HISTORY: DERLIT SEASONS

As Jay Gruden embarks on the franchise's 29th head coaching tenure, listed below are the debut seasons of the Redskins' first 28 coaching hires:

1. Lud Wray (1932) 4-4-2 2. Lone Star Dietz (1933) 5-5-2 3. Eddie Casey (1935) 2-8-1 4. Ray Flaherty (1936) 7-5-0 Champ. Game 5. Arthur "Dutch" Bergman (1943) 6-3-1 Champ. Game 6. Dudley DeGroot (1944) 6-3-1 7. A.G. "Turk" Edwards (1946) 5-5-1 8. John Whelchel (1949) 3-3-1 9. Herman Ball (1949) ^ 1-4-0 10. Dick Todd (1951) ^ 5-4-0 11. Earl "Curly" Lambeau (1952) 4-8-0 12. Joe Kuharich (1954) 3-9-0 13. Mike Nixon (1959) 3-9-0 14. Bill McPeak (1961) 1-12-1 15. Otto Graham (1966) 7-7-0 16. Vince Lombardi (1969) 7-5-2 17. Bill Austin (1970) 6-8-0 18. George Allen (1971) 9-4-1 Divisional Round 19. Jack Pardee (1978) 8-8-0 20. Joe Gibbs** (1981) 8-8-0 21. Richie Petitbon (1993) 4-12-0 22. Norv Turner (1994) 3-13-0 23. Terry Robiskie (2000) ^ 1-2-0 24. Marty Schottenheimer (2001) 8-8-0 25. Steve Spurrier (2002) 7-9-0 26. Joe Gibbs** (2004) 6-10-0	Coach (Debut Season)	Record	Postseason
3. Eddie Casey (1935) 4. Ray Flaherty (1936) 5. Arthur "Dutch" Bergman (1943) 6. Dudley DeGroot (1944) 6. Dudley DeGroot (1944) 7. A.G. "Turk" Edwards (1946) 8. John Whelchel (1949) 9. Herman Ball (1949) 10. Dick Todd (1951) 11. Earl "Curly" Lambeau (1952) 12. Joe Kuharich (1954) 13. Mike Nixon (1959) 14. Bill McPeak (1961) 15. Otto Graham (1966) 177-0 16. Vince Lombardi (1969) 17. Bill Austin (1970) 18. George Allen (1971) 19. Jack Pardee (1978) 20. Joe Gibbs** (1981) 21. Richie Petitbon (1993) 22. Norv Turner (1994) 23. Terry Robiskie (2000) ^ 24. Marty Schottenheimer (2001) 25. Steve Spurrier (2002) 26. Joe Gibbs** (2000) 6-10-0	1. Lud Wray (1932)	4-4-2	
4. Ray Flaherty (1936) 5. Arthur "Dutch" Bergman (1943) 6. Dudley DeGroot (1944) 6. Dudley DeGroot (1944) 7. A.G. "Turk" Edwards (1946) 8. John Whelchel (1949) 9. Herman Ball (1949) 10. Dick Todd (1951) 11. Earl "Curly" Lambeau (1952) 12. Joe Kuharich (1954) 13. Mike Nixon (1959) 14. Bill McPeak (1961) 15. Otto Graham (1966) 17. Toto Graham (1966) 18. George Allen (1971) 19. Jack Pardee (1978) 20. Joe Gibbs** (1981) 21. Richie Petitbon (1993) 22. Norv Turner (1994) 23. Terry Robiskie (2000) 24. Marty Schottenheimer (2001) 25. Steve Spurrier (2002) 26. Joe Gibbs** (2000) 6-3-1 Champ. Game Champ. Gallerian Champ. Galle	2. Lone Star Dietz (1933)	5-5-2	
5. Arthur "Dutch" Bergman (1943) 6-3-1 Champ. Game 6. Dudley DeGroot (1944) 6-3-1 7. A.G. "Turk" Edwards (1946) 5-5-1 8. John Whelchel (1949) 3-3-1 9. Herman Ball (1949) ^ 1-4-0 10. Dick Todd (1951) ^ 5-4-0 11. Earl "Curly" Lambeau (1952) 4-8-0 12. Joe Kuharich (1954) 3-9-0 13. Mike Nixon (1959) 3-9-0 14. Bill McPeak (1961) 1-12-1 15. Otto Graham (1966) 7-7-0 16. Vince Lombardi (1969) 7-5-2 17. Bill Austin (1970) 6-8-0 18. George Allen (1971) 9-4-1 Divisional Round 19. Jack Pardee (1978) 8-8-0 20. Joe Gibbs** (1981) 8-8-0 21. Richie Petitbon (1993) 4-12-0 22. Norv Turner (1994) 3-13-0 23. Terry Robiskie (2000) ^ 1-2-0 24. Marty Schottenheimer (2001) 8-8-0 25. Steve Spurrier (2002) 7-9-0 26. Joe Gibbs** (2004) 6-10-0	3. Eddie Casey (1935)	2-8-1	
6. Dudley DeGroot (1944) 6. 3-1 7. A.G. "Turk" Edwards (1946) 8. John Whelchel (1949) 9. Herman Ball (1949) ^ 1-4-0 10. Dick Todd (1951) ^ 5-4-0 11. Earl "Curly" Lambeau (1952) 4-8-0 12. Joe Kuharich (1954) 3-9-0 13. Mike Nixon (1959) 3-9-0 14. Bill McPeak (1961) 1-12-1 15. Otto Graham (1966) 7-7-0 16. Vince Lombardi (1969) 7-5-2 17. Bill Austin (1970) 6-8-0 18. George Allen (1971) 9-4-1 Divisional Round 19. Jack Pardee (1978) 8-8-0 20. Joe Gibbs** (1981) 8-8-0 21. Richie Petitbon (1993) 4-12-0 22. Norv Turner (1994) 3-13-0 23. Terry Robiskie (2000) ^ 1-2-0 24. Marty Schottenheimer (2001) 8-8-0 25. Steve Spurrier (2002) 7-9-0 26. Joe Gibbs** (2004) 6-10-0	4. Ray Flaherty (1936)	7-5-0	Champ. Game
7. A.G. "Turk" Edwards (1946) 8. John Whelchel (1949) 9. Herman Ball (1949) ^ 1-4-0 10. Dick Todd (1951) ^ 5-4-0 11. Earl "Curly" Lambeau (1952) 4-8-0 12. Joe Kuharich (1954) 3-9-0 13. Mike Nixon (1959) 3-9-0 14. Bill McPeak (1961) 1-12-1 15. Otto Graham (1966) 7-7-0 16. Vince Lombardi (1969) 7-5-2 17. Bill Austin (1970) 6-8-0 18. George Allen (1971) 9-4-1 Divisional Round 19. Jack Pardee (1978) 8-8-0 20. Joe Gibbs** (1981) 8-8-0 21. Richie Petitbon (1993) 4-12-0 22. Norv Turner (1994) 3-13-0 23. Terry Robiskie (2000) ^ 1-2-0 24. Marty Schottenheimer (2001) 8-8-0 25. Steve Spurrier (2002) 7-9-0 26. Joe Gibbs** (2004) 6-10-0	5. Arthur "Dutch" Bergman (1943)	6-3-1	Champ. Game
8. John Whelchel (1949) 3-3-1 9. Herman Ball (1949) ^ 1-4-0 10. Dick Todd (1951) ^ 5-4-0 11. Earl "Curly" Lambeau (1952) 4-8-0 12. Joe Kuharich (1954) 3-9-0 13. Mike Nixon (1959) 3-9-0 14. Bill McPeak (1961) 1-12-1 15. Otto Graham (1966) 7-7-0 16. Vince Lombardi (1969) 7-5-2 17. Bill Austin (1970) 6-8-0 18. George Allen (1971) 9-4-1 Divisional Round 19. Jack Pardee (1978) 8-8-0 20. Joe Gibbs** (1981) 8-8-0 21. Richie Petitbon (1993) 4-12-0 22. Norv Turner (1994) 3-13-0 23. Terry Robiskie (2000) ^ 1-2-0 24. Marty Schottenheimer (2001) 8-8-0 25. Steve Spurrier (2002) 7-9-0 26. Joe Gibbs** (2004) 6-10-0	6. Dudley DeGroot (1944)	6-3-1	
9. Herman Ball (1949) ^ 1-4-0 10. Dick Todd (1951) ^ 5-4-0 11. Earl "Curly" Lambeau (1952) 4-8-0 12. Joe Kuharich (1954) 3-9-0 13. Mike Nixon (1959) 3-9-0 14. Bill McPeak (1961) 1-12-1 15. Otto Graham (1966) 7-7-0 16. Vince Lombardi (1969) 7-5-2 17. Bill Austin (1970) 6-8-0 18. George Allen (1971) 9-4-1 Divisional Round 19. Jack Pardee (1978) 8-8-0 20. Joe Gibbs** (1981) 8-8-0 21. Richie Petitbon (1993) 4-12-0 22. Norv Turner (1994) 3-13-0 23. Terry Robiskie (2000) ^ 1-2-0 24. Marty Schottenheimer (2001) 8-8-0 25. Steve Spurrier (2002) 7-9-0 26. Joe Gibbs** (2004) 6-10-0	7. A.G. "Turk" Edwards (1946)	5-5-1	
10. Dick Todd (1951) ^ 5-4-0 11. Earl "Curly" Lambeau (1952) 4-8-0 12. Joe Kuharich (1954) 3-9-0 13. Mike Nixon (1959) 3-9-0 14. Bill McPeak (1961) 1-12-1 15. Otto Graham (1966) 7-7-0 16. Vince Lombardi (1969) 7-5-2 17. Bill Austin (1970) 6-8-0 18. George Allen (1971) 9-4-1 Divisional Round 19. Jack Pardee (1978) 8-8-0 20. Joe Gibbs** (1981) 8-8-0 21. Richie Petitbon (1993) 4-12-0 22. Norv Turner (1994) 3-13-0 23. Terry Robiskie (2000) ^ 1-2-0 24. Marty Schottenheimer (2001) 8-8-0 25. Steve Spurrier (2002) 7-9-0 26. Joe Gibbs** (2004) 6-10-0	8. John Whelchel (1949)	3-3-1	
11. Earl "Curly" Lambeau (1952) 4-8-0 12. Joe Kuharich (1954) 3-9-0 13. Mike Nixon (1959) 3-9-0 14. Bill McPeak (1961) 1-12-1 15. Otto Graham (1966) 7-7-0 16. Vince Lombardi (1969) 7-5-2 17. Bill Austin (1970) 6-8-0 18. George Allen (1971) 9-4-1 Divisional Round 19. Jack Pardee (1978) 8-8-0 20. Joe Gibbs** (1981) 8-8-0 21. Richie Petitbon (1993) 4-12-0 22. Norv Turner (1994) 3-13-0 23. Terry Robiskie (2000) ^ 1-2-0 24. Marty Schottenheimer (2001) 8-8-0 25. Steve Spurrier (2002) 7-9-0 26. Joe Gibbs** (2004) 6-10-0	9. Herman Ball (1949) ^	1-4-0	
12. Joe Kuharich (1954) 13. Mike Nixon (1959) 14. Bill McPeak (1961) 15. Otto Graham (1966) 16. Vince Lombardi (1969) 17. Bill Austin (1970) 18. George Allen (1971) 19. Jack Pardee (1978) 20. Joe Gibbs** (1981) 21. Richie Petitbon (1993) 22. Norv Turner (1994) 23. Terry Robiskie (2000) ^ 1-2-0 24. Marty Schottenheimer (2001) 25. Steve Spurrier (2002) 26. Joe Gibbs** (2004) 3-9-0 3-9-0 3-9-0 3-9-0 3-9-0 3-9-0 3-13-	10. Dick Todd (1951) ^	5-4-0	
13. Mike Nixon (1959) 14. Bill McPeak (1961) 15. Otto Graham (1966) 7-7-0 16. Vince Lombardi (1969) 7-5-2 17. Bill Austin (1970) 18. George Allen (1971) 9-4-1 Divisional Round 19. Jack Pardee (1978) 20. Joe Gibbs** (1981) 21. Richie Petitbon (1993) 22. Norv Turner (1994) 23. Terry Robiskie (2000) ^ 1-2-0 24. Marty Schottenheimer (2001) 25. Steve Spurrier (2002) 26. Joe Gibbs** (2004) 6-10-0	11. Earl "Curly" Lambeau (1952)	4-8-0	
14. Bill McPeak (1961) 15. Otto Graham (1966) 7-7-0 16. Vince Lombardi (1969) 7-5-2 17. Bill Austin (1970) 6-8-0 18. George Allen (1971) 9-4-1 Divisional Round 19. Jack Pardee (1978) 8-8-0 20. Joe Gibbs** (1981) 8-8-0 21. Richie Petitbon (1993) 4-12-0 22. Norv Turner (1994) 3-13-0 23. Terry Robiskie (2000) ^ 1-2-0 24. Marty Schottenheimer (2001) 8-8-0 25. Steve Spurrier (2002) 7-9-0 26. Joe Gibbs** (2004) 6-10-0	12. Joe Kuharich (1954)	3-9-0	
15. Otto Graham (1966) 7-7-0 16. Vince Lombardi (1969) 7-5-2 17. Bill Austin (1970) 6-8-0 18. George Allen (1971) 9-4-1 Divisional Round 19. Jack Pardee (1978) 8-8-0 20. Joe Gibbs** (1981) 8-8-0 21. Richie Petitbon (1993) 4-12-0 22. Norv Turner (1994) 3-13-0 23. Terry Robiskie (2000) ^ 1-2-0 24. Marty Schottenheimer (2001) 8-8-0 25. Steve Spurrier (2002) 7-9-0 26. Joe Gibbs** (2004) 6-10-0	13. Mike Nixon (1959)	3-9-0	
16. Vince Lombardi (1969) 7-5-2 17. Bill Austin (1970) 6-8-0 18. George Allen (1971) 9-4-1 Divisional Round 19. Jack Pardee (1978) 8-8-0 20. Joe Gibbs** (1981) 8-8-0 21. Richie Petitbon (1993) 4-12-0 22. Norv Turner (1994) 3-13-0 23. Terry Robiskie (2000) ^ 1-2-0 24. Marty Schottenheimer (2001) 8-8-0 25. Steve Spurrier (2002) 7-9-0 26. Joe Gibbs** (2004) 6-10-0	14. Bill McPeak (1961)	1-12-1	
17. Bill Austin (1970) 6-8-0 18. George Allen (1971) 9-4-1 Divisional Round 19. Jack Pardee (1978) 8-8-0 20. Joe Gibbs** (1981) 8-8-0 21. Richie Petitbon (1993) 4-12-0 22. Norv Turner (1994) 3-13-0 23. Terry Robiskie (2000) ^ 1-2-0 24. Marty Schottenheimer (2001) 8-8-0 25. Steve Spurrier (2002) 7-9-0 26. Joe Gibbs** (2004) 6-10-0	15. Otto Graham (1966)	7-7-0	
18. George Allen (1971) 9-4-1 Divisional Round 19. Jack Pardee (1978) 8-8-0 20. Joe Gibbs** (1981) 8-8-0 21. Richie Petitbon (1993) 4-12-0 22. Norv Turner (1994) 3-13-0 23. Terry Robiskie (2000) ^ 1-2-0 24. Marty Schottenheimer (2001) 8-8-0 25. Steve Spurrier (2002) 7-9-0 26. Joe Gibbs** (2004) 6-10-0	16. Vince Lombardi (1969)	7-5-2	
19. Jack Pardee (1978) 8-8-0 20. Joe Gibbs** (1981) 8-8-0 21. Richie Petitbon (1993) 4-12-0 22. Norv Turner (1994) 3-13-0 23. Terry Robiskie (2000) ^ 1-2-0 24. Marty Schottenheimer (2001) 8-8-0 25. Steve Spurrier (2002) 7-9-0 26. Joe Gibbs** (2004) 6-10-0	17. Bill Austin (1970)	6-8-0	
20. Joe Gibbs** (1981) 8-8-0 21. Richie Petitbon (1993) 4-12-0 22. Norv Turner (1994) 3-13-0 23. Terry Robiskie (2000) ^ 1-2-0 24. Marty Schottenheimer (2001) 8-8-0 25. Steve Spurrier (2002) 7-9-0 26. Joe Gibbs** (2004) 6-10-0	18. George Allen (1971)	9-4-1	Divisional Round
21. Richie Petitbon (1993) 4-12-0 22. Norv Turner (1994) 3-13-0 23. Terry Robiskie (2000) ^ 1-2-0 24. Marty Schottenheimer (2001) 8-8-0 25. Steve Spurrier (2002) 7-9-0 26. Joe Gibbs** (2004) 6-10-0	, , , , , , , , , , , , , , , , , , , ,	8-8-0	
22. Norv Turner (1994) 3-13-0 23. Terry Robiskie (2000) ^ 1-2-0 24. Marty Schottenheimer (2001) 8-8-0 25. Steve Spurrier (2002) 7-9-0 26. Joe Gibbs** (2004) 6-10-0	20. Joe Gibbs** (1981)	8-8-0	
23. Terry Robiskie (2000) \ 1-2-0 24. Marty Schottenheimer (2001) 8-8-0 25. Steve Spurrier (2002) 7-9-0 26. Joe Gibbs** (2004) 6-10-0	21. Richie Petitbon (1993)	4-12-0	
24. Marty Schottenheimer (2001) 8-8-0 25. Steve Spurrier (2002) 7-9-0 26. Joe Gibbs** (2004) 6-10-0	22. Norv Turner (1994)	3-13-0	
25. Steve Spurrier (2002) 7-9-0 26. Joe Gibbs** (2004) 6-10-0	23. Terry Robiskie (2000) ^	1-2-0	
26. Joe Gibbs** (2004) 6-10-0	24. Marty Schottenheimer (2001)	8-8-0	
		7-9-0	
2F I: F (2000)	26. Joe Gibbs** (2004)	6-10-0	
27. Jim Zorn (2008) 8-8-0	27. Jim Zorn (2008)	8-8-0	
28. Mike Shanahan (2010) 6-10-0	28. Mike Shanahan (2010)	6-10-0	

[^] Season truncated by serving as Interim Head Coach



REDSKINS HISTORY: DEBUT GAMES

The men who have served as head coach of the Redskins are a combined 10-14-3 in their head coaching debuts with the franchise:

Coach	Game (Date)	Result
1. Wray	vs. Brooklyn (10/2/1932)	14-0 L
2. Dietz	at Green Bay (9/17/1933)	7-7 T
3. Casey	vs. Brooklyn (9/29/1935)	7-3 W
4. Flaherty	at Pittsburgh (9/13/1936)	10-0 L
5. Bergman	vs. Brooklyn (10/10/1943)	27-0 W
6. DeGroot	at Philadelphia (10/8/1944)	31-31 T
7. Edwards	vs. Pittsburgh (9/29/1946)	14-14 T
8. Whelchel	at Chi. Cardinals (9/26/1949)	38-7 L
9. Ball	vs. Philadelphia (11/13/1949)	44-21 L
10. Todd	vs. Chi. Cardinals (10/21/1951)	7-3 W
11. Lambeau	at Chi. Cardinals (9/29/1952)	23-7 W
12. Kuharich	at San Francisco (9/26/1954)	41-7 L
13. Nixon	at Chi. Cardinals (9/27/1959)	49-21 L
14. McPeak	at San Francisco (9/17/1961)	35-3 L
15. Graham	vs. Cleveland (9/11/1966)	38-14 L
16. Lombardi	at New Orleans (9/21/1969)	26-20 W
17. Austin	at San Francisco (9/20/1970)	26-17 L
18. Allen	at St. Louis Cardinals (9/19/1971)	24-17 W
19. Pardee	at New England (9/3/1978)	16-14 W
20. Gibbs**	vs. Dallas (9/6/1981)	26-10 L
21. Petitbon	vs. Dallas (9/6/1993)	35-16 W
22. Turner	vs. Seattle (9/4/1994)	28-7 L
23. Robiskie	at Dallas (12/10/2000)	32-13 L
24. Schottenheimer	at San Diego (9/9/2001)	30-3 L
25. Spurrier	vs. Arizona (9/8/2002)	31-23 W
27. Zorn	at NY Giants (9/4/2008)	16-7 L
28. Shanahan	vs. Dallas (9/12/2010)	13-7 W

^{**} Gibbs' second debut with the Redskins came on Sept. 12, 2004 in a 16-10 home win against the Tampa Bay Buccaneers.



^{*} Arena Football League

^{**} Considered both the 20th and 26th head coach in franchise history



HEAD COACH JAY GRUDEN

Jay Gruden was named the 29th head coach of the Washington Redskins on January 9, 2014.

Excluding interim coaches, Gruden, 46 at the time of his hiring, became the team's youngest head coaching hire since hiring eventual Pro Football Hall of Famer Joe Gibbs at 40 years of age in 1981. He became the first Redskins coach hired directly from an offensive coordinator role on another team since Norv Turner in 1994.

Before joining the Redskins, Gruden spent his previous three seasons as offensive coordinator for the Cincinnati Bengals. In his tenure in Cincinnati, the Bengals averaged 10 wins a season, making three consecutive playoff appearances and earning an AFC North championship in 2013. Members of the Bengals' offense accounted for seven Pro Bowl selections in his three seasons in Cincinnati.

Gruden was tasked with the development of quarterback Andy Dalton, a 2011 second-round pick. In three seasons together, Gruden helped Dalton to a 30-18 regular season record as a starter (.625), as Dalton's 30 wins in that time frame ranked tied for fifth-most among NFL quarterbacks. Dalton's 80 passing touchdowns rank third-most in NFL history for a quarterback in his first three seasons, trailing only Dan Marino (98) and Peyton Manning (85).

Prior to joining the Bengals, Gruden served two years with the Florida Tuskers of the United Football League from 2009-10. In 2009, Gruden served as offensive coordinator under current Redskins defensive coordinator Jim Haslett as the Tuskers compiled a 6-0 regular season record and earned a UFL championship game berth. In 2010, he assumed the roles of head coach and general manager and led the Tuskers to their second consecutive championship game appearance.


Gruden coached for seven seasons (2002-08) with the Tampa Bay Buccaneers, earning a Super Bowl championship ring as an offensive assistant in 2002. There he worked under his brother, Jon, then the Bucs' head coach, and current Redskins Executive Vice President/General Manager Bruce Allen, the Bucs' general manager from 2004-08. Gruden helped guide the Buccaneers to the team's first league championship, a 48-21 victory in Super Bowl XXXVII.

Gruden also ranks among the most outstanding players and coaches in the history of the Arena Football League, having won six combined league championships – four as a quarterback and two as a head coach. Gruden played quarterback (2002-03) and served as head coach (2004-08) of the AFL's Orlando Predators, all while simultaneously working as an offensive assistant with the Buccaneers. In all, Gruden served as head coach of the Predators for nine seasons (1998-2001 and 2004-08), leading the Predators to four championship game appearances and two league titles as a coach. During a two-year hiatus from coaching the Predators in 2002-03, he returned to the playing field as Orlando's quarterback, leading the Predators to playoff appearances in both seasons.

In his eight seasons as a player in the AFL, Gruden completed 1,673-of-2,775 passes (60.3 percent) for 21,578 yards with 398 touchdowns and 99 interceptions. In addition to his time with Orlando, he spent six seasons (1991-96) at quarterback for the Tampa Bay Storm, winning four AFL titles and being named MVP of ArenaBowl VII in 1993. He was also named the 1992 AFL Most Valuable Player and was honored with induction into the AFL Hall of Fame in 1999.

Gruden played quarterback for four seasons for former Redskins draft pick Howard Schnellenberger at the University of Louisville (1985-88) and was a two-time team MVP.

Gruden was born March 4, 1967 in Tiffin, Ohio. He and his wife, Sherry, have three sons — J.J., Joey and Jack.



Jay Gruden, 46, became the youngest head coach hired by the Redskins on a non-interim basis since the team hired 40-year-old Joe Gibbs in 1981.

GRUDEN FOOTBALL TIMELINE

1985-88: Quarterback, University of Louisville1989: Student Assistant, University of Louisville

1990: Quarterback, Barcelona Dragons and Sacramento Surge ^

1990-91: Graduate Assistant, University of Louisville
1991-96: Quarterback, Tampa Bay Storm (AFL)
1997: Offensive Coordinator, Nashville Kats (AFL)
1998-2001: Head Coach, Orlando Predators (AFL)
2002-08*: Offensive Assistant, Tampa Bay Buccaneers

2002-03*: Quarterback, Orlando Predators 2004-08*: Head Coach, Orlando Predators

2009: Offensive Coordinator, Florida Tuskers (UFL)

2010: Head Coach, Florida Tuskers

2011-13: Offensive Coordinator, Cincinnati Bengals2014: Head Coach, Washington Redskins

^ World League of American Football

* Held jobs concurrently



WHAT THEY SAID ABOUT GRUDEN'S HIRE

"I'm ecstatic for Jay. From the first time we met I've been a Jay Gruden fan, and I'm grateful for what he did for us, his work with a young quarterback and helping take us where we've been, the last three seasons in the playoffs. I knew he might get this kind of opportunity, of course, so it's not a surprise, and I just wish him all the best."

- Bengals Head Coach Marvin Lewis Coached with Gruden for the Cincinnati Bengals from 2011-13

"Jay's first year was my rookie year, and it was cool coming in together and growing and getting better. One thing that really helped make it smooth for me was that from the start, Jay was big on asking my input, what I'm most comfortable with and any ideas I had. With Jay I had a very positive transition from college to the NFL. I feel fortunate to have had him as my only pro coordinator. He's helped me in a lot of ways."

- Bengals quarterback Andy Dalton Coached by Gruden on the Cincinnati Bengals from 2011-13

"I'm really proud of my brother. He's worked extremely hard to get this opportunity. The Washington Redskins are one of the great NFL franchises. I fully expect him to make the most of this opportunity."

- Monday Night Football analyst Jon Gruden Jay's brother, coached together with Tampa Bay from 2002-08

"I think it was a great hire... The Grudens have a coaching history in that family. The dad worked with the 49ers, and I knew him, and then I know Jon. They're well-suited, they know the ins and outs of this, besides the X's and O's and all that. They know how to handle people, they know what comes with the job, the pressures and all. So I think they did their homework and came up with a guy that will be suited well for the town and for the organization and the football part of it."

- Former Redskins General Manager Bobby Beathard, as told to ESPN 980

"The Washington Redskins got it right Thursday in hiring Jay Gruden as their next head coach."

- Jason Reid of The Washington Post in his Jan. 9 column



On Jan. 9, 2014, Redskins President/General Manager Bruce Allen (right) introduced Jay Gruden as the 29th head coach in franchise history. "There's a great history here for the Washington Redskins and there's a lot of pride here," Gruden said. "They [fans] want a winner. They don't expect anything else."

"I called him and left a message. I said, 'Hey, congratulations for this wonderful opportunity that the Redskins have given you and that you're my pride and joy because you've exemplified, more than any of my quarterbacks, perseverance, mental toughness, team above self and just plain stubbornness.' He was my quarterback at Louisville in the first year where we went 2-9. He was my quarterback when we went [3-8] and in the third year we go [3-7-1]. Then for his senior year we go 8-3 and even at 8-3 we couldn't get a bowl yet... He persevered and took the long trip. He didn't go up a smooth trail. He took a winding, hard trail to a head coaching job in the National Football League by being the best quarterback that ever was in Arena Football and being the best coach we've ever had in Arena Football. So now he gets his due reward."

> - Former Coach Howard Schnellenberger Coached Gruden at Louisville from 1985-88

"We are very excited for Jay to seize this incredible opportunity with the Washington Redskins. He was an exceptional player and coach in the AFL for many years and has been a tremendous ambassador for the sport of Arena Football. We are proud of all that Jay has been able to accomplish since he first stepped onto an AFL field in 1991 and we look forward to seeing him do great things in Washington for years to come."

- Arena Football League Commissioner Jerry B. Kurz



THE GRUDEN FILE

GRUDEN BY THE NUMBERS

21,578

Career passing yards in the AFL

4 778

Career postseason passing yards in the AFL, third-most all-time

4,136

Passing yards by the 2013 Bengals, a team record

1999

Year of induction into the AFL Hall of Fame

430

Points scored by the 2013 Bengals, third-most in Cincinnati history

398

Career AFL passing touchdowns

84.0

Percentage of goal-to-go drives culminating in TDs for the 2013 Bengals, tops in the NFL $\,$

80

Andy Dalton passing TDs under Gruden, third-most in an NFL player's first three years

<u>13</u>

Combined years as a quarterback in the NCAA, WLAF and AFL

<u>10</u>

NFL seasons coaching with the Buccaneers (2002-08) and Bengals (2011-13)

6

Arena Bowl championships (four as a player, two as a coach)

<u>5</u>

NFL teams, including Gruden's Bengals, to make three playoff appearances from 2011-13

4

Ranking by the AFL on its 2012 list of the league's 25 Greatest Players

REDSKINS COACHING HISTORY

The Washington Redskins have had 28 different head coaches preside over 29 head coaching tenures in team history.

	<u> </u>	
1.	Lud Wray	1932
2.	Lone Star Dietz	1933-34
3.	Eddie Casey	1935
4.	Ray Flaherty	1936-42
5.	Arthur "Dutch" Bergman	1943
6.	Dudley DeGroot	1944-45
<i>7</i> .	A.G. "Turk" Edwards	1946-48
8.	John Whelchel	1949
9.	Herman Ball	1949-51
10.	Dick Todd	1951 (Interim)
11.	Earl "Curly" Lambeau	1952-53
12.	Joe Kuharich	1954-58
13.	Mike Nixon	1959-60
14.	Bill McPeak	1961-65
15.	Otto Graham	1966-68
16.	Vince Lombardi	1969
17.	Bill Austin	1970
18.	George Allen	1971-77
19.	Jack Pardee	1978-80
20.	Joe Gibbs**	1981-92
21.	Richie Petitbon	1993
22.	Norv Turner	1994-2000
23.	Terry Robiskie	2000 (Interim)
24.	Marty Schottenheimer	2001
25.	Steve Spurrier	2002-03
<i>26.</i>	Joe Gibbs**	2004-07
27.	Jim Zorn	2008-09
28.	Mike Shanahan	2010-13
29.	Jay Gruden	2014
		_

Pro Football Hall of Famers bolded and italicized.

PASSING RUSHING Year **Team** Comp Att **Pct** Yds Rating TD Int Att Yds TD 1991 Tampa Bay Storm 127 199 63.8 96.4 1504 26 11 17 55 2 1992 Tampa Bay Storm 188 107.6 50 305 61.6 2568 15 13 0 1993 Tampa Bay Storm 59.9 2526 99.9 187 312 41 14 15 15 1 1994 Tampa Bay Storm 206 56.0 98.1 49 12 368 2622 2 1995 Tampa Bay Storm 198 352 56.3 2787 100.2 45 11 20 7 0 1996 Tampa Bay Storm 274 61.9 3616 114.0 70 14 8 0 443 -14 2002 Orlando Predators 310 501 61.9 3621 101.1 68 20 7 -4 0 2 2003 Orlando Predators 183 295 62.0 2334 123.5 49 2 3 0 **TOTAL** 1673 2775 60.3 21578 105.7 398 99 92 130

HONORS: Most Valuable Player (1992), First-Team All-Arena (1992), All-Star Game (1993), First-Team All-Arena (1995), 10th Anniversary Team (1996), AFL Hall of Fame Inductee (1999), All-ArenaBowl Team (1999), Second-Team 15th Anniversary Team (2001), 20 Greatest Players - No. 4 (2006), 25 Greatest Players - No. 4 (2012)

ARENABOWL APPEARANCES: ArenaBowl V Champion (Quarterback, Tampa Bay Storm, 1991), ArenaBowl VII Champion* (Quarterback, Tampa Bay Storm, 1993), ArenaBowl XI Champion (Quarterback, Tampa Bay Storm, 1996), ArenaBowl XII Champion (Head Coach, Orlando Predators, 1998), ArenaBowl XIII Runner-up (Head Coach, Orlando Predators, 1999), ArenaBowl XIV Champion (Head Coach, Orlando Predators, 2000), ArenaBowl XX Runner-up (Head Coach, Orlando Predators, 2006)

* Named ArenaBowl VII Most Valuable Player

AFL COACHING RECORD: 93-61 (.604)

^{**} Considered both the 20th and 26th head coach in franchise history





2013 LEAGUE LEADERS

Redskins Offense

- Finished third in the NFL in rushing yards per attempt (4.8)
- Finished tied for second in the NFC and tied for third in the NFL in third down conversions (95)
 - Finished fourth in the NFL in 10+ yard rushes (61)
- Finished fourth in the NFC and fifth in the NFL in rushing yards per game (135.3)
- Finished fifth in the NFL in 10+ yard rushes efficiency (13.5%)
- Finished tied for fourth in the NFC and tied for sixth in the NFL in two-point conversions (2)
- Finished sixth in the NFC and seventh in the NFL in first downs rushing efficiency (24.7%)
- Finished sixth in the NFC and seventh in the NFL in rushing first downs (112)
- Finished fourth in the NFC and ninth in the NFL in pass attempts per game (38.2)
- Finished sixth in the NFC and ninth in the NFL in total yards per game (369.7)
- Finished tied for sixth in the NFC and tied for ninth in the NFL in first downs per game (20.6)
- Finished fifth in the in NFC and 10th in the NFL in offensive touches (808)
- Finished fifth in the NFC and tied for 10th in the NFL in average time of possession (30:42)
 - Finished sixth in the NFC in rush attempts per game (28.3)
 - Finished sixth in the NFC in least times sacked per passing play (6.6)
 - Finished tied for sixth in the NFC in rushing touchdowns (14)
 - Finished seventh in the NFC in third down efficiency (40.4%)

Redskins Defense

- Finished second in the NFL in least third down conversions allowed
 (66)
 - Finished tied for third in the NFL in rushes stuffed (50)
 - Finished tied for fourth in the NFL in most stuffed yards (124)
- Finished fifth in the NFC and sixth in the NFL in rushes stuffed efficiency (11.3%)
- Finished tied for second in the NFC and tied for third in the NFL in interception return touchdowns (4)
- Finished tied for second in the NFC and tied for third in the NFL in defensive touchdowns (5)
- Finished fourth in the NFC and tied for sixth in the NFL in total return touchdowns (5)
- Finished second in the NFC and fourth in the NFL in third down efficiency allowed (34.0%)
- Finished third in the NFC and eighth in the NFL in opponents' fumbles return yards (82)
- Finished fifth in the NFC in least pass completions allowed per game (21.1)
 - Finished seventh in the NFC in most sacks per passing play (6.5)

Redskins Special Teams

- Finished tied for third in the NFC and tied for eighth in the NFL in 30-39 yard field goals made (10)
 - Finished seventh in the NFC in kick return average against (22.3)

Redskins Players

- Pierre Garçon finished first in the NFL in receptions (113)
- Garçon finished first in the NFL in receptions per game (7.1)
- Garçon finished first in the NFC and second in the NFL among wide receivers in yards after catch (672)
- Garçon finished first in the NFC and tied for second in the NFL among wide receivers in fourth quarter receptions (33)
- Garçon finished first in the NFC and tied for second in the NFL in receptions on third & 8+ yard plays (16)

- Garçon finished tied for second in the NFL in third-down receptions (32)
- Garçon finished tied for second in the NFL in third-down receptions that resulted in first downs (24)
- Garçon finished tied for second in the NFC and tied for fourth in the NFL in receptions on third & 3-7 yard plays (14)
- Garçon finished fourth in the NFC and sixth in the NFL in 25+ yard receptions (14)
- Garçon finished fifth in the NFC and sixth in the NFL scrimmage yards per touch (11.9)
- Garçon finished third in the NFC and eighth in the NFL in receiving yards (1,346)
- Garçon finished third in the NFC and eighth in the NFL in receiving yards per game (84.1)
- Garçon finished tied for fourth in the NFC and tied for eighth in the NFL in 100+ yard receiving games (5)
- Garçon finished tied for third in the NFC and tied for ninth in the NFL in receptions on first down (36)
- Garçon finished sixth in the NFC among wide receivers in receiving first downs (60)
- Robert Griffin III finished sixth in the NFC in pass attempts per game (35.1)
- Griffin III finished sixth in the NFC in pass completions per game (21.1)
 - Griffin III finished sixth in the NFC in passing yards per game (246.4)
 - DeAngelo Hall finished first in the NFL in defensive touchdowns (3)
- Hall finished tied for first in the NFL in interception return touchdowns (2)
- Hall finished first in the NFC and second in the NFL in fumble return yards (75)
 - Hall finished tied for seventh in the NFC in forced fumbles (3)
- Hall finished tied for eighth in the NFC and tied for 11th in the NFL in interceptions (4)
- Ryan Kerrigan finished tied for fourth in the NFC and tied for seventh in the NFL in forced fumbles (4)
- Alfred Morris finished first in the NFL in rushing yards after contact (678)
 - Morris finished first in the NFL in 20+ yard rushes (10)
- Morris finished third in the NFC and fourth in the NFL in broken tackles (17)
- Morris finished third in the NFC and fourth in the NFL in rushing yards (1,275)
- Morris finished fifth in the NFC and sixth in the NFL in rushing yards per game (79.7)
- Morris finished seventh in the NFC and eighth in the NFL rushing first downs (57)
- Morris finished tied for sixth in the NFC and tied for eighth in the NFL in rushing attempts (267)
- Morris finished tied for seventh in the NFC and tied for eighth in the NFL in 10+ yard rushes (29)
- Morris finished tied for sixth in the NFC and tied for ninth in the NFL 100+ yard rushing games (3)
- Morris finished sixth in the NFC and 10th in the NFL among running backs in yards per rush (4.6)
- Morris finished tied for seventh in the NFC in rushing attempts per
- Brian Orakpo finished tied for fifth in the NFC and tied for sixth in the NFL in fumble recoveries (2)
 - Orakpo finished 10th in the NFC in sacks (10.0)
- Jordan Reed finished second in the NFL among rookie tight ends in receiving yards (499)
- Reed finished tied for second in the NFC and tied for seventh in the NFL among rookies in receptions (45)
- Josh Wilson finished tied for second in the NFL in fumble recoveries







The Washington Redskins concluded their preseason with a 24-10 win against the Tampa Bay Buccaneers in front of an announced crowd of 50,239 at Raymond James Stadium on Thursday.

The Redskins concluded the preseason with a 3-1 record. 2014 marked the fourth consecutive preseason the Redskins have finished with a winning record and the fifth consecutive preseason they've finished .500 or better.

The Redskins are 13-3 in their last 16 preseason contests.

The Redskins finished the preseason fourth in the NFL in yards per game (366.8) and yards per play (5.64). The Redskins' defense finished third in the league in yards allowed per game (253.3).

The Redskins concluded their preseason against the Buccaneers for the fourth consecutive year. Washington secured victories against Tampa Bay in the final preseason game across each of the 2011-13 preseasons, including a 29-24 home win in 2011, a 30-3 home win in 2012 and a 30-12 road win last preseason.

The Redskins have won five straight preseason contests against Tampa Bay. Washington's last preseason loss to Tampa Bay came during the 2000 preseason.

The Redskins are now 9-5 all-time against the Buccaneers in preseason play.

Head Coach **Jay Gruden** returned to Tampa Bay, where he served as an offensive assistant from 2002-08, helping the team to a 48-21 victory in Super Bowl XXXVII.

The Redskins outgained the Buccaneers, 443-157. If the Redskins' 157 yards allowed had come in regular season play, it would have represented the team's best defensive performance by total yardage since holding the Dallas Cowboys to 147 yards on Dec. 20, 2007.

The Redskins outgained the Buccaneers, 197-14, in the first half. If the Redskins' 14 first-half yards allowed had come in regular season play, it would have marked the lowest first-half yardage output by a Redskins opponent in records dating back to 1990.

Defensive end **Clifton Geathers** recorded his second sack of the preseason, dropping Buccaneers quarterback Mike Kafka for a nine-yard loss in the first quarter.

Geathers previously recorded a sack of Cleveland quarterback Connor Shaw in the second week of the preseason.

Geathers added another sack in the fourth quarter, giving him 3.0 for the preseason and tying him with linebacker Ryan Kerrigan for the team lead in the 2014 preseason.

Kicker **Kai Forbath** converted a 45-yard field goal in the first quarter, his fourth successful field goal attempt of the preseason.

Washington scored first in three of its four games this preseason. The Redskins scored first in six of 16 games during the 2013 regular season.

Linebacker **Gabe Miller** recorded his first forced fumble and first fumble recovery of the preseason in the first quarter. Miller earned his second sack of the preseason on the play, forcing a Kafka fumble that he recovered and carried six yards to the Tampa Bay 2-yard line.

On the following possession, wide receiver **Ryan Grant** caught his second touchdown reception of the preseason, hauling in a two-yard pass from quarterback **Colt McCoy** in the second quarter to give the Redskins a 10-0 lead.

Grant finished the preseason as Washington's leading receiver, catching 14 passes for 165 yards.

Defensive end **Frank Kearse** recorded his first sack of the preseason, dropping Kafka for a five-yard loss on third down in the second quarter.

Running back **Lache Seastrunk** scored his first touchdown of his preseason career, taking a **McCoy** pass 80 yards for a touchdown in the third quarter.

The touchdown pass was the fourth of the preseason for **McCoy**, who made his first preseason start with Washington.

The 80-yard pass from **McCoy** and **Seastrunk** was the Redskins' longest play of the preseason. The Redskins' previous long was a 49-yard pass from **Robert Griffin III** to **Andre Roberts** vs. Cleveland.

Running back **Silas Redd** scored his first touchdown of the preseason on a one-yard run in the fourth quarter.

Redd finished the preseason as Washington's leading rusher, carrying 34 times for 157 yards (4.6 avg.).

REDSKINS DEF. BUCCANE	EERS, 2	24-10
	Redskins	Buccaneers
TOTAL FIRST DOWNS	24	12
By Rushing	13	5
By Passing	10	6
By Penalty	1	1
THIRD DOWN EFFICIENCY	3-9-33%	2-10-20%
FOURTH DOWN EFFICIENCY	0-0-0%	0-1-0%
TOTAL NET YARDS	443	157
Total Offensive Plays (inc. times thrown passing)	66	49
Average gain per offensive play	6.7	3.2
NET YARDS RUSHING	127	92
Total Rushing Plays	36	28
Average gain per rushing play	3.5	3.3
Tackles for a loss-number and yards	6-9	4-5
NET YARDS PASSING	316	65
Times thrown - yards lost attempting to pass	1-5	4-31
Gross yards passing	321	96
PASS ATTEMPTS-COMPLETIONS-HAD INTERCEPTE	ED 29-22-2	17-9-0
Avg gain per pass play (inc.# thrown passing)	10.5	3.1
KICKOFFS Number-In End Zone-Touchbacks	5-5-1	3-3-3
PUNTS Number and Average	3-44.7	6-49.7
Had Blocked	0	0
FGs - PATs Had Blocked	0-0	0-0
Net Punting Average	41.7	48.2
TOTAL RETURN YARDAGE (Not Including Kickoffs)	9	24
No. and Yards Punt Returns	5-9	1-9
No. and Yards Kickoff Returns	0-0	4-101
No. and Yards Interception Returns	0-0	2-15
PENALTIES Number and Yards	4-45	2-10
FUMBLES Number and Lost	0-0	2-1
TOUCHDOWNS	3	1
Rushing	1	0
Passing	2	1
EXTRA POINTS Made-Attempts	3-3	1-1
Kicking Made-Attempts	3-3	1-1
FIELD GOALS Made-Attempts	1-2	1-1
RED ZONE EFFICIENCY	2-4-50%	0-1-0%
GOAL TO GO EFFICIENCY	2-3-67%	0-0-0%
SAFETIES	0	0
FINAL SCORE	24	10
TIME OF POSSESSION	34:19	25:41



THE OPPONENT

Head coach ton Texans i 2013 cam 2-14, fin Quar terin 2011 nin tax

Head coach Bill O'Brien leads the Houston Texans into the 2014 season following a 2013 campaign in which the Texans went 2-14, finishing fourth in the AFC South.

Quarterback Ryan Fitzpatrick is en-

tering his first year with Houston. In 2013, he appeared in 11 games with nine starts for the Tennessee Titans, completing 217-of-350 pass attempts for 2,454 yards with 14 touchdowns and 12 interceptions and an 82.0 quarterback rating.

Running back Arian Foster is returning for his sixth NFL season in 2014. Foster started eight games in 2013, rushing for 542 yards on 121 attempts (4.5 avg.). In five seasons with Houston from 2009-13, Foster rushed for 5,063 total yards on 1,131 carries with 45 touchdowns, all Texans franchise records.

Receiver Andre Johnson returns for his 12th NFL season (all with Houston) in 2014. Last season, Johnson caught 109 passes for 1,407 yards (12.9 avg.). In 12 seasons with Houston, he has accumulated 927 receptions for 12,661 yards with 61 touchdowns, all team records. For his career, Johnson has five career 100-catch seasons and seven 1,000-yard receiving seasons.

Defensive end J.J. Watt was Houston's second-leading tackler in 2013 with 80 total tackles, trailing only current Redskin Darryl Sharpton. Watt led the team with 10.5 sacks and has posted 217 tackles and 36.5 sacks in four NFL seasons. Cornerback Johnathan Joseph led the Texans a year ago with three interceptions.

Randy Bullock handles kicking duties for Houston. Bullock was 26-of-35 on field goal attempts last season (74.3 percent). Shane Lechler punted 88 times with a 47.6-yard average. Keshawn Martin is expected to handle both kick and punt return duties for Houston. In 2013, Martin had 36 returns for 947 yards on kick returns and added 343 return yards on 39 punts.

MATCHU	P: 2013 NFL	RANKINGS
	OFFENSE	
REDSKINS		TEXANS
23	Pts/Game	31
17	Yds/Play	22
9	Yds/Game	11
5	Rush Yds/Game	20t
16	Pass Yds/Game	15
11	3rd Down Pct.	21
10	Time of Poss.	6
	DEFENSE	
REDSKINS		TEXANS
30t	Pts/Game	24t
27	Yds/Play	14
18	Yds/Game	7
17	Rush Yds/Game	23
20	Pass Yds/Game	3
4	3rd Down Pct.	8

BILL O'BRIEN

Bill O'Brien is entering his first season with the Houston Texans. He is the third head coach in franchise history and brings 21 years of collegiate and NFL coaching experience to the Texans.

O'Brien is a former Penn State head coach and New England Patriots offensive coordinator. In the five years prior to his tenure at Penn State, O'Brien helped lead the New England Patriots to a pair



of Super Bowl berths, first as an offensive assistant in 2007 and then again in 2011 as offensive coordinator.

As the head coach at Penn State, the team won eight of its final 10 games to finish the 2012 season 8-4. Penn State averaged 437.0 yards per game in conference play to the lead the Big Ten. His offense produced the conference's top rusher (Zach Zwinak), receiver (Allen Robinson) and passer (Matt McGloin). The team produced six first-team all-conference picks.

The Nittany Lions posted a 7-5 record in 2013 and had upset wins against 18th-ranked Michigan and 14th-ranked Wisconsin in the season finale. In that season, 12 Nittany Lions earned all-conference recognition.

Prior to his tenure at Penn State, O'Brien was first an offensive assistant coach for the Patriots in 2007. In 2008, he was the wide receivers coach. From 2009-10, he was the quarterbacks coach. He became the offensive coordinator/quarterbacks coach in 2011.

The Patriots earned the top seed in the AFC with a 13-3 record and advanced to Super Bowl XLVI with O'Brien coordinating the offense in 2011. New England led the AFC in scoring and ranked third in the NFL with 32.1 points per game, and ranked second in the NFL in total offense (428.0 yards per game) and passing (317.8).

In O'Brien's second season as quarterbacks coach with the Patriots in 2010, Brady was selected the first unanimous Associated Press NFL MVP after leading the Patriots to an NFL-best 14-2 mark. Brady led the AFC in attempts (1,668), completions (1,096), touchdown passes (103), interception percentage (1.7) and passer rating (104.0), and ranked second in the conference in passing yards (13,533) while O'Brien was his position coach from 2009-11.

O'Brien began his coaching career at Brown in 1993 as a tight ends coach before serving as inside linebackers coach in 1994. He joined George O'Leary's Georgia Tech staff in 1995 as a graduate assistant, helping the Yellow Jackets to bowl appearances in each of his last six seasons. Working with offensive coordinator Ralph Friedgen, O'Brien coached Georgia Tech's running backs from 1998-2000, helping the Yellow Jackets claim the 1998 Atlantic Coast Conference title and a Gator Bowl win. O'Brien was then promoted to Georgia Tech's offensive coordinator and quarterbacks coach in 2001 and assistant head coach in 2002.

O'Brien joined Friedgen's staff at Maryland in 2003 as running backs coach. The Terrapins finished second in the ACC in rushing in his first season and defeated West Virginia, 41-7, in the Gator Bowl. Following two years in College Park, O'Brien served as offensive coordinator and quarterbacks coach at Duke from 2005-06 before joining the Patriots' coaching staff.

Born in Dorchester, Mass., O'Brien grew up in the Boston suburb of Andover and played linebacker and defensive end at Brown from 1990-92. He graduated with a double concentration in political science and organizational behavioral management in 1992.

O'Brien and his wife, Colleen, have two sons: Jack, 11, and Michael, 8.





REDSKINS/TEXANS CONNECTIONS

Former Texans on Redskins:

LB Darryl Sharpton (2010-13)

Former Redskins on Texans:

Wide Receivers Coach Stan Hixon (2004-09)

Texans from the D.C./Maryland/Virginia area:

T Duane Brown (Richmond, Va.)

Defensive Coordinator Romeo Crennel (Lynchburg, Va.)

Redskins from Texas:

Tight Ends Coach Wes Phillips (Houston)

Strength and Conditioning Coach Ray Wright (Fort Worth)

WR Ryan Grant (Beaumont)

QB Robert Griffin III (Copperas Cove)

G Josh LeRibeus (Richardson)

QB Colt McCoy (Tuscola)

LB Brian Orakpo (Houston)

WR Aldrick Robinson (Waxahachie)

LB Keenan Robinson (Plano)

T Trent Williams (Longview)

Texans who went to college in the D.C./Maryland/Virginia area:

T Duane Brown (Virginia Tech)

RB Jonathan Grimes (William & Mary)

T Will Yeatman (Maryland)

Redskins who went to college in Texas:

QB Robert Griffin III (Baylor)

QB Colt McCoy (Texas)

LB Brian Orakpo (Texas)

LB Keenan Robinson (Texas)

WR Aldrick Robinson (SMU)

G Josh LeRibeus (SMU)

Notable Pro Connections:

DL Chris Baker (2010), DE Clifton Geathers (2010) and Texans SS Chris Clemons (2009-13) all played together at Miami.

DE Frank Kearse played with Texans T Will Yeatman in 2011 at Miami.

CB E.J. Biggers (2009-12), LB Adam Hayward (2007-13) and Texans CB Elbert Mack (2008-11) all played together at Tampa Bay.

CB E.J. Biggers (2009-12) and LB Adam Hayward (2007-13) both worked with Texans Special Teams Coordinator Bob Ligashesky (2012) when Ligashesky served as the Special Teams Coordinator at Tampa Bay.

CB Tracy Porter played with Texans LB Mike Mohamed at Denver in

S Ryan Clark (2006-13) worked with Texans Special Teams Coordinator Bob Ligashesky (2007-09) when Ligashesky held multiple coaching roles at Pittsburgh.

LB Gabe Miller (2011), Texans NT Jerrell Powe (2011-13), Texans FS Kendrick Lewis (2010-13), and Texans Defensive Coordinator Romeo Crennel (2010-12) all worked together at Kansas City.

LB Akeem Jordan and Texans NT Jerrell Powe played together in 2013 at Kansas City.

CB DeAngelo Hall played with Texans T Tyson Clabo in 2007 at Atlanta. CB DeAngelo Hall played with Texans P Shane Lechler in 2008 at Oakland.

G/C Kory Lichtensteiger worked with Texans Secondary Coach John Butler when Butler served as the Special Teams Coordinator/Linebackers Coach in 2009 at Minnesota.

S Duke Ihenacho and Texans LB Mike Mohamed played together in 2012 at Denver.

Head Coach Jay Gruden, Defensive Backs Coach Raheem Morris and Texans CB Elbert Mack all worked together in 2008 at Tampa Bay.

Defensive Coordinator Jim Haslett and Texans Special Teams Coordinator Bob Ligashesky worked together in 2006 at St. Louis.

Wide Receivers Coach Ike Hilliard worked with Texans SS Chris Clemons in 2011 when Hilliard served as the Assistant Wide Receivers Coach at Miami

Offensive Quality Control Coach Jake Peetz and Texans LB Mike Mohamed worked together in 2012 at Jacksonville.

Notable College Connections:

CB Bashaud Breeland, DE Jarvis Jenkins and Texans WR DeAndre Hopkins all played together in 2010 at Clemson.

DE Jarvis Jenkins played with Texans SS Chris Clemons in 2008 at Clemson.

LB Will Compton (2009-12), RB Roy Helu, Jr. (2007-10), G Spencer Long (2009-13), TE Niles Paul (2007-10), Texans LB Jason Ankrah (2009-13) and Texans DE Jared Crick (2007-11) all played together at Nebraska.

QB Kirk Cousins (2007-11), S Trenton Robinson (2008-11) and Texans WR Keshawn Martin (2008-11) all played together at Michigan State.

S Bacarri Rambo, Texans C Ben Jones and Texans MLB Akeem Dent all played together from 2008-10 at Georgia.

LS Nick Sundberg (2005-08), WR DeSean Jackson (2005-07) and Texans LB Mike Mohamed (2006-10) all played together at California.

WR Santana Moss (1997-00), Texans WR Andre Johnson (1999-02) and Texans C Chris Myers (2000-03) all played together at Miami.

SPOTLIGHT: BACARRI RAMBO

Drafted by the Redskins in the sixth round of the 2013 NFL Draft, Bacarri Rambo is entering his second NFL season. As a rookie in 2013, the former Georgia All-American recorded 43 total tackles and one sack in 11 games with three starts. Here is a better look of Rambo under the helmet:

Would you rather have an interception or a sack?

"I say getting an interception or a pick-six. A touchdown is more exciting because it may change the game. You help the offense out by putting points on the board, but if you stop somebody or prevent them from scoring, it doesn't mean the offense will put points on the board. But if you go out there and get a touchdown, you stop them but also help the offense by putting points on the board."

What are your hobbies off the field?

"I'm usually at home spending time with the wife and kids. Offseason I'll be doing like wake surfing, I do a lot of swimming, I'm picking up the game of golf. I do a lot of outdoor stuff like ATV, mud bogging and all that type of stuff. Offseason I'm mostly outside."

How's your golf swing looking?

"Not too good right now. I'm still working on it. You know, it's probably the worst right now because you really have to work on your golf swing, and I haven't been able to. It's probably awful right now."

What about all the water sports? How did you get into that?

"My wife's parents have a lake house in South Carolina. They have a boat that makes humongous, beautiful wakes. I learned from my father-in-law, sisters-in-law and wife. I enjoy it a lot. That's my favorite part being at the lake."

What's your warmup song?

"I'd have to say Drake, '0 to 100.' You go 0 to 100 real quick. You've got to go hard. When you're in the locker room, you're at zero, but when you're on the field you've got to go from zero to 100. You got to get out there and go 100 percent."



REGULAR SEASON SERIES

Sunday's game between the Redskins and the Texans will be the fourth meeting between the two franchises since the Texans' inception in 2002. The Redskins are 2-1 all-time against Texans.

Included below is a list of all preseason games contested between the two franchises:

Date	Game	Result
12/22/2002	vs. Houston	26-10 W
9/24/2006	at Houston	31-15 W
9/19/2010	vs. Houston	30-27 (OT) L

The teams first met on Dec. 22, 2002. In that game, quarterback Patrick Ramsey threw two first half touchdowns to lead the Redskins to a 16-3 half-time lead and an eventual 26-10 victory at FedExField.

Four years later, the Redskins made their first trip to Reliant Stadium — now known as NRG Stadium — on Sept. 24, 2006. Quarterback Mark Brunell set an NFL record by completing 22 consecutive passes to open the game. Ladell Betts and Clinton Portis added 124 and 86 rushing yards, respectively, on 16 carries each as Washington scored 31 consecutive points bookended by two Houston touchdowns for a 31-15 Redskins win.

Though Sunday's game will represent the Redskins' second road game against the Texans, it will be the franchise's fourth game in Houston all-time. The Redskins faced the Houston Oilers in road games in 1975 and 1988

Washington can even its record in Houston at 2-2 with a win on Sunday. Included below are the three games played by the Redskins in Houston in franchise history:

Date	Game	Result
10/19/1975	at Houston Oilers 1	13-10 L
10/30/1988	at Houston Oilers 1	41-17 L
9/24/2006	at Houston Texans 2	31-15 W

¹Houston Astrodome

² Reliant Stadium (now NRG Stadium)



Quarterback Mark Brunell set an NFL record in the Redskins' last visit to Houston, completing 22 consecutive completions to open the game in a 31-15 Redskins victory.

RICHMOND IN REVIEW

The Redskins once again made their training camp home in Virginia's capital city of Richmond in 2014, welcoming packed crowds to the state-of-the-art Bon Secours Washington Redskins Training Center for a second consecutive year. The Redskins held 24 combined public practice or walk-through sessions across 15 open days from July 24 to Aug. 11.

The Redskins hosted a total of 164,789 people during camp, increasing their average daily attendance from 10,348 per day in the team's inaugural stint in Richmond in 2013 to 10,986 per day in 2014. In the first two years of hosting camp in the capital, the Redskins have welcomed in excess of 330,000 fans for sessions at the facility.

"This has been a great experience once again in Richmond," President/ General Manager Bruce Allen said on the team's final day in Richmond. "Mayor [Dwight C.] Jones and his staff did a great job for us. Gov. [Terry] McAuliffe's hospitality and enthusiasm was great for us. Bon Secours' staff did a fantastic job again. Our Charitable Foundation really had a great two or three weeks here."

"Overall from a coaching standpoint, I've said it before and I'll say it again, what you want is a place that's conducive for learning, a place where they can get better, get their needed treatment, and everything is provided here in a first-class fashion."

- Head Coach Jay Gruden on holding camp at the Bon Secours Washington Redskins Training Center in Richmond, Va.

This season, the Redskins added a new element to their camp experience in Richmond, hosting the New England Patriots for three days of joint sessions from Aug. 4-6. More than 62,000 people attended sessions during the three days with New England, which were preceded by an announced crowd of 20,447 for the team's annual Fan Appreciation Day on Aug. 2.

Following the team's final session, Head Coach Jay Gruden was asked what message he had for the people of Richmond.

"We've got to thank them all," Gruden said. "Everything was first-class, first-rate – from the practice fields to the way they kept them up to the facility inside here. Everything was clean and kept-up. Everything was very, very efficient."



Following each practice session at training camp, linebacker Trent Murphy (right) and other members of the Redskins participated in "Helmet Walk," a tradition instituted during the team's inaugural camp in Richmond, Va., last season. Members of the Redskins invited children from the crowd to walk the length of the field, hold players' helmets, receive autographs and interact with the team.



SERIES SUPERLATIVES

REDSKINS

DAGONIC		
PASSING		
Completions	28	Donovan McNabb, 09/19/10
Attempts	38	Donovan McNabb, 09/19/10
Yards	426	Donovan McNabb, 09/19/10
TDs	2	Patrick Ramsey, 12/22/02
RUSHING		
Attempts	20	Ladell Betts, 12/22/02
1		Kenny Watson, 12/22/02
Yards	124	Ladell Betts, 09/24/06
TDs	2	Clinton Portis, 09/24/06
		Clinton Portis, 09/19/10
RECEIVING		
Receptions	10	Santana Moss, 09/19/10
Yards	89	Santana Moss, 09/19/10
TDs	1	4 Times
		Last Time: Chris Cooley, 09/19/10
DEFENSE		
Sacks	2	Bruce Smith, 12/22/02
Interceptions	1	3 Times
1		Last Time: Carlos Rogers, 09/19/10
		TEXANS

<u> IEXANS</u>

PASSING		
Completions	38	Matt Schaub, 09/19/10
Attempts	52	Matt Schaub, 09/19/10
Yards	497	Matt Schaub, 09/19/10
TDs	3	Matt Schaub, 09/19/10
RUSHING		
Attempts	19	Arian Foster, 09/19/10
Yards	69	Arian Foster, 09/19/10
TDs	None	
RECEIVING		
Receptions	12	Andre Johnson, 09/19/10
Yards	158	Andre Johnson, 09/19/10
TDs	1	5 Times
		Last Time: Andre Johnson, 09/19/10
		Jacoby Jones, 09/19/10
		Kevin Walter, 09/19/10
DEFENSE		

Sacks

Interceptions

3

None

CAREER STATS VS. TEXANS

Projected Offensive Starters

QB Robert Griffin III:

First game vs. Texans

RB Alfred Morris:

First game vs. Texans

FB Darrel Young (one game):

No offensive stats recorded

WR Pierre Garçon (eight games):

29 rec., 333 yards, 1 TD

WR DeSean Jackson (one game):

3 rec., 84 yards

TE Jordan Reed:

First game vs. Texans

Projected Defensive Starters

(Stats according to STATS, INC.)

DE Chris Baker:

First game vs. Texans

NT Barry Cofield (two games):

9 tackles (7 solo)

DE Jason Hatcher (two games):

1 tackle (1 solo)

OLB Ryan Kerrigan:

First game vs. Texans

JLB Perry Riley, Jr.:

First game vs. Texans

MLB Keenan Robinson:

First game vs. Texans

OLB Brian Orakpo (one game):

4 tackles (3 solo), 1.0 sack, 1 PD

CB DeAngelo Hall (two games):

14 tackles (5 solo)

CB David Amerson:

First game vs. Texans

S Bacarri Rambo:

First game vs. Texans

S Ryan Clark (two games):

14 tackles (12 solo)

Mario Williams, 09/19/10



TALE OF THE TAPE (2013 REGULAR SEASON)

	<u>OFFENSE</u>			<u>DEFENSE</u>	
REDSKINS		TEXANS	REDSKINS		TEXANS
334	Points	276	478	Points	428
47	Points in 1st Quarter	64	126	Points in 1st Quarter	97
114	Points in 2nd Quarter	93	141	Points in 2nd Quarter	113
82	Points in 3rd Quarter	53	91	Points in 3rd Quarter	106
85	Points in 4th Quarter	60	120	Points in 4th Quarter	109
34	Offensive Touchdowns	26	59	Offensive Touchdowns	40
14	Rushing TDs	7	23	Rushing TDs	11
20	Passing TDs	19	29	Passing TDs	29
5	Returns	2	7	Returns	8
21	Field Goals	26	21	Field Goals	30
5915	Yards From Scrimmage	5556	5665	Yards From Scrimmage	5081
369.7	Yards Per Game	347.3	354.1	Yards Per Game	317.6
1107 5.3	Total Plays	1089 5.1	993 5.7	Total Plays	970 5.2
3.3 30/15	Avg. Per Play Fumbles/Lost	21/9	19/10	Avg. Per Play Fumbles/Lost	5.2 15/4
19	Had Intercepted	21/9	16	Had Intercepted	7
95/235	Third-down Conversions	83/231	66/194	Third-down Conversions	75/217
40.4	Third-down Percentage	35.9	34.0	Third-down Percentage	34.6
6/20	Fourth-down Conversions	6/17	12/17	Fourth-down Conversions	3/8
30.0	Fourth-down Percentages	35.3	70.6	Fourth-down Percentages	37.5
99/802	Penalties/Yards	112/1138	83/697	Penalties/Yards	103/809
30:42	Time of Possession Avg.	31:00	29:18	Time of Possession Avg.	29:00
00.12	111110 011 00000010111111111119	21.00	2,110	11110 011 0000001011 111 8.	_,
611	PASSING Page Attempts	(22	514	PASSING Dass Attornate	404
611	Pass Attempts	633	514	Pass Attempts	484
355	Pass Completions	371	337	Pass Completions	287
58.1 3751	Completion Percentage	58.6 3813	65.6 4134	Completion Percentage	59.3 3123
234.4	Passing Yards Avg. Yards/Game	238.3	258.4	Passing Yards Avg. Yards/Game	195.2
20	Passing Touchdowns	19	29	Passing Touchdowns	29
19	Interceptions	22	16	Interceptions	7
76.1	Rating	74.0	96.1	Rating	93.9
43	Times Sacked	42	57	Times Sacked	32
32	Completions of 25+ yards	34	32	Completions of 25+ yards	24
	-			•	
452	RUSHING	41.4	442	RUSHING	454
453	Rush Attempts	414	443	Rush Attempts	454
2164 4.78	Rush Yards Yards Per Carry	1743	1769 3.99	Rush Yards Yards Per Carry	1958
135.3	Yards Per Carry Yards Per Game	4.21 129.1	110.6	Yards Per Carry Yards Per Game	4.31 122.4
133.3	Touchdowns	129.1 7	23	Touchdowns	122.4
112	First Downs	90	102	First Downs	88
61	Rushes of 10+ yards	45	53	Rushes of 10+ yards	56
01	Rushes of 10+ yards	43		Rushes of 10+ yards	30
	RECEIVING			RECEIVING	
335	Receptions	371	355	Receptions	287
4057	Receiving yards	4183	4134	Receiving yards	3310
11.4	Yards Per Catch	11.3	12.3	Yards Per Catch	11.5
253.6	Yards Per Game	261.4	258.4	Yards Per Game	206.9
20	Touchdowns	19	29	Touchdowns	29
215	First Downs	198	204	First Downs	158
32	Receptions of 25+ yards	34	32	Receptions of 25+ yards	24
			1		



LAST MEETING

Texans 30, Redskins 27 (OT)

Associated Press Sept. 19, 2010

LANDOVER, Md. -- Their quarterback threw for 497 yards. They overcame a 17-point third-quarter deficit. They've beaten Peyton Manning and Donovan McNabb back-to-back. They even won an overtime game for the first time.

Needless to say, these are not your older brother's Houston Texans.

Houston won a wild one Sunday, a game that produced nearly 1,000 yards of offense and wasn't done until Neil Rackers kicked a 35-yard field goal with 3:24 left in the extra period. The Texans knocked off the Washington Redskins 30-27 to move to 2-0 for the second time in the franchise's nine-year history, giving promise that this might be the year they finally make the playoffs.

"My thought coming into this week was that I knew that a lot of people was going to be questioning us, asking if we were for real," said Andre Johnson, who had 158 yards receiving and tied a career high with 12 catches despite leaving the game for part of the second half with a sprained right ankle. "I think we showed a little something today."

A week after Arian Foster rushed for a franchise-record 231 yards in an upset over the nemesis Indianapolis Colts, the Texans went back to the air. Matt Schaub completed 38 of 52 passes for 497 yards -- another franchise record -- with three touchdowns with one interception despite getting sacked five times.

Kevin Walter caught 11 passes for 144 yards. Foster had 69 yards on 19 carries and caught three passes for 69 yards. Mario Williams was the defensive star in a game without much defense, sacking McNabb three times.

Two of Schaub's completions stand out above the others. A fourthand-10 heave turned into a touchdown when Johnson outjumped safety Reed Doughty in the end zone to snag a 34-yard touchdown pass that tied the game at 27 with 2:03 to play to regulation, Johnson's 601st career catch.

A similar throw led to Joel Dreessen's leaping, turnaround grab in overtime, a 28-yard pass to move the ball to the Washington 18 to set up Rackers' kick, giving the Texans their first overtime win in seven tries since entering the league in 2002.

"I'm just trying to give guys a chance to make a play," Schaub said. "The one to Andre was fourth down. He had two guys on him. I don't even know how he caught it. ... We got behind in a tough environment and we battled, and it just shows the resolve this team has."

McNabb was also cranking it out, hitting 28 of 38 passes for 426 yards with one touchdown for the Redskins, who are 1-1 under new coach Mike Shanahan. It was the first time both quarterbacks threw for more than 400 yards in an NFL game since Drew Bledsoe and Dan Marino put on a show when New England played Miami in September 1994, according to STATS.

"That type of game is always tough to lose," Shanahan said. "You have your opportunities to put the game away, and you don't take advantage of it."

The overtime was just as crazy as the rest of the game. The Texans won the coin toss to get the ball and moved to the Washington 34, but coach Gary Kubiak opted to punt rather than try a 52-yard field goal because he didn't think the breeze was favorable. The punt went for a touchback, giving Washington the ball at its own 20.

The Redskins then drove to the Houston 34 -- the same yard line as the Texans -- and Shanahan opted to try the field goal. Graham Gano made the first attempt, but it didn't count because Kubiak called timeout just before the snap. Gano's second try was wide right, putting the ball back in Schaub's hands for the winning drive.

"I felt real good about the first one. I hit it real well. I maybe got a little more relaxed on the second one," Gano said. "I thought I was going to make it. Maybe next time I just won't relax as much."

Another key play came when the Redskins had a chance to take a 30-20 lead with 6:36 to play in regulation. Gano was set to kick a chip shot 29-yarder, but Bernard Pollard blocked it to keep the Texans within one score.

There were other oddities. Two of McNabb's completions in the second quarter went for 62 yards apiece, but neither scored a touchdown. He threw for 101 yards in one drive, a statistical anomaly made possible by a sack and a penalty. Clinton Portis had two 1-yard touchdown runs, but the Redskins rushed for only 18 yards overall.

"I told the team there probably wasn't a guy on our team that didn't have a bonehead play," Kubiak said. "But there probably wasn't a guy on our team that didn't make a great play in the game."

TEXANS DEF. REDSKIN	IS, 30-2	27
	Texans	Redskins
TOTAL FIRST DOWNS	29	21
By Rushing	6	3
By Passing	23	17
By Penalty	0	1
THIRD DOWN EFFICIENCY	6-14-43%	2-10-20%
FOURTH DOWN EFFICIENCY	1-2-50%	0-0-0%
TOTAL NET YARDS	526	421
Total Offensive Plays (inc. times thrown passing)	81	58
Average gain per offensive play	6.5	7.3
NET YARDS RUSHING	58	18
Total Rushing Plays	24	17
Average gain per rushing play	2.4	1.1
Tackles for a loss-number and yards	2-29	3-22
NET YARDS PASSING	468	403
Times thrown - yards lost attempting to pass	5-29	3-23
Gross yards passing	497	426
PASS ATTEMPTS-COMPLETIONS-HAD INTERCEPT	ED 52-38-1	38-28-0
Avg gain per pass play (inc.# thrown passing)	8.2	9.8
KICKOFFS Number-In End Zone-Touchbacks	6-3-2	7-4-1
PUNTS Number and Average	3-40.3	4-48.0
Had Blocked	0	0
FGs - PATs Had Blocked	0-0	1-0
Net Punting Average	33.7	41.0
TOTAL RETURN YARDAGE (Not Including Kickoffs)	28	5
No. and Yards Punt Returns	4-28	0-0
No. and Yards Kickoff Returns	6-88	4-82
No. and Yards Interception Returns	0-0	1-5
PENALTIES Number and Yards	5-45	7-58
FUMBLES Number and Lost	0-0	0-0
TOUCHDOWNS	3	3
Rushing	0	2
Passing	3	1
EXTRA POINTS Made-Attempts	3-3	3-3
Kicking Made-Attempts	3-3	3-3
FIELD GOALS Made-Attempts	3-4	2-4
RED ZONE EFFICIENCY	2-3-67%	2-4-50%
GOAL TO GO EFFICIENCY	2-2-100%	2-3-67%
SAFETIES	0	0
FINAL SCORE	30	27
TIME OF POSSESSION	39:49	31:47



SKINFORMATION

PRONUNCIATION GUIDE

PLAYER PRONUNCIATION GUIDE

David AmersonAM-urh-sunStephen BowenBO-enBashaud BreelandBUSH-audKai Forbath(rhymes with eye)Pierre GarçonGar-SOANKedric GolstonKEH-drick GOAL-stun

Roy Helu, Jr. Heh-lu

Duke Ihenacho EE-ah-NAH-cho

Shawn Lauvao Lah-VOW
Josh LeRibeus Luh-REE-bus

Kory Lichtensteiger LICK-ten-STY-grr

Chris Neild KNEELed

Brian Orakpo uh-RACK-po

Bacarri Rambo buh-CAR-ee
Aldrick Robinson ALL-drick

Darrel Young DUH-rell

COACHING STAFF PRONUNCIATION GUIDE

Chris FoersterFUR-sterBen KotwicaCot-WEE-kuh

A NOTE ON NAMES

Please include suffixes for the names of quarterback Robert Griffin III, running back Roy Helu, Jr. and linebacker Perry Riley, Jr. when possible. In addition, for all text media, please include the cedilla on the "c" in the name of wide receiver Pierre Garçon. On a full keyboard, the ς character can be inserted by holding ALT while typing "0231" on the numpad.


ROSTER SUPERLATIVES

As of Sept. 1:

Tallest PlayersCli	fton Geathers and Tyler Polumbus (6'8")
Average Height	6' 1.7"
Heaviest Player	Trent Williams (337 lbs.)
Lightest Player	DeSean Jackson (178 lbs.)
Average Weight	
Oldest Player	Santana Moss (35)
Youngest Player	Silas Redd (22 years, 6 months, 1 day)
Average Age	

WEEK 1 S	SCHEDULE	
Thursday, Sept. 4	TIME (ET)	TV
Green Bay at Seattle	8:30 PM	NBC
Sunday, September 7	TIME (ET)	TV
New Orleans at Atlanta	1:00 PM	FOX
Minnesota at St. Louis	1:00 PM	FOX
Cleveland at Pittsburgh	1:00 PM	CBS
Jacksonville at Philadelphia	1:00 PM	CBS
Oakland at NY Jets	1:00 PM	CBS
Cincinnati at Baltimore	1:00 PM	CBS
Buffalo at Chicago	1:00 PM	FOX
Washington at Houston	1:00 PM	FOX
Tennessee at Kansas City	1:00 PM	CBS
New England at Miami	1:00 PM	CBS
Carolina at Tampa Bay	4:25 PM	FOX
San Francisco at Dallas	4:25 PM	FOX
Indianapolis at Denver	8:30 PM	NBC
Monday, September 8	TIME (ET)	TV
NY Giants at Detroit	7:10 PM	ESPN
San Diego at Arizona	10:20 PM	ESPN

MEDIA GUIDE INFORMATION



The 2014 Washington Redskins Media Guide is available for download online by directing your browser to http://redskins.1stroundmediagroup.com.

The bookmarked PDF includes:

- Bios for executives, coaches, players and other team personnel
- Rosters and pronunciation guides
- 2013 recap information
- Team history and records
- Information on FedExField, Redskins Park and Training Camp
- 2014 media policies and guidelines

The guide can be downloaded in PDF format and can be viewed with Adobe Acrobat Reader, which can be downloaded for free at **get.adobe.com/reader**. No printed or flash drive copies are available.

Furthermore, updated weekly information will be made available throughout the season on the team's online medial portal, located at <u>redskins.1stroundmediagroup.com</u>.





DESEAN JACKSON

The Washington Redskins know first-hand what kind of playmaking ability wide receiver DeSean Jackson possesses. In six years as a Philadephia Eagle, Jackson faced the Redskins 11 times, catching 32 passes for 572 yards (17.9 avg.) with five receiving touchdowns, his most receiving touchdowns against any opponent.

So when Jackson hit the free agent market on March 28, the Redskins were quick to act, signing the three-time Pro Bowler on April 2. Now the Redskins and first-year head coach Jay Gruden will set about finding ways to feature the dynamic seventh-year playmaker as part of its arsenal of weapons in 2014.

"You want to get people involved. That's what the beauty of this offense hopefully is – being able to spread the ball around," Gruden said during training camp. "We are able to get the running game involved, we are able to get Andre Roberts, DeSean and Pierre Garçon their touches and Robert [Griffin III] whatever he needs to do. Darrel Young, Jordan Reed, even [Logan] Paulsen, we've got to try to get everybody involved."

Whereas Garçon, Jackson's new teammate, turned heads in 2013 by amassing an NFL-leading and team-record-setting 113 receptions a season ago, it's been Jackson's explosiveness that has turned heads his entire career since entering the league in 2008. In the last six seasons, Jackson leads the NFL in receptions of 50-plus yards (22) and total touchdowns of 50-plus yards (17).

The duo of Garçon and Jackson produced the third- and fourth-most receiving yards in the NFC a season ago, combining for 2,678 receiving yards in 2013. With Garçon and Jackson comprising a one-two receiving punch among Washington's array of offensive weapons for 2014, the question was posed to Jackson early in training camp: Will there be enough touches to keep everyone happy?

"I'm sure that's the question everyone will want to know. Honestly, me and Andre [Roberts] were just talking about it earlier. It's very dangerous and it's very scary – I'd rather be on the team that has all the weapons," Jackson said. "With me, Tana [Santana Moss], Pierre, J-Reed [Jordan Reed], Roberts, it's so many options – Alfred Morris. There's just so many options that regardless of how you play it... If somebody doesn't get double teamed, another receiver is going to be open."

"I'd rather be on the team with all the weapons."

- Wide receiver DeSean Jackson in response to a question about if there are enough touches to keep all of Washintgon's offensive threats happy

Jackson's addition was called a "hand-in-glove" fit by Pro Bowl left tackle Trent Williams, and it's how Jackson fits both with and without the ball that Gruden envisions helping the attack.

"Some days DeSean will have 10 catches for 200 yards. Maybe he will have two catches for eight yards. We don't know how it's going to play out, how the defenses are going to cover us," Gruden said. "The coverage should dictate where the ball goes and hopefully with the weapons that we have, a certain guy can make a defense pay depending on how they are playing us."

Jackson produced two games in excess of 190 receiving yards a season ago and joins the Redskins following a season in which he posted career highs in receptions (82) and receiving yards (1,332) and matched his career high in receiving touchdowns (nine). In light of such productive personal numbers a season ago, what expectations does Jackson have for himself in 2014?

"Honestly, man," Jackson opined. "I just want to help my team win games."



DIALING LONG DISTANCE

No NFL player has more total touchdowns covering 50+ yards than DeSean Jackson since 2008:

Player	2014 Team	50+ Yard TD
1. DESEAN JACKSON	WAS	<i>17</i>
2. Chris Johnson	NYJ	14
3. Calvin Johnson	DET	12
T4. Adrian Peterson	MIN	10
T4. Mike Wallace	MIA	10

YARDS PER RECEPTION

DeSean Jackson's 17.2 yards per reception since entering the NFL in 2008 are second-most among players with at least 300 catches:

2014 Team	Avg.
TB	17.7
WAS	17.2
DET	16.4
MIA	16.1
BAL	15.5
	TB WAS Det Mia

DEEP THREAT

No NFL player has more receptions of 50+ yards than DeSean Jackson since 2008:

Player	2014 Team	50+ Yard Rec
1. DESEAN JACKSON	WAS	22
2. Calvin Johnson	DET	20
3. Mike Wallace	MIA	20
T4. Greg Jennings	MIN	15
T4. Vincent Jackson	TB	15



P.G.'S COUNTY

Prince George's County, Maryland — home to FedExField — quickly became Pierre Garçon's county in 2013. The receiver made himself at home in opposing secondaries in 2013 and produced one of the greatest receiving seasons in the Redskins' eight-decade history.

Washington signed Garçon on the first day of free agency during the 2012 offseason, believing his speed and tenacious on-field demeanor would add another dimension to the Red-

skins' offense. Garçon was a difference-maker during the team's NFC East title run in 2012, as the Redskins posted a 9-1 record with him in the lineup and were 1-5 with him sidelined.

Garçon amassed 113 receptions for 1,346 yards and five touchdowns in 2013. His 113 receptions broke Pro Football Hall of Famer Art Monk's 29-year-old team record for receptions in a season.

RECEPTIONS IN A SEASON (REDSKINS HISTORY):

Player	Year	Rec.	Yds.	TD
1. Pierre Garçon	2013	113	1,346	5
2. Art Monk	1984	106	1,372	7
3. Santana Moss	2010	93	1,115	6

The numbers were not buoyed by any outlier performances, as Garçon became only the third NFL player since the adoption of the 16-game schedule in 1978 to post at least five receptions in all 16 games of a season, joining Jacksonville's Jimmy Smith (2001) and Pittsburgh's Antonio Brown (2013).

Garçon led the league in receptions in 2013 and became the first Redskin since Monk in 1984 to finish a season atop the NFL in receptions.

NFL RECEPTIONS LEADERS (2013):

Player	Team	Rec	Yds	TD
1. Pierre Garçon	WAS	113	1,346	5
2. Antonio Brown	PIT	110	1,499	8
3. Andre Johnson	HOU	109	1,407	5
4. Julian Edelman	NE	105	1,056	6

Garçon's 1,346 receiving yards were the sixth-most in a season by a Redskin all-time and the most since Santana Moss' team record 1,483 yards in 2005.

RECEIVING YARDS IN A SEASON (REDSKINS HISTORY):

Player	Year	Rec.	Yds.	TD
1. Santana Moss	2005	84	1,483	9
2. Bobby Mitchell	1963	69	1,436	7
3. Henry Ellard	1994	74	1,397	6
4. Bobby Mitchell	1962	72	1,384	11
5. Art Monk	1984	106	1,372	7
6. Pierre Garçon	2013	113	1,346	5

Garçon's numbers and his acrobatic highlight-reel catches were worthy of attention, but the Redskins' coaching staff also tried to draw attention to what Garçon — a ferocious perimter blocker — did for Washington's prolific rushing attack in 2013.

Garçon has made great strides to make sure his impact transcends the football field. In the 2013 offseason, Garçon hosted an event that raised more than \$30,000 for the Boys & Girls Club of Greater Washington. In 2014, his second annual event raised more than \$100,000.

"We're just coming together to help support the [organization]," he told *The Washington Post*. "I grew up in a similar atmosphere, and if we can help kids grow, and keep them out of trouble from the time they get out of the classroom, and especially in the summertime... We're just trying



"I'm not surprised that he would develop into the go-to guy in Washington. When they signed him there, that's what they wanted, and that's what they're getting."

- Pro Football Hall of Famer Cris Carter, as told to Mike Jones of The Washington Post

to raise money to help them out, keep their doors open so more kids can benefit from it."

In addition, Garçon helped donate new football jerseys to one high school in Washington, D.C., one in Virginia and one in Maryland. The gesture was personal for the Division III Mount Union product.

"It just makes me happy that I could help out, especially in high school, where for kids, it's a big moment in their lives," Garcon told *The Washington Post*. "Having nice uniforms could make you play a little bit better and hopefully help you earn a scholarship to play Division I football, and that goes a long way between playing Division I instead of Division III, not having to pay your loans and all that."

During the 2014 offseason, Garçon's off-field efforts carried him overseas, as he joined Saints tight end Jimmy Graham and Dolphins punter Brandon Fields on a USO tour of U.S. military bases in Afghanistan and the United Arab Emirates in March.







HOMECOMING FOR RYAN CLARK

Ryan Clark spent two years with the Washington Redskins from 2004-05, helping patrol a secondary that guided the Redskins to a playoff berth and Wild Card round victory in his last season in D.C.

Now 34, Clark returns to the Redskins with a Super Bowl ring and a Pro Bowl selection to his name. Immediately after his signing in early April, observers noted the leadership he could provide the team's young corps of defensive backs, and

Clark has a theory why his name and the term "leadership" are so often found adjacent to one another these days.

"I get talked to a lot about leadership," Clark said during training camp. "I'm just old."

The line drew laughs, but it's the way the former college free agent from LSU now entering the 13th season of his decorated NFL career can lead by example that could prove most valuable to the Redskins' secondary in 2014.

"I'm not like, 'Hey, you have got to do it this way,' or 'You've got to do it that way," Clark said. "I think that falls on guys after you've played for such a long time, but for me, we're all the same group. We're all brothers. We're all trying to figure out how we can win games."

Clark is expected to be more than just a teacher in his second tenure in Washington. He joined the Redskins having previously appeared in 161 regular season games with 137 starts, compiling 807 tackles (562 solo), 52 passes defensed, 15 interceptions, five forced fumbles, six fumbles recovered and 3.5 sacks. He spent eight years in Pittsburgh from 2006-13 and played in 92 of a possible 96 regular season games from 2008-13 and helped the Steelers to two Super Bowl appearances in that time frame, including a 27-23 victory in Super Bowl XLIII.

The Marrero, La. native earned his first career Pro Bowl selection following the 2011 season, a season in which he started all 16 games of the Steelers' 12-4 campaign. One season later, he was named the Steelers' 2012 Walter Payton Man of the Year for his off-the-field community service as well his on-field performance.


Fans and observers may do a double take when seeing Clark in the Redskins' secondary on the practice field, but not simply just because of his return. Though Clark will wear No. 25 on Sundays, the former teammate of the late Sean Taylor continued his tradition of wearing No. 21 in Taylor's honor during training camp practices.

"Every time somebody asks me why I wear a different number to practice, I get to tell Sean's story. I get to tell people about the guy I love. I get to tell people about the guy who was possibly on his way to being the greatest safety to ever play the game. And that got cut short. He never got to realize his full potential. But it gives me the opportunity to remind people of him."

- Safety Ryan Clark to 106.7 The Fan on why he wears No. 21 in practice

The No. 21 represents a solemn moment of reflection for the normally gregarious Clark, who spent part of his offseason as an analyst for ESPN. Given his outgoing personality and the trend of nicknamed secondaries in the NFL, a reporter asked Clark if he cared to nickname Washington's secondary.

"No, we have no nicknames. All of that stuff is cute but I don't care about that, you know what I mean?" Clark said during training camp. "We just want to win. If by the end of the season you could say the secondary for the Washington Redskins were winners, I think we'll take that. That would be the most important thing."







D-HALL TAKES CHARGE

For years, Washington's defense didn't have to search hard for a leader. Middle linebacker London Fletcher took command in the huddle and in the locker room, but following Fletcher's retirement after the 2013 season, the unit found itself in need of a unifying voice.

Enter DeAngelo Hall.

The 30-year-old playmaker at cornerback now in his 11th year has made a career of matching up one-on-one with top receivers and coming up with game-changing plays. The never-shy and oftenbrash Virginia Tech product seems ready to take the mantle of leadership.

"It's going to be the first camp in a long time that I haven't had a guy like Fletch around, so definitely the onus is on me," Hall said early in training camp. "Meeting with Jay [Gruden] this offseason he kind of stressed that to me and I embraced it. I felt like I was ready for it. London, I tried to stay in his hip pocket as much as possible, so I'm definitely up for the challenge. I understand it's not about me, it's about this team."

Hall has been among the top playmaking cornerbacks in the league since joining the Redskins in 2008. He has played 84 regular season games with the Redskins with 79 starts, registering 436 tackles (according to STATS, LLC), 23 interceptions, seven fumbles recovered, six fumbles forced and a sack. His 23 interceptions since joining the Redskins on Nov. 7, 2008 are tied for the third-most in the NFL in that time frame.

INTERCEPTIONS BY NFL PLAYERS SINCE HALL JOINED THE REDSKINS (NOV. 7, 2008):

Rank	Player	Team(s)	INT
1	Ed Reed	BAL/HOU/NYJ	29
2	Asante Samuel	PHI/ATL	26
3t	DeAngelo Hall	WAS	23
3t	Charles Woodson	GB/OAK	23
5	Jairus Byrd	BUF/NO	22

After an offseason in which Hall publicly addressed his place among active cornerbacks, Hall set out in training camp to clarify his beliefs about the respect he believes his body of work should garner.

"As a corner if you don't feel like you're the best, you've got a problem right there. I never said I was the best, I would be a fool to think 11 years in I'm the best in the game right now," Hall noted. "I definitely think I'm pretty successful at doing what I do. Like I said, man, if you really watch film, let's go watch film and I put my film against any corner in the league and we'll see what he does and we'll see what I do and we can go from there. I definitely think that if you put me out there against a receiver, anyone of them, I'll take my chances. I never said I was the best, but I definitely feel like I should be in the conversation."

The comments displayed the matured and refined Hall, who has grown considerably from the player who was perceived as selfish entering the league at 20 years of age. It's the new Hall that new coach Jay Gruden has come to value as both a player and as a locker room presence.

"I did hear about DeAngelo Hall a little bit, some of the reputation, some of the things that happened, the attitude that he has. But as a corner-back, you kind of want some of that attitude, that cockiness, that confident air about you as long as it doesn't affect your play," Gruden said. "He's proven the last few years that it doesn't affect his play and I think he's calmed down a little bit. He knows what being a pro is all about... We're happy with his leadership role and his accountability right now."

Hall hopes to continue making a run at record books this season. His 23 interceptions as a Redskin rank 10th in team history. Last season, he scored a team-record three defensive touchdowns. Hall became only the second player in NFL history with at least four interception return touchdowns and four fumble return touchdowns in a career, joining former cornerback Ronde Barber.



ACTIVE INTERCEPTION LEADERS

Active NFL Players as of 2013 with 40+ Career INTs:

Rank	Player	Years	INT
1	Ed Reed	2002-13	64
2	Charles Woodson	1998-2013	56
3	Champ Bailey	1999-2012	52
4	Asante Samuel	2003-13	51
5	DeAngelo Hall	2004-13	43

CAREER TOUCHDOWNS

Jan. 2, 2005 (Falcons at Seahawks): Matt Hasselbeck pass intercepted by Hall and returned for a 48-yard touchdown.

Oct. 16, 2005 (Falcons at Saints): Antowain Smith fumble forced by Michael Boley, recovered by Hall and returned for a 66-yard touchdown.

Oct. 1, 2006 (Falcons vs. Cardinals): Kurt Warner pass intercepted by Hall and returned for a 37-yard touchdown.

Oct. 7, 2007 (Falcons at Titans): LenDale White fumbled forced by Jamaal Anderson, recovered by Hall and returned for a 56-yard touchdown.

Sept. 12, 2010 (Redskins vs. Cowboys): Tashard Choice fumble forced by Hall, recovered and returned for a 32-yard touchdown.

Oct. 24, 2010 (Redskins at Bears): Jay Cutler pass intercepted by Hall and returned for a 92-yard touchdown.

Sept. 9, 2013 (Redskins vs. Eagles): Michael Vick lateral forced by Ryan Kerrigan, recovered by Hall and returned for a 75-yard touchdown.

Sept. 22, 2013 (Redskins vs. Lions): Matthew Stafford pass intercepted by Hall and returned for a 17-yard touchdown.

Oct. 27, 2013 (Redskins at Broncos): Peyton Manning pass intercepted by Hall and returned for a 26-yard touchdown.



GROUND AND POUND

Washington's rushing attack was a point of pride during the 2012 season as the Redskins posted a team-record 2,709 rushing yards. In 2013, the Redskins' ground game was reminiscent of the 2012 attack that earned Washington its first NFL team rushing crown since 1933. The Redskins posted a Top 5 finish in rushing yardage in consecutive years for the first time since doing so in three consecutive seasons from 1983-85.

RUSHING YARDS (NFL, 2013):

Team	Yards	Att.	Avg.	TD
 Philadelphia Eagles 	2,566	500	5.1	19
2. Buffalo Bills	2,307	546	4.2	15
3. San Francisco 49ers	2,201	505	4.4	18
4. Seattle Seahawks	2,188	509	4.3	14
5. Washington Redskins	2,164	453	4.8	14

The attack was particularly strong after the season's quarter pole, as the Redskins amassed an NFL-high 1,740 yards since returning from their Week 5 bye week, 107 yards more than the next best team (Philadephia — 1,633).

The Redskins rushed for exactly 209 yards twice in Weeks 7 and 9 in 2013. The team did so in a 45-41 win vs. Chicago, breaking the 200-yard rushing mark in consecutive games for the first time since Weeks 4-5 of the 1984 season. They added another 209-yard effort in Week 9 vs. San Diego.

Washington had seven 200-yard rushing games across the 2012-13 seasons, tied for the most in the NFL in that span.

200-YARD RUSHING GAMES (NFL, 2012-13):

Player	200-Yard Games
1t. Washington Redskins	7
1t. Philadelphia Eagles	7
2. Minnesota Vikings	6
4. Buffalo Bills	5
5t. San Francisco 49ers	4
5t. Seattle Seahawks	4

Three times in 2013, the Redskins' rushing output in a game was the most in the league that week. Washington posted league highs in Week 6 (216 yards at Dallas), Week 7 (209 vs. Chicago) and Week 11 (191 at Philadelphia).

WEEKS WITH MOST RUSHING YARDS IN A GAME (2013):

Player	Weeks
 Philadelphia Eagles 	4
2. Washington Redskins	3
3t. Buffalo Bills	2
3t. San Francisco 49ers	2
5t. Six teams tied	1

Washington's 4.78 yards-per-carry average ranked third in the NFL in 2013.

YARDS PER CARRY (NFL):

Team	Att.	Yds.	Avg.
1. Philadelphia Eagles	500	2,566	5.13
2. Minnesota Vikings	423	2,081	4.92
3. Washington Redskins	453	2,164	4.78
4. Green Bay Packers	459	2,136	4.65

Including Washington's team-record 2,709 rushing yards from 2012, the Redskins' 2,164-yard effort in 2013 gave Washington 2,000 rushing yards in consecutive seasons for the first time since 2005-06. It marked the eighth time the Redskins had posted consecutive 2,000-yard rushing seasons (1978-79, 1979-80, 1980-81, 1983-84, 1984-85, 1990-91, 2005-06, 2012-13).

The 2013 Redskins' 2,000-yard rushing season was the 22nd in team history, and the 2013 squad's 2,164 yards rank as the ninth-most in a season in franchise annals.

2,000-YARD RUSHING SEASONS (REDSKINS HISTORY):

Season	Rushing Yards
1. 2012 Redskins	2,709
2. 1983 Redskins	2,625
3. 1985 Redskins	2,523
4. 1979 Redskins	2,328
5. 1984 Redskins	2,274
6. 1933 Redskins	2,258
7. 2006 Redskins	2,216
8. 2005 Redskins	2,183
9. 2013 Redskins	2,164
10. 1981 Redskins	2,157
11. 1951 Redskins	2,151
12. 1976 Redskins	2,111
13. 1987 Redskins	2,102
14. 2008 Redskins	2,095
15. 1990 Redskins	2,083
16t. 1972 Redskins	2,082
16t. 1978 Redskins	2,082
18. 1991 Redskins	2,049
19. 1999 Redskins	2,039
20. 1970 Redskins	2,021
21. 1980 Redskins	2,016
22. 1955 Redskins	2,000

The Redskins gained a league-high 4,873 rushing yards on 972 carries across the 2012-13 seasons. Washington's 5.01 yards per carry average in the last two years marks the best two-year rushing average for the team in franchise history and represents the first time the team has gained better than five yards per carry in a two-year span.

TWO-YEAR RUSHING AVERAGES (REDSKINS HISTORY):

Season	Yards/Carry
1. 2012-13 Redskins	5.01
2. 2011-12 Redskins	4.70
3. 1932-33 Redskins	4.55
4. 1933-34 Redskins	4.46
5. 1958-59 Redskins	4.37
6. 2005-06 Redskins	4.33
7. 1969-70 Redskins	4.33
8. 1998-99 Redskins	4.31
9. 1999-2000 Redskins	4.17
10. 2008-09 Redskins	4.15



A.M.-TRAK

Away from football, running back Alfred Morris might be best known for his beloved car — a 1991 Mazda 626 he affectionately names "Bentley." Mazda volunteered 275 hours of work over four months to restore Morris' famous ride, which he bought from his pastor for \$2 in college.

It's been Morris himself that's run like an old classic since he entered the league in 2012. Morris was one of the engines that drove the Redskins to their first team rushing title since 1933 in 2012. Morris ranked third in the NFC and fourth in the NFL in rushing yardage in 2013.

MOST RUSHING YARDS (NFL, 2013):

Player	Team	Yards	Att.	Avg.
1. LeSean McCoy	PHI	314	1,607	5.12
2. Matt Forte	CHI	289	1,339	4.63
3. Jamaal Charles	KC	259	1,287	4.97
4. Alfred Morris	WAS	276	1,275	4.62
5. Adrian Peterson	MIN	279	1,266	4.54

Morris was one of seven backs to post 1,000 rushing yards in both 2012 and 2013 and is one of only four to exceed 1,250 yards in both season. Morris' 2,888 rushing yards since 2012 are second-most in the league, and he can boast the most 70-yard rushing games in that time frame.

MOST RUSHING YARDS SINCE 2012 (NFL):

Player	Team	Yards
1. Adrian Peterson	MIN	3,363
2. Alfred Morris	WAS	2,888
3. Marshawn Lynch	SEA	2,847
4. Jamaal Charles	KC	2,796

MOST 70-YARD RUSHING GAMES (NFL, 2012-13):

<u>Player</u>	Team	70-Yard Games
1. Alfred Morris	WAS	25
2. Marshawn Lynch	SEA	24
3. Adrian Peterson	MIN	23

Morris' success in 2013 came after a 2012 rookie season in which he blossomed from an overlooked sixth-round pick to the team's new record-holder for rushing yards in a season. His performance was the third-most prolific by a rookie in league history.

RUSHING YARDS, ROOKIE SEASON (NFL HISTORY):

<u>Player</u>	Season/Team	Rush Yds.
1. Eric Dickerson	1983 Rams	1,808
George Rogers	1981 Saints	1,674
3. Alfred Morris	2012 Redskins	1,613
4. Ottis Anderson	1979 Cardinals	1,605

Morris amassed the most yardage of any Redskin in his first two NFL seasons.

MOST RUSHING YARDS, FIRST TWO NFL SEASONS (REDSKINS):

Player	Seasons	Rush Yds.
1. Alfred Morris	2012-13	2,888
2. Mike Thomas	1975-76	2,020
3. Larry Brown	1969-70	2,013



Morris' 2,888 rushing yards from 2012-13 rank ninth-most in NFL history among players in their first two seasons. In Week 11, Morris became only the 16th back in NFL history to reach 2,500 rushing yards in his first two seasons. The list includes five Pro Football Hall of Famers: Eric Dickerson (3,913), Earl Campbell (3,147), Barry Sanders (2,774), Curtis Martin (2,639) and Emmitt Smith (2,500).

RUSHING YARDS (FIRST TWO SEASONS, NFL HISTORY):

Player	Seasons	Yds.
1. Eric Dickerson	1983-84	3,913
8. LaDainian Tomlinson	2001-02	2,919
9. Alfred Morris	2012-13	2,888
10. Barry Sanders	1989-90	2,774

Only 32 games into his young career, Morris has posted 20 rushing touchdowns, becoming the 13th player to do so with the Redskins. Morris is one rushing touchdown shy of cracking the Top 10 in team history.

CAREER RUSHING TOUCHDOWNS (REDSKINS HISTORY):

Player	Seasons	Rush TD
1. John Riggins	1976-85 (9)	79
10t. Andy Farkas	1938-44 (7)	21
10t. Gerald Riggs	1989-91 (3)	21
12t. Alfred Morris	2012-13 (2)	20
12t. Charlie Harraway	1696-73 (5)	20



RAK ATTACK

In the midst of their NFC East title run in 2012, the Redskins found themselves without the services of linebacker Brian Orakpo for the team's final 14 games of the season after a torn pectoral muscle ended his season in Week 2. Orakpo's recovery and return was one of the defining storylines during the 2013 offseason.

Orakpo's renaissance season in 2013 was a resounding success. The Houston native started 15 games for Washington, missing only the team's finale, and earned his third career Pro Bowl selection after he was credited with 70 tackles by the coaching staff while accumulating 10.0 sacks, four passes defensed, two fumble recoveries and an interception, which he returned for a touchdown.

The man known simply as "Rak" entered the season needing half a sack to reach the career 30-sack milestone, a plateau which he made distant in the linebacker's rearview mirror. He surpassed the 30-sack mark with a sack at Green Bay in Week 2 and posted another nine sacks in the 12 games that followed. With 1.5 sacks at Atlanta in Week 15, Orakpo reached 10.0 sacks for the season, marking the first time he had posted double-digit sacks in a season since setting a Redskins rookie record with 11.0 sacks in his debut season in 2009.

In 2013, Orakpo passed Dave Butz (35.5) and Andre Carter (34.0) on the team's all-time sack list and currently sits fifth in franchise history with 39.5 sacks.

CAREER SACKS (TOP 10, REDSKINS HISTORY SINCE 1982):

Player	Seasons	Sacks
1. Dexter Manley	1982-89 (8)	91.0
2. Charles Mann	1983-93 (11)	82.0
3. Monte Coleman	1979-94 (16)	43.5
4. Ken Harvey	1994-98 (5)	41.5
5. Brian Orakpo	2009-13 (5)	39.5
6. Dave Butz	1982-88 (7)	35.5
7. Andre Carter	2006-10 (5)	34.0
8. Bruce Smith	2000-03 (4)	29.0
9. Darryl Grant	1982-90 (9)	27.0
10t. Ryan Kerrigan	2011-13 (3)	24.5
10t. Wilber Marshall	1988-92 (5)	24.5

The former Texas Longhorn has been adept at getting his hands on quarterbacks throughout his entire football life, but in Week 7, Orakpo had his first experience getting his hands on a pass. In the second quarter of Washington's win over the Chicago Bears, Orakpo intercepted quarterback Jay Cutler and returned the pick 29 yards for a touchdown. The interception and the defensive touchdown were both career firsts for Orakpo, and according to Orakpo, the interception was the first of his life at any level.

As with any 3-4 outside linebacker in today's NFL, Orakpo is judged primarily on his pass rush, but Defensive Coordinator Jim Haslett has gone out of his way in recent years to credit Orakpo for his role in the run game.

"He's violent in the run game. I think he's coming around and looked like the Rak of old." Haslett said. "I think Rak is good on the run. You know the No. 1 criteria for outside linebacker is obviously pass rusher. No. 2 is you've got to be able to handle a tight end, beat up a tight end. I think him and Ryan [Kerrigan] are excellent in both of those."

In addition to his pass rush prowess and his ability against the run, in the 2014 offseason, new Outside Linebackers Coach Brian Baker praised an underrated aspect of Orakpo's game.

"They are the best covering outside linebackers in this league," Baker said of Orakpo and Kerrigan during minicamp. "I was shocked when I studied film to take the job how good those guys are in coverage... In coverage, those guys are ridiculous. In coverage, I'm not messing those two dudes up at all. They are fantastic, both of them."



2013 SEASON HIGHLIGHTS

Week 2 at Packers: Broke 30 career sacks with a first quarter sack of Aaron Rodgers.

Week 4 at Raiders: Recorded two sacks in Oakland, giving him six career sacks in two games played O.co Coliseum.

Week 7 vs. Bears: Came away with the first interception of his entire football career (amateur or professional) and returned it 29 yards for a touchdown.

Week 11 at Eagles: Added 1.5 sacks of Nick Foles to pass Andre Carter (34.0) for sixth on the Redskins' all-time sack list.

Week 12 vs. 49ers: Registered a sack to pass Dave Butz (35.5) for fifth on the Redskins' all-time sack list.

Week 13 vs. Giants: Posted 2.0 sacks, marking the eighth time he had registered at least two sacks in a game in his career. Marked a stretch in which he had one full sack four straight games, the first such streak of his career.

Week 15 at Falcons: Sacked Matt Ryan 1.5 times to reach 10 sacks in a season for the first time since his rookie year in 2009 (11.0).





TRENDING

YARDAGE OUTPUT

The Redskins finished the 2013 season averaging 369.7 yards per game, good for sixth in the NFC and ninth in the NFL. Washington's per-game average was the eighth-best in team history and sixth-best since the merger.

TOTAL NET YARDS PER GAME (REDSKINS HISTORY):

Player	Yds/Game
1. 1989 Redskins	390.8
2. 1947 Redskins	389.9
3. 1983 Redskins	383.7
4. 2012 Redskins	383.2
5. 1987 Redskins	373.1
6. 1999 Redskins	372.8
7. 1948 Redskins	372.0
8. 2013 Redskins	368.7

In 2012, the Redskins posted their third-highest total yardage output in team history, registering 6,131 yards of offense. The 2013 Redskins accumulated 5,915 yards, fifth-most in team history.

TOTAL NET YARDS (REDSKINS HISTORY):

Player	Yards
1. 1989 Redskins	6,253
2. 1983 Redskins	6,139
3. 2012 Redskins	6,131
4. 1999 Redskins	5,965
5. 2013 Redskins	5,915

The Redskins accrued 12,046 yards across the 2012-13 seasons. Proviously, Washington's most prolific two-year total in team history had come across the 1988-89 seasons when the Redskins totaled 11,932 yards.

TWO-YEAR TOTAL NET YARDAGE (REDSKINS HISTORY):

Seasons	Yards	
1. 2012-13 Redskins	12,046	
2. 1988-89 Redskins	11,932	
3. 1989-90 Redskins	11,815	
4. 2011-12 Redskins	11,518	
5. 1983-84 Redskins	11,489	

In Week 15 last year, the Redskins broke 5,000 yards in a season for the ninth consecutive year. The ninth-straight 5,000-yard year matched the team's longest streak in team history, accomplished across the 1983-91 seasons.

CONSECUTIVE 5,000-YARD SEASONS (REDSKINS HISTORY):

Seasons	Streak
1t. 2005-13 Redskins	9*
1t. 1983-91 Redskins	9
3. 1998-2000 Redskins	3
*Active	

DEFENSIVE TOUCHDOWNS

The Redskins instituted the 3-4 defense prior to the 2010 season with the directive of forcing turnovers and creating game-changing plays. Early in the 2013 season, the defense turned five turnovers into points of their own. With two interception returns for touchdowns by DeAngelo Hall, one interception return by David Amerson and Brian Orakpo and a fumble return for touchdown by Hall, the Redskins finished 2013 ranking tied for third in the NFL and tied for second in the NFC with five defensive scores.

NFL DEFENSIVE TOUCHDOWNS (2013):

Team	Def. TD	INT TD	FR TD
1. Kansas City Chiefs	7	5	2
2. Chicago Bears	6	5	1
3t. Washington Redskins	5	4	1
3t. Five others tied	5		

The Redskins' 2013 defensive point assault was led by cornerback DeAngelo Hall, whose three defensive touchdowns were a Redskins record. The 2013 Redskins fell one defensive score shy of posting a team-record-tying six defensive touchdowns in a season for the first time since 1984. That season, Washington received defensive scores from Vernon Dean (two interception returns), Monte Coleman (interception return), Darrell Green (interception return), Darryl Grant (fumble return) and Curtis Jordan (fumble return).

REDSKINS DEFENSIVE TOUCHDOWNS:

Team	Def. TD	INT TD	FR TD
1t. 1984 Redskins	6	4	2
1t. 1973 Redskins	6	4	2
1t. 1971 Redskins	6	5	1
4t. 2012 Redskins	5	4	1

Washington's defensive touchdowns have been a trend dating back to last season, when the team scored three touchdowns on interception returns and added another via fumble return. The Redskins' nine defensive touchdowns since 2012 are third most in the NFL in that time frame, trailing only Chicago (15) and St. Louis (10).





TRENDING

DON'T FORGET ABOUT 'DRE

Forgot About Dre? The Redskins haven't.

Washington's receiving corps likely received its highest-profile new addition on April 2 when the team inked free agent DeSean Jackson to a new contract at Redskins Park. And while attention has followed Jackson's every move in burgundy and gold, the oft-overlooked signing of fifth-year veteran Andre Roberts may be a critical component to the Redskins' offensive versatility in 2014.

Roberts was one of Washington's most coveted targets in free agency, becoming one of three players signed by the team within the first 24 hours of free agency's opening in March. He joined the Redskins having appeared in 62 career games with 35 starts in Arizona from 2010-13, compiling 182 receptions for 2,123 receiving yards (11.7 avg.) with 11 receiving touchdowns.

When his addition was announced March 12, Roberts was expected to provide the Redskins a formidable one-two punch at receiver with recordbreaking receiver Pierre Garçon. But with Jackson's arrival in April, Roberts' role was redefined.

Garçon and Jackson are expected to start at Washington's X and Z receiver positions this season, but Roberts appeared to have seized control of the team's Zebra slot receiver spot from the outset of the offseason. Early in training camp, receivers and coaches were effusive in their praise of Roberts' play out of the slot.

"He's proven out there that he can play every position on offense at the receiver spot – X, Z and Zebra man. He's doing a great job. We had every intent of him being the No. 2 receiver – DeSean fell in our lap – so now he is going to play inside, which speaks to his versatility."

- Head Coach Jay Gruden on Andre Roberts during training camp

"I knew I was going to be involved on offense, it was just a matter of how much and where they're going to put me," Roberts told Mike Jones of the *Washington Post* during the offseason. "I'm not really worried about that. I know I'm going to be a big part of this offense regardless of where I am."

Roberts expects to be a big part of the offense, but his contributions may not be limited to that side of the ball. Under new special teams coordinator Ben Kotwica, there is a mutual desire between the Redskins and Roberts for the 26-year-old to handle both kick and punt returning duties this season.

"I'm one of those players when he gets the ball in his hands he can make a big play," Roberts told reporters during minicamp. "That's what I want to bring to this team as well, not just as a receiver but on special teams."



ANCHORING THE LINE

In the midst of changes throughout the coaching staff during the 2014 offseason, the Redskins made the decision to retain Offensive Line Coach Chris Foerster, a man who has presided since 2010 over a position group whose heritage runs deep in team lore dating back to the beloved "Hogs" in the 1980s and 1990s.

Across the 2012-13 seasons, no offensive line in the NFL blocked for more rushing yards than Foerster's big men.

RUSHING YARDS, LAST TWO SEASONS (2012-13):

Team	Yards	Att.	Avg.	TD
1. Washington Redskins	4,873	972	5.01	36
2. Seattle Seahawks	4,767	1,045	4.56	30
3. Minnesota Vikings	4,715	909	5.19	39
4. San Francisco 49ers	4,692	997	4.71	35
5. Buffalo Bills	4,524	988	4.58	27
6. Kansas City Chiefs	4,451	942	4.73	26
7. Philadelphia Eagles	4,440	913	4.86	29
8. New England Patriots	4,249	993	4.28	44
9. Carolina Panthers	4,114	945	4.35	35
10. New York Jets	4,054	987	4.11	24

Featured on the offensive line is Trent Williams, the now two-time Pro Bowler who has blossomed from the fourth overall pick in the 2010 NFL Draft to one of the game's premier left tackles. The Oklahoma product nicknamed "Silverback" is often described as a freak athlete, an imposing 337-pounder who recorded a 34.5-inch vertical and 4.88 40-yard dash at the combine four years ago.

"He's a giant of a man plus he's got the feet of a ballerina."

- Head Coach Jay Gruden on Trent Williams during training camp

It's a breathtaking combination of size, speed and strength that often leaves coaches, teammates and observers in awe. During training camp, Head Coach Jay Gruden was asked if Williams' ability with his feet is coachable to other players or if it was simply blessed.

"Yeah, that's blessed," Gruden said. "You can't teach what Trent Williams has. He's a giant of a man plus he's got the feet of a ballerina, so that is genetics right there at its finest."

Williams has continued a tradition of strong left tackle play in Washington this century. Between Williams (2012-13) and former Redskins great Chris Samuels (2001-02, 05-08), Redskins left tackles have been selected to six of the last nine Pro Bowls.

"Trent through the years has become a true professional," Foerster said. "He continues to prepare and work hard every week... He's just continued to improve everything trying to work on his complete game."





IN GOOD COMPANY

SANTANA MOSS

Acquired by trade from the New York Jets in 2005, Santana Moss' production since coming to Washington has placed him amongst some of the most adored names in Redskins lore. Below is where Moss, the longest-tenured player on the team's current roster, ranks in franchise history in several key categories. Pro Football Hall of Famers are denoted with an asterisk.

CAREER RECEPTIONS (REDSKINS HISTORY):

Player	Seasons	Rec.
1. Årt Monk*	1980-93 (14)	888
2. Charley Taylor*	1964-77 (13)	649
3. Santana Moss	2005-13 (9)	571
4. Gary Clark	1985-92 (8)	549
5. Chris Cooley	2004-12 (9)	429

CAREER RECEIVING YARDS (REDSKINS HISTORY):

<u>Player</u>	Seasons	Rec.
1. Art Monk*	1980-93 (14)	12,026
Charley Taylor*	1964-77 (13)	9,110
3. Gary Clark	1985-92 (8)	8,742
4. Santana Moss	2005-13 (9)	7,751
5. Bobby Mitchell*	1962-68 (7)	6,492

TOTAL CAREER TOUCHDOWNS (REDSKINS HISTORY):

Player	Seasons	Total TD
1. Charley Taylor*	1964-75 (12)	90
•••		
9. Clinton Portis	2004-10 (7)	49
10t. Santana Moss	2005-13 (9)	48
10t. Stephen Davis	1996-2002 (7)	48
12. Terry Allen	1995-98 (4)	39



Last season, Santana Moss joined Tony Gonzalez, Reggie Wayne, Andre Johnson, Steve Smith, Larry Fitzgerald and Anquan Boldin as the only then-active players to reach 10,000 career receiving yards.

JORDAN REED

Despite having three tight ends on the roster with at least six starts in burgundy and gold, Washington opted to add another tight end to the fold in the 2013 NFL Draft when it selected Florida's Jordan Reed in the third round (85th overall). Despite only playing nine games as a rookie, Reed emerged as one of the offense's most difficult matchups for opponents.

Reed's 45 receptions and 499 receiving yards in his rookie season were the most by a rookie tight end in a season in Redskins history.

RECEIVING YARDS BY REDSKINS ROOKIE TIGHT ENDS:

Player	Year	Yds.	Rec.	TD
1. Jordan Reed	2013	499	45	2
2. Stephen Alexander	1998	383	37	4
3. Chris Cooley	2004	314	37	6

Furthermore, despite missing a game and a half with injuries in the first 10 games of the 2013 season, Reed's 45 receptions were the most by a Redskins rookie at any position through the team's first 10 games of a season in team history.

RECEPTIONS BY REDSKINS ROOKIES (FIRST 10 GAMES OF A SEASON):

Player	Year	Rec.	Yds.	TD
1. Jordan Reed	2013	45	499	3
2. Art Monk	1980	41	574	1
3. Gary Clark	1985	34	469	2

In Week 7 last year, Reed set career highs in receptions (nine) and receiving yards (134) in Washington's 45-41 win against Chicago and caught his second career touchdown. Reed's 134 yards set the Redskins' mark for receiving yards in a game by a rookie tight end. The record was previously held by Redskins great Jerry Smith, who registered 78 receiving yards on six catches vs. Dallas on Nov. 28, 1965. His 134 yards were the fourth-most in a game by a Redskins tight end of any experience level.

<u>RECEIVING YARDS BY A TIGHT END</u> (SINGLE GAME, REDSKINS HISTORY):

Player	Date	Opp.	Rec.	Yds.	TD
1. Bill Anderson	11/19/1961	DAL	10	168	0
2. Jerry Smith	12/3/1967	PHI	9	145	2
3. Jerry Smith	12/18/1966	PHI	7	137	2
4. Jordan Reed	10/20/2013	CHI	9	134	1
5. Jerry Smith	11/28/1968	DAL	6	116	1

Reed's 134 receiving yards were the most by a Redskins rookie since wide receiver Rod Gardner's 208-yard effort vs. Carolina on Oct. 21, 2001. Reed was targeted nine times against Chicago and caught all nine passes. In records available starting in 1991, Reed was the first Redskin to be targeted at least nine times and catch every pass.

<u>PERCENTAGE OF TARGETS CAUGHT</u> (REDSKINS, SINGLE GAME, MIN. 9 TARGETS):

Player	Date	Opp.	Targets	Rec.	Pct.
1. Jordan Reed	10/20/2013	CHI	ğ	9	100.0%
2t. Larry Centers	11/28/1999	PHI	10	9	90.0%
2t. Chris Cooley	10/14/2007	GB	10	9	90.0%
4t. Four tied			9	8	88.9%



UNSUNG HERO

Darrel Young entered the NFL as a college free agent linebacker out of Villanova in 2009. One position change and two head coaching changes later, Young has found a home as one of the league's most dynamic fullbacks.

A favorite of teammates, fans, coaches and media members alike, there was consternation in the 2014 off-season about whether or not new coach Jay Gruden —

who did not prominently feature a fullback as Offensive Coordinator of the Cincinnati Bengals — would have a significant role for Young. That question was laid to rest early in training camp.

"I didn't have Darrel Young in Cincinnati – if I had him, I would have used him," Gruden said. "He's very versatile, he can run, he can catch, so we're excited about having him... The personnel will vary but DY will be a major part of this offense."

"I didn't have Darrel Young in Cincinnati. If I had him, I would have used him."

- Head Coach Jay Gruden during training camp, discussing his limited usage of fullbacks while Offensive Coordinator for the Cincinnati Bengals

In Week 9 last season, Young helped the Redskins to an overtime win against the San Diego Chargers, receiving five carries for 12 yards and three rushing touchdowns, including a 4-yard walk-off touchdown in overtime. The three touchdowns were a single-game career high for Young. Young had entered the game with only one career rushing touchdown to his credit — a six-yard score against the New York Giants on Dec. 18, 2011. He added a career-long 62-yard touchdown reception two weeks later at Philadelphia.

As a blocker, Young has helped pave the way for a rushing attack that gained a league-high 4,873 rushing yards on 972 carries across the 2012-13 seasons. Among the beneficiaries of Young's blocks is Alfred Morris, who ranked fourth in the NFL in rushing in 2013 and whose 2,888 rushing yards from 2012-13 rank ninth-most in NFL history among players in their first two seasons.

Young was a crucial component of the Redskins' league-high 2,709 rushing yards in 2012, which broke the team record of 2,625 set in 1983. The team broke the 200-yard rushing mark four times in 2012, tied for the most in a season in team history since the 1970 merger. With Young, the Redskins surpassed the 200-yard rushing plateau three times in 2013 as well.

Though Young continues to adapt and thrive in his unsung hero role in Washington's offense, the "hero" label is nothing new to the Young family. Young was raised in a military family, as his father served in the Army and his brother, Sgt. 1st Class David Young Jr., has completed several tours in the Middle East in recent years. Young has travelled overseas to visit troops in order to show his appreciation for members of the military and has repeatedly been supportive of all members of the military.

"I just run 100 yards and tackle people, hit people, block people. He's out there to serve the country. He's the real hero in my life."

- Fullback Darrel Young discussing his brother, Sgt. 1st Class David Young Jr., on ESPN's Sunday NFL Countdown (segment screenshots on right)

The mentality of sacrifice and hard work that was ingrained in Young while growing up in a military family established the foundation for his success doing football's so-called "dirty work" both as a fullback and as one of the Redskins' leaders on special teams.



Fullback Darrel Young (right) has been one of Washington's unsung heroes in recent years, notably in scoring three touchdowns — including the game-winning score in overtime — vs. San Diego in 2013. Young is pictured here with the man he considers his hero — his brother, Sgt. 1st Class David Young, Jr.









2014 ROSTER, DEPTH CHART AND TRANSACTIONS

2014 WASHINGTON REDSKINS ROSTER (NUMERICAL)

NO.	EIRST Kai	LAST Forbath	POS	5-11	WT 197	AGE		LICLA	HS HOMETOWN Sherman Oaks, Calif	HOW ACQ.
2 5	Kai Tress	Forbath Way	K P	5-11 6-1	197 215	26 24	3 1	UCLA Oklahoma	Sherman Oaks, Calif. Tulsa, Okla.	FA-'12 W (CHI)-'14
8	Kirk	Cousins	QB	6-3	202	26	3	Michigan State	Holland, Mich.	D4a-'12
10	Robert	Griffin III	QВ	6-2	222	24	3	Baylor	Copperas Cove, Texas	D1-'12
1	DeSean	Jackson	WR	5-10	178	27	7	California	Long Beach, Calif.	FA-'14
2	Andre	Roberts	WR	5-11	187	26	5	The Citadel	Columbia, S.C.	UFA (ARI)-'14
4	Ryan	Grant	WR	6-0	193	23	R	Tulane	Beaumont, Texas	D5-'14
5 6	Aldrick Colt	Robinson McCoy	WR QB	5-10 6-1	184 215	25 27	3 5	SMU Texas	Waxahachie, Texas Tuscola, Texas	D6b-'11
2	Tracy	Porter	СВ	5-11	188	28	7	Indiana	Port Allen, La.	UFA (CLE)-'14 UFA (OAK)-'14
3	DeAngelo	Hall	CB	5-10	198	30	11	Virginia Tech	Chesapeake, Va.	FA-'08
4	Bacarri	Rambo	S	6-0	211	24	2	Georgia	Donalsonville, Ga.	D6-'13
5	Ryan	Clark	S	5-11	205	34	13	Louisiana State	Marrero, La.	UFA (PIT)-'14
6	Bashaud	Breeland	CB	5-11	197	22	R	Clemson	Allendale, S.C.	D4-'14
)	Roy E.J.	Helu, Jr.	RB CB	5-11 6-0	215 185	25 27	4	Nebraska	Danville, Calif.	D4-'11
0 2	E.J. Silas	Biggers Redd	RB	5-10	200	22	6 R	Western Michigan Southern California	North Miami Beach, Fla. Stamford, Conn.	UFA (TB)-'13 CFA-'14
4	Trenton	Robinson	S	5-10	195	24	3	Michigan State	Bay City, Mich.	FA-'13
5	Duke	Ihenacho	S	6-1	207	25	3	San Jose State	Gardena, Calif.	W (DEN)-'14
5	Darrel	Young	FB	5-11	251	27	5	Villanova	Amityville, N.Y.	FA-'10
)	David	Amerson	CB	6-1	205	22	2	North Carolina State	Greenboro, N.C.	D2-'13
)	Alfred	Morris	RB	5-10	224	25	3	Florida Atlantic	Pensacola, Fla.	D6a-'12
)	Gabe	Miller	LB	6-3	250	26	2	Oregon State	Lake Oswego, Ore.	FA-'13
	Will Keenan	Compton Robinson	LB LB	6-1 6-3	230 238	24 25	1	Nebraska Texas	Bonne Terre, Mo. Plano, Texas	CFA-'13 D4b-'12
	Akeem	Jordan	LB	6-1	255	29	8	James Madison	Harrisonburg, Va.	UFA (KC)-'14
	Adam	Hayward	LB	6-1	240	30	8	Portland State	Westminster, Calif.	UFA (TB)-'14
ő	Perry	Riley, Jr.	LB	6-0	238	26	5	Louisiana State	Stone Mountain, Ga.	D4-'10
	Nick	Sundberg	LS	6-0	264	27	5	California	Phoenix, Ariz.	FA-'10
)	Spencer	Long	G	6-5	311	23	R	Nebraska	Elkhorn, Neb.	D3b-'14
,	Kedric Chris	Golston Chester	DL G	6-4 6-3	318 303	31 31	9	Georgia Oklahoma	Tyrone, Ga. Tustin, Calif.	D6-'06 UFA (BAL)-'11
,	Josh	LeRibeus	G	6-2	315	25	3	SMU	Richardson, Texas	D3-'12
3	Tom	Compton	T	6-5	308	25	2	South Dakota	Rosemount, Minn.	D6b-'12
	Trent	Williams	T	6-5	337	26	5	Oklahoma	Longview, Texas	D1-'10
,	Frank	Kearse	DE	6-5	310	25	3	Alabama A&M	Savannah, Ga.	FA-'14
ļ	Tyler	Polumbus	T	6-8	308	29	6	Colorado	Englewood, Colo.	FA-'11
,	Morgan	Moses	T	6-6	318	23	R	Virginia	North Chesterfield, Va.	D3a-'14
	Shawn	Lauvao	G	6-3	315	26	5	Arizona State	Honolulu, Hawaii	UFA (CLE)-'14
!	Kory Logan	Lichtensteiger Paulsen	C/G TE	6-2	296 261	29 27	5	Bowling Green UCLA	Convoy, Ohio West Hills, Calif.	FA-'10 CFA-'10
1	Niles	Paul	TE	6-1	241	25	4	Nebraska	Omaha, Neb.	D5b-'11
5	Jordan	Reed	TE	6-2	237	24	2	Florida	New London, Conn.	D3-'13
3	Pierre	Garçon	WR	6-0	216	28	7	Mount Union	Greenacres, Fla.	UFA (IND)-'12
)	Santana	Moss	WR	5-10	193	35	14	Miami (Fla.)	Carol City, Fla.	T (NYJ)-'05
l	Ryan	Kerrigan	LB	6-4	260	26	4	Purdue	Muncie, Ind.	D1-'11
2	Chris	Baker	DL	6-2	325	26	3	Hampton	Windsor, Conn.	FA-'11
3 1	Trent Clifton	Murphy Geathers	LB DE	6-5 6-8	258 325	23 26	R 5	Stanford South Carolina	Phoenix, Ariz. Hemingway, S.C.	D2-'14 UFA (PHI)-'14
F 5	Barry	Cofield	NT	6-4	303	30	9	Northwestern	Cleveland Heights, Ohio	UFA (NYG)-'11
7	Jason	Hatcher	DE	6-6	299	32	9	Grambling State	Jena, La.	UFA (DAL)-'14
3	Brian	Orakpo	LB	6-4	257	28	6	Texas	Houston, Texas	D1-'09
)	Jarvis	Jenkins	DE	6-4	315	26	4	Clemson	Central, S.C.	D2-'11
	OTTOE COX									
RA(CTICE SQUA		WD	5 10	104	22	2	Connecticut	Deinastan M.T	CEA '12
)	Nick Richard	Williams Crawford	WR CB	5-10 5-11	184 192	23 24	2	SMU	Princeton, N.J. Oceanside, Calif.	CFA-'13 D7a-'12
;	Chris	Thompson	RB	5-8	192	23	2	Florida State	Madison, Fla.	D5a-'13
	Chase	Minnifield	CB	6-0	186	25	2	Virginia	Lexington, Ky.	CFA-'12
	Phillip	Thomas	S	6-0	223	25	2	Fresno State	Bakersfield, Calif.	D4-'13
,	Akeem	Davis	S	6-1	200	24	R	Memphis	Laurel, Miss.	FA-'14
	Chaz	Sutton	LB	6-5	263	24	R	South Carolina	Savannah, Ga.	FA-'14
:	Tevita	Stevens	OL	6-1	302	27	1	Utah	Hemet, Calif.	CFA-'13
3	Robert Ted	Thomas Bolser	NT TE	6-3 6-5	325 249	23 23	R R	Arkansas Indiana	Muskogee, Okla. Cincinnati, Ohio	CFA-'14 D7a-'14
'	100	DOISCI	1E	0-3	247	23	Л	mulalia	Cincinnau, Ollio	D/a-14
ĐSΙ	ERVE/PHYSIC	CALLY UNABLE T	TO PER	FORM						
;	Stephen	Bowen	DE	6-5	300	30	9	Hofstra	Dix Hills, N.Y.	UFA (DAL)-'11
	Leonard	Hankerson	WR	6-2	211	25	4	Miami (Fla.)	Fort Lauderdale, Fla.	D3-'11
Mar.	ND WIND AND A STATE OF	ED								
08)	Courtney		CD	62	105	22	D	Hampton	Paltimore Md	CEA 114
	Courtney Mike	Bridget, Jr. Caussin	CB TE	6-3 6-5	195 243	23 27	R 2	Hampton James Madison	Baltimore, Md. Springfield, Va.	CFA-'14 FA-'14
	Jerry	Rice, Jr.	WR	5-10	185	23	R	UNLV	Atherton, Calif.	CFA-'14
3	Darryl	Sharpton	LB	5-10	235	26	5	Miami (Fla.)	Coral Gables, Fla.	UFA (HOU)-'14
5	Chris	Neild	NT	6-2	328	26	4	West Virginia	Stroudsburg, Pa.	D7d-'11
081	Tanard	NDED BY COMMI Jackson	ISSIONE S	6-0	193	29	5	Syracuse	Potomac, Md.	FA-'12
		Jackson Meriweather	S S	5-11	193	30	8	Miami (Fla.)	Apopka, Fla.	FA-12 UFA (CHI)-'12
l	Brandon									

Key: UFA - unrestricted free agent | FA - free agent | RFA - restricted free agent | CFA - college free agent | T - trade | W - waivers | D - draft | SD - supplemental draft

Head Coach: Jay Gruden

Assistant Coaches: Jim Haslett (Defensive Coordinator), Ben Kotwica (Special Teams Coordinator), Sean McVay (Offensive Coordinator), Brian Baker (Outside Linebackers), Bradford Banta (Assistant Special Teams), Jacob Burney (Defensive Line), Shane Day (Assistant Offensive Line/Offensive Quality Control), Chad Englehart (Asst. Strength & Conditioning), Chris Foerster (Offensive Line), Ike Hilliard (Wide Receivers), Randy Jordan (Running Backs), Paul Kelly (Director of Football Operations), Raheem Morris (Defensive Backs), Kirk Olivadotti (Inside Linebackers), Jake Peetz (Offensive Quality Control), Wes Phillips (Tight Ends), Aubrey Pleasant (Defensive Quality Control), Ray Wright (Strength & Conditioning)



2014 WASHINGTON REDSKINS ROSTER (ALPHABETICAL)

NO.	LAST	FIRST	POS	нт	WT	D.O.B.	EXP	COLLEGE	HS HOMETOWN	HOW ACQ.
39	Amerson	David	СВ	6-1	205	12/8/91	2	North Carolina State	Greenboro, N.C.	D2-'13
92	Baker	Chris	DL	6-2	325	10/8/87	3	Hampton	Windsor, Conn.	FA-'11
30	Biggers	E.J.	CB	6-0	185	6/13/87	6	Western Michigan	North Miami Beach, Fla.	UFA (TB)-'13
26	Breeland	Bashaud	CB	5-11	197	1/30/92	R	Clemson	Allendale, S.C.	D4-'14
66	Chester	Chris	G	6-3	303	1/12/83	9	Oklahoma	Tustin, Calif.	UFA (BAL)-'11
25	Clark	Ryan	S	5-11	205	10/12/79	13	Louisiana State	Marrero, La.	UFA (PIT)-'14
96	Cofield	Barry	NT	6-4	303	3/19/84	9	Northwestern	Cleveland Heights, Ohio	UFA (NYG)-'11
68	Compton	Tom	T	6-5	308	5/10/89	2	South Dakota	Rosemount, Minn.	D6b-'12
51	Compton	Will	LB	6-1	230	9/19/89	1	Nebraska	Bonne Terre, Mo.	CFA-'13
8	Cousins	Kirk	QB	6-3	202	8/19/88	3	Michigan State	Holland, Mich.	D4a-'12
2 88	Forbath	Kai Pierre	K WR	5-11 6-0	197	9/2/87	3 7	UCLA Mount Union	Sherman Oaks, Calif.	FA-'12
94	Garçon Geathers	Clifton	DE DE	6-8	216 325	8/8/86 12/11/87	5	South Carolina	Greenacres, Fla. Hemingway, S.C.	UFA (IND)-'12 UFA (PHI)-'14
64	Golston	Kedric	DL	6-4	318	5/30/83	9	Georgia	Tyrone, Ga.	D6-'06
14	Grant	Ryan	WR	6-0	193	12/19/90	R	Tulane	Beaumont, Texas	D5-'14
10	Griffin III	Robert	QB	6-2	222	2/12/90	3	Baylor	Copperas Cove, Texas	D1-'12
23	Hall	DeAngelo	CB	5-10	198	11/19/83	11	Virginia Tech	Chesapeake, Va.	FA-'08
97	Hatcher	Jason	DE	6-6	299	7/13/82	9	Grambling State	Jena, La.	UFA (DAL)-'14
55	Hayward	Adam	LB	6-1	240	6/23/84	8	Portland State	Westminster, Calif.	UFA (TB)-'14
29	Helu, Jr.	Roy	RB	5-11	215	12/7/88	4	Nebraska	Danville, Calif.	D4-'11
35	Ihenacho	Duke	S	6-1	207	6/16/89	3	San Jose State	Gardena, Calif.	W (DEN)-'14
11	Jackson	DeSean	WR	5-10	178	12/1/86	7	California	Long Beach, Calif.	FA-'14
99	Jenkins	Jarvis	DE	6-4	315	4/24/88	4	Clemson	Central, S.C.	D2-'11
54	Jordan	Akeem	LB	6-1	255	8/17/85	8	James Madison	Harrisonburg, Va.	UFA (KC)-'14
73	Kearse	Frank	DE	6-5	310	10/28/88	3	Alabama A&M	Savannah, Ga.	FA-'14
91	Kerrigan	Ryan	LB	6-4	260	8/16/88	4	Purdue	Muncie, Ind.	D1-'11
77	Lauvao	Shawn	G	6-3	315	10/26/87	5	Arizona State	Honolulu, Hawaii	UFA (CLE)-'14
67	LeRibeus	Josh	G C/C	6-2	315	7/2/89	3	SMU Barrelina Green	Richardson, Texas	D3-'12
78 60	Lichtensteiger	Kory	C/G	6-2	296	3/22/85	6 B	Bowling Green	Convoy, Ohio	FA-'10
16	Long McCoy	Spencer Colt	G QB	6-5 6-1	311 215	11/8/90 9/5/86	R 5	Nebraska Texas	Elkhorn, Neb. Tuscola, Texas	D3b-'14 UFA (CLE)-'14
50	Miller	Gabe	QВ LВ	6-3	250	12/5/87	2	Oregon State	Lake Oswego, Ore.	FA-'13
46	Morris	Alfred	RB	5-10	224	12/3/8/	3	Florida Atlantic	Pensacola, Fla.	D6a-'12
76	Moses	Morgan	Т	6-6	318	3/3/91	R	Virginia	North Chesterfield, Va.	D3a-'14
89	Moss	Santana	WR	5-10	193	6/1/79	14	Miami (Fla.)	Carol City, Fla.	T (NYJ)-'05
93	Murphy	Trent	LB	6-5	258	12/20/90	R	Stanford	Phoenix, Ariz.	D2-'14
98	Orakpo	Brian	LB	6-4	257	7/31/86	6	Texas	Houston, Texas	D1-'09
84	Paul	Niles	TE	6-1	241	8/9/89	4	Nebraska	Omaha, Neb.	D5b-'11
82	Paulsen	Logan	TE	6-5	261	2/26/87	5	UCLA	West Hills, Calif.	CFA-'10
74	Polumbus	Tyler	T	6-8	308	4/10/85	6	Colorado	Englewood, Colo.	FA-'11
22	Porter	Tracy	CB	5-11	188	8/11/86	7	Indiana	Port Allen, La.	UFA (OAK)-'14
24	Rambo	Bacarri	S	6-0	211	6/27/90	2	Georgia	Donalsonville, Ga.	D6-'13
32	Redd	Silas	RB	5-10	200	3/1/92	R	Southern California	Stamford, Conn.	CFA-'14
86	Reed	Jordan	TE	6-2	237	7/3/90	2	Florida	New London, Conn.	D3-'13
56	Riley, Jr.	Perry	LB	6-0	238	5/3/88	5	Louisiana State	Stone Mountain, Ga.	D4-'10
12	Roberts	Andre	WR	5-11	187	1/9/88	5	The Citadel	Columbia, S.C.	UFA (ARI)-'14
15	Robinson	Aldrick	WR	5-10	184	11/24/88	3	SMU	Waxahachie, Texas	D6b-'11
52	Robinson	Keenan	LB	6-3	238	7/7/89	3	Texas	Plano, Texas	D4b-'12
34	Robinson	Trenton	S	5-9	195	2/16/90	3	Michigan State	Bay City, Mich.	FA-'13
57	Sundberg Way	Nick Tress	LS P	6-0	264	7/29/87 4/18/90	5	California Oklahoma	Phoenix, Ariz. Tulsa, Okla.	FA-'10 W (CHI)-'14
71	•	Trent	T	6-5	337	7/19/88	5	Oklahoma		
36	Williams Young	Darrel	FB	5-11	251	4/8/87	5	Villanova	Longview, Texas Amityville, N.Y.	D1-'10 FA-'10
20	1 oung	201101	1 13	J-11	2.71	-7/0/07	3	, manova	. 111111, 1110, 11. 1	111 10
PRAC	CTICE SQUAD									
83	Bolser	Ted	TE	6-5	249	10/22/90	R	Indiana	Cincinnati, Ohio	D7a-'14
20	Crawford	Richard	CB	5-11	192	8/1/90	3	SMU	Oceanside, Calif.	D7a-'12
47	Davis	Akeem	S	6-1	200	12/25/89	R	Memphis	Laurel, Miss.	FA-'14
38	Minnifield	Chase	CB	6-0	186	3/31/89	2	Virginia	Lexington, Ky.	CFA-'12
62	Stevens	Tevita	OL	6-1	302	7/4/87	1	Utah	Hemet, Calif.	CFA-'13
53	Sutton	Chaz	LB	6-5	263	9/7/89	R	South Carolina	Savannah, Ga.	FA-'14
41	Thomas	Phillip	S	6-0	223	3/1/89	2	Fresno State	Bakersfield, Calif.	D4-'13
75	Thomas	Robert	NT	6-3	325	2/18/91	R	Arkansas	Muskogee, Okla.	CFA-'14
25	Thompson	Chris	RB	5-8	193	10/20/90	2	Florida State	Madison, Fla.	D5a-'13
13	Williams	Nick	WR	5-10	184	11/23/90	2	Connecticut	Princeton, N.J.	CFA-'13
			mo	0.00						
		ALLY UNABLE			200	2/20/04	^	TI C.	D: IFH MY	LIEA (DAL) "1
72	Bowen	Stephen	DE	6-5	300	3/28/84	9	Hofstra	Dix Hills, N.Y.	UFA (DAL)-'11
85	Hankerson	Leonard	WR	6-2	211	1/30/89	4	Miami (Fla.)	Fort Lauderdale, Fla.	D3-'11
DING	RVE/INJUREI									
(Air)	Bridget, Jr.	Courtney	СВ	6-3	195	3/22/91	R	Hampton	Baltimore, Md.	CFA-'14
	Caussin	Mike	TE	6-5	243	2/26/87	2	James Madison	Springfield, Va.	FA-'14
95	Neild	Chris	NT	6-2	328	12/1/87	4	West Virginia	Stroudsburg, Pa.	D7d-'11
,,,	Rice, Jr.	Jerry	WR	5-10	185	7/27/91	R	UNLV	Atherton, Calif.	CFA-'14
53	Sharpton	Darryl	LB	5-10	235	1/1/88	5	Miami (Fla.)	Coral Gables, Fla.	UFA (HOU)-'14
	F2	·y -				2. 2. 00	5	\/		×(// * ·
RESE	ERVE/SUSPENI	DED BY COMM	IISSIONEI	R						
	Jackson	Tanard	S	6-0	193	7/21/85	5	Syracuse	Potomac, Md.	FA-'12
31	Meriweather	Brandon	S	5-11	198	1/14/84	8	Miami (Fla.)	Apopka, Fla.	UFA (CHI)-'12
										•

Key: UFA - unrestricted free agent | FA - free agent | RFA - restricted free agent | CFA - college free agent | T - trade | W - waivers | D - draft | SD - supplemental draft

Head Coach: Jay Gruden

Assistant Coaches: Jim Haslett (Defensive Coordinator), Ben Kotwica (Special Teams Coordinator), Sean McVay (Offensive Coordinator), Brian Baker (Outside Linebackers), Bradford Banta (Assistant Special Teams), Jacob Burney (Defensive Line), Shane Day (Assistant Offensive Line/Offensive Quality Control), Chad Englehart (Asst. Strength & Conditioning), Chris Foerster (Offensive Line), Ike Hilliard (Wide Receivers), Randy Jordan (Running Backs), Paul Kelly (Director of Football Operations), Raheem Morris (Defensive Backs), Kirk Olivadotti (Inside Linebackers), Jake Peetz (Offensive Quality Control), Wes Phillips (Tight Ends), Aubrey Pleasant (Defensive Quality Control), Ray Wright (Strength & Conditioning)



2014 WASHINGTON REDSKINS ROSTER (POSITIONAL)

NO	FIRST	LAST	POS	HT	WT	D.O.B.		. COLLEGE	HS HOMETOWN	HOW ACQ.
110.	TIKOT	LING I	105	111	***			BACKS (3)	IIS HOMETOWN	now neg.
8	Kirk	Cousins	QB	6-3	202	8/19/88	3	Michigan State	Holland, Mich.	D4a-'12
10	Robert	Griffin III	QB	6-2	222	2/12/90	3	Baylor	Copperas Cove, Texas	D1-'12
16	Colt	McCoy	QB	6-1	215	9/5/86	5	Texas	Tuscola, Texas	UFA (CLE)-'14
20	ъ	** 1 *	n n	~				S/FULLBACKS (4)	D 31 G 116	D.1.111
29	Roy Silas	Helu, Jr. Redd	RB	5-11 5-10	215 200	12/7/88 3/1/92	4 D	Nebraska Southern California	Danville, Calif. Stamford, Conn.	D4-'11 CFA-'14
32			RB	5-10 5-11		3/1/92 4/8/87	R 5	Villanova	· · · · · · · · · · · · · · · · · · ·	CFA- 14 FA-'10
36 46	Darrel Alfred	Young Morris	FB RB	5-11	251 224	12/12/88	3	Florida Atlantic	Amityville, N.Y. Pensacola, Fla.	D6a-'12
40	Affied	WIOITIS	Kb	3-10	224			EIVERS (6)	relisacola, Fla.	D0a-12
11	DeSean	Jackson	WR	5-10	178	12/1/86	7	California	Long Beach, Calif.	FA-'14
12	Andre	Roberts	WR	5-11	187	1/9/88	5	The Citadel	Columbia, S.C.	UFA (ARI)-'14
14	Ryan	Grant	WR	6-0	193	12/19/90	R	Tulane	Beaumont, Texas	D5-'14
15	Aldrick	Robinson	WR	5-10	184	11/24/88	3	SMU	Waxahachie, Texas	D6b-'11
88	Pierre	Garçon	WR	6-0	216	8/8/86	7	Mount Union	Greenacres, Fla.	UFA (IND)-'12
89	Santana	Moss	WR	5-10	193	6/1/79	14	Miami (Fla.)	Carol City, Fla.	T (NYJ)-'05
						TIC	GHT I	ENDS (3)	•	
82	Logan	Paulsen	TE	6-5	261	2/26/87	5	UCLA	West Hills, Calif.	CFA-'10
84	Niles	Paul	TE	6-1	241	8/9/89	4	Nebraska	Omaha, Neb.	D5b-'11
86	Jordan	Reed	TE	6-2	237	7/3/90	2	Florida	New London, Conn.	D3-'13
						OFFENS	SIVE 1	LINEMEN (9)		
60	Spencer	Long	G	6-5	311	11/8/90	R	Nebraska	Elkhorn, Neb.	D3b-'14
66	Chris	Chester	G	6-3	303	1/12/83	9	Oklahoma	Tustin, Calif.	UFA (BAL)-'11
67	Josh	LeRibeus	G	6-2	315	7/2/89	3	SMU	Richardson, Texas	D3-'12
68	Tom	Compton	T	6-5	308	5/10/89	2	South Dakota	Rosemount, Minn.	D6b-'12
71	Trent	Williams	T	6-5	337	7/19/88	5	Oklahoma	Longview, Texas	D1-'10
74	Tyler	Polumbus	T	6-8	308	4/10/85	6	Colorado	Englewood, Colo.	FA-'11
76	Morgan	Moses	T	6-6	318	3/3/91	R	Virginia	North Chesterfield, Va.	D3a-'14
77 7 0	Shawn	Lauvao	G	6-3	315	10/26/87	5	Arizona State	Honolulu, Hawaii	UFA (CLE)-'14
78	Kory	Lichtensteiger	C/G	6-2	296	3/22/85 DEFENS	6 SIVE 1	Bowling Green LINEMEN (7)	Convoy, Ohio	FA-'10
64	Kedric	Golston	DL	6-4	318	5/30/83	9	Georgia	Tyrone, Ga.	D6-'06
73	Frank	Kearse	DE	6-5	310	10/28/88	3	Alabama A&M	Savannah, Ga.	FA-'14
92	Chris	Baker	DL	6-2	325	10/8/87	3	Hampton	Windsor, Conn.	FA-'11
94	Clifton	Geathers	DE	6-8	325	12/11/87	5	South Carolina	Hemingway, S.C.	UFA (PHI)-'14
96	Barry	Cofield	NT	6-4	303	3/19/84	9	Northwestern	Cleveland Heights, Ohio	UFA (NYG)-'11
97	Jason	Hatcher	DE	6-6	299	7/13/82	9	Grambling State	Jena, La.	UFA (DAL)-'14
99	Jarvis	Jenkins	DE	6-4	315	4/24/88	4	Clemson	Central, S.C.	D2-'11
						LIN	EBAC	KERS (9)		
50	Gabe	Miller	LB	6-3	250	12/5/87	2	Oregon State	Lake Oswego, Ore.	FA-'13
51	Will	Compton	LB	6-1	230	9/19/89	1	Nebraska	Bonne Terre, Mo.	CFA-'13
52	Keenan	Robinson	LB	6-3	238	7/7/89	3	Texas	Plano, Texas	D4b-'12
54	Akeem	Jordan	LB	6-1	255	8/17/85	8	James Madison	Harrisonburg, Va.	UFA (KC)-'14
55	Adam	Hayward	LB	6-1	240	6/23/84	8	Portland State	Westminster, Calif.	UFA (TB)-'14
56	Perry	Riley, Jr.	LB	6-0 6-4	238	5/3/88	5	Louisiana State Purdue	Stone Mountain, Ga.	D4-'10
91	Ryan	Kerrigan	LB	6-4 6-5	260	8/16/88	4 D		Muncie, Ind. Phoenix, Ariz.	D1-'11
93 98	Trent Brian	Murphy Orakpo	LB LB	6-4	258 257	12/20/90 7/31/86	R 6	Stanford Texas	Houston, Texas	D2-'14 D1-'09
90	Difaii	Отакро	LD	0-4	231			BACKS (9)	Houston, Texas	D1-09
22	Tracy	Porter	СВ	5-11	188	8/11/86	7	Indiana	Port Allen, La.	UFA (OAK)-'14
23	DeAngelo	Hall	CB	5-10	198	11/19/83	11	Virginia Tech	Chesapeake, Va.	FA-'08
24	Bacarri	Rambo	S	6-0	211	6/27/90	2	Georgia	Donalsonville, Ga.	D6-'13
25	Ryan	Clark	S	5-11	205	10/12/79	13	Louisiana State	Marrero, La.	UFA (PIT)-'14
26	Bashaud	Breeland	CB	5-11	197	1/30/92	R	Clemson	Allendale, S.C.	D4-'14
30	E.J.	Biggers	CB	6-0	185	6/13/87	6	Western Michigan	North Miami Beach, Fla.	UFA (TB)-'13
34	Trenton	Robinson	S	5-9	195	2/16/90	3	Michigan State	Bay City, Mich.	FA-'13
35	Duke	Ihenacho	S	6-1	207	6/16/89	3	San Jose State	Gardena, Calif.	W (DEN)-'14
39	David	Amerson	CB	6-1	205	12/8/91	2	North Carolina State	Greenboro, N.C.	D2-'13
_			~-					LISTS (3)	a	71. IC.
2	Kai	Forbath	K	5-11	197	9/2/87	3	UCLA	Sherman Oaks, Calif.	FA-'12
5 57	Tress	Way	P	6-1	215	4/18/90	1	Oklahoma	Tulsa, Okla.	W (CHI)-'14
57	Nick	Sundberg	LS	6-0	264	7/29/87	5	California	Phoenix, Ariz.	FA-'10

Key: UFA - unrestricted free agent | FA - free agent | RFA - restricted free agent | CFA - college free agent | T - trade | W - waivers | D - draft | SD - supplemental draft



2014 UNOFFICIAL WASHINGTON REDSKINS DEPTH CHART (AS OF SEPT. 2)

O.	7	5		V	2	Ŀ
\mathbf{v}	•	•	7	v	,	•

WR	88 Pierre Garçon	89 Santana Moss	15 Aldrick Robinson
LT	71 Trent Williams	76 Morgan Moses	
LG	77 Shawn Lauvao	67 Josh LeRibeus	
C	78 Kory Lichtensteiger	66 Chris Chester	
RG	66 Chris Chester	60 Spencer Long	
RT	74 Tyler Polumbus	68 Tom Compton	
TE	86 Jordan Reed	82 Logan Paulsen	84 Niles Paul
WR	11 DeSean Jackson	12 Andre Roberts	14 Ryan Grant
QB	10 Robert Griffin III	8 Kirk Cousins	16 Colt McCoy
FB	36 Darrel Young		
RB	46 Alfred Morris	29 Roy Helu, Jr.	32 Silas Redd

DEFENSE

LDE	92 Chris Baker	64 Kedric Golston	94 Clifton Geathers
NT	96 Barry Cofield	92 Chris Baker	
RDE	97 Jason Hatcher	99 Jarvis Jenkins	73 Frank Kearse
LOLB	91 Ryan Kerrigan	50 Gabe Miller	
MLB	52 Keenan Robinson	51 Will Compton	54 Akeem Jordan
JLB	56 Perry Riley, Jr.	55 Adam Hayward	
ROLB	98 Brian Orakpo	93 Trent Murphy	
LCB	23 DeAngelo Hall	30 E.J. Biggers	22 Tracy Porter
RCB	39 David Amerson	26 Bashaud Breeland	
SS	24 Bacarri Rambo	35 Duke Ihenacho	
FS	25 Ryan Clark	34 Trenton Robinson	

SPECIAL TEAMS

P	5 Tress Way
K	2 Kai Forbath
Н	5 Tress Way
LS	57 Nick Sundberg

KOR 12 Andre Roberts <u>26 Bashaud Breeland</u>

PR 12 Andre Roberts 11 DeSean Jackson 89 Santana Moss

Rookies Bolded and Underlined (Injured Players in Parentheses)

HOW THE REDSKINS WERE BUILT

2008	Z6 Kedric Golston (6b)		R Santana Moss (NYJ)	2				
2006 DL 1 2008	Kedric Golston (6b)	W	R Santana Moss (NYJ)					
2008	Kedric Golston (6b)	,		WR Santana Moss (NYJ)				
2009 LB I		CB DeAngelo Hall						
	Brian Orakpo (1)	FB Darrel Young						
2010 T Tr	rent Williams (1)	G/C Kory Lichtensteiger						
LB I	Perry Riley, Jr. (4)	LS Nick Sundberg						
TE I	Logan Paulsen (CFA)							
2011 LB I	Ryan Kerrigan (1)	DL Chris Baker						
DE.	Jarvis Jenkins (2)	OL Chris Chester (UFA - BAL)						
RB	Roy Helu, Jr. (4)	NT Barry Cofield (UFA - NYG)						
TE ì	Niles Paul (5b)	T Tyler Polumbus						
WR	Aldrick Robinson (6b)							
2012 QB	Robert Griffin III (1)	K Kai Forbath						
G Jo	osh LeRibeus (3)	WR Pierre Garçon (UFA - IND)						
QB	Kirk Cousins (4a)							
LB 1	Keenan Robinson (4b)							
RB .	Alfred Morris (6a)							
T To	om Compton (6b)							
2013 CB	David Amerson (2)	CB E.J. Biggers (UFA - TB)						
TE J	Jordan Reed (3)	LB Gabe Miller						
S Ba	acarri Rambo (6)	S Trenton Robinson						
LB	Will Compton (CFA)							
2014 LB 7	Trent Murphy (2)	S Ryan Clark (UFA - PIT)		S Duke Ihenacho (DEN)				
T M	organ Moses (3a)	DE Clifton Geathers (UFA - PHI)		P Tress Way (CHI)				
G S _I	pencer Long (3b)	DE Jason Hatcher (UFA - DAL)						
CB	Bashaud Breeland (4)	LB Adam Hayward (UFA - TB)						
WR	Ryan Grant (5)	WR DeSean Jackson						
RB	Silas Redd (CFA)	LB Akeem Jordan (UFA - KC)						
		DE Frank Kearse						
		G Shawn Lauvao (UFA - CLE)						



HOW THE REDSKINS ENTERED THE NFL

YEAR	1ST ROUND	2ND ROUND	3RD ROUND	4TH ROUND
	6	6	8	7
2001	WR Santana Moss (NYJ, 16)			
2004	CB DeAngelo Hall (ATL, 8)			
2006		G Chris Chester (BAL, 56)	DE Jason Hatcher (DAL, 92)	NT Barry Cofield (NYG, 124)
2007				
2008		CB Tracy Porter (NO, 40)		G/C Kory Lichtensteiger (DEN, 108)
		WR DeSean Jackson (PHI, 49)		
2009	LB Brian Orakpo (WAS, 13)			
2010	T Trent Williams (WAS, 4)		QB Colt McCoy (CLE, 85)	LB Perry Riley, Jr. (WAS, 103)
			WR Andre Roberts (ARI, 88)	
			G Shawn Lauvao (CLE, 92)	
2011	LB Ryan Kerrigan (WAS, 16)	DE Jarvis Jenkins (WAS, 41)		RB Roy Helu, Jr. (WAS, 105)
2012	QB Robert Griffin III (WAS, 2)		G Josh LeRibeus (WAS, 71)	QB Kirk Cousins (WAS, 102)
				LB Keenan Robinson (WAS, 119)
2013		CB David Amerson (WAS, 51)	TE Jordan Reed (WAS, 85)	
2014		LB Trent Murphy (WAS, 47)	T Morgan Moses (WAS, 66)	CB Bashaud Breeland (WAS, 102)
			G Spencer Long (WAS, 78)	

YEAR	5TH ROUND	6TH ROUND	7TH ROUND	COLLEGE FA
	3	9	2	12
2002				S Ryan Clark (NYG)
2006		DE Kedric Golston (WAS, 196)		
2007		LB Adam Hayward (TB, 184)		LB Akeem Jordan (PHI)
2008		WR Pierre Garçon (IND, 205)		T Tyler Polumbus (DEN)
2009			CB EJ Biggers (TB, 217)	DL Chris Baker (DEN)
				LS Nick Sundberg (CAR)
				FB Darrel Young (WAS)
2010		DE Clifton Geathers (CLE, 186)		TE Logan Paulsen (WAS)
2011	LB Gabe Miller (KC, 140)	WR Aldrick Robinson (WAS, 178)	DE Frank Kearse (MIA, 231)	K Kai Forbath (DAL)
	TE Niles Paul (WAS, 155)			
2012		RB Alfred Morris (WAS, 173)		S Duke Ihenacho (DEN)
		S Trenton Robinson (SF, 180)		
		T Tom Compton (WAS, 193)		
2013		S Bacarri Rambo (WAS, 191)		LB Will Compton (WAS)
				P Tress Way (CHI)
2014	WR Ryan Grant (WAS, 142)			RB Silas Redd (WAS)

2014 WASHINGTON REDSKINS PRONUNCIATION GUIDES

PLAYER PRONUNCIATION GUIDE

David Amerson AM-urh-sun

Stephen Bowen BO-en

Bashaud Breeland BUSH-aud

Kai Forbath (rhymes with eye)

Pierre Garçon Gar-SOAN

Kedric Golston KEH-drick GOAL-stun

Roy Helu, Jr. Heh-lu

Duke Ihenacho EE-ah-NAH-cho

Shawn Lauvao Lah-VOW

Josh LeRibeus Luh-REE-bus

Kory Lichtensteiger LICK-ten-STY-grr

Chris Neild KNEELed
Brian Orakpo uh-RACK-po
Bacarri Rambo buh-CAR-ee
Aldrick Robinson ALL-drick

Darrel Young DUH-rell

COACHING STAFF PRONUNCIATION GUIDE

Chris Foerster FUR-ster

Ben Kotwica Cot-WEE-kuh

DATE	POS	NAME	TRANSACTION
January 7	WR	David Gettis	Signed Reserve/Futures Contract
January 8	OL	Kevin Kowalski	Signed Reserve/Futures Contract
January 9	НС	Jay Gruden	Named Head Coach
January 15	OC	Sean McVay	Promoted to Offensive Coordinator
January 15	OLB	Brian Baker	Named Outside Linebackers Coach
January 15	ST	Ben Kotwica	Named Special Teams Coordinator
January 16	LB	Kirk Olivadotti	Named Inside Linebackers Coach
January 17	TE	Wes Phillips	Named Tight Ends Coach
January 20	WR	Ike Hilliard	Named Wide Receivers Coach
January 26	RB	Randy Jordan	Named Running Backs Coach
February 3	WR	Aldrick Robinson	Signed as Exclusive Rights Free Agent
February 4	ST	Bradford Banta	Named Assistant Special Teams Coach
February 4	QC	Shane Day	Named Assistnt Offensive Line/Offensive Quality Control Coach
February 4	QC	Jake Peetz	Named Offensive Quality Control Coach
February 6	DE	Doug Worthington	Signed as Exclusive Rights Free Agent
February 19	CB	DeAngelo Hall	Re-signed
February 27	DE	Chris Baker	Re-signed
March 3	LB	Brian Orakpo	Placed Franchise Tag
March 4	DE	Adam Carriker	Released
March 4	RB	Jawan Jamison	Waived
March 4	RB	Davin Meggett	Waived
March 4	TE	Richard Quinn	Released
March 4	P	Sav Rocca	Released
March 11	LB	Perry Riley	Re-signed
March 12	LB	Adam Hayward	Signed as Unrestricted Free Agent
March 12	G	Shawn Lauvao	Signed as Unrestricted Free Agent
March 12	WR	Andre Roberts	Signed as Unrestricted Free Agent
March 13	DE	Clifton Geathers	Signed as Unrestricted Free Agent
March 13	WR	Santana Moss	Re-signed
March 14	DE	Jason Hatcher	Signed as Unrestricted Free Agent
March 14	K	Jake Rogers	Signed as Free Agent
March 14	LB	Darryl Sharpton	Signed as Unrestricted Free Agent
March 14	C	Will Montgomery	Released
March 15	CB	Tracy Porter	Signed as Unrestricted Free Agent
March 18	S	Brandon Meriweather	Re-signed
March 19	LB	Akeem Jordan	Signed as Unrestricted Free Agent
March 24	DE	Brandon Moore	Claimed Off Waivers
March 27	CB	E.J. Biggers	Re-signed
March 27	LB	Brian Orakpo	Signed Franchise Tender
March 28	G/C	Mike McGlynn	Signed as Unrestricted Free Agent
April 2	S	Ryan Clark	Signed as Unrestricted Free Agent
April 2	WR	DeSean Jackson	Signed as Free Agent
April 3	QB	Colt McCoy	Signed as Unrestricted Free Agent

DATE	POS	NAME	TRANSACTION
April 4	LB	Rob Jackson	Re-signed
April 5	WR	Josh Bellamy	Waived
April 5	LB	Josh Hull	Released
April 5	CB	Ryan Mouton	Released
April 8	P	Blake Clingan	Signed as Free Agent
April 10	S	Akeem Davis	Signed as Free Agent
April 29	DE	Brandon Moore	Waived
May 6	S	Tanard Jackson	Reinstated from Suspension
May 6	S	Tanard Jackson	Released
May 7	S	Tanard Jackson	Signed as Free Agent
May 9	LB	Trent Murphy	Draft Choice (Round 2, No. 47 Overall)
May 9	T	Morgan Moses	Draft Choice (Round 3, No. 66 Overall)
May 9	G	Spencer Long	Draft Choice (Round 3, No. 78 Overall)
May 10	CB	Bashaud Breeland	Draft Choice (Round 4, No. 102 Overall)
May 10	WR	Ryan Grant	Draft Choice (Round 5, No. 142 Overall)
May 10	RB	Lache Seastrunk	Draft Choice (Round 6, No. 186 Overall)
May 10	TE	Ted Bolser	Draft Choice (Round 7, No. 217 Overall)
May 10	K	Zach Hocker	Draft Choice (Round 7, No. 228 Overall)
May 12	WR	David Gettis	Released
May 12	K	Jake Rogers	Waived
May 14	DL	Chris Davenport	Signed as College Free Agent
May 14	WR	Lee Doss	Signed as College Free Agent
May 14	WR	Cody Hoffman	Signed as College Free Agent
May 14	WR	Kofi Hughes	Signed as College Free Agent
May 14	WR	Rashad Lawrence	Signed as College Free Agent
May 14	TE	Kevin Perry	Signed as College Free Agent
May 14	RB	Silas Redd	Signed as College Free Agent
May 14	DB	Bryan Shepherd	Signed as College Free Agent
May 14	DL	Robert Thomas	Signed as College Free Agent
May 15	QB	Tommy Rees	Signed as College Free Agent
May 16	G	Spencer Long	Signed Contract
May 16	СВ	Bashaud Breeland	Signed Contract
May 16	WR	Ryan Grant	Signed Contract
May 16	RB	Lache Seastrunk	Signed Contract
May 16	TE	Ted Bolser	Signed Contract
May 16	K	Zach Hocker	Signed Contract
May 17	DE	Frank Kearse	Signed as Free Agent
May 17	CB	Courtney Bridget, Jr.	Signed as College Free Agent
May 17	S	Ross Madison	Signed as College Free Agent
May 17	СВ	Blake Sailors	Signed as College Free Agent
May 17	DL	Chris Davenport	Released
May 17	S	Jose Gumbs	Released
May 17	TE	Kevin Perry	Released

DATE	POS	NAME	TRANSACTION
May 17	QB	Tommy Rees	Released
May 23	LB	Trent Murphy	Signed Contract
May 23	WR	Rashad Ross	Signed as Free Agent
May 23	WR	Kofi Hughes	Waived
June 26	WR	Jerry Rice, Jr.	Signed as College Free Agent
June 26	CB	Blake Sailors	Waived
July 9	S	Tanard Jackson	Suspended by Commissioner
July 15	FB	Stephen Campbell	Signed as Free Agent
July 21	TE	Mike Caussin	Signed as Free Agent
July 21	LS	Kyle Nelson	Waived
July 23	DE	Stephen Bowen	Designated Active/Physically Unable to Perform
July 23	WR	Leonard Hankerson	Designated Active/Physically Unable to Perform
July 23	DE	Jason Hatcher	Designated Active/Physically Unable to Perform
July 23	OL	Maurice Hurt	Designated Active/Non-Football Injury
July 27	LB	Brandon Jenkins	Waived
July 27	OL	Maurice Hurt	Passed Physical; Removed from Active/Non-Football Injury List
July 28	LB	Everette Brown	Signed as Free Agent
July 30	DE	Jake McDonough	Signed as Free Agent
July 30	CB	Courtney Bridget, Jr.	Waived/Injured
August 3	WR	Jerry Rice, Jr.	Waived/Injured
August 4	DL	Jeremy Towns	Signed as Free Agent
August 9	S	Da'Mon Cromartie-Smith	Signed as Free Agent
August 9	CB	Peyton Thompson	Waived
August 9	DE	Jason Hatcher	Passed Physical; Removed from Active/Non-Football Injury List
August 14	TE	Matt Veldman	Signed as Free Agent
August 14	DE	Doug Worthington	Waived
August 20	P	Tress Way	Claimed Off Waivers
August 20	P	Blake Clingan	Waived
August 21	TE	Mike Caussin	Placed on Reserve/Injured list
August 24	FB	Stephen Campbell	Waived
August 24	WR	Cody Hoffman	Waived
August 24	LB	Rob Jackson	Released
August 24	LB	Jeremy Kimbrough	Waived
August 24	WR	Rashad Lawrence	Waived
August 24	S	Ross Madison	Waived
August 24	DE	Jake McDonough	Waived
August 24	LB	Adrian Robinson	Waived
August 24	DL	Jeremy Towns	Waived
August 25	G	Adam Gettis	Waived
August 25	CB	Bryan Shepherd	Waived
August 26	G/C	Mike McGlynn	Released
August 26	WR	Rashad Ross	Waived
August 26	TE	Matt Veldman	Waived

DATE	POS	NAME	TRANSACTION
August 29	TE	Ted Bolser	Waived
August 29	CB	Richard Crawford	Waived
August 29	S	Da'Mon Cromartie-Smith	Waived
August 29	WR	Lee Doss	Waived
August 29	OL	Kevin Kowalski	Waived
August 29	P	Robert Malone	Waived
August 29	OL	Tevita Stevens	Waived
August 29	NT	Robert Thomas	Waived
August 30	K	Zach Hocker	Waived
August 30	OL	Maurice Hurt	Waived
August 30	CB	Chase Minnifield	Waived
August 30	RB	Evan Royster	Waived
August 30	RB	Lache Seastrunk	Waived
August 30	S	Phillip Thomas	Waived
August 30	RB	Chris Thompson	Waived
August 30	WR	Nick Williams	Waived
August 30	LB	Everette Brown	Released
August 30	NT	Chris Neild	Placed on Reserve/Injured list
August 30	LB	Darryl Sharpton	Placed on Reserve/Injured list
August 30	DE	Stephen Bowen	Placed on Reserve/Physically Unable to Perform list
August 30	WR	Leonard Hankerson	Placed on Reserve/Physically Unable to Perform list
August 31	S	Duke Ihenacho	Claimed Off Waivers
August 31	S	Akeem Davis	Waived
August 31	TE	Ted Bolser	Signed to Practice Squad
August 31	CB	Richard Crawford	Signed to Practice Squad
August 31	CB	Chase Minnifield	Signed to Practice Squad
August 31	OL	Tevita Stevens	Signed to Practice Squad
August 31	S	Phillip Thomas	Signed to Practice Squad
August 31	NT	Robert Thomas	Signed to Practice Squad
August 31	RB	Chris Thompson	Signed to Practice Squad
August 31	WR	Nick Williams	Signed to Practice Squad
September 1	S	Brandon Meriweather	Suspended by Commissioner
September 1	S	Akeem Davis	Signed to Practice Squad
September 1	LB	Chaz Sutton	Signed to Practice Squad

NAME	POS	TRANSACTION	DATE
Baker, Brian	OLB	Named Outside Linebackers Coach	January 15
Baker, Chris	DE	Re-signed	February 27
Banta, Bradford	ST	Named Assistant Special Teams Coach	February 4
Bellamy, Josh	WR	Waived	April 5
Biggers, E.J.	CB	Re-signed	March 27
Bolser, Ted	TE	Draft Choice (Round 7, No. 217 Overall)	May 10
Bolser, Ted	TE	Signed Contract	May 16
Bolser, Ted	TE	Waived	August 29
Bolser, Ted	TE	Signed to Practice Squad	August 31
Bowen, Stephen	DE	Designated Active/Physically Unable to Perform	July 23
Bowen, Stephen	DE	Placed on Reserve/Physically Unable to Perform list	August 30
Breeland, Bashaud	CB	Draft Choice (Round 4, No. 102 Overall)	May 10
Breeland, Bashaud	CB	Signed Contract	May 16
Bridget, Jr., Courtney	CB	Signed as College Free Agent	May 17
Bridget, Jr., Courtney	CB	Waived/Injured	July 30
Brown, Everette	LB	Signed as Free Agent	July 28
Brown, Everette	LB	Released	August 30
Campbell, Stephen	FB	Signed as Free Agent	July 15
Campbell, Stephen	FB	Waived	August 24
Carriker, Adam	DE	Released	March 4
Caussin, Mike	TE	Signed as Free Agent	July 21
Caussin, Mike	TE	Placed on Reserve/Injured list	August 21
Clark, Ryan	S	Signed as Unrestricted Free Agent	April 2
Clingan, Blake	P	Signed as Free Agent	April 8
Clingan, Blake	P	Waived	August 20
Crawford, Richard	CB	Waived	August 29
Crawford, Richard	CB	Signed to Practice Squad	August 31
Cromartie-Smith, Da'Mon	S	Signed as Free Agent	August 9
Cromartie-Smith, Da'Mon	S	Waived	August 29
Davenport, Chris	DL	Signed as College Free Agent	May 14
Davenport, Chris	DL	Released	May 17
Davis, Akeem	S	Signed as Free Agent	April 10
Davis, Akeem	S	Waived	August 31
Davis, Akeem	S	Signed to Practice Squad	September 1
Day, Shane	QC	Named Assistnt Offensive Line/Offensive Quality Control Coach	February 4
Doss, Lee	WR	Signed as College Free Agent	May 14
Doss, Lee	WR	Waived	August 29
Geathers, Clifton	DE	Signed as Unrestricted Free Agent	March 13
Gettis, Adam	G	Waived	August 25
Gettis, David	WR	Signed Reserve/Futures Contract	January 7
Gettis, David	WR	Released	May 12
Grant, Ryan	WR	Draft Choice (Round 5, No. 142 Overall)	May 10
Grant, Ryan	WR	Signed Contract	May 16

NAME	POS	TRANSACTION	DATE
Gruden, Jay	HC	Named Head Coach	January 9
Gumbs, Jose	S	Released	May 17
Hall, DeAngelo	CB	Re-signed	February 19
Hankerson, Leonard	WR	Designated Active/Physically Unable to Perform	July 23
Hankerson, Leonard	WR	Placed on Reserve/Physically Unable to Perform list	August 30
Hatcher, Jason	DE	Signed as Unrestricted Free Agent	March 14
Hatcher, Jason	DE	Designated Active/Physically Unable to Perform	July 23
Hatcher, Jason	DE	Passed Physical; Removed from Active/Non-Football Injury List	August 9
Hayward, Adam	LB	Signed as Unrestricted Free Agent	March 12
Hilliard, Ike	WR	Named Wide Receivers Coach	January 20
Hocker, Zach	K	Draft Choice (Round 7, No. 228 Overall)	May 10
Hocker, Zach	K	Signed Contract	May 16
Hocker, Zach	K	Waived	August 30
Hoffman, Cody	WR	Signed as College Free Agent	May 14
Hoffman, Cody	WR	Waived	August 24
Hughes, Kofi	WR	Signed as College Free Agent	May 14
Hughes, Kofi	WR	Waived	May 23
Hull, Josh	LB	Released	April 5
Hurt, Maurice	OL	Designated Active/Non-Football Injury	July 23
Hurt, Maurice	OL	Passed Physical; Removed from Active/Non-Football Injury List	July 27
Hurt, Maurice	OL	Waived	August 30
Ihenacho, Duke	S	Claimed Off Waivers	August 31
Jackson, DeSean	WR	Signed as Free Agent	April 2
Jackson, Rob	LB	Re-signed	April 4
Jackson, Rob	LB	Released	August 24
Jackson, Tanard	S	Reinstated from Suspension	May 6
Jackson, Tanard	S	Released	May 6
Jackson, Tanard	S	Signed as Free Agent	May 7
Jackson, Tanard	S	Suspended by Commissioner	July 9
Jamison, Jawan	RB	Waived	March 4
Jenkins, Brandon	LB	Waived	July 27
Jordan, Akeem	LB	Signed as Unrestricted Free Agent	March 19
Jordan, Randy	RB	Named Running Backs Coach	January 26
Kearse, Frank	DE	Signed as Free Agent	May 17
Kimbrough, Jeremy	LB	Waived	August 24
Kotwica, Ben	ST	Named Special Teams Coordinator	January 15
Kowalski, Kevin	OL	Signed Reserve/Futures Contract	January 8
Kowalski, Kevin	OL	Waived	August 29
Lauvao, Shawn	G	Signed as Unrestricted Free Agent	March 12
Lawrence, Rashad	WR	Signed as College Free Agent	May 14
Lawrence, Rashad	WR	Waived	August 24
Long, Spencer	G	Draft Choice (Round 3, No. 78 Overall)	May 9
Long, Spencer	G	Signed Contract	May 16

NAME	POS	TRANSACTION	DATE
Madison, Ross	S	Signed as College Free Agent	May 17
Madison, Ross	S	Waived	August 24
Malone, Robert	P	Waived	August 29
McCoy, Colt	QB	Signed as Unrestricted Free Agent	April 3
McDonough, Jake	DE	Signed as Free Agent	July 30
McDonough, Jake	DE	Waived	August 24
McGlynn, Mike	G/C	Signed as Unrestricted Free Agent	March 28
McGlynn, Mike	G/C	Released	August 26
McVay, Sean	OC	Promoted to Offensive Coordinator	January 15
Meggett, Davin	RB	Waived	March 4
Meriweather, Brandon	S	Re-signed	March 18
Meriweather, Brandon	S	Suspended by Commissioner	September 1
Minnifield, Chase	CB	Waived	August 30
Minnifield, Chase	CB	Signed to Practice Squad	August 31
Montgomery, Will	C	Released	March 14
Moore, Brandon	DE	Claimed Off Waivers	March 24
Moore, Brandon	DE	Waived	April 29
Moses, Morgan	T	Draft Choice (Round 3, No. 66 Overall)	May 9
Moss, Santana	WR	Re-signed	March 13
Mouton, Ryan	CB	Released	April 5
Murphy, Trent	LB	Draft Choice (Round 2, No. 47 Overall)	May 9
Murphy, Trent	LB	Signed Contract	May 23
Neild, Chris	NT	Placed on Reserve/Injured list	August 30
Nelson, Kyle	LS	Waived	July 21
Olivadotti, Kirk	LB	Named Inside Linebackers Coach	January 16
Orakpo, Brian	LB	Placed Franchise Tag	March 3
Orakpo, Brian	LB	Signed Franchise Tender	March 27
Peetz, Jake	QC	Named Offensive Quality Control Coach	February 4
Perry, Kevin	TE	Signed as College Free Agent	May 14
Perry, Kevin	TE	Released	May 17
Phillips, Wes	TE	Named Tight Ends Coach	January 17
Porter, Tracy	CB	Signed as Unrestricted Free Agent	March 15
Quinn, Richard	TE	Released	March 4
Redd, Silas	RB	Signed as College Free Agent	May 14
Rees, Tommy	QB	Signed as College Free Agent	May 15
Rees, Tommy	QB	Released	May 17
Rice, Jr., Jerry	WR	Signed as College Free Agent	June 26
Rice, Jr., Jerry	WR	Waived/Injured	August 3
Riley, Perry	LB	Re-signed	March 11
Roberts, Andre	WR	Signed as Unrestricted Free Agent	March 12
Robinson, Adrian	LB	Waived	August 24
Robinson, Aldrick	WR	Signed as Exclusive Rights Free Agent	February 3
Rocca, Sav	P	Released	March 4

NAME	POS	TRANSACTION	DATE
Rogers, Jake	K	Signed as Free Agent	March 14
Rogers, Jake	K	Waived	May 12
Ross, Rashad	WR	Signed as Free Agent	May 23
Ross, Rashad	WR	Waived	August 26
Royster, Evan	RB	Waived	August 30
Sailors, Blake	CB	Signed as College Free Agent	May 17
Sailors, Blake	CB	Waived	June 26
Seastrunk, Lache	RB	Draft Choice (Round 6, No. 186 Overall)	May 10
Seastrunk, Lache	RB	Signed Contract	May 16
Seastrunk, Lache	RB	Waived	August 30
Sharpton, Darryl	LB	Signed as Unrestricted Free Agent	March 14
Sharpton, Darryl	LB	Placed on Reserve/Injured list	August 30
Shepherd, Bryan	DB	Signed as College Free Agent	May 14
Shepherd, Bryan	CB	Waived	August 25
Stevens, Tevita	OL	Waived	August 29
Stevens, Tevita	OL	Signed to Practice Squad	August 31
Sutton, Chaz	LB	Signed to Practice Squad	September 1
Thomas, Phillip	S	Waived	August 30
Thomas, Phillip	S	Signed to Practice Squad	August 31
Thomas, Robert	DL	Signed as College Free Agent	May 14
Thomas, Robert	NT	Waived	August 29
Thomas, Robert	NT	Signed to Practice Squad	August 31
Thompson, Chris	RB	Waived	August 30
Thompson, Chris	RB	Signed to Practice Squad	August 31
Thompson, Peyton	CB	Waived	August 9
Towns, Jeremy	DL	Signed as Free Agent	August 4
Towns, Jeremy	DL	Waived	August 24
Veldman, Matt	TE	Signed as Free Agent	August 14
Veldman, Matt	TE	Waived	August 26
Way, Tress	P	Claimed Off Waivers	August 20
Williams, Nick	WR	Waived	August 30
Williams, Nick	WR	Signed to Practice Squad	August 31
Worthington, Doug	DE	Signed as Exclusive Rights Free Agent	February 6
Worthington, Doug	DE	Waived	August 14

NAME	POS	TRANSACTION	DATE
		QUARTERBACKS	
McCoy, Colt	QB	Signed as Unrestricted Free Agent	April 3
Rees, Tommy	QB	Signed as College Free Agent	May 15
Rees, Tommy	QB	Released	May 17
		RUNNING BACKS/FULLBACKS	
Campbell, Stephen	FB	Signed as Free Agent	July 15
Campbell, Stephen	FB	Waived	August 24
Jamison, Jawan	RB	Waived	March 4
Meggett, Davin	RB	Waived	March 4
Redd, Silas	RB	Signed as College Free Agent	May 14
Royster, Evan	RB	Waived	August 30
Seastrunk, Lache	RB	Draft Choice (Round 6, No. 186 Overall)	May 10
Seastrunk, Lache	RB	Signed Contract	May 16
Seastrunk, Lache	RB	Waived	August 30
Thompson, Chris	RB	Waived	August 30
Thompson, Chris	RB	Signed to Practice Squad	August 31
		WIDE RECEIVERS	
Bellamy, Josh	WR	Waived	April 5
Doss, Lee	WR	Signed as College Free Agent	May 14
Doss, Lee	WR	Waived	August 29
Gettis, David	WR	Signed Reserve/Futures Contract	January 7
Gettis, David	WR	Released	May 12
Grant, Ryan	WR	Draft Choice (Round 5, No. 142 Overall)	May 10
Grant, Ryan	WR	Signed Contract	May 16
Hankerson, Leonard	WR	Designated Active/Physically Unable to Perform	July 23
Hankerson, Leonard	WR	Placed on Reserve/Physically Unable to Perform list	August 30
Hoffman, Cody	WR	Signed as College Free Agent	May 14
Hoffman, Cody	WR	Waived	August 24
Hughes, Kofi	WR	Signed as College Free Agent	May 14
Hughes, Kofi	WR	Waived	May 23
Jackson, DeSean	WR	Signed as Free Agent	April 2
Lawrence, Rashad	WR	Signed as College Free Agent	May 14
Lawrence, Rashad	WR	Waived	August 24
Moss, Santana	WR	Re-signed	March 13
Rice, Jr., Jerry	WR	Signed as College Free Agent	June 26
Rice, Jr., Jerry	WR	Waived/Injured	August 3
Roberts, Andre	WR	Signed as Unrestricted Free Agent	March 12
Robinson, Aldrick	WR	Signed as Exclusive Rights Free Agent	February 3
Ross, Rashad	WR	Signed as Free Agent	May 23
Ross, Rashad	WR	Waived	August 26
Williams, Nick	WR	Waived	August 30
Williams, Nick	WR	Signed to Practice Squad	August 31

TIGHT ENDS

NAME	POS	TRANSACTION	DATE
Bolser, Ted	TE	Draft Choice (Round 7, No. 217 Overall)	May 10
Bolser, Ted	TE	Signed Contract	May 16
Bolser, Ted	TE	Waived	August 29
Bolser, Ted	TE	Signed to Practice Squad	August 31
Caussin, Mike	TE	Signed as Free Agent	July 21
Caussin, Mike	TE	Placed on Reserve/Injured list	August 21
Perry, Kevin	TE	Signed as College Free Agent	May 14
Perry, Kevin	TE	Released	May 17
Quinn, Richard	TE	Released	March 4
Veldman, Matt	TE	Signed as Free Agent	August 14
Veldman, Matt	TE	Waived	August 26
		OFFENSIVE LINE	
Gettis, Adam	G	Waived	August 25
Hurt, Maurice	OL	Designated Active/Non-Football Injury	July 23
Hurt, Maurice	OL	Passed Physical; Removed from Active/Non-Football Injury List	July 27
Hurt, Maurice	OL	Waived	August 30
Kowalski, Kevin	OL	Signed Reserve/Futures Contract	January 8
Kowalski, Kevin	OL	Waived	August 29
Lauvao, Shawn	G	Signed as Unrestricted Free Agent	March 12
Long, Spencer	G	Draft Choice (Round 3, No. 78 Overall)	May 9
Long, Spencer	G	Signed Contract	May 16
McGlynn, Mike	G/C	Signed as Unrestricted Free Agent	March 28
McGlynn, Mike	G/C	Released	August 26
Montgomery, Will	C	Released	March 14
Moses, Morgan	T	Draft Choice (Round 3, No. 66 Overall)	May 9
Stevens, Tevita	OL	Waived	August 29
Stevens, Tevita	OL	Signed to Practice Squad	August 31
		DEFENSIVE LINE	
Baker, Chris	DE	Re-signed	February 27
Bowen, Stephen	DE	Designated Active/Physically Unable to Perform	July 23
Bowen, Stephen	DE	Placed on Reserve/Physically Unable to Perform list	August 30
Carriker, Adam	DE	Released	March 4
Davenport, Chris	DL	Signed as College Free Agent	May 14
Davenport, Chris	DL	Released	May 17
Geathers, Clifton	DE	Signed as Unrestricted Free Agent	March 13
Hatcher, Jason	DE	Signed as Unrestricted Free Agent	March 14
Hatcher, Jason	DE	Designated Active/Physically Unable to Perform	July 23
Hatcher, Jason	DE	Passed Physical; Removed from Active/Non-Football Injury List	August 9
Kearse, Frank	DE	Signed as Free Agent	May 17
McDonough, Jake	DE	Signed as Free Agent	July 30
McDonough, Jake	DE	Waived	August 24
Moore, Brandon	DE	Claimed Off Waivers	March 24
Moore, Brandon	DE	Waived	April 29

NAME	POS	TRANSACTION	DATE
Neild, Chris	NT	Placed on Reserve/Injured list	August 30
Thomas, Robert	DL	Signed as College Free Agent	May 14
Thomas, Robert	NT	Waived	August 29
Thomas, Robert	NT	Signed to Practice Squad	August 31
Towns, Jeremy	DL	Signed as Free Agent	August 4
Towns, Jeremy	DL	Waived	August 24
Worthington, Doug	DE	Signed as Exclusive Rights Free Agent	February 6
Worthington, Doug	DE	Waived	August 14
		LINEBACKERS	
Brown, Everette	LB	Signed as Free Agent	July 28
Brown, Everette	LB	Released	August 30
Hayward, Adam	LB	Signed as Unrestricted Free Agent	March 12
Hull, Josh	LB	Released	April 5
Jackson, Rob	LB	Re-signed	April 4
Jackson, Rob	LB	Released	August 24
Jenkins, Brandon	LB	Waived	July 27
Jordan, Akeem	LB	Signed as Unrestricted Free Agent	March 19
Kimbrough, Jeremy	LB	Waived	August 24
Murphy, Trent	LB	Draft Choice (Round 2, No. 47 Overall)	May 9
Murphy, Trent	LB	Signed Contract	May 23
Orakpo, Brian	LB	Placed Franchise Tag	March 3
Orakpo, Brian	LB	Signed Franchise Tender	March 27
Riley, Perry	LB	Re-signed	March 11
Robinson, Adrian	LB	Waived	August 24
Sharpton, Darryl	LB	Signed as Unrestricted Free Agent	March 14
Sharpton, Darryl	LB	Placed on Reserve/Injured list	August 30
Sutton, Chaz	LB	Signed to Practice Squad	September 1
		DEFENSIVE BACKS	
Biggers, E.J.	CB	Re-signed	March 27
Breeland, Bashaud	CB	Draft Choice (Round 4, No. 102 Overall)	May 10
Breeland, Bashaud	CB	Signed Contract	May 16
Bridget, Jr., Courtney	CB	Signed as College Free Agent	May 17
Bridget, Jr., Courtney	CB	Waived/Injured	July 30
Crawford, Richard	CB	Waived	August 29
Crawford, Richard	CB	Signed to Practice Squad	August 31
Clark, Ryan	S	Signed as Unrestricted Free Agent	April 2
Cromartie-Smith, Da'Mon	S	Signed as Free Agent	August 9
Cromartie-Smith, Da'Mon	S	Waived	August 29
Davis, Akeem	S	Signed as Free Agent	April 10
Davis, Akeem	S	Waived	August 31
Davis, Akeem	S	Signed to Practice Squad	September 1
Gumbs, Jose	S	Released	May 17
Hall, DeAngelo	CB	Re-signed	February 19

NAME	POS	TRANSACTION	DATE
Ihenacho, Duke	S	Claimed Off Waivers	August 31
Jackson, Tanard	S	Reinstated from Suspension	May 6
Jackson, Tanard	S	Released	May 6
Jackson, Tanard	S	Signed as Free Agent	May 7
Jackson, Tanard	S	Suspended by Commissioner	July 9
Madison, Ross	S	Signed as College Free Agent	May 17
Madison, Ross	S	Waived	August 24
Meriweather, Brandon	S	Re-signed	March 18
Meriweather, Brandon	S	Suspended by Commissioner	September 1
Minnifield, Chase	CB	Waived	August 30
Minnifield, Chase	CB	Signed to Practice Squad	August 31
Mouton, Ryan	CB	Released	April 5
Porter, Tracy	CB	Signed as Unrestricted Free Agent	March 15
Sailors, Blake	CB	Signed as College Free Agent	May 17
Sailors, Blake	CB	Waived	June 26
Shepherd, Bryan	DB	Signed as College Free Agent	May 14
Shepherd, Bryan	CB	Waived	August 25
Thomas, Phillip	S	Waived	August 30
Thomas, Phillip	S	Signed to Practice Squad	August 31
Thompson, Peyton	CB	Waived	August 9
		SPECIALISTS	
Clingan, Blake	P	Signed as Free Agent	April 8
Clingan, Blake	P	Waived	August 20
Hocker, Zach	K	Draft Choice (Round 7, No. 228 Overall)	May 10
Hocker, Zach	K	Signed Contract	May 16
Hocker, Zach	K	Waived	August 30
Malone, Robert	P	Waived	August 29
Nelson, Kyle	LS	Waived	July 21
Rocca, Sav	P	Released	March 4
Rogers, Jake	K	Signed as Free Agent	March 14
Rogers, Jake	K	Waived	May 12
Way, Tress	P	Claimed Off Waivers	August 20
		COACHES	
Baker, Brian	OLB	Named Outside Linebackers Coach	January 15
Banta, Bradford	ST	Named Assistant Special Teams Coach	February 4
Day, Shane	QC	Named Assistnt Offensive Line/Offensive Quality Control Coach	February 4
Gruden, Jay	HC	Named Head Coach	January 9
Kotwica, Ben	ST	Named Special Teams Coordinator	January 15
McVay, Sean	OC	Promoted to Offensive Coordinator	January 15
Hilliard, Ike	WR	Named Wide Receivers Coach	January 20
Jordan, Randy	RB	Named Running Backs Coach	January 26
Olivadotti, Kirk	LB	Named Inside Linebackers Coach	January 16
Peetz, Jake	QC	Named Offensive Quality Control Coach	February 4





2014 PRESEASON STATISTICS

2014 PRESEASON WASHINGTON REDSKINS STATISTICS

WON 3, LOST 1			* RUSHING	No. Yds Avg Long TD
	England	67,327		34 157 4.6 20 1
	veland		Seastrunk	25 121 4.8 21 0
· · ·	Baltimore		Morris	22 85 3.9 19 0
	Tampa Bay	50,239		15 52 3.5 23 0
00/20 W 21 10 ac	Washington	Opponents	Griffin III	7 27 3.9 18 0
TOTAL FIRST DOWNS	91	64	Royster	13 27 2.1 6 1
	33	15		12 23 1.9 8 0
Rushing			C. Thompson	
Passing	44	36	McCoy	5 6 1.2 9 0
Penalty	14	13	Cousins	1 2 2.0 2 0
3rd Down: Made/Att	21/46	16/47	Young	1 2 2.0 2 0
3rd Down Pct.	45.7	34.0	TEAM	135 502 3.7 23 2
4th Down: Made/Att	0/3	2/7	OPPONENTS	107 337 3.1 26 0
4th Down Pct.	0.0	28.6	* RECEIVING	No. Yds Avg Long TD
POSSESSION AVERAGE	33:41	26:19	Grant	14 165 11.8 31 2
TOTAL NET YARDS	1467	1013	Al. Robinson	11 150 13.6 25 1
Avg. Per Game	366.8	253.3	N. Williams	6 59 9.8 30t 2
Total Plays	260	225	C. Thompson	6 53 8.8 25 0
Avg. Per Play	5.6	4.5	Royster	5 62 12.4 24 0
NET YARDS RUSHING	502	337	Paul	5 54 10.8 20 0
Avg. Per Game	125.5	84.3	Moss	4 51 12.8 24 1
Total Rushes	135	107	Helu	4 33 8.3 16 0
NET YARDS PASSING	965	676	Roberts	3 60 20.0 49 0
Avg. Per Game	241.3	169.0	Reed	3 27 9.0 15 0
Sacked/Yards Lost	7/42	13/81	Redd	3 26 8.7 17 0
Gross Yards	1007	757	Paulsen	3 13 4.3 6 0
		105/62		2 88 44.0 80t 1
Att./Completions	118/80 67.8	59.0	Seastrunk	2 78 39.0 43 0
Completion Pct.			Ross	
Had Intercepted	6	0	D. Jackson	2 34 17.0 23 0
PUNTS/AVERAGE	11/41.3	17/44.0	Young	2 26 13.0 17 0
NET PUNTING AVERAGE	11/37.6	17/40.1	Garcon	2 4 2.0 3 0
PENALTIES/YARDS	32/295	28/206	Doss	1 12 12.0 12 0
FUMBLES/BALL LOST	2/1	6/3	Bolser	1 7 7.0 7t 1
TOUCHDOWNS	10	7	Campbell	1 5 5.0 5 0
Rushing	2	0	TEAM	80 1007 12.6 80t 8
Passing	8	6	OPPONENTS	62 757 12.2 53 6
Returns	0	1	* INTERCEPTIONS	No. Yds Avg Long TD
* SCORE BY PERIODS	Q1 Q2 Q3	Q4 OT PTS	TEAM	0 0 0
TEAM	16 17 28	27 0 88	OPPONENTS	6 131 21.8 43 1
OPPONENTS	0 13 13	36 0 62	* PUNTING	No. Yds Avg Net TB In Lg B
	-Pa-Rt K-PAT	FG S PTS		9 386 42.9 40.9 0 2 59 0
	0 0 4/ 4		Way IM	
			_	
Grant 2 0	2 0		Malone	
Hocker 0 0	0 0 6/6		Clingan	1 34 34.0 34.0 0 0 34 0
N. Williams 2 0	_ •		TEAM	11 454 41.3 37.6 1 3 59 0
Bolser 1 0	_ *		OPPONENTS	17 748 44.0 40.1 1 5 63 0
Moss 1 0	1 0	0 6	* PUNT RETURNS	Ret FC Yds Avg Long TD
Redd 1 1	0 0		Roberts	4 1 38 9.5 23 0
Al. Robinson 1 0	1 0		Crawford	3 1 9 3.0 9 0
Royster 1 1	0 0	0 6	N. Williams	2 0 0 0.0 0 0
Seastrunk 1 0	1 0	0 6	Moss	0 1 0 0
TEAM 10 2	8 0 10/10	6/8088	TEAM	9 3 47 5.2 23 0
OPPONENTS 7 0	6 1# 5/ 5		OPPONENTS	5 4 20 4.0 9 0
2-Pt Conversion(s):			* KICKOFF RETURNS	No. Yds Avg Long TD
SACKS: Geathers 3, K			Ross	4 128 32.0 42 0
Hatcher 1, Kearse 1,	-		Al. Robinson	1 18 18.0 18 0
R. Jackson 0.5, Minn				1 26 26.0 26 0
FUM/LOST: Griffin II		11 13, OFF /	TEAM	6 172 28.7 42 0
		OT E (0/10)		
# - J. Leonhard 19-Y	ען און K'l' VS.	CTE (8\18)	OPPONENTS	15 378 25.2 49 0
			* FIELD GOALS	1-19 20-29 30-39 40-49 50+
			Forbath	0/ 0 1/ 1 2/ 2 1/ 2 0/0
			Hocker	0/ 0 1/ 1 1/ 2 0/ 0 0/0
			TEAM	0/ 0 2/ 2 3/ 4 1/ 2 0/0
			OPPONENTS	0/0 2/2 2/2 1/1 0/2
			011011110	0, 0 2, 2 2, 2 1, 1 0,2
			Forbath: (39G, 46N)	
			Forbath: (39G, 46N)	(26G) (32G) (45G)
			Forbath: (39G,46N) Hocker: (27G,39G)((26G) (32G) (45G)

TM: (39G, 46N, 27G, 39G) (26G) (32G) (45G, 39N) OPP: (54N) (29G, 54N) (36G, 21G, 46G) (35G)

* PASSING	Att	Cmp	Yds	Cmp\$	Yds/Att	TD	TDક	Int	Int%	Long	Sack/	Lost	Rating
Cousins	54	35	370	64.8	6.85	4	7.4	1	1.9	24	1/	9	101.6
McCoy	44	32	496	72.7	11.27	4	9.1	3	6.8	80t	2/	9	111.6
Griffin III	20	13	141	65.0	7.05	0	0.0	2	10.0	49	4/	24	46.0
TEAM	118	80	1007	67.8	8.53	8	6.8	6	5.1	80t	7/	42	95.6
OPPONENTS	105	62	757	59.0	7.21	6	5.7	0	0.0	53	13/	81	100.4

	PRESEASON DEF	ENSIVE	STATIST	TICS (ACC	CORDING TO N	FL GSIS)					
Player	Total	Solo	Asst.	Sack	Sack Yds	TFL	QBH	Int	PD	FF	FR
Will Compton	17	12	5	0.0	0	1	0	0	0	0	0
Bashaud Breeland	15	9	6	0.0	0	0	0	0	3	0	1
Akeem Jordan	13	6	7	0.0	0	1	0	0	0	0	1
Trenton Robinson	12	9	3	0.0	0	1	0	0	1	0	0
Bacarri Rambo	11	6	5	0.0	0	1	0	0	0	1	0
Clifton Geathers	10	7	3	3.0	22	3	3	0	0	0	0
Keenan Robinson	10	7	3	0.0	0	2	0	0	1	1	0
Richard Crawford	8	7	1	0.0	0	0	0	0	2	0	0
Brandon Meriweather	8	5	3	0.0	0	1	0	0	0	0	0
Gabe Miller	7	6	1	2.0	9	1	1	0	0	1	1
E.J. Biggers	7	5	2	0.0	0	1	0	0	0	0	0
Adam Hayward	6	4	2	0.0	0	0	0	0	0	1	0
Kedric Golston	6	3	3	0.0	0	0	1	0	0	0	0
Trent Murphy	6	2	4	1.0	9	1	3	0	0	0	0
Perry Riley	6	2	4	0.0	0	0	0	0	0	0	0
Everette Brown	6	2	4	0.0	0	0	0	0	0	0	0
Ryan Kerrigan	5	4	1	3.0	19	3	3	0	0	0	0
David Amerson	5	4	1	0.0	0	0	0	0	2	0	0
DeAngelo Hall	5	3	2	0.0	0	0	0	0	0	0	0
Jeremy Kimbrough	5	2	3	0.0	0	0	0	0	0	0	0
Chris Neild	5	1	4	0.0	0	0	0	0	0	0	0
Frank Kearse	4	3	1	1.0	5	1	1	0	0	0	0
Jarvis Jenkins	4	3	1	0.0	0	0	1	0	0	0	0
Akeem Davis	4	2	2	0.0	0	0	0	0	0	0	0
Rob Jackson	3	3	0	0.5	0	0	1	0	0	0	0
Brian Orakpo	3	2	1	1.0	5	1	1	0	0	0	0
Ryan Clark	3	2	1	0.0	0	1	0	0	0	0	0
Evan Royster	3	2	1	0.0	0	0	0	0	0	0	0
Chase Minnifield	3	1	2	0.5	0	0	1	0	2	0	0
Chris Baker	3	1	2	0.0	0	0	1	0	1	0	0
Barry Cofield	3	1	2	0.0	0	0	0	0	0	0	0
Da'Mon Cromartie-Smith	2	2	0	0.0	0	0	0	0	0	0	0
Peyton Thompson	2	2	0	0.0	0	0	0	0	0	0	0
Tracy Porter	2	1	1	0.0	0	0	0	0	1	0	0
Adrian Robinson	2	1	1	0.0	0	0	0	0	0	1	0
Matt Veldman	2	1	1	0.0	0	0	0	0	0	0	0
Jason Hatcher	1	1	0	1.0	12	1	1	0	0	0	0
Phillip Thomas	1	1	0	0.0	0	0	0	0	1	0	0
Ross Madison	1	1	0	0.0	0	0	0	0	0	0	0
Bryan Shepherd	1	1	0	0.0	0	0	0	0	0	0	0
Doug Worthington	1	0	1	0.0	0	0	0	0	0	0	0
Stephen Campbell	1	0	1	0.0	0	0	0	0	0	0	0
Robert Thomas	1	0	1	0.0	0	0	0	0	0	0	0
TOTALS	223	137	86	13.0	81	20	18	0	14	5	3

1011120		10.	00		••	
PRESEASON SPECIAL TEAM	MS STATISTICS	(ACCOR	DING T	O NFL	GSIS)
Player	Total	Solo	Asst.	FF	FR	BL
Da'Mon Cromartie-Smith	3	3	0	0	0	0
Will Compton	2	1	1	0	0	0
Bashaud Breeland	2	1	1	0	0	0
E.J. Biggers	2	2	0	0	0	0
Adam Hayward	2	1	1	0	0	0
Darrel Young	2	2	0	0	0	0
Zach Hocker	2	1	1	0	0	0
Akeem Jordan	1	1	0	0	0	0
Trenton Robinson	1	1	0	0	0	0
Bacarri Rambo	1	1	0	0	0	0
Gabe Miller	1	1	0	0	0	0
Chase Minnifield	1	0	1	0	0	0
Nick Williams	1	1	0	0	0	0
Niles Paul	1	1	0	0	0	0
Lache Seastrunk	1	1	0	0	0	0
TOTALS	23	18	5	0	0	0





2013 REGULAR SEASON STATISTICS

WON 3, LOST 13				
	* Indicates Sel	lout	* RUSHING	No. Yds Avg Long TD
09/09 L 27-33	Philadelphia	*82,743	A. Morris	276 1275 4.6 45t 7
09/15 L 20-38	at Green Bay		Griffin III	86 489 5.7 26 0
	-			
09/22 L 20-27	Detroit	*80,111		62 274 4.4 24 4
09/29 W 24-14	at Oakland	*53,549	Young	12 41 3.4 19 3
10/13 L 16-31	at Dallas	*90,239	Moss	3 25 8.3 18 0
10/20 W 45-41	Chicago	*83,147		2 19 9.5 10 0
10/27 L 21-45	at Denver	*77,031		
11/03 W 30-24 OT	San Diego	*80,115	Cousins	4 14 3.5 6 0
11/07 L 27-34	at Minnesota	*64,011	Morgan	2 13 6.5 9 0
11/17 L 16-24	at Philadelphia	•	Royster	2 0 0.0 0 0
	_			
11/25 L 6-27	San Francisco		Al. Robinson	
12/01 L 17-24	New York Giants	*75,220	TEAM	453 2164 4.8 45t 14
12/08 L 10-45	Kansas City	*56,247	OPPONENTS	443 1769 4.0 50t 23
12/15 L 26-27	at Atlanta		* RECEIVING	No. Yds Avg Long TD
12/22 L 23-24	Dallas	*80,411		113 1346 11.9 53t 5
12/29 L 6-20	at New York Gian	nts *80,177	Reed	45 499 11.1 38 3
	Washington	Opponents	Moss	42 452 10.8 28 2
TOTAL FIRST DOWN	329	329	Helu	31 251 8.1 28 0
Rushing	112	102	Hankerson	30 375 12.5 29 3
Passing	198	204	Paulsen	28 267 9.5 33 3
Penalty	19	23	Morgan	20 214 10.7 21 0
3rd Down: Made	/Att 95/235	66/194	Al. Robinson	18 365 20.3 62 2
3rd Down Pct.	40.4	34.0	A. Morris	9 78 8.7 17 0
4th Down: Made				
		12/17	Davis	
4th Down Pct.	30.0	70.6	Young	4 71 17.8 62t 1
POSSESSION AVERA	GE 30:42	29:18	Paul	4 51 12.8 25 0
TOTAL NET YARDS	5915	5665	N. Williams	3 15 5.0 6 0
Avg. Per Game	369.7	354.1	Royster	1 3 3.0 3 0
Total Plays	1107	993	TEAM	355 4057 11.4 62t 20
Avg. Per Play	5.3	5.7	OPPONENTS	337 4134 12.3 57 29
NET YARDS RUSHING	3 2164	1769	* INTERCEPTIONS	No. Yds Avg Long TD
Avg. Per Game	135.3	110.6	Hall	4 49 12.3 26t 2
-				
Total Rushes	453	443	Meriweather	
NET YARDS PASSIN	3 3751	3896	Amerson	2 45 22.5 45t 1
Avg. Per Game	234.4	243.5	Orakpo	1 29 29.0 29t 1
Sacked/Yards L	ost 43/306	36/238	Doughty	1 25 25.0 25 0
Gross Yards	4057	4134	Pugh	1 16 16.0 16 0
			_	
Att./Completion		514/337	Biggers	1 15 15.0 15 0
Completion Pct	. 58.1	65.6	Jackson	1 4 4.0 4 0
Had Intercepted	d 19	16	Gumbs	1 2 2.0 2 0
PUNTS/AVERAGE	85/41.5	74/46.4	Riley	1 0 0.0 0 0
·		74/41.2	-	
NET PUNTING AVER		*	Wilson	1 0 0.0 0 0
DENIXIMITED (VIECE)				
PENALTIES/YARDS	99/802	83/697	TEAM	16 247 15.4 45t 4
PENALTIES/YARDS FUMBLES/BALL LOS		83/697 19/10	TEAM OPPONENTS	16 247 15.4 45t 4 19 214 11.3 75t 2
FUMBLES/BALL LOS		19/10	OPPONENTS	19 214 11.3 75t 2
FUMBLES/BALL LOST	30/15 39	19/10 59	OPPONENTS * PUNTING	19 214 11.3 75t 2 No. Yds Avg Net TB In Lg B
FUMBLES/BALL LOS' TOUCHDOWNS Rushing	r 30/15 39 14	19/10 59 23	OPPONENTS * PUNTING Rocca	19 214 11.3 $75t$ 2 No. Yds Avg Net TB In Lg B 84 3526 42.0 33.8 0 26 63 1
FUMBLES/BALL LOS' TOUCHDOWNS Rushing Passing	30/15 39 14 20	19/10 59 23 29	OPPONENTS * PUNTING ROCCA TEAM	No. Yds Avg Net TB In Lg B 84 3526 42.0 33.8 0 26 63 1 85 3526 41.5 33.8 0 26 63 1
FUMBLES/BALL LOS' TOUCHDOWNS Rushing	r 30/15 39 14	19/10 59 23	OPPONENTS * PUNTING Rocca	19 214 11.3 $75t$ 2 No. Yds Avg Net TB In Lg B 84 3526 42.0 33.8 0 26 63 1
TOUCHDOWNS Rushing Passing Returns	r 30/15 39 14 20 5	19/10 59 23 29 7	OPPONENTS * PUNTING ROCCA TEAM OPPONENTS	No. Yds Avg Net TB In Lg B 84 3526 42.0 33.8 0 26 63 1 85 3526 41.5 33.8 0 26 63 1 74 3437 46.4 41.2 8 29 72 0
FUMBLES/BALL LOS' TOUCHDOWNS Rushing Passing Returns * SCORE BY PERIO	r 30/15 39 14 20 5	19/10 59 23 29 7 Q4 OT PTS	OPPONENTS * PUNTING ROCCA TEAM OPPONENTS * PUNT RETURNS	No. Yds Avg Net TB In Lg B 84 3526 42.0 33.8 0 26 63 1 85 3526 41.5 33.8 0 26 63 1 74 3437 46.4 41.2 8 29 72 0 Ret FC Yds Avg Long TD
FUMBLES/BALL LOS' TOUCHDOWNS Rushing Passing Returns * SCORE BY PERIO	T 30/15 39 14 20 5 DS Q1 Q2 Q3 47 114 82	19/10 59 23 29 7 Q4 OT PTS 85 6 334	OPPONENTS * PUNTING ROCCA TEAM OPPONENTS * PUNT RETURNS MOSS	No. Yds Avg Net TB In Lg B 84 3526 42.0 33.8 0 26 63 1 85 3526 41.5 33.8 0 26 63 1 74 3437 46.4 41.2 88 29 72 0 Ret FC Yds Avg Long TD 18 8 130 7.2 18 0
FUMBLES/BALL LOS' TOUCHDOWNS Rushing Passing Returns * SCORE BY PERIO TEAM OPPONENTS	T 30/15 39 14 20 5 DS Q1 Q2 Q3 47 114 82 126 141 91	19/10 59 23 29 7 Q4 OT PTS 85 6 334 120 0 478	OPPONENTS * PUNTING ROCCA TEAM OPPONENTS * PUNT RETURNS Moss Morgan	No. Yds Avg Net TB In Lg B 84 3526 42.0 33.8 0 26 63 1 85 3526 41.5 33.8 0 26 63 1 74 3437 46.4 41.2 8 29 72 0 Ret FC Yds Avg Long TD 18 8 130 7.2 18 0 6 7.2 18 0 0 0 0
FUMBLES/BALL LOS' TOUCHDOWNS Rushing Passing Returns * SCORE BY PERIO TEAM OPPONENTS	T 30/15 39 14 20 5 DS Q1 Q2 Q3 47 114 82	19/10 59 23 29 7 Q4 OT PTS 85 6 334	OPPONENTS * PUNTING ROCCA TEAM OPPONENTS * PUNT RETURNS Moss Morgan	$\begin{array}{c ccccccccccccccccccccccccccccccccccc$
TOUCHDOWNS Rushing Passing Returns * SCORE BY PERIO TEAM OPPONENTS * SCORING T	T 30/15 39 14 20 5 DS Q1 Q2 Q3 47 114 82 126 141 91 D-Ru-Pa-Rt K-PAT	19/10 59 23 29 7 Q4 OT PTS 85 6 334 120 0 478 FG S PTS	OPPONENTS * PUNTING ROCCA TEAM OPPONENTS * PUNT RETURNS Moss Morgan	No. Yds Avg Net TB In Lg B 84 3526 42.0 33.8 0 26 63 1 85 3526 41.5 33.8 0 26 63 1 74 3437 46.4 41.2 8 29 72 0 Ret FC Yds Avg Long TD 18 8 130 7.2 18 0 6 7.2 18 0 0 0 0
TOUCHDOWNS Rushing Passing Returns * SCORE BY PERIO TEAM OPPONENTS * SCORING T. Forbath	T 30/15 39 14 20 5 DS Q1 Q2 Q3 47 114 82 126 141 91 D-Ru-Pa-Rt K-PAT	19/10 59 23 29 7 Q4 OT PTS 85 6 334 120 0 478 FG S PTS 18/22 0 80	OPPONENTS * PUNTING ROCCA TEAM OPPONENTS * PUNT RETURNS Moss Morgan C. Thompson Murphy	No. Yds Avg Net TB In Lg B 84 3526 42.0 33.8 0 26 63 1 85 3526 41.5 33.8 0 26 63 1 74 3437 46.4 41.2 8 29 72 0 Ret FC Yds Avg Long TD 18 8 130 7.2 18 0 8 7.4 34 0 18 8 130 7.2 18 0 18 8 130 7.4 34 0 18 8 130 7.4 34 0 18 8 150 7.4 34 0
TOUCHDOWNS Rushing Passing Returns * SCORE BY PERIO TEAM OPPONENTS * SCORING TOUCHDOWNS TEAM OPPONENTS * SCORING TOUCHDOWNS * SCORING *	T 30/15 39 14 20 5 DS Q1 Q2 Q3 47 114 82 126 141 91 D-Ru-Pa-Rt K-PAT 0 0 0 0 26/26 7 7 0 0	19/10 59 23 29 7 Q4 OT PTS 85 6 334 120 0 478 FG S PTS 18/22 0 80	OPPONENTS * PUNTING ROCCA TEAM OPPONENTS * PUNT RETURNS Moss Morgan C. Thompson Murphy N. Williams	No. Yds Avg Net TB In Lg B 84 3526 42.0 33.8 0 26 63 1 74 3437 46.4 41.2 8 29 72 0 Ret FC Yds Avg Long TD 18 8 130 7.2 18 0 8 1 59 7.4 34 0 7 1 36 5.1 11 0 1 0 0 0.0 0 0 0
TOUCHDOWNS Rushing Passing Returns * SCORE BY PERIO TEAM OPPONENTS * SCORING Forbath A. Morris Garcon	T 30/15 39 14 20 5 DS Q1 Q2 Q3 47 114 82 126 141 91 D-Ru-Pa-Rt K-PAT 0 0 0 0 26/26 7 7 0 0 5 0 5 0	19/10 59 23 29 7 Q4 OT PTS 85 6 334 120 0 478 FG S PTS 18/22 0 80 0 42 0 30	OPPONENTS * PUNTING ROCCA TEAM OPPONENTS * PUNT RETURNS Moss Morgan C. Thompson Murphy N. Williams TEAM	No. Yds Avg Net TB In Lg B 84 3526 42.0 33.8 0 26 63 1 85 3526 41.5 33.8 0 26 63 1 74 3437 46.4 41.2 8 29 72 0 Ret FC Yds Avg Long TD 18 8 130 7.2 18 0 6 7 1 36 5.1 11 0 6 1 0 0.0 0 0 0 7 1 36 5.1 11 0 0 8 1 0 0.0 0 0 0 9 0 0 0 0 0 0 1 1 0 0 0 0 0 0 1 1 0 0 0 0 0 0 0 1 1 0
TOUCHDOWNS Rushing Passing Returns * SCORE BY PERIO TEAM OPPONENTS * SCORING TForbath A. Morris Garcon Helu	T 30/15 39 14 20 5 DS Q1 Q2 Q3 47 114 82 126 141 91 D-Ru-Pa-Rt K-PAT 0 0 0 0 26/26 7 7 0 0 5 0 5 0 4 4 0 0	19/10 59 23 29 7 Q4 OT PTS 85 6 334 120 0 478 FG S PTS 18/22 0 80 18/22 0 80 42 0 30 0 24	OPPONENTS * PUNTING ROCCA TEAM OPPONENTS * PUNT RETURNS Moss Morgan C. Thompson Murphy N. Williams TEAM OPPONENTS	No. Yds Avg Net TB In Lg B 84 3526 42.0 33.8 0 26 63 1 85 3526 41.5 33.8 0 26 63 1 74 3437 46.4 41.2 8 29 72 0 Ret FC Yds Avg Long TD 18 8 130 7.2 18 0 8 1 59 7.4 34 0 7 1 36 5.1 11 0 1 0 0 0.0 0 0 3 1 25 6.4 34 0 35 11 225 6.4 34 0 35 18 655 16.8 86t 3
TOUCHDOWNS Rushing Passing Returns * SCORE BY PERIO TEAM OPPONENTS * SCORING TForbath A. Morris Garcon Helu	T 30/15 39 14 20 5 DS Q1 Q2 Q3 47 114 82 126 141 91 D-Ru-Pa-Rt K-PAT 0 0 0 0 26/26 7 7 0 0 5 0 5 0	19/10 59 23 29 7 Q4 OT PTS 85 6 334 120 0 478 FG S PTS 18/22 0 80 18/22 0 80 42 0 30 0 24	OPPONENTS * PUNTING ROCCA TEAM OPPONENTS * PUNT RETURNS Moss Morgan C. Thompson Murphy N. Williams TEAM	No. Yds Avg Net TB In Lg B 84 3526 42.0 33.8 0 26 63 1 85 3526 41.5 33.8 0 26 63 1 74 3437 46.4 41.2 8 29 72 0 Ret FC Yds Avg Long TD 18 8 130 7.2 18 0 6 7 1 36 5.1 11 0 6 1 0 0.0 0 0 0 7 1 36 5.1 11 0 0 8 1 0 0.0 0 0 0 9 0 0 0 0 0 0 1 1 0 0 0 0 0 0 1 1 0 0 0 0 0 0 0 1 1 0
TOUCHDOWNS Rushing Passing Returns * SCORE BY PERIO TEAM OPPONENTS * SCORING Torbath A. Morris Garcon Helu Young	T 30/15 39 14 20 5 DS Q1 Q2 Q3 47 114 82 126 141 91 D-Ru-Pa-Rt K-PAT 0 0 0 0 26/26 7 7 0 0 5 0 5 0 4 4 0 0	19/10 59 23 29 7 Q4 OT PTS 85 6 334 120 0 478 FG S PTS 18/22 0 80 0 42 0 30 0 24 0 24	OPPONENTS * PUNTING ROCCA TEAM OPPONENTS * PUNT RETURNS Moss Morgan C. Thompson Murphy N. Williams TEAM OPPONENTS	No. Yds Avg Net TB In Lg B 84 3526 42.0 33.8 0 26 63 1 85 3526 41.5 33.8 0 26 63 1 74 3437 46.4 41.2 8 29 72 0 Ret FC Yds Avg Long TD 18 8 130 7.2 18 0 8 1 59 7.4 34 0 7 1 36 5.1 11 0 1 0 0 0.0 0 0 3 1 25 6.4 34 0 35 11 225 6.4 34 0 35 18 655 16.8 86t 3
TOUCHDOWNS Rushing Passing Returns * SCORE BY PERIO TEAM OPPONENTS * SCORING Torbath A. Morris Garcon Helu Young Hall	T 30/15 39 14 20 5 DS Q1 Q2 Q3 47 114 82 126 141 91 D-Ru-Pa-Rt K-PAT 0 0 0 0 26/26 7 7 0 0 5 0 5 0 4 4 0 0 4 3 1 0 3 0 0 3a	19/10 59 23 29 7 Q4 OT PTS 85 6 334 120 0 478 FG S PTS 18/22 0 80 0 42 0 30 0 24 0 24 0 24	OPPONENTS * PUNTING ROCCA TEAM OPPONENTS * PUNT RETURNS Moss Morgan C. Thompson Murphy N. Williams TEAM OPPONENTS * KICKOFF RETURNS	No Yds Avg Net TB In Lg B
TOUCHDOWNS Rushing Passing Returns * SCORE BY PERIO TEAM OPPONENTS * SCORING Torbath A. Morris Garcon Helu Young Hall Hankerson	T 30/15 39 14 20 5 DS Q1 Q2 Q3 47 114 82 126 141 91 D-Ru-Pa-Rt K-PAT 0 0 0 0 26/26 7 7 0 0 5 0 5 0 4 4 0 0 4 3 1 0 3 0 3 3 3 0 3 0	19/10 59 23 29 7 Q4 OT PTS 85 6 334 120 0 478 FG S PTS 18/22 0 80 0 42 0 30 0 24 0 24 0 24 0 18	OPPONENTS * PUNTING ROCCA TEAM OPPONENTS * PUNT RETURNS Moss Morgan C. Thompson Murphy N. Williams TEAM OPPONENTS * KICKOFF RETURNS Paul Morgan	No Yds Avg Net TB In Lg B
TOUCHDOWNS Rushing Passing Returns * SCORE BY PERIO TEAM OPPONENTS * SCORING T Forbath A. Morris Garcon Helu Young Hall Hankerson Paulsen	T 30/15 39 14 20 5 DS Q1 Q2 Q3 47 114 82 126 141 91 D-Ru-Pa-Rt K-PAT 0 0 0 0 26/26 7 7 0 0 5 0 5 0 4 4 0 0 4 3 1 0 3 0 3 3 3 0 3 0 3 0 3 0	$\begin{array}{c ccccccccccccccccccccccccccccccccccc$	OPPONENTS * PUNTING ROCCA TEAM OPPONENTS * PUNT RETURNS Morgan C. Thompson Murphy N. Williams TEAM OPPONENTS * KICKOFF RETURNS Paul Morgan N. Williams	No Yds Avg Net TB In Lg B
TOUCHDOWNS Rushing Passing Returns * SCORE BY PERIO TEAM OPPONENTS * SCORING T Forbath A. Morris Garcon Helu Young Hall Hankerson Paulsen	T 30/15 39 14 20 5 DS Q1 Q2 Q3 47 114 82 126 141 91 D-Ru-Pa-Rt K-PAT 0 0 0 0 26/26 7 7 0 0 5 0 5 0 4 4 0 0 4 3 1 0 3 0 3 0 3 0 3 0 3 0 3 0 3 0 3 0	$\begin{array}{c ccccccccccccccccccccccccccccccccccc$	OPPONENTS * PUNTING ROCCA TEAM OPPONENTS * PUNT RETURNS Moss Morgan C. Thompson Murphy N. Williams TEAM OPPONENTS * KICKOFF RETURNS Paul Morgan N. Williams C. Thompson	No Yds Avg Net TB In Lg B
TOUCHDOWNS Rushing Passing Returns * SCORE BY PERIO TEAM OPPONENTS * SCORING TOUCHDOWNS * SCORE BY PERIO TEAM OPPONENTS * SCORING TOUCHDOWNS	T 30/15 39 14 20 5 DS Q1 Q2 Q3 47 114 82 126 141 91 D-Ru-Pa-Rt K-PAT 0 0 0 0 26/26 7 7 0 0 5 0 5 0 4 4 0 0 4 3 1 0 3 0 3 3 3 0 3 0 3 0 3 0	$\begin{array}{c ccccccccccccccccccccccccccccccccccc$	OPPONENTS * PUNTING ROCCA TEAM OPPONENTS * PUNT RETURNS Morgan C. Thompson Murphy N. Williams TEAM OPPONENTS * KICKOFF RETURNS Paul Morgan N. Williams	No Yds Avg Net TB In Lg B
TOUCHDOWNS Rushing Passing Returns * SCORE BY PERIO TEAM OPPONENTS * SCORING TOUCHDOWNS * SCORE BY PERIO TEAM * SCORING * SCORING * SCORING * SCORI	T 30/15 39 14 20 5 DS Q1 Q2 Q3 47 114 82 126 141 91 D-Ru-Pa-Rt K-PAT 0 0 0 0 26/26 7 7 0 0 5 0 5 0 4 4 0 0 4 3 1 0 3 0 3 0 3 0 3 0 3 0 3 0 3 0 3 0 0 0 0 0	19/10 59 23 29 7 24 00 478 85 6 334 120 0 478 FG S PTS 18/22 0 80 42 0 30 0 42 0 30 0 24 0 24 0 18 0 18 0 18 0 18 3/ 4 0 16	PUNTING ROCCA TEAM OPPONENTS * PUNT RETURNS Moss Morgan C. Thompson Murphy N. Williams TEAM OPPONENTS * KICKOFF RETURNS Paul Morgan N. Williams C. Thompson Gettis	No Yds Avg Net TB In Lg B
TOUCHDOWNS Rushing Passing Returns * SCORE BY PERIO TEAM OPPONENTS * SCORING TOUCHDOWNS * SCORE BY PERIO TEAM OPPONENTS * SCORING TOUCHDOWNS * SCOR	T 30/15 39 14 20 5 DS Q1 Q2 Q3 47 114 82 126 141 91 D-Ru-Pa-Rt K-PAT 0 0 0 0 26/26 7 7 0 0 5 0 5 0 4 4 0 0 4 3 1 0 3 0 3 0 3 0 3 0 3 0 3 0 3 0 3 0 3 0 3 0 3 0 3 0 3 0 3 0 3 0 3 0 3 0 3 0	19/10 59 23 29 7 Q4 ○T PTS 85 6 334 120 0 478 FG S PTS 18/22 0 80 0 42 0 42 0 30 0 24 0 24 0 24 0 24 0 18 0 18 0 18 0 18 0 18 0 18	OPPONENTS * PUNTING ROCCA TEAM OPPONENTS * PUNT RETURNS Moss Morgan C. Thompson Murphy N. Williams TEAM OPPONENTS * KICKOFF RETURNS Paul Morgan N. Williams C. Thompson Gettis Moss	No Yds Avg Net TB In Lg B
TOUCHDOWNS Rushing Passing Returns * SCORE BY PERIO TEAM OPPONENTS * SCORING T Forbath A. Morris Garcon Helu Young Hall Hankerson Paulsen Reed Potter Moss Al. Robinson	T 30/15 39 14 20 5 DS Q1 Q2 Q3 47 114 82 126 141 91 D-Ru-Pa-Rt K-PAT 0 0 0 0 26/26 7 7 0 0 5 0 5 0 4 4 0 0 4 3 1 0 3 0 3 0 3 0 3 0 3 0 3 0 3 0 3 0 3 0 3 0 3 0 3 0 3 0 3 0 2 0 2 0 2 0	19/10 59 23 29 7 24 07 85 6 334 120 0 478 FG 5 PTS 18/22 0 80 42 0 30 0 42 0 30 0 24 0 24 0 18 0 18 0 18 3/ 4 0 16 0 12 0 12	OPPONENTS * PUNTING ROCCA TEAM OPPONENTS * PUNT RETURNS Moss Morgan C. Thompson Murphy N. Williams TEAM OPPONENTS * KICKOFF RETURNS Paul Morgan N. Williams C. Thompson Gettis Moss TEAM	No Yds Ay Net TB In Lg B
TOUCHDOWNS Rushing Passing Returns * SCORE BY PERIO TEAM OPPONENTS * SCORING TFORbath A. Morris Garcon Helu Young Hall Hankerson Paulsen Reed Potter Moss Al. Robinson Amerson	T 30/15 39 14 20 5 DS Q1 Q2 Q3 47 114 82 126 141 91 D-Ru-Pa-Rt K-PAT 0 0 0 0 26/26 7 7 0 0 5 0 5 0 4 4 0 0 4 3 1 0 3 0 3 a 3 0 0 3 0 3 0 0 0 0	19/10 59 23 29 7 24 00 478 FG S PTS 18/22 0 80 0 42 0 30 0 24 0 30 0 24 0 24 0 18 0 18 0 18 0 18 0 18 0 18 0 18 0 18	PUNTING ROCCA TEAM OPPONENTS * PUNT RETURNS MOSS MORGAN C. Thompson Murphy N. Williams TEAM OPPONENTS * KICKOFF RETURNS Paul Morgan N. Williams C. Thompson Gettis Moss TEAM OPPONENTS	No Yds Ay Net TB In Lg B
TOUCHDOWNS Rushing Passing Returns * SCORE BY PERIO TEAM OPPONENTS * SCORING TFORbath A. Morris Garcon Helu Young Hall Hankerson Paulsen Reed Potter Moss Al. Robinson Amerson	T 30/15 39 14 20 5 DS Q1 Q2 Q3 47 114 82 126 141 91 D-Ru-Pa-Rt K-PAT 0 0 0 0 26/26 7 7 0 0 5 0 5 0 4 4 0 0 4 3 1 0 3 0 3 0 3 0 3 0 3 0 3 0 3 0 3 0 3 0 3 0 3 0 3 0 3 0 3 0 2 0 2 0 2 0	19/10 59 23 29 7 24 07 85 6 334 120 0 478 FG 5 PTS 18/22 0 80 42 0 30 0 42 0 30 0 24 0 24 0 18 0 18 0 18 3/ 4 0 16 0 12 0 12	OPPONENTS * PUNTING ROCCA TEAM OPPONENTS * PUNT RETURNS Moss Morgan C. Thompson Murphy N. Williams TEAM OPPONENTS * KICKOFF RETURNS Paul Morgan N. Williams C. Thompson Gettis Moss TEAM	No Yds Avg Net TB In Lg B
TOUCHDOWNS Rushing Passing Returns * SCORE BY PERIO TEAM OPPONENTS * SCORING TFORbath A. Morris Garcon Helu Young Hall Hankerson Paulsen Reed Potter Moss Al. Robinson Amerson Davis	T 30/15 39 14 20 5 DS Q1 Q2 Q3 47 114 82 126 141 91 D-Ru-Pa-Rt K-PAT 0 0 0 0 26/26 7 7 0 0 5 0 5 0 4 4 0 0 4 3 1 0 3 0 3 a 3 0 0 3 0 3 0 0 0 0	19/10 59 23 29 7 24 07 85 6 334 120 0 478 FG 5 PTS 18/22 0 80 0 42 0 30 0 24 0 24 0 24 0 24 0 18 0 18 0 18 0 18 0 18 3/ 4 0 16 0 12 0 12 0 6	PUNTING ROCCA TEAM OPPONENTS * PUNT RETURNS MOSS MORGAN C. Thompson Murphy N. Williams TEAM OPPONENTS * KICKOFF RETURNS Paul Morgan N. Williams C. Thompson Gettis Moss TEAM OPPONENTS	No Yds Ay Net TB In Lg B
TOUCHDOWNS Rushing Passing Returns * SCORE BY PERIO TEAM OPPONENTS * SCORING TFORbath A. Morris Garcon Helu Young Hall Hankerson Paulsen Reed Potter Moss Al. Robinson Amerson Davis Orakpo	T 30/15 39 14 20 5 DS Q1 Q2 Q3 47 114 82 126 141 91 D-Ru-Pa-Rt K-PAT 0 0 0 0 26/26 7 7 0 0 5 0 5 0 4 4 0 0 4 3 1 0 3 0 0 1 b 1 0 0 1 c	19/10 59 23 29 7 24 07 85 6 334 120 0 478 FG S PTS 18/22 0 80 0 42 0 30 0 24 0 24 0 24 0 24 0 18 0 18 0 18 0 18 0 18 0 18 0 18 0 18	PUNTING ROCCA TEAM OPPONENTS * PUNT RETURNS MOSS MORGAN C. Thompson Murphy N. Williams TEAM OPPONENTS * KICKOFF RETURNS Paul Morgan N. Williams C. Thompson Gettis MOSS TEAM OPPONENTS * KICKOFF RETURNS FAUL * FIELD GOALS FORDATH	No Yds Avg Net TB In Lg B
TOUCHDOWNS Rushing Passing Returns * SCORE BY PERIO TEAM OPPONENTS * SCORING TFORDATH A. Morris Garcon Helu Young Hall Hankerson Paulsen Reed Potter Moss Al. Robinson Amerson Davis Orakpo Griffin III	T 30/15 39 14 20 5 DS Q1 Q2 Q3 47 114 82 126 141 91 D-Ru-Pa-Rt K-PAT 0 0 0 0 26/26 7 7 0 0 5 0 5 0 4 4 0 0 4 3 1 0 3 0 0 0 0	19/10 59 23 29 7 24 07 85 6 334 120 0 478 FG S PTS 18/22 0 80 0 42 0 30 0 24 0 24 0 24 0 18 0 18 0 18 0 18 0 18 0 18 0 18 0 18	PUNTING ROCCA TEAM OPPONENTS * PUNT RETURNS MOSS MORGAN C. Thompson Murphy N. Williams TEAM OPPONENTS * KICKOFF RETURNS Paul Morgan N. Williams C. Thompson Gettis Moss TEAM OPPONENTS * FIELD GOALS Forbath Potter	No Yds Avg Net TB In Lg B
TOUCHDOWNS Rushing Passing Returns * SCORE BY PERIO TEAM OPPONENTS * SCORING TFOR A. Morris Garcon Helu Young Hall Hankerson Paulsen Reed Potter Moss Al. Robinson Amerson Davis Orakpo Griffin III N. Williams	T 30/15 39 14 20 5 DS Q1 Q2 Q3 47 114 82 126 141 91 D-RU-PA-Rt K-PAT 0 0 0 0 26/26 7 7 0 0 5 0 5 0 4 4 0 0 4 3 1 0 3 0 0 0 0	19/10 59 23 29 7 24 07 85 6 334 120 0 478 FG S PTS 18/22 0 80 0 42 0 30 0 24 0 24 0 24 0 18 0 18 0 18 0 18 0 18 0 18 0 18 0 18	PUNTING ROCCA TEAM OPPONENTS * PUNT RETURNS MOSS MORGAN C. Thompson Murphy N. Williams TEAM OPPONENTS * KICKOFF RETURNS Paul Morgan N. Williams C. Thompson Gettis Moss TEAM OPPONENTS * FIELD GOALS Forbath Potter TEAM	No Yds Avg Net TB In Lg B
TOUCHDOWNS Rushing Passing Returns * SCORE BY PERIO TEAM OPPONENTS * SCORING TFOR A. Morris Garcon Helu Young Hall Hankerson Paulsen Reed Potter Moss Al. Robinson Amerson Davis Orakpo Griffin III N. Williams TEAM Aushing Rushing Red Robinson Amerson Davis Orakpo Griffin III N. Williams TEAM 3	T 30/15 39 14 20 5 DS Q1 Q2 Q3 47 114 82 126 141 91 D-Ru-Pa-Rt K-PAT 0 0 0 0 26/26 7 7 0 0 5 0 5 0 4 4 0 0 4 3 1 0 3 0 0 0 0	19/10 59 23 29 7 24 0T PTS 85 6 334 120 0 478 FG S PTS 18/22 0 80 0 42 0 30 0 24 0 24 0 24 0 18 0 18 0 18 0 18 0 18 0 18 0 18 0 18	PUNTING ROCCA TEAM OPPONENTS * PUNT RETURNS MOSS MORGAN C. Thompson Murphy N. Williams TEAM OPPONENTS * KICKOFF RETURNS Paul MORGAN N. Williams C. Thompson Gettis MOSS TEAM OPPONENTS * FIELD GOALS FORDATH POTTER TEAM OPPONENTS	No Yds Ayg Net TB In Lg B
TOUCHDOWNS Rushing Passing Returns * SCORE BY PERIO TEAM OPPONENTS * SCORING TFORbath A. Morris Garcon Helu Young Hall Hankerson Paulsen Reed Potter Moss Al. Robinson Amerson Davis Orakpo Griffin III N. Williams TEAM RUSHING RUSH REAM 3	T 30/15 39 14 20 5 DS Q1 Q2 Q3 47 114 82 126 141 91 D-Ru-Pa-Rt K-PAT 0 0 0 0 26/26 7 7 0 0 5 0 5 0 4 4 0 0 4 3 1 0 3 0 0 0 0	19/10 59 23 29 7 24 0T PTS 85 6 334 120 0 478 FG S PTS 18/22 0 80 0 42 0 30 0 24 0 24 0 24 0 18 0 18 0 18 0 18 0 18 0 18 0 18 0 18	PUNTING ROCCA TEAM OPPONENTS * PUNT RETURNS MOSS MORGAN C. Thompson Murphy N. Williams TEAM OPPONENTS * KICKOFF RETURNS Paul MORGAN N. Williams C. Thompson Gettis MOSS TEAM OPPONENTS * FIELD GOALS FORDATH POTTER TEAM OPPONENTS	No Yds Avg Net TB In Lg B
TOUCHDOWNS Rushing Passing Returns * SCORE BY PERIO TEAM OPPONENTS * SCORING TFOR A. Morris Garcon Helu Young Hall Hankerson Paulsen Reed Potter Moss Al. Robinson Amerson Davis Orakpo Griffin III N. Williams TEAM 3 OPPONENTS 5	T 30/15 39 14 20 5 DS Q1 Q2 Q3 47 114 82 126 141 91 D-Ru-Pa-Rt K-PAT 0 0 0 0 26/26 7 7 0 0 5 0 5 0 4 4 0 0 4 3 1 0 3	19/10 59 23 29 7 24 0T PTS 85 6 334 120 0 478 FG S PTS 18/22 0 80 0 42 0 30 0 24 0 24 0 24 0 18 0 18 0 18 0 18 0 18 0 18 0 18 0 18	PUNTING ROCCA TEAM OPPONENTS * PUNT RETURNS MOSS MORGAN C. Thompson Murphy N. Williams TEAM OPPONENTS * KICKOFF RETURNS Paul MORGAN N. Williams C. Thompson Gettis MOSS TEAM OPPONENTS * FIELD GOALS FORBATH POTTER TEAM OPPONENTS FORBATH POTTER TEAM OPPONENTS FORBATH FORBA	No Yds Avg Net TB In Lg B
TOUCHDOWNS Rushing Passing Returns * SCORE BY PERIO TEAM OPPONENTS * SCORING TOUCHDOWNS * SCORE BY PERIO TEAM OPPONENTS * SCORING TOUCHDOWNS * SCORING TOUCHDOWNS TEAM TEAM TEAM TEAM TEAM TEAM TEAM TEAM	T 30/15 39 14 20 5 DS Q1 Q2 Q3 47 114 82 126 141 91 D-Ru-Pa-Rt K-PAT 0 0 0 0 26/26 7 7 0 0 5 0 5 0 4 4 0 0 4 3 1 0 3	19/10 59 23 29 7 24 0T PTS 85 6 334 120 0 478 FG S PTS 18/22 0 80 0 42 0 30 0 24 0 24 0 24 0 18 0 18 0 18 0 18 0 18 0 18 0 18 0 18	PUNTING ROCCA TEAM OPPONENTS * PUNT RETURNS MOSS MORGAN C. Thompson Murphy N. Williams TEAM OPPONENTS * KICKOFF RETURNS Paul MORGAN N. Williams C. Thompson Gettis MOSS TEAM OPPONENTS * FIELD GOALS Forbath Potter TEAM OPPONENTS Forbath: (40N)()(),,(25B,59B,47G)(20G,	No Yds
TOUCHDOWNS Rushing Passing Returns * SCORE BY PERIO TEAM OPPONENTS * SCORING TFOR A. Morris Garcon Helu Young Hall Hankerson Paulsen Reed Potter Moss Al. Robinson Amerson Davis Orakpo Griffin III N. Williams TEAM 3 OPPONENTS 5	T 30/15 39 14 20 5 DS Q1 Q2 Q3 47 114 82 126 141 91 D-Ru-Pa-Rt K-PAT 0 0 0 0 26/26 7 7 0 0 5 0 5 0 4 4 0 0 4 3 1 0 3	19/10 59 23 29 7 24 0T PTS 85 6 334 120 0 478 FG S PTS 18/22 0 80 0 42 0 30 0 24 0 24 0 24 0 18 0 18 0 18 0 18 0 18 0 18 0 18 0 18	PUNTING ROCCA TEAM OPPONENTS * PUNT RETURNS MOSS MORGAN C. Thompson Murphy N. Williams TEAM OPPONENTS * KICKOFF RETURNS Paul Morgan N. Williams C. Thompson Gettis Moss TEAM OPPONENTS * FIELD GOALS Forbath Potter TEAM OPPONENTS Forbath: (40N)()(),(25B,59B,47G)(20G,37G)(36G,22G,47G)(No Yds
TOUCHDOWNS Rushing Passing Returns * SCORE BY PERIO TEAM OPPONENTS * SCORING TOUCHDOWNS * SCORE BY PERIO TEAM OPPONENTS * SCORING TOUCHDOWNS * SCORING TOUCHDOWNS TEAM TEAM TEAM TEAM TEAM TEAM TEAM TEAM	T 30/15 39 14 20 5 DS Q1 Q2 Q3 47 114 82 126 141 91 D-Ru-Pa-Rt K-PAT 0 0 0 0 26/26 7 7 0 0 5 0 5 0 4 4 0 0 4 3 1 0 3	19/10 59 23 29 7 24 0T PTS 85 6 334 120 0 478 FG S PTS 18/22 0 80 0 42 0 30 0 24 0 24 0 24 0 18 0 18 0 18 0 18 0 18 0 18 0 18 0 18	PUNTING ROCCA TEAM OPPONENTS * PUNT RETURNS MOSS MORGAN C. Thompson Murphy N. Williams TEAM OPPONENTS * KICKOFF RETURNS Paul Morgan N. Williams C. Thompson Gettis MOSS TEAM OPPONENTS * FIELD GOALS Forbath Potter TEAM OPPONENTS Forbath: (40N)()(),(25B,59B,47G)(20G,37G)(36G,22G,47G)(Potter: ()(50N)(436)	No Yds
TOUCHDOWNS Rushing Passing Returns * SCORE BY PERIO TEAM OPPONENTS * SCORING TFORDATH A. Morris Garcon Helu Young Hall Hankerson Paulsen Reed Potter Moss Al. Robinson Amerson Davis Orakpo Griffin III N. Williams TEAM 3 OPPONENTS 5 2-Pt Conversion(TM 2-5, OPP 0-0	T 30/15 39 14 20 5 DS Q1 Q2 Q3 47 114 82 126 141 91 D-Ru-Pa-Rt K-PAT 0 0 0 0 26/26 7 7 0 0 5 0 5 0 4 4 0 0 4 3 1 0 3	19/10 59 23 29 7 24 0T PTS 85 6 334 120 0 478 FG S PTS 18/22 0 80 0 42 0 30 0 24 0 24 0 24 0 18 0 18 0 18 0 18 0 18 0 18 0 18 0 18	PUNTING ROCCA TEAM OPPONENTS * PUNT RETURNS MOSS MORGAN C. Thompson Murphy N. Williams TEAM OPPONENTS * KICKOFF RETURNS Paul Morgan N. Williams C. Thompson Gettis Moss TEAM OPPONENTS * FIELD GOALS Forbath Potter TEAM OPPONENTS Forbath: (40N)()(),(25B,59B,47G)(20G,37G)(36G,22G,47G)(No Yds
FUMBLES/BALL LOS' TOUCHDOWNS Rushing Passing Returns * SCORE BY PERIO' TEAM OPPONENTS * SCORING T' Forbath A. Morris Garcon Helu Young Hall Hankerson Paulsen Reed Potter Moss Al. Robinson Amerson Davis Orakpo Griffin III N. Williams TEAM 3 OPPONENTS 5 2-Pt Conversion(TM 2-5, OPP 0-0 a - 75-YD FUM RET vs 17-YD INT RET vs 26-YD INT RET at I	T 30/15 39 14 20 5 DS Q1 Q2 Q3 47 114 82 126 141 91 D-Ru-Pa-Rt K-PAT 0 0 0 0 26/26 7 7 0 0 5 0 5 0 4 4 0 0 4 3 1 0 3 0 3 0 3 0 3 0 3 0 3 0 3 0 3 0 3 0 3 0 3 0 3 0 3 0 3 0 3 0 3 0 3 0 3 0 0 0 0 0	19/10 59 23 29 7 24 0T PTS 85 6 334 120 0 478 FG S PTS 18/22 0 80 0 42 0 30 0 24 0 24 0 24 0 18 0 18 0 18 0 18 0 18 0 18 0 18 0 18	PUNTING ROCCA TEAM OPPONENTS * PUNT RETURNS MOSS MORGAN C. Thompson Murphy N. Williams TEAM OPPONENTS * KICKOFF RETURNS Paul Morgan N. Williams C. Thompson Gettis MOSS TEAM OPPONENTS * FIELD GOALS Forbath Potter TEAM OPPONENTS Forbath: (40N)()(),(25B,59B,47G)(20G,37G)(36G,22G,47G)(Potter: ()(50N)(43G)()()()	No. Yds Avg Net TB In Lg B
TOUCHDOWNS Rushing Passing Returns * SCORE BY PERIO TEAM OPPONENTS * SCORING TFORBATH A. MORTIS GARCON Helu Young Hall Hankerson Paulsen Reed Potter Moss Al. Robinson Amerson Davis Orakpo Griffin III N. Williams TEAM 3 OPPONENTS 5 2-Pt Conversion(TM 2-5, OPP 0-0 a - 75-YD FUM RET VS 17-YD INT RET VS.	T 30/15 39 14 20 5 DS Q1 Q2 Q3 47 114 82 126 141 91 D-Ru-Pa-Rt K-PAT 0 0 0 0 26/26 7 7 0 0 5 0 5 0 4 4 0 0 4 3 1 0 3 0 3 0 3 0 3 0 3 0 3 0 3 0 3 0 3 0 3 0 3 0 3 0 3 0 3 0 3 0 3 0 3 0 3 0 0 0 0 0	19/10 59 23 29 7 24 0T PTS 85 6 334 120 0 478 FG S PTS 18/22 0 80 0 42 0 30 0 24 0 24 0 24 0 18 0 18 0 18 0 18 0 18 0 18 0 18 0 18	PUNTING ROCCA TEAM OPPONENTS * PUNT RETURNS MOSS MORGAN C. Thompson Murphy N. Williams TEAM OPPONENTS * KICKOFF RETURNS Paul Morgan N. Williams C. Thompson Gettis MOSS TEAM OPPONENTS * FIELD GOALS Forbath Potter TEAM OPPONENTS Forbath: (40N)()(),(25B,59B,47G)(20G,37G)(36G,22G,47G)(Potter: ()(50N)(43G)()()()()()()()()()()()()()()()()()()(No Yds

(20G,51G)(25G)(50N,34G,38G)

a - 75-YD FUM RET vs. PHI (9/9)
- 17-YD INT RET vs. DET (9/22)
- 26-YD INT RET at DEN (10/27)
b - 45-YD INT RET at OAK (9/29)
c - 29-YD INT RET at OAK (9/29)
d - 29-YD INT RET vs. CHI (10/20)

J. Stewart BLK PUNT RECOVERY IN END ZONE at OAK (9/29)
D. Harris 86-YD PUNT RET at DAL (10/13)
D. Hester 81-YD PUNT RET vs. CHI (10/20)
D. R-Cromartie 75-YD INT RET at DEN (10/27)
S. Lissemore interception in end zone vs. SD (11/3)
D. McCluster 74-YD PUNT RET vs. KC (12/8)
O. Demps 95-YD KICK RET vs. KC (12/8)

* PASSING	Δ++	Cmp	Yds	Cmn%	Yds/Att	ΤD	тD%	Tnt	Tn+%	Long	Sack/Lost	Pating
	ACC	CILIP	145	Cmp.	TGB/ ACC		10.0	1110	1110-0	попа		Racing
Griffin III	456	274	3203	60.1	7.02	16	3.5	12	2.6	62t	38/ 274	82.2
Cousins	155	81	854	52.3	5.51	4	2.6	7	4.5	62	5/ 32	58.4
TEAM	611	355	4057	58.1	6.64	20	3.3	19	3.1	62t	43/ 306	76.1
OPPONENTS	514	337	4134	65.6	8.04	29	5.6	16	3.1	57	36/ 238	96.1

Player	Total	Solo	Asst.	TFL	ON DEFENSIV Sacks/Yds	QBP/H	Ints/Yds	PD	FF	FR	Safety	TDs
Perry Riley, Jr.	153	94	59	7	3/18	18	1/0	9	0	1	0	0
London Fletcher	145	84	61	3	2/16	4	0	2	1	0	0	0
DeAngelo Hall	106	79	27	2	0	0	4/49	17	3	1	0	3
Josh Wilson	99	75	24	6	2/24	10	1/0	12	2	3	0	0
Ryan Kerrigan	83	49	34	15	8.5/73.5	25	0	3	4	0	0	0
Reed Doughty	89	55	34	3	0	1	1/25	2	0	0	0	0
Brandon Meriweather	93	59	34	3	1/4	6	2/62	3	1	1	0	0
Brian Orakpo	70	47	23	15	10/67	42	1/29	5	0	2	0	1
David Amerson	59	43	16	1	0	1	2/45	12	1	0	0	1
Barry Cofield	59	29	30	7	2.5/11.5	32	0	3	1	1	0	0
Bacarri Rambo	48	34	14	2	1/4	1	0	0	0	0	0	0
E.J. Biggers	51	33	18	1	0	0	1/15	5	0	0	0	0
Kedric Golston	41	23	18	4	0	12	0	0	1	0	0	0
Chris Baker	45	26	19	8	1/6	9	0	2	0	0	0	0
Jarvis Jenkins	34	19	15	1	2/8	4	0	0	0	0	0	0
Stephen Bowen	29	20	9	3	0	14	0	2	0	0	0	0
Rob Jackson	24	12	12	2	2/5	6	1/4	1	0	0	0	0
Nick Barnett	13	6	7	1	0	0	0	0	0	0	0	0
Jose Gumbs	11	5	6	0	0	1	1/2	1	0	0	0	0
Darryl Tapp	9	9	0	3	1/1	3	0	0	0	0	0	0
Chris Neild	11	5	6	2	0	0	0	0	0	0	0	0
Phillip Merling	4	2	2	0	0	0	0	0	0	0	0	0
Trent Robinson	4	1	3	0	0	0	0	2	0	0	0	0
Jordan Pugh	2	2	0	0	0	0	1/16	0	0	0	0	0
Brandon Jenkins	1	1	0	0	0	0	0	0	0	0	0	0
Bryan Kehl	1	0	1	0	0	1	0	0	0	0	0	0
TOTALS	1284	812	472	89	36/238	190	16/247	81	14	9	0	5

			REGUI	LAR SI	EASO	N SPECIAL TE	AMS STATIS	TICS			
Player	Total	Solo	Asst.	FF	FR	PATs Blk	FG Blk	Punts Blk	Down Inside 20	Safety	TDs
Niles Paul	16	13	3	0	0	0	0	0	0	0	0
Josh Hull	15	10	5	0	0	0	0	0	0	0	0
Trent Robinson	12	6	6	0	0	0	0	0	0	0	0
Reed Doughty	11	8	3	0	0	0	0	0	0	0	0
Jerome Murphy	8	6	2	0	0	0	0	0	1	0	0
Bryan Kehl	6	4	2	0	0	0	0	0	0	0	0
Darrel Young	6	2	4	0	0	0	0	0	0	0	0
Josh Wilson	5	3	2	0	0	0	0	0	0	0	0
Perry Riley, Jr.	5	3	2	0	0	0	0	0	1	0	0
Evan Royster	4	4	0	0	0	0	0	0	0	0	0
E.J. Biggers	4	3	1	0	0	0	0	0	0	0	0
Rob Jackson	4	3	1	0	0	0	0	0	0	0	0
Bacarri Rambo	4	1	3	0	0	0	0	0	0	0	0
Kyle Nelson	3	3	0	0	0	0	0	0	0	0	0
Nick Barnett	2	2	0	0	0	0	0	0	0	0	0
Logan Paulsen	2	2	0	0	0	0	0	0	0	0	0
Roy Helu, Jr.	2	2	0	0	0	0	0	0	0	0	0
Josh Bellamy	2	1	1	0	0	0	0	0	0	0	0
Jose Gumbs	2	1	1	0	0	0	0	0	0	0	0
Brandon Jenkins	1	1	0	0	0	0	0	0	0	0	0
Darryl Tapp	1	1	0	0	0	0	0	0	0	0	0
Nick Sundberg	1	1	0	0	0	0	0	0	0	0	0
David Amerson	1	1	0	0	0	0	0	0	0	0	0
Sav Rocca	1	1	0	0	0	0	0	0	0	0	0
Nick Williams	1	1	0	0	0	0	0	0	0	0	0
Will Compton	1	1	0	0	0	0	0	0	0	0	0
DeAngelo Hall	1	0	1	0	0	0	0	0	0	0	0
TOTAL	121	84	37	0	0	0	0	0	2	0	0

		RECORD WHEN			
	W-L		W-L		W-L
Redskins Overall	3-13	Redskins score first	1-5	Redskins win time of possession	2-6
Redskins at FedExField	2-6	Opponent scores first	2-8	Redskins lose time of possession	1-7
Redskins on the road	1-7	Redskins score on first possession	1-3	Time of possession is even	0-0
Redskins on Sunday Night	0-2	Redskins lead after 1st quarter	0-2	Redskins win turnover battle	2-2
Redskins on Monday Night	0-2	Redskins trail after 1st quarter	2-8	Redskins lose turnover battle	0-8
Redskins on grass	3-8	Score tied after 1st quarter	1-2	Turnover battle is even	1-3
Redskins on artificial turf	0-5	Redskins lead at halftime	1-2	Redskins wear Burgundy pants	0-0
Redskins in a dome	0-3	Redskins trail at halftime	2-9	Redskins wear Gold pants	3-13
Redskins in September	1-3	Score tied at halftime	1-2	Redskins wear White pants	0-0
Redskins in October	1-2	Redskins lead after 3rd quarter	2-3	Redskins wear Burgundy jerseys	2-7
Redskins in November	1-3	Redskins trail after 3rd quarter	0-9	Redskins wear White jerseys	1-6
Redskins in December	0-5	Score tied after 3rd quarter	1-1	Redskins score 17 points or less	0-6
Redskins in January	0-0	Redskins score under two-minute warning	1-3	Opponent scores 17 points or less	1-0
Redskins win coin toss	1-6	Opponent scores under two-minute warning	1-1	Redskins score 18 points or more	3-7
Redskins lose coin toss	2-7	Game goes to overtime	1-0	Opponent scores 18 points or more	2-13
Redskins total 0-199 net yards	0-1	vs. NFC East	0-6		
Redskins total 200-299 net yards	0-4	vs. NFC East at home	0-3		
Redskins total 300-399 net yards	1-2	vs. NFC East on road	0-3		
Redskins total 400+ net yards	2-6	vs. NFC West	0-1		
Redskins total 0-99 rushing yards	0-3	vs. NFC North	1-3		
Redskins total 100-149 rushing yards	1-7	vs. NFC South	0-1		
Redskins total 150+ rushing yards	2-3	vs. NFC	1-11		
Redskins have (a) 100-yard rusher(s)	1-2				
Redskins total 0-149 passing yards	0-1	vs. AFC East	0-0		
Redskins total 150-199 passing yards	0-5	vs. AFC West	2-2		
Redskins total 200-299 passing yards	3-3	vs. AFC North	0-0		
Redskins total 300+ passing yards	0-4	vs. AFC South	0-0		
Redskins have a 300-yard passer	0-4	vs. AFC	2-2		

							PΔ	RTICIP	ATION								
Player	PHI	@GB	DET	@OAK	@DAL	СНІ	@DEN	SD	@MIN	@PHI	SF	NYG	KC	@ATL	DAL	@NYG	GP-GS-DNP-INA
Amerson, David	CB3	SUB	CB3	SUB	SUB	SUB	CB3	CB3	SUB	CB3	SUB	SUB	CB3	CB3	CB3	SUB	16-8-0-0
Baker, Chris	SUB	SUB	INA	SUB	SUB	SUB	SUB	SUB	SUB	SUB	SUB	SUB	SUB	RDE	RDE	RDE	15-3-0-1
Barnett, Nick	DNP	SUB	SUB	SUB	SUB	SUB	SUB	SUB	SUB	SUB	SUB	SUB	SUB	SUB	SUB	IR	14-0-1-0
Bellamy, Josh	NWT	NWT	NWT	NWT	NWT	NWT	NWT	NWT	NWT	NWT	PS	SUB	SUB	SUB	SUB	SUB	5-0-0-0
Biggers, E.J.	CB4	SUB	SUB	SUB	SUB	SUB	FS	CB4	SUB	SUB	SUB	SUB	SUB	CB4	CB4	SUB	16-5-0-0
Bowen, Stephen	RDE	RDE	RDE	RDE	RDE	RDE	RDE	RDE	RDE	RDE	INA	IR	IR	IR	IR	IR	10-10-0-1
Briscoe, Dezmon	IR	IR	IR	IR	IR	IR	IR	IR	IR	IR	IR	IR	IR	IR	IR	IR	0-0-0-0
Carriker, Adam	PUP	PUP	PUP	PUP	PUP	PUP	PUP	PUP	PUP	PUP	PUP	PUP	IR	IR	IR	IR	0-0-0-0
Chester, Chris	RG	RG	RG	RG	RG	RG	RG	RG	RG	RG	RG	RG	RG	RG	RG	RG	16-16-0-0
Cofield, Barry	NT	NT	NT	NT	NT	NT	NT	NT	NT	NT	NT	NT	NT	NT	NT	NT	16-16-0-0
Compton, Tom	SUB	SUB	SUB	SUB	SUB	SUB	SUB	SUB	SUB	DNP	SUB	SUB	SUB	SUB	SUB	SUB	15-0-1-0
Compton, Will	PS	PS	PS	PS	PS	PS	PS	PS	PS	PS	PS	PS	PS	PS	PS	SUB	1-0-0-0
Cousins, Kirk	DNP	DNP	DNP	DNP	DNP	DNP	SUB	DNP	DNP	DNP	DNP	DNP	SUB	QB	QB	QB	5-3-11-0
Crawford, Richard	IR	IR	IR	IR	IR	IR	IR	IR	IR	IR	IR	IR	IR	IR	IR	IR	0-0-0-0
Davis, Fred	TE	TE	INA	SUB	SUB	INA	INA	INA	INA	INA	SUB	TE2	SUB	SUB	SUB	SUB	10-3-0-6
Doughty, Reed	SUB	SUB	SUB	SS	SS	SS	INA	SUB	SS	SS	SS	SS	SUB	SUB	SUB	SS	15-8-0-1
Fletcher, London	MLB	MLB	MLB	MLB	MLB	MLB	MLB	MLB	MLB	MLB	MLB	MLB	MLB	MLB	MLB	MLB	16-16-0-0
Forbath, Kai	SUB	INA	INA	INA	SUB	SUB	SUB	SUB	SUB	SUB	SUB	SUB	SUB	SUB	SUB	SUB	13-0-0-3
Garçon, Pierre	WR	WR	WR	WR	WR	WR	WR	WR	WR	WR	WR	WR	WR	WR	WR	WR	16-16-0-0
Gettis, Adam	DNP	DNP	SUB	SUB	SUB	SUB	SUB	SUB	SUB	DNP	SUB	SUB	SUB	SUB	SUB	SUB	13-0-3-0
Golston, Kedric	SUB	LDE	LDE	LDE	LDE	LDE	SUB	SUB	SUB	SUB	RDE	RDE	RDE	SUB	SUB	SUB	16-8-0-0
Griffin III, Robert	QB	QB	QB	QB	QB	QB	QB	QB	QB	QB	QB	QB	QB	INA	INA	INA	13-13-0-3
Grossman, Rex	INA	INA	INA	INA	INA	INA	INA	INA	INA	INA	INA	INA	INA	DNP	DNP	DNP	0-0-3-13
Gumbs, Jose	INA	INA	INA	INA	SUB	SUB	SS	INA	INA	INA	INA	SUB	SUB	SUB	SUB	SUB	8-1-0-8
Hall, DeAngelo	LCB	LCB	LCB	LCB	LCB	LCB	LCB	LCB	LCB	LCB	LCB	LCB	LCB	LCB	LCB	LCB	16-16-0-0
Hankerson, Leonard	SUB	WR	WR	WR	WR	WR	SUB	SUB	WR	WR	IR	IR	IR	IR	IR	IR	10-7-0-0
Helu, Jr., Roy	SUB	SUB	SUB	SUB	SUB	SUB	SUB	SUB	SUB	SUB	SUB	SUB	SUB	SUB	SUB	SUB	16-0-0-0
Hull, Josh	NWT	NWT	NWT	NWT	NWT	SUB	SUB	SUB	SUB	SUB	SUB	SUB	SUB	SUB	SUB	SUB	16-0-0-0
Hurt, Maurice	PUP	PUP	PUP	PUP	PUP	PUP	PUP	PUP	PUP	PUP	PUP	PUP	IR	IR	IR	IR DOLD	0-0-0-0
Jackson, Rob	SUSP	SUSP	SUSP	SUSP	SUB	SUB	SUB	SUB	SUB	SUB	SUB	SUB	SUB	SUB	SUB	ROLB	12-1-0-0
Jackson, Tanard Jamison, Jawan	SUSP	SUSP	SUSP	SUSP PS	SUSP PS	SUSP	SUSP	SUSP PS	SUSP PS	SUSP PS	SUSP	SUSP PS	SUSP	SUSP DNP	SUSP	SUSP DNP	0-0-0-0 0-0-3-0
Jenkins, Brandon	SUB	SUB	SUB	INA	INA	INA	INA	SUB	INA	INA	INA	INA	INA	INA	INA	SUB	5-0-0-11
Jenkins, Jarvis	SUSP	SUSP	SUSP	SUSP	SUB	SUB	SUB	SUB	LDE	SUB	LDE	LDE	LDE	SUB	SUB	LDE	12-5-0-0
Kehl, Bryan	SUB	SUB	SUB	SUB	SUB	IR	IR	IR	IR	IR	IR	IR	IR	IR	IR	IR	5-0-0-0
Kerrigan, Ryan	LOLB	LOLB	LOLB	LOLB	LOLB	LOLB	LOLB	LOLB	LOLB	LOLB	LOLB	LOLB	LOLB	LOLB	LOLB	LOLB	16-16-0-0
Kimbrough, Jeremy	IR	IR	IR	IR	IR	IR	IR	IR	IR	IR	IR	IR	IR	IR	IR	IR	0-0-0-0
LeRibeus, Josh	INA	INA	INA	INA	INA	INA	INA	INA	INA	INA	INA	INA	INA	INA	INA	INA	0-0-0-16
Lewis, Lance	PS	PS	PS	PS	PS	PS	PS	PS	PS	PS	PS	SUB	DNP	SUB	NWT	NWT	2-0-1-0
Lichtensteiger, Kory	LG	LG	LG	LG	LG	LG	LG	LG	LG	LG	LG	LG	LG	LG	LG	LG	16-16-0-0
Meriweather, Brandon	INA	SS	SS	SS	FS	FS	SUSP	FS	FS	FS	FS	FS	INA	FS	FS	FS	13-13-0-2
Merling, Phillip	SUB	SUB	SUB	INA	NWT	NWT	NWT	NWT	NWT	NWT	NWT	NWT	NWT	NWT	NWT	NWT	3-0-0-1
Minnifield, Chase	PS	PS	PS	PS	PS	PS	PS	PS	PS	PS	PS	INA	INA	INA	INA	INA	0-0-0-5
Montgomery, Will	C	C	C	C	C	C	C	C	C	C	C	C	C	С	C	C	16-16-0-0
Morgan, Joshua	WR	SUB	SUB	SUB	SUB	SUB	WR	SUB	SUB	INA	WR	WR	WR	WR	WR	INA	14-6-0-2
Morris, Alfred	RB	RB	RB	RB	RB	RB	RB	RB	RB	RB	RB	RB	RB	RB	RB	RB	16-16-0-0
Moss, Santana	SUB	SUB	SUB	SUB	SUB	SUB	SUB	SUB	SUB	SUB	SUB	SUB	SUB	SUB	SUB	WR3	16-1-0-0
Murphy, Jerome	SUB	SUB	SUB	SUB	SUB	SUB	SUB	SUB	SUB	SUB	SUB	NWT	NWT	NWT	NWT	NWT	11-0-0-0
Neild, Chris	INA	INA	SUB	SUB	INA	INA	INA	INA	INA	INA	SUB	SUB	SUB	SUB	SUB	SUB	8-0-0-8
Nelson, Kyle	NWT	NWT	NWT	NWT	NWT	SUB	SUB	SUB	SUB	SUB	SUB	SUB	SUB	SUB	SUB	SUB	11-0-0-0
Orakpo, Brian	ROLB		ROLB	ROLB	ROLB	ROLB	ROLB	ROLB	ROLB	ROLB	ROLB	ROLB	ROLB	ROLB	ROLB	INA	15-15-0-1
Paul, Niles	SUB	SUB	SUB	SUB	SUB	SUB	SUB	WR	SUB	SUB	FB	INA	FB	SUB	TE2	SUB	15-4-0-1
Paulsen, Logan	TE2	SUB	TE	TE	TE	TE	TE	TE	TE	SUB	TE	TE	TE	TE	TE	TE	16-14-0-0
Polumbus, Tyler	RT	RT	RT	RT	RT	RT	RT	RT	RT	RT	RT	RT	RT	RT	RT	RT	16-16-0-0
Potter, John	NWT	SUB	SUB	SUB	NWT	NWT	NWT	NWT	NWT	NWT	NWT	NWT	NWT	NWT	NWT	NWT	3-0-0-0
Pugh, Jordan	SUB	INA	SUB	SUB	INA	NWT	SUB	NWT	NWT	NWT	NWT	NWT	NWT	NWT	NWT	NWT	4-0-0-2
Rambo, Bacarri	FS	FS	SUB	DNP	INA	INA	SUB	SUB	SUB	SUB	SUB	SUB	FS	INA	INA	SUB	11-3-1-4
Reed, Jordan	SUB	SUB	SUB	INA	SUB	SUB	TE2	TE2	TE2	TE	INA	INA	INA	INA	IR	IR	9-4-0-5
Riley, Perry	JLB	JLB	JLB	JLB	JLB	JLB	JLB	JLB	JLB	JLB	JLB	JLB	JLB	JLB	JLB	JLB	16-16-0-0
Robinson, Adrian	NWT	NWT	NWT	NWT	NWT	NWT	NWT	NWT	NWT	NWT	NWT	NWT	NWT	NWT	NWT	INA	0-0-0-1
Robinson, Aldrick	SUB	SUB	SUB	SUB	SUB	SUB	SUB	SUB	SUB	SUB	SUB	SUB	SUB	SUB	SUB	WR	16-1-0-0
Robinson, Keenan	IR	IR	IR	IR	IR	IR	IR	IR	IR	IR	IR	IR	IR	IR	IR	IR	0-0-0-0
Robinson, Trenton	NWT	NWT	NWT	NWT	NWT	SUB	SUB	SUB	SUB	SUB	SUB	SUB	SUB	SUB	SUB	SUB	11-0-0-0
Rocca, Sav	SUB	SUB	SUB	SUB	SUB	SUB	SUB	SUB	SUB	SUB	SUB	SUB	SUB	SUB	SUB	SUB	16-0-0-0
Royster, Evan	INA	INA	INA	SUB	SUB	SUB	SUB	SUB	SUB	SUB	SUB	SUB	SUB	IR	IR	IR	10-0-0-3
Sundberg, Nick	SUB	SUB	SUB	SUB	SUB	IR	IR	IR	IR	IR	IR	IR	IR	IR	IR	IR	5-0-0-0
Tapp, Darryl	SUB	SUB	SUB	SUB	SUB	SUB	SUB	INA	DNP	SUB	SUB	DNP	DNP	INA	SUB	SUB	11-0-3-2
Thomas, Phillip	IR	IR	IR	IR	IR	IR	IR	IR	IR	IR	IR	IR	IR	IR	IR	IR	0-0-0-0
Thompson, Chris	SUB	SUB	SUB	SUB	INA	INA	INA	INA	INA	IR	IR	IR	IR	IR	IR	IR	4-0-0-5
Walton, J.D.	NWT	NWT	NWT	NWT	NWT	NWT	NWT	NWT	NWT	NWT	NWT	NWT	NWT	NWT	INA	INA	0-0-0-2
White, Pat	INA	NWT	NWT	NWT	NWT	NWT	NWT	NWT	NWT	NWT	NWT	NWT	NWT	NWT	NWT	NWT	0-0-0-1
Williams, Nick	PS	PS	PS	PS	PS	PS	PS	PS	PS	SUB	DNP	SUB	DNP	SUB	SUB	SUB	5-0-2-0
Williams, Trent	LT	LT	LT	LT	LT	LT	LT	LT	LT	LT	LT	LT	LT	LT	LT	LT	16-16-0-0
Wilson, Josh	RCB	RCB	RCB	RCB	RCB	RCB	RCB	RCB	RCB	RCB	RCB	RCB	RCB	RCB	RCB	RCB	16-16-0-0
Worthington, Doug	IR	IR	IR	IR	IR	IR	IR	IR	IR	IR	IR	IR	IR	IR	IR	IR	0-0-0-0
Young Darrel	SUB	FB	FB	FB	FB	FB	SUB	SUB	SUB	FB	INA	INA	INA	FB	SUB	SUB	13-7-0-3
Key: POS - starter SUB -	nlavad I	NID did	not play	I TNI A in	active 3	O third	anartarha	ok I ID	macamua/in	inmed Di	2 meanti	o conod l	NWT -	ot with to	om CTIC	D suspe	ndad

Key: POS - starter | SUB - played | DNP - did not play | INA - inactive | 3Q - third quarterback | IR - reserve/injured | PS - practice squad | NWT - not with team | SUSP - suspended | PUP - reserve/physically unable to perform | RLS reserve/left squad

STARTING LINEUPS

OFFENSE

					0112	102					
	WR	LT	LG	C	RG	RT	TE	WR	QB	RB	FB/OTHER
9/9 PHI	P. Garçon	T. Williams	K. Lichtensteiger	W. Montgomery	C. Chester	T. Polumbus	F. Davis	J. Morgan	R. Griffin III	A. Morris	L. Paulsen (TE2)
9/15 @GB	P. Garçon	T. Williams	K. Lichtensteiger	W. Montgomery	C. Chester	T. Polumbus	F. Davis	L. Hankerson	R. Griffin III	A. Morris	D. Young
9/22 DET	P. Garçon	T. Williams	K. Lichtensteiger	W. Montgomery	C. Chester	T. Polumbus	L. Paulsen	L. Hankerson	R. Griffin III	A. Morris	D. Young
9/29 @OAK	P. Garçon	T. Williams	K. Lichtensteiger	W. Montgomery	C. Chester	T. Polumbus	L. Paulsen	L. Hankerson	R. Griffin III	A. Morris	D. Young
10/13 @DAL	P. Garçon	T. Williams	K. Lichtensteiger	W. Montgomery	C. Chester	T. Polumbus	L. Paulsen	L. Hankerson	R. Griffin III	A. Morris	D. Young
10/20 CHI	P. Garçon	T. Williams	K. Lichtensteiger	W. Montgomery	C. Chester	T. Polumbus	L. Paulsen	L. Hankerson	R. Griffin III	A. Morris	D. Young
10/27 @DEN	P. Garçon	T. Williams	K. Lichtensteiger	W. Montgomery	C. Chester	T. Polumbus	L. Paulsen	J. Morgan	R. Griffin III	A. Morris	J. Reed (TE2)
11/3 SD	P. Garçon	T. Williams	K. Lichtensteiger	W. Montgomery	C. Chester	T. Polumbus	L. Paulsen	N. Paul (TE3)	R. Griffin III	A. Morris	J. Reed (TE2)
11/7 @MIN	P. Garçon	T. Williams	K. Lichtensteiger	W. Montgomery	C. Chester	T. Polumbus	L. Paulsen	L. Hankerson	R. Griffin III	A. Morris	J. Reed (TE2)
11/17 @PHI	P. Garçon	T. Williams	K. Lichtensteiger	W. Montgomery	C. Chester	T. Polumbus	J. Reed	L. Hankerson	R. Griffin III	A. Morris	D. Young
11/25 SF	P. Garçon	T. Williams	K. Lichtensteiger	W. Montgomery	C. Chester	T. Polumbus	L. Paulsen	J. Morgan	R. Griffin III	A. Morris	N. Paul
12/1 NYG	P. Garçon	T. Williams	K. Lichtensteiger	W. Montgomery	C. Chester	T. Polumbus	L. Paulsen	J. Morgan	R. Griffin III	A. Morris	F. Davis (TE2)
12/8 KC	P. Garçon	T. Williams	K. Lichtensteiger	W. Montgomery	C. Chester	T. Polumbus	L. Paulsen	J. Morgan	R. Griffin III	A. Morris	N. Paul
12/15 @ATL	P. Garçon	T. Williams	K. Lichtensteiger	W. Montgomery	C. Chester	T. Polumbus	L. Paulsen	J. Morgan	K. Cousins	A. Morris	D. Young
12/22 DAL	P. Garçon	T. Williams	K. Lichtensteiger	W. Montgomery	C. Chester	T. Polumbus	L. Paulsen	J. Morgan	K. Cousins	A. Morris	N. Paul (TE2)
12/29 @NYG	P. Garçon	T. Williams	K. Lichtensteiger	W. Montgomery	C. Chester	T. Polumbus	L. Paulsen	A. Robinson	K. Cousins	A. Morris	S. Moss (WR3)

DEFENSE

	LDE	NT	RDE	LOLB	MLB	JLB	ROLB	LCB	RCB	SS	FS
9/9 PHI	D. Amerson (CB3)	B. Cofield	S. Bowen	R. Kerrigan	L. Fletcher	P. Riley Jr.	B. Orakpo	D. Hall	J. Wilson	E. Biggers (CB4)	B. Rambo
9/15 @GB	K. Golston	B. Cofield	S. Bowen	R. Kerrigan	L. Fletcher	P. Riley Jr.	B. Orakpo	D. Hall	J. Wilson	B. Meriweather	B. Rambo
9/22 DET	K. Golston	B. Cofield	S. Bowen	R. Kerrigan	L. Fletcher	P. Riley Jr.	B. Orakpo	D. Hall	J. Wilson	B. Meriweather	D. Amerson (CB3)
9/29 @OAK	K. Golston	B. Cofield	S. Bowen	R. Kerrigan	L. Fletcher	P. Riley Jr.	B. Orakpo	D. Hall	J. Wilson	B. Meriweather	R. Doughty
10/13 @DAL	K. Golston	B. Cofield	S. Bowen	R. Kerrigan	L. Fletcher	P. Riley Jr.	B. Orakpo	D. Hall	J. Wilson	R. Doughty	B. Meriweather
10/20 CHI	K. Golston	B. Cofield	S. Bowen	R. Kerrigan	L. Fletcher	P. Riley Jr.	B. Orakpo	D. Hall	J. Wilson	R. Doughty	B. Meriweather
10/27 @DEN	D. Amerson (CB3)	B. Cofield	S. Bowen	R. Kerrigan	L. Fletcher	P. Riley Jr.	B. Orakpo	D. Hall	J. Wilson	J. Gumbs	E. Biggers
11/3 SD	D. Amerson (CB3)	B. Cofield	S. Bowen	R. Kerrigan	L. Fletcher	P. Riley Jr.	B. Orakpo	D. Hall	J. Wilson	E. Biggers (CB4)	B. Meriweather
11/7 @MIN	J. Jenkins	B. Cofield	S. Bowen	R. Kerrigan	L. Fletcher	P. Riley Jr.	B. Orakpo	D. Hall	J. Wilson	R. Doughty	B. Meriweather
11/17 @PHI	D. Amerson (CB3)	B. Cofield	S. Bowen	R. Kerrigan	L. Fletcher	P. Riley Jr.	B. Orakpo	D. Hall	J. Wilson	R. Doughty	B. Meriweather
11/25 SF	J. Jenkins	B. Cofield	K. Golston	R. Kerrigan	L. Fletcher	P. Riley Jr.	B. Orakpo	D. Hall	J. Wilson	R. Doughty	B. Meriweather
12/1 NYG	J. Jenkins	B. Cofield	K. Golston	R. Kerrigan	L. Fletcher	P. Riley Jr.	B. Orakpo	D. Hall	J. Wilson	R. Doughty	B. Meriweather
12/8 KC	J. Jenkins	B. Cofield	K. Golston	R. Kerrigan	L. Fletcher	P. Riley Jr.	B. Orakpo	D. Hall	J. Wilson	D. Amerson (CB3)	B.Rambo
12/15 @ATL	D. Amerson (CB3)	B. Cofield	C. Baker	R. Kerrigan	L. Fletcher	P. Riley Jr.	B. Orakpo	D. Hall	J. Wilson	E. Biggers (CB4)	B. Meriweather
12/22 DAL	D. Amerson (CB3)	B. Cofield	C. Baker	R. Kerrigan	L. Fletcher	P. Riley Jr.	B. Orakpo	D. Hall	J. Wilson	E. Biggers (CB4)	B. Meriweather
12/29 @NYG	J. Jenkins	B. Cofield	C. Baker	R. Kerrigan	L. Fletcher	P. Riley Jr.	R. Jackson	D. Hall	J. Wilson	R. Doughty	B. Meriweather

																RED	SKINS/	OPPON	ENTS TOTA	LS																	
																		REDSK	INS																		
		FIRST I	DOWNS	3				1	TOTAL	OFFENSE	;				IN	T BY F	EDSKI	NS	PUNTS]	PUNT R	ETURN	IS		KO RE	TURNS		PEN.	FUM				SCO	RING			
	Tot.	Rush	Pass	Pen.	Yds.	Plays	Rush	Att.	Avg.	Pass	Att.	Comp.	Int.	Sk. (Yds.)	No.	Yds.	Long	TD	NoAvg.	No.	Yds.	Avg.	TD	No.	Yds.	Avg.	TD	No. (Yds.)	No. (L)	TD	Rush	Pass	Ret.	PAT	2-pt.	FG	Poss.
9/9 PHI	25	6	19	0	382	70	74	18	4.1	308	49	30	2	3 (21)	0	0	0	0	3-42.0	2	14	7.0	0	3	56	18.7	0	10 (75)	2(1)	4	1	2	1	3	0	0	27:21
9/15 @GB	18	3	15	0	422	58	108	17	6.4	314	40	26	1	1 (6)	0	0	0	0	5-36.8	2	9	4.5	0	3	59	19.7	0	7 (78)	0 (0)	3	0	3	0	2	0	0	27:31
9/22 DET	27	2	21	4	420	74	120	22	5.5	300	50	32	1	2 (26)	1	17	17t	1	5-46.2	2	11	5.5	0	4	88	22.0	0	6 (45)	3 (1)	2	1	0	1	2	0	2	31:12
9/29 @OAK	15	5	10	0	339	64	122	32	3.8	217	31	18	0	1 (10)	1	45	45t	1	8-35.0	2	11	5.5	0	0	0	0.0	0	3 (29)	1(1)	3	1	1	1	3	0	1	27:38
10/13 @DAL	25	11	10	4	433	75	216	33	6.5	217	39	19	1	3 (29)	1	4	4	0	3-47.0	5	17	3.4	0	2	29	14.5	0	12 (104)	2(1)	1	1	0	0	1	0	3	34:32
10/20 CHI	28	13	13	2	499	73	209	43	4.9	290	29	18	1	1 (8)	1	29	29t	1	5-43.6	0	0	0.0	0	3	53	17.7	0	5 (47)	2(0)	6	3	2	1	6	0	1	33:56
10/27 @DEN	22	8	11	3	266	70	112	28	4.0	154	39	20	4	3 (26)	3	42	26t	1	7-39.1	2	36	18.0	0	0	0	0.0	0	1 (5)	3(1)	3	1	1	1	3	0	0	28:00
11/3 SD	27	13	12	2	500	72	209	40	5.2	291	32	23	1	0 (0)	2	15	15	0	3-41.0	1	6	6.0	0	5	102	20.4	0	7 (65)	0 (0)	4	4	0	0	3	0	1	40:03
11/7 @MIN	27	9	17	1	433	77	191	36	5.3	242	37	24	0	4 (39)	1	30	30	0	3-45.0	1	0	0.0	0	3	74	24.7	0	8 (63)	1(0)	3	0	3	0	3	0	2	36:01
11/17 @PHI	23	11	10	2	427	77	191	38	5.0	236	35	17	1	4 (28)	0	0	0	0	6-37.2	1	0	0.0	0	1	23	23.0	0	4 (39)	3 (1)	2	0	2	0	0	2	0	33:42
11/25 SF	10	6	4	0	190	58	114	26	4.4	76	26	16	1	6 (42)	0	0	0	0	7-45.0	1	13	13.0	0	6	102	17.0	0	4 (30)	1(0)	0	0	0	0	0	0	2	28:34
12/1 NYG	18	8	10	0	323	68	139	31	4.5	184	32	24	0	5 (23)	1	32	32	0	7-40.7	4	35	8.8	0	3	53	17.7	0	8 (55)	2(1)	2	1	1	0	2	0	1	31:35
12/8 KC	13	2	11	0	257	65	65	17	3.8	192	42	19	1	6 (31)	1	0	0	0	8-42.3	0	0	0.0	0	8	179	22.4	0	4 (27)	2(1)	1	0	1	0	1	0	1	25:50
12/15 @ATL	22	4	18	0	476	67	103	21	4.9	373	45	29	2	1 (8)	1	2	2	0	3-52.7	4	15	3.8	0	0	0	0.0	0	9 (66)	5 (5)	3	0	3	0	2	0	2	26:08
12/22 DAL	17	6	10	1	297	64	100	28	3.6	197	36	21	1	0 (0)	1	6	6	0	3-43.7	3	35	11.7	0	5	107	21.4	0	8 (44)	0 (0)	2	1	1	0	2	0	3	33:47
12/29 @NYG	12	5	7	0	251	75	91	23	4.0	160	49	19	2	3 (9)	2	25	25	0	9-40.4	5	23	4.6	0	5	93	18.6	0	3 (30)	3 (2)	0	0	0	0	0	0	2	28:21
TOTALS	329	112	198	19	5915	1107	2164	453	4.8	3751	611	355	19	43 (306)	16	247	45t	4	85-41.5	35	225	6.4	0	51	1018	20.0	0	99 (802)	30 (15)	30	14	20	5	33	2.	2.1	30.42

α	PΙ	n	NI	rins

																		PPONE	ENTS																		
		FIRST	DOWNS	3				1	TOTAL :	OFFENSI	E				IN'	F BY OF	PONE	NTS	PUNTS		PUNT R	RETURN	IS		KO RE	TURNS		PEN.	FUM				SCO	RING			
	Tot.	Rush	Pass	Pen.	Yds.	Plays	Rush	Att.	Avg.	Pass	Att.	Comp.	Int.	Sk. (Yds.)	No.	Yds.	Long	TD	NoAvg.	No.	Yds.	Avg.	TD	No.	Yds.	Avg.	TD	No. (Yds.)	No. (L)	TD	Rush	Pass	Ret.	PAT	2-pt.	FG	Poss.
9/9 PHI	26	14	11	1	443	77	263	49	5.4	180	25	15	0	3 (23)	2	1	1	0	6-42.3	0	0	0.0	0	2	37	18.5	0	8 (65)	2(2)	4	2	2	0	4	0	1	32:39
9/15 @GB	28	10	18	0	580	70	139	24	5.8	441	42	34	0	4 (39)	1	5	5	0	3-40.3	1	11	11.0	0	2	24	12.0	0	4 (40)	1(1)	5	1	4	0	5	0	1	32:29
9/22 DET	24	4	18	2	441	66	63	23	2.7	378	42	25	1	1(7)	1	4	4	0	6-52.5	2	9	4.5	0	1	15	15.0	0	8 (71)	0 (0)	3	1	2	0	3	0	2	28:48
9/29 @OAK	14	3	11	0	298	65	104	26	4.0	194	32	21	1	7 (33)	0	0	0	0	7-44.9	3	24	8.0	0	2	49	24.5	0	4 (25)	3 (2)	2	0	1	1	2	0	0	32:22
10/13 @DAL	18	7	8	3	213	50	48	19	2.5	165	30	18	1	1 (5)	1	0	0	0	5-45.2	2	109	54.5	1	2	113	56.5	0	7 (80)	0 (0)	4	2	1	1	4	0	1	25:28
10/20 CHI	21	8	10	3	359	52	140	22	6.4	219	28	17	1	2 (13)	1	28	28	0	3-49.0	3	85	28.3	1	7	105	15.0	0	5 (30)	0 (0)	5	3	1	1	5	0	2	26:04
10/27 @DEN	29	6	23	0	446	80	107	34	3.1	339	44	30	3	2 (15)	4	97	75t	1	3-49.0	1	10	10.0	0	1	30	30.0	0	6 (57)	1(1)	6	1	4	1	6	0	1	32:00
11/3 SD	25	4	20	1	410	63	69	16	4.3	341	46	29	2	1(0)	1	0	0t	1	4-40.0	0	0	0.0	0	5	114	22.8	0	7 (63)	0 (0)	3	0	2	1	3	0	1	25:58
11/7 @MIN	22	6	14	2	307	52	91	24	3.8	216	27	21	1	1 (5)	0	0	0	0	1-50.0	2	34	17.0	0	6	98	16.3	0	1 (7)	1(0)	4	2	2	0	4	0	2	23:59
11/17 @PHI	22	8	11	3	402	62	126	33	3.8	276	26	17	0	3 (22)	1	0	0	0	6-50.7	2	6	3.0	0	2	23	11.5	0	9 (68)	0 (0)	3	3	0	0	3	0	1	26:18
11/25 SF	15	3	12	0	304	59	76	33	2.3	228	24	15	0	2 (7)	1	7	7	0	4-49.0	5	72	14.4	0	2	53	26.5	0	4 (25)	3(1)	3	0	3	0	3	0	2	31:26
12/1 NYG	16	5	10	1	286	54	80	23	3.5	206	28	22	1	3 (29)	0	0	0	0	6-47.8	3	22	7.3	0	4	69	17.3	0	1(1)	1(0)	3	2	1	0	3	0	1	28:25
12/8 KC	20	9	10	1	346	61	192	38	5.1	154	23	15	1	0 (0)	1	41	41	0	3-37.7	7	177	25.29	1	2	123	61.5	1	3 (30)	0 (0)	6	2	2	2	6	0	1	34:10
12/15 @ATL	19	5	10	4	243	62	54	21	2.6	189	38	29	1	3 (21)	2	14	14	0	6-49.3	3	25	8.3	0	4	78	19.5	0	7 (73)	2(1)	3	2	1	0	3	0	2	33:52
12/22 DAL	16	4	11	1	309	52	95	23	4.1	214	27	17	1	2 (12)	1	0	0	0	3-51.7	1	62	62.0	0	3	51	17.0	0	6 (42)	1(1)	3	1	2	0	3	0	1	26:13
12/29 @NYG	14	6	7	1	278	68	122	35	3.5	156	32	12	2	1 (7)	2	17	17	0	8-44.0	4	9	2.3	0	3	66	22	0	3 (20)	4(1)	2	1	1	0	2	0	2	31:39
TOTALS	329	102	204	23	5665	993	1769	443	4.0	3896	514	337	16	36 (238)	19	214	75t	2	74-46.4	39	655	16.8	3	48	1048	21.8	1	83 (697)	19 (10)	59	23	29	7	59	0	21	29:18

					PASSING					
_					12 Kirk Cousin	S				
	ATT	COM	YDS	PERC	YDS/ATT	TD	INT	LG	SK (YDS)	RATE
9/9 PHI					Did N	ot Play				
9/15 @GB					Did N	ot Play				
9/22 DET					Did N	ot Play				
9/29 @OAK					Did N	ot Play				
10/13 @DAL					Did N	ot Play				
10/20 CHI					Did N	ot Play				
10/27 @DEN	9	5	48	55.6%	5.3	0	2	17	0 (0)	31.0
11/3 SD		•			Did N	ot Play	•			
11/7 @MIN					Did N	ot Play				
11/17 @PHI					Did N	ot Play				
11/25 SF					Did N	ot Play				
12/1 NYG					Did N	ot Play				
12/8 KC	16	7	59	43.8%	3.7	0	0	15	1 (15)	53.9
12/15 @ATL	45	29	381	64.4%	8.5	3	2	62	1 (8)	94.8
12/22 DAL	36	21	197	58.3%	5.5	1	1	28	0 (0)	71.2
12/29 @NYG	49	19	169	38.8%	3.4	0	2	21	3 (9)	31.8
TOTALS	155	81	854	52.3%	5.5	4	7	62	5 (32)	58.4

10 Robert Griffin III

_					Robert Grimin					
	ATT	COM	YDS	PERC	YDS/ATT	TD	INT	LG	SK (YDS)	RATE
9/9 PHI	49	30	329	61.2%	6.7	2	2	27	3 (21)	77.7
9/15 @GB	40	26	320	65.0%	8.0	3	1	44	1 (6)	104.2
9/22 DET	50	32	326	64.0%	6.5	0	1	27	2 (26)	74.3
9/29 @OAK	31	18	227	58.1%	7.3	1	0	33	1 (10)	91.7
10/13 @DAL	39	19	246	48.7%	6.3	0	1	29	3 (29)	58.3
10/20 CHI	29	18	298	62.1%	10.3	2	1	45t	1 (8)	105.2
10/27 @DEN	30	15	132	50.0%	4.4	1	2	17	3 (26)	45.4
11/3 SD	32	23	291	71.9%	9.1	0	1	38	0 (0)	86.8
11/7 @MIN	37	24	281	64.9%	7.6	3	0	32	4 (39)	114.8
11/17 @PHI	35	17	264	48.6%	7.5	2	1	62t	4 (28)	81.1
11/25 SF	26	16	118	61.5%	4.5	0	1	18	6 (42)	56.3
12/1 NYG	32	24	207	75.0%	6.5	1	0	20	5 (23)	102.0
12/8 KC	26	12	164	46.2%	6.3	1	1	30	5 (16)	63.6
12/15 @ATL		•	•	•	Inac	tive			•	
12/22 DAL					Inac	tive				
12/29 @NYG					Inac	tive				
TOTALS	456	274	3203	60.1%	7.0	16	12	62t	38 (274)	82.2

					RU	SHING					
		1	12 Kirk Cousin	ıs				8	8 Pierre Garç	on	
	ATT	YDS	AVG.	LG	TD		ATT	YDS	AVG.	LG	TD
9/9 PHI			Did Not Play			9/9 PHI	-	-	-	-	-
9/15 @GB			Did Not Play			9/15 @GB	-	-	-	-	-
9/22 DET			Did Not Play			9/22 DET	1	10	10.0	10	0
9/29 @OAK			Did Not Play			9/29 @OAK	-	-	-		-
10/13 @DAL			Did Not Play			10/13 @DAL	-	-	-	-	-
10/20 CHI			Did Not Play			10/20 CHI	-	-	-	-	-
10/27 @DEN	1	1	1.0	1	0	10/27 @DEN	-	-	-	-	-
11/3 SD		•	Did Not Play			11/3 SD	-	-	-	-	-
11/7 @MIN			Did Not Play			11/7 @MIN	-	-	-	-	-
11/17 @PHI			Did Not Play			11/17 @PHI	1	9	9.0	9	0
11/25 SF			Did Not Play			11/25 SF	-	-	-	-	-
12/1 NYG			Did Not Play			12/1 NYG	-	-	-	-	-
12/8 KC	-	-	-	-	-	12/8 KC	-	-	-	-	-
12/15 @ATL	-	-	-	-	-	12/15 @ATL	-	-	-	-	-
12/22 DAL	2	10	5.0	6	0	12/22 DAL	-	-	-	-	-
12/29 @NYG	1	3	3.0	3	0	12/29 @NYG	-	-	-	,	-
TOTALS	4	14	3.5	6	0	TOTALS	2	19	9.5	10	0
		10	Robert Griffin	· III					9 Roy Helu, J	r.	_
	ATT	YDS	AVG.	LG	TD	7	ATT	YDS	AVG.	LG	TD
. (C. D. T.		2.4	4.0	4.0		0.00 PXXX		_	5 0		

		10 1	Robert Griffi	n III				2	9 Roy Helu, J	r.	
	ATT	YDS	AVG.	LG	TD		ATT	YDS	AVG.	LG	TD
9/9 PHI	5	24	4.8	12	0	9/9 PHI	1	5	5.0	5	0
9/15 @GB	4	1	0.3	4	0	9/15 @GB	-	-	-	-	-
9/22 DET	6	37	6.2	21	0	9/22 DET	-	-	-	-	-
9/29 @OAK	3	10	3.3	7	0	9/29 @OAK	13	41	3.2	14t	1
10/13 @DAL	9	77	8.6	26	0	10/13 @DAL	6	42	7.0	17	0
10/20 CHI	11	84	7.6	23	0	10/20 CHI	11	41	3.7	14t	3
10/27 @DEN	5	7	1.4	4	0	10/27 @DEN	5	11	2.2	4	0
11/3 SD	6	17	2.8	10	0	11/3 SD	2	23	11.5	21	0
11/7 @MIN	7	44	6.3	12	0	11/7 @MIN	2	8	4.0	4	0
11/17 @PHI	10	44	4.4	14	0	11/17 @PHI	3	39	13.0	24	0
11/25 SF	4	27	6.8	11	0	11/25 SF	7	26	3.7	12	0
12/1 NYG	12	88	7.3	20	0	12/1 NYG	4	6	1.5	3	0
12/8 KC	4	29	7.3	18	0	12/8 KC	1	5	5.0	5	0
12/15 @ATL		•	Inactive	-	•	12/15 @ATL	3	5	1.7	5	0
12/22 DAL			Inactive			12/22 DAL	1	-2	-2.0	-2	0
12/29 @NYG			Inactive			12/29 @NYG	3	24	8.0	19	0
TOTALS	86	489	5.7	26	0	TOTALS	62	274	4.4	24	4

_		15	Joshua Morg	gan				40	6 Alfred Mori	ris	
	ATT	YDS	AVG.	LG	TD		ATT	YDS	AVG.	LG	TD
9/9 PHI	-	-	-	-	-	9/9 PHI	12	45	3.8	15	1
9/15 @GB	-	-	-	-	-	9/15 @GB	13	107	8.2	32	0
9/22 DET	-	-	-	-	-	9/22 DET	15	73	4.9	30t	1
9/29 @OAK	-	-	-	-	-	9/29 @OAK	16	71	4.4	13	0
10/13 @DAL	-	-	-	-	-	10/13 @DAL	16	81	5.1	45t	1
10/20 CHI	-	-	-	-	-	10/20 CHI	19	95	5.0	21	0
10/27 @DEN	-	-	-	-	-	10/27 @DEN	17	93	5.5	27	1
11/3 SD	-	-	-	-	-	11/3 SD	25	121	4.8	26	1
11/7 @MIN	-	-	-	-	-	11/7 @MIN	26	139	5.3	26	0
11/17 @PHI			Inactive		•	11/17 @PHI	22	93	4.2	22	0
11/25 SF	1	9	9.0	9	0	11/25 SF	14	52	3.7	12	0
12/1 NYG	-	-	-	-	-	12/1 NYG	11	26	2.4	11	1
12/8 KC	-	-	-	-	-	12/8 KC	12	31	2.6	11	0
12/15 @ATL	-	-	-	-	-	12/15 @ATL	18	98	5.4	37	0
12/22 DAL	1	4	4.0	4	0	12/22 DAL	24	88	3.7	18	1
12/29 @NYG			Inactive		•	12/29 @NYG	16	62	3.9	19	0
TOTALS	2	13	6.5	9	0	TOTALS	276	1275	4.6	45t	7

		89	9 Santana Mo	oss		_		8	86 Jordan Ree	d					
	ATT	YDS	AVG.	LG	TD		ATT	YDS	AVG.	LG	TD				
9/9 PHI	-	-	-	-	-	9/9 PHI	-	-	-	-	-				
9/15 @GB	-	-	-	-	-	9/15 @GB	-	-	-	-	-				
9/22 DET	-	-	-	-	-	9/22 DET	-	-	-	-	-				
9/29 @OAK	-	-	-	-	-	9/29 @OAK		_	Inactive		_				
10/13 @DAL	1	-3	-3.0	-3	0	10/13 @DAL	-	-	-	-	-				
10/20 CHI	-	-	-	-	-	10/20 CHI	-	-	-	-	-				
10/27 @DEN	-	-	-	-	-	10/27 @DEN	-	-	-	-	-				
11/3 SD	1	18	18.0	18	0	11/3 SD	1	18	18.0	18	0				
11/7 @MIN	-	-	-	-	-	11/7 @MIN	-	-	-	-	-				
11/17 @PHI	-	-	-	-	-	11/17 @PHI	-	-	-	-	-				
11/25 SF	-	-	-	-	-	11/25 SF			Inactive						
12/1 NYG	1	10	10.0	10	0	12/1 NYG			Inactive						
12/8 KC	-	-	-	-	-	12/8 KC			Inactive						
12/15 @ATL	-	-	-	-	-	12/15 @ATL			Inactive						
12/22 DAL	-	-	-	-	-	12/22 DAL		Re	eserve/Injured I						
12/29 @NYG	-	-	-	-	-	12/29 @NYG		Re	eserve/Injured I	G. LG TD					
TOTALS	3	25	8.3	18	0	TOTALS	1	18	18.0	18	0				

11 Aldrick Robinson

22 Evan Royster

	TI Marien Robinson					-	22 Evan Royseer						
	ATT	YDS	AVG.	LG	TD		ATT	YDS	AVG.	LG	TD		
9/9 PHI	-	-	-	-	-	9/9 PHI			Inactive				
9/15 @GB	-	-	-	-	-	9/15 @GB			Inactive				
9/22 DET	-	-	-	-	-	9/22 DET			Inactive				
9/29 @OAK	-	-	-	-	-	9/29 @OAK	-	-	-	-	-		
10/13 @DAL	-	-	-	-	-	10/13 @DAL	-	-	-	-	-		
10/20 CHI	1	-11	-11.0	-11	0	10/20 CHI	-	-	-	-	-		
10/27 @DEN	-	-	-	-	-	10/27 @DEN	-	-	-	-	-		
11/3 SD	-	-	-	-	-	11/3 SD	-	-	-	-	-		
11/7 @MIN	-	-	-	-	-	11/7 @MIN	-	-	-	-	-		
11/17 @PHI	-	-	-	-	-	11/17 @PHI	-	-	-	-	-		
11/25 SF	-	-	-	-	-	11/25 SF	-	-	-	-	-		
12/1 NYG	1	9	9.0	9	0	12/1 NYG	2	0	0.0	0	0		
12/8 KC	-	-	-	-	-	12/8 KC	-	-	-	-	-		
12/15 @ATL	-	-	-	-	-	12/15 @ATL	Reserve/Injured List						
12/22 DAL	_	-	-	-	-	12/22 DAL	Reserve/Injured List						
12/29 @NYG	1	-2	-2.0	-2	0	12/29 @NYG	Reserve/Injured List						
TOTALS	3	-4	-1.3	9	0	TOTALS	2	0	0.0	0	0		

36 Darrel Young

	ATT	YDS	AVG.	LG	TD			
9/9 PHI	-	-	-	-	-			
9/15 @GB	-	-	-	-	-			
9/22 DET	-	-	-	-	-			
9/29 @OAK	-	-	-	-	-			
10/13 @DAL	1	19	19.0	19	0			
10/20 CHI	1	0	0.0	0	0			
10/27 @DEN	-	-	-	-	-			
11/3 SD	5	12	2.4	4t	3			
11/7 @MIN	1	0	0.0	0	0			
11/17 @PHI	2	6	3.0	4	0			
11/25 SF			Inactive					
12/1 NYG			Inactive					
12/8 KC			Inactive					
12/15 @ATL	-	-	-	-	-			
12/22 DAL	-	-	-	-	-			
12/29 @NYG	2	4	2.0	2	0			
TOTALS	12	41	3.4	19	3			

	RECEIVING													
			83 Fred Davis	5		_		88	Pierre Garç	on				
	REC	YDS	AVG.	LG	TD		REC	YDS	AVG.	LG	TD			
9/9 PHI	2	22	11.0	12	0	9/9 PHI	7	64	9.1	17	0			
9/15 @GB	1	3	3.0	3	0	9/15 @GB	8	143	17.9	44	1			
9/22 DET			Inactive		•	9/22 DET	8	73	9.1	27	0			
9/29 @OAK	-	-	-	-	-	9/29 @OAK	6	59	9.8	16	1			
10/13 @DAL	-	-	-	-	-	10/13 @DAL	6	69	11.5	25	0			
10/20 CHI			Inactive		-	10/20 CHI	5	58	11.6	19	0			
10/27 @DEN			Inactive			10/27 @DEN	7	46	6.6	14	0			
11/3 SD			Inactive			11/3 SD	7	172	24.6	38	0			
11/7 @MIN			Inactive			11/7 @MIN	7	119	17.0	32	1			
11/17 @PHI			Inactive			11/17 @PHI	6	68	11.3	21	0			
11/25 SF	-	-	-	-	-	11/25 SF	8	48	6.0	10	0			
12/1 NYG	2	13	6.5	12	0	12/1 NYG	9	61	6.8	16	0			
12/8 KC	-	-	-	-	-	12/8 KC	5	37	7.4	12	0			
12/15 @ATL	1	23	23.0	23t	1	12/15 @ATL	7	129	18.4	53t	1			
12/22 DAL	1	9	9.0	9	0	12/22 DAL	11	144	13.1	28	1			
12/29 @NYG	-	-	-	-	-	12/29 @NYG	6	56	9.3	21	0			
TOTALS	7	70	10.0	23t	1	TOTALS	113	1346	11.9	53t	5			

		85 L	eonard Hank	erson			29 Roy Helu, Jr.						
	REC	YDS	AVG.	LG	TD		REC	YDS	AVG.	LG	TD		
9/9 PHI	5	80	16.0	27	2	9/9 PHI	1	11	11.0	11	0		
9/15 @GB	3	35	11.7	15	0	9/15 @GB	1	2	2.0	2	0		
9/22 DET	3	21	7.0	10	0	9/22 DET	3	35	11.7	15	0		
9/29 @OAK	4	49	12.3	17	0	9/29 @OAK	2	43	21.5	28	0		
10/13 @DAL	2	36	18.0	19	0	10/13 @DAL	4	35	8.8	18	0		
10/20 CHI	1	26	26.0	26	0	10/20 CHI	1	5	5.0	5	0		
10/27 @DEN	1	7	7.0			10/27 @DEN	1	14	14.0	14	0		
11/3 SD	5	55	11.0	23	0	11/3 SD	1	6	6.0	6	0		
11/7 @MIN	5	61	12.2	29	0	11/7 @MIN	3	23	7.7	9	0		
11/17 @PHI	1	5	5.0	5	0	11/17 @PHI	3	11	3.7	5	0		
11/25 SF		Re	serve/Injured l	List		11/25 SF	1	7	7.0	7	0		
12/1 NYG		Re	serve/Injured l	List		12/1 NYG	4	34	8.5	20	0		
12/8 KC		Re	serve/Injured l	List		12/8 KC	1	2	2.0	2	0		
12/15 @ATL		Re	serve/Injured l	List		12/15 @ATL	1	4	4.0	4	0		
12/22 DAL	Reserve/Injured List					12/22 DAL	2	5	2.5	4	0		
12/29 @NYG		Reserve/Injured List					2	14	7.0	9	0		
TOTALS	30	375	12.5	29	3	TOTALS	31	251	8.1	28	0		

		15	Joshua Morg	gan				40	6 Alfred Mor	ris	
	REC	YDS	AVG.	LG	TD		REC	YDS	AVG.	LG	TD
9/9 PHI	4	51	12.8	18	0	9/9 PHI	1	9	9.0	9	0
9/15 @GB	2	39	19.5	21	0	9/15 @GB	2	13	6.5	17	0
9/22 DET	2	19	9.5	12	0	9/22 DET	-	-	-	-	-
9/29 @OAK	1	6	6.0	6	0	9/29 @OAK	-	-	-	-	-
10/13 @DAL	1	6	6.0	6	0	10/13 @DAL	-	-	-	-	-
10/20 CHI	-	-	-	-	-	10/20 CHI	-	-	-	-	-
10/27 @DEN	1	3	3.0	3	0	10/27 @DEN	-	-	-	-	-
11/3 SD	-	-	-	-	-	11/3 SD	-	-	-	-	-
11/7 @MIN	-	-	-	-	-	11/7 @MIN	-	-	-	-	-
11/17 @PHI			Inactive		•	11/17 @PHI	-	-	-	-	-
11/25 SF	4	36	9.0	18	0	11/25 SF	-	-	-	-	-
12/1 NYG	1	10	10.0	10	0	12/1 NYG	3	27	9.0	13	0
12/8 KC	1	15	15.0	15	0	12/8 KC	-	-	-	-	-
12/15 @ATL	3	29	9.7	11	0	12/15 @ATL	1	8	8.0	8	0
12/22 DAL	-	-	-	-	-	12/22 DAL	-	-	-	-	-
12/29 @NYG	Inactive					12/29 @NYG	2	21	10.5	15	0
TOTALS	20	214	10.7	21	0	TOTALS	9	78	8.7	17	0

	RECEIVING													
		89	Santana Mo	SS		_			84 Niles Paul		_			
	REC	YDS	AVG.	LG	TD		REC	YDS	AVG.	LG	TD			
9/9 PHI	5	54	10.8	16	0	9/9 PHI	-	-	-	-	-			
9/15 @GB	3	41	13.7	19	1	9/15 @GB	-	-	-	-	-			
9/22 DET	7	77	11.0	18	0	9/22 DET	-	-	-	-	-			
9/29 @OAK	-	-	-	-	-	9/29 @OAK	2	20	10.0	16	0			
10/13 @DAL	2	42	21.0	26	0	10/13 @DAL	-	-	-	-	-			
10/20 CHI	-	-	-	-	-	10/20 CHI	-	-	-	-	-			
10/27 @DEN	2	20	10.0	10	0	10/27 @DEN	-	-	-	-	-			
11/3 SD	1	2	2.0	2	0	11/3 SD	1	6	6.0	6	0			
11/7 @MIN	1	13	13.0	13	0	11/7 @MIN	-	-	-	-	-			
11/17 @PHI	2	41	20.5	28	0	11/17 @PHI	-	-	-	-	-			
11/25 SF	3	27	9.0	18	0	11/25 SF	-	-	-	-	-			
12/1 NYG	1	15	15.0	15	0	12/1 NYG			Inactive					
12/8 KC	3	30	10.0	12	0	12/8 KC	1	25	25.0	25	0			
12/15 @ATL	8	64	8.0	17	1	12/15 @ATL	-	-	-	-	-			
12/22 DAL	2	13	6.5	8	0	12/22 DAL	-	-	-	-	-			
12/29 @NYG	2	13	6.5	9	0	12/29 @NYG	-	-	-	-	-			
TOTALS	42	452	10.8	28	2	TOTALS	4	51	12.8	25	0			

82 Logan Paulsen	86 Jordan Reed
------------------	----------------

	DEC	TUDG	ATIC	T C	TED.		REC YDS AVG. LG				TOD		
	REC	YDS	AVG.	LG	TD		REC	YDS	AVG.	LG	TD		
9/9 PHI	-	-	-	-	-	9/9 PHI	5	38	7.6	11	0		
9/15 @GB	2	13	6.5	7	0	9/15 @GB	3	18	6.0	11	1		
9/22 DET	4	51	12.8	19	0	9/22 DET	5	50	10.0	12	0		
9/29 @OAK	2	46	23.0	33	0	9/29 @OAK			Inactive				
10/13 @DAL	-	-	-	-	-	10/13 @DAL	3 @DAL 4 58		14.5	29	0		
10/20 CHI	-	-	-	-	-	10/20 CHI	9	134	14.9	38	1		
10/27 @DEN	-	-	-	-	-	10/27 @DEN	8	90	11.3	17	0		
11/3 SD	3	9	3.0	7	0	11/3 SD	4	37	9.3	14	0		
11/7 @MIN	2	3	1.5	2	1	11/7 @MIN	6	62	10.3	17	1		
11/17 @PHI	-	-	-	-	-	11/17 @PHI	1	12	12.0	12	0		
11/25 SF	-	-	-	-	-	11/25 SF			Inactive				
12/1 NYG	3	41	13.7	19t	1	12/1 NYG			Inactive				
12/8 KC	3	44	14.7	27	1	12/8 KC			Inactive				
12/15 @ATL	3	21	7.0	11	0	12/15 @ATL	Inactive						
12/22 DAL	2	7	3.5	5	0	12/22 DAL	Reserve/Inured List						
12/29 @NYG	4	32	8.0	13	0	12/29 @NYG		Re	eserve/Inured L	ist			
TOTALS	28	267	9.5	33	3	TOTALS	45	499	11.1	38	3		

11 Aldrick Robinson	13 Nick Williams

	REC	YDS	AVG.	LG	TD		REC	YDS	AVG.	LG	TD
9/9 PHI	-	-	-	-	-	9/9 PHI			Practice Squad		
9/15 @GB	1	13	13.0	13	0	9/15 @GB			Practice Squad		
9/22 DET	-	-	-	-	-	9/22 DET			Practice Squad		
9/29 @OAK	-	-	-	-	-	9/29 @OAK			Practice Squad		
10/13 @DAL	-	-	-	-	-	10/13 @DAL			Practice Squad		
10/20 CHI	2	75	37.5	45t	1	10/20 CHI			Practice Squad		
10/27 @DEN	-	-	-	-	-	10/27 @DEN					
11/3 SD	1	4	4.0	4	0	11/3 SD					
11/7 @MIN	-	-	-	-	-	11/7 @MIN	Practice Squad				
11/17 @PHI	2	60	30.0	41t	1	11/17 @PHI				5	0
11/25 SF	-	-	-	-	-	11/25 SF		•	Did Not Play		
12/1 NYG	-	-	-	-	-	12/1 NYG	1	6	6.0	6	0
12/8 KC	4	67	16.8	30	0	12/8 KC		•	Did Not Play		
12/15 @ATL	4	99	24.8	62	0	12/15 @ATL			4	0	
12/22 DAL	1	14	14.0	14	0	12/22 DAL	-	-	-	-	-
12/29 @NYG	3	33	11.0	14	0	12/29 @NYG	-	-	-	-	-
TOTALS	18	365	20.3	62	2	TOTALS	3	15	5.0	5	0

RECEIVING

		36	Darrel Your	ng	
	REC	YDS	AVG.	LG	TD
9/9 PHI	-	-	-	-	-
9/15 @GB	-	-	-	-	-
9/22 DET	-	-	-	-	-
9/29 @OAK	1	4	4.0	4	0
10/13 @DAL	-	-	-	-	-
10/20 CHI	-	-	-	-	-
10/27 @DEN	-	-	-	-	-
11/3 SD	-	-	-	-	-
11/7 @MIN	-	-	-	-	-
11/17 @PHI	1	62	62.0	62t	1
11/25 SF		•	Inactive		
12/1 NYG			Inactive		
12/8 KC			Inactive		
12/15 @ATL	-	-	-	-	-
12/22 DAL	2	5	2.5	5	0
12/29 @NYG	-	-	-	-	-
TOTALS	4	71	17.8	62t	1

	DEFENSIVE LINE																
			92	Chris Baker								72 S	tephen Bowen				
	TOT	SOLO	ASST.	SACKS/YDS	PD	INT.	FR	FF		TOT	SOLO	ASST.	SACKS/YDS	PD	INT.	FR	FF
9/9 PHI	2	1	1	0	0	0	0	0	9/9 PHI	1	1	0	0	0	0	0	0
9/15 @GB	1	0	1	0	0	0	0	0	9/15 @GB	3	1	2	0	0	0	0	0
9/22 DET				Inactive					9/22 DET	4	4	0	0	0	0	0	0
9/29 @OAK	5	3	2	0	1	0	0	0	9/29 @OAK	8	4	4	0	1	0	0	0
10/13 @DAL	2	2	0	0	0	0	0	0	10/13 @DAL	3	3	0	0	0	0	0	0
10/20 CHI	5	2	3	1/6	0	0	0	0	10/20 CHI	3	1	2	0	0	0	0	0
10/27 @DEN	3	2	1	0	0	0	0	0	10/27 @DEN	4	4	0	0	0	0	0	0
11/3 SD	-	-	-	-	-	-	-	-	11/3 SD	0	0	0	0	1	0	0	0
11/7 @MIN	-	-	-	-	-	-	-	-	11/7 @MIN	3	2	1	0	0	0	0	0
11/17 @PHI	-	-	-	-	-	-	-	-	11/17 @PHI	-	-	-	-	-	-	-	-
11/25 SF	4	3	1	0	0	0	0	0	11/25 SF			_	Inactive	_	-		_
12/1 NYG	3	1	2	0	0	0	0	0	12/1 NYG			Rese	rve/Injured List				
12/8 KC	5	2	3	0	0	0	0	0	12/8 KC			Rese	rve/Injured List				
12/15 @ATL	6	3	3	0	1	0	0	0	12/15 @ATL	Reserve/Injured List							
12/22 DAL	2	1	1	0	0	0	0	0	12/22 DAL	Reserve/Injured List							
12/29 @NYG	7	6	1	0	0	0	0	0	12/29 @NYG	Reserve/Injured List							
TOTALS	45	26	19	1/6	2	0	0	0	TOTALS	29	20	9	0	2	0	0	0

	GB 6 3 3 0 0 0 0 0 0 0 0 0 0 0 0 0 0 0 0 0											64 K	edric Golston				
	TOT	SOLO	ASST.	SACKS/YDS	PD	INT.	FR	FF		TOT	SOLO	ASST.	SACKS/YDS	PD	INT.	FR	FF
9/9 PHI	1	0	1	0	0	0	0	0	9/9 PHI	3	2	1	0	0	0	0	0
9/15 @GB	6	3	3	0	0	0	0	0	9/15 @GB	3	3	0	0	0	0	0	0
9/22 DET	5	3	2	0	2	0	0	0	9/22 DET	4	2	2	0	0	0	0	0
9/29 @OAK	6	4	2	2/8	1	0	1	0	9/29 @OAK	7	5	2	0	0	0	0	1
10/13 @DAL	2	1	1	0	0	0	0	0	10/13 @DAL	2	1	1	0	0	0	0	0
10/20 CHI	4	3	1	0.5/3.5	0	0	0	0	10/20 CHI	2	0	2	0	0	0	0	0
10/27 @DEN	4	1	3	0	0	0	0	0	10/27 @DEN	3	2	1	0	0	0	0	0
11/3 SD	1	1	0	0	0	0	0	0	11/3 SD	1	0	1	0	0	0	0	0
11/7 @MIN	-			-	-	-	-	-	11/7 @MIN	2	2	0	0	0	0	0	0
11/17 @PHI	3	0	3	0	0	0	0	0	11/17 @PHI	-	-	-	-	-	-	-	-
11/25 SF	3	2	1	0	0	0	0	1	11/25 SF	2	0	2	0	0	0	0	0
12/1 NYG	7	4	3	0	0	0	0	0	12/1 NYG	1	0	1	0	0	0	0	0
12/8 KC	2	1	1	0	0	0	0	0	12/8 KC	3	1	2	0	0	0	0	0
12/15 @ATL	7	2	5	0	0	0	0	0	12/15 @ATL	3	1	2	0	0	0	0	0
12/22 DAL	3	0	3	0	0	0	0	0	12/22 DAL	4	3	1	0	0	0	0	0
12/29 @NYG	5	4	1	0	0	0	0	0	12/29 @NYG	1	1	0	0	0	0	0	0
TOTALS	59	29	30	2.5/11.5	3	0	1	1	TOTALS	41	23	18	0	0	0	0	1

			00.1	r								02 D	1. 111 . A.C 11				
	m.c.m	~~~ ~		larvis Jenkins							~~~		hillip Merling				
	TOT	SOLO	ASST.	SACKS/YDS	PD	INT.	FR	FF		TOT	SOLO	ASST.	SACKS/YDS	PD	INT.	FR	FF
9/9 PHI			Suspe	ended by League					9/9 PHI	-	-	-	-	-	-	-	-
9/15 @GB			Suspe	ended by League					9/15 @GB	2	1	1	0	0	0	0	0
9/22 DET			Suspe	ended by League					9/22 DET	2	1	1	0	0	0	0	0
9/29 @OAK			Suspe	ended by League					9/29 @OAK	Inactive						-	
10/13 @DAL	1	0	1	0	0	0	0	0	10/13 @DAL			No	ot With Team				
10/20 CHI	1	1	0	0	0	0	0	0	10/20 CHI			No	ot With Team				
10/27 @DEN	3	1	2	0	0	0	0	0	10/27 @DEN			No	ot With Team				
11/3 SD	3	2	1	0	0	0	0	0	11/3 SD			No	ot With Team				
11/7 @MIN	2	2	0	0	0	0	0	0	11/7 @MIN			No	ot With Team				
11/17 @PHI	5	3	2	0.5/4	0	0	0	0	11/17 @PHI			No	ot With Team				
11/25 SF	3	2	1	1/3	0	0	0	0	11/25 SF			No	ot With Team				
12/1 NYG	2	1	1	0	0	0	0	0	12/1 NYG			No	ot With Team				
12/8 KC	5	4	1	0	0	0	0	0	12/8 KC			No	ot With Team				
12/15 @ATL	5	2	3	0.5/1	0	0	0	0	12/15 @ATL			No	ot With Team				
12/22 DAL	1 1 0 0 0 0 0							0	12/22 DAL			No	ot With Team				
12/29 @NYG	3 0 3 0 0 0							0	12/29 @NYG	Not With Team							
TOTALS	34	19	15	2/8	0	0	0	0	TOTALS	4	2	2	0	0	0	0	0

DEFENSIVE LINE

95 Chris Neild

			, •	CILLED TIGHT				
	TOT	SOLO	ASST.	SACKS/YDS	PD	INT.	FR	FF
9/9 PHI				Inactive				
9/15 @GB				Inactive				
9/22 DET	2	1	1	0	0	0	0	0
9/29 @OAK	-	-	-	-	-	-	-	-
10/13 @DAL				Inactive	-			
10/20 CHI				Inactive				
10/27 @DEN				Inactive				
11/3 SD				Inactive				
11/7 @MIN				Inactive				
11/17 @PHI				Inactive				
11/25 SF	-	-	-	-	-	-	-	-
12/1 NYG	-	-	-	-	-	-	-	-
12/8 KC	2	2	0	0	0	0	0	0
12/15 @ATL	3	1	2	0	0	0	0	0
12/22 DAL	1	0	1	0	0	0	0	0
12/29 @NYG	3	1	2	0	0	0	0	0
TOTALS	11	5	6	0	0	0	0	0

								NEB.	ACKERS								
			55	Nick Barnett					_			59 Lo	ondon Fletcher				
	TOT	SOLO	ASST.	SACKS/YDS	PD	INT.	FR	FF		TOT	SOLO	ASST.	SACKS/YDS	PD	INT.	FR	FF
9/9 PHI	-	-	-	-	-	-	-	-	9/9 PHI	14	11	3	0	0	0	0	0
9/15 @GB	-	-	-	-	-	-	-	-	9/15 @GB	6	2	4	0	0	0	0	0
9/22 DET	2	1	1	0	0	0	0	0	9/22 DET	11	5	6	1/7	0	0	0	0
9/29 @OAK	2	1	1	0	0	0	0	0	9/29 @OAK	13	8	5	0	0	0	0	1
10/13 @DAL	-	-	-	-	-	-	-	-	10/13 @DAL	11	7	4	0	0	0	0	0
10/20 CHI	-	-	-	-	-	-	-	-	10/20 CHI	5	4	1	0	0	0	0	0
10/27 @DEN	2	1	1	0	0	0	0	0	10/27 @DEN	7	5	2	0	0	0	0	0
11/3 SD	-	-	-	-	-	-	-	-	11/3 SD	15	11	4	0	0	0	0	0
11/7 @MIN	1	0	1	0	0	0	0	0	11/7 @MIN	3	2	1	0	0	0	0	0
11/17 @PHI	1	1	0	0	0	0	0	0	11/17 @PHI	4	2	2	1/9	0	0	0	0
11/25 SF	1	1	0	0	0	0	0	0	11/25 SF	9	4	5	0	0	0	0	0
12/1 NYG	-	-	-	-	-	-	-	-	12/1 NYG	12	5	7	0	0	0	0	0
12/8 KC	-	-	-	-	-	-	-	-	12/8 KC	9	8	1	0	0	0	0	0
12/15 @ATL	4	1	3	0	0	0	0	0	12/15 @ATL	9	5	4	0	0	0	0	0
12/22 DAL	-	-	-	-	-	-	-	-	12/22 DAL	9	1	8	0	0	0	0	0
12/29 @NYG			Rese	rve/Injured List					12/29 @NYG	8	4	4	0	2	0	0	0
TOTALS	13	6	7	0	0	0	0	0	TOTALS	145	84	61	2/16	2	0	0	1

			50	Rob Jackson					•			51 Bı	andon Jenkins				
	TOT	SOLO	ASST.	SACKS/YDS	PD	INT.	FR	FF		TOT	SOLO	ASST.	SACKS/YDS	PD	INT.	FR	FF
9/9 PHI			Suspe	nded by League					9/9 PHI	-	-	-	-	-	-	-	-
9/15 @GB			Suspe	nded by League					9/15 @GB	-	-	-	-	-	-	-	-
9/22 DET			Suspe	nded by League					9/22 DET	-	-	-	-	-	-	-	-
9/29 @OAK			Suspe	nded by League					9/29 @OAK				Inactive				
10/13 @DAL	0	0	0	0	1	1	0	0	10/13 @DAL				Inactive				
10/20 CHI	1	0	1	0	0	0	0	0	10/20 CHI				Inactive				
10/27 @DEN	4	3	1	1/5	0	0	0	0	10/27 @DEN		_		Inactive		_	_	
11/3 SD	2	1	1	1/0	0	0	0	0	11/3 SD	1	1	0	0	0	0	0	0
11/7 @MIN	-	-	-	-	-	-	-	-	11/7 @MIN				Inactive				
11/17 @PHI	1	0	1	0	0	0	0	0	11/17 @PHI				Inactive				
11/25 SF	1	0	1	0	0	0	0	0	11/25 SF				Inactive				
12/1 NYG	2	1	1	0	0	0	0	0	12/1 NYG				Inactive				
12/8 KC	-	-	-	-	-	-	-	-	12/8 KC				Inactive				
12/15 @ATL	4	2	2	0	0	0	0	0	12/15 @ATL				Inactive				
12/22 DAL	2	1	1	0	0	0	0	0	12/22 DAL				Inactive				
12/29 @NYG	7	4	3	0	0	0	0	0	12/29 @NYG	-	-	-	-	-	-	-	-
TOTALS	24	12	12	2/5	1	1	0	0	TOTALS	1	1	0	0	0	0	0	0

			53	Bryan Kehl								91 R	kyan Kerrigan				
	TOT	SOLO	ASST.	SACKS/YDS	PD	INT.	FR	FF		TOT	SOLO	ASST.	SACKS/YDS	PD	INT.	FR	FF
9/9 PHI	-	-	-	-	-	-	-	-	9/9 PHI	8	5	3	1/13	0	0	0	1
9/15 @GB	-	-	-	-	-	-	-	-	9/15 @GB	6	5	1	2/15	0	0	0	0
9/22 DET	-	-	-	-	-	-	-	-	9/22 DET	7	2	5	0	1	0	0	0
9/29 @OAK	1	0	1	0	0	0	0	0	9/29 @OAK	7	3	4	2/14	0	0	0	1
10/13 @DAL	-	-	-	-	-	-	-	-	10/13 @DAL	3	2	1	0	0	0	0	0
10/20 CHI			Rese	rve/Injured List	-		-		10/20 CHI	2	1	1	0.5/3.5	1	0	0	0
10/27 @DEN			Rese	rve/Injured List					10/27 @DEN	6	3	3	1/10	0	0	0	1
11/3 SD			Rese	rve/Injured List					11/3 SD	4	2	2	0	0	0	0	0
11/7 @MIN			Rese	rve/Injured List					11/7 @MIN	4	4	0	0	1	0	0	0
11/17 @PHI			Rese	rve/Injured List					11/17 @PHI	3	1	2	0	0	0	0	0
11/25 SF			Rese	rve/Injured List					11/25 SF	3	2	1	0	0	0	0	0
12/1 NYG			Rese	rve/Injured List					12/1 NYG	5	3	2	0	0	0	0	0
12/8 KC			Rese	rve/Injured List					12/8 KC	10	7	3	0	0	0	0	0
12/15 @ATL			Rese	rve/Injured List					12/15 @ATL	6	2	4	1/10	0	0	0	1
12/22 DAL			Rese	rve/Injured List					12/22 DAL	5	3	2	1/8	0	0	0	0
12/29 @NYG			Rese	rve/Injured List					12/29 @NYG	4	4	0	0	0	0	0	0
TOTALS	1	0	1	0	0	0	0	0	TOTALS	83	49	34	8.5/73.5	3	0	0	4

								NEB.	ACKERS								
			98 1	Brian Orakpo								56 P	erry Riley, Jr.				
	TOT	SOLO	ASST.	SACKS/YDS	PD	INT.	FR	FF		TOT	SOLO	ASST.	SACKS/YDS	PD	INT.	FR	FF
9/9 PHI	3	2	1	0	0	0	0	0	9/9 PHI	14	11	3	1/6	0	0	1	0
9/15 @GB	5	5	0	1/12	0	0	0	0	9/15 @GB	10	5	5	0	0	0	0	0
9/22 DET	6	3	3	0	1	0	0	0	9/22 DET	10	5	5	0	1	0	0	0
9/29 @OAK	6	3	3	2/10	1	0	0	0	9/29 @OAK	15	7	8	0	0	0	0	0
10/13 @DAL	3	1	2	0	0	0	0	0	10/13 @DAL	6	5	1	1/5	0	0	0	0
10/20 CHI	3	2	1	0	1	1	0	0	10/20 CHI	11	7	4	0	0	0	0	0
10/27 @DEN	2	0	2	0	1	0	1	0	10/27 @DEN	15	13	2	0	0	0	0	0
11/3 SD	5	3	2	0	0	0	0	0	11/3 SD	7	5	2	0	1	0	0	0
11/7 @MIN	3	2	1	1/5	0	0	0	0	11/7 @MIN	5	4	1	0	0	0	0	0
11/17 @PHI	6	5	1	1.5/9	0	0	0	0	11/17 @PHI	6	6	0	0	0	0	0	0
11/25 SF	5	4	1	1/4	1	0	0	0	11/25 SF	7	3	4	0	2	0	0	0
12/1 NYG	6	4	2	2/17	0	0	0	0	12/1 NYG	14	5	9	0	1	0	0	0
12/8 KC	7	4	3	0	0	0	0	0	12/8 KC	3	1	2	0	1	1	0	0
12/15 @ATL	8	7	1	1.5/10	0	0	1	0	12/15 @ATL	13	7	6	0	0	0	0	0
12/22 DAL	2	2	0	0	0	0	0	0	12/22 DAL	9	5	4	0	0	0	0	0
12/29 @NYG		-		Inactive	•	•	-		12/29 @NYG	8	5	3	1/7	3	0	0	0
TOTALS	70	47	23	8.5/57	5	1	2	0	TOTALS	153	94	59	3/18	9	1	1	0

54 Darryl Tapp

	TOT	SOLO	ASST.	SACKS/YDS	PD	INT.	FR	FF
9/9 PHI	1	1	0	0	0	0	0	0
9/15 @GB	1	1	0	0	0	0	0	0
9/22 DET	-	-	-	-	-	-	-	-
9/29 @OAK	1	1	0	1/1	0	0	0	0
10/13 @DAL	-	-	-	-	-	-	-	-
10/20 CHI	-	-	-	-	-	-	-	-
10/27 @DEN	3	3	0	0	0	0	0	0
11/3 SD				Inactive	_			
11/7 @MIN	-	-	-	-	-	-	-	-
11/17 @PHI	1	1	0	0	0	0	0	0
11/25 SF	1	1	0	0	0	0	0	0
12/1 NYG			Г	oid Not Play	_			
12/8 KC			D	oid Not Play				
12/15 @ATL				Inactive				
12/22 DAL	1	1	0	0	0	0	0	0
12/29 @NYG	-	-	,	1	-	-	-	-
TOTALS	9	9	0	1/1	0	0	0	0

							DEFI	ENSI	VE BACKS								
			39 D	avid Amerson					-			30	E.J. Biggers				
	TOT	SOLO	ASST.	SACKS/YDS	PD	INT.	FR	FF		TOT	SOLO	ASST.	SACKS/YDS	PD	INT.	FR	FF
9/9 PHI	4	3	1	0	1	0	0	0	9/9 PHI	9	8	1	0	1	0	0	0
9/15 @GB	5	2	3	0	0	0	0	0	9/15 @GB	-	-	-	-	-	-	-	-
9/22 DET	5	2	3	0	3	0	0	0	9/22 DET	-	-	-	-	-	-	-	-
9/29 @OAK	3	2	1	0	1	1	0	0	9/29 @OAK	4	3	1	0	0	0	0	0
10/13 @DAL	2	1	1	0	0	0	0	0	10/13 @DAL	1	0	1	0	1	0	0	0
10/20 CHI	4	4	0	0	2	0	0	0	10/20 CHI	-	-	-	-	-	-	-	-
10/27 @DEN	5	4	1	0	0	0	0	0	10/27 @DEN	10	3	7	0	1	0	0	0
11/3 SD	7	5	2	0	1	1	0	0	11/3 SD	4	2	2	0	1	1	0	0
11/7 @MIN	-	-	-	-	-	-	-	-	11/7 @MIN	2	2	0	0	0	0	0	0
11/17 @PHI	9	7	2	0	1	0	0	0	11/17 @PHI	1	1	0	0	0	0	0	0
11/25 SF	1	1	0	0	0	0	0	0	11/25 SF	1	1	0	0	0	0	0	0
12/1 NYG	3	3	0	0	1	0	0	1	12/1 NYG	3	2	1	0	0	0	0	0
12/8 KC	2	2	0	0	0	0	0	0	12/8 KC	3	2	1	0	0	0	0	0
12/15 @ATL	4	3	1	0	0	0	0	0	12/15 @ATL	8	6	2	0	0	0	0	0
12/22 DAL	3	2	1	0	0	0	0	0	12/22 DAL	2	2	0	0	0	0	0	0
12/29 @NYG	2	2	0	0	2	0	0	0	12/29 @NYG	3	1	2	0	1	0	0	0
TOTALS	59	43	16	0	12	2	0	1	TOTALS	51	33	18	0	5	1	0	0

			37 I	Reed Doughty								48	Jose Gumbs				
	TOT	SOLO	ASST.	SACKS/YDS	PD	INT.	FR	FF		TOT	SOLO	ASST.	SACKS/YDS	PD	INT.	FR	FF
9/9 PHI	2	2	0	0	0	0	0	0	9/9 PHI				Inactive				
9/15 @GB	9	5	4	0	0	0	0	0	9/15 @GB				Inactive				
9/22 DET	-	-	-	-	-	-	-	-	9/22 DET				Inactive				
9/29 @OAK	9	5	4	0	0	0	0	0	9/29 @OAK				Inactive				
10/13 @DAL	5	3	2	0	0	0	0	0	10/13 @DAL	1	0	1	0	0	0	0	0
10/20 CHI	7	4	3	0	1	0	0	0	10/20 CHI	-	-	-	-	-	-	-	-
10/27 @DEN				Inactive		-			10/27 @DEN	4	2	2	0	0	0	0	0
11/3 SD	4	1	3	0	0	0	0	0	11/3 SD			-	Inactive	-	-		
11/7 @MIN	10	6	4	0	0	0	0	0	11/7 @MIN				Inactive				
11/17 @PHI	6	6	0	0	0	0	0	0	11/17 @PHI				Inactive				
11/25 SF	10	7	3	0	0	0	0	0	11/25 SF				Inactive				
12/1 NYG	3	2	1	0	0	0	0	0	12/1 NYG	-	-	-	-	-	-	-	-
12/8 KC	4	3	1	0	0	0	0	0	12/8 KC	3	1	2	0	0	0	0	0
12/15 @ATL	4	2	2	0	0	0	0	0	12/15 @ATL	2	1	1	0	1	1	0	0
12/22 DAL	4	2	2	0	0	0	0	0	12/22 DAL	1	1	0	0	0	0	0	0
12/29 @NYG	12	7	5	0	1	1	0	0	12/29 @NYG	-	-	-	-	-	-	-	-
TOTALS	89	55	34	0	2	1	0	0	TOTALS	11	5	6	0	1	1	0	0

			23 I	DeAngelo Hall								31 Bran	don Meriweathe	r			
	TOT	SOLO	ASST.	SACKS/YDS	PD	INT.	FR	FF		TOT	SOLO	ASST.	SACKS/YDS	PD	INT.	FR	FF
9/9 PHI	10	7	3	0	1	0	1	1	9/9 PHI				Inactive				
9/15 @GB	9	7	2	0	0	0	0	1	9/15 @GB	3	3	0	0	0	0	0	0
9/22 DET	7	4	3	0	2	1	0	0	9/22 DET	12	8	4	0	0	0	0	0
9/29 @OAK	6	3	3	0	0	0	0	0	9/29 @OAK	7	4	3	0	0	0	0	0
10/13 @DAL	10	8	2	0	2	0	0	0	10/13 @DAL	5	3	2	0	0	0	0	0
10/20 CHI	4	4	0	0	2	0	0	0	10/20 CHI	3	1	2	0	0	0	0	0
10/27 @DEN	7	5	2	0	3	2	0	0	10/27 @DEN			Suspe	nded by League				
11/3 SD	6	4	2	0	1	0	0	0	11/3 SD	6	5	1	0	0	0	0	0
11/7 @MIN	15	13	2	0	0	0	0	1	11/7 @MIN	5	3	2	0	1	1	0	0
11/17 @PHI	1	1	0	0	0	0	0	0	11/17 @PHI	9	8	1	0	0	0	0	0
11/25 SF	0	0	0	0	1	0	0	0	11/25 SF	7	4	3	0	0	0	1	0
12/1 NYG	9	6	3	0	0	0	0	0	12/1 NYG	7	3	4	0	1	1	0	0
12/8 KC	6	6	0	0	1	0	0	0	12/8 KC				Inactive				
12/15 @ATL	7	4	3	0	1	0	0	0	12/15 @ATL	8	3	5	0	0	0	0	0
12/22 DAL	5	4	1	0	2	1	0	0	12/22 DAL	9	5	4	1/4	0	0	0	0
12/29 @NYG	4	3	1	0	1	0	0	0	12/29 @NYG	12	9	3	0	1	0	0	1
TOTALS	106	79	27	0	17	4	1	3	TOTALS	93	59	34	1/4	3	2	1	1

								ENS	IVE BACKS								
			J	ordan Pugh					_			24 B	acarri Rambo				
	TOT	SOLO	ASST.	SACKS/YDS	PD	INT.	FR	FF		TOT	SOLO	ASST.	SACKS/YDS	PD	INT.	FR	FF
9/9 PHI	-	-	-	-	-	-	-	-	9/9 PHI	13	10	3	1/4	0	0	0	0
9/15 @GB		•	-	Inactive	•	•		•	9/15 @GB	10	9	1	0	0	0	0	0
9/22 DET	-	-	-	-	-	-	-	-	9/22 DET	-	-	-	-	-	-	- 1	-
9/29 @OAK	-	-	-	-	-	-	-	-	9/29 @OAK	-	-	-	-	-	-	-	-
10/13 @DAL			-	Inactive	-	-	•	-	10/13 @DAL		•	-	Inactive	_			
10/20 CHI			No	ot With Team					10/20 CHI				Inactive				
10/27 @DEN	2	2	0	0	0	1	0	0	10/27 @DEN	11	7	4	0	0	0	0	0
11/3 SD		•	No	ot With Team	-	=	-		11/3 SD	-	-	-	-	-	-	-	-
11/7 @MIN			No	ot With Team					11/7 @MIN	1	1	0	0	0	0	0	0
11/17 @PHI			No	ot With Team					11/17 @PHI	2	2	0	0	0	0	0	0
11/25 SF			No	ot With Team					11/25 SF	-	-	-	-	-	-	_	-
12/1 NYG			No	ot With Team					12/1 NYG	6	3	3	0	0	0	0	0
12/8 KC			No	ot With Team					12/8 KC	5	2	3	0	0	0	0	0
12/15 @ATL			No	ot With Team					12/15 @ATL		_	-	Inactive				
12/22 DAL			No	ot With Team					12/22 DAL				Inactive				
12/29 @NYG			No	ot With Team					12/29 @NYG	-	-	-	-	-	-	-	-
TOTALS	2	2.	0	0	0	1	0	0	TOTALS	48	34	14	1/4	0	0	0	0

TOTALS	4	4	U	U	U	1	U	U	TOTALS	40	34	14	1/4	U	U	U	U
			34 Tr	enton Robinson								26	Josh Wilson				
	TOT	SOLO	ASST.	SACKS/YDS	PD	INT.	FR	FF		TOT	SOLO	ASST.	SACKS/YDS	PD	INT.	FR	FF
9/9 PHI			No	ot With Team					9/9 PHI	6	2	4	0	1	0	0	1
9/15 @GB			No	ot With Team					9/15 @GB	6	6	0	1/12	0	0	0	0
9/22 DET			No	ot With Team					9/22 DET	11	6	5	0	0	0	0	0
9/29 @OAK			No	ot With Team					9/29 @OAK	5	3	2	0	1	0	1	0
10/13 @DAL	-	-	-	-	-	-	-	-	10/13 @DAL	6	5	1	0	1	0	0	0
10/20 CHI	-	-	-	-	-	-	-	-	10/20 CHI	6	5	1	0	2	0	0	0
10/27 @DEN	-	-	-	-	-	-	-	-	10/27 @DEN	7	6	1	0	2	0	0	0
11/3 SD	-	-	-	-	-	-	-	-	11/3 SD	5	3	2	0	1	0	0	0
11/7 @MIN	-	-	-	-	-	-	-	-	11/7 @MIN	4	4	0	0	1	0	0	0
11/17 @PHI	1	1	0	0	0	0	0	0	11/17 @PHI	6	6	0	0	0	0	0	0
11/25 SF	-	-	-	-	-	-	-	-	11/25 SF	10	8	2	0	1	0	0	0
12/1 NYG	-	-	-	-	-	-	-	-	12/1 NYG	5	5	0	1/12	0	0	0	0
12/8 KC	1	0	1	0	0	0	0	0	12/8 KC	4	3	1	0	0	0	0	0
12/15 @ATL	1	0	1	0	0	0	0	0	12/15 @ATL	3	2	1	0	0	0	0	0
12/22 DAL	-	-	-	-	-	-	-	-	12/22 DAL	7	6	1	0	1	0	1	1
12/29 @NYG	1	0	1	0	2	0	0	0	12/29 @NYG	8	5	3	0	1	1	1	0
TOTALS	4	1	3	0	2	0	0	0	TOTALS	99	75	24	2/24	12	1	3	2

						KICKOFI	FRETURNS						
			73 Adai	m Gettis						15 Joshu	a Morgan		
	NO.	YDS	AVG.	FC	LG	TD		NO.	YDS	AVG.	FC	LG	TD
9/9 PHI			Did N	ot Play			9/9 PHI	-	-	-	-	-	-
9/15 @GB		_	Did N	ot Play		_	9/15 @GB	-	-	-	-	-	-
9/22 DET	-	-	-	-	-	-	9/22 DET	2	43	21.5	0	24	0
9/29 @OAK	-	-	-	-	-	-	9/29 @OAK	-	-	-	-	-	-
10/13 @DAL	-	-	-	-	-	-	10/13 @DAL	1	20	20.0	0	20	0
10/20 CHI	-	-	-	-	-	-	10/20 CHI	3	53	17.7	0	19	0
10/27 @DEN	-	-	-	-	-	-	10/27 @DEN	-	-	-	-	-	-
11/3 SD	-	-	-	-	-	-	11/3 SD	3	63	21.0	0	24	0
11/7 @MIN	-	-	-	-	-	-	11/7 @MIN	-	-	-	-	-	-
11/17 @PHI		•	Did N	ot Play	•	•	11/17 @PHI			Ina	ctive	•	
11/25 SF	-	-	-	-	-	-	11/25 SF	-	-	-	-	-	-
12/1 NYG	1	5	5.0	0	5	0	12/1 NYG	2	48	24.0	0	25	0
12/8 KC	-	-	-	-	-	-	12/8 KC	-	-	-	-	-	-
12/15 @ATL	-	-	-	-	-	-	12/15 @ATL	-	-	-	-	-	-
12/22 DAL	-	-	-	-	-	-	12/22 DAL	1	12	12.0	0	12	0
12/29 @NYG	-	-	-	-	-	-	12/29 @NYG			Ina	ctive	•	
TOTALS	1	5	5.0	0	5	0	TOTALS	12	239	19.9	0	25	0
	-	•	•		•	•		-	•	-	•	•	
			89 Santa	na Moss			•				es Paul		
	NO.	YDS	AVG.	FC	LG	TD		NO.	YDS	AVG.	FC	LG	TD
9/9 PHI	-	-	-	-	-	-	9/9 PHI	-	-	-	-	-	-
9/15 @GB	-	-	-	-	-	-	9/15 @GB	-	-	-	-	-	-
9/22 DET	-	-	-	-	-	-	9/22 DET	-	-	-	-	-	-
9/29 @OAK	-	-	-	-	-	-	9/29 @OAK	-	-	-	-	-	-
10/13 @DAL	-	-	-	-	-	-	10/13 @DAL	1	9	9.0	0	9	0
10/20 CHI	-	-	-	-	-	-	10/20 CHI	-	-	-	-	-	-
10/27 @DEN	-	-	-	-	-	-	10/27 @DEN	-	-	-	-	-	-
11/3 SD	1	15	15.0	0	15	0	11/3 SD	1	24	24.0	0	24	0
11/7 @MIN	-	-	-	-	-	-	11/7 @MIN	3	74	24.7	0	25	0
11/17 @PHI	-	-	-	-	-	-	11/17 @PHI	1	23	23.0	0	23	0
11/25 SF	-	-	-	-	-	-	11/25 SF	6	102	17.0	0	20	0
12/1 NYG	-	-	-	-	-	-	12/1 NYG			Ina	ctive		
12/8 KC	-	-	-	-	-	-	12/8 KC	8	179	22.4	0	39	0
12/15 @ATL	-	-	-	-	-	-	12/15 @ATL	-	-	-	-	-	-
12/22 DAL	-	-	-	-	-	-	12/22 DAL	-	-	-	-	-	-
12/29 @NYG	-	-	-	-	-	-	12/29 @NYG	-	-	-	-	-	-
TOTALS	1	15	15.0	0	15	0	TOTALS	20	411	20.6	0	39	0
			25 Chuic I	Th ammaan						12 Niels	Williams		
	NO.	YDS	AVG.	FC FC	LG	TD	1	NO.	YDS	AVG.	Williams FC	LG	TD
9/9 PHI	3	56	18.7	0	23	0	9/9 PHI	110.	103		e Squad	LG	ID
9/15 @GB	3	59	19.7	0	28	0	9/15 @GB				e Squad		
9/22 DET	2	45	22.5	0	26	0	9/22 DET				e Squad		
9/22 DE1 9/29 @OAK				U		-	9/22 DE1 9/29 @OAK				e Squad		
	-	-	Inoc	- ctive	-	-					e Squad e Squad		
10/13 @DAL							10/13 @DAL						
10/20 CHI				ctive			10/20 CHI				e Squad		
10/27 @DEN				etive			10/27 @DEN				e Squad		
11/3 SD				ctive			11/3 SD				e Squad		
11/7 @MIN				etive			11/7 @MIN				e Squad		
11/17 @PHI				njured List			11/17 @PHI	-	-	- D:1N	- DI	-	-
11/25 SF				njured List			11/25 SF			Did N	ot Play		
12/1 NYG				njured List			12/1 NYG	-	-	-	-	-	-
12/8 KC				njured List			12/8 KC			Did N	ot Play		
12/15 @ATL				njured List			12/15 @ATL	-	-	-	-	-	-
12/22 DAL				njured List			12/22 DAL	4	95	23.8	0	29	0
12/29 @NYG				njured List			12/29 @NYG	5	93	18.6	0	27	0
TOTALS	8	160	20.0	0	28	0	TOTALS	9	188	20.9	0	29	0

			15 Joshua	a Morgan			_			89 Santa	ana Moss		
	NO.	YDS	AVG.	FC	LG	TD		NO.	YDS	AVG.	FC	LG	TD
9/9 PHI	-	-	-	-	-	-	9/9 PHI	1	9	9.0	1	9	0
9/15 @GB	-	-	-	-	-	-	9/15 @GB	-	-	-	-	-	-
9/22 DET	-	-	-	-	-	-	9/22 DET	-	-	-	-	-	-
9/29 @OAK	-	-	-	-	-	-	9/29 @OAK	-	-	-	-	-	-
10/13 @DAL	4	17	4.3	0	9	0	10/13 @DAL	-	-	-	-	-	-
10/20 CHI	0	0	0.0	1	0	0	10/20 CHI	-	-	-	-	-	-
10/27 @DEN	2	36	18.0	0	34	0	10/27 @DEN	-	-	-	-	-	-
11/3 SD	1	6	6.0	0	6	0	11/3 SD	-	-	-	-	-	-
11/7 @MIN	1	0	0.0	0	0	0	11/7 @MIN	-	-	-	-	-	-
11/17 @PHI			Inac	tive	•	-	11/17 @PHI	-	-	-	-	-	-
11/25 SF	-	-	-	-	-	-	11/25 SF	1	13	13.0	2	13	0
12/1 NYG	-	-	-	-	-	-	12/1 NYG	4	35	8.8	2	14	0
12/8 KC	-	-	-	-	-	-	12/8 KC	-	-	-	-	-	-
12/15 @ATL	-	-	-	-	-	-	12/15 @ATL	4	15	3.8	2	8	0
12/22 DAL	-	-	-	-	-	-	12/22 DAL	3	35	11.7	0	18	0
12/29 @NYG			Inac	tive	•	•	12/29 @NYG	5	23	4.6	1	10	0
TOTALS	8	59	7.4	1	34	0	TOTALS	18	130	7.2	8	18	0

25 Chris Thompso	n
------------------	---

			45 Jerom	e Murphy			_			25 Chris	Thompson		
	NO.	YDS	AVG.	FC	LG	TD		NO.	YDS	AVG.	FC	LG	TD
9/9 PHI	-	-	-	-	-	-	9/9 PHI	1	5	5.0	1	5	0
9/15 @GB	-	-	-	-	-	-	9/15 @GB	2	9	4.5	0	6	0
9/22 DET	-	-	-	-	-	-	9/22 DET	2	11	5.5	0	7	0
9/29 @OAK	-	-	-	-	-	-	9/29 @OAK	2	11	5.5	0	11	0
10/13 @DAL	1	0	0.0	0	0	0	10/13 @DAL			Inac	ctive		
10/20 CHI	-	-	-	-	-	-	10/20 CHI			Inac	ctive		
10/27 @DEN	-	-	-	-	-	-	10/27 @DEN			Inac	ctive		
11/3 SD	-	-	-	-	-	-	11/3 SD			Inac	ctive		
11/7 @MIN	-	-	-	-	-	-	11/7 @MIN			Inac	ctive		
11/17 @PHI	-	-	-	-	-	-	11/17 @PHI			Reserve/I	njured List		
11/25 SF	-	-	-	-	-	-	11/25 SF			Reserve/I	njured List		
12/1 NYG			Not Wit	h Team		•	12/1 NYG			Reserve/I	njured List		
12/8 KC			Not Wit	h Team			12/8 KC			Reserve/I	njured List		
12/15 @ATL			Not Wit	th Team			12/15 @ATL			Reserve/I	njured List		
12/22 DAL			Not Wit	h Team			12/22 DAL			Reserve/I	njured List		
12/29 @NYG			Not Wit	th Team			12/29 @NYG			Reserve/I	njured List		
TOTALS	1	0	0.0	0	0	0	TOTALS	7	36	5.1	1	11	0

13 Nick Williams

	NO.	YDS	AVG.	FC	LG	TD								
9/9 PHI			Practice	e Squad										
9/15 @GB			Practic	e Squad										
9/22 DET			Practic	e Squad										
9/29 @OAK			Practice	e Squad										
10/13 @DAL			Practic	e Squad										
10/20 CHI			Practice	e Squad										
10/27 @DEN			Practic	e Squad										
11/3 SD		Practice Squad												
11/7 @MIN			Practic	e Squad										
11/17 @PHI	1	0	0.0	1	0	0								
11/25 SF			Did N	ot Play										
12/1 NYG	-	-	-	-	-	-								
12/8 KC			Did N	ot Play										
12/15 @ATL	-	-	-	-	-	-								
12/22 DAL	-	-	-	-	-	-								
12/29 @NYG	-	-	-	-	-	-								
TOTALS	1	0	0.0	1	0	0								

												k	ack	ING												
												2 K	Kai Fo	rbatl	h											
				Uı	nder	20	2	0-29	Yds	30)-39	Yds	40)-49 Y	/ds	5	0+ Y	ds		Tota	l	OPPO	NENTS	KICKO	FF RET	TURNS
	XP	-	XPA	FG	-	FGA	FG	-	FGA	FG	-	FGA	FG	-	FGA	FG	-	FGA	FG	-	FGA	NO.	YDS	AVG.	TB	TD
9/9 PHI	3	-	3	0	-	0	0	-	0	0	-	0	0	-	1	0	-	0	0	-	1	2	37	18.5	3	0
9/15 @GB				•			•						•	In	active	•			•			_				
9/22 DET														In	active	e										
9/29 @OAK														In	active	e										
10/13 @DAL	1	-	1	0	-	0	1	-	1	2	-	2	0	-	1	0	-	0	3	-	4	2	113	56.5	2	0
10/20 CHI	6	-	6	0	-	0	0	-	0	1	-	1	0	-	0	0	-	0	1	-	1	7	105	15.0	1	0
10/27 @DEN	3	-	3	0	-	0	0	-	0	0	-	0	0	-	0	0	-	0	0	-	0	1	30	30.0	3	0
11/3 SD	3	-	3	0	-	0	0	-	1	0	-	0	1	-	1	0	-	1	1	-	3	5	114	22.8	0	0
11/7 @MIN	3	-	3	0	-	0	1	-	1	0	-	0	1	-	1	0	-	0	2	-	2	6	98	16.3	0	0
11/17 @PHI	0	-	0	0	-	0	0	-	0	0	-	0	0	-	0	0	-	0	0	-	0	2	23	11.5	1	0
11/25 SF	0	-	0	0	-	0	0	-	0	2	-	2	0	-	0	0	-	0	2	-	2	2	53	26.5	0	0
12/1 NYG	2	-	2	0	-	0	0	-	0	1	-	1	0	-	0	0	-	0	1	-	1	4	69	17.3	0	0
12/8 KC	1	-	1	0	-	0	0	-	0	0	-	0	0	-	0	1	-	1	1	-	1	2	123	61.5	0	1
12/15 @ATL	2	-	2	0	-	0	0	-	0	2	-	2	0	-	0	0	-	0	2	-	2	4	78	19.5	1	0
12/22 DAL	2	-	2	0	-	0	1	-	1	1	-	1	1	-	1	0	-	0	3	-	3	3	51	17.0	3	0
12/20 @NVG	0	_	0	0	_	0	0		0	1	_	1	1	_	1	0	_	0	2	_	2	3	66	22.0	0	0

1 John	Potter
--------	--------

66.7%

6

2 18

50.0%

22

81.8%

43

960

22.3

14

1

10 4

100.0%

TOTALS

26

100%

26 0

3

75.0%

0

0.0%

4 10

				Un	ıder	20	20)-29	Yds	30	-39	Yds	40	-49 Y	/ds	50	0+ Y	ds	· ·	Tota	ıl	OPPO	NENTS	KICKO	FF RET	URNS
	XP	-	XPA	FG	-	FGA	FG	-	FGA	FG	-	FGA	FG	-	FGA	FG	-	FGA	FG	-	FGA	NO.	YDS	AVG.	TB	TD
9/9 PHI													N	Vot W	/ith T	eam										
9/15 @GB	2	-	2	0	-	0	0	-	0	0	-	0	0	-	0	0	-	1	0	-	1	2	24	12.0	2	0
9/22 DET	2	-	2	0	-	0	1	-	1	0	-	0	1	-	1	0	-	0	2	-	2	1	15	15.0	3	0
9/29 @OAK	3	-	3	0	-	0	1	-	1	0	-	0	0	-	0	0	-	0	1	-	1	2	49	24.5	3	0
10/13 @DAL													N	Vot W	/ith T	eam										
10/20 CHI													N	Not W	ith T	eam										
10/27 @DEN													N	Not W	/ith T	eam										
11/3 SD													N	Not W	/ith T	eam										
11/7 @MIN													N	Vot W	/ith T	eam										
11/17 @PHI													N	Not W	ith T	eam										
11/25 SF													N	Not W	/ith T	eam										
12/1 NYG													N	Not W	ith T	eam										
12/8 KC													N	Vot W	ith T	eam										
12/15 @ATL													N	Not W	ith T	eam										
12/22 DAL													N	Not W	/ith T	eam										
12/29 @NYG													N	Not W	/ith T	eam										
TOTALS	7	-	7	0	-	0	2	-	2	0	-	0	1	-	1	0	-	1	3	-	4	5	88	17.6	8	0
	1	100%	6	(0.0%	Ď	10	0.00	%		0.0%)	10	00.09	6	(0.0%)	7	75.09	%					

PUNTING

6 Say Rocca

						6 Sav Ro	occa						
				GROSS	NET					OPPONEN	NTS PUNT I	RETURNS	
	NO.	YDS	LG	AVG.	AVG.	TB	IN 20	BLK	NO.	YDS	AVG.	FC	TD
9/9 PHI	3	126	47	42.0	42.0	0	1	0	0	0	0.0	1	0
9/15 @GB	5	184	48	36.8	34.6	0	3	0	1	11	11.0	2	0
9/22 DET	5	231	63	46.2	44.4	0	3	0	2	9	4.5	2	0
9/29 @OAK	7	280	51	40.0	32.0	0	2	1	3	24	8.0	3	0
10/13 @DAL	3	141	59	47.0	10.7	0	0	0	2	109	54.5	0	1
10/20 CHI	5	218	53	43.6	26.6	0	0	0	3	85	28.3	1	1
10/27 @DEN	7	274	60	39.1	37.7	0	4	0	1	10	10.0	1	0
11/3 SD	3	123	46	41.0	41.0	0	1	0	0	0	0.0	1	0
11/7 @MIN	3	135	56	45.0	33.7	0	0	0	2	34	17.0	0	0
11/17 @PHI	6	223	47	37.2	36.2	0	2	0	2	6	3.0	2	0
11/25 SF	7	315	51	45.0	34.7	0	0	0	5	72	14.4	2	0
12/1 NYG	7	285	53	40.7	37.6	0	3	0	3	22	7.3	1	0
12/8 KC	8	338	58	42.3	20.1	0	2	0	7	177	25.3	0	1
12/15 @ATL	3	158	58	52.7	44.3	0	0	0	3	25	8.3	0	0
12/22 DAL	3	131	46	43.7	23.0	0	2	0	1	62	62.0	0	0
12/29 @NYG	9	364	53	40.4	39.4	0	3	0	4	9	2.3	2	0
TOTALS	84	3526	63	42.0	33.8	0	26	1	39	655	16.8	18	3

TAKEAWAYS

D	Γ	nc	K)	INIC	

			REDSKINS			
	TAKEAWAY	FORCED BY	REC'D BY/INTERCEPTOR	DOWN-DIST-YD LINE-QT	RT YDS	PTS OFF
9/9 PHI	Fumble	Ryan Kerrigan	DeAngelo Hall	1-4-WAS 4-1	75t	7
9/9 PHI	Fumble	Josh Wilson	Perry Riley Jr.	2-13-PHI 27-4	6	6
9/15 @GB	Fumble	DeAngelo Hall	Touchback	2-5-WAS 10-2	0	0
9/22 DET	Interception	(Matthew Stafford)	DeAngelo Hall	1-10-DET 9-1	17t	7
9/29 @OAK	Interception	(Matt Flynn)	David Amerson	3-5-OAK 43-2	45t	7
9/29 @OAK	Fumble	Ryan Kerrigan	Barry Cofield	2-6-OAK 49-4	0	7
9/29 @OAK	Fumble	Aborted	Josh Wilson	4-1-WAS 17-4	0	0
10/13 @DAL	Interception	(Tony Romo)	Rob Jackson	3-4-WAS 35-2	4	0
10/20 CHI	Interception	(Jay Cutler)	Brian Orakpo	1-10-CHI 21-2	29t	7
10/27 @DEN	Fumble	Ryan Kerrigan	Brian Orakpo	2-12-DEN 29-3	0	7
10/27 @DEN	Interception	(Peyton Manning)	DeAngelo Hall	1-10-DEN 20-3	26t	7
10/27 @DEN	Interception	(Peyton Manning)	Jordan Pugh	1-10-WAS 32-4	16	0
10/27 @DEN	Interception	(Peyton Manning)	DeAngelo Hall	3-10-DEN 39-4	0	0
11/3 SD	Interception	(Phillip Rivers)	E.J. Biggers	2-5-SD 47-2	15	7
11/3 SD	Interception	(Phillip Rivers)	David Amerson	1-10-SD 41-4	0	3
11/7 @MIN	Interception	(Christian Ponder)	Brandon Meriweather	3-14-MIN 34-1	30	3
11/17 @PHI			None			
11/25 SF	Fumble	DeAngelo Hall (Vernon Davis)	Brandon Meriweather	3-9-SF 36-3	0	0
12/1 NYG	Interception	(Eli Manning)	Brandon Meriweather	3-2-NYG 23-3	32	3
12/8 KC	Interception	(Chase Daniel)	Perry Riley Jr.	3-7-KC 29-4	0	0
12/15 @ATL	Fumble	Ryan Kerrigan (Matt Ryan)	Brian Orakpo	1-10-ATL 37-2	0	0
12/15 @ATL	Interception	(Matt Ryan)	Jose Gumbs	1-10-ATL 10-2	2	3
12/22 DAL	Fumble	Josh Wilson (Tyler Clutts)	Josh Wilson	2-8-DAL 24-3	0	7
12/22 DAL	Interception	(Tony Romo)	DeAngelo Hall	1-10-DAL 41-3	6	7
12/29 @NYG	Fumble	Brandon Meriweather (Andre Brown)	Josh Wilson	2-10-NYG 20-2	1	3
12/29 @NYG	Interception	(Eli Manning)	Josh Wilson	2-10-NYG 44-2	0	3
12/29 @NYG	Interception	(Curtis Painter)	Reed Doughty	2-10-WAS 16-3	25	0

OPPONENTS

	TAKEAWAY	FORCED BY (REDSKIN)	REC'D BY/INTERCEPTOR	DOWN-DIST-YD LINE-QT	RT YDS	PTS OFF
9/9 PHI	Fumble	Trent Cole (Alfred Morris)	Mychal Kendricks	1-10-WAS 20-1	0	7
9/9 PHI	Interception	(Robert Griffin III)	Brandon Boykin	3-9-WAS 21-1	0	0
9/9 PHI	Interception	(Robert Griffin III)	Cary Williams	3-11-WAS 19-3	1	7
9/15 @GB	Interception	(Robert Griffin III)	Mike Neal	4-5-GB 29-2	5	0
9/22 DET	Interception	(Robert Griffin III)	Chris Houston	1-10-DET 19-2	4	0
9/22 DET	Fumble	Aborted (Robert Griffin III)	Glover Quinn	1-10-50-4	0	3
9/29 @OAK	Fumble	Nick Roach (Logan Paulsen)	Kevin Burnett	3-9-WAS 12-3	3	0
10/13 @DAL	Fumble	Kyle Wilber (Robert Griffin III)	Kyle Wilber	2-19-WAS 11-4	1	7
10/13 @DAL	Interception	(Robert Griffin III)	Orlando Scandrick	2-7-DAL 23-4	0	0
10/20 CHI	Interception	(Robert Griffin III)	Charles Tillman	1-10-WAS 20-1	28	7
10/27 @DEN	Fumble	Von Miller (Robert Griffin III)	Derek Wolfe	1-10-WAS 34-4	1	3
10/27 @DEN	Interception	(Robert Griffin III)	Chris Harris	2-14-WAS 18-4	1	7
10/27 @DEN	Interception	(Robert Griffin III)	Rahim Moore	1-10-WAS 44-4	18	0
10/27 @DEN	Interception	(Kirk Cousins)	Dominique Rogers-Cromartie	1-10-DEN 25-4	75t	7
10/27 @DEN	Interception	(Kirk Cousins)	Shaun Phillips	1-10-WAS 30-4	3	0
11/3 SD	Interception	Lawrence Guy (Robert Griffin III)	Sean Lissemore	1-10-WAS 1-2	0t	7
11/7 @MIN			None			
11/17 @PHI	Fumble	Connor Barwin (Robert Griffin III)	Fletcher Cox	2-5-PHI 5-2	3	3
11/17 @PHI	Interception	(Robert Griffin III)	Brandon Boykin	3-1-PHI 18-4	0	0
11/25 SF	Interception	(Robert Griffin III)	Donte Whitner	1-10-WAS 49-1	7	3
12/1 NYG	Fumble	Will Hill (Pierre Garçon)	Will Hill	4-1-WAS 45-4	8	0
12/8 KC	Interception	(Robert Griffin III)	Derrick Johnson	1-10-KC 40-1	41	7
12/8 KC	Fumble	James-Michael Johnson (Logan Paulsen)	Ron Parker	3-10-KC 35-4	20	0
12/15 @ATL	Fumble	Osi Umenyiora (Kirk Cousins)	Jonathan Babineaux	3-10-WAS 44-1	0	7
12/15 @ATL	Muffed Punt	(Santana Moss)	Robert McClain	4-13-ATL 38-2	0	3
12/15 @ATL	Fumble	(Alfred Morris)	Malliciah Goodman	1-10-ATL 18-2	14	0
12/15 @ATL	Fumble	Robert McClain (Santana Moss)	William Moore	1-10-ATL 27-2	0	0
12/15 @ATL	Interception	(Kirk Cousins)	William Moore	1-10-WAS 1-3	14	7
12/15 @ATL	Fumble	Stephen Nicholas (Alfred Morris)	Jonathan Babineaux	2-6-ATL 13-4	8	0
12/15 @ATL	Interception	(Kirk Cousins)	Desmond Trufant	1-10-WAS 18	0	3
12/22 DAL	Interception	(Kirk Cousins)	Jeff Heath	3-10-DAL 28-2	0	0
12/29 @NYG	Fumble	(Alfred Morris)	Keith Rivers	1-10-WAS 14-3	0	0
12/29 @NYG	Fumble	Justin Tuck (Kirk Cousins)	Linval Joseph	2-8-NYG 13-3	0	0
12/29 @NYG	Interception	(Kirk Cousins)	Trumaine McBride	3-5-NYG 34-3	17	0
12/29 @NYG	Interception	(Kirk Cousins)	Trumaine McBride	1-10-WAS 49-4	0	0

SCORING DRIVES

REDSKINS

	OBTAINED	SCORING PLAY	PLAYS	YDS	DRIVE TIME	WAS-OPP	QT	REMAINING
9/9 PHI	Punt	Alfred Morris 5-yd. run	8	66	3:30	14-33	3	0:06
9/9 PHI	Fumble	Leonard Hankerson 10-yd. pass from Robert Griffin III	4	29	1:22	20-33	4	12:24
9/9 PHI	Punt	Leonard Hankerson 24-yd. pass from Robert Griffin III	9	89	2:28	27-33	4	1:14
9/15 @ GB	Kickoff	Pierre Garçon 6-yd. pass from Robert Griffin III	8	83	4:01	7-31	3	4:15
9/15 @GB	Kickoff	Jordan Reed 3-yd. pass from Robert Griffin III	12	80	6:39	14-38	4	11:02
9/15 @GB	Punt	Santana Moss 9-yd. pass from Robert Griffin III	6	45	1:38	20-38	4	7:36
9/22 DET	Punt	Alfred Morris 30-yd. run	7	72	3:24	14-14	2	3:29
9/22 DET	Kickoff	John Potter 43-yd. field goal	6	35	2:49	17-17	3	12:11
9/22 DET	Kickoff	John Potter 21-yd. field goal	13	72	2:16	20-27	4	1:40
9/29 @OAK	Kickoff	John Potter 25-yd. field goal	11	73	3:45	3-14	2	14:21
9/29 @OAK	Missed FG	Pierre Garçon 5-yd. pass from Robert Griffin III	8	58	3:53	17-14	3	2:58
9/29 @OAK	Fumble	Roy Helu, Jr. 14-yd. run	2	42	0:55	24-14	4	6:59
10/13 @DAL	Kickoff	Kai Forbath 20-yd. field goal	13	78	7:14	3-7	1	1:38
10/13 @DAL	Kickoff	Kai Forbath 32-yd. field goal	11	68	2:26	6-14	2	0:00
10/13 @DAL	Kickoff	Kai Forbath 33-yd. field goal	10	65	4:57	9-14	3	10:03
10/13 @DAL	Punt	Alfred Morris 45-yd. run	3	71	0:37	16-21	3	3:43
10/20 CHI	Kickoff	Kai Forbath 38-yd. field goal	7	60	3:32	3-0	1	11:28
10/20 CHI	Kickoff	Roy Helu, Jr. 14-yd. run	13	80	7:18	10-10	2	13:44
10/20 CHI	Kickoff	Jordan Reed 3-yd. pass from Robert Griffin III	11	74	5:25	24-17	2	0:27
10/20 CHI	Kickoff	Roy Helu, Jr. 3-yd. run	8	83	3:15	31-24	3	3:19
10/20 CHI	Kickoff	Aldrick Robinson 45-yd. pass from Robert Griffin III	5	80	1:49	38-31	4	10:55
10/20 CHI	Kickoff	Roy Helu, Jr. 3-yd. run	12	80	3:12	45-41	4	0:45
10/27 @DEN	Punt	Leonard Hankerson 7-yd. pass from Robert Griffin III	16	95	7:03	7-7	2	0:19
10/27 @DEN	Fumble	Alfred Morris 1-yd. run	3	19	1:22	14-7	3	11:34
11/3 SD	Interception	Alfred Morris 5-yd. run	4	67	1:55	7-7	2	5:25
11/3 SD	Kickoff	Darrel Young 1-yd. run	9	74	5:17	14-14	3	9:43
11/3 SD	Punt	Darrel Young 1-yd. run	11	79	7:45	21-14	4	14:17
11/3 SD	Interception	Kai Forbath 47-yd. field goal	7	22	3:26	24-14	4	6:59
11/3 SD	Kickoff	Darrel Young 4-yd. run	10	78	6:01	30-24	ОТ	8:59
11/7 @MIN	Interception	Kai Forbath 20-yd. field goal	11	50	4:53	3-0	1	8:16
11/7 @MIN	Kickoff	Pierre Garçon 8-yd. pass from Robert Griffin III	7	78	3:53	10-7	1	1:17
11/7 @MIN	Kickoff	Jordan Reed 11-yd. pass from Robert Griffin III	13	80	7:57	17-14	2	5:02
11/7 @MIN	Punt	Logan Paulsen 1-yd. pass from Robert Griffin III	11	77	3:57	24-14	2	0:10
11/7 @MIN	Kickoff	Kai Forbath 40-yd. field goal	12	59	5:38	27-14	3	9:22
11/17 @PHI	Downs	Darrel Young 62-yd. pass from Robert Griffin III	1	62	0:12	8-24	4	12:56
11/17 @PHI	Punt	Aldrick Robinson 41-yd. pass from Robert Griffin III	7	85	2:40	16-24	4	5:57
11/25 SF	Kickoff	Kai Forbath 36-yd. field goal	13	63	5:26	3-10	2	6:43
11/25 SF	Punt	Kai Forbath 35-yd. field goal	11	62	4:55	6-10	2	0:00
12/1 NYG	Kickoff	Alfred Morris 1-yd. run	14	73	7:06	7-0	1	7:54
12/1 NYG	Punt	Logan Paulsen 19-yd. pass from Robert Griffin III	8	59	4:02	14-0	2	11:45
12/1 NYG	Interception	Kai Forbath 33-yd. field goal	4	-3	0:38	17-14	3	4:25
12/8 KC	Punt	Logan Paulsen 7-yd. pass from Robert Griffin III	7	80	2:42	7-31	2	1:07
12/ 8 KC	Kickoff	Kai Forbath 50-yd. field goal	7	20	0:53	10-38	2	0:00
12/15 @ATL	Kickoff	Fred Davis 23-yd. pass from Kirk Cousins	6	80	3:04	7-14	1	0:48
12/15 @ATL	Punt	Pierre Garçon 53-yd. pass from Kirk Cousins	4	59	1:26	14-17	2	6:35
12/15 @ATL	Punt	Kai Forbath 33-yd. field goal	10	53	3:47	17-17	2	0:49
12/15 @ ATL	Interception	Kai Forbath 37-yd. field goal	5	19	0:35	20-17	2	0:00
12/15 @ATL	Kickoff	Santana Moss 3-yd. pass from Kirk Cousins	13	80	3:07	26-27	4	0:18
12/22 DAL	Punt	Kai Forbath 36-yd. field goal	7	19	3:53	3-7	1	4:15
12/22 DAL	Punt	Kai Forbath 22-yd. field goal	10	75	7:15	6-7	2	7:36
12/22 DAL	Fumble	Pierre Garçon 8-yd. pass from Kirk Cousins	7	33	4:20	13-14	3	9:09
12/22 DAL	Interception	Alfred Morris 4-yd. run	7	47	3:13	20-14	3	3:41
12/22 DAL	Punt	Kai Forbath 47-yd. field goal	7	23	2:55	23-14	4	14:56
12/29 @NYG	Fumble	Kai Forbath 31-yd. field goal	4	5	1:30	3-0	2	8:16
12/29 @NYG	Interception	Kai Forbath 49-yd. field goal	5	23	0:44	6-10	2	0:04

		OPPONENTS						
	OBTAINED	SCORING PLAY	PLAYS	YDS	DRIVE TIME	WAS-OPP	QT	REMAINING
9/9 PHI	Kickoff	Alex Henery 48 yd. field goal	10	70	3:06	7-3	1	11:54
9/9 PHI	Fumble	DeSean Jackson 25-yd. pass from Michael Vick	1	25	0:08	7-10	1	8:59
9/9 PHI	Punt	Brent Celek 28-yd. pass from Michael Vick	5	62	2:07	7-19	2	6:10
9/9 PHI	Punt	Michael Vick 3-yd. run	9	44	3:13	7-26	2	0:58
9/9 PHI	Interception	LeSean McCoy 34-yd. run	2	30	0:34	7-33	3	13:26
9/15 @GB	Kickoff	Mason Crosby 28-yd. field goal	14	70	6:58	0-3	1	8:02
9/15 @GB	Punt	Randall Cobb 35-yd. pass from Aaron Rodgers	4	42	0:41	0-10	1	2:27
9/15 @GB	Punt	Jordy Nelson 14-yd. pass from Aaron Rodgers	8	75	3:13	0-17	2	11:40
9/15 @GB	Punt	Jermichael Finley 3-yd. pass from Aaron Rodgers	6	90	2:57	0-24	2	7:07
9/15 @GB	Missed FG	Jordy Nelson 15-yd. pass from Aaron Rodgers	4	60	1:53	0-31	3	8:16
9/15 @GB 9/22 DET	Kickoff Kickoff	James Starks 32-yd. run Joique Bell 12-yd. run	4 8	80 85	1:34 4:09	7-38 7-7	1	2:41 5:14
9/22 DET 9/22 DET	Punt	Joseph Fauria 5-yd. pass from Matthew Stafford	10	92	3:52	7-14	2	14:47
9/22 DET 9/22 DET	Kickoff	David Akers 32-yd. field goal	9	66	2:45	14-17	2	0:44
9/22 DET	Fumble	David Akers 28-yd. field goal	6	65	1:30	17-20	4	11:08
9/22 DET	Punt	Calvin Johnson 11-yd. pass from Matthew Stafford	9	71	4:19	17-27	4	3:56
9/29 @OAK	Punt	Mychal Rivera 18-yd. pass from Matt Flynn	10	81	5:21	0-14	1	3:06
10/13 @DAL	Kickoff	DeMarco Murray 4-yd. run	10	80	6:08	0-7	1	8:52
10/13 @DAL	Kickoff	Terrance Williams 15-yd. pass from Tony Romo	2	15	1:00	9-21	3	9:03
10/13 @DAL	Missed FG	Dan Bailey 30-yd. field goal	9	49	4:06	16-24	4	10:36
10/13 @DAL	Fumble	Joseph Randle 1-yd. run	2	3	0:47	16-31	4	8:49
10/20 CHI	Punt	Robbie Gould 47-yd. field goal	5	18	1:27	3-3	1	7:03
10/20 CHI	Interception	Matt Forte 2-yd. run	2	10	0:49	3-10	1	6:02
10/20 CHI	Punt	Matt Forte 50-yd. run	3	80	1:32	24-24	3	6:34
10/20 CHI	Kickoff	Matt Forte 6-yd. run	9	89	5:35	31-31	4	12:44
10/20 CHI	Kickoff	Robbie Gould 49-yd. field goal	6	34	2:16	38-34	4	8:39
10/20 CHI	Punt	Martellus Bennett 7-yd. pass from Josh McCown	4	67	2:30	38-41	4	3:57
10/27 @DEN	Punt	Wes Welker 6-yd. pass from Peyton Manning	9	77	3:40	0-7	1	10:02
10/27 @DEN	Kickoff	Montee Ball 4-yd. run	11	75	3:37	21-14	3	7:48
10/27 @DEN 10/27 @DEN	Punt Punt	Joel Dreessen 1-yd. pass from Peyton Manning	16 1	83 35	4:59 0:10	21-21 21-28	4	14:56 14:19
10/27 @DEN 10/27 @DEN	Funt Fumble	Knowshon Moreno 35-yd. pass from Peyton Manning Matt Prater 19-yd. field goal	5	23	2:01	21-28	4	11:14
10/27 @DEN 10/27 @DEN	Interception	Demaryius Thomas 35-yd. pass from Peyton Manning	2	25	0:34	21-31	4	6:35
11/3 SD	Kickoff	Eddie Royal 15-yd. pass from Phillip Rivers	11	85	4:43	7-14	2	0:42
11/3 SD	Kickoff	Keenan Allen 16-yd. pass from Phillip Rivers	8	77	2:49	24-21	4	4:10
11/3 SD	Punt	Nick Novak 19-yd. field goal	14	91	2:07	24-24	4	0:03
11/7 @MIN	Kickoff	Adrian Peterson 18-yd. run	6	65	3:06	3-7	1	5:10
11/7 @MIN	Kickoff	Cordarrelle Patterson 2-yd. pass from Christian Ponder	8	73	3:18	10-14	2	12:59
11/7 @MIN	Kickoff	John Carlson 28-yd. pass from Christian Ponder	9	74	4:50	27-21	3	4:32
11/7 @MIN	Punt	Adrian Peterson 1-yd. run	5	41	2:00	27-28	3	0:57
11/7 @MIN	Punt	Blair Walsh 39-yd. field goal	7	30	2:38	27-31	4	9:54
11/7 @MIN	Punt	Blair Walsh 40-yd. field goal	10	40	4:47	27-34	4	3:36
11/17 @PHI	Punt	Nick Foles 4-yd. run	4	68	1:16	0-7	1	2:48
11/17 @PHI	Punt	LeSean McCoy 1-yd. run	6	69	1:48	0-14	2	14:31
11/17 @PHI	Fumble	Alex Henery 24-yd. field goal	8	83	3:53	0-17	2	3:51
11/17 @PHI	Kickoff	LeSean McCoy 1-yd. run Anguan Boldin 19-yd. pass from Colin Kaepernick	13	80	5:19	0-24 0-7	3	9:41
11/25 SF	Punt	1 7 1 1	7 5	62 47	3:19		1	2:54
11/25 SF 11/25 SF	Interception Downs	Phil Dawson 24-yd. field goal Anquan Boldin 6-yd. pass from Colin Kaepernick	6	60	2:51 2:41	0-10 6-17	2	12:09 9:25
11/25 SF 11/25 SF	Punt	Vernon Davis 1-yd. pass from Colin Kaepernick	5	39	2:30	6-24	3	1:05
11/25 SF	Punt	Phil Dawson 49-yd. field goal	11	24	5:47	6-27	4	9:01
12/1 NYG	Kickoff	Andre Brown 23-yd. run	6	74	2:59	14-7	2	8:46
12/1 NYG	Punt	Brandon Myers 22-yd. pass from Eli Manning	9	81	2:59	14-14	2	0:35
12/1 NYG	Punt	Andre Brown 1-yd. run	4	46	1:28	17-21	4	14:26
12/1 NYG	Punt	Josh Brown 39-yd. field goal	8	40	3:57	17-24	4	2:32
12/8 KC	Kickoff	Ryan Succop 33-yd. field goal	8	52	3:30	0-3	1	11:30
12/8 KC	Punt	Jamaal Charles 2-yd. run	5	13	2:54	0-10	1	5:52
12/8 KC	Interception	Dwayne Bowe 21-yd. pass from Alex Smith	3	24	1:29	0-17	1	1:02
12/8 KC	Punt	Jamaal Charles 5-yd. pass from Alex Smith	5	41	2:25	0-24	2	11:27
12/8 KC	Kickoff	Quintin Demps 95-yd. kickoff return	0	0	0:14	7-38	2	0:53
12/8 KC	Punt	Knile Davis 17-yd. run	6	80	3:16	10-45	4	13:37
12/15 @ATL	Kickoff	Steven Jackson 3-yd. run	14	83	6:46	0-7	1	8:14
12/15 @ATL	Fumble	Tony Gonzalez 13-yd. pass from Matt Ryan	3	36	1:17	0-14	1	3:52
12/15 @ATL	Muffed Punt	Matt Bryant 20-yd. field goal	5	12	1:59	7-17	2	10:39
12/15 @ATL	Interception	Steven Jackson 2-yd. run	1	2	0:03	20-24	3	8:13
12/15 @ATL	Interception	Matt Bryant 51-yd. field goal	4	6	2:13	20-27	4	3:25
12/22 DAL	Punt	DeMarco Murray 3-yd. run	2	3	0:11	0-7	1	12:49
12/22 DAL	Kickoff	Dez Bryant 14-yd. pass from Tony Romo	6	93	2:59	6-14	2	4:37
12/22 DAL	Kickoff Dunt	Dan Bailey 25-yd field goal	15	73	8:47	23-17	4	6:09
12/22 DAL	Punt	DeMarco Murray 10-yd. pass from Tony Romo Jerrel Jernigan 24-yd. pass from Eli Manning	9	87	2:31 2:55	23-24 3-7	2	1:08 5:21
12/29 @NYG 12/29 @NYG	Kickoff Punt		6 7	75 30		3-7 3-10		
12/29 @NYG 12/29 @NYG	Punt Punt	Josh Brown 34-yd. field goal Jerrel Jernigan 49-yd. run	1	49	2:00 0:02	5-10 6-17	2	1:38 0:00
12/29 @N I G 12/29 @NYG	Punt Downs	Josh Brown 38-yd. field goal	11	33	7:06	6-17	4	4:53
12/2/ @1110	DOMIN .	Posti Brown 30-yu. noid godi	11	رر	7.00	U-2U	+	در.+

DRIVE RESULTS REDSKINS FIELD GOAL **PUNTS** LOST DRIVE DRIVE ENDS Total TD FG Blk Downs Fumble Int. Safety Half/Game Scoring % 1st Drive 9/9 PHI 23.1% 1/0 Fumble 9/15 @GB 1/0 27.3% Punt 9/22 DET 1/1 25.0% Punt 9/29 @OAK 0/0 23.1% Punt 10/13 @DAL 0/1 33.3% Field Goal 10/20 CHI 0/0 50.0% Field Goal 10/27 @DEN 0/0 14.3% Punt 11/3 SD 1/0 41.7% Missed FG 11/7 @MIN 0/0 55.6% Field Goal 11/17 @PHI 1/0 16.7% Punt 11/25 SF 16.7% 0/0 Punt 12/1 NYG 25.0% 1/0 Touchdown 12/8 KC 0/0 14.3% Punt 12/15 @ATL 0/0 35.7% Fumble 12/22 DAL 0/0 50.0% Punt 12/29 @NYG 0/0 11.8% Punt

6/2

27.6%

TOTALS

		OFFORENTS													
				FIELD	GOAL	PU	NTS	I	OST DRIVI	E		DRIVE ENDS			
	Total	TD	FG	Missed	Blk	No.	Blk	Downs	Fumble	Int.	Safety	Half/Game	Pts.	Scoring %	1st Drive
9/9 PHI	14	4	1	0	0	6	0	0	2	0	0	0/1	31	35.7%	Fumble
9/15 @GB	11	5	1	0	0	3	0	0	1	0	0	0/1	38	54.5%	Field Goal
9/22 DET	12	3	2	0	0	6	0	0	0	1	0	0/0	27	41.7%	Punt
9/29 @OAK	14	1	0	1	0	7	0	0	2	1	0	1/1	7	7.1%	Punt
10/13 @DAL	10	3	1	0	0	5	0	0	0	1	0	0/0	24	40.0%	Touchdown
10/20 CHI	13	4	2	1	0	3	0	0	0	1	0	1/1	34	46.2%	Punt
10/27 @DEN	15	5	1	0	0	3	0	0	1	3	0	1/1	38	40.0%	Touchdown
11/3 SD	9	2	1	0	0	4	0	0	0	2	0	0/0	17	33.3%	Punt
11/7 @MIN	10	4	2	0	0	1	0	0	0	1	0	1/1	34	60.0%	Interception
11/17 @PHI	12	3	1	0	0	6	0	1	0	0	0	0/1	24	33.3%	Punt
11/25 SF	12	3	2	0	0	4	0	1	1	0	0	0/1	27	41.7%	Punt
12/1 NYG	12	3	1	0	0	6	0	0	0	1	0	0/1	24	33.3%	Punt
12/8 KC	13	5	1	1	0	3	0	1	0	1	0	0/1	38	46.2%	Field Goal
12/15 @ATL	15	3	2	0	0	6	0	1	1	1	0	0/1	27	33.3%	Touchdown
12/22 DAL	11	3	1	0	0	3	0	0	1	1	0	1/1	24	36.4%	Touchdown
12/29 @NYG	18	2	2	1	0	8	0	0	1	2	0	1/1	20	22.2%	Punt
TOTALS	201	53	21	4	0	74	0	4	10	16	0	6/13	434	36.8%	

				OPENIN	G DRIVES				
		REDS	KINS		_		OPPO	NENTS	
	PLAYS	YDS	TIME	RESULTS		PLAYS	YDS	TIME	RESULTS
9/9 PHI	1	3	0:08	Fumble	9/9 PHI	10	70	3:06	Fumble
9/15 @GB	4	20	1:56	Punt	9/15 @GB	14	75	6:58	Field Goal
9/22 DET	7	29	3:08	Punt	9/22 DET	6	27	2:21	Punt
9/29 @OAK	3	2	1:30	Punt	9/29 @OAK	4	16	1:55	Punt
10/13 @DAL	13	78	7:14	Field Goal	10/13 @DAL	10	80	6:08	Touchdown
10/20 CHI	7	60	3:32	Field Goal	10/20 CHI	3	8	1:54	Punt
10/27 @DEN	3	5	1:18	Punt	10/27 @DEN	9	77	3:40	Touchdown
11/3 SD	16	92	9:03	Missed FG	11/3 SD	5	28	3:29	Punt
11/7 @MIN	11	50	4:53	Field Goal	11/7 @MIN	4	6	1:51	Interception
11/17 @PHI	6	42	3:09	Punt	11/17 @PHI	6	32	1:28	Punt
11/25 SF	3	4	1:01	Punt	11/25 SF	5	14	2:40	Punt
12/1 NYG	14	72	7:06	Touchdown	12/1 NYG	3	1	2:01	Punt
12/8 KC	6	16	2:44	Punt	12/8 KC	8	52	3:30	Field Goal
12/15 @ATL	7	16	3:05	Fumble	12/15 @ATL	14	83	6:46	Touchdown
12/22 DAL	3	-4	2:00	Punt	12/22 DAL	2	3	0:11	Touchdown
12/29 @NYG	5	26	2:36	Punt	12/29 @NYG	3	1	1:02	Punt

				IN THE REI	ZONE				
					REDSKINS				
	POSS	TD	FG	MISS/BLK FG	INT	FUM	DOWNS	HALF/GAME	AVG. POINTS
9/9 PHI	3	2	0	1/0	0	0	0	0/0	4.0
9/15 @GB	3	3	0	0/0	0	0	0	0/0	6.0
9/22 DET	2	0	1	0/0	1	0	0	0/0	1.5
9/29 @OAK	3	2	1	0/0	0	0	0	0/0	5.0
10/13 @DAL	3	0	3	0/0	0	0	0	0/0	3.0
10/20 CHI	5	4	1	0/0	0	0	0	0/0	5.4
10/27 @DEN	2	2	0	0/0	0	0	0	0/0	6.0
11/3 SD	5	4	0	0/1	0	0	0	0/0	4.8
11/7 @MIN	5	3	1	0/0	0	0	1	0/0	4.2
11/17 @PHI	2	0	0	0/0	1	1	0	0/0	0.0
11/25 SF	2	0	2	0/0	0	0	0	0/0	3.0
12/1 NYG	3	2	1	0/0	0	0	0	0/0	5.0
12/8 KC	1	1	0	0/0	0	0	0	0/0	6.0
12/15 @ATL	5	1	2	0/0	0	2	0	0/0	2.4
12/22 DAL	4	2	2	0/0	0	0	0	0/0	4.5
12/29 @NYG	2	0	1	0/0	0	1	0	0/0	1.5
TOTALS	50	26	15	1/1	2	4	1	0/0	4.0

				C	PPONENTS				
	POSS	TD	FG	MISS/BLK FG	INT	FUM	DOWNS	HALF/GAME	AVG. POINTS
9/9 PHI	2	1	0	0/0	0	1	0	0/0	3.0
9/15 @GB	6	3	1	0/0	0	1	0	0/1	3.5
9/22 DET	5	3	2	0/0	0	0	0	0/0	4.8
9/29 @OAK	2	1	0	0/0	0	0	1	0/0	3.0
10/13 @DAL	4	3	1	0/0	0	0	0	0/0	5.3
10/20 CHI	4	3	0	1/0	0	0	0	0/0	4.5
10/27 @DEN	4	3	1	0/0	0	0	0	0/0	5.3
11/3 SD	3	2	1	0/0	0	0	0	0/0	5.0
11/7 @MIN	3	3	0	0/0	0	0	0	0/0	6.0
11/17 @PHI	4	3	1	0/0	0	0	0	0/0	5.3
11/25 SF	4	3	1	0/0	0	0	0	0/0	5.3
12/1 NYG	1	1	0	0/0	0	0	0	0/0	6.0
12/8 KC	5	3	1	1/0	0	0	0	0/0	4.2
12/15 @ATL	5	3	1	0/0	0	0	1	0/0	4.2
12/22 DAL	5	3	1	0/0	0	0	0	0/1	4.2
12/29 @NYG	3	0	2	0/0	1	0	0	0/0	2.0
TOTALS	60	38	13	2/0	1	2	2	0/3	4.5

													3	RD	DOV	WN	ום ום וכ	CIR	NC	Y														
															R	EDS	KIN	IS																
	3	&	1	3	&	2	3	&	3	3	&	4	3	&	5	3	&	6	3	&	7	3	&	8	3	&	9	3	& 1	10+	CO	NV/	ATT	%
9/9 PHI	1	-	1	1	-	1	0	-	0	0	-	0	0	-	0	0	-	0	0	-	0	0	-	0	0	-	3	0	-	5	2	-	10	20.0%
9/15 @GB	0	-	0	0	-	1	0	-	0	0	-	1	0	-	1	2	-	4	0	-	1	0	-	0	0	-	2	1	-	1	3	-	11	27.3%
9/22 DET	1	-	1	0	-	0	1	-	3	2	-	2	1	-	1	0	-	1	0	-	0	1	-	1	0	-	1	0	-	3	6	-	13	46.2%
9/29 @OAK	0	-	0	0	-	1	2	-	3	0	-	2	0	-	1	0	-	0	1	-	3	1	-	2	0	-	2	1	-	2	5	-	16	31.3%
10/13 @DAL	0	-	0	2	-	2	1	-	1	0	-	0	2	-	2	0	-	0	3	-	4	0	-	0	0	-	2	0	-	5	8	-	16	50.0%
10/20 CHI	1	-	2	0	-	0	1	-	2	1	-	1	1	-	1	1	-	1	1	-	2	1	-	1	0	-	0	0	-	3	7	-	13	53.8%
10/27 @DEN	4	-	5	0	-	0	0	-	0	0	-	0	0	-	2	0	-	1	0	-	2	0	-	0	2	-	2	0	-	2	6	-	14	42.9%
11/3 SD	4	-	4	0	-	0	0	-	1	0	-	1	0	-	1	3	-	3	0	-	0	1	-	3	1	-	1	3	-	3	12	-	17	70.6%
11/7 @MIN	2	-	4	0	-	0	1	-	3	0	-	1	2	-	2	1	-	1	0	-	0	1	-	1	0	-	1	2	-	3	9	-	16	56.3%
11/17 @PHI	2	-	3	1	-	3	0	-	0	2	-	2	1	-	1	0	-	0	0	-	0	0	-	0	0	-	1	2	-	7	8	-	17	47.1%
11/25 SF	1	-	1	0	-	0	1	-	2	0	-	1	0	-	1	0	-	1	0	-	1	0	-	1	1	-	2	1	-	5	4	-	15	26.7%
12/1 NYG	2	-	4	0	-	0	0	-	2	0	-	0	0	-	0	0	-	0	2	-	3	0	-	2	1	-	2	0	-	3	5	-	16	31.3%
12/8 KC	0	-	0	0	-	1	1	-	2	0	-	1	0	-	1	1	-	2	0	-	1	0	-	0	0	-	1	1	-	6	3	-	15	20.0%
12/15 @ATL	0	-	0	0	-	0	1	-	2	1	-	1	0	-	1	2	-	2	0	-	0	0	-	0	0	-	0	1	-	4	5	-	10	50.0%
12/22 DAL	2	-	2	1	-	1	1	-	1	0	-	0	0	-	0	0	-	2	0	-	0	1	-	1	2	-	3	0	-	6	7	-	16	43.8%
12/29 @NYG	0	-	1	1	-	2	0	-	2	0	-	0	0	-	2	0	-	3	0	-	0	1	-	3	1	-	1	2	-	6	5	-	20	25.0%
TOTALS	20	-	28	6	-	12	10	-	24	6	-	13	7	-	17	10	-	21	7	-	17	7	-	15	8	-	24	14	-	64	95	-	235	40.4%
	7	71.49	%	4	50.09	%	4	11.7%	ó	4	16.29	6	4	41.29	%	4	17.69	%	4	11.29	6		46.7%	Ď	3	33.39	6	2	21.9%	ó				
				3R	D &	1-3							3R	D &	4-6								3	RD a	& 7+	-								
		36	-	64		5	6.39	6			23	-	51			45.19	%				36	-	120			3	30.09	6						

O	PΡ	O	N	\mathbf{E}	V	Γ9

	3	&	1	3	&	2	3	&	3	3	&	4	3	&	5	3	&	6	3	&	7	3	&	8	3	&	9	3	&	10+	CO	NV/	ATT	%
9/9 PHI	0	-	0	3	-	3	1	-	1	0	-	1	0	-	0	0	-	2	1	-	2	1	-	1	1	-	1	0	-	4	7	-	15	46.7%
9/15 @GB	1	-	1	1	-	1	0	-	1	0	-	0	0	-	1	0	-	0	0	-	0	0	-	0	1	-	1	1	-	5	4	-	10	40.0%
9/22 DET	0	-	2	0	-	0	0	-	0	0	-	1	1	-	2	1	-	1	0	-	0	1	-	2	0	-	2	1	-	3	4	-	13	30.8%
9/29 @OAK	1	-	3	0	-	2	0	-	0	2	-	3	0	-	1	0	-	2	1	-	2	1	-	2	0	-	0	0	-	2	5	-	17	29.4%
10/13 @DAL	3	-	3	0	-	0	0	-	0	0	-	2	1	-	1	1	-	1	0	-	0	0	-	1	0	-	1	0	-	3	5	-	12	41.7%
10/20 CHI	0	-	0	0	-	0	0	-	1	0	-	1	0	-	2	1	-	1	0	-	1	1	-	1	0	-	1	0	-	0	2	-	8	25.0%
10/27 @DEN	1	-	3	1	-	2	0	-	1	0	-	0	0	-	0	1	-	1	0	-	1	0	-	0	0	-	0	1	-	4	4	-	12	33.3%
11/3 SD	1	-	2	0	-	1	1	-	1	0	-	1	0	-	0	0	-	0	0	-	1	0	-	0	0	-	1	1	-	2	3	-	9	33.3%
11/7 @MIN	1	-	1	0	-	0	0	-	0	1	-	1	0	-	0	1	-	2	1	-	2	0	-	0	1	-	1	1	-	3	6	-	10	60.0%
11/17 @PHI	1	-	2	0	-	0	0	-	1	0	-	1	1	-	1	1	-	2	0	-	0	0	-	0	0	-	0	1	-	6	4	-	13	30.8%
11/25 SF	0	-	0	0	-	0	0	-	1	1	-	2	0	-	2	0	-	0	1	-	1	1	-	2	0	-	2	1	-	4	4	-	14	28.6%
12/1 NYG	2	-	2	0	-	2	0	-	0	1	-	1	0	-	0	0	-	2	0	-	1	0	-	1	0	-	0	1	-	3	4	-	12	33.3%
12/8 KC	1	-	1	0	-	0	0	-	0	0	-	2	0	-	0	1	-	2	0	-	2	0	-	0	0	-	0	0	-	4	2	-	11	18.2%
12/15 @ATL	0	-	0	0	-	1	3	-	4	0	-	2	0	-	0	1	-	2	0	-	1	0	-	0	0	-	1	1	-	3	5	-	14	35.7%
12/22 DAL	1	-	2	0	-	0	0	-	0	2	-	2	0	-	0	0	-	1	0	-	1	0	-	0	1	-	3	0	-	1	4	-	10	40.0%
12/29 @NYG	1	-	1	0	-	1	0	-	0	0	-	0	1	-	1	0	-	1	0	-	1	0	-	2	0	-	1	1	-	6	3	-	14	21.4%
TOTALS	14	-	23	5	-	13	5	-	11	7	-	20	4	-	11	8	-	20	4		16	5	-	12	4		15	10		53	66	-	194	34.0%
	6	50.99	%	3	38.59	%	4	15.5%	ó	3	5.0%	ó	3	6.49	6	4	10.09	6	2	25.09	6	4	41.7%)	2	26.79	6	1	8.99	%				
				3R	D &	1-3							3R	D &	4-6								3	RD &	& 7+									
		24	-	47		- 5	51.19	%			19	-	51		3	37.39	6				23	-	96			2	24.09	6						

GAME-BY-GAME INDIVIDUAL HIGHS

				REDSKINS	•			
		PASSING		RUS	HING	RECE	IVING	TACKLES
	Yards	Attempts	Completions	Yards	Attempts	Yards	Receptions	Total
9/9 PHI	R. Griffin III (329)	R. Griffin III (49)	R. Griffin III (30)	A. Morris (45)	A. Morris (12)	L. Hankerson (80)	P. Garçon (7)	P. Riley, Jr. (15)
9/15 @GB	R. Griffin III (320)	R. Griffin III (40)	R. Griffin III (26)	A. Morris (107)	A. Morris (13)	P. Garçon (143)	P. Garçon (8)	R. Doughty (9)
9/22 DET	R. Griffin III (326)	R. Griffin III (50)	R. Griffin III (32)	A. Morris (73)	A. Morris (15)	S. Moss (77)	P. Garçon (8)	P. Riley, Jr. (10)
9/29 @OAK	R. Griffin III (227)	R. Griffin III (31)	R. Griffin III (18)	A. Morris (71)	A. Morris (16)	P. Garçon (59)	P. Garçon (6)	L. Fletcher (10)
10/13 @DAL	R. Griffin III (246)	R. Griffin III (39)	R. Griffin III (19)	A. Morris (81)	A. Morris (16)	P. Garçon (69)	P. Garçon (6)	L. Fletcher (8)
10/20 CHI	R. Griffin III (298)	R. Griffin III (29)	R. Griffin III (18)	A. Morris (95)	A. Morris (19)	J. Reed (134)	J. Reed (9)	P. Riley, Jr. (7)
10/27 @DEN	R. Griffin III (132)	R. Griffin III (30)	R. Griffin III (15)	A. Morris (93)	A. Morris (17)	J. Reed (90)	J. Reed (8)	P. Riley, Jr. (11)
11/3 SD	R. Griffin III (291)	R. Griffin III (32)	R. Griffin III (23)	A. Morris (121)	A. Morris (25)	P. Garçon (172)	P. Garçon (7)	L. Fletcher (13)
11/7 @MIN	R. Griffin III (281)	R. Griffin III (37)	R. Griffin III (24)	A. Morris (139)	A. Morris (26)	P. Garçon (119)	P. Garçon (7)	D. Hall (11)
11/17 @PHI	R. Griffin III (264)	R. Griffin III (35)	R. Griffin III (17)	A. Morris (93)	A. Morris (22)	P. Garçon (68)	P. Garçon (6)	B. Meriweather (7)
11/25 SF	R. Griffin III (118)	R. Griffin III (26)	R. Griffin III (16)	A. Morris (52)	A. Morris (14)	P. Garçon (48)	P. Garçon (8)	J. Wilson (11)
12/1 NYG	R. Griffin III (207)	R. Griffin III (32)	R. Griffin III (24)	R. Griffin III (88)	R. Griffin III (12)	P. Garçon (61)	P. Garçon (9)	P. Riley Jr. (9)
12/8 KC	R. Griffin III (164)	R. Griffin III (26)	R. Griffin III (12)	A. Morris (31)	A. Morris (12)	A. Robinson (67)	P. Garçon (5)	Multiple (8)
12/15 @ATL	K. Cousins (381)	K. Cousins (45)	K. Cousins (29)	A. Morris (98)	A. Morris (18)	P. Garçon (129)	S. Moss (8)	Multiple (8)
12/22 DAL	K. Cousins (197)	K. Cousins (36)	K. Cousins (21)	A. Morris (88)	A. Morris (24)	P. Garçon (144)	P. Garçon (11)	P. Riley Jr. (8)

OPPONENTS

A. Morris (16)

P. Garçon (56)

A. Morris (62)

12/29 @NYG

K. Cousins (169)

K. Cousins (49)

K. Cousins (19)

P. Garçon (6)

B. Meriweather (8)

		PASSING		RUSI	HING	RECE	IVING	TACKLES
	Yards	Attempts	Completions	Yards	Attempts	Yards	Receptions	Total
9/9 PHI	M. Vick (203)	M. Vick (25)	M. Vick (15)	L. McCoy (184)	L. McCoy (31)	D. Jackson (104)	D. Jackson (7)	M. Kendricks (10)
9/15 @GB	A. Rodgers (480)	A. Rodgers (42)	A. Rodgers (34)	J. Starks (132)	J. Starks (20)	J. Jones (178)	J. Jones (11)	S. Shields (8)
9/22 DET	M. Stafford (385)	M. Stafford (42)	M. Stafford (25)	J. Bell (63)	J. Bell (20)	N. Burleson (116)	C. Johnson (7)	D. Levy (9)
9/29 @OAK	M. Flynn (227)	M. Flynn (32)	M. Flynn (21)	R. Jennings (45)	R. Jennings (15)	R. Jennings (71)	R. Jennings (8)	Multiple (7)
10/13 @DAL	T. Romo (170)	T. Romo (30)	T. Romo (18)	D. Murray (29)	J. Randle (11)	C. Beasley (44)	D. Bryant (5)	S. Lee (10)
10/20 CHI	J. McCown (204)	J. McCown (20)	J. McCown (14)	M. Forte (91)	M. Forte (16)	A. Jeffery (105)	B. Marshall (6)	Multiple (8)
10/27 @DEN	P. Manning (354)	P. Manning (44)	P. Manning (30)	K. Moreno (44)	K. Moreno (14)	K. Moreno (89)	D. Thomas (7)	D. Trevathan (10)
11/3 SD	P. Rivers (341)	P. Rivers (46)	P. Rivers (29)	R. Mathews (34)	Multiple (7)	K. Allen (128)	D. Woodhead (9)	E. Weddle (14)
11/7 @MIN	C. Ponder (174)	C. Ponder (21)	C. Ponder (17)	A. Peterson (75)	A. Peterson (20)	J. Carlson (98)	J. Carlson (7)	Multiple (16)
11/17 @PHI	N. Foles (298)	N. Foles (26)	N. Foles (17)	L. McCoy (77)	L. McCoy (20)	D. Jackson (82)	Multiple (4)	D. Ryans (7)
11/25 SF	C. Kaepernick (235)	C. Kaepernick (24)	C. Kaepernick (15)	F. Gore (31)	F. Gore (13)	A. Boldin (94)	A. Boldin (5)	P. Willis (11)
12/1 NYG	E. Manning (235)	E. Manning (28)	E. Manning (22)	P. Hillis (45)	A. Brown (14)	V. Cruz (80)	V. Cruz (6)	J. Beason (17)
12/8 KC	A. Smith (137)	A. Smith (20)	A. Smith (14)	J. Charles (150)	J. Charles (19)	D. Bowe (70)	Multiple (4)	Multiple (6)
12/15 @ATL	M. Ryan (210)	M. Ryan (38)	M. Ryan (29)	S. Jackson (38)	S. Jackson (15)	T. Gonzalez (62)	T. Gonzalez (6)	Multiple (9)
12/22 DAL	T. Romo (226)	T. Romo (27)	T. Romo (17)	D. Murray (96)	D. Murray (22)	T. Williams (84)	Multiple (4)	B. Carter (11)
12/29 @NYG	E. Manning (152)	E. Manning (24)	E. Manning (10)	J. Jernigan (57)	P. Hillis (17)	J. Jernigan (90)	J. Jernigan (6)	J. Beason (9)

OVERALL

				OVERALL				
		PASSING		RUS	HING	RECE	IVING	TACKLES
	Yards	Attempts	Completions	Yards	Attempts	Yards	Receptions	Total
9/9 PHI	R. Griffin III (329)	R. Griffin III (49)	R. Griffin III (30)	L. McCoy (184)	L. McCoy (31)	D. Jackson (104)	Tied (7)	P. Riley, Jr. (15)
9/15 @GB	A. Rodgers (480)	A. Rodgers (42)	A. Rodgers (34)	J. Starks (132)	J. Starks (20)	J. Jones (178)	J. Jones (11)	R. Doughty (9)
9/22 DET	M. Stafford (385)	R. Griffin III (50)	R. Griffin III (32)	A. Morris (73)	J. Bell (20)	N. Burleson (116)	P. Garçon (8)	P. Riley, Jr. (10)
9/29 @OAK	Tied (227)	M. Flynn (32)	M. Flynn (21)	A. Morris (71)	A. Morris (16)	R. Jennings (71)	R. Jennings (8)	L. Fletcher (10)
10/13 @DAL	R. Griffin III (246)	R. Griffin III (39)	R. Griffin III (19)	A. Morris (81)	A. Morris (16)	P. Garçon (69)	P. Garçon (6)	S. Lee (10)
10/20 CHI	R. Griffin III (298)	R. Griffin III (29)	R. Griffin III (18)	A. Morris (95)	A. Morris (19)	J. Reed (134)	J. Reed (9)	Multiple (8) - CHI
10/27 @DEN	P. Manning (354)	P. Manning (44)	P. Manning (30)	A. Morris (93)	A. Morris (17)	J. Reed (90)	J. Reed (8)	P. Riley, Jr. (11)
11/3 SD	P. Rivers (341)	P. Rivers (46)	P. Rivers (29)	A. Morris (121)	A. Morris (25)	P. Garçon (172)	D. Woodhead (9)	E. Weddle (14)
11/7 @MIN	R. Griffin III (281)	R. Griffin III (37)	R. Griffin III (24)	A. Morris (139)	A. Morris (26)	P. Garçon (119)	Tied (7)	Multiple (16) - MIN
11/17 @PHI	N. Foles (298)	R. Griffin III (35)	Tied (17)	A. Morris (93)	A. Morris (22)	D. Jackson (82)	P. Garçon (6)	Tied (7)
11/25 SF	C. Kaepernick (235)	R. Griffin III (26)	R. Griffin III (16)	A. Morris (52)	A Morris (14)	A. Boldin (94)	P. Garçon (8)	Tied (11)
12/1 NYG	E. Manning (235)	R. Griffin III (32)	R. Griffin III (24)	R. Griffin III (88)	A. Brown (14)	V. Cruz (80)	P. Garçon (9)	J. Beason (17)
12/8 KC	R. Griffin III (164)	R. Griffin III (26)	A. Smith (14)	J. Charles (150)	J. Charles (19)	D. Bowe (70)	P. Garçon (5)	Multiple (8) - WAS
12/15 @ATL	K. Cousins (381)	K. Cousins (45)	Tied (29)	A. Morris (98)	A. Morris (18)	P. Garçon (129)	S. Moss (8)	Multiple (9) - ATL
12/22 DAL	T. Romo (226)	K. Cousins (36)	K. Cousins (21)	D. Murray (96)	A. Morris (24)	P. Garçon (144)	P. Garçon (11)	B. Carter (11)
12/29 @NYG	K. Cousins (169)	K. Cousins (49)	K. Cousins (19)	A. Morris (62)	P. Hillis (17)	J. Jernigan (90)	Tied (6)	J. Beason (9)

		REGULAR SEASON HIGHS / LO	WS	
		REDSKINS		OPPONENTS
	HIGH	LOW	HIGH	LOW
Points	45 vs. CHI	6, last at NYG	45, last vs. KC	14 at OAK
First Downs	28 vs. CHI	10 vs. SF	29 at DEN	14, last at NYG
Total Offense	500 vs. SD	190 vs. SF	580 at GB	213 at DAL
Net Yards Rushing	216 at DAL	65 vs. KC	263 vs. PHI	48 at DAL
Net Yards Passing	373 at ATL	76 vs. SF	441 at GB	154 vs. KC
Offensive Plays	77, last at PHI	58, last vs. SF	80 at DEN	50 at DAL
Rushing Attempts	43 vs. CHI	17, last vs. KC	49 vs. PHI	16 vs. SD
Pass Attempts	50 vs. DET	26 vs. SF	46 vs. SD	23 vs. KC
Pass Completions	32 vs. DET	16 vs. SF	34 at GB	12 at NYG
Passes Had Intercepted	4 at DEN	0, last vs. NYG	3 at DEN	0, last vs. SF
Sacks Allowed	6, last vs. KC	0, last vs. DAL	7 at OAK	0 vs. KC
Fumbles	5 at ATL	0, last vs. DAL	4 at NYG	0, last vs. KC
Fumbles Lost	5 at ATL	0, last vs. DAL	2, last at OAK	0, last vs. KC
Total Turnovers	7 at ATL	0 at MIN	4 at DEN	0 at PHI
Penalties	12 at DAL	1 at DEN	9 at PHI	1, last vs. NYG
Yards Penalized	104 at DAL	5 at DEN	80 at DAL	1 vs. NYG
Time of Possession	40:03 vs. SD	25:50 vs. KC	34:10 vs. KC	23:59 at MIN
Defensive Interceptions	3 at DEN	0, last vs. SF	4 at DEN	0, last vs. NYG
Total Takeaways	4 at DEN	0 at PHI	7 at ATL	0 at MIN
Drive (plays)	17 at PHI	1, last at NYG	16 at DEN	0 vs. KC
Drive (yards)	95 at DEN	-16 at DAL	93 vs. DAL	-12 at GB
Third Down Conversions (att)	5/20 at NYG (25%)	10, last 5/10 at ATL (50%)	5/17 at OAK (29%)	2/8 vs. CHI (25%)
Third Down Conversions (conv)	12/17 vs. SD (71%)	2/10 vs. PHI (20%)	7/15 vs. PHI (47%)	2, last 2/11 vs. KC (18%)

REGULAR SEASON INDIVIDUAL HIGHS

	REDSKINS	OPPONENTS
Yards Rushing	139 by Alfred Morris at MIN	184 by LeSean McCoy vs. PHI
Rushing Attempts	26 by Alfred Morris at MIN	31 by LeSean McCoy vs. PHI
Rushing TDs	3, last by Darrel Young vs. SD	3 by Matt Forte vs. CHI
Receptions	11 by Pierre Garçon vs. DAL	11 by James Jones at GB
Yards Receiving	172 by Pierre Garçon vs. SD	178 by James Jones at GB
Receiving TDs	2 by Leonard Hankerson vs. PHI	2, last by Anquan Boldin vs. SF
Combined Yards (rush/rec)	172 by Pierre Garçon vs. SD	178 by James Jones at GB
All-Purpose Yards (rush/rec/ret)	172 by Pierre Garçon vs. SD	222 by Dwayne Harris at DAL
Yards Passing	381 by Kirk Cousins at ATL	480 by Aaron Rodgers at GB
Pass Attempts	50 by Robert Griffin III vs. DET	46 by Phillip Rivers vs. SD
Pass Completions	32 by Robert Griffin III vs. DET	34 by Aaron Rodgers at GB
TD Passes	3, last by Kirk Cousins at ATL	4 by Aaron Rodgers at GB
Interceptions Thrown	2, last by Kirk Cousins at NYG	3 by Peyton Manning at DEN
Longest Run	45t by Alfred Morris at DAL	50t by Matt Forte vs. CHI
Longest Pass Completion	62, last by Kirk Cousins at ATL	57 by Aaron Rodgers at GB
Longest Kickoff Return	39 by Niles Paul vs. KC	95t by Quintin Demps vs. KC
Longest Punt Return	34 by Joshua Morgan at DEN	86t by Dwayne Harris at DAL
Longest Interception Return	45t by David Amerson at OAK	75t by Dominique Rogers-Cromartie at DEN
Longest Punt	63 by Sav Rocca vs. DET	72 by Sam Martin vs. DET
Longest Field Goal	50 by Kai Forbath vs. KC	51 by Matt Bryant at ATL
Touchdowns Scored	3, last by Darrel Young vs. SD	3 by Matt Forte vs. CHI
Points Scored	18, last by Darrel Young vs. SD	18 by Matt Forte vs. CHI

		REDSKINS	FROM SCRIMMA	
	YDS	PLAY		YDS
9/9 PHI	27	Robert Griffin III pass to Leonard Hankerson	9/9 PHI	36
9/9 PHI	24t	Robert Griffin III pass to Leonard Hankerson	9/9 PHI	34t
9/15 @GB	44	Robert Griffin III pass to Pierre Garçon	9/9 PHI	29
9/15 @GB	32	Alfred Morris run	9/9 PHI	28
9/15 @GB	32	Alfred Morris run	9/9 PHI	28t
9/15 @GB	25	Robert Griffin III pass to Pierre Garçon	9/9 PHI	26
9/15 @GB	21	Robert Griffin III pass to Joshua Morgan	9/9 PHI	26
9/22 DET	30t	Alfred Morris run	9/15 @GB	57
9/22 DET	27	Robert Griffin III pass to Pierre Garçon	9/15 @GB 9/15 @GB	37
9/22 DET 9/29 @OAK	33	Robert Griffin III run	9/15 @GB 9/15 @GB	35t 32t
9/29 @OAK 9/29 @OAK	28	Robert Griffin III pass to Logan Paulsen Robert Griffin III pass to Roy Helu, Jr.	9/15 @GB 9/15 @GB	27
10/13 @DAL	45t	Alfred Morris run	9/15 @GB 9/15 @GB	27
10/13 @DAL 10/13 @DAL	431		9/15 @GB 9/15 @GB	21
10/13 @DAL 10/13 @DAL	29	Robert Griffin III run (26) + penalty (15) Robert Griffin III pass to Jordan Reed	9/15 @GB 9/15 @GB	20
10/13 @DAL 10/13 @DAL	26	Robert Griffin III run (11) + penalty (15)	9/15 @GB	20
10/13 @DAL 10/13 @DAL	26	Robert Griffin III pass to Santana Moss	9/22 DET	52
10/13 @DAL 10/13 @DAL	25	Robert Griffin III pass to Pierre Garçon	9/22 DET	47
10/20 CHI	45t	Robert Griffin III pass to Aldrick Robinson	9/22 DET	41
10/20 CHI	38	Robert Griffin III pass to Jordan Reed	9/22 DET	33
10/20 CHI	30	Robert Griffin III pass to Aldrick Robinson	9/22 DET	23
10/20 CHI	26	Robert Griffin III pass to Leonard Hankerson	9/22 DET	20
10/20 CHI	26	Robert Griffin III pass to Jordan Reed	9/29 @OAK	34
10/20 CHI	23	Robert Griffin III run	9/29 @OAK	26
10/20 CHI	21	Alfred Morris run	10/13 @DAL	22
10/27 @DEN	27	A. Morris run	10/20 CHI	50t
10/27 @DEN	26	Robert Griffin III pass to Pierre Garçon (11) + penalty (15)	10/20 CHI	43
11/3 SD	38	Robert Griffin III pass to Pierre Garçon	10/20 CHI	35
11/3 SD	32	Robert Griffin III pass to Pierre Garçon	10/20 CHI	28
11/3 SD	30	Robert Griffin III pass to Pierre Garçon	10/20 CHI	22
11/3 SD	30	Robert Griffin III pass to Pierre Garçon (17) + penalty (13)	10/20 CHI	20
11/3 SD	26	Alfred Morris run	10/27 @DEN	35t
11/3 SD	26	Robert Griffin III pass to Pierre Garçon	10/27 @DEN	35t
11/3 SD	23	Robert Griffin III pass to Leonard Hankerson	10/27 @DEN	24
11/3 SD	21	Roy Helu Jr. run	11/3 SD	23
11/7 @MIN	32	Robert Griffin III pass to Pierre Garçon	11/3 SD	22
11/7 @MIN	30	Robert Griffin III pass to Pierre Garçon	11/3 SD	21
11/7 @MIN	29	Robert Griffin III pass to Leonard Hankerson	11/3 SD	20
11/7 @MIN	26	Alfred Morris run	11/3 SD	20
11/17 @PHI	62t	Robert Griffin III pass to Darrel Young	11/3 SD	20
11/17 @PHI	41t	Robert Griffin III pass to Aldrick Robinson	11/7 @MIN	36
11/17 @PHI	28	Robert Griffin III pass to Santana Moss	11/7 @MIN	28t
11/17 @PHI	24	Roy Helu Jr. run	11/7 @MIN	28
11/17 @PHI	22	Alfred Morris run	11/7 @MIN	25
11/17 @PHI	21	Robert Griffin III pass to Pierre Garçon	11/7 @MIN	20
11/25 SF	20	None	11/17 @PHI	49
12/1 NYG	20	Robert Griffin III pass to Roy Helu, Jr.	11/17 @PHI	42
12/1 NYG	20	Robert Griffin III run	11/17 @PHI	34
12/8 KC	30	Robert Griffin III pass to Aldrick Robinson Robert Griffin III pass to Logan Paulsen	11/17 @PHI	26
12/8 KC 12/8 KC	27 25	Robert Griffin III pass to Logan Paulsen Robert Griffin III pass to Niles Paul	11/17 @PHI 11/17 @PHI	24
12/15 @ATL	62	Kirk Cousins pass to Aldrick Robinson	11/17 @PHI 11/17 @PHI	23 22
12/15 @ATL 12/15 @ATL	53t	Kirk Cousins pass to Addrek Robinson Kirk Cousins pass to Pierre Garçon	11/1/ @FHI 11/25 SF	40
12/15 @ATL 12/15 @ATL	37	Alfred Morris run	11/25 SF 11/25 SF	32
12/15 @ATL 12/15 @ATL	27	Kirk Cousins pass to Pierre Garçon	11/25 SF 11/25 SF	24
12/15 @ATL 12/15 @ATL	27 23t	Kirk Cousins pass to Fred Davis	11/25 SF 11/25 SF	23
12/13 @ATL 12/22 DAL	28	Kirk Cousins pass to Pierre Garçon	11/25 SF 11/25 SF	20
12/22 DAL 12/22 DAL	26	Kirk Cousins pass to Pierre Garçon Kirk Cousins pass to Pierre Garçon	12/1 NYG	27
12/22 DAL	20	Kirk Cousins pass to Santana Moss (5) + penalty (15)	12/1 NYG	23t
12/29 @NYG	21	Kirk Cousins pass to Pierre Garçon	12/1 NYG	22t
			12/1 NYG	22
			12/8 KC	35

ROM SCRIMMA	GL	OPPONENTS
	YDS	PLAY
9/9 PHI	36	Michael Vick run
9/9 PHI	34t	LeSean McCoy run
9/9 PHI 9/9 PHI	29 28	Michael Vick pass to DeSean Jackson (14) + penalty (15) Michael Vick pass to Brent Celek
9/9 PHI	28t	Michael Vick pass to Brent Celek
9/9 PHI	26	Michael Vick pass to DeSean Jackson
9/9 PHI	26	Michael Vick pass to DeSean Jackson
9/15 @GB	57	Aaron Rodgers pass to James Jones
9/15 @GB	37	Aaron Rodgers pass to Jordy Nelson
9/15 @GB 9/15 @GB	35t 32t	Aaron Rodgers pass to Randall Cobb James Starks run
9/15 @GB	27	Aaron Rodgers pass to James Jones
9/15 @GB	27	Aaron Rodgers pass to James Jones
9/15 @GB	21	Aaron Rodgers pass to Randall Cobb
9/15 @GB	20	James Starks run
9/15 @GB	20	Aaron Rodgers pass to James Jones
9/22 DET 9/22 DET	52 47	Matthew Stafford pass to Joique Bell (37) + penalty (15) Matthew Stafford pass to Nate Burleson
9/22 DET	41	Matthew Stafford pass to Nate Burleson
9/22 DET	33	Matthew Stafford pass to Kris Durham
9/22 DET	23	Matthew Stafford pass to Calvin Johnson
9/22 DET	20	Matthew Stafford pass to Calvin Johnson
9/29 @OAK 9/29 @OAK	34 26	Matt Flynn pass to Myahal Biyara
10/13 @DAL	22	Matt Flynn pass to Mychal Rivera Tony Romo pass to Dez Bryant (7) + penalty (15)
10/20 CHI	50t	Matt Forte run
10/20 CHI	43	Josh McCown pass to Alshon Jeffery (28) + penalty (15)
10/20 CHI	35	Josh McCown pass to Alshon Jeffery
10/20 CHI	28	Josh McCown pass to Brandon Marshall
10/20 CHI	22 20	Josh McCown pass to Alshon Jeffery
10/20 CHI 10/27 @DEN	35t	Josh McCown pass to Alshon Jeffery Peyton Manning pass to Knowshon Moreno
10/27 @DEN	35t	Peyton Manning pass to Demaryius Thomas
10/27 @DEN	24	Peyton Manning pass to Wes Welker
11/3 SD	23	Phillip Rivers pass to Danny Woodhead (8) + penalty (15)
11/3 SD	22	Phillip Rivers pass to Keenan Allen
11/3 SD 11/3 SD	21 20	Phillip Rivers pass to Eddie Royal Phillip Rivers pass to Danny Woodhead
11/3 SD	20	Phillip Rivers pass to Keenan Allen
11/3 SD	20	Phillip Rivers pass to Keenan Allen
11/7 @MIN	36	Christian Ponder pass to John Carlson
11/7 @MIN	28t	Christian Ponder pass to John Carlson
11/7 @MIN 11/7 @MIN	28 25	Christian Ponder pass to Jarius Wright Matt Cassel pass to Jerome Simpson
11/7 @MIN	20	Christian Ponder pass to Cordarrelle Patterson
11/17 @PHI	49	Nick Foles pass to LeSean McCoy
11/17 @PHI	42	Nick Foles pass to Brent Celek
11/17 @PHI	34	Nick Foles pass to DeSean Jackson
11/17 @PHI	26 24	Nick Foles pass to DeSean Jackson
11/17 @PHI 11/17 @PHI	23	Nick Foles pass to Bryce Brown Nick Foles pass to Riley Cooper
11/17 @PHI	22	Nick Foles pass to DeSean Jackson
11/25 SF	40	Colin Kaepernick pass to Vernon Davis
11/25 SF	32	Colin Kaepernick pass to Anquan Boldin
11/25 SF	24	Colin Kaepernick pass to Anquan Boldin
11/25 SF 11/25 SF	23 20	Colin Kaepernick pass to Vance McDonald Colin Kaepernick pass to Vernon Davis
12/1 NYG	27	Peyton Hillis run
12/1 NYG	23t	Andre Brown run
12/1 NYG	22t	Eli Manning pass to Brandon Myers
12/1 NYG	22	Eli Manning pass to Victor Cruz
12/8 KC	35	Jamaal Charles run
12/8 KC 12/8 KC	33 22	Jamaal Charles run Alex Smith pass to Dwayne Bowe
12/8 KC	22t	Alex Smith pass to Dwayne Bowe Alex Smith pass to Dwayne Bowe
12/15 @ATL	21	Matt Ryan pass to Tony Gonzalez (8) + penalty (13)
12/22 DAL	51	Tony Romo pass to Terrance Williams
12/22 DAL	43	DeMarco Murray run
12/22 DAL 12/22 DAL	31 20	Tony Romo pass to Cole Beasley
12/22 DAL 12/29 @NYG	49t	Tony Romo pass to Cole Beasley Jerrel Jernigan run
12/29 @NYG	35	Eli Manning pass to Hakeem Nicks
12/29 @NYG	30	Eli Manning pass to Jerrel Jernigan
12/29 @NYG	24t	Eli Manning pass to Jerrel Jernigan

INSTANT REPLAYS

CHALLENGE BY REDSKINS

	ОТ	TIME	DOWN	VDC	DI AV	DILLING ON THE EIELD	DEVIEW DECLI T
	QT	HIME	DOWN	YDS	PLAY	RULING ON THE FIELD	REVIEW RESULT
9/9 PHI					None		
9/15 @GB	3	4:18	3	6	Robert Griffin 5-yard pass to Pierre Garçon	Stepped out after 5 yards	Reversed
9/15 @GB	4	7:40	3	6	Robert Griffin pass incomplete to Santana Moss	Incomplete	Reversed
9/22 DET					None		
9/29 @OAK					None		
10/13 @DAL					None		
10/20 CHI					None		
10/27 @DEN					None		
11/3 SD	4	6:47	2	10	Phillip Rivers 7-yard pass to Danny Woodhead	Complete	Upheld
11/7 @MIN					None		
11/17 @PHI	4	4:25	3	4	Nick Foles 4-yard run	First Down	Reversed
11/25 SF	3	13:10	2	7	Robert Griffin III pass incomplete to Joshua Morgan	Incomplete	Upheld
12/1 NYG	4	5:07	3	1	Eli Manning 2-yard pass to Brandon Myers	First Down	Upheld
12/8 KC					None		
12/15 @ATL					None		
12/22 DAL					None		
12/29 @NYG					None		

CHALLENGE BY OPPONENTS

	QT	TIME	DOWN	YDS	PLAY	RULING ON THE FIELD	REVIEW RESULT
9/9 PHI	1	9:31	3	10	Michael Vick pass incomplete to Zach Ertz	Incomplete	Upheld
9/15 @GB					None		
9/22 DET					None		
9/29 @OAK					None		
10/13 @DAL					None		
10/20 CHI					None		
10/27 @DEN	1	4:55	3	9	Robert Griffin III pass to Santana Moss for 10 yards	Complete (First Down)	Upheld
11/3 SD					None		
11/7 @MIN					None		
11/17 @PHI					None		
11/25 SF					None		
12/1 NYG					None		
12/8 KC					None		
12/15 @ATL					None		
12/22 DAL					None		
12/29 @NYG	3	0:57	3	6	Kirk Cousins pass to Roy Helu Jr. for 6 yards	First Down	Reversed (5 yards)

CHALLENGE BY REVIEW ASSISTANT

	QT	TIME	DOWN	YDS	PLAY	RULING ON THE FIELD	REVIEW RESULT
9/9 PHI	1	12:14	1	4	Michael Vick fumble (PHI)	Fumble (backwards pass)	Upheld
9/9 PHI	1	7:25	3	9	Brandon Boykin 5-yard interception return (PHI)	5-yard return	Reversed
9/9 PHI	4	13:55	2	13	Perry Riley 21-yard fumble return (WAS)	21-yard return	Reversed
9/15 @GB	4	14:11	2	10	Robert Griffin III 13-yard pass to Aldrick Robinson and fumble (WAS)	Fumble	Reversed
9/22 DET	4	9:15	1	10	Robert Griffin III 57-yard touchdown pass to Aldrick Robinson (WAS)	Completion	Reversed
9/29 @OAK					None		
10/13 @DAL	2	1:48	1	10	Robert Griffin III pass incomplete to Santana Moss (WAS)	Incomplete	Reversed (Sack)
10/20 CHI	2	1:29	2	10	Robert Griffin III 26-yard pass to Leonard Hankerson (WAS)	OB at CHI 5	Upheld
10/20 CHI	2	0:33	3	3	Robert Griffin III 3-yard touchdown pass to Jordan Reed (WAS)	Completion	Upheld
10/27 @ DEN None							
11/3 SD	4	0:29	2	1	Phillip Rivers 6-yard touchdown pass to Danny Woodhead (SD)	Touchdown	Reversed
11/7 @MIN	3	1:22	1	10	Christian Ponder 15-yard touchdown run (MIN)	Touchdown	Reversed
11/17 @PHI	2	15:00	1	10	Nick Foles 43-yard touchdown pass to Brent Celek (PHI)	Touchdown	Reversed (43 yards)
11/17 @PHI	2	3:51	1	10	Alfred Morris 10-yard run and fumble (WAS)	Fumble	Reversed
11/17 @PHI	3	0:54	1	10	Robert Griffin III (WAS) pass intercepted by Fletcher Cox (PHI)	Interception	Reversed
11/25 SF					None		
12/1 NYG	4	14:31	1	1	Andre Brown 1-yard touchdown run (NYG)	Touchdown	Upheld
12/8 KC	2	10:24	3	4	Robert Griffin III 3-yard run and fumble (WAS)	Fumble	Reversed
12/15 @ATL					None		
12/22 DAL					None		
12/29 @NYG	3	6:26	2	8	Justin Tuck sack fumble recovered by Linval Joseph (NYG)	Sack Fumble	Upheld

TEAM TOTALS

Won in Overtime

By Redskins: 11/3/13 vs. San Diego Chargers, 30-24 OT (last score at 8:59 by Darrel Young 4-yd. run)
By Opponent: 11/20/11 vs. Dallas Cowboys, 27-24 OT (last score at 5:47 by D. Bailey 39 yd. FG)

Won by Scoring in the Last Two Minutes of Regulation

By Redskins: 10/20/13 vs. Chicago Bears, 45-41 (last score at 0:45 by Roy Helu, Jr. 3-yd run)

By Opponent: 12/22/13 vs. Dallas Cowboys, 24-23 (last score at 1:08 by Tony Romo 10-yd pass to DeMarco Murray)

Tied Game by Scoring in the Last Two Minutes of Regulation

By Redskins: 12/9/12 win vs. Baltimore Ravens, 31-28 OT (tied game at 28 with 0:29 by P. Garçon 11 yd. pass from K. Cousins and two-point conversion)

By Opponent: 11/3/13 win vs. San Diego Chargers, 30-24 OT (tied game at 24 with 0:03 by Nick Novack 19-yd. field goal)

Shutout

By Redskins: 9/30/91 vs. Philadelphia Eagles, 23-0 By Opponent: 10/30/11 at Buffalo Bills, 23-0

Held Opponent without a Touchdown

By Redskins: 11/18/12 win vs. Philadelphia Eagles, 31-6 By Opponent: 12/29/13 loss at New York Giants, 20-6

Game Finished in a Tie

Redskins Home: 11/23/97 vs. New York Giants, 7-7 Redskins Away: 10/5/69 at San Francisco 49ers, 17-17

Scoreless First Half

Redskins Home: 10/19/08 win vs. Cleveland Browns, 14-11

Redskins Away: None since 1970

Won by 20 or More Points

By Redskins: 11/18/12 vs. Philadelphia Eagles, 31-6 By Opponent: 12/8/13 vs. Kansas City Chiefs, 45-10

Won After Trailing by 20 or More Points

By Redskins: 10/2/99 vs. Carolina Panthers, 38-36 (trailed 0-21 in 2nd quarter)
By Opponent: 9/12/99 vs. Dallas Cowboys, 41-35 OT (trailed 14-35 in 4th quarter)

Held a 28 or More Point Lead

 By Redskins:
 10/7/07
 win vs. Detroit Lions, 34-3 (33)

 By Opponent:
 12/8/13
 loss vs. Kansas City Chiefs, 45-10 (35)

Held a 21 or More Point Lead

 By Redskins:
 11/22/12
 win at Dallas Cowboys, 38-31 (22)

 By Opponent:
 12/8/13
 loss vs. Kansas City Chiefs, 45-10 (35)

Scored 20 or More Points in a Quarter

By Redskins: 10/20/13 win vs. Chicago Bears, 45-41 (21 points in 2nd quarter)
By Opponent: 12/8/13 loss vs. Kansas City Chiefs, 45-10 (21 points in 2nd quarter)

Scored 20 or More Points in a Half

By Redskins:12/15/13loss at Atlanta Falcons, 27-26 (20 points in 1st half)By Opponent:12/8/13loss vs. Kansas City Chiefs, 45-10 (38 points in 1st half)

Touchdowns Scored by Offense and Defense

By Redskins: 10/27/13 loss at Denver Broncos, 45-21 (2 offense, 1 defense)
By Opponent: 11/3/13 win vs. San Diego Chargers, 30-24 OT (2 offense, 1 defense)

Touchdowns Scored by Offense, Defense and Special Teams

By Redskins: 12/7/97 win vs. Arizona Cardinals, 38-28 (3 offense, 1 defense, 1 special teams)
By Opponent: 9/5/88 loss at New York Giants, 27-20 (1 offense, 1 defense, 1 special teams)

Safety Scored

By Redskins: 12/23/07 Kedric Golston vs. Minnesota Vikings (Stopped RB Tony Richardson in end zone)
By Opponent: 9/9/13 Trent Cole vs. Philadelphia Eagles (Stopped RB Alfred Morris in end zone)

Two-Point Conversion

By Redskins: 11/17/13 Robert Griffin III pass to Nick Williams & Griffin III run at Philadelphia Eagles

By Opponent: 12/30/12 Tony Romo pass to Dwayne Harris vs. Dallas Cowboys

TEAM TOTALS

No Penalties in Game

By Redskins: 11/16/03 loss at Carolina Panthers, 20-17 By Opponent: 11/5/89 loss vs. Dallas Cowboys, 13-3

50 or More Points Scored in a Game

By Redskins: 9/19/99 win at New York Giants, 50-21 By Opponent: 11/15/10 loss vs. Philadelphia Eagles, 59-28

40 or More Points Scored in a Game

By Redskins: 10/20/13 win vs. Chicago Bears, 45-41 By Opponent: 12/8/13 loss vs. Kansas City Chiefs, 45-10

OFFENSIVE TOTALS

500 or More Total Net Yards of Offense

By Redskins: 11/3/13 win vs. San Diego Chargers, 30-24 OT (500; 209 rushing, 291 passing)
By Opponent: 9/15/13 loss at Green Bay Packers, 38-20 (580; 139 rushing, 441 passing)

400 or More Total Net Yards of Offense

By Redskins: 12/15/13 loss at Atlanta Falcons, 27-26 (476; 103 rushing, 373 passing)
By Opponent: 11/17/13 loss at Philadelphia Eagles, 24-16 (402; 126 rushing, 276 passing)

300 or More Net Yards Rushing by Team

By Redskins: 11/3/85 win at Atlanta Falcons, 44-10 (307) By Opponent: 11/29/59 loss at New York Giants, 45-14 (351)

200 or More Net Yards Rushing by Team

By Redskins: 11/3/13 win vs. San Diego Chargers, 30-24 OT (209) By Opponent: 9/9/13 loss vs. Philadelphia Eagles, 33-27 (263)

Individual 200-Yard Rushing Game

By Redskins: 12/30/12 Alfred Morris (33-200-3 TDs) vs. Dallas Cowboys By Opponent: 12/30/06 Tiki Barber (23-234-3 TDs) vs. New York Giants

Individual 150-Yard Rushing Game

By Redskins: 12/30/12 Alfred Morris (33-200-3 TDs) vs. Dallas Cowboys
By Opponent: 12/8/13 Jamaal Charles (19-151-1 TD) vs. Kansas City Chiefs

Individual 100-Yard Rushing Game

By Redskins: 11/7/13 Alfred Morris (26-139) at Minnesota Vikings By Opponent: 12/8/13 Jamaal Charles (19-151-1 TD) vs. Kansas City Chiefs

Two 100-Yard Rushers in the Same Game

By Redskins: 12/4/05 Clinton Portis (27-136-2 TDs) & Rock Cartwright (9-118) at St. Louis Rams

By Opponent: 11/3/96 Darick Holmes (22-122-3 TDs) & Thurman Thomas (23-107-1 TD) at Buffalo Bills

Consecutive 100-Yard Rushing Games (Same Season)

By Redskins: $\frac{11/3/13}{11/7/13}$ Alfred Morris (25-121-1 TD) vs. San Diego Chargers; Morris (26-139) at Minnesota Vikings

9/9/13 -

By Opponent: LeSean McCoy (31-184-1 TD) vs. Philadelphia Eagles; James Starks (20-132-1 TD) at Green Bay Packers

Combined 200-Yard Rushing by Two Players

By Redskins: 12/30/12 263 by Alfred Morris (33-200-3 TDs) & Robert Griffin III (6-63-1 TD) vs. Dallas Cowboys

By Opponent: 9/9/13 238/212 by LeSean McCoy (31-184-1 TD) & Michael Vick (9-54-1 TD)/Bryce Brown (9-28) vs. Philadelphia Eagles

Individual with 30 or More Carries

By Redskins: 12/30/12 Alfred Morris (33-200-3 TDs) vs. Dallas Cowboys
By Opponent: 9/9/13 LeSean McCoy (31-2184-1 TD) vs. Philadelphia Eagles

Individual with 25 or More Carries

By Redskins: 11/7/13 Alfred Morris (26-139) at Minnesota Vikings
By Opponent: 9/9/13 LeSean McCoy (31-184-1 TD) vs. Philadelphia Eagles

Rushing Play of 60 or More Yards

By Redskins: 10/14/12 76t by Robert Griffin III vs. Minnesota Vikings By Opponent: 12/24/11 67 by Toby Gerhart vs. Minnesota Vikings

OFFENSIVE TOTALS

Rushing Play of 40 of N	tore rarus	
By Redskins:	10/13/13	45t by Alfred Morris at Dallas Cowboys
By Opponent:	12/29/13	49t by Jerrel Jernigan at New York Giants

Individual with Two or More Rushing Touchdowns

11/3/13 Darrel Young (5-12-3 TDs) vs. San Diego Chargers By Redskins: 12/15/13 Steven Jackson (15-38-2 TDs) at Atlanta Falcons By Opponent:

400 Net Yards Passing by Team

By Redskins: 9/19/10 loss vs. Houston Texans, 30-27 OT (403) By Opponent: 9/15/13 loss at Green Bay Packers, 38-20 (441)

300 Net Yards Passing by Team

By Redskins: 12/15/13 loss at Atlanta Falcons, 27-26 (373)

By Opponent: 11/3/13 win vs. San Diego Chargers, 30-24 OT (341)

Individual with 50 or More Pass Attempts

By Redskins: 9/22/13 Robert Griffin III (50-32-326-1 INT-0 TDs) vs. Detroit Lions By Opponent: 11/22/12 Tony Romo (62-37-441-2 INTs-3TDs) at Dallas Cowboys

Individual with 40 or More Pass Attempts

By Redskins: 12/29/13 Kirk Cousins (49-19-169-2 INTs) at New York Giants

By Opponent: 11/3/13 Phillip Rivers (46-29-341-2 INTs-2 TDs) vs. San Diego Chargers

Individual with 30 or More Pass Completions

9/22/13 By Redskins: Robert Griffin III (50-32-326-1 INT-0 TDs) vs. Detroit Lions By Opponent: 10/27/13 Peyton Manning (44-30-354-3 INTs-4 TDs) at Denver Broncos

Individual with 25 or More Pass Completions

By Redskins: 12/15/13 Kirk Cousins (45-29-381-2 INTs-3 TDs) at Atlanta Falcons 12/15/13 By Opponent: Matt Ryan (38-29-210-1 INT-1 TD) at Atlanta Falcons

No Sacks Allowed

By Redskins: 12/22/13 loss vs. Dallas Cowboys, 24-23 (36 attempts by Kirk Cousins)

12/8/13 loss vs. Kansas City Chiefs, 45-10 [23 attempts by Alex Smith (20) & Chase Daniel (3)] By Opponent:

Individual 400-Yard Passing Game

By Redskins: 9/19/10 Donovan McNabb (38-28-426-0 INTs-1 TD) vs. Houston Texans By Opponent: 9/15/13 Aaron Rodgers (42-34-480-0 INTs-4 TDs) at Green Bay Packers

Individual 300-Yard Passing Game

By Redskins: Kirk Cousins (45-29-381-2 INTs-3 TDs) at Atlanta Falcons 12/15/13 Phillip Rivers (46-29-341-2 INTs-2 TDs) vs. San Diego Chargers 11/3/13 By Opponent:

Consecutive 300-Yard Passing Games (Same Season)

9/9/13 -

Robert Griffin III (49-30-329-2 INTs-2 TDs) vs. Philadelphia Eagles; Griffin III (40-26-320-1 INT-3 TDs) at Green Bay Packers; By Redskins: 9/15/13 -

Griffin III (50-32-326-1 INT-0 TDs) vs. Detroit Lions 9/22/13

10/27/13 -

Peyton Manning (44-30-354-3 INTs-4 TDs) at Denver Broncos; Phillip Rivers (46-29-341-2 INTs-2 TDs) vs. San Diego Chargers By Opponent: 11/3/13

Individual with Four or More Touchdown Passes

Robert Griffin III (28-20-311-1 INT-4 TDs) at Dallas Cowboys By Redskins: 11/22/12 By Opponent: 10/27/13 Peyton Manning (44-30-354-3 INTs-4 TDs) at Denver Broncos

Individual with Five or More Touchdown Passes

By Redskins: 11/10/91 Mark Rypien (31-16-442-0 INTs-6 TDs) vs. Atlanta Falcons By Opponent: 9/12/99 Troy Aikman (49-28-362-3 INTs-5 TDs) vs. Dallas Cowboys

Individual with 10 or More Receptions

By Redskins: 12/22/13 Pierre Garçon (11-144-1 TD) vs. Dallas Cowboys By Opponent: 9/15/13 James Jones (11-178) at Green Bay Packers

Individual 200-Yard Receiving Game

By Redskins: 10/21/01 Rod Gardner (6-208-1 TD) vs. Carolina Panthers By Opponent: 11/7/93 Reggie Langhorne (12-203-1 TD) vs. Indianapolis Colts

OFFENSIVE TOTALS

Individual 150-Yard Receiving GameBy Redskins:11/3/13Pierre Garçon (7-172) vs. San Diego ChargersBy Opponent:9/15/13James Jones (11-178) at Green Bay Packers

Individual 100-Yard Receiving Game

By Redskins: 12/22/13 Pierre Garçon (11-144-1 TD) vs. Dallas Cowboys By Opponent: 10/20/13 Alshon Jeffery (4-105-1 TD) vs. Chicago Bears

Two 100-Yard Receivers in the Same Game

By Redskins: 9/14/03 Laveranues Coles (11-180-1 TD) & Rod Gardner (9-118-1 TD) at Atlanta Falcons

By Opponent: 9/22/13 Calvin Johnson (7-115-1 TD) & Nate Burleson (6-116) vs. Detroit Lions

Consecutive 100-Yard Receiving Games (Same Season)

By Redskins: $\frac{12/15/13}{12/22/13}$ Pierre Garçon (7-129-1 TD) at Atlanta Falcons; Garçon (11-144-1 TD) vs. Dallas Cowboys

9/9/13 -

By Opponent: 9/15/13 - DeSean Jackson (7-104-1 TD) vs. Philadelphia Eagles; James Jones (11-178) & Randall Cobb (9-128-1 TD) at Green Bay Packers;

9/13/13 - 9/22/13 Calvin Johnson (7-115-1 TD) & Nate Burleson (6-116) vs. Detroit Lions

Pass Play of 80 or More Yards

By Redskins: 9/9/12 88t by Robert Griffin III to Pierre Garçon at New Orleans Saints

By Opponent: 11/22/12 85t by Tony Romo to Dez Bryant at Dallas Cowboys

Pass Play of 60 or More Yards

By Redskins: 12/15/13 62 by Kirk Cousins to Aldrick Robinson at Atlanta Falcons
By Opponent: 12/16/12 69t by Brandon Weeden to Travis Benjamin at Cleveland Browns

Pass Play of 40 or More Yards

By Redskins: 12/15/13 53t by Kirk Cousins to Pierre Garçon at Atlanta Falcons
By Opponent: 12/22/13 51 by Tony Romo to Terrance Williams vs. Dallas Cowboys

Individual with Four or More Touchdown Receptions

By Redskins: Never

By Opponent: 11/18/07 Terrell Owens (8-173-4 TDs) at Dallas Cowboys

Individual with Three or More Touchdown Receptions

By Redskins: 10/1/06 Santana Moss (4-138-3 TDs) vs. Jacksonville Jaguars By Opponent: 10/31/10 Calvin Johnson (9-101-3 TDs) at Detroit Lions

Led Team in Both Rushing and Receiving Yards in the Same Game

By Redskins: 1/1/12 Evan Royster (20-113 rushing, 5-52 receiving) at Philadelphia Eagles
By Opponent: 12/29/13 Jerrel Jernigan (2-57-1 TD rushing, 6-90-1 TD receiving) at New York Giants

100-Yard Rusher & 100-Yard Receiver in the Same Game

By Redskins: 11/7/13 Alfred Morris (26-139) & Pierre Garçon (7-119-1 TD) at Minnesota Vikings

By Opponent: 9/15/13 James Starks (20-132-1 TD) & James Jones (11-178), Randall Cobb (9-128-1 TD) at Green Bay Packers

100-Yard Rusher, 100-Yard Receiver & 300-Yard Passer in the Same Game

By Redskins: 9/15/13 Alfred Morris (13-107), Pierre Garçon (8-143-1 TD) & Robert Griffin III (40-26-320-1 INT-3 TDs) at Green Bay Packers

James Starks (20-132-1 TD), James Jones (11-178), Randall Cobb (9-128-1 TD) & Aaron Rodgers (42-34-480-0 INTs-4 TDs) at

By Opponent: 9/15/13 Green Bay Packers

Individual with at Least One Rushing Touchdown and One Receiving Touchdown in the Same Game

By Redskins: 11/15/10 Keiland Williams (16-89-2 TDs rushing, 4-50-1 TD receiving) vs. Philadelphia Eagles

By Opponent: 12/29/13 Jerrel Jernigan (2-57-1 TD rushing, 6-90-1 TD receiving) at New York Giants

Individual with at Least One Rushing Touchdown and One Touchdown Pass in the Same Game

By Redskins: 10/14/12 Robert Griffin III (22-17-182-1 INT-1 TD passing, 13-138-2 TDs rushing) vs. Minnesota Vikings

By Opponent: 11/4/12 Cam Newton (23-13-201-0 INTs-1 TD passing, 8-37-1 TD rushing) vs. Carolina Panthers

No Turnovers

By Redskins: 12/30/12 win vs. Dallas Cowboys, 28-18 By Opponent: 11/17/13 loss at Philadelphia Eagles, 24-16

Touchdown Scored on First Drive

By Redskins: 12/1/13 loss vs. New York Giants, 24-17 By Opponent: 12/22/13 loss vs. Dallas Cowboys, 24-23

DEFENSIVE TOTALS

Held Opponent Under 200 Net Yards of Total Offense

By Redskins: 10/2/11 win at St. Louis Rams, 17-10 (172; 45 rushing, 127 passing)
By Opponent: 11/25/13 loss vs. San Francisco 49ers, 27-6 (190; 100 rushing, 90 passing)

Held Opponent Under 300 Net Yards of Total Offense

By Redskins: 12/29/13 loss at New York Giants, 20-6 (278; 122 rushing, 156 passing)
By Opponent: 12/29/13 loss at New York Giants, 20-6 (251; 91 rushing, 160 passing)

Held Opponent Under 50 Yards Rushing

By Redskins: 10/13/13 loss at Dallas Cowboys, 31-16 (48) By Opponent: 10/30/11 loss at Buffalo Bills, 23-0 (26)

Held Opponent Under 75 Yards Rushing

By Redskins: 12/15/13 loss at Atlanta Falcons, 27-26 (54)
By Opponent: 12/8/13 loss vs. Kansas City Chiefs, 45-10 (65)

Held Opponent Under 100 Yards Rushing

By Redskins: 12/22/13 loss vs. Dallas Cowboys, 24-23 (95) By Opponent: 12/29/13 loss at New York Giants, 20-6 (91)

Held Opponent Under 100 Net Yards Passing

By Redskins: 11/23/08 win at Seattle Seahawks, 20-17 (89) By Opponent: 11/25/13 loss vs. San Francisco 49ers, 27-6 (76)

Held Opponent Under 150 Net Yards Passing

By Redskins: 12/24/11 loss vs. Minnesota Vikings, 33-26 (148) By Opponent: 11/25/13 loss vs. San Francisco 49ers, 27-6 (76)

Interception Return for a Touchdown

By Redskins: 10/27/13 DeAngelo Hall at Denver Broncos (26 yards)

By Opponent: 11/3/13 Sean Lissemore vs. San Diego Chargers (intercepted in end zone)

Individual with Three or More Interceptions

By Redskins: 10/24/10 DeAngelo Hall at Chicago Bears (4)
By Opponent: 10/16/11 Kurt Coleman vs. Philadelphia Eagles (3)

Individual with Two or More Interceptions

By Redskins: 11/3/13 DeAngelo Hall at Denver Broncos (2)
By Opponent: 12/29/13 Trumaine McBride at New York Giants (2)

Seven or More Sacks by Team

By Redskins: 9/29/13 win at Oakland Raiders, 24-14 (7)
By Opponent: 10/30/11 loss at Buffalo Bills, 23-0 (10)

Six or More Sacks by Team

By Redskins: 9/29/13 win at Oakland Raiders, 24-14 (7)
By Opponent: 11/25/13 loss vs. San Francisco 49ers, 27-6 (6)

Five or More Sacks by Team

 By Redskins:
 9/29/13
 win at Oakland Raiders, 24-14 (7)

 By Opponent:
 12/8/13
 loss vs. Kansas City Chiefs, 45-10 (5)

Individual with Four or More Sacks

By Redskins: 12/13/09 Brian Orakpo at Oakland Raiders (4) By Opponent: 12/1/13 Justin Tuck vs. New York Giants (4)

Individual with Three or More Sacks

By Redskins: 12/13/09 Brian Orakpo at Oakland Raiders (4) By Opponent: 12/1/13 Justin Tuck vs. New York Giants (4)

Individual with Two or More Sacks

By Redskins: 12/1/13 Brian Orakpo vs. New York Giants (2) By Opponent: 12/29/13 Justin Tuck at New York Giants (2)

Fumble Returned for Touchdown

By Redskins: 9/9/13 DeAngelo Hall vs. Philadelphia Eagles (75 yards)

By Opponent: 12/11/11 Vince Wilfork vs. New England Patriots (Recovered in end zone)

SPECIAL TEAMS TOTALS

Kickoff Return for a TouchdownBy Redskins: 10/31/10 Brandon Banks at Detroit Lions (96 yards)

By Opponent: 12/8/13 Quintin Demps vs. Kansas City Chiefs (95 yards)

Punt Return for a Touchdown

By Redskins: 10/26/08 Santana Moss at Detroit Lions (80 yards)

By Opponent: 12/8/13 Dexter McCluster vs. Kansas City Chiefs (74 yards)

Blocked Punt

By Redskins: 12/24/06 Vernon Fox at St. Louis Rams
By Opponent: 9/29/13 Rashad Jennings at Oakland Raiders

Missed Extra Point Attempt

By Redskins: 10/28/12 Kai Forbath at Pittsburgh Steelers (blocked)
By Opponent: 12/24/11 Ryan Longwell vs. Minnesota Vikings

Blocked Field Goal Attempt

By Redskins: 11/4/12 DeAngelo Hall vs. Carolina Panthers

By Opponent: 11/3/13 Lawrence Guy (1) & Corey Liuget (1) vs. San Diego Chargers

Blocked Field Goal returned for a TD

By Redskins: 9/24/72 Mike Bass vs. St. Louis Cardinals (32 yards) By Opponent: 1/8/00 Ron Rice vs. Detroit Lions (94 yards)

Individual with Five or More Field Goals

By Redskins: 11/4/07 Shaun Suisham at New York Jets (5) By Opponent: 9/26/11 Dan Bailey at Dallas Cowboys (6)

Individual with Four or More Field Goals

By Redskins: 9/9/12 Billy Cundiff at New Orleans Saints (4) By Opponent: 10/14/12 Blair Walsh vs. Minnesota Vikings (4)

Individual with Three or More Field Goals

By Redskins: 12/22/13 Kai Forbath vs. Dallas Cowboys (3)
By Opponent: 12/3/12 Lawrence Tynes vs. New York Giants (3)

Individual with 70-yard or More Punt

By Redskins: 12/15/02 Craig Jarrett at Philadelphia Eagles (74 yards)
By Opponent: 11/17/13 Donnie Jones at Philadelphia Eagles (70 yards)

Individual with 60-yard or More Punt

By Redskins: 10/27/13 Sav Rocca at Denver Broncos (60 yards)

By Opponent: 12/1/13 Steve Weatherford vs. New York Giants (62 yards)

Individual with 50-yard or More Field Goal

By Redskins: 12/8/13 Kai Forbath vs. Kansas City Chiefs (50 yards)
By Opponent: 12/15/13 Matt Bryant at Atlanta Falcons (51 yards)

Back to Back Kickoff Returns for Touchdowns

By Redskins: 9/23/73 Herb Mul-Key at St. Louis Cardinals (97 yards)
By Opponent: 9/23/73 Don Shy at St. Louis Cardinals (97 yards)

Blocked Punt, Returned for Touchdown

By Redskins: 11/7/04 Walt Harris at Detroit Lions (13 yards)

By Opponent: 9/29/13 Jeremy Stewart at Oakland Raiders (recovered in end zone)

No Punts

By Redskins: 11/5/00 loss at Arizona Cardinals, 16-15 By Opponent: 9/30/62 win vs. St. Louis Cardinals, 24-14





2014 Redskins Bios



JAY GRUDEN HEAD COACH

11th NFL Season // 1st with Redskins

Jay Gruden was named the 29th head coach of the Washington Redskins on January 9, 2014.

Excluding interim coaches, Gruden, 46, became the team's youngest head coaching hire since hiring eventual Pro Football Hall of Famer Joe Gibbs at 40 years of age in 1981. He became the first Redskins coach hired directly from an offensive coordinator role on another team since Norv Turner in 1994.

Before joining the Redskins, Gruden spent his previous three seasons as offensive coordinator for the Cincinnati Bengals. In his tenure in Cincinnati, the Bengals averaged 10 wins a season, making three consecutive playoff appearances and earning an AFC North championship in 2013. Members of the Bengals' offense accounted for seven Pro Bowl selections in his three seasons in Cincinnati.

Gruden was tasked with the development of quarterback Andy Dalton, a 2011 second-round pick. In three seasons together, Gruden helped Dalton to a 30-18 regular season record as a starter (.625), as Dalton's 30 wins in that time frame ranked tied for fifth-most among NFL quarterbacks. Dalton's 80 passing touchdowns rank third-most in NFL history for a quarterback in his first three seasons, trailing only Dan Marino (98) and Peyton Manning (85).

Prior to joining the Bengals, Gruden served two years with the Florida Tuskers of the United Football League from 2009-10. In 2009, Gruden served as offensive coordinator under current Redskins defensive coordinator Jim Haslett as the Tuskers compiled a 6-0 regular season record and earned a UFL championship game berth. In 2010, he assumed the roles of head coach and general manager and led the Tuskers to their second consecutive championship game appearance.

Gruden coached for seven seasons (2002-08) with the Tampa Bay Buccaneers, earning a Super Bowl championship ring as an offensive assistant in 2002. There he worked under his brother, Jon, then the Bucs' head coach, and current Redskins Executive Vice President/General Manager Bruce Allen, the Bucs' general manager from 2004-08. Gruden helped guide the Buccaneers to the team's first league championship, a 48-21 victory in Super Bowl XXXVII.

Gruden also ranks among the most outstanding players and coaches in the history of the Arena Football League, having won six combined league championships – four as a quarterback and two as a head coach. Gruden played quarterback (2002-03) and served as head coach (2004-08) of the AFL's Orlando Predators, all while simultaneously working as an offensive assistant with the Buccaneers. In all, Gruden served as head coach of the Predators for nine seasons (1998-2001 and 2004-08), leading the Predators to four championship game appearances and two league titles as a coach. During a two-year hiatus from coaching the Predators in 2002-03, he returned to the playing field as Orlando's quarterback, leading the Predators to playoff appearances in both seasons.

In his eight seasons as a player in the AFL, Gruden completed 1,673-of-2,775 passes (60.3 percent) for 21,578 yards with 398 touchdowns and 99 interceptions. In addition to his time with Orlando, he spent six seasons (1991-96) at quarterback for the Tampa Bay Storm, winning four AFL titles and being named MVP of ArenaBowl VII in 1993. He was also named the 1992 AFL Most Valuable Player and was honored with induction into the AFL Hall of Fame in 1999.

Gruden played quarterback for four seasons for former Redskins draft pick Howard Schnellenberger at the University of Louisville (1985-88) and was a two-time team MVP.

Gruden was born March 4, 1967 in Tiffin, Ohio. He and his wife, Sherry, have three sons — J.J., Joey and Jack.

GRUDEN FOOTBALL HISTORY

1985-88	Quarterback	University of Louisville
1989	Student Assistant	University of Louisville
1990	Quarterback	Barcelona Dragons (WLAF)
1990	Quarterback	Sacramento Surge (WLAF)
1990-91	Graduate Assistant	University of Louisville
1991-96	Quarterback	Tampa Bay Storm (AFL)
1997	Offensive Coordinator	Nashville Kats (AFL)
1998-2001	Head Coach	Orlando Predators (AFL)
2002-08*	Offensive Assistant	Tampa Bay Buccaneers
2002-03*	Quarterback	Orlando Predators
2004-08*	Head Coach	Orlando Predators
2009	Offensive Coordinator	Florida Tuskers (UFL)
2010	Head Coach	Florida Tuskers
2011-13	Offensive Coordinator	Cincinnati Bengals
2014-Present	Head Coach	Washington Redskins

^{*}Held jobs concurrently

REDSKINS COACHING HISTORY

The Washington Redskins have had 28 different head coaches preside over 29 head coaching tenures in team history.

1.	Lud Wray	1932
2.	Lone Star Dietz	1933-34
3.	Eddie Casey	1935
4.	Ray Flaherty	1936-42
5.	Arthur "Dutch" Bergman	1943
6.	Dudley DeGroot	1944-45
<i>7</i> .	A.G. "Turk" Edwards	1946-48
8.	John Whelchel	1949
9.	Herman Ball	1949-51
10.	Dick Todd	1951 (Interim)
11.	Earl "Curly" Lambeau	1952-53
12.	Joe Kuharich	1954-58
13.	Mike Nixon	1959-60
14.	Bill McPeak	1961-65
15.	Otto Graham	1966-68
	17! T	1070
16.	Vince Lombardi	1969
16. 17.	Bill Austin	1969 1970
17.	Bill Austin	1970
17. 18.	Bill Austin George Allen	1970 1971-77
17. 18. 19.	Bill Austin George Allen Jack Pardee	1970 1971-77 1978-80
17. 18. 19. 20.	Bill Austin George Allen Jack Pardee Joe Gibbs**	1970 1971-77 1978-80 1981-92
17. 18. 19. 20. 21.	Bill Austin George Allen Jack Pardee Joe Gibbs** Richie Petitbon	1970 1971-77 1978-80 1981-92 1993
17. 18. 19. 20. 21. 22.	Bill Austin George Allen Jack Pardee Joe Gibbs** Richie Petitbon Norv Turner	1970 1971-77 1978-80 1981-92 1993 1994-2000
17. 18. 19. 20. 21. 22. 23.	Bill Austin George Allen Jack Pardee Joe Gibbs** Richie Petitbon Norv Turner Terry Robiskie Marty Schottenheimer	1970 1971-77 1978-80 1981-92 1993 1994-2000 2000 (Interim)
17. 18. 19. 20. 21. 22. 23. 24.	Bill Austin George Allen Jack Pardee Joe Gibbs** Richie Petitbon Norv Turner Terry Robiskie	1970 1971-77 1978-80 1981-92 1993 1994-2000 2000 (Interim) 2001
17. 18. 19. 20. 21. 22. 23. 24. 25.	Bill Austin George Allen Jack Pardee Joe Gibbs** Richie Petitbon Norv Turner Terry Robiskie Marty Schottenheimer Steve Spurrier	1970 1971-77 1978-80 1981-92 1993 1994-2000 2000 (Interim) 2001 2002-03
17. 18. 19. 20. 21. 22. 23. 24. 25.	Bill Austin George Allen Jack Pardee Joe Gibbs** Richie Petitbon Norv Turner Terry Robiskie Marty Schottenheimer Steve Spurrier Joe Gibbs**	1970 1971-77 1978-80 1981-92 1993 1994-2000 2000 (Interim) 2001 2002-03 2004-07
17. 18. 19. 20. 21. 22. 23. 24. 25. 26. 27.	Bill Austin George Allen Jack Pardee Joe Gibbs** Richie Petitbon Norv Turner Terry Robiskie Marty Schottenheimer Steve Spurrier Joe Gibbs** Jim Zorn	1970 1971-77 1978-80 1981-92 1993 1994-2000 2000 (Interim) 2001 2002-03 2004-07 2008-09

Pro Football Hall of Famers bolded and italicized.

^{**} Considered both the 20th and 26th head coach in franchise history

WHAT THEY SAID ABOUT GRUDEN'S HIRE

"I'm ecstatic for Jay. From the first time we met I've been a Jay Gruden fan, and I'm grateful for what he did for us, his work with a young quarterback and helping take us where we've been, the last three seasons in the playoffs. I knew he might get this kind of opportunity, of course, so it's not a surprise, and I just wish him all the best."

- Bengals Head Coach Marvin Lewis Coached with Gruden for the Cincinnati Bengals from 2011-13

"Jay's first year was my rookie year, and it was cool coming in together and growing and getting better. One thing that really helped make it smooth for me was that from the start, Jay was big on asking my input, what I'm most comfortable with and any ideas I had. With Jay I had a very positive transition from college to the NFL. I feel fortunate to have had him as my only pro coordinator. He's helped me in a lot of ways."

- Bengals quarterback Andy Dalton Coached by Gruden on the Cincinnati Bengals from 2011-13

"I'm really proud of my brother. He's worked extremely hard to get this opportunity. The Washington Redskins are one of the great NFL franchises. I fully expect him to make the most of this opportunity."

- Monday Night Football analyst Jon Gruden Jay's brother, coached together with Tampa Bay from 2002-08

"I think it was a great hire... The Grudens have a coaching history in that family. The dad worked with the 49ers, and I knew him, and then I know Jon. They're well-suited, they know the ins and outs of this, besides the X's and O's and all that. They know how to handle people, they know what comes with the job, the pressures and all. So I think they did their homework and came up with a guy that will be suited well for the town and for the organization and the football part of it."

- Former Redskins General Manager Bobby Beathard, as told to ESPN 980

"The Washington Redskins got it right Thursday in hiring Jay Gruden as their next head coach."

- Jason Reid of The Washington Post in his Jan. 9 column



On Jan. 9, 2014, Redskins Executive Vice President/General Manager (right) introduced Jay Gruden as the 29th head coach in franchise history. "There's a great history here for the Washington Redskins and there's a lot of pride here," Gruden said. "They [fans] want a winner. They don't expect anything else."

"I called him and left a message. I said, 'Hey, congratulations for this wonderful opportunity that the Redskins have given you and that you're my pride and joy because you've exemplified, more than any of my quarterbacks, perseverance, mental toughness, team above self and just plain stubbornness.' He was my quarterback at Louisville in the first year where we went 2-9. He was my quarterback when we went [3-8] and in the third year we go [3-7-1]. Then for his senior year we go 8-3 and even at 8-3 we couldn't get a bowl yet... He persevered and took the long trip. He didn't go up a smooth trail. He took a winding, hard trail to a head coaching job in the National Football League by being the best quarterback that ever was in Arena Football and being the best coach we've ever had in Arena Football. So now he gets his due reward."

> - Former Coach Howard Schnellenberger Coached Gruden at Louisville from 1985-88

"We are very excited for Jay to seize this incredible opportunity with the Washington Redskins. He was an exceptional player and coach in the AFL for many years and has been a tremendous ambassador for the sport of Arena Football. We are proud of all that Jay has been able to accomplish since he first stepped onto an AFL field in 1991 and we look forward to seeing him do great things in Washington for years to come."

- Arena Football League Commissioner Jerry B. Kurz

THE GRUDEN FILE

GRUDEN BY THE NUMBERS

21,578

Career passing yards in the AFL

4,778

Career postseason passing yards in the AFL, third-most all-time

4,136

Passing yards by the 2013 Bengals, a team record

1999

Year of induction into the AFL Hall of Fame

430

Points scored by the 2013 Bengals, third-most in Cincinnati history

398

Career AFL passing touchdowns

84.0

Percentage of goal-to-go drives culminating in TDs for the 2013 Bengals, tops in the NFL

<u>80</u>

Andy Dalton passing TDs under Gruden, third-most in an NFL player's first three years

13

Combined years as a quarterback in the NCAA, WLAF and AFL

10

NFL seasons coaching with the Buccaneers (2002-08) and Bengals (2011-13)

<u>6</u>

Arena Bowl championships (four as a player, two as a coach)

5

NFL teams, including Gruden's Bengals, to make three playoff appearances from 2011-13

4

Ranking by the AFL on its 2012 list of the league's 25 Greatest Players





AFL HALL OF FAMER - CAREER STATS											
	PASSING RUSHING										
Year	Team	Comp	Att	Pct	Yds	Rating	TD	Int	Att	Yds	TD
1991	Tampa Bay Storm	127	199	63.8	1504	96.4	26	11	17	55	2
1992	Tampa Bay Storm	188	305	61.6	2568	107.6	50	15	13	37	0
1993	Tampa Bay Storm	187	312	59.9	2526	99.9	41	14	15	15	1
1994	Tampa Bay Storm	206	368	56.0	2622	98.1	49	12	9	32	2
1995	Tampa Bay Storm	198	352	56.3	2787	100.2	45	11	20	7	0
1996	Tampa Bay Storm	274	443	61.9	3616	114.0	70	14	8	-14	0
2002	Orlando Predators	310	501	61.9	3621	101.1	68	20	7	-4	0
2003	Orlando Predators	183	295	62.0	2334	123.5	49	2	3	2	0
TOTAL		1673	2775	60.3	21578	105.7	398	99	92	130	5

HONORS: Most Valuable Player (1992), First-Team All-Arena (1992), All-Star Game (1993), First-Team All-Arena (1995), 10th Anniversary Team (1996), AFL Hall of Fame Inductee (1999), All-ArenaBowl Team (1999), Second-Team 15th Anniversary Team (2001), 20 Greatest Players - No. 4 (2006), 25 Greatest Players - No. 4 (2012)

ARENABOWL APPEARANCES: ArenaBowl V Champion (Quarterback, Tampa Bay Storm, 1991), ArenaBowl VII Champion* (Quarterback, Tampa Bay Storm, 1993), ArenaBowl XI Champion (Quarterback, Tampa Bay Storm, 1996), ArenaBowl XII Champion (Head Coach, Orlando Predators, 1998), ArenaBowl XIII Runner-up (Head Coach, Orlando Predators, 1999), ArenaBowl XIV Champion (Head Coach, Orlando Predators, 2000), ArenaBowl XX Runner-up (Head Coach, Orlando Predators, 2006)

* Named ArenaBowl VII Most Valuable Player

AFL COACHING RECORD: 93-61 (.604)



SEAN MCVAYOFFENSIVE COORDINATOR

6TH NFL SEASON // 5TH WITH REDSKINS

Sean McVay was named the Redskins' offensive coordinator on January 15, 2014. McVay enters the 2014 season in his new role after three seasons as the team's tight ends coach (2011-13) and one as an offensive assistant (2010).

In 2013, McVay was instrumental in the development of rookie tight end Jordan Reed, who compiled 45 receptions for 499 yards – both Redskins' single-season rookie tight end records – despite Reed playing in only nine games. Under McVay's tutelage, Reed joined Chris Cooley (2004) as the only Redskins tight ends named to the PFWA All-Rookie Team. In addition, McVay helped tight end Logan Paulsen from an undrafted free agent into a 30-game starter from 2010-13, with Paulsen increasing his reception totals each season.

During Washington's NFC East championship season in 2012, McVay's unit produced despite losing starting tight end Fred Davis to a torn Achilles tendon in Week 7. Davis had led the team in both receptions (24) and receiving yards (325) through seven games before being placed on the Reserve/Injured list. McVay guided a unit that provided reliable receiving options on top of contributing significantly as blockers to the Redskins' league-leading 2,709 rushing yards.

In 2011, McVay played an integral role in Davis' emergence, as the thenfourth-year tight end surpassed his previous career highs despite playing in only 12 games. Davis caught 59 passes for 796 yards, the second-highest total on the team in both categories. Before missing the final four games of the season, Davis was on pace to set a franchise record in receiving yards by a tight end and was on pace to post the first 1,000-yard receiving season by a tight end in Redskins history.

McVay served as an offensive assistant to the Redskins in 2010, in addition to working with the tight ends during the final four weeks of the season following coach Jon Embree's departure. The Redskins offense ranked eighth in the NFL in passing yards per game (244.6) and tight end Chris Cooley ranked second among NFL tight ends in receptions (77) and third in receiving yards (849). The offensive unit also set a franchise record for completions in a season (349), and registered a touchdown pass in 15 consecutive games for the first time in team history. The Redskins' offense led the NFL with nine completions of at least 50 yards, including one in four consecutive games for the first time since 1987.

McVay joined the Redskins prior to the 2010 season after an undefeated regular season with the Florida Tuskers of the United Football League (UFL), where current Redskins Defensive Coordinator Jim Haslett served as the head coach. The Tuskers finished a perfect 6-0 before losing in the UFL's inaugural championship game. McVay served as the Tuskers tight ends coach in addition to working closely with the team's running backs. McVay originally entered the National Football League as an offensive assistant with the Tampa Bay Buccaneers in 2008.

During his time in Tampa Bay, McVay worked closely with wide receiver Antonio Bryant, who recorded career highs in receptions (83), receiving yards (1,248), and touchdowns (seven), en route to winning The Sporting News Comeback Player of the Year Award.

McVay graduated from Miami University (Ohio) where he played wide receiver from 2004-07, earning Miami's Scholar-Athlete Award in 2007. His grandfather, John, served in various roles – including vice president/director of football operations from 1983-94 – for the San Francisco 49ers from 1979-95, overseeing five Super Bowl championship squads and earning induction into the 49ers Hall of Fame in 2013.

MCVAY FOOTBALL HISTORY

2004-07Wide Receiver2008Coaching Assistant2009Tight Ends Coach2010Offensive Assistant2011-13Tight Ends Coach2014-PresentOffensive Coordinator

Miami University Tampa Bay Buccaneers Florida Tuskers (UFL) Washington Redskins Washington Redskins Washington Redskins



JIM HASLETT

Defensive Coordinator

30TH NFL SEASON // 5TH WITH REDSKINS

Jim Haslett, who has experienced success in all facets of the National Football League, including as a player, coordinator and head coach, enters his fourth season as the Redskins' defensive coordinator in 2014 after having joined the team on January 15, 2010. He is the only person to be recognized as a College Football Hall of Famer (2001), AP NFL Coach of the Year (2000) and AP Defensive Rookie of the Year (1979).

Haslett is a veteran of 29 NFL seasons, including nine as a player, 13 as an assistant coach and seven as a head coach. Upon joining the Redskins as the team's defensive coordinator prior to the 2010 season, he immediately began emphasizing the importance of turnovers after assuming control of a unit that had produced only 71 takeaways in a four-year span from 2006-09, the Redskins' lowest in a four-year timeframe since the 1970 merger. In Haslett's four years from 2010-13, the Redskins accumulated 105 takeaways, the team's highest four-year total since recording 110 across the 2002-05 seasons.

In 2012, Haslett and his staff sent three linebackers to the Pro Bowl, including second-team All Pro London Fletcher, who won the NFC Defensive Player of the Month award for December. Haslett's unit was in the top five in the NFL in takeaways, rushing yards allowed and passes defensed in 2012 despite losing two starters for the season in Week 2. The Redskins finished fourth in the NFC and tied for fifth in the NFL with 31 takeaways. The Redskins' 31 takeaways were the team's most since registering 34 in 2001. The Redskins had seven games in which they registered two or more interceptions for the first time since 1999, coincidentally the last time they were crowned NFC East division champs until 2012. The Redskins finished the season as one of seven teams in the league to allow fewer than 100 rushing yards per game (95.8), ranking third in the NFC, fifth in the NFL and 11th-best in team history.

In 2011, Haslett's defense vastly improved in its second year in a 3-4 scheme, finishing as the 13th-ranked defense in the league after ranking 31st in 2010. His defensive secondary also improved to 12th in the NFL in passing yards allowed per game (222.1) after ranking 31st (261.7) in 2010. His unit produced 41 sacks in 2011, the most for the Redskins since 2000 (45).

Haslett was instrumental in helping transition veteran defensive lineman Barry Cofield from a 4-3 defensive tackle to the nose tackle position as well as help transition rookie linebacker Ryan Kerrigan to a two-point stance after playing defensive end throughout college at Purdue. His tutelage of Kerrigan paid dividends instantly, as the rookie caused a turnover in three of his first four career NFL games (one interception vs. NYG, and a forced fumble in games at DAL and at STL) and was named the NFL's Defensive Rookie of the Month for September. With Haslett's revamped defensive line of Cofield, free agent acquisition Stephen Bowen and a careerbest season from Adam Carriker, linebacker London Fletcher amassed an NFL-high and career-high 166 tackles in 2011. Fletcher was also named to

the Associated Press 2011 NFL All-Pro Team.

In 2010, Haslett transitioned the Redskins into a 3-4 scheme, a move that helped the team increase its takeaways. The Redskins' 27 takeaways and 14 interceptions were both the team's highest total since 2005. His unit produced three Pro Bowlers, Fletcher, linebacker Brian Orakpo and cornerback DeAngelo Hall, with Hall being named the game's Most Valuable Player. Hall tied a career high with six interceptions in 2010, including an NFL record-tying four-interception performance at Chicago in Week 7. Haslett's scheme helped Orakpo become one of the league's predominant edge rushers, as Orakpo became the first Redskins player ever selected to Pro Bowls in each of his first two seasons.

Haslett served as the head coach for the New Orleans Saints from 2000-05 and was the interim head coach for the St. Louis Rams for a portion of the 2008 season. Haslett previously served as defensive coordinator of the New Orleans Saints in 1996, the Pittsburgh Steelers from 1997-99 and the St. Louis Rams in 2006, 2007, and for the first four games of 2008 before being elevated to head coach. Haslett spent the 2009 season coaching the UFL's Florida Tuskers, which he led to a perfect 6-0 regular season record and a championship game appearance and earning UFL Coach of the Year honors

During Haslett's first head coaching stint, the Saints were 42-38 during his first five seasons, including one NFC West Championship, with just one losing season (7-9 in 2001). He was a unanimous selection as Associated Press NFL Coach of the Year in 2000, when he led the Saints to their first playoff victory in franchise history. He was also honored as NFL Coach of the Year by The Sporting News and Pro Football Weekly.

Prior to becoming the Saints' head coach, Haslett made his mark as defensive coordinator in Pittsburgh, where he helped the Steelers win the AFC Central division in 1997. In his three years there, Haslett guided his defense to NFL rankings of sixth, 12th, and 11th, respectively. The units were particularly stout against the run, leading the league twice, and finishing third once, in rushing yards allowed per attempt. Linebacker Chad Brown, linebacker Levon Kirkland (twice), safety Carnell Lake (twice), defensive tackle Joel Steed and cornerback Rod Woodson all earned Pro Bowl selections under Haslett's watch.

Haslett began his NFL coaching career as the Los Angeles Raiders' line-backers coach in 1993. After two seasons there, he took the same role in New Orleans in 1996, before being promoted to defensive coordinator in 1997. Haslett also served as defensive coordinator for the World League of American Football's Sacramento Surge (1991-92) and the University at Buffalo (1989-90), where he joined the coaching profession in 1988 as line-backers coach.

Haslett originally entered the NFL as a second-round draft choice of the Buffalo Bills in 1979. As an inside linebacker, he would go on to win Associated Press Defensive Rookie of the Year that season and followed it up with an All-Pro selection in 1980. He played seven seasons for the Bills (1979-85) and was later named to the franchise's Silver Anniversary Team. Haslett finished his playing career with the New York Jets in 1987.

Haslett was born December 9, 1955, in Pittsburgh, where he attended Avalon High School. He played collegiately at Indiana University of Pennsylvania, where he was a four-time Little All-America selection, playing defensive end and linebacker. He was inducted into the College Football Hall of Fame in 2001.

Haslett is married to his wife, Beth, with whom he has three children. His oldest daughter, Kelsey, is a Clemson graduate. His son, Chase, is a quarterback at Indiana University of Pennsylvania, and his youngest daughter, Libby, is entering her freshman year of college. The family currently resides in Ashburn, Va.

HASLETT FOOTBALL HISTORY

1979-86	Linebacker	Buffalo Bills
1987	Linebacker	New York Jets
1988	Linebackers Coach	University at Buffalo
1989-90	Defensive Coordinator	University at Buffalo
1991-92	Defensive Coordinator	Sacramento Surge (WLAF)
1993-94	Linebackers Coach	Los Angeles Raiders
1995	Linebackers Coach	New Orleans Saints
1996	Defensive Coordinator	New Orleans Saints
1997-99	Defensive Coordinator	Pittsburgh Steelers
2000-05	Head Coach	New Orleans Saints
2006-08	Defensive Coordinator	St. Louis Rams
2008	Head Coach	St. Louis Rams
2009	Head Coach	Florida Tuskers (UFL)
2010-Present	Defensive Coordinator	Washington Redskins



BEN KOTWICA

Special Teams
Coordinator

8TH NFL SEASON // 1ST WITH REDSKINS

Ben Kotwica was named as the Redskins' special teams coordinator on January 15, 2014.

Kotwica is entering his eighth NFL season after spending the first seven years of his NFL career in various coaching capacities with the New York Jets. Before assuming the role of coordinator in 2013, Kotwica assisted with the Jets' special teams in multiple roles across the 2007-12 seasons.

The Jets accounted for 10 combined kick and punt return touchdowns during his time as an assistant, tied for most in the AFC and tied for second-most in the NFL. The Jets averaged a league-best 24.6 yards per kick return in those six seasons and had a kick returner finish in the Top 5 in the NFL in kick return four times (Joe McKnight, 2012; Joe McKnight, 2011; Brad Smith, 2010; and Leon Washington, 2007). Kotwica helped Leon Washington earn his first career Pro Bowl berth as a kick returner following the 2008 season.

In addition to his football career, Kotwica's background includes his time as a decorated officer who spent eight years in the United States Army after graduating from the United States Military Academy at West Point. His military career included operations in Bosnia-Herzegovina, Korea and Iraq.

Kotwica was commissioned as a 2nd Lieutenant in the Aviation Branch of the Army and was selected to fly the AH-64 Apache Longbow, the world's best attack helicopter. He was an Attack Helicopter Platoon Leader in support of the 82nd Airborne Division from 1998-2001, where he was responsible for the health and welfare of 20 soldiers.

In 2000, Kotwica deployed to Bosnia-Herzegovina for eight months before returning to the states to attend the Aviation Captain Career course. He completed the course in the top 10 percent of his class. Two years later, he returned overseas to Camp Page, Korea where he served as a Military Intelligence Officer for six months. In early 2003, he was selected to serve as the Battalion Executive Officer for a unit comprised of more than 300 soldiers, 24 attack helicopters and more than \$400 million worth of equipment.

In January 2004, he briefly returned to Fort Hood, Texas to serve as the Training Officer for the 1st Calvary Division. Two months later, he deployed in support of Operation Iraqi Freedom II, serving as a Combat Attack Helicopter Commander and flying more than 1,000 combat hours in support of five maneuver Brigades within the 1st Calvary Division. His missions included convoy security operations; VIP escorts for former President George W. Bush, former Secretary of Defense Donald Rumsfeld and

former Secretary of State Condoleezza Rice; and search and destroy missions to suppress insurgent activities.

During his service, Kotwica was awarded with the Army Achievement Medal, the Army Commendation Medal, the Meritorious Service Medal and the Bronze Star.

Kotwica played at Army from 1993-96 and was a three-year starter at linebacker. He was the captain of the only 10-win team in Army history, leading the Black Knights to a 10-2 record and the program's most recent Commander-in-Chief's Trophy in 1996.

Kotwica and his wife, Christina, have four children: daughters, Analyssa and Arianna, and sons, Christian and Brayden.

KOTWICA FOOTBALL HISTORY

2007-08 2009-12	Quality Control – Defense/Special Teams Assistant Special Teams Coach	New York Jets
2013 2014-Present	Special Teams Coordinator	New York Jets ashington Redskins



BRIAN BAKER

OUTSIDE LINEBACKERS

19TH NFL Season // 1st with Redskins

Brian Baker was named the Redskins' outside linebackers coach on January 15, 2014.

Baker joined the Redskins with 30 years of coaching experience to his credit, the last 18 at the NFL level. Prior to coming to Washington, he served as the Cleveland Browns' outside linebackers coach, helping the Browns finish third in the AFC and ninth in the NFL in total defense (332.4 yards per game).

Baker spent the 2011-12 seasons as the defensive line coach with the Dallas Cowboys. Under Baker, nose tackle Jay Ratliff earned a Pro Bowl selection in 2012, and Baker also contributed to the Pro Bowl selections of linebackers DeMarcus Ware and Anthony Spencer as part of his responsibilities overseeing the pass rush.

Prior to his time in Dallas, Baker spent two seasons as the Carolina Panthers' defensive line coach from 2009-10. In 2010, defensive end Charles Johnson led the Panthers with 11.5 sacks, tied for the fourth-most in the NFL. In 2009, defensive end Julius Peppers led the team with 10.5 sacks en route to a Pro Bowl selection.

Baker spent three seasons coaching the St. Louis Rams' defensive line alongside current Redskins Defensive Coordinator Jim Haslett in 2006-08. In 2008, his unit notched 20 of the team's 30 sacks. In 2006, defensive end Leonard Little tied for fifth in the league with 13.0 sacks, while defensive tackle La'Roi Glover finished sixth among NFC defensive tackles with 5.5 sacks.

From 2001-05, Baker worked in various capacities for the Minnesota Vikings, serving as defensive line coach in 2001 and 2004-05 and as line-backers coach from 2002-03. He helped defensive tackle Kevin Williams earn his first of six Pro Bowl selections following the 2004 season. That season, Williams recorded a career-best 11.5 sacks and was selected to the AP All-Pro team. Along with Williams, defensive end Lance Johnstone totaled 11 sacks in 2004 to give the Vikings the third-most prolific sack duo in the league that year with 22.5.

Baker was the Detroit Lions' defensive line coach from 1997-2000, helping defensive linemen Robert Porcher (1997 and 1999) and Luther Elliss (1999 and 2000) earn Pro Bowl selections. In 1999, Porcher registered 15

sacks, the most by any Lion in a single-season since sacks became official in 1982.

Baker made his NFL coaching debut as the defensive line coach with the San Diego Chargers in 1996 after spending 12 years on the collegiate level. He had stints at Georgia Tech (1987-95), Army (1986) and Maryland (1984-85). While with Georgia Tech, the Yellow Jackets claimed the 1990 National Championship as the nation's only unbeaten team with an 11-0-1 record.

A native of Baltimore, Baker played outside linebacker at the University of Maryland from 1980-83 and helped the Terps win the Atlantic Coast Conference in 1983. After his playing career, he helped coach outside linebackers as a student coach and graduate assistant from 1984-85 and earned a degree in marketing in 1985. Baker and his wife, Nevada, have three daughters, Nicole, Jade and Jasmine.

BAKER FOOTBALL HISTORY

1984	Student Coach	Maryland
1985	Graduate Assistant	Maryland
1986	Fullbacks Coach	Ármy
1987-94	Linebackers Coach	Georgia Tech
1995	Defensive Coordinator/Lineba	ckers Coach Georgia Tech
1996	Defensive Line Coach	San Diego Chargers
1997-2000	Defensive Line Coach	Detroit Lions
2001	Defensive Line Coach	Minnesota Vikings
2002-03	Linebackers Coach	Minnesota Vikings
2004-05	Defensive Line Coach	Minnesota Vikings
2006-08	Defensive Line Coach	St. Louis Rams
2009-10	Defensive Line Coach	Carolina Panthers
2011-12	Defensive Line Coach	Dallas Cowboys
2013	Outside Linebackers Coach	Cleveland Browns
2014-Present	Outside Linebackers Coach	Washington Redskins



BRADFORD BANTA

Assistant Special Teams

18TH NFL Season // 1st with Redskins

Bradford Banta was named the Redskins' assistant special teams coach on February 4, 2014.

Prior to joining the Redskins, Banta spent six seasons with the Detroit Lions in various coaching capacities. From 2012-13, Banta served as the Lions' assistant linebackers coach. Under his guidance in 2012, the Lions linebacker corps of Stephen Tulloch, Justin Durant and DeAndre Levy led the Lions in total tackles, finishing with 112, 103 and 81, respectively. In 2013, he contributed to a breakout season for Levy, who led all NFL linebackers with six interceptions.

Banta served as the Lions' assistant special teams coach for four seasons from 2008-11. Banta helped John Wendling tie for first in the NFL in special teams tackles over the 2010-12 seasons (51). Under Banta in 2011, kicker Jason Hanson finished with 126 points, the fourth-best single-season total in Lions history, and Hanson's five 50-yard field goals made him the first player in NFL history to kick 50 50-yard field goals in his career.

In 2010, the Lions' kick return unit was the third-most improved unit in the NFL in kickoff return average with 3.5 more yards per return than in 2009. Detroit also had the NFL's 10th-most significant improvement in punt return average in 2010 (8.8 avg. in 2009, 12.1 avg. in 2010). Detroit had the fourth-most improved kickoff coverage unit, allowing an average of 2.7 less yards per each kick return in 2010.

Before joining the Lions as a coach in 2008, Banta spent the 2007 season as a tight ends coach for the University of Tennessee-Chattanooga.

After being drafted by the Indianapolis Colts in the fourth round of the 1994 NFL Draft, Banta spent six seasons with the Colts and established himself as one of the league's best long snappers. He joined the New York Jets for the 2000 season before playing three seasons with the Detroit Lions from 2001-03. He finished his 11-year playing career with Buffalo in 2004.

Upon his retirement from the NFL, Banta worked with George Wright Construction, as a supervisor, for a year and in Chase's Home Financial Division for nearly two years in Chattanooga, Tenn.

Banta was a two-year starter at tight end at the University of Southern California (1989-93) as well as a four-time letter-winner. He earned Honorable Mention All-Pac 10 Conference honors as a junior and senior and received his bachelor's degree in communications with a minor in sociology in 1993.

A native of Baton Rouge, La., Banta was a Parade All-American as a senior at University High School and helped them to the state champion-ship (1988) while playing tight end and linebacker. He and his wife, Amy, have three children.

BANTA FOOTBALL HISTORY

1989-93	Tight End	University of Southern California
1994-99	Tight End/Long Snapp	
2000	Tight End/Long Snapp	per New York Jets
2001-03	Tight End/Long Snapp	per Detroit Lions
2004	Tight End/Long Snapp	
2007		University of Tennessee-Chattanooga
2008-11	Assistant Special Team	s Coach Detroit Lions
2012-13	Assistant Linebackers (Coach Detroit Lions
2014-Present	Assistant Special Team	ns Coach Washington Redskins



MALCOLM BLACKEN

DIRECTOR OF
PLAYER DEVELOPMENT

17th NFL Season // 8th with Redskins

Malcolm Blacken enters his second season as the Redskins' Director of Player Development in 2014 after being named to the position on March 13, 2013.

Blacken's hiring served to start his third stint with Washington, having previously served as a strength and conditioning coach for the Redskins on two previous occasions (1996-2000 and 2010). In his last season in Washington in 2010, Blacken was responsible for assisting Ray Wright in all aspects of the Redskins' strength and conditioning program.

From 2011-12, Blacken served as the Director of Speed, Strength & Conditioning for the University of Colorado. He worked directly with the football program on a day-to-day basis while overseeing the speed, strength and conditioning needs of all 16 of Colorado's varsity programs.

In between his first two stops in Washington, Blacken spent nine years as Detroit Lions' strength and conditioning coach from 2001-09. Blacken was an assistant strength coach for the University of Virginia's football program in 1995 and worked with all other sports in the Cavaliers' athletic department as well. For three years (1992-94), Blacken served as the head strength and conditioning coach for George Mason University, where he oversaw the program for all of the university's varsity sports.

Blacken began his coaching career at the University of South Carolina in 1990-91 as the football program's assistant strength and conditioning coach.

Blacken graduated from Virginia Tech in 1989 with bachelor's degrees in art and physical education. He was a Hokies running back from 1984-88 and was a four-time letter winner. While at Virginia Tech, Blacken was a two-time winner of the Super Iron Hokie Award (1987-88), which is given yearly to the football program's strongest player at each position.

Off the field, Blacken is an accomplished artist whose paintings have been displayed across the country. Recently, he participated in the 2014 NFLPA Smocks & Jocks Jazz Brunch and Art Auction during Super Bowl Week in New York City. More about Blacken's art can be be accessed by visiting ArtByMalcolm.com.



JACOB BURNEY

DEFENSIVE LINE

20th NFL Season // 5th with Redskins

Jacob Burney enters his fifth season with the Washington Redskins in 2014 after being named the Redskins' defensive line coach on January 21, 2010.

In 2013, despite shuffling through defensive ends because of injuries and a suspension, Burney oversaw a group that helped the Redskins rank as the fourth-best in the NFL on third downs (34.0 percent). His unit was particularly disruptive in the run game, tying for second in the NFL in negative rushing plays forced (72).

In 2012, Burney's line helped the defense hold opponents to 95.8 rushing yards per game, which ranked fifth in the NFL and was the 11th-best figure in team history. Nose tackle Barry Cofield had a team-best 35 quarterback pressures/hits as credited by the coaching staff. Cofield and defensive end Stephen Bowen were both voted as defensive captains at midseason, after which point the team concluded with a seven-game winning streak and its first NFC East title since 1999.

In 2011, Burney's defensive line surpassed their full-season sack output from 2010 (9.0) by Week 7, finishing with 18.0 sacks on the year. The line accounted for 44 percent of the team's 41 sacks that season compared to 31 percent of the team's 29 sacks from 2010. The defensive line helped make the Redskins' pass rush one of the most multi-faceted threats in the NFL in 2011. With defensive ends Stephen Bowen (6.0) and Carriker's (5.5) sack totals combined with linebackers Ryan Kerrigan (7.5) and Brian Orakpo (9.0), the Redskins were one of only three NFL teams to have four players with at least 5.5 sacks on the season.

Burney's unit helped the overall defense improve to the 13th-ranked defense in the league from 31st a year before. Carriker's 5.5 sacks in 2011 surpassed his combined total of 3.5 sacks during his first four seasons in the NFL. Cofield, playing at nose tackle for the first time in his career, led all interior linemen with eight pass deflections, while helping free up line-backer London Fletcher to lead the league in tackles with a career-high 166.

In 2010, Burney's defensive line occupied offensive linemen to help free Orakpo and Fletcher to make plays en route to Pro Bowl appearances. His unit helped hold eventual Super Bowl champion Green Bay to 13 points in a Week 5 overtime win, Green Bay's lowest output of the season.

Prior to coming to Washington, Burney spent seven seasons in Denver (2002-08), following stints with Carolina (1999-2001) and Cleveland/Baltimore (1994-98).

Over the course of Burney's seven years in Denver, the Broncos allowed the 10th-fewest yards and 12th-fewest rushing yards in the NFL. They ranked in the top five in rush defense three times during that span.

In 2007, Burney's group recorded nine takeaways (seven fumble recoveries and two interceptions), which led the AFC and ranked second in the NFL among defensive lines. He was instrumental in the development of 2006 fourth-round draft pick Elvis Dumervil, who recorded 26 sacks over his first three seasons, including 12.5 in 2007, his first year as a starter. That

total was sixth in the league and Dumervil's four takeaways tied for the most among NFL defensive linemen.

Burney coached defensive ends in 2006 when Denver was one of just three NFL clubs to have a trio of defensive ends register at least six sacks. In 2005, Denver finished 13-3 en route to an AFC West division title, thanks in large part to a run defense that surrendered just 85.2 yards per game, the second-best mark in the NFL. Twice that season the Broncos held opponents to less than 20 yards rushing in a game.

Burney's 2004 defensive line helped the Denver defense rank fourth overall and fourth against the run. Defensive end Reggie Hayward racked up a career-high 10.5 sacks, a figure that ranked third in the AFC that season. The year prior, in 2003, Denver also ranked fourth in the league in overall defense, while defensive end Bertrand Berry racked up a career-high 11.5 sacks and fellow defensive ends Hayward and Trevor Pryce had 8.5 apiece. Pryce was a Pro Bowl selection in 2002 in leading a defense that finished sixth overall in the league and fourth against the run.

In Burney's final two seasons in Carolina (2000-01), the Panthers registered 74 takeaways, which was the fourth-highest total in the league over that period. In 2001, defensive end Mike Rucker registered a career-high and team-leading nine sacks.

Before joining Carolina, Burney spent five seasons with Cleveland/Baltimore as defensive line coach. In his first year with the Browns in 1994, he oversaw a defensive line that helped their defense surrender only 204 points (12.75 per game), nine rushing touchdowns and 3.6 yards per rush attempt. In his final season with the franchise, in Baltimore in 1998, Burney helped develop defensive end Michael McCrary into a Pro Bowl starter, while the defense ranked sixth in the league.

Before entering the professional coaching ranks, Burney spent 11 years coaching on the college level, including stops at New Mexico (1983-86), Tulsa (1987), Mississippi State (1988), Wisconsin (1989), UCLA (1990-92) and Tennessee (1993). He coached the defensive line at each stop, except for Mississippi State where he tutored the inside linebackers.

Burney was a three-time All-Southern Conference selection at Tennes-see-Chattanooga, where he earned a bachelor's degree in 1981. A native of Chattanooga, Burney was born Jan. 24, 1959. He and his wife, Madrinna Patton, have two sons: Jacob, who was a four-year letter winner at Bucknell (2002-05) and Benjamin, who was an honorable mention All-Big 12 cornerback as a senior at Colorado in 2009.

BURNEY FOOTBALL HISTORY

1978-80	Defensive Lineman	Tennessee-Chattanooga
1983-86	Defensive Line Coach	New Mexico
1987	Defensive Line Coach	Tulsa
1988	Inside Linebackers Coa	ch Mississippi State
1989	Defensive Line Coach	Wisconsin
1990-92	Defensive Line Coach	UCLA
1993	Defensive Line Coach	University of Tennessee
1994-98	Defensive Line Coach	Cleveland Browns/Baltimore Ravens
1999-2001	Defensive Line Coach	Carolina Panthers
2002-04	Defensive Line Coach	Denver Broncos
2005-06	Defensive Line/Ends C	oach Denver Broncos
2007-08	Defensive Line Coach	Denver Broncos
2010-Present	Defensive Line Coach	Washington Redskins



SHANE DAY

Assistant Offensive Line

6TH NFL SEASON // 1ST WITH REDSKINS

Shane Day joined the Redskins as an assistant offensive line coach on February 4, 2014.

Day joins the Redskins with 13 years of coaching experience across the high school, collegiate and professional levels. He spent the 2012-13 seasons as the quarterbacks coach for the University of Connecticut. In 2013, Day helped the Huskies reverse an 0-9 start to the season, helping the team throw for seven touchdowns to only one interception in a three-game winning streak to close the season after adding play-calling duties.

Day is a veteran of five NFL seasons, having assisted the San Francisco 49ers in a quality control role from 2007-09 and coaching quarterbacks for the Chicago Bears from 2010-11. As a member of the Bears' staff, Day helped the Bears to an 11-5 record in 2010, securing an NFC North championship and an NFC Championship Game appearance. He worked along-side offensive coordinator and former NFL head coach Mike Martz during his time in Chicago.

Prior to his time with the Bears, Day spent three seasons with the San Francisco 49ers, helping the team's quarterbacks in 2007, running backs in 2008 and offensive line in 2009. During Day's time in San Francisco, running back Frank Gore gained 3,258 rushing yards, fifth-most in the NFL in that three-year span.

Day was an offensive quality control coach at Michigan in 2005-06. Among his duties in Ann Arbor were the evaluation of quarterback recruits and the development of the quarterbacks already in the program. Day helped the Wolverines earn a berth in the 2007 Rose Bowl against USC.

Day began his coaching career at Auburn (Wash.) Riverside H.S., where he spent one season coaching the wide receivers (2001) and three overseeing the quarterbacks (2002-04), adding the duties of offensive coordinator during his final two years.

Day played collegiate football as a wide receiver at Rhodes College in Memphis, Tenn., where he also lettered in baseball. A native of Manhattan, Kan., he graduated from Kansas State in 1999 with a degree in English.

Day and his wife Christie are the parents of a daughter, Vivienne.

DAY FOOTBALL HISTORY

ı			
I	2001	Wide Receivers Coach	Auburn (Wash.) Riverside H.S.
I	2002	Quarterbacks Coach	Auburn (Wash.) Riverside H.S.
I	2003-04	Quarterbacks Coach/O.C.	Auburn (Wash.) Riverside H.S.
I	2005-06	Offensive Quality Control	Michigan
I	2007-09	Offensive Quality Control	San Francisco 49ers
I	2010-11	Quarterbacks Coach	Chicago Bears
I	2012-13	Quarterbacks Coach	UConn
I	2014-Present	Assistant Offensive Line Cod	ich Washington Redskins
ı			



CHAD ENGLEHART

Assistant Strength and Conditioning

5TH NFL SEASON // 5TH WITH REDSKINS

Chad Englehart is entering his fifth season with the Redskins as the team's assistant strength and conditioning coach.

Prior to joining the Redskins, Englehart served as the head strength and conditioning coach with the Florida Tuskers of the United Football League in 2009. He was a member of Redskins Defensive Coordinator Jim Haslett's staff, who at the time was the Tuskers' head coach. The Tuskers finished with a perfect 6-0 regular season record before losing in the UFL's inaugural championship game.

In 2008, Englehart served as director of strength and conditioning at X-Cel Sports Performance in Louisiana. Before that, he was head strength and conditioning coach at HS2 Athletic Performance in Mandeville, La. (2007) and at the University of New Orleans (2006).

Englehart holds an M.S. in human movement with a concentration in corrective exercise from A.T. Still University. He also holds a B.S. in kinesiology with a concentration in exercise science from Southeastern Louisiana University. He is a certified strength and conditioning specialist with the National Strength and Condition Association and is a Performance Enhancement Specialist and Corrective Exercise Specialist with the National Academy of Sports Medicine (NASM). Englehart also holds certifications with USA Weightlifting and USA Track and Field in addition to a Functional Movement Screen and TRX Suspension Training certifications as well as a Fitness Nutrition Specialist certification from the NASM.

Englehart and his wife, Lyndsey, have two daughters, Blair and Elise.



CHRIS FOERSTER

OFFENSIVE LINE

22st NFL Season // 5th with Redskins

Chris Foerster is entering his 22nd season of developing some of the game's top offensive linemen in 2014 in his fifth season as Offensive Line Coach of the Washington Redskins.

Foerster presided over the offensive line partially responsible for the NFL's top rushing attack across the 2012-13 seasons, helping the Redskins amass a league-leading 4,873 in that two-season span. Washington (5.01) was one of only two NFL teams to average at least 5.0 yards per carry across those two years. In 2013, Foerster's unit powered the Redskins to the fifthmost rushing yards in the league (2,164) and helped the Redskins rush for 2,000 yards in consecutive seasons for the first time since 2005-06. He oversaw the continued development of tackle Trent Williams, who earned his second consecutive Pro Bowl berth for his play in 2013.

Foerster led a unit in 2012 that was maligned by many before the start of the season but proved to be one of the league's most productive and most consistent groups. Behind Foerster's unit, Washington rushed for a team-record 2,709 yards, marking the franchise's first team rushing crown since 1933, the team's second year of existence. The line was an integral part of Washington's first NFC East championship since 1999, blocking for the team's young backfield in 2012 that featured rookie quarterback Robert Griffin III (who set the NFL rookie record for passer rating - 102.4), rookie

quarterback Kirk Cousins (who threw for a team-season-high 329 yards in his only start) and rookie running back Alfred Morris (who became the team record holder for rushing yards in a season - 1,613).

In 2011, Foerster played an integral role in developing an offensive line that featured 10 different starting combinations in 16 games. Foerster helped groom two rookies as starters, as undrafted rookie tackle Willie Smith and seventh-round rookie guard Maurice Hurt started a combined 11 games for the Redskins in Weeks 9-16. The line helped pave the way for three different rushers to compile a total of six 100-yard single-game rushing performances, including three by rookie running back Roy Helu, two by rookie running back Evan Royster, and one by running back Ryan Torain

During the 2010 season, Foerster molded an offensive line featuring four new starters into a unit that helped Washington feature one of the league's most explosive downfield passing attacks. The protection of Foerster's line played an integral role in allowing the Redskins to lead the league in 50-plus-yard receptions in 2010 (nine). He continues to help develop left tackle Trent Williams, the team's 2010 first-round pick (fourth overall), who started 14 games as a rookie.

Prior to joining the Redskins in 2010, Foerster spent two years as the offensive line coach of the San Francisco 49ers. In 2009, Foerster's line helped running back Frank Gore rush for 1,120 yards, the second-highest total of his career and his fourth consecutive 1,000-yard season. Gore also set a career high with 10 rushing touchdowns and earned his second Pro Bowl selection.

Foerster was originally hired as the 49ers Co-Offensive Line Coach on February 15, 2008 before assuming the title of Offensive Line Coach in Week 8 of the 2008 season.

Foerster's 2008 line helped pave the way for running back Frank Gore's third consecutive 1,000-yard rushing season, while also blocking for an offensive unit that ranked fifth in the NFL in plays of 20-or-more yards (64). In the final eight games of the season, the offensive line limited opponents to two sacks per game after allowing four sacks per contest during the first half of the year.

During his 21-year NFL coaching career, Foerster's teams have combined for 11 playoff appearances and two championship games. During that time, he has coached at least one Pro Bowl player in 13 of those seasons.

Prior to joining the 49ers, Foerster spent three years (2005-07) as the offensive line coach and assistant head coach for the Baltimore Ravens. Under Foerster, 2013 Pro Football Hall of Fame inductee Jonathan Ogden made the Pro Bowl in all three seasons. In 2007, the offensive line cleared the way for running back Willis McGahee to rush for 1,207 yards, the second-highest total of his career, and earn a trip to the Pro Bowl. The 2006 Ravens offense set team records for fewest sacks allowed (17) and most wins in a season (13).

Before joining the Ravens, Foerster served as the offensive coordinator for the Miami Dolphins (2004), tight ends coach for the Indianapolis Colts (2002-03) and offensive line coach for the Tampa Bay Buccaneers (1996-2001). While in Tampa Bay, Foerster helped three players make a combined five Pro Bowl appearances - Tony Mayberry (1997-99), Jeff Christy (2000) and Randall McDaniel (2000). As the assistant offensive line/tight ends coach for the Minnesota Vikings (1993-95), Foerster helped tutor Hall of Fame guard Randall McDaniel, who earned Pro Bowl appearances in all three seasons and was inducted into the Pro Football Hall of Fame in 2009.

Now entering his fourth decade in coaching, Foerster has also previously made an impact in the collegiate ranks, serving as the offensive line coach for the University of Minnesota (1992), assistant offensive line/special teams coach for Stanford (1988-91) and offensive line coach for Colorado State (1983-87). He began his coaching career in 1982 as a graduate assistant at Colorado State after a successful career with the Rams as a center from 1979-82. Foerster originally joined the Rams football team as a walk-on before earning a scholarship as a sophomore.

FOERSTER FOOTBALL HISTORY

1979-82	Center	Colorado State
1982	Graduate Assistant	Colorado State
1983-8	Asst. Offensive Line Coach	Colorado State
1988-91	Asst. Offensive Line/Special Teams (Coach Stanford
1992	Offensive Line Coach	Minnesota
1993-95	Asst. Offensive Line/Tight Ends Coa	ach Minnesota Vikings
1996-2001	Offensive Line Coach	Tampa Bay Buccaneers
2002-03	Tight Ends Coach	Indianapolis Colts
2004	Offensive Coordinator	Miami Dolphins
2005-07	Offensive Line/Asst. Head Coach	Baltimore Ravens
2008-09	Offensive Line Coach	San Francisco 49ers
2010-Present	Offensive Line Coach	Washington Redskins



IKE HILLIARD

WIDE RECEIVERS

16TH NFL SEASON // 2ND WITH REDSKINS

Ike Hilliard returned for his second stint as the Redskins' wide receivers coach on January 20, 2014.

Hilliard served in the same capacity with the Buffalo Bills in 2013, helping mold a young group that included rookie second-round pick Robert Woods (40 receptions for 587 yards with three touchdowns) and rookie third-round pick Marquise Goodwin (17 receptions for 283 yards with three touchdowns).

In his first stint with the Redskins in 2012, Hilliard guided the team's receivers to the franchise's first division title since 1999. He integrated free agents Pierre Garçon and Joshua Morgan into the offense, helping Garçon lead the team in receiving yards (633 in only 10 games) and helping Morgan lead the Redskins in receptions (48). Hilliard also oversaw the resurgence of veteran slot receiver Santana Moss, who caught 41 passes for 573 yards and eight touchdowns, his most since recording nine receiving touchdowns in his first season in Washington in 2005. The group's toughness on the perimeter also helped the offense rush for a league-best 2,709 yards, a franchise record.

In 2011, Hilliard served as the assistant wide receivers coach for the Miami Dolphins. He helped in the development of wide receiver Brandon Marshall, who was selected for his third Pro Bowl and first as a member of the Dolphins. Additionally, Marshall finished third in the AFC in receiving yards with 1,214 and recorded his fifth-consecutive 1,000-plus yard season.

Prior to joining the Dolphins, Hilliard spent two seasons coaching for the Florida Tuskers of the United Football League. Hilliard worked as a volunteer coach with the Tuskers in 2009 under current Redskins Defensive Coordinator Jim Haslett, who served as the team's head coach. Hilliard was elevated to the position of Receivers Coach for 2010 under current Redskins Head Coach Jay Gruden.

As a player, Hilliard was a first-round selection in the 1997 NFL Draft (No. 7 overall). He played 12 seasons, eight with the New York Giants (1997-2004) and four with the Tampa Bay Buccaneers (2005-08). In 161 career games (106 starts), Hilliard caught 546 passes for 6,397 yards and 35 touchdowns.

Hilliard played collegiately at the University of Florida from 1994-96, catching 126 passes for 2,214 yards and 26 touchdowns. He earned first-team All-SEC and All-America honors as a junior and, in the final game of the season, finished with seven catches for 150 yards and three touchdowns in leading the Gators to a 52-20 Sugar Bowl win to secure the school's first national championship.

Hilliard is a native of Patterson, La.

HILLIARD FOOTBALL HISTORY

1994-96	Wide Receiver	Florida
1997-2004	Wide Receiver	New York Giants
2005-08	Wide Receiver	Tampa Bay Buccaneers
2009	Volunteer Coach	Florida Tuskers (UFL)
2010	Wide Receivers Coach	Florida Tuskers
2011	Assistant Wide Receivers Coach	Miami Dolphins
2012	Wide Receivers Coach	Washington Redskins
2013	Wide Receivers Coach	Buffalo Bills
2014-Present	Wide Receivers Coach	Washington Redskins



RANDY JORDAN

RUNNING BACKS

11th NFL Season // 1st with Redskins

Randy Jordan was named the Redskins' running back coach on January 26, 2014.

Jordan is a veteran of nine NFL seasons as a player from 1993-2002, appearing in 122 career games with the Raiders and Jaguars. He was the recipient of the NFL Unsung Hero Award and the Ed Block Courage Award in 2001 and served as special teams captain for the Raiders' AFC Championship team in 2002.

Before joining the Redskins, Jordan spent two years as the running backs coach at the University of North Carolina. In his first season with UNC in 2012, Jordan's Tar Heels averaged 193.8 rushing yards per game, third-most in the Atlantic Coast Conference and the program's highest average since 1994. That season, he tutored tailback Giovani Bernard – who played for current Redskins Head Coach Jay Gruden in Cincinnati in 2013 – to one of the best seasons in UNC history, helping Bernard average 122.8 rushing yards per game, most in the ACC and 11th in the nation.

Jordan was part of an offensive staff that helped Carolina set more than 35 school records, including total points, points per game and total offense.

Jordan coached running backs at Texas A&M for four seasons from 2008-11. In 2011, the Aggies averaged 199.1 rushing yards per game, fourth-most in the Big 12 Conference, and had two different backs – Cyrus Gray and Christine Michael – finish among the top five in the conference in rushing yards per game. Under Jordan's tutelage, Gray was a three-time All-Big 12 performer and exiting ranking third in conference history in all-purpose yards.

Jordan came to Aggieland from the University of Nebraska where he served as the running backs coach for the Cornhuskers from 2004-07. Jordan helped shape the I-back position, coaching two 1,000-yard rushers in Cody Ross in 2004 and Marlon Lucky in 2007. He oversaw a committee of backs in 2006 that produced nearly 2,400 rushing yards and 26 rushing touchdowns, as an improved effort on the ground helped NU move from 107th in 2005 to 23rd nationally in rushing offense in 2006.

Jordan began his coaching career with the Oakland Raiders as a special teams assistant midway through the 2003 season. He played nine years in the NFL as a running back, playing in 122 career games from 1993 through 2002. He began his career with the Los Angeles Raiders before joining the expansion Jacksonville Jaguars in 1995 and playing three seasons. Jordan holds the distinction of scoring the very first touchdown for the Jacksonville club, a 71-yard reception against Cincinnati in 1995.

After the 1997 season, Jordan rejoined the Raiders' organization where he played five more seasons. In 1998, Jordan rushed for 159 yards for the Raiders. He had a career-high 213 yards rushing and three touchdowns in helping the Raiders reach the AFC Championship Game in 2000. He also

caught 27 passes for 299 yards and a touchdown that same season.

Jordan finished his career with 574 yards rushing and seven touchdowns, while making 58 catches for 596 yards and two touchdowns. Jordan was also a standout special teams player. He finished his career with 801 yards on 38 career kick returns, including a season best of 553 yards on 26 returns for Jacksonville in 1996. He also recorded 64 career tackles on special teams.

Jordan played for the University of North Carolina and head coach Mack Brown from 1989-92. He earned three letters for the Tar Heels rushing for 1,134 yards and nine touchdowns in his career, including 618 yards and seven touchdowns in 1991.

Jordan earned his degree in speech communication from North Carolina in 1993. He was born in Manson, N.C. Jordan and his wife, Romonda, have a daughter, Raven, and two sons, Jalen and Justin.

IORDAN FOOTBALL HISTORY

JOHEN TO STELLE THE TOTAL		
Running Back	North Carolina	
Running Back	Los Angeles Raiders	
Running Back	Jacksonville Jaguars	
Running Back	Oakland Raiders	
Special Teams Assistant	Oakland Raiders	
Running Backs Coach	Nebraska	
Running Backs Coach	Texas A&M	
Running Backs Coach	North Carolina	
Running Backs Coach	Washington Redskins	
	Running Back Running Back Running Back Running Back Special Teams Assistant Running Backs Coach Running Backs Coach Running Backs Coach	



PAUL KELLY

DIRECTOR OF FOOTBALL OPERATIONS

16TH NFL SEASON // 5TH WITH REDSKINS

Entering his 16th NFL season in 2014, Paul Kelly begins his fifth as the Redskins' Director of Football Operations. Kelly, who was named to the post on February 16, 2010, will work directly with Head Coach Jay Gruden and is responsible for coordinating the team's daily operations, including all travel and accommodations for home and away games, managing all football department budgets, coordination of training camp logistics and managing the year-round football schedule.

Additionally, Kelly serves as the coaching staff's liaison on all matters relating to the athletic training, equipment, video and the public relations departments, serving as the point of communication in administering every Redskins practice and team function, including all mini-camps, OTA days and training camp.

The 2012 season represented the third season in which Kelly had overseen football operations for the Redskins, ending the season as NFC East champions

Kelly previously spent five seasons with the Tampa Bay Buccaneers (2004-08) and six seasons with the Oakland Raiders (1998-2003). He spent the 2009 season assisting the broadcast team of ESPN's Monday Night Football.

In his five seasons with the Buccaneers, Kelly worked directly with Head Coach Jon Gruden in organizing football operations for the club and directed many of the day-to-day operations of the team. During Kelly's five seasons as a member of the Buccaneers' staff, the Buccaneers captured NFC South titles in 2005 and 2007.

Kelly spent six seasons (1998-2003) as an assistant on the Oakland Raiders coaching staff, which included three consecutive Division Championships (2000, 2001 & 2002). In 2002, he helped Head Coach Bill Callahan guide Oakland to its first Super Bowl appearance in 19 years as the Raiders

represented the AFC in Super Bowl XXXVII.

Kelly graduated with a degree in business administration with an emphasis in new ventures and small business management from California State University Hayward in 1990. Prior to joining the Raiders, he owned and managed his own San Francisco Bay Area-based businesses.

Kelly and his wife, Catherine, have three children. His oldest, Colin, is a student at William & Mary. His daughter Lauren and son, Hunter, are high school students.



RAHEEM MORRIS

DEFENSIVE BACKS

12TH NFL SEASON // 3RD WITH REDSKINS

Raheem Morris is entering his third season with the Washington Redskins after having been hired as the team's defensive backs coach on January 23, 2012.

In 2012, Morris' unit helped the defense finish fourth in the NFC and tied for fifth in the NFL with 31 takeaways, surpassing their total of 21 from 2011. The Redskins defense scored four defensive touchdowns for the first time since 1999, including two from the secondary. Morris oversaw a unit that tied a league-high in passes defensed (94) and ranked fifth in the NFC in interception rate (3.3 percent).

From 2009-11, Morris was the head coach of the Tampa Bay Buccaneers after having been hired as the league's youngest head coach in 2009. In 2010, his team finished with a 10-6 record one season removed from finishing 3-13, marking the best single-season turnaround in the NFL in 2010 and the largest turnaround in Buccaneers' history.

Prior to his tenure as head coach, Morris served in multiple capacities with the Buccaneers during two different stints with the team. He spent two seasons as the team's defensive backs coach from 2007-08, during which time the Buccaneers allowed only 170.5 passing yards per game, the lowest total in the NFC and the second-lowest total in the league. In those two seasons, the Buccaneers totaled 22 interceptions, tied for the most in the NFC.

Morris spent one year as the defensive coordinator at Kansas State University in 2006. Morris helped garner conference recognition for seven players on his defensive unit, including two first-team All-Big 12 honorees and one second-team selection.

Morris' NFL coaching debut came in 2002, when he served as the defensive quality control coach for the Buccaneers en route to the team's first championship in Super Bowl XXXVII. That season, the Buccaneers' defense allowed a league-low 12.3 points per game, the third-lowest average allowed by an NFL team since 2000. He served as a defensive assistant in 2003 and as an assistant defensive backs coach from 2004-05.

During his 10 seasons with the Buccaneers, Tampa Bay finished ranked in the Top 5 in the NFL in total defense five times, including No. 1 rankings in 2002 and 2005. Additionally, the defense finished as the top-ranked pass defense on three occasions (2002, 2004 and 2007) and seventh or better in seven of 10 seasons with Morris on the staff.

Morris began his collegiate coaching career as an undergraduate assistant coach at Hofstra in 1998, where he was responsible for coaching the offensive scout team, developing scouting reports and handling video breakdown and computer input and analysis. He then landed at Cornell University as defensive backs coach and special teams assistant for the 1999 season. Morris joined Tampa Bay after spending 2000-01 seasons as defensive backs coach at Hofstra University. He also spent time in the fall of 2001 with the New York Jets, serving a defensive minority internship.

Morris played collegiately as a safety at Hofstra from 1994-97, and received his Bachelor of Science degree in physical education. Morris, an Irvington, N.J. native, was presented the Key to the City in his hometown during "Raheem Morris Day" on June 5, 2009.

MORRIS FOOTBALL HISTORY

1994-97	Safety	Hofstra
1998	Undergraduate Assistant	Hofstra
1999	Defensive Backs/Special Teams Assi	stant Cornell
2000-01	Defensive Backs Coach	Hofstra
2001	Defensive Minority Internship	New York Jets
2002	Defensive Quality Control	Tampa Bay Buccaneers
2003	Defensive Assistant	Tampa Bay Buccaneers
2004-05	Assistant Defensive Backs Coach	Tampa Bay Buccaneers
2006	Defensive Coordinator	Kansas State
2007-08	Defensive Backs Coach	Tampa Bay Buccaneers
2009-11	Head Coach	Tampa Bay Buccaneers
2012-Present	Defensive Backs Coach	Washington Redskins



KIRK OLIVADOTTI

Inside Linebackers

12TH NFL SEASON // 12TH WITH REDSKINS

Kirk Olivadotti was named the Redskins' inside linebackers coach on January 16, 2014.

Olivadotti returned to the Redskins – with whom he spent 11 NFL seasons in various capacities from 2000-10 – after three years coaching inside linebackers at the University of Georgia from 2011-13. Olivadotti is one of 11 members of the Redskins' assistant coach honor roll, which recognizes coaches with at least 10 seasons of service as an assistant in Washington.

At Georgia, Olivadotti coached a linebacker corps that produced NFL draft picks Jarvis Jones and Alec Ogletree. The Bulldogs averaged 10 wins a season in Olivadotti's three years, including ending the 2012 season with a 12-2 record and a No. 5 national ranking.

During Olivadotti's initial 11-season stint with the Redskins, Washington finished in the top 10 in the NFL in overall defense on eight occasions. The Redskins allowed an average of 313.1 yards per game in Olivadotti's 11 years on staff, fourth-fewest in the NFC and seventh-fewest in the NFL in that time frame.

In 2009, he tutored a pair of linebackers to their first Pro Bowl in London Fletcher, who earned his initial trip in his 12th season, and Brian Orakpo, who was one of four NFL rookies selected. Fletcher led the Redskins in tackles with 172 and added two sacks, one interception and 10 passes defensed. He eclipsed the 100-tackle mark for the 11th consecutive season.

Orakpo became the first Redskins defensive rookie to make the Pro Bowl since the 1970 merger. He is only the second Redskins rookie to be chosen, joining kick returner Tony Green (1978). Orakpo finished with 60 tackles, including three for loss, 11 sacks for 76 yards lost, one forced fumble and two passes defensed. He led all rookies in sacks and tied for most among NFC linebackers with Dallas' DeMarcus Ware. Orakpo's 11 sacks finished tied for seventh in the NFL and fourth in the NFC, and set the franchise rookie record, surpassing the previous mark of six by Dean Hamel (1985) and Andre Collins (1990).

In 2008, Olivadotti's linebackers played a pivotal role in Washington ranking fourth overall in yards allowed per game (288.8), sixth in points allowed per game (18.5) and eighth in rushing yards allowed per game (95.4 yards).

The previous year, in Olivadotti's first season as linebackers coach, Washington finished eighth in the NFL in overall defense (305.3 yards per game) and fourth in the league in rush defense (91.3 yards per game). The tandem of Fletcher (156 tackles) and Rocky McIntosh (105 tackles) finished as the team's top tacklers.

Throughout his NFL coaching career, Olivadotti has worked with some of the best defensive minds in the NFL, including Ray Rhodes, Marvin Lewis, Gregg Williams, Greg Blache and Jim Haslett. Olivadotti began his NFL coaching career with the Redskins in 2000 as a defensive quality control coach. He served in that role for four seasons and also helped coach the defensive backs.

He continued as quality control coach in 2004, but also took on a role assisting the Redskins' special teams units. In 2006, Olivadotti's role expanded to working with the Redskins' defensive line.

Olivadotti began his coaching career on the college level, working with wide receivers and tight ends at Maine Maritime for one season (1997). He moved to Indiana State as an assistant coach for two years (1998-99) before making the transition to Washington and the NFL.

Olivadotti was a four-year letter winner as a wide receiver at Purdue from 1993-96. He earned his bachelor's degree in education and his master's degree in education administration, both from Purdue. He is the son of Tom Olivadotti, a long-time defensive coach in the NFL with Cleveland, Miami, Minnesota, the New York Giants and Houston. Kirk and his wife, Keely, have a daughter, Kasyn, and a son, Kruz.

OLIVADOTTI FOOTBALL HISTORY

1993-96	Wide Receiver	Purdue
1997	Wide Receivers/Tight Ends Coach	Maine Maritime
1998-99	Assistant Coach	Indiana State
2000-03	Def. Quality Control/DB Assistant	Washington Redskins
2004-05	Def. Quality Control/ST Assistant	Washington Redskins
2006	Def. Line Assistant/ST Assistant	Washington Redskins
2007-09	Linebackers Coach	Washington Redskins
2010	Defensive Assistant	Washington Redskins
2011-13	Inside Linebackers Coach	Georgia
2014-Present	Inside Linebackers Coach	Washington Redskins



JAKE PEETZ

Offensive Quality Control

6TH NFL SEASON // 1ST WITH REDSKINS

Jake Peetz joined the Redskins as an offensive quality control coach on February 4, 2014.

Peetz spent the 2013 season as an offensive analyst for the football program at the University of Alabama, assisting the quarterbacks and helping the Crimson Tide to an 11-2 record. Alabama spent the first 13 weeks of the season as the nation's top-ranked team and boasted the nation's consensus top recruiting class for 2014, according to Rivals.com, ESPN.com, Scout. com and 247sports.com.

Peetz spent five seasons with the Jacksonville Jaguars from 2008-12. He initially joined the Jaguars as a scouting assistant in May 2008 and later was named the team's BLESTO scout in June 2010. In 2012, the team named Peetz as an offensive assistant, where he assisted quarterbacks coach Greg Olson with the quarterbacks in addition to handling quality control duties.

Peetz began his college coaching career in 2006 at Santa Barbara City College, where he served as the safeties coach and strength & conditioning coordinator. He served as a defensive quality control coach at UCLA in 2007 and moved to offensive quality control in 2008, assisting offensive coordinator Norm Chow with the quarterbacks before joining the Jaguars in May 2008.

Peetz earned his bachelor's degree in Exercise Science in December of 2005 while playing football at the University of Nebraska. A walk-on, Peetz served in a reserve role on in the Husker secondary and on special teams.

Peetz was also one of the most active student-athletes off the field, twice being named to the Brook Berringer Citizenship Team for his extensive community outreach work. He was also a football representative for the University of Nebraska's Student-Athlete Advisory Committee, and volunteered his time with the Special Olympics and Dads of Kids with Disabilities in addition to devoting time visiting hospitals and schools in the area.

A native of O'Neill, Neb., Peetz graduated from O'Neill (Neb.) St. Mary's

	PEETZ	FOOTBALL	HISTORY
--	-------	-----------------	---------

2002	Student Assistant, Strength & Con	nditioning Nebraska
2003-05	Defensive Back	Nebraska
2006	Safeties/Strength & Conditioning Santa Barbara City College	
2007	Defensive Quality Control	UCLA
2008-09	Scouting Assistant	Jacksonville Jaguars
2010-11	BLESTO Scout	Jacksonville Jaguars
2012	Offensive Assistant	Jacksonville Jaguars
2013	Offensive Analyst	Alabama
2014-Present	Offensive Quality Control	Washington Redskins



WES PHILLIPS

TIGHT ENDS

8TH NFL SEASON // 1ST WITH REDSKINS

Wes Phillips was named the Redskins' tight ends coach on January 17, 2014.

Prior to joining the Redskins, Phillips spent seven season in various capacities with the Dallas Cowboys. He joined Dallas in 2007 as the club's quality control/offensive assistant coach before relinquishing his role as a quality control coach in 2011 to become the club's assistant offensive line coach in addition to continuing to assist special teams. In 2013, Phillips was named the tight ends coach, helping Jason Witten post the second-most touchdowns in a season in his career (eight).

In 2012, Phillips assisted with an offensive line that helped the Cowboys finish with 5,994 net yards, the third-most in a season in franchise history, and set a single- season club record with 4,729 passing yards despite having Phil Costa, the team's starting center, for only three games. In 2011, the unit integrated new starters at four of the five positions, helping Tony Romo post his third career 4,000- yard season while rookie running back DeMarco Murray established a single-game team rushing record with a 253-yard performance against St. Louis (10/23).

In Phillips' four seasons as Dallas' quality control/offensive assistant coach from 2007-10, the Cowboys' offense posted total yardage numbers ranking in the Top 10 in team history three times, including setting single-season club records in 2010 that included 6,390 yards of total offense – marking the first time a Cowboys team topped 6,000 yards in a season in team history – and 4,287 passing yards. The offense as a whole finished second in the league in total offense, averaging 399.4 yards per game.

Before landing in Dallas, Phillips coached quarterbacks at Baylor in 2006. His work with quarterback Shawn Bell paid dividends as Bell established school single-season records despite missing the final three games with a knee injury.

Prior to his one-year stint at Baylor, Phillips spent two seasons as the quarterbacks coach at West Texas A&M University. The Buffaloes celebrated their most successful season in almost 55 years in 2005, finishing 10-2 to post their first winning season since 1998 and the program's first 10- win season since 1950. WTAMU won the Lone Star Conference with an 8-1 record, its first league title since 1986 and advanced to the quarterfinals of

the NCAA D-II Playoffs for the first time in school history.

Phillips was an assistant coach at WTAMU and helped the school lead the 2005 Division II ranks in passing offense, racking up 363.8 yards-pergame. He tutored quarterback Dalton Bell, a finalist for the Harlon Hill Trophy, which goes to the top Division II player.

Prior to joining the WTAMU staff, Phillips spent one season as a student assistant coach at his alma mater, UTEP, and played two seasons at quarterback for the San Diego Riptide of the af2.

A three-year letterwinner at UTEP (1999-2001), Phillips was a member of the 2000 Miners team that shared the WAC title, posted the school's highest win total in more than a decade and played in the Humanitarian Bowl. Phillips left the collegiate ranks among the school's single-season leaders in both pass efficiency (ninth – 120.0 in 2001) and completion percentage (eighth – 55.6 in 2001).

Phillips received his degree in philosophy from UTEP in 2001. Phillips and his wife, Anna, were married in 2009 and have one daughter, Ivy, and a son, Mac.

PHILLIPS FOOTBALL HISTORY

1997-2001	Quarterback	UTEP
2002-03	Quarterback	San Diego Riptide (AF2)
2003	Student Assistant	UTEP
2004-05	Quarterbacks Coach	West Texas A&M
2006	Quarterbacks Coach	Baylor
2007-10	Quality Control/Offensive Assistant	Dallas Cowboys
2011-12	Assistant Offensive Line Coach	Dallas Cowboys
2013	Tight Ends Coach	Dallas Cowboys
2014-Present	Tight Ends Coach	Washington Redskins



AUBREY PLEASANT

DEFENSIVE ASSISTANT

2ND NFL SEASON // 2ND WITH REDSKINS

Aubrey Pleasant is entering his second season with the Redskins and his first as a defensive quality control coach in 2014. He served as an offensive assistant in his first season in Washington in 2013.

Following the 2012 NFL season, Pleasant was an offensive staff/head coach intern for the Cleveland Browns before joining the Redskins. Prior his time in Cleveland, he spent two years with the University of Michigan as a defensive graduate assistant, helping the team appear in back-to-back bowl games. Working specifically with the defensive backs in 2011, Michigan allowed 190.5 yards passing per game and 17.4 points per game, ranking No. 16 and sixth in the nation, respectively. Michigan's total defense improved to No.17 in the nation (322.2 ypg.) after ranking No. 110 (450.8 ypg.) in the year prior to Pleasant's arrival. Michigan's defense allowed only 12 touchdown passes, led the Big Ten with 29 takeaways and tied for first in Football Bowl Subdivision (FBS) with 20 fumble recoveries.

In 2012, Pleasant was promoted to Assistant Defensive Backs Coach, helping Michigan's total defense (320.0 ypg.) and passing yards allowed (169.5 ypg.) improve to No. 13 and No. 5 in the country, respectively. Following Michigan's 2012 season, Pleasant was one of 30 coaches nationwide invited to the NCAA Future Football Coaches Academy in San Antonio.

Pleasant coached defensive backs at Grand Blanc (Mich.) H.S. in 2010 and was a behavioral specialist/special needs teacher in the Flint (Mich.) Community School District. His duties included working directly with cognitively-impaired and academically-neglected adult students to help educate them within the Flint school district.

Pleasant was a three-year letterman at Wisconsin from 2005-08, ap-

STAFF BIOS

pearing in 41 career games with 14 starts at safety. He finished his collegiate career with 80 tackles, 4.5 tackles for loss, two sacks, one forced fumble and appeared in four consecutive bowl games: Capitol One (2005 and 2006), Outback (2007) and Champs Sports (2008). Pleasant received a master's degree in education while coaching at Michigan and earned his bachelor's degree in sociology from Wisconsin in 2009.

Pleasant is a native of Flint, Mich., where he graduated from the city's Montrose H.S., receiving Class B all-state honorable mention honor at safety his senior year. He attended Flint Northern H.S. and earned all-city running back honors as a sophomore.

PLEASANT FOOTBALL HISTORY

2005-08	Safety	Wisconsin
2010	Defensive Backs	Grand Blanc H.S. (Mich.)
2011-12	Defensive Assistant	Michigan
2013	Offensive Assistant	Washington Redskins
2014-Present	Defensive Assistant	Washington Redskins



RAY WRIGHT

STRENGTH AND CONDITIONING

15TH NFL SEASON // 7TH WITH REDSKINS

Ray Wright is entering his fifth season of his second stint with the Redskins after being named the head strength and conditioning coach on February 12, 2010.

Wright joined the Redskins after spending eight seasons with the Houston Texans. He was named the Texans' head strength and conditioning coach in 2009 after serving the previous seven seasons as the team's assistant strength and conditioning coach.

Wright oversees all aspects of the Redskins' workout program, getting the team in peak condition for training camp and throughout the season. He is certified by both the National Strength and Conditioning Association and the American College of Sports Medicine.

Before going to Houston, Wright spent one season as the assistant strength and conditioning coach at the University of Maryland in 2001, helping the Terrapins' football team capture the Atlantic Coast Conference title and a berth in the Orange Bowl.

Prior to his stint in College Park, Wright spent six months with the Chicago Bears as a college and pro personnel assistant. He spent the 2000 season as the recruiting coordinator at Cornell University.

This marks Wright's second stint with the Redskins as he originally entered the NFL in 1997 as a scouting intern with Washington. He was promoted to college/pro scouting administrator in 1998, then to the club's director of player programs in 1999.

Wright played football at Duke from 1990-95 before working as a personal trainer for one year in Durham, N.C.

A native of Fort Worth, Texas, Wright is a certified strength and conditioning specialist by the American College of Sports Medicine. He is married to his wife, Angela.



BRET MUNSEY

SPECIAL PROJECTS

2ND NFL SEASON // 1ST WITH REDSKINS

Bret Munsey was hired to oversee Special Projects as part of the team's coaching staff during the 2014 offseason.

Prior to joining the Redskins, Munsey served as a National Football Scout for the Philadelphia Eagles during the 2013 season. He spent the 2011-12 season as the head coach of the Orlando Predators of the Arena Football League. Prior to his stint in Orlando, he served two seasons as the director of player personnel for the Florida Tuskers of the UFL (2009-10), working with current Redskins head coach Jay Gruden and defensive coordinator Jim Haslett.

From 2006-08, Munsey served as head coach of the AFL's Philadelphia Soul, Munsey finished with a 35-20 overall record, including a 13-3 record and Arena Bowl title in 2008. In his first season with the Soul, Munsey led the team to their first postseason appearance in franchise history in his first season, finishing with a 9-7 record.

During his first stint with the Predators in 2003 he served as the team's secondary coach and director of player personnel.

In 2002, Munsey was the head coach of the Tennessee Valley Vipers in the AF2 league where he was named the league's coach of the year. He spent one season with the Carolina Cobras of the AFL in 2001, after beginning his coaching career in 2000 as the defensive coordinator of the Augusta Stallions of the AF2 league.

A native of Winter Park, Fla., Munsey was a three-sport star at Winter Park H.S. He played collegiately at Concord University (W.Va.) and played professionally for the Predators from 1991-95.




PLAYER BIOS



ACTIVE ROSTER





DAVID AMERSON

CORNERBACK 6-1 | 205 DOB: 12/8/91



2nd NFL Season North Carolina State Dudley H.S. (Greensboro, N.C.)

MILESTONES

NFL debut: 9/9/13 (vs. PHI)... **First INT:** 9/29/13 (at OAK, Matt Flynn)... **First INT TD:** 9/29/13 (at OAK, Matt Flynn, 45 yards)

TRANSACTIONS

Selected by the Washington Redskins in the second round (51st overall) of the 2013 NFL Draft.

PRO

Was the Redskins' top selection in the 2013 NFL Draft... Made his NFL debut in the 2013 season opener at only 21 years of age... Played in all 16 games as a rookie, starting eight times and contributing frequently in the slot.

YEAR-BY-YEAR

2013 (REDSKINS)

Appeared in all 16 games during his rookie season, earning eight starts... Made 47 tackles (39 solo) and recorded two interceptions, including his first, which he returned 45 yards for a touchdown... Started at cornerback in his NFL debut vs. PHI (9/9), registering four tackles (two solo) and a pass defensed... Had six tackles (five solo) at GB (9/15)... Started as the team's third cornerback vs. DET (9/22) and posted three tackles (two solo) with two passes defensed... Recorded his first career interception at OAK (9/29), returning it 45 yards for a touchdown. The 45-yard interception return for touchdown by Amerson was the longest by a Redskins' rookie since cornerback Champ Bailey scored on a 59-yard interception return at Arizona on Oct. 17, 1999... Posted a solo tackle at DAL (10/13)... Tied for second on the team with five tackles (three solo) and added a pass defensed vs. CHI (10/20)... Started at DEN (10/27), contributing three solo tackles and a pass defensed... Started and recorded six tackles (five solo) and the second interception of his career vs. SD (11/3)... Saw action in a reserve role at MIN (11/7)... Started and posted five solo tackles at PHI (11/17)... Contributed a solo tackle vs. SF (11/25)... Recorded three tackles (two solo), a forced fumble and a pass defensed vs. NYG (12/1)... Started and finished with two solo tackles vs. KC (12/8)... Started and recorded three solo tackles at ATL (12/15)... Started and made two solo tackles vs. DAL (12/22)... Posted two tackles and two passes defensed at NYG (12/29).

COLLEGE

Started the final 35 of his 39 games at North Carolina State... Recorded 18 interceptions for 293 yards in returns (16.3 avg.) and three touchdowns... His 18 interceptions tied John Talley of Duke (2003-06) for third on the ACC's all-time list... His three interception returns for touchdowns are the most in school history and one shy of the ACC career-record of four... Recorded 169 tackles (131 solos) and two stops for loss in his career... Recovered one fumble, deflected 18 passes and gained 42 yards on a pair of kickoff returns...Won 12 of the 14 games in which he had at least one interception... As a junior in 2012, was named to the All-ACC second team, recording five interceptions and a career-high 60 tackles (48 solos) in 13 games started... As a sophomore in 2011, earned All-American and All-ACC honors as he set school and league season records with 13 interceptions with 205 return

yards, including two touchdowns. His 13 picks led the nation... Recipient of the Jack Tatum Award after the season, given annually to the nation's top defensive back... Named the College Football Performance Awards Defensive Back of the Year... The 13 interceptions tied George Shaw of Oregon (1951) for the second-most interceptions in major college history, one shy of Washington's Al Worley (14 in 1968)... Became just the third player in conference history to intercept at least 10 passes, (North Carolina's Dre Bly - 11 in 1996, and Maryland's Bob Sullivan - 10 in 1965)... In 2010, was one of just five true freshmen to start a game for the Wolfpack, playing in 13 games with nine starts... Finished with 50 tackles (39 solos) and one pass deflection on defense.

PERSONAL

Attended Dudley H.S. in Greensboro, N.C... Starred as a safety and running back... Received a four-star rating and was ranked as the nation's 16th-best safety and sixth-best overall prospect in the state of North Carolina by Rivals.com... Was also named to the 2009 NCPreps.com 4A all-state football team... As a junior, he recorded 60 tackles and nine interceptions... In his senior campaign, produced 55 tackles and six picks... Also averaged 14 yards per punt return that season and excelled in the classroom, graduating with a 3.5 grade-point average... Was a sociology major... Is the son of Tawanna Taylor... Born Dec. 8, 1991 in Honolulu, Hawaii.

YEAR-BY-YEAR STATS

\mathbf{r}		וגים	SE
.) :	-п н	\vdash	N H

Year	Team	G	GS	Tack	Solo	Sack	INT	PD
2013	Was	16	8	47	39	0	2	10
Caree	r	16	8	47	39	0	2	10

*Tackle stats according to STATS, LLC

ADDITIONAL

INT Touchdowns: 1 in 2013



CHRIS BAKER

Nose Tackle 6-2 | 325 DOB: 10/8/87



3rd NFL Season Hampton Windsor H.S. (Windsor, Conn.)

MILESTONES

NFL debut: 11/9/09 (vs. PIT)... **First NFL start:** 12/15/13 (at ATL)... **Redskins debut:** 9/23/12 (vs. CIN)... **First sack:** 10/20/13 (vs. CHI, Jay Cutler)

TRANSACTIONS

Signed as a college free agent by the Denver Broncos on April 27, 2009... Waived by the Broncos on Sept. 3, 2010... Signed by the Miami Dolphins to the practice squad on Oct. 7, 2010... Signed to the Dolphins active roster on Nov. 26, 2010... Waived by the Dolphins on July 31, 2011... Signed by the Washington Redskins to the practice squad on Sept. 5, 2011... Signed to Redskins active roster on Dec. 6, 2011.

PRO

Appeared in one game each for Denver (2009) and Miami (2010) before playing in 14 games with Washington in 2012... Played a career-high 15 games with the Redskins in 2013 and notched his first career sack... Enters 2014 credited by STATS, LLC with 43 tackles (23 solo), a sack and two passes defensed in 31 career games played with three starts.

YEAR-BY-YEAR

2013 (REDSKINS)

Played in a career-high 15 games and made three starts... Had an assisted tackle in reserve action vs. PHI (9/9)... Saw action as a reserve at GB (9/15)... Inactive vs. DET (9/22)... Had three assisted tackles in reserve at OAK (9/29)... Had a solo tackle in reserve at DAL (10/13)... Registered three tackles (two solo), including his first career sack vs. CHI (10/20)... Had a solo tackle in reserve at DEN (10/27)... Contributed on defense and special teams vs. SD (11/3)... Had an assisted tackle at MIN (11/7)... Posted two tackles at PHI (11/17)... Had a career-high three solo tackles vs. SF (11/25)... Saw action in reserve vs. NYG (12/1)... Had an assisted tackle vs. KC (12/8)... Made his first NFL start at ATL (12/15), collecting four tackles (three solo) and a pass defensed... Started and made an assisted tackle vs. DAL (12/22)... Started at NYG (12/29), recording a career-high seven tackles (six solo), including three for loss.

2012 (REDSKINS)

Appeared in 14 regular season games, registering 26 tackles (14 solo), four quarterback pressures and a pass defensed, all as credited by the coaching staff... Was inactive for the team's season-opening win at NO (9/9) and at STL (9/16)... Made his Redskins debut vs. CIN (9/23), making one solo tackle... Saw action on the defensive line in win at TB (9/30) and vs. ATL (10/7)... Had one solo tackle vs. MIN (10/14)... Had two tackles in reserve at NYG (10/21)... Had a solo tackle in reserve at PIT (10/28)... Had two tackles in reserve vs. CAR (11/4)... Had a pass defensed in a win vs. PHI (11/18)... Saw action in reserve in a Thanksgiving Day win at DAL (11/22)... In a win vs. NYG (12/3) on Monday Night Football, registered three tackles (one solo) in reserve action... Had three tackles (one solo) in a win vs. BAL (12/9)... Had a solo tackle in a win at CLE (12/16)... Saw action on defense and special teams in a win at PHI (12/23)... Had an assisted tackle in a division-clinching win vs. DAL (12/30)... Had an assisted tackle in the NFC Wild Card Round vs. SEA (1/6).

2011 (REDSKINS)

Added to the Redskins' practice squad on Sept. 5... Promoted to the active roster on Dec. 6, but was placed on the Reserve/Injured list a week later with a quadriceps injury.

2010 (BRONCOS/DOLPHINS)

Joined the Dolphins' practice squad on Oct. 7... Saw action at OAK (11/28).

2009 (BRONCOS/DOLPHINS)

Entered the NFL as a college free agent with the Broncos... Appeared in one game vs. PIT (11/9).

COLLEGE

Posted 69 tackles (32 solo), 8.5 sacks (60 yds.) and one blocked kick in 11 games, with eight starts in one season at Hampton University in 2008 after transferring... In 2006-07, played for Penn State University and registered 43 tackles (21 solo) and 4.5 sacks (37 yds.) in 20 games (8 starts) in two seasons... Helped the Nittany Lions rank seventh in the nation against the run (87.9 ypg) in 2007... Led the defensive line with 37 tackles while posting 4.5 sacks in 2007... Saw action in eight games for Penn State as a redshirt freshman in 2006.

PERSONAL

Played two seasons of football at Windsor H.S. in Windsor, Conn... Voted senior class president in high school... In 2013, helped the Washington Redskins Charitable Foundation and Macy's send 200 children back to school in style at the Macy's Back to School Shopping Spree. Also made a Play 60 Super School visit to Glebe Elementary School... In 2012, frequently participated in the team's 80th Anniversary Thank You Tour throughout Virginia, Maryland and Washington, D.C... Volunteered at the annual Redskins All-Star Survivors Celebration, an event that provides an afternoon of pampering for area women battling breast cancer... Was a featured panelist at the WRCF and Coca-Cola "4th & Life" program, an event for high school athletes that focuses on being successful on the field and in the classroom... Spoke to students about the importance of living a healthy lifestyle and led fitness stations at the WRCF and NFL's Play 60 Super School visit... Led exercise station at the WRCF Play 60 Mini-Combine... Christopher Isaiah Baker was born on Oct. 8, 1987, in Windsor, Conn... Nicknamed "Swaggy."

CAREER HIGHS

SINGLE-GAME Total Tackles:

Solo Tackles: Sacks: 7, at New York Giants (12/29/13) 6, at New York Giants (12/29/13) 1, vs. Chicago (10/20/13)

		YE	AR-	BY-Y	EAI	R ST	ATS		
DEFE	NSE								
Year	Team	G	GS	Tack	Solo	Sack	PD	FF	FR
2009	Den	1	0	0	0	0	0	0	0
2010	Mia	1	0	0	0	0	0	0	0
2012	Was	14	0	15	8	0	1	0	0
2013	Was	15	3	28	16	1	1	0	0
Caree	r	31	3	43	24	1	2	0	0
*Tackl	e stats acc	ording	to ST	ATS, LI	LC.				
	SEASON WAS): 1 (G, 1 as	sisted	tackle					



E.J. BIGGERS

CORNERBACK 6-0 | 185 DOB: 6/13/87



6TH NFL SEASON Western Michigan North Miami Beach (Fla.) H.S.

MILESTONES

NFL debut: 9/12/10 (vs. CLE)... Redskins debut: 9/9/13 (vs. PHI)... First start: 9/12/10 (vs. CLE)... First INT: 9/12/19 (vs. CLE, Jake Delhomme)... First FF: 11/4/12 (at OAK, Marcel Reese)... First sack: 11/25/12 (vs. ATL, Matt Ryan)

TRANSACTIONS

Originally selected by the Tampa Bay Buccaneers in the seventh round (No. 217) of the 2009 NFL Draft... Signed with the Washington Redskins as an unrestricted free agent on March 20, 2013... Re-signed with the Redskins on March 27, 2014.

PRO

Re-signed with the Redskins in 2014 having previously appeared in 61 career games with 29 career starts... Credited by STATS, LLC with 186 career tackles (154 solo), 30 passes defensed, four interceptions, two forced fumbles and a sack.

YEAR-BY-YEAR

2013 (REDSKINS)

Appeared in all 16 games, making five starts... Started at cornerback in his Redskins debut vs. PHI (9/9), compiling seven tackles (five solo) and a pass defensed... Saw action in reserve at GB (9/15) and vs. DET (9/22)... Had three tackles (two solo) in a win at OAK (9/29)... Contributed on defense and special teams at DAL (10/13)... Played in a reserve role vs. CHI (10/20)... Started at safety and had four tackles (three solo) at DEN (10/27)... Started vs. SD (11/3), adding three tackles and recording his first interception as a Redskin by picking off Philip Rivers... Contributed two tackles (one solo) at MIN (11/7)... Posted a solo tackle at PHI (11/17), vs. SF (11/25) and vs. NYG (12/1)... Had two solo tackles vs. KC (12/8)... Started in a four-corner set at ATL (12/15), recording five tackles (one solo)... Started and made two solo tackles vs. DAL (12/22)... Recorded a solo tackle at NYG (12/29).

2012 (BUCCANEERS)

Played in 13 games, starting 12... Credited by STATS, LLC with 49 tackles (39 solo), seven passes defensed, two forced fumbles, one sack and one interception... Missed the first three games of the season with a foot injury and returned in a reserve role in a Week 4 loss to the Redskins... After Tampa's bye in Week 5, made his return to the starting lineup in Week 6 vs. KC (10/14) and had a pass defensed... Had his first interception of the season in Week 7, picking off Carson Palmer at OAK (11/4/12). Earlier in the game, he forced the first fumble of his career, separating Marcel Reese from the ball... Registered his first career sack vs. ATL (11/25), registering a sack-fumble against Matt Ryan... Started the final 12 games of the season.

2011 (BUCCANEERS)

Played in all 16 games, starting six... Totaled 55 tackles (according to STATS, LLC), one interception and 10 passes defensed... Tied for second on club with seven special teams tackles... Started season opener vs. DET (9/11) and recorded two tackles... Tied a career high with seven tackles and two passes defensed. Added career-high three tackles on special teams... Started Week 4 game vs. IND (10/3) and recorded three tackles... Recorded a career-high four passes defensed, one interception and four tackles in Week 6 win vs. NO (10/16)... Started as an extra defensive back at GB (11/20) and notched two tackles... Posted five tackles and two passes defensed at TEN (11/27)... Recorded five tackles and one pass defensed vs. CAR (12/4)... Notched four tackles in start at ATL (1/1).

2010 (BUCCANEERS)

Played in all 16 games, starting six... Had 50 tackles (44 solo), according to STATS, LLC, 11 passes defensed and one interception... Made his NFL debut in a starting role vs. CLE (9/12), earning his first career interception in the game with a pick off of Browns QB Jake Delhomme.

2009 (BUCCANEERS)

Spent his entire rookie season on the Reserve/Injured list with a shoulder injury suffered in practice.

COLLEGE

Started 40 of the 46 games he played from 2005-08... Finished his career with seven interceptions, including four as a sophomore in 2006... Started all 13 games as a senior in 2008, garnering second-team All-MAC honors... Had interceptions in three straight games (Temple, Ohio, Northern Illinois) in 2006... Majored in family studies.

PERSONAL


Attended North Miami Beach (Fla.) H.S., playing defensive back and quarterback... Named Dade County Player of the Year, given annually to the best player in Miami... Rated as the 38th-best cornerback prospect by Rivals. com and the No. 67 prospect in the state of Florida coming out of high school... Picked off 16 passes during his prep career... Was active in Play 60 events in the Tampa/Fort Lauderdale community during his time with the Buccaneers... Is the son of Sandra Biggers... Was born Edjuan Biggers on June 13, 1987, in Miami.

ADDITIONAL

Fumbles Forced-Recovered: 2-0 in 2012

DEFENSE											
Year	Team	G	GS	Tack	Solo	Sack	INT	PD			
2009	TB			Injure	d Reser	ve					
2010	TB	16	6	50	44	0	1	11			
2011	TB	16	6	55	50	0	1	10			
2012	TB	13	12	49	39	1	1	7			
2013	Was	16	5	32	21	0	1	2			
Caree	r	61	29	186	154	1	4	30			

	CAREER HIGHS
SINGLE-GAME Total Tackles: Solo Tackles: Sacks: Interceptions: Passes Defensed:	7, multiple times, last vs. Philadelphia (09/09/13) 7, three tackles, last vs. Carolina (12/04/11) 1, vs. Atlanta (11/22/12) 1, four times, last time vs. San Diego (11/03/13) 4, vs. New Orleans (10/16/11)
Forced Fumbles:	1, twice, last time vs. Atlanta (11/25/12)



BREELA

Cornerback 5-11 | 197 DOB: 1/30/92



Rookie

CLEMSON

TRANSACTIONS

Selected by the Washington Redskins in the fourth round (102nd overall) of the 2014 NFL Draft.

COLLEGE

Played at Clemson from 2010-13, compiling 159 tackles (8.5 for loss), three sacks, six interceptions, 20 pass breakups and two forced fumbles across in 37 career games with 24 starts... Earned second-team All-ACC honors from the media as a junior in 2013, playing 13 games (with 12 starts) and adding 74 tackles, four picks, two sacks, a team-high 13 pass breakups 13 games (12 starts). Tied for fifth in the ACC in interceptions... Appeared in 10 games with five starts as a sophomore in 2012, finishing the year with 32 tackles, a sack and three pass breakups... Had 53 tackles, two interceptions (returned for 93 yards) and four pass breakups during a redshirt freshman campaign that saw him start seven of the 14 games in which he appeared in 2011. Recorded first career interception at Maryland, a one-handed pick with Clemson down 35-17 that sparked the Tigers' rally to a 56-45 victory... Redshirted in 2009.

PERSONAL

Attended Allendale-Fairfax H.S. in Allendale, S.C., where he led his team to a 10-2 record as a senior. Rushed for 1,270 yards and 15 touchdowns that season and was an all-state selection by The State... Ranked as the No. 55 athlete in the nation and the No. 15 player in South Carolina by Rivals. com... Was also a starter on the basketball team and was one of the top track performers in South Carolina. Won a state title in the 400m hurdles as a sophomore and junior and helped his team to the state title in track as a junior... Majored in community recreation, sport, & camp management... Has a daughter, Jaelle Nicole Breeland... Born Jan. 30, 1992.



CHRIS CHESTER

GUARD 6-3 | 303 DOB: 1/12/83



9TH NFL SEASON OKLAHOMA TUSTIN H.S. (TUSTIN, CALIF.)

MILESTONES

NFL debut: 10/9/06 (at DEN)... **First NFL start:** 11/19/06 (vs. ATL)... **100th NFL game:** 11/22/12 (at DAL)

TRANSACTIONS

Originally selected by the Baltimore Ravens in the second round (56th overall) of the 2006 NFL Draft... Signed with the Washington Redskins as an unrestricted free agent on July 30, 2011.

PRO

Enters 2014 having played in 121 career games with 95 starts... Has started at both guard and tight end in his career... Was the only Redskin offensive lineman to start all 16 games at the same position in 2011, and followed that up by starting all 16 games at right guard again in 2012 and 2013... In 2012, was an integral part of a line that blocked for Washington's first team rushing title since 1933... In 2009, helped Baltimore offense tie a franchise record in points (391), set record for most touchdowns (47) and rushing touchdowns (22)... In 2006, Baltimore allowed a franchise-low 17 sacks.

YEAR-BY-YEAR

2013 (REDSKINS)

Started all 16 games at right guard for the third consecutive season... Started and helped quarterback Robert Griffin III pass for 329 yards vs. PHI (9/9)... Started and helped the Redskins produce a 300-yard passer and 100-yard rusher at GB (9/15)... Started vs. DET (9/22) and helped Griffin III throw for 300 yards for a third consecutive week... Started at OAK (9/29) and helped the team to its first win of the season... Started at DAL (10/13), helping Washington post more than 200 yards both rushing and passing... Started vs. CHI (10/20), helping the Redskins post 499 yards and 45 points... Started at DEN (10/27)... Started vs. SD (11/3) as the Redskins posted 500 yards of offense... Started and helped the Redskins to 191 rushing yards at MIN (11/7)... Started in another 400-yard offensive performance at PHI (11/17)... Started vs. SF (11/25), vs. NYG (12/1) and vs. KC (12/8)... Started at ATL (12/15) and helped Kirk Cousins throw for 381 yards... Started vs. DAL (12/22) and at NYG (12/29).

2012 (REDSKINS)

Started all 16 regular season games at right guard for the Redskins for the second consecutive season... Started and helped allow Robert Griffin III to pass for 320 yards in a season-opening win at NO (9/9)... Started and helped the Redskins rush for 176 rushing yards at STL (9/16)... Started vs. CIN (9/23) and at TB (9/30)... Started and helped Alfred Morris to a second consecutive 100-yard rushing day vs. ATL (10/7)... Started and helped the Redskins rush for 183 yards in a win vs. MIN (10/14)... Started at left guard at NYG (10/21), contributing to the team's 248 rushing yards and 480 yards of total offense... Started at PIT (10/28) and vs. CAR (11/4)... Started vs. PHI and helped Griffin III post a perfect passer rating (11/18)... Played in his 100th career regular season game in a Thanksgiving Day win at DAL (11/22), starting and helping Griffin III become the first quarterback in team history with consecutive four-touchdown passing games... Started and helped Morris run for a career-high 124 yards and a team total of 207 rushing yards in a win vs. NYG (12/3)... Started and helped Washington run

for 172 yards in a win vs. BAL (12/9)... Started and blocked for Kirk Cousins' 329-yard debut as a starter in a win at CLE (12/16)... Started in a win at PHI (12/23)... Started and helped Morris break the single-season team rushing record with a 200-yard effort in a division-clinching win vs. DAL (12/30)... Started in the NFC Wild Card Round vs. Seattle.

2011 (REDSKINS)

Started all 16 games at right guard and was the only Redskins offensive lineman to start all 16 games at the same position... Started vs. NYG (9/11) in his first game as a Redskin and helped running back Tim Hightower rush a career-high 25 times in a season-opening win... Started vs. ARI (9/18) and helped pave the way for a running attack that totaled 35 carries for 172 yards (4.9 avg.)... Started at DAL (9/26) and helped protect quarterback Rex Grossman who passed for 250 yards... Started at STL (10/2) and blocked for a rushing attack that totaled a season-high 196 yards... Started vs. PHI (10/16) and helped protect quarterbacks Rex Grossman and John Beck to combine to pass for 260 yards... Started at CAR (10/23) for an offense that totaled 353 yards... Started at BUF (10/30)... Started vs. SF (11/6) and blocked for Beck, who completed 30 passes for 254 yards... Started at MIA (11/13)... Started vs. DAL (11/20) and protected quarterback Rex Grossman, who passed for 292 yards and two touchdowns for a quarterback rating of 95.5... Started in Washington's comeback win at SEA (11/27), helping Grossman pass for a season-high 314 yards and running back Roy Helu rush for 108 yards and a touchdown... Started vs. NYJ (12/4) and helped running back Roy Helu post his second consecutive 100-yard rushing game... Started vs. NE (12/11) for an offense that amassed a season-high 463 yards, including 170 on the ground... Started at NYG (12/18), helping the Redskins to their first sweep of the Giants since 1999... Started vs. MIN (12/24) and blocked for running back Evan Royster, who rushed for 132 yards... Started at PHI (1/1/12) and blocked for Royster's second consecutive 100-yard rushing game.

2010 (RAVENS)

Played in 14 games, starting all 14 at right guard... Helped pave way for running back Ray Rice who had 1,220 yards rushing on the year... Ravens totaled 1,831 yards on the ground and scored 11 touchdowns... Protected quarterback Joe Flacco who recorded a career-high in passing yards (3,622) and touchdowns (25)... Started at right guard in two playoff games at KC (1/9) and at PIT (1/15).

2009 (RAVENS)

Played in 16 games, with 13 starts. Helped the Ravens post 5,619 total yards, which was the second-highest total in franchise history... Was part of Ravens top three single-game yardage totals in team history (548 in game 13 vs. DET – 12/13, 501 in game 1 vs. KC – 9/13 and 479 in game 3 vs. CLE – 9/27)... Team rushed for 2,200 yards, including 1,339 yards by running back Ray Rice (third-highest total in franchise history)... In playoff game at NE (1/10), saw extensive action from scrimmage in which the Ravens rushed for a postseason-franchise-record 234 yards and four touchdowns.

2008 (RAVENS)

Saw action in 16 games, while starting 11... Was switched back from TE after a season-ending knee injury to right guard Marshal Yanda in game 5... Ravens rushed for 2,376 yards and then-franchise-record 20 touchdowns... Was a part of an offensive line that allowed the second fewest sacks in franchise history (33)... Started in three playoff games, including at MIA (1/4), at TEN (1/10) and at PIT (1/18).

2007 (RAVENS)

Appeared in 16 games with five starts... Helped protect Ravens QBs, allowing them time to complete a franchise-record 341 passes (61.2%) for 3,308 yards and helped open holes, allowing the Ravens to rush for 1,797 yards and 11 TDs.

2006 (RAVENS)

Saw action in 11 games with four starts... Helped protect Ravens QBs, allowing a franchise-low 17 sacks, the second fewest in the NFL in 2006... Ravens rushed for 1,637 yards and 11 touchdowns... Started his first-career game at right guard and helped Jamal Lewis rush a career-high-tying three touchdowns vs. ATL.

COLLEGE

Found a home on the O-line as a senior after joining the Sooners' program as a 220-pound TE, adding over 60 pounds during college... Appeared in 22 career games, starting nine... Collected 25 knockdown blocks for a Sooners' offense that averaged 355.1 ypg in 2005... Played three positions on offense (TE, RG and C)... Used mostly on special teams as a junior... Redshirted as a freshman in 2001... Political science major.


PERSONAL

Two-time first-team Golden West All-League and All-Orange County selection by the Los Angeles Times at Tustin (Calif.) HS... Chester was rated the eighth-best TE in the nation by Rivals.com during his senior year... Gained 815 yards with 11 TDs receiving as a senior and rushed for 450 yards and five scores... Earned the League Defensive Player of the Year honors as a small forward on the basketball team as a junior...Was an accomplished basketball player and discus thrower... Was one of 32 players to attend The Wharton School of the University of Pennsylvania (Feb. 24-27 and March 25-27, 2009)... Chris and his wife, Kirbie, have three children, Sean, Sylas and Sloane... Full name: Christopher Sean Chester.

COMMUNITY

In 2013, participated in the Tyler's Kids Outreach (TKO) Football Camp at Redskins Park... Volunteered with the Washington Redskins Charitable Foundation in the annual Skin's Santa Shoppe event, which provides toys to children in need during the holiday season... That offseason, worked with the Northern Virginia Community Foundation to support philanthropic efforts in the area... Began working with ReSET, which focuses on improving STEM (Science, Technology, Engineering and Mathematics) development in high school curriculums... Donated \$5,000 to the athletic department at Broken Bow (Okla.) High School, his wife's alma mater. The year before, he donated funds for new equipment for the football team and funds for new jerseys for the basketball team at Tustin (Calif.) H.S., his alma mater... In 2011, worked with the Washington Redskins Charitable Foundation and the U.S. Marine Corps to provide 1,100 youth in need with a toy during the holiday season at the annual Skins Santa Shoppe... During the 2009 season, visited the Ronald McDonald House to pack and donate shoe boxes to send to needy children across the globe.

	YEAR	-BY-YEAR ST	TATS	
GAMES/S	STARTS			
Year	Team	GP	GS	
2006	Bal	11	4	
2007	Bal	16	5	
2008	Bal	16	11	
2009	Bal	16	13	
2010	Bal	14	14	
2011	Was	16	16	
2012	Was	16	16	
2013	Was	16	16	
Career		121	95	
POSTSEA	ASON			
Year	Team	GP	GS	
2006	Bal	1	0	
2008	Bal	3	3	
2009	Bal	2	1	
2010	Bal	2	2	
2012	Was	1	1	
Totals		9	7	



RYAN CLARK

SAFETY 5-11 | 205 DOB: 10/12/79



13th NFL Season LSU Archbishop Shaw H.S. (Marrero, La.)

HONOR ROLL

Pro Bowl selection (2011 season) Steelers Walter Payton Man of the Year (2012) Steelers Ed Block Courage Award (2008) The Chief Award (Steelers Media Good Guy, 2008) USA Today All-Joe Team (2008)

MILESTONES

NFL debut: 9/5/02 (vs. SF)... First NFL start: 10/19/03 (vs. PHI)... 100th NFL game: 9/19/10 (at TEN)... 100th NFL start: 11/13/11 (at CIN)... First INT: 10/30/05 (at NYG, Eli Manning)... First FF: 12/18/05 (vs. DAL, Julius Jones)... First FR: 11/12/06 (vs. NO, Reggie Bush)... First multi-FR game: 11/12/06 (vs. NO, 2)... First sack: 12/28/03 (vs. CAR, Jake Delhomme)... First postseason FF: 1/18/09 (AFC Championship vs. BAL, Willis McGahee)... First postseason INT: 1/15/11 (AFC Divisional Round vs. BAL, Joe Flacco)

TRANSACTIONS

Originally entered the NFL with the New York Giants as a college free agent on April 22, 2002... Released by the Giants on October 21, 2002... Added to the Giants' practice squad on October 23, 2002... Released by the Giants on May 27, 2004... Signed with the Washington Redskins on July 31, 2004... Signed with the Pittsburgh Steelers as an unrestricted free agent on March 14, 2006... Re-signed with the Steelers on March 8, 2010... Signed with the Washington Redskins as an unrestricted free agent on April 2, 2014.

PRO

Veteran safety and vocal leader who signed on for his second stint with Washington during the 2014 offseason... Credited by coaches with at least 100 tackles in each of his last six seasons from 2008-13, including a careerhigh 122 in 2010... Enters 2014 having appeared in 161 career regular season games with 137 starts, amassing 807 tackles (562 solo) according to STATS, LLC, as well as 52 passes defensed, 15 interceptions, six fumbles recovered, five fumbles forced and 3.5 sacks... Part of two AFC title-winning teams in 2008 and 2010, including the 2008 squad that earned a 27-23 victory in Super Bowl XLIII... In Pittsburgh, wore No. 21 in practice in honor of the late Sean Taylor, his teammate in Washington from 2004-05.

YEAR-BY-YEAR

2013 (STEELERS)

Started at free safety in all 16 games... Recorded at least 10 tackles in four games... Recorded a career-high 15 tackles vs. TEN (9/8)... Totaled a teamhigh 11 tackles at CIN (9/16)... Recorded his 14th career interception and 11th as a Steeler and tied for the lead in tackles (seven) for defensive backs at N.Y. Jets (10/13)... Started his 100th career game as a Steeler and led the defensive backs in tackles (11) at OAK (10/27)... Returned an interception 37 yards to the Buffalo 13-yard line in the fourth quarter vs. BUF (11/10)... Recovered a fumble on the Lions' fake field goal attempt in the fourth quarter vs. DET (11/17)... Tied for the team lead with 10 tackles at GB (12/22).

2012 (STEELERS)

Started all 15 games in which he appeared... Named Steelers' Walter Payton Man of the Year... Led or tied for the team lead in tackles seven times (Weeks 2, 6, 8-12 and 15)... Finished third on team with 106 tackles... Registered at least 100 tackles for a fifth straight season... Tied for second on the team in interceptions (two), forced fumbles (two) and fumble recoveries (one)... Part of a secondary that finished first in the NFL in pass defense... Inactive at DEN (9/9)... Started at free safety for the sixth-consecutive home opener vs. NYJ (9/16) and tied for the team lead with eight tackles... Started at free safety at OAK (9/23) and picked off QB Carson Palmer on the Raiders' first offensive play and returned it a career-long 26 yards to the OAK 36-yard line... Forced a fumble by QB Michael Vick on the Steelers' one-yard line that was recovered in the endzone for a touchback vs. PHI (10/7)... Led team with nine tackles at TEN (10/11)... Led the team with six tackles vs. WAS (10/28) despite leaving game in the second quarter with a concussion... Was part of a secondary that held QB Eli Manning to 125 passing yards at NYG (11/4)... Led team with 10 tackles vs. KC (11/12)... Left the game late in the fourth quarter with a possible concussion and did not return... Registered his second forced fumble of the season vs. BAL (11/18) and was part of a secondary that held the Ravens to 153 net passing vards... Had a season-high 13 tackles and helped hold QB Brandon Weeden to 158 passing yards at CLE (11/25)... Intercepted QB Joe Flacco at BAL (12/2)... Had a team-high 11 tackles at DAL (12/16)... Recovered an A.J. Green fumble vs. CIN (12/23), his first fumble recovery since 9/26/10 at TB.

2011 (STEELERS)

Started all 16 regular-season games at free safety and earned to his first Pro Bowl selection... Posted 100 tackles, becoming the first safety to lead the Steelers in tackles dating back to the 1970s... Had one interception, four pass breakups and one forced fumble... Helped hold the Seahawks to 159 yards passing vs. SEA (9/18)... Part of a defense that held the Colts to 153 yards passing at IND (9/25)... Helped hold the Jaguars to 109 yards passing vs. JAX (10/16)... Recorded his first interception of the season at ARI (10/23)... Had a team-high eight tackles vs. NE (10/30)... Made his 100th career start at FS at CIN (11/13)... Played in his 125th career game at KC (11/27)... Helped hold the Browns to three points vs. CLE (12/8)... Recorded first sack of the season and first since 9/9/07 at CLE, sacking QB Seneca Wallace for a seven-yard loss at CLE (1/1)... Inactive with sickle-cell trait for AFC Wild Card Game at DEN (1/8).

2010 (STEELERS)

Started all 16 regular-season games and all three postseason games at free safety... Finished third on the team with 122 tackles, a career high... Posted two interceptions, seven pass breakups and one fumble recovery... Finished postseason tied for team lead with 21 tackles. Added one interception (his first career postseason interception), one forced fumble and two pass breakups... Helped hold the Falcons to 58 yards rushing vs. ATL (9/12)... Played in his 100th career game at TEN (9/19) and helped the unit force six turnovers... Made his 50th career start for the Steelers at TB (9/26) and recovered a fumble... Finished with 13 tackles and one pass breakup vs. BAL (10/3)... Posted his first interception of the season vs. CLE (10/17) on the Browns' first drive of the game and returned it 11 yards... Recorded 12 tackles vs. NE (11/14)... Had 12 tackles and one pass breakup vs. CAR (12/23) and was part of a defense that held the Panthers to a season-low 72 yards passing... Posted second interception of the season and returned it 23 yards at CLE (1/2)... Had eight tackles in AFC Divisional Game vs. BAL (1/15),

forcing his second career postseason fumble and recording his first career postseason interception... Had five tackles and one pass breakup in AFC Championship vs. NYJ (1/23)... Posted a team-high eight tackles in Super Bowl XLV vs. GB (2/6).

2009 (STEELERS)

Started at free safety in all 15 games in which he appeared... Finished second on the team with 110 tackles and tied for the team lead with three interceptions... Recorded seven solo tackles and an interception at DET (10/11)... Recorded three solo tackles and an interception vs. CLE (10/18)... Totaled 10 solo tackles and two pass breakups at KC (11/22)... Recorded 11 solo tackles at CLE (12/10)... Made his 75th career start at FS and recorded eight solo tackles, one pass breakup and an interception at MIA (1/3).

2008 (STEELERS)

Started 14 regular season games... Selected winner of "The Chief Award" for his cooperation with the media, an award voted annually by the Pittsburgh chapter of the Pro Football Writers of America... Received the team's Ed Block Courage award... Named to the USA Today All-Joe team... Finished second on the team with 113 tackles (55 solo) and contributed one interception and eight passes defensed... Started three postseason games and finished with 14 postseason tackles (11 solo)... Tied for the team lead with two passes defensed at CLE (9/14)... Finished second on the team with nine tackles (five solo) at PHI (9/21)... Made his 50th career start vs. BAL (9/29) and recorded eight tackles (three solo) and had one pass defensed... Played in his 75th career game at CIN (10/19) and finished with eight tackles (four solo)... Finished second on the team with nine tackles (seven solo, a team high) vs. NYG (10/26)... Inactive at WAS (11/3) with a shoulder injury... Returned from a shoulder injury to start vs. IND (11/9)... Finished with 12 tackles (six solo) vs. CIN (11/20), the most in his first three years with the Steelers... Recorded eight tackles (five solo), one QB pressure and two passes defensed at NE (11/30)... Registered seven tackles (two solo) at BAL (12/14), surpassing 100 tackles in a season for the first time in his career. Also recorded his first interception of the season in the first quarter... Led team with 12 tackles (seven solo) and had one pass defensed at TEN (12/21)... Inactive vs. CLE (12/28) with a shoulder injury... Finished with one solo tackle in AFC Divisional Game vs. SD (1/11)... Finished second on the team with eight solo tackles and forced his first postseason fumble in AFC Championship Game vs. BAL (1/18)... Finished with five tackles (two solo) in a Super Bowl XLIII victory vs. ARI (2/1).

2007 (STEELERS)

Played in six games, starting all five at free safety and one at strong safety... Missed three consecutive games in Weeks 8-10 with a spleen injury... Placed on the Reserve/ Injured List on Nov. 14... Finished season with 24 tackles, one sack, two passes defensed and a forced fumble... Made three solo tackles, including a sack for a loss of 12 yards at CLE (9/9). Also broke up one pass and registered the third forced fumble of his career... Racked up five solo tackles and one quarterback hit at ARI (9/30)... Made his fifth consecutive start vs. SEA (10/7), but his first at SS because of an injury to Troy Polamalu. Part of a unit that allowed only 144 total yards (38 rushing, 106 passing)... Returned to his starting role at FS at DEN (10/21) and helped limit Denver running backs to only 54 rushing yards.

2006 (STEELERS)

In his first season with the Steelers, played in 13 games, starting 12 and finishing with 75 tackles... Notched one interception and three fumble recoveries... Started his first game as a Steeler at free safety vs. MIA (9/7), registering six solo tackles... Started at FS and recorded eight tackles (six solo) vs. CIN (9/24). Hit Bengals WR Chris Henry over the middle, causing the ball to be intercepted by Ike Taylor... Recorded his first interception as a Steeler at SD (10/8) and tied a game high with eight tackles (seven solo)... Helped hold the Raiders to 17 yards passing at OAK (10/29)... Recorded five tackles (four solo) and recovered two fumbles, the first fumble recoveries of his career vs. NO (11/12)... Recorded six tackles (five solo) and one

pass defensed at CLE (11/19). Also recovered a fumble, his third recovery in the last two games... Recorded four solo tackles before leaving the game with a groin injury that forced him to miss the next game vs. TB (12/3)... Saw action but didn't start at CAR (12/17) and recorded one tackle before re-aggravating his groin injury... Missed the final two games with a hamstring injury.

2005 (REDSKINS)

Finished the season with 72 tackles (48 solo), three interceptions, two forced fumbles and a half sack, starting all 13 games he played in... Missed first two games of the season due to injury... Recorded eight tackles (four solo) at DEN (10/9)... Inactive with an injury at KC (10/16)... Recorded career highs with 14 tackles and 11 solo tackles at NYG (10/30). Also tallied his first career interception by picking off Eli Manning... Recorded five tackles (three solo) vs. PHI (11/6) and made a game-saving play intercepting Eagles quarterback Donovan McNabb on fourth down on the Redskins' 7-yard line with 1:32 remaining in the fourth quarter... Registered six tackles (four solo), a halfsack for 4.5 yards vs. SD (11/27)... Recorded six tackles (three solo) and one forced fumble vs. DAL (12/18)... Recorded five tackles (three solo), one interception for four yards and one forced fumble in a playoff-berth-clinching win at PHI (1/1)... Started both postseason games, finishing fifth on the team with 12 tackles (11 solo)... Notched seven tackles (six solo) in NFC Wild Card Round at TB (1/7)... Recorded five tackles (all solo) in NFC Divisional Round at Seattle (1/14).

2004 (REDSKINS)

Stepped in for the secondary when Matt Bowen and Andre Lott went down due to injuries... Played in 15 games and made 11 starts... Led all Washington defensive backs with 91 tackles (65 solo), finishing fourth on the team... Added 10 special teams tackles... Set a then-career high with 12 tackles (10 solo) vs. BAL (10/10)... Recorded nine tackles (six solo) at CHI (10/17)... Recorded nine tackles (six solo) vs. GB (10/31)... Recorded 11 tackles (eight solo) at DET (11/7)... Matched a then-career high with 12 tackles and 10 solo vs. CIN (11/14).

2003 (GIANTS)

Had a breakout season with the Giants, playing all 16 games while starting four... Recorded 23 tackles (17 solo) one sack, two passes defensed and five special teams stops... Started at various positions in Weeks 7, 11, 12 and 16... Notched four tackles with one solo and a pass defensed vs. PHI (10/19)... Recorded six tackles (three solo) and a pass defensed vs. ATL (11/9)... Recorded three solo tackles and his first career sack for a loss of seven yards vs. CAR (12/28).

2002 (GIANTS)

Played in the first six games of the season on special teams... Signed to the Giants' practice squad on Oct. 23 for the remainder of the season... Recorded his only tackle of the season at STL (9/15).

COLLECT

Started 36 consecutive games at free safety for LSU from 1998-2001... Ranked third on the Tigers with 88 tackles (63 solo) and recorded three interceptions as a senior in 2001... As a junior in 2000, was named second team All-SEC by both the Sporting News and SEC coaches after finishing third on the squad with 99 tackles (57 solo) in 12 starts. Tied for team lead with two regular season interceptions... Started all 11 games as a sophomore in 1999. Led the Tigers in tackles (110), interceptions (three), pass breakups (10) and forced fumbles (three)... Named LSU's Special Teams Player of the Year as a redshirt freshman in 1998.

PERSONAL

Attended Archbishop Shaw H.S. in Marrero, La., where he was a Class 5A All-State selection and District 10-5A defensive MVP... Recorded 86 tackles and six interceptions his senior year... As a punt returner, averaged 16 yards per return, including one for a touchdown... Recorded 16 interceptions in his prep career, including four his senior year... In 2012, started Ryan Clark's Cure League to raise money for sickle cell disease research, clinical care, and increased awareness about the disease (www.cureleague.org)... Married to wife, Yonka, and has three children, Jordan, Jaden and Loghan, and has a dog, Harley... Son of Michael and Sheilia Clark... Full name: Ryan Terry Clark... Born October 12, 1979 in New Orleans.

CAREER HIGHS

SINGLE-GAME	
Total Tackles:	13, vs. Tennessee (09/08/13)
Solo Tackles:	11, at NY Giants (10/30/05)
Interceptions:	1, 15 times, last vs. Buffalo (11/10/13)
Passes Defensed:	2, five times, last at NY Jets (10/13/13)
Forced Fumbles:	1, five times, last vs. Baltimore (11/18/12)
Fumble Recoveries:	2, vs. New Orleans (11/12/06)

SINGLE-SEASON

OHINGEE OEMOON	
Total Tackles:	104 (2013)
Solo Tackles:	74 (2012)
Interceptions:	3 (2005 and 2009)
Passes Defensed:	8 (2009)
Forced Fumbles:	2 (2005 and 2012)
Fumble Recoveries:	3 (2006)

YEAR-BY-YEAR STATS

DEFE	NSE							
Year	Team	G	GS	Tack	Solo	Sack	INT	PD
2002	NYG	6	0	1	0	0	0	0
2003	NYG	16	4	17	17	1	0	2
2004	Was	15	11	75	61	0	0	1
2005	Was	13	13	57	42	0.5	3	5
2006	Pit	13	12	69	45	0	1	4
2007	Pit	6	6	20	16	1	0	3
2008	Pit	14	14	83	50	0	1	6
2009	Pit	15	15	89	68	0	3	8
2010	Pit	16	15	90	57	0	2	7
2011	Pit	16	16	100	71	1	1	5
2012	Pit	15	15	102	74	0	2	7
2013	Pit	16	16	104	61	0	2	4
Caree	r	161	137	807	562	3.5	15	52

^{*}Tackle stats according to STATS, LLC

ADDITIONAL

Fumbles Forced-Recovered: 2-0 in 2005, 0-3 in 2006, 1-0 in 2007, 0-1 in 2010, 2-1 in 2012, 0-1 in 2013

POSTSEASON

Year	Team	G	GS	Tack	Solo	Sack	INT	PD
2005	Was	2	2	12	11	0	0	1
2008	Pit	3	2	15	12	0	0	0
2010	Pit	3	3	16	12	0	1	2
Caree	r	8	7	43	35	0.0	1	3

ADDITIONAL POSTSEASON

Fumbles Forced-Recovered: 1-0 in 2008, 1-0 in 2010



BARRY COFIELD

Nose Tackle 6-4 | 303 DOB: 3/19/84



9th NFL Season Northwestern

CLEVELAND HEIGHTS H.S. (CLEVELAND HEIGHTS, OHIO)

HONOR ROLL

Defensive Captain (2012-13)

MILESTONES

NFL debut: 9/10/06 (vs. IND)... Redskins debut: 9/11/11 (vs. NYG)... 100th NFL game: 10/7/12 (vs. ATL)... 100th NFL start: 10/14/12 (vs. MIN)... First sack: 10/15/06 (at ATL, Michael Vick)... First multi-sack game: 10/15/06 (at ATL, 1.5)... First FF: 11/30/08 (at WAS, Jason Campbell)... First FR: 11/21/10 (at PHI, Michael Vick)... First postseason FF: 1/6/13 (vs. SEA, Marshawn Lynch)

TRANSACTIONS

Originally selected by the New York Giants in the fourth round (124th overall) of the 2006 NFL Draft... Signed with the Redskins as a free agent on July 30, 2011.

PRO

Was one of the key signings of Washington's 2011 free agent class and started at nose tackle in all 54 regular season games and one postseason game played by the team from 2011-13 since his signing... Voted by his teammates as a defensive captain at midseason in 2012 and was elected again in 2013... Enters 2014 having played in 127 career games with 126 starts... Credited by STATS, LLC with 304 career tackles (203 solo), 18.5 sacks, 26 passes defensed, three forced fumbles and three fumbles recovered through the end of the 2013 season... Had 14 passes defensed from 2011-12, second-most by any NFC defensive lineman.

YEAR-BY-YEAR

2013 (REDSKINS)

Named as a defensive captain prior to the season... Started all 16 games at nose tackle for the third consecutive season... Started vs. PHI (9/9) and had three tackles (two solo), including one for loss... Started at GB (9/15) and had a solo tackle... Started and posted three tackles vs. DET (9/22)... Started at OAK (9/29) and posted a career-high two sacks and recovered a fourth-quarter fumble... Started at DAL (10/13)... Started and amassed three solo tackles, including a game-clinching sack on the final play vs. CHI (10/20)... Started at DEN (10/27)... Started vs. SD (11/3), pressuring Philip Rivers twice... Started at MIN (11/7) and at PHI (11/17)... Started vs. SF (11/25), posting three tackles (two solo)... Started and recorded five tackles (three solo) vs. NYG (12/1)... Started and contributed three assisted tackles vs. KC (12/8)... Started and made three tackles (one solo) at ATL (12/15)... Started and had one assisted tackle vs. DAL (12/22)... Started and recorded five tackles (three solo) and a pass defensed at NYG (12/29).

2012 (REDSKINS)

Started all 16 regular season games at nose tackle for the second consecutive year... Voted by his teammates as a defensive captain at midseason... Credited by coaches with 54 tackles (27 solo) and 35 quarterback pressures in addition to 2.5 sacks, five passes defensed and one forced fumble... Started and had a quarterback pressure in a season-opening win at NO (9/9)... Started at STL (9/16), vs. CIN (9/23) and at TB (9/30)... Started vs. ATL

(10/7), registering five tackles, a pass defensed and his first sack of the season in his 100th career game... Made his 100th career start vs. MIN (10/14) and made four tackles... Started and had five tackles, 0.5 sacks, and a pass defensed at NYG (10/21)... Started and had four tackles (two solo) at PIT (10/28)... Started and had two tackles vs. CAR (11/4)... Was named a team captain prior to the team's Week 11 win vs. PHI (11/18), in which he started and had three tackles and his first forced fumble as a Redskin... Had two tackles (one solo) and three quarterback pressures in a Thanksgiving Day win at DAL (11/22)... Started in a win vs. NYG (12/3) on Monday Night Football and had three tackles (one solo)... Started and had four tackles and a pass defensed in a win vs. BAL (12/9)... In his return to his hometown, started and had two tackles and a sack in a win at CLE (12/16)... Started at PHI (12/23), registering one tackle and a career-high three passes defensed on top of being a disruptive force up the middle... Started and had a tackle in a division-clinching win vs. DAL (12/30)... Had one tackle and forced a goal line fumble of Marshawn Lynch in the NFC Wild Card Round vs. SEA (1/6).

2011 (REDSKINS)

Transitioned to nose tackle, starting in all 16 games... Posted 25 tackles (10 solo), three sacks, a fumble recovery and a career-high eight passes defensed... Helped linebacker London Fletcher lead the NFL in tackles with 166... Started vs. NYG (9/11) in his first game as a Redskin and recorded six tackles (two solo), including one for a loss... Started vs. ARI (9/18) and finished with two tackles (one solo) and one pass defensed... Started at DAL (9/26) and recorded one tackle and one pass defensed... Started at STL (10/2) and recorded two tackles (two solo), two passes defensed and one fumble recovery... Started vs. PHI (10/17) and recorded two tackles (two solo), one sack and one pass defensed... Started at CAR (10/23) and recorded six tackles (three solo) and one sack... Started at BUF (10/30) and recorded eight tackles (two solo)... Started vs. SF (11/6) and recorded three tackles (one solo)... Started at MIA (11/13) and recorded eight tackles (five solo) and one pass defensed... Started vs. DAL (11/20) and recorded five tackles (five solo)... Started at SEA (11/27) and recorded five tackles (none solo)... Started vs. NYJ (12/4) and recorded two tackles (one solo) and two passes defensed... Started vs. NE (12/11) and recorded seven tackles (three solo), .5 sacks, one pass defensed... Started at NYG (12/18) and recorded two tackles (two solo)... Started at MIN (12/24) and recorded two tackles and .5 sacks... Started at PHI (1/1/12) and recorded two tackles (one solo).

2010 (GIANTS)

Played in 16 games with 16 starts... Totaled 54 tackles (40 solo), a career high... Set a career high with four sacks and a then-career-high four passes defensed... Recorded his first career fumble recovery... Started at left defensive tackle vs. CHI (10/03). Totaled four tackles (three solo) and 1.5 sacks... Started at left defensive tackle at DAL (10/25). Totaled two tackles (two solo). Added one sack, a forced fumble and a pass defensed... Started at left defensive tackle at PHI (11/21). Totaled two tackles (two solo) and had a fumble recovery... Started at left defensive tackle vs. WAS (12/05). Totaled seven tackles (all solo) with one pass defensed... Started at left defensive tackle at MIN (12/13). Totaled three tackles (two solo) and recorded one sack.

2009 (GIANTS)

Played in all 16 regular season games with 16 starts... Recorded 35 tackles (23 solo)... Recorded season-high five tackles (three solo) vs. ATL (11/22)...

Recorded only sack of the season at WAS (12/21), sacking quarterback Jason Campbell for a nine-yard loss.

2008 (GIANTS)

Played in 15 regular season games with 15 starts and one postseason game with one start... Posted four tackles, one quarterback hurry and one quarterback hit in the NFC Divisional Playoff Game vs. PHI (1/11)... Was inactive for one contest, his only career missed game. Missed game due to a knee injury... Recorded his first multi-sack season, finishing the season with three... Forced his first career fumble.

2007 (GIANTS)

Played in 16 regular season games with 15 starts and four postseason games with four starts... Started in Super Bowl at NE (2/3). Recorded one tackle (one solo)... Started in four postseason games, totaling three tackles (two solo) in the four contests... Played in only career game where he did not start vs. NYJ (10/7). Recorded two tackles (two solo) with one tackle for a loss... Recorded only sack of the season at PHI (12/9).

2006 (GIANTS)

Played in all 16 regular season games as a rookie with 16 starts... Became the first Giants rookie since 1981 to start all 16 games... Recorded his first sack at Atlanta (10/15) and finished the game with one and a half sacks and half of a tackle for a loss... Played in first career postseason game at PHI (1/7). Recorded five tackles (all solo) with half of a tackle for a loss.

COLLEGE

Played collegiately at Northwestern... Saw action in 49 games with 36 starts, starting 36 of his last 37 games... Earned All-Big Ten Second-Team honors in 2005 as a senior... Finished with 197 tackles (88 solo), six and a half sacks for minus 22 yards and 15.5 stops for losses of 38 yards... Registered 18 quarterback pressures with eight pass deflections and a 16-yard interception return... Recovered three fumbles and forced four others... Posted five and a half of his six and a half sacks and 11.5 of his 15.5 stops behind the line of scrimmage in his last two years... Played in every game as a true freshman in 2002 and registered 36 tackles (14 solo) with two stops for losses while causing and recovering a fumble in 12 contests... Earned a starting job at left defensive end as a sophomore and had 46 tackles (19 solo) in 13 contests. He added one sack, two stops for losses, six quarterback pressures, a forced fumble and a fumble recovery... Adapted to playing right defensive tackle in 2004, when he started 11 games, collected 52 tackles with three and a half sacks and five stops behind the line of scrimmage. He added five pressures and batted away three passes.

PERSONAL

Attended Cleveland Heights (Ohio) H.S., where he was a Super Prep All-Midwest Region and 2nd-team All-State defensive end in 2001... Earned 1st-team All-Lake Erie League and All-District honors. Registered 84 tackles, 19 stops behind the line of scrimmage, 12 sacks and six pass deflections his senior season... All-League and honorable mention All-District basketball player (11 ppg, 8 rpg, 5 apg)... Lettered in baseball and track, boasting an 11.75 clocking in the 100-meter dash... Was a Communication Studies/ Sociology major... Volunteered at the 2013 All-Star Survivors Celebration at Redskins Park... Donated tickets in 2012 to Washington, D.C. metropolitan area elementary schools... Participated in NFL Network's Keep Gym in School campaign to increase physical activity and to teach children skills for a healthy life... Recently started the Barry and Kendra Cofield Youth Foundation, which uses athletics as a way to help kids become productive citizens and leaders in their communities... Is the son of Cathy Cofield... Born Barry Joseph Cofield Jr. on March 19, 1984... Married to wife, Kendra, with two sons, Barry III and Bradley.

YEAR-BY-YEAR STATS											
DEFE	NSE										
Year	Team	G	GS	Tack	Solo	Sack	PD	FF	FR		
2006	NYG	16	16	44	32	1.5	3	0	0		
2007	NYG	16	15	34	29	1	1	0	0		
2008	NYG	15	15	44	32	3	1	1	0		
2009	NYG	16	16	35	23	1	2	0	0		
2010	NYG	16	16	54	40	4	4	1	1		
2011	Was	16	16	25	15	3	8	0	1		
2012	Was	16	16	36	15	2.5	6	1	0		
2013	Was	16	16	32	17	2.5	1	0	1		
Caree	r	127	126	304	203	18.5	26	3	3		
	le stats acc	I									
Year	Team	G	GS		Solo	Sack	PD	FF	FR		
2006	NYG	1	1	5	5	0	0	0	0		
2007	NYG	4	4	3	2	0	0	0	0		
2008	NYG	1	1	5	2	0	0	0	0		
2012	Was	1	1	1	1	0	0	1	0		
Caree	r	7	7	14	10	0	0	1	0		

CAREER HIGHS

SINGLE-GAME Total Tackles:	7, twice, last time vs. Washington (12/05/10)
Solo Tackles:	7, vs. Washington (12/05/10)
Sacks:	2, at Oakland (09/29/13)
Passes Defensed:	3, at Philadelphia (12/23/12)
Forced Fumbles:	1, twice, last time at Dallas (10/25/10)
Fumble Recoveries:	1, three times, last at Oakland (09/29/13)
SINGLE-SEASON	
Total Tackles:	54 (2010)
Solo Tackles:	40 (2010)

 Solo Tackles:
 40 (2010)

 Sacks:
 4 (2010)

 Passes Defensed:
 8 (2011)

 Forced Fumbles:
 1 (2008, 2010, 2012)

 Fumble Recoveries:
 1 (2010, 2011, 2013)



TOM COMPTON

TACKLE
6-5 | 308
DOB: 5/10/89



2nd NFL Season South Dakota Rosemount H.S. (Rosemount, Minn.)

MILESTONES

NFL debut: 9/9/13 (vs. PHI)

TRANSACTIONS

Selected by the Washington Redskins in the sixth round (193rd overall) of the 2012 NFL Draft... Waived by the Redskins on August 31, 2012... Signed to the Redskins' practice squad on September 2, 2012... Promoted to the Redskins' active roster on December 5, 2012.

PRO

Young tackle who contributed primarily on special teams in 2013... Spent the majority of the 2012 season on the Redskins' practice squad... Enters 2014 having appeared in 15 career games.

YEAR-BY-YEAR

2013 (REDSKINS)

Played in 15 games... Made his NFL debut on special teams vs. PHI (9/9)... Played on special teams at GB (9/15), vs. DET (9/22), at OAK (9/29), at DAL (10/13), vs. CHI (10/20) and at DEN (10/27)... Played four plays on offense as an extra blocker vs. SD (11/3), including all three of fullback Darrel Young's touchdown runs... Contributed on offense and special teams at MIN (11/7)... Active but did not play at PHI (11/17)... Played on special teams vs. SF (11/25)... Contributed on offense and special teams vs. NYG (12/1)... Saw action on special teams vs. KC (12/8)... Played on offense and special teams at ATL (12/15)... Played on special teams vs. DAL (12/22) and at NYG (12/29).

2012 (REDSKINS)

Signed to the active roster from the practice squad in Week 13... Inactive vs. BAL (12/9) and at CLE (12/16)... Active but did not play at PHI (12/23)... Inactive vs. DAL (12/30)... Inactive in NFC Wild Card Round vs. SEA (1/6).

COLLEGE

After redshirting in 2007, started all 43 games played by South Dakota during his time with the Coyotes from 2008-11... As a senior in 2011, started all 11 games, including helping the Coyotes to a 30-17 upset of top-ranked defending champion Eastern Washington... In 2010, was named an All-Great West Conference first-team selection... Started all 11 games at left tackle... Received USD's Most Valuable Lineman Award, helping the Coyotes average 150.9 rushing yards, 207.1 passing yards and 23.4 points per game... As a sophomore in 2009, was named All-Great West Conference honorable mention, starting all 10 games at right tackle for the Coyotes... Was an integral part of a USD offense that averaged 460 yards per game (fourth in the nation), 202 rushing yards per game (11th in the nation) and 258 passing yards per game (16th in the nation)... Was part of an offensive line that allowed just 10 sacks (10th in the nation)... In 2008, started all 11 games at right tackle on offensive line that helped the Coyotes rank in the top 10 nationally in scoring offense, total offense and rushing offense.

PERSONAL

Attended Rosemount (Minn.) H.S., where he was a two-year starter on the offensive line... Led his high school team to section championship and a state semifinal berth... Helped pave way for a 1,000-yard rusher... Son of John and Karen Compton... Born on May 10, 1989... Majored in Political Science at USD.

YEAR-BY-YEAR STATS										
GAMES/STARTS										
Year	Team	GP	GS							
2013	Was	15	0							
Career		15	0							



WILL COMPTON

LINEBACKER 6-1 | 230 DOB: 9/19/89



1st NFL season Nebraska North County H.S. (Bonne Terre, Mo.)

MILESTONES

NFL debut: 12/29/13 (at NYG)

TRANSACTIONS

Originally entered the NFL with the Washington Redskins as a college free agent on May 2, 2013... Waived on August 31, 2013... Signed to the Redskins' practice squad on September 1, 2013... Signed to the Redskins' active roster on December 24, 2013.

YEAR-BY-YEAR

2013 (REDSKINS)

Spent the first 16 weeks of the season on the team's practice squad... Signed to the team's active roster in Week 17... Made NFL debut on special teams at NYG (12/29).

COLLEGE

Appeared in 50 games with 37 starts as a linebacker at Nebraska... Finished career with 247 tackles, ranking 12th at Nebraska all-time in that category... Two-time All-Big Ten selection... Finished career with four fumble recoveries, one interception returned for a touchdown, 5.0 sacks and 14.5 tackles for a loss... In 2012, named to the All-Big Ten team after recording a teamhigh three fumble recoveries and 110 tackles as a senior... Returned an interception 24 yards for a touchdown and had 3.0 sacks... In 2011, recorded 82 tackles and seven tackles for a loss, earning an All-Big Ten selection... In 2010, had 15 tackles and one sack in nine games... As a redshirt freshman in 2009, won the starting linebacker job and earned freshman All-Big 12 honors... Helped Nebraska lead the nation in scoring defense with 40 tackles and half a sack... Redshirted in 2008.

PERSONAL

Attended North County H.S. in Bonne Terre, Mo... Was a four-star recruit and ranked the No. 3 player in the state of Missouri by Rivals.com... Ranked the No. 13 middle linebacker in the nation by Scout.com... As a senior, registered 107 tackles, 4.0 sacks, two interceptions, one forced fumble and one recovered fumble... On offense, had 500 rushing yards, 1,000 all-purpose yard and 14 touchdowns... Received first-team all-state honors from Missouri Sportswriters and Broadcasters Association... As a junior, recorded 71 tackles and an interception, earning all-district and all-conference honors... Finishing with 455 rushing yards and 855 receiving yards, earning first-team all-state honors as a receiver... Was a business administration major... Born Sept. 19, 1989.

YEAR-BY-YEAR STATS

DEFENSE

Year	Team	G	GS	Tack	Solo	Sack	PD	FF	FR
2013	Was	1	0	0	0	0	0	0	0
Caree	r	1	0	0	0	0	0	0	0

*Tackle stats according to STATS, LLC



KIRK COUSINS

QUARTERBACK 6-3 | 202 DOB: 8/19/88



3rd NFL Season Michigan State Holland Christian H.S. (Holland, Mich.)

MILESTONES

NFL debut: 10/7/12 (vs. ATL)... First start: 12/16/12 (at CLE)... First win as starter: 12/16/12: (at CLE, 38-21)... First fourth-quarter comeback win: 12/9/12 (vs. BAL, 31-28 in OT)... First completion: 10/7/12 (vs. ATL, 4 yards to Joshua Morgan)... First passing TD: 10/7/12 (vs. ATL, 77 yards to Santana Moss)... First multi-passing TD game: 12/16/12 (at CLE, 2)... First 300 yard passing game: 12/16/12 (at CLE, 329 yards)

TRANSACTIONS

Selected by the Washington Redskins in the fourth round (102nd overall) of the 2012 NFL Draft.

PRO

Enters 2014 having appeared in eight regular season games and one post-season game with four regular season starts... Completed 33-of-48 passes (68.8 percent) for 466 yards with four touchdowns, three interceptions and a passer rating of 101.6 in his rookie season in 2012... With Robert Griffin III, was part of quarterback duo in 2012 that made the Redskins the first team since the 1970 AFL-NFL merger to have two different rookie quarterbacks lead fourth-quarter comeback wins in the same season and the first team in history with two rookie quarterbacks with 300-yard passing games in a single season.

YEAR-BY-YEAR

2013 (REDSKINS)

Appeared in five games, starting the final three of the season... Active but did not play vs. PHI (9/9), at GB (9/15), vs. DET (9/22), at OAK (9/29), at DAL (10/13) and vs. CHI (10/20)... Completed 5-of-9 passes for 48 yards with two interceptions in reserve at DEN (10/27)... Active but did not play vs. SD (11/3), at MIN (11/7), at PHI (11/17), vs. SF (11/25) and vs. NYG (12/1)... Completed 7-of-16 passes for 59 yards in reserve vs. KC (12/8)... Started at ATL (12/15), completing 29-of-45 passes for 381 yards and three touchdowns, all career highs. Became the first Redskins quarterback in the Super Bowl era to throw for 300 yards in each of his first two career starts, according to the Elias Sports Bureau. Threw for 248 yards in the first half, the most in a first half by a Redskins quarterback since Mark Rypien threw for 259 yards in the first two quarters vs. Atlanta on Nov. 10, 1991... Started and completed 21-of-36 passes for 197 yards with one touchdown and one interception vs. DAL (12/22). Also posted two rushing attempts for 10 yards... Started and completed 19-of-49 passes for 169 yards at NYG (12/29).

2012 (REDSKINS)

Played in three regular season games with one start and saw his first post-season action... Was active but did not play as the second quarterback in a season-opening win at NO (9/9), at STL (9/16), vs. CIN (9/23) and at TB (9/30)... Saw his first action vs. ATL (10/7), entering in relief of the injured Robert Griffin III in the third quarter and completing 5-of-9 passes for 111 yards with a touchdown and two interceptions. His first career pass attempt was a four-yard completion to wide receiver Joshua Morgan. In the fourth quarter, he threw the first touchdown pass of his career, finding Santana Moss for a 77-yard touchdown. With the pass, the Redskins became the first

team since the 1941 Chicago Cardinals to have two rookie quarterbacks each throw a touchdown pass of 75+ yards in the same season... Active but did not play vs. MIN (10/14), at NYG (10/21), at PIT (10/28), vs. CAR (11/4), vs. PHI (11/18), at DAL (11/22) and vs. NYG (12/3)... Led the first fourth-quarter comeback of his career, replacing Griffin III in the final two minutes of a win vs. BAL (12/9). Led an eight-point fourth-quarter comeback, making the Redskins the first team since the 1970 AFL-NFL merger to have two different rookie quarterbacks lead fourth-quarter comeback wins in the same season. Hit Pierre Garçon for an 11-yard touchdown and then converted the game-tying two-point conversion on a quarterback draw, marking the first time in team history that the Redskins had scored a two-point conversion to send a game to overtime. The comeback was named the NFL GMC Never Say Never Moment of the Week... Made his first career start in a win at CLE (12/16), completing 26-of-37 passes for 329 yards with two touchdowns, all career highs. He and Griffin III became the first duo to each have started a game for the Redskins as rookies in the same season since Heath Shuler and Gus Frerotte in 1994. With Cousins' victory in Week 15 and Griffin III's win in Week 1, the Redskins became the first team in a non-strike season to have two different rookie quarterbacks win their first career starts in the same season since rookies John Elway and Gary Kubiak won their starting debuts with the Denver Broncos in 1983. The game was Cousins' first 300-yard passing performance, as the Redskins became the first team in NFL history to have two different rookie quarterbacks post 300-yard passing games in the same season. Won Pepsi NFL Rookie of the Week and GMC Never Say Never Moment of the Week for his efforts... Active but did not play at PHI (12/23) and vs. DAL (12/30)... Completed three-of-10 passes for 31 yards in relief of an injured Robert Griffin III in the NFC Wild Card Round vs. SEA (1/6).

COLLEGE

Appeared in 45 games, starting 39 of his last 40 contests, completing 723-of-1,128 passes (64.10%) for 9,131 yards, 66 touchdowns and 30 interceptions... Gained 9,004 yards on 1,239 plays, an average of 7.33 yards per snap and 200.08 yards per game... Holds the school career-record with 66 touchdown passes, topping the previous mark of 61 by Jeff Smoker (2000-03) ... Exited Michigan State ranking tenth on the Big Ten Conference all-time touchdown passes list (66)... His 25 touchdown passes in 2011 broke the old school season record of 22 by Drew Stanton in 2005... Threw for at least two touchdowns in 19 starts... Set school record for career pass completions (723)... His 34 completions vs. Notre Dame in 2011 were one shy of Smoker's school single-game record (35 vs. Ohio State in 2003)... One of

CAREER HIGHS

SINGLE-GAME Pass Attempts: Pass Completions:

Yards Passing:

Long (Passing):

Long (Rushing):

Passing Touchdowns:

49, at New York Giants (12/29/13) 29, at Atlanta (12/15/13)

25, at Atlanta (12/15/13) 381, at Atlanta (12/15/13) 77t, vs. Atlanta (10/07/12)

3, at Atlanta (12/15/13)

 Passer Rating:
 158.3 (2 att.), vs. Baltimore (12/09/12)

 Carries:
 3, at Cleveland (12/16/12)

 Rushing Yards:
 22, at Cleveland (12/16/12)


17, at Cleveland (12/16/12)

seven players in school history to complete at least 60 percent of his passes for MSU, as his pass completion percentage of 64.1 is second in school history and tied for seventh in Big Ten Conference history... Established a Michigan State career-record with a 146.08 pass efficiency rating, topping the old mark of 142.3 by Gene Glick (1946-49)... Holds the school record with 9,004 yards in total offense for his career... Was only the second player in Spartan history to be named team captain as a sophomore and the first since 1949... Holds the school career record with 26 games throwing for at least 200 yards... One of only sixteen players in the history of the university to earn Academic All-Big Ten Conference honors all four seasons.

PERSONAL

In the 2013 offseason, published his first book, "Game Changer: Faith, Football, & Finding Your Way," in which he uses a letter written to his 15-year-old self to serve as guidance for young athletes... During the 2013 season, volunteered at the Tyler's Kids Outreach Football Camp at Redskins Park. Also participated in Ryan Kerrigan's first Blitz for the Better Foundation fundraising event, acting as a celebrity waiter at a special dinner event.... Attended Holland (Mich.) Christian H.S., where he lettered in football, baseball and basketball... Earned All-Ottawa-Kent Conference honors as a quarterback for the football team, as a pitcher for the baseball squad and as a shooting guard for basketball... Was a three-star prospect by Rivals.com, which rated him Michigan's 27th-best overall prospect...Closed out his career by completing 198-of-366 passes (.541) for 3,204 yards, 40 touchdowns

and 18 interceptions in sixteen games, as he had at least three touchdown passes in nine of those contests... In 2006, Cousins was an All-State and Academic All-State honorable mention choice by the Michigan High School Football Coaches Association, as he went on to set 35 school game-, season- and career-records en route to garnering Area Player of the Year accolades... That season, he completed 130-of-231 throws (.563) for 2,088 yards, 28 touchdowns and 10 interceptions as a senior, leading the Maroons to a program-best 7-3 record while qualifying for the playoffs for the first time in school history... Graduated from Michigan State in December 2011 with a 3.68 grade point av-



erage, majoring in Kinesiology... Participated in the Spartan Buddies program, volunteering in the pediatric ward at Sparrow Hospital in Lansing and in the Athletes in Action sports ministry... In the spring of 2013, served as the color analyst on the Big Ten Network broadcast of Michigan State's Green-White Spring Game... Son of MaryAnn and Don Cousins... Father is a minister... Brother, Kyle, lettered four times as a pitcher at Calvin College (Grand Rapids, Mich.)... Married his wife, Julie, in the 2014 offseason... Born Aug. 19, 1988.

	YEAR-BY-YEAR STATS												
PASSING													
Year	Team	G	GS	Att	Comp	Pct	Yds	Yd/A	TD	Int	Lg	Rate	
2012	Was	3	1	48	33	68.8	466	9.7	4	3	77t	101.6	
2013	Was	5	3	155	81	52.3	854	5.5	4	7	62	58.4	
Caree	r	8	4	203	114	56.2	1320	6.5	8	10	77t	68.6	

RUSH	IING					
Year	Team	Att	Yds	Avg	Lg	TI
2012	Was	3	22	7.3	17	0
2013	Was	4	14	3.5	6	0
Carao	120	7	36	5.1	17	Λ

ADDITIONAL

Record as Starter: 1-3 (0.250) career; 1-3 (0.250) with Redskins

Fumbles-Lost: 1-0 in 2012, 3-2 in 2013

Fourth Quarter Comeback Wins: 1 (12/9/12 vs. BAL)

Overtime Wins: 1 (12/9/12 vs. BAL)

300-Yard Passing Games: 2 (1 in 2012, 1 in 2013)

POSTSEASON

2012 (WAS): 1 G, 3-of-10 (30.0%), 31 yds, 40.0 rating; 1 rush for 0 yards



KAI FORBATH

KICKER 5-11 | 197 DOB: 9/2/87



3rd NFL Season UCLA Notre Dame H.S. (Sherman Oaks, Calif.)

MILESTONES

NFL debut: 10/14/12 (vs. MIN)... **First made FG:** 10/14/12 (vs. MIN, 50 yards)... **First made PAT:** 10/14/12 (vs. MIN)

TRANSACTIONS

Originally signed with the Dallas Cowboys as a college free agent on August 2, 2011... Placed on the Reserve/Non-Football Injury list on August 30, 2011... Released by the Cowboys on April 16, 2012... Acquired by the Tampa Bay Buccaneers on waivers on April 17, 2012... Released by the Buccaneers on August 31, 2012... Signed by the Washington Redskins on October 9, 2012.

PRO

NFL record holder for most consecutive field goals made to start a career (17)... Enters 2014 having kicked in 24 regular season games and one post-season game... Converted 35-of-40 field goal attempts across the 2012-13 seasons, as his 87.5 percent field goal percentage entering 2014 is the best in team history among players with at least 40 attempts... Joined the Redskins in Week 6 of the 2012 season... Spent the entire 2011 season on Dallas' reserve non-football injury list.

YEAR-BY-YEAR

2013 (REDSKINS)

Vs. PHI (9/9), was 3-for-3 on PATs but pushed a 40-yard field goal attempt wide right... Inactive with a groin injury at GB (9/15), vs. DET (9/22) and at OAK (9/29)... Returned at DAL (10/13) and matched his career-high with three made field goals (3-for-4)... Hit a 38-yard field goal and had a career-high six PATs vs. CHI (10/20)... Was 3-for-3 on PATs at DEN (10/27)... Had two kicks blocked but had a key 47-yard fourth quarter field goal and was 3-for-3 on PATs vs. SD (11/3)... Converted two field goal attempts and three PATs at MIN (11/7)... Handled kickoffs at PHI (11/17)... Hit field goals of 36 and 35 yards, including one with time expiring in the first half, vs. SF (11/25)... Hit a 33-yard field goal vs. NYG (12/1)... Matched a career long with a 50-yard field goal in icy conditions vs. KC (12/8)... Converted field goal opportunities of 33 and 37 yards at ATL (12/15)... Matched a career high with three made field goals vs. DAL (12/22)... Hit field goals of 31 and 49 yards at NYG (12/29).

2012 (REDSKINS)

Joined the Redskins in Week 6 and had a record-setting year, hitting 17-of-18 field goals and 33-of-34 PATs in 11 games with Washington... Set the NFL record for consecutive field goals made to begin a career (17)... Made his NFL debut vs. MIN (10/14), converting 5-of-5 PATs and hitting a 50-yard field goal on his first NFL attempt. Became the first rookie kicker in team history since Scott Blanton (1996) to have his first made field goal as a professional come from a distance of 50 or more yards... Went 3-for-3 on FGs at NYG (10/21), a career high in both field goals made and attempted, converting from 20, 43 and 45 yards... At PIT (10/28), hit a 48-yarder in the third quarter and a 45-yarder in the fourth quarter to improve to 6-for-6 on FGs for his career but also had a PAT blocked... Was 2-of-2 on field goal attempts vs. CAR (11/4) to push him to 8-for-8 for his career. Has converted a kick from 45 yards or longer in each of his first four NFL games... Hit a

25-yard field goal on his only attempt and was 4-of-4 on PATs in a win vs. PHI (11/18). The field goal was his ninth consecutive made field goal to open his career, making him the first Redskin since at least 1960 to open a career with nine consecutive made field goals. Former kicker Graham Gano previously held the mark since 1960 by making the first eight field goals of his career across the 2009-10 seasons... Was 5-for-5 on PATs and hit his only field goal attempt - a 48-yarder in the final four minutes - in a Thanksgiving Day win at DAL (11/22). Improved to 10-for-10 to open his career with the made field goal... Hit his only field goal attempt and two PATs in a onepoint win vs. NYG on Monday Night Football (12/3)... Was 3-for-3 on field goal attempts including a 34-yard game-winner in overtime vs. BAL (12/9), pushing him to 14-for-14 in his career... Was 5-for-5 on PATs in a win at CLE (12/16) and hit his only field goal attempt (a 44-yarder) to improve to 15-for-15 in his career... Hit 3-of-3 PATs and made his only two field goal attempts in a win at PHI (12/23). In the process, he set an NFL record for most consecutive field goals made to start a career (17), surpassing New Orleans' Garrett Hartley's former record of 16... In a division-clinching win vs. DAL (12/30), had his NFL record streak of 17 made field goals to open his career snapped when a 37-yard attempt bounced off the right upright... Converted two extra point attempts in the NFC Wild Card round vs. SEA (1/6).

2011 (COWBOYS)

Spent the season on the Reserve/Non-Football Injury list and never appeared in a game with Dallas.

COLLEGE

Was a four year starter at UCLA... His 84.2 career percentage is second in school history among players with at least 20 career field goals... Tied for first on UCLA career list with 85 field goals... Finished second in career scoring at UCLA... Holds the NCAA record for most career games with two or more field goals (31) and is tied for the record of most career games of at least three field goals (13)... Won the Lou Groza Award (Top Kicker) in 2009 and was a semifinalist for the award in 2010... In 2009, was a consensus All-American and earned first team All-American honors (AFCA, Walter Camp Football Foundation, *The Sporting News*, Football Writers Association of America, Phil Steele and Rivals.com) and second team All Pac-10 (AP)... Named by coaches to first team All-Pac 10 in 2009 and second-team All-Pac 10 in 2008 and 2010... As a sophomore, was named third-team All-American (AP) and fourth-team All-American (Phil Steele)... Made second team Freshman All-America (*Sporting News*) and earned honorable mention Pac-10 as a freshman.

PERSONAL

Attended Notre Dame H.S. in Sherman Oaks, Calif... Helped his team win three CIF championships and post an overall record of 35-1... Had a long field goal of 57 yards... Was a *USA Today* first-team All-American and was rated as the No. 1 kicker nationally by ESPN.com... In 2013, participated in the annual Mickey Steele Celebrity Golf Tournament... Helped with the Recess at Guilford Elementary School event... Volunteered at the All-Star Survivors Celebration... Born Kai August Forbath on Sept. 2, 1987, in Santa Monica, Calif.... Son of Thomas and Susy Forbath.

	YEAR-BY-YEAR STATS												
KICK	KICKING												
Year	Team	G	FG	Pct.	Lg	PAT	Pct.	Pts.					
2012	Was	11	17/18	94.4	50	33/34	97.1	84					
2013	Was	13	18/22	81.8	50	26/26	100	80					
Caree	r	24	35/40	87.5	50	59/60	98.3	164					
KICK	OFFS												
Year	Team	KO	TB	Pct	Yds	Avg							
2012	Was	61	15	24.6	3902	64.0							
2013	Was	55	14	25.5	3404	61.9							
Caree	r	116	29	25	7306	63							
	Game-Winning FGs: 1 in 2012 (12/9/12 vs. BAL)												
	SEASON WAS): 1 (G, 2-of-	-2 on PA	Τs									



PIERRE GARÇON

WIDE RECEIVER 6-0 | 216 DOB: 8/8/86



7th NFL Season Mount Union John I. Leonard H.S. (Greenacres, Fla.)

HONOR ROLL

USA Today All-Joe Team (2013)

MILESTONES

NFL debut: 09/14/08 (at MIN)... Redskins debut: 9/9/12 (at NO)... First reception: 11/9/08 (at PIT, 2 yards from Peyton Manning)... First receiving TD: 9/21/09 (at MIA, 48 yards from Peyton Manning)... First multi-TD game: 12/9/10 (at TEN, 2)... First 100-yard receiving game: 11/22/09 (at BAL, 108 yards)... First 150-yard receiving game: 12/4/11 (at NE, 150 yards)... First Super Bowl TD: 2/7/10 (SB XLIV, vs. NO, 19 yards from Peyton Manning)... First 150-yard receiving postseason game: 1/24/10 (vs. NYJ, 151 yards)... First FR TD: 09/30/12 (at TB)

TRANSACTIONS

Selected by the Indianapolis Colts in the sixth round (No. 205 overall) of the 2008 NFL Draft... Signed with the Washington Redskins as an unrestricted free agent on March 13, 2012.

PRO

Tenacious blocker and explosive receiving threat who was one of Washington's premier signings in its 2012 free agency class... In 2013, caught 113 passes to break Art Monk's team record for receptions in a season... Became one of the offense's key components in 2012, leading Washington with 633 receiving yards in only 10 games and going 9-1 in games in which he played... Enters 2014 having played in 84 regular season games with 69 starts... Has amassed 345 receptions for 4,498 yards and 25 touchdowns through the 2013 season... Has appeared in five postseason games, starting all five... Has 30 career postseason receptions for 413 yards with three touchdowns.

YEAR-BY-YEAR

2013 (REDSKINS)

Started at wide receiver vs. PHI (9/9) and caught a team-high seven passes for 64 yards (9.1 avg.)... Started and posted his ninth career 100-yard receiving game at GB (9/15), catching eight passes for 143 yards (17.9) and a touchdown... Started vs. DET (9/22) and caught a team-high eight passes for 73 yards (9.1 avg.) and also added a 10-yard rush in the first quarter... Started and posted a team-high six receptions for 59 yards (9.8 avg.) and a touchdown at OAK (9/29)... Started at DAL (10/13) and had game highs in receptions (six) and receiving yards (69)... Started and caught five passes for 58 yards (11.6 avg.) vs. CHI (10/20)... Started and registered seven receptions for 46 yards (6.6 avg.) at DEN (10/27)... Started vs. SD (11/3), recording a career-high 172 yards on seven receptions... Started at MIN (11/7) and recorded seven receptions for 119 yards and a touchdown. Surpassed 100 receiving yards in consecutive games for the first time since Weeks 4-5 of the 2011 season as a member of the Indianapolis Colts... Started and caught six passes for 68 yards at PHI (11/17)... Started and caught a game-high eight passes for 48 yards (6.0 avg.) vs. SF (11/25)... Started and tied his career high with nine receptions vs. NYG (12/1), gaining 61 yards and setting a new career high for receiving yards in a season... Started and gained 37 yards on five receptions (7.4 avg.) vs. KC (12/8)... Started vs. ATL (12/15), catching seven passes for 129 yards including a 53-yard touchdown from Kirk Cousins... Started and caught a career-high 11 receptions, recording 144 receiving yards and a receiving touchdown vs. DAL (12/22). Broke Pro Football Hall of Famer Art Monk's team record for receptions in a single season (106 in 1984) and joined Monk as the only players in team history to record triple-digit catches in a season... Started and caught six passes for 56 yards (9.3 avg.) at NYG (12/29), becoming the third player in NFL history to record at least five receptions in every game of a season since the adoption of the 16-game schedule in 1978 (Jimmy Smith in 2001, Antonio Brown in 2013).

2012 (REDSKINS)

Fought through injury the entire season, starting all 10 regular season games in which he played and leading the Redskins with 633 receiving yards... Finished the year with 44 receptions (14.4 avg.) and four receiving touchdowns... Made his Redskins debut at NO (9/9), and caught four passes for 109 yards (the seventh 100-yard game of his career) and a touchdown before leaving the game in the first half with an foot injury. Caught the first pass attempt (for no gain) and first touchdown (88 yards) in the career of Robert Griffin III. His 88-yard reception was the longest pass play by the Redskins since Ed Rubbert's 88-yard touchdown pass to Anthony Allen in a strike game vs. the St. Louis Cardinals on Oct. 4, 1987, a span of 397 regular season games... Inactive (foot) at STL (9/16) and vs. CIN (9/23)... Returned to action at TB (9/30), starting at wide receiver, catching one pass for 20 yards, and recovering a Robert Griffin III fumble in the end zone for a touchdown... Started and caught three passes for 24 yards (8.0 avg.) vs. ATL (10/7)... Inactive (foot) vs. MIN (10/14), at NYG (10/21), at PIT (10/28) and vs. CAR (11/4)... Returned to action as a starter in a win vs. PHI (11/18), catching three passes for five yards (1.7 avg.)... Started in a Thanksgiving Day win at DAL (11/22), catching four passes for 86 yards (21.5 avg.) and scoring on a 59-yard catch and run in the second quarter. He was originally credited with five catches before a scoring change credited him with one run for seven yards... Started in a win vs. NYG on Monday Night Football (12/3), finishing with a season-high eight receptions for 106 receiving yards with one touchdown. Marked the first time he had receiving touchdowns in consecutive games for the first time since Weeks 4-5 of the 2011 season as a member of the Colts... Started in a win vs. BAL (12/9) and had five receptions for 87 yards (17.4 avg.) including an 11-yard touchdown from Kirk Cousins in the final minute to help force overtime. The touchdown reception was the 20th of his career... Started and had a team-high six receptions for 65 yards (10.8 avg.) in a win at CLE (12/16)... Started and posted team highs in receptions (seven) and receiving yards (87) in a win at PHI (12/23)... Started and had team highs in receptions (three) and receiving yards (46) for a 15.3 average in a division-clinching win vs. DAL (12/30)... Started and led the Redskins in receptions (four) and receiving yards (50) in the NFC Wild Card Round vs. SEA (1/6).

2011 (COLTS)

Played in 16 games, starting all 16... Caught a career-high 70 passes for a career-best 947 yards and tied a career high in touchdowns with six... Had three games of 100+ receiving yards (at TB, vs. KC and at NE). In each of those games, he also had two touchdown receptions... Caught a career-long 87-yard touchdown pass at TB.

2010 (COLTS)

Started 14 games at wide receiver... Was inactive at DEN (9/26) and at

JAX (10/3)... Set career-highs with 60 receptions for 784 years and six TDs receiving... Caught four passes for 103 yards and one TD (57t) at WAS (10/17). Was third career 100+ yard game and the touchdown reception was a season-long... Was 7-78 vs. HOU (11/1)... Was 5-62 at NE (11/21) and 5-72 vs. SD (11/28)... Was 8-56, 1 TD and 1-11 rushing vs. DAL (12/5)... Reception total was career-high... Was 6-93, 2 TDs at TEN (12/9) for first career multiple-TD game... Was 5-44 vs. JAX (12/19) and 3-35, 1 TD at OAK (12/26)...Was 7-78, 1 TD vs. TEN (1/2)... Started at wide receiver in Wild Card Playoffs vs. NYJ (1/8) and was 5-112, 1 TD (57t).

2009 (COLTS)

Opened 13 of 14 games at wide receiver... Started games 2-14... Was inactive vs. NYJ 12/27 and was active but did not play at BUF (1/3)... Was 47-765, 4 TDs receiving and 2-10 rushing... Was 3-24 in reserve role vs. JAX (9/13)... Was 1-48, 1 TD at MIA (9/21)...48t reception with 3:18 left was game-winner in first career start... Was 3-64, 1 TD (53t) and 1-17 rushing at ARI 9/27... Was 3-50, 1 TD vs. NE (11/15)... Was 6-108 at BAL (11/22)... 66-yard reception was career-long... Was first career 100+-yard game... Was 5-63, 1 TD at HOU (11/29) and 6-136 vs. TEN (12/6)...136 receiving yards marked career-high and second career 100+-yard game. POSTSEASON: Started three games at wide receiver... Was 21-251, 2 TDs... Was 5-34 vs. BAL (1/16) in Divisional Playoffs... Also had one FF after chasing down defender on int. return... Was 11-151, 1 TD vs. NYJ (1/24) in AFC Championship Game... Recorded fourth 10-plus-reception game in franchise history (12, Raymond Berry; 10, Joseph Addai; 10, Reggie Wayne)... Had 3rd-most receiving yards in Colts post-season history (221, Wayne; 178, Berry)... Marked 4th time in franchise postseason history that team had two 100+ receivers in same game (123, Austin Collie)... Was 5-66, 1 TD (19t) vs. NO (2/7) in Super Bowl XLIV.

2008 (COLTS)

Appeared in 14 games...was inactive vs. CHI (9/7) and vs. DET (12/14)... Was 4-23 receiving, 22-21.6 KOR avg. and 1-5 PR... Also ranked third on team with 15 special teams tackles, 12 solo... Had season-high three special teams tackles in first NFL appearance at MIN (9/14)... Was 6-25.0 KOR and 1-5.0 PR at TEN (10/27)... Was 5-17.0 KOR and recorded his first career reception for two yards at PIT (11/9)... Recorded two special teams tackles and was 1-32 KOR at JAX (12/18)... Was 3-21 receiving, 1-22 KOR and had one special teams tackle vs. TEN (12/28)... Was inactive in Wild Card Playoffs at SD (1/3).

COLLEGE

Four-year player who saw action in 51 games at Norwich (Vt.) and Mount Union... Played one year at Norwich before transferring to Mount Union as sophomore... Was combined 246-4,380, 60 TDs receiving and 19-176, 4 TDs rushing... Also was 20-24.6, 1 TD KOR and 10-10.0 PR... 60 TD receptions rank 2nd in NCAA Division III history... Also became sixth player in Division III history to surpass 4,000+ yards receiving... Started 39 of 41 games in three seasons with Mount Union and led team to two national titles... Set school records with 202 receptions and 47 TD receptions... Ranked 2nd in school history with 3,363 receiving yards... Saw action in 14 games as senior... Was 67-955, 14 TDs receiving and 19-176, 4 TDs rushing... Was First-Team All-Ohio Athletic Conference choice and Ed Sherman Award winner as league's most outstanding receiver for second consecutive year... Was 7-119, 1 TD vs. Marietta and had two three-touchdown games... Appeared in 15 games as junior... was 67-1,212, 17 TDs receiving and 7-106, 2 TDs rushing... Also had 18-yard touchdown pass... Saw action in 12 games as sophomore... was 68-1,196, 16 TDs receiving and 10-24.1, 1 TD KOR... Was Second-Team All-OAC choice... Appeared in 10 games and was 44-1,017, 13 TDs as freshman at Norwich... Holds degree in communications.

PERSONAL

Full name is Pierre Andre Garçon... Born in Carmel, N.Y... Attended John I. Leonard (Greenacres, Fla.) H.S.... Earned two letters in football, while also competing in track and soccer... Is the son of two Haitian emigrants and identifies himself as Haitian-American.

COMMUNITY

Founded the Pierre Garçon Helping Hands Foundation to provide resources for Haitians affected by the January 2010 earthquake. Flew to Haiti on mission trips and worked with three other charitable organizations to assist the region... From Port-au-Prince, Haiti... Hosted a charity event that raised more than \$30,000 for the Boys & Girls Clubs of Greater Washington during the 2013 offseason and raised more than \$100,000 in the event's second year in 2014... Helped with the Smashing Walnuts Foundation fundraiser honoring the memory of Gabriella Miller... Helped Russell Athletic donate new football jerseys to Theodore Roosevelt H.S. in Washington, D.C., Thomas Jefferson H.S. in Virginia and Springbrook H.S. in Maryland.

	YEA	AR-l	BY-Y	YEA	R ST	TATS						
RECEIVING												
Year	Team	GP	GS	No	Yds	Avg	Lg	TD				
2008	Ind	14	0	4	23	5.8	12	0				
2009	Ind	14	13	47	765	16.3	66	4				
	Ind	14	14	67	784	11.7	57t	6				
2011	Ind	16	16	70	947	13.5		6				
2012	Was	10	10	44	633	14.4	88t	4				
2013	Was	16	16	113	1346	11.9	53t	5				
Caree	r	84	69	345	4498	13	88t	25				
RUSH	IING											
Year	Team	GP	GS	Att	Yds	Avg	Lg	TD				
2008	Ind	14	0	0	0	-	-	0				
2009	Ind	14	13	2	10	5	17	0				
2010	Ind	14	14	2	6	3	11	0				
2011	Ind	16	16	4	28	7	18	0				
2012	Was	10	10	2	9	4.5	7	0				
2013	Was	16	16	2	19	9.5	10	0				
Caree	r	84	69	12	72	6	18	0				
KICK	RETURN											
Year	Team	KR	Yds	Avg	Lg	TD						
2008	Ind	22	475	21.6	39	0						
2011	Ind	0	0	-	-	0						
Caree	r	22	475	21.6	39	0						
PUNT	RETURN											
Year	Team	PR	Yds	Avg	Lg	TD						
2008	Ind	1	5	5	5	0						
2011	Ind	16	44	2.8	20	0						
Caree	r	17	49	2.9	20	0						
ADDI	TIONAL											
Fumb	les-Lost: 1-0 in 2	2009, 2	2-2 in	2011								
FR To	uchdowns: 1 in	2012 ((09/30	/12 at '	ГВ)							
POST	SEASON											
Year	Team	GP	GS	No	Yds	Avg	Lg	TD				
2009	Ind	3	3	21	251	12.0		2				
2010	Ind	1	1	5	112	22.4		1				
2012	Was	1	1	4	50	12.5	30	0				
Caree	r	5	5	30	413	13.8	57t	3				

CAREER HIGHS

SINGLE-GAME

 Receptions:
 11, vs. Dallas (12/22/13)

 Receiving Yards:
 172, vs. San Diego (11/03/13)

 Long (Receiving):
 88t, at New Orleans (09/09/12)

 Receiving Touchdowns:
 2, four times, last at TEN (12/09/10)


 Carries:
 2, vs. Carolina (11/27/11)

 Rushing Yards:
 18, at Jacksonville (11/13/11)

 Long (Rushing):
 18, at Jacksonville (11/13/11)

SINGLE-SEASON

Receptions:113 (2013)Receiving Yards:1,346 (2013)Receiving Touchdowns:6 (twice, 2010 and 2011)Receiving Average:16.3 (2009)



CLIFTON GEATHERS

DEFENSIVE END 6-8 | 325 DOB: 12/11/87



5th NFL Season South Carolina Carvers Bay H.S. (Hemingway, S.C.)

MILESTONES

NFL debut: 10/24/10 (vs. PIT)... First NFL start: 12/8/13 (vs. DET)

TRANSACTIONS

Selected by the Cleveland Browns in the sixth round (186th overall) of the 2010 NFL Draft... Waived by the Browns on September 4, 2010... Acquired on waivers by the Miami Dolphins on September 5, 2010... Released by the Dolphins on September 13, 2010... Added to the Dolphins' practice squad on September 15, 2010... Released from the Dolphins' practice squad on September 18, 2010... Added to the Dolphins' practice squad on September 21, 2010... Signed to the Dolphins' active roster on October 23, 2010... Released by the Dolphins on November 26, 2010... Signed with the Seattle Seahawks on November 27, 2010... Waived by the Seahawks on December 7, 2010... Acquired on waivers by the Dallas Cowboys on December 8, 2010... Re-signed with the Cowboys as an exclusive rights free agent on April 20, 2012... Released by the Cowboys on August 31, 2012... Signed to the Indianapolis Colts' practice squad on October 3, 2012... Signed to the Colts' active roster on October 9, 2012... Traded to the Philadelphia Eagles on March 28, 2013... Signed with the Washington Redskins as an unrestricted free agent on March 13, 2014.

PRO

Joins the Redskins in 2014 having previously appeared in 31 career games with one start.

YEAR-BY-YEAR

2013 (EAGLES)

Played in a career-high 16 games with one start... Registered 13 tackles (nine solo)... Made first start of his career vs. DET (12/8).

2012 (COLTS)

Appeared in eight games for the Colts, recording five tackles and one sack... Notched his first career sack, taking down Texans quarterback Matt Schaub for a nine-yard loss in the first quarter vs. HOU (12/30).

2011 (COWBOYS)

Played in five games for the Cowboys... Made two assisted tackles and added three quarterback pressures.

2010 (BROWNS/DOLPHINS/SEAHAWKS/COWBOYS)

Waived by the Browns prior to the regular season... Made NFL debut with the Dolphins vs. PIT (10/24) after being elevated to the 53-man roster the previous day... Spent time with the Seahawks before being claimed on waivers by the Cowboys on Dec. 8.

COLLEGE

Finished his collegiate career at South Carolina with 72 tackles, 12 tackles for a loss, six sacks, two forced fumbles and one fumble recovery over three seasons with the Gamecocks from 2007-09... Recorded 41 tackles, 3.5 sacks, 8.5 tackles for a loss, two forced fumbles and one fumble recovery in 12 games as a junior in 2009... Credited with 29 tackles as a sophomore while playing in all 13 games with one start in 2008... Saw action in 11 games and made two tackles as a freshman in 2007.

PERSONAL

Attended Carvers Bay H.S. in Hemingway, S.C., where he was one of the top prospects in the country... Participated in the U.S. Army All-American game in January 2006... Enrolled at South Carolina in January 2007 after spending the fall at Hargrove Military Academy in Chatham, Va... Majored in African-American studies... Comes from a football family. Older brother, Robert, has played 10 years as a defensive end with the Bengals after being drafted in the fourth round by Cincinnati in 2004. His younger brother, Kwame, signed as a rookie free agent with the Chargers in 2013... His father, Robert, Sr., also a defensive lineman, was a third round pick of the Buffalo Bills in 1981. His uncle, James "Jumpy" Geathers, enjoyed a 13-year NFL career with the Saints (1984-89), Redskins (1990-92), Falcons (1993-95) and Broncos (1996), including helping Washington to victory in Super Bowl XXVI... Clifton and Robert have a foundation called "Geathers Elite Performance" that runs a football camp each year to benefit children in their hometown of Georgetown, S.C... Born on Dec. 11, 1987.

YEAR-BY-YEAR STATS

DEFE	NSE								
Year	Team	G	GS	Tack	Solo	Sack	PD	FF	FR
2010	Mia/Dal	2	0	0	0	0	0	0	0
2011	Dal	5	0	0	0	0	0	0	0
2012	Ind	8	0	5	3	1	0	0	0
2013	Phi	16	1	13	9	0	0	0	0
Caree	r	31	1	18	12	1	0	0	0
	Year 2010 2011 2012 2013	2010 Mia/Dal 2011 Dal 2012 Ind	Year Team G 2010 Mia/Dal 2 2011 Dal 5 2012 Ind 8 2013 Phi 16	Year Team G GS 2010 Mia/Dal 2 0 2011 Dal 5 0 2012 Ind 8 0 2013 Phi 16 1	Year Team G GS Tack 2010 Mia/Dal 2 0 0 2011 Dal 5 0 0 2012 Ind 8 0 5 2013 Phi 16 1 13	Year Team G GS Tack Solo 2010 Mia/Dal 2 0 0 0 2011 Dal 5 0 0 0 2012 Ind 8 0 5 3 2013 Phi 16 1 13 9	Year Team G GS Tack Solo Sack 2010 Mia/Dal 2 0 0 0 0 2011 Dal 5 0 0 0 0 2012 Ind 8 0 5 3 1 2013 Phi 16 1 13 9 0	Year Team G GS Tack Solo Sack PD 2010 Mia/Dal 2 0 0 0 0 0 2011 Dal 5 0 0 0 0 0 2012 Ind 8 0 5 3 1 0 2013 Phi 16 1 13 9 0 0	Year Team G GS Tack Solo Sack PD FF 2010 Mia/Dal 2 0 0 0 0 0 0 2011 Dal 5 0 0 0 0 0 0 2012 Ind 8 0 5 3 1 0 0 2013 Phi 16 1 13 9 0 0 0

*Tackle stats according to STATS, LLC

POSTSEASON

2012 (IND): 1 G 2013 (PHI): 1 G



KEDRIC GOLSTON

DEFENSIVE LINE 6-4 | 318 DOB: 5/30/83



9th NFL Season Georgia Sandy Creek H.S. (Tyrone, Ga.)

MILESTONES

NFL debut: 9/11/06 (vs. MIN)... First sack: 10/15/06 (vs. TEN, Vince Young)... First FF: 10/11/09 (at CAR, DeAngelo Williams)... First FR: 9/24/06 (at HOU, David Carr)

TRANSACTIONS

Originally selected by the Washington Redskins in the sixth round (196th overall) of the 2006 NFL Draft... Re-signed by the Redskins on August 4, 2011... Re-signed by the Redskins as an unrestricted free agent on March 13, 2013.

PRO

Enters 2014 having played in 114 career games with 51 starts...Credited by STATS, LLC with 204 career tackles (127 solo), 7.0 sacks, two forced fumbles and two fumble recoveries through the 2013 season... Blocked an extra point against Arizona on Oct. 21, 2007, the last extra point blocked by the Redskins and the first since Wilber Marshall against San Francisco on Nov. 20, 1988... Blocked a field goal against Chicago on Dec. 6, 2007, the first by a Redskin since Troy Vincent against Dallas on Nov. 5, 2006.

YEAR-BY-YEAR

2013 (REDSKINS)

Had two tackles (one solo) vs. PHI (9/9)... Started at defensive end at GB (9/15) and had two tackles (one solo)... Started vs. DET (9/22) and made two tackles... Started and added four tackles (three solo) at OAK (9/29)... Started and added two tackles (one solo) at DAL (10/13)... Started in Washington's win vs. CHI (10/20)... Had two tackles (one solo) at DEN (10/27)... Added an assisted tackle vs. SD (11/3)... Played on defense and special teams at MIN (11/7) and at PHI (11/17)... Started and recorded an assisted tackle vs. SF (11/25)... Started vs. NYG (12/1)... Started and had an assisted tackle vs. KC (12/8)... Contributed a solo tackle at ATL (12/15)... Made two tackles (one solo) vs. DAL (12/22)... Added a solo tackle at NYG (12/29).

2012 (REDSKINS)

Veteran played in all 16 regular season games and supplemented his special teams play with 27 tackles (15 solo) as credited by coaches... Saw action at defensive end and on special teams in the team's season-opening win at NO (9/9)... Played at defensive end and on special teams at STL (9/16)... Played at defensive end and on special teams vs. CIN (9/23) and at TB (9/30)... Had one tackle in reserve duty vs. ATL (10/7)... Had a quarterback pressure vs. MIN (10/14)... Had one tackle as a reserve at NYG (10/21)... Saw action on defense and special teams at PIT (10/28)... Had one tackle in reserve action vs. CAR (11/4)... Had four tackles (three solo) in a win vs. PHI (11/18)... Saw action on defense and special teams in a Thanksgiving Day win at DAL (11/22)... In a win vs. NYG (12/3) on Monday Night Football, had four tackles (two solo) in reserve duty... Had two tackles (one solo) in a win vs. BAL (12/9)... Saw action on defense and special teams in wins at CLE (12/16) and at PHI (12/23)... Had two assisted tackles in a divisionclinching win vs. DAL (12/30)... Added two assisted tackles in the NFC Wild Card Round vs. SEA (1/6).

2011 (REDSKINS)

Played in nine games, recording 16 tackles (eight solo), 1.5 sacks and a forced fumble... Saw action at defensive end and recorded two tackles (one solo) vs. NYG (9/11)... Saw action at defensive end vs. ARI (9/18)... Saw action at defensive end at DAL (9/26) and recorded six tackles (four solo) and a forced fumble... Saw action at defensive end at STL (10/2) and recorded one tackle (solo)... Saw action at defensive end vs. PHI (10/16) and recorded three tackles (one solo) and .5 sacks... Saw action at defensive end at CAR (10/23) and recorded five tackles (two solo)... Saw action at defensive end at BUF (10/30) and recorded four tackles (one solo)... Saw action at defensive end vs. SF (11/6) and recorded one tackle (one solo)... Saw action at defensive end at MIA (11/13) and recorded two tackles (one solo)... Placed on Reserve/Injured List on Nov. 15.

2010 (REDSKINS)

Played in 13 games with 13 starts and was inactive at DAL (12/19)... Totaled 57 tackles (32 solo), before finishing the season on Injured Reserve... Started at defensive end vs. DAL (9/12) and had four tackles (four solo). Helped control the defensive line and allow linebackers London Fletcher and Rocky McIntosh to combine for 25 tackles. Contributed to a rush defense which held both Marion Barber and Felix Jones under 40 yards rushing. Helped limit the Dallas offense to seven points... Started at defensive end vs. HOU (9/19). Totaled four tackles (three solo)... Started at defensive end at STL (9/26). Registered seven tackles (four solo) and had one hit on quarterback Sam Bradford... Opened the game at defensive end at PHI (10/3) and had seven tackles (three solo) and a pass defensed. Helped limit running back LeSean McCoy to 64 rushing yards. Controlled the line of scrimmage allowing linebackers London Fletcher and Rocky McIntosh combine for 32 tackles... Started at defensive end vs. GB (10/10) and totaled six tackles (two solo). Controlled the line of scrimmage, allowing linebackers Lorenzo Alexander, London Fletcher and Brian Orakpo to combine for four sacks. Helped prevent the Packers from scoring on their final seven possessions of the game. The Packers 13 points were the fewest they scored in 38 regular season games... Opened the game at defensive end and had two tackles vs. IND (10/17)... Started at defensive end at CHI (10/24). Had two tackles (one solo) and two quarterback pressures. Helped limit the Bears to just 66 rushing yards... Had two tackles (two solo) at DET (10/31)... Started at defensive end vs. PHI (11/15) and had four tackles (three solo)... Had three tackles (one solo) at TEN (11/21)... Started at defensive end vs. MIN (11/28). Had seven tackles (two solo). Part of a defense which held the Vikings to 299 total yards... Had five tackles (two solo) and one hit on the quarterback at NYG (12/5)... Started at defensive end vs. TB (12/12) and led all defensive linemen with four tackles (three solo)... Declared inactive at DAL (12/19) with groin and elbow injuries... Placed on Injured Reserve on December 25 with an injured groin.

2009 (REDSKINS)

Played in all 16 regular season games with six starts... Recorded 50 tackles (25 solo), tied his career high with two sacks, and also added his first career forced fumble... Finished second on the team behind Andre Carter with six tackles for loss... Notched four tackles (two solo), including one for a loss, and his first sack of the season at ATL (11/8)... Totaled two tackles (solo), including one for a loss, and his second sack of the season at SD (1/4).

2008 (REDSKINS)

Played in 13 regular season games with 12 starts... Was inactive (with bone spurs in his ankle) in three contests (at NYG, 11/30; at BAL, 12/7 and vs. PHI, 12/21)... Totaled 37 tackles and a career-high two sacks... Tied his season-high with six tackles and a sack of quarterback Ben Roethlisberger vs. PIT (11/3).

2007 (REDSKINS)

Played in 15 regular season games and one postseason contest; inactive against DET (10/7)... Totaled 18 tackles and one sack for the season; his sack on quarterback Eli Manning vs. NYG (9/23) was the first of his career... Blocked an extra point against ARI (10/21), the first extra point blocked by the Redskins since Wilber Marshall against San Francisco on November 20, 1988... Blocked a field goal against CHI (12/6), the first field goal blocked by the Redskins since Troy Vincent against Dallas on November 5, 2006.

2006 (REDSKINS)

Played in all 16 regular season games as a rookie with 13 starts... Recorded a career-best 59 tackles... Made his first professional start at right defensive tackle at HOU (9/24) and recorded three tackles (one solo) and his first career fumble recovery.

COLLEGE

Played in 10 games as a senior at Georgia, with nine starts after being hampered by an elbow injury... Recorded 21 tackles (13 solo), 1.5 sacks and 28 quarterback pressures, which ranked second on the team... Helped lead the defense that held LSU to 74 yards rushing in the SEC Championship Game... Winner of the 2005 Leon Farmer Strength and Conditioning Award... Recipient of the Coaches Leadership Award for defense as a junior... Suffered a broken shoulder blade during practice, which limited him to eight games during his sophomore season... A member of the Bulldogs team that won Georgia's first SEC Championship in 20 years, defeated FSU for the Nokia Sugar Bowl title and set a school record for most victories in a season (13)... Named Freshman All-America third-team and Freshman All-SEC first-team by The Sporting News... Majored in child and family development.

PERSONAL

Is an avid fan of NASCAR... Attended Sandy Creek H.S. and is a native of Tyrone, Ga... Honored as a Parade Magazine All-American and Georgia Sports Writers Association All-American... All-time sack leader (45) at Sandy Creek... Lettered in basketball and finished second in state in wrestling his junior year... Participated in the NFL's business management and entrepreneurial programs at the Harvard Business School and the Wharton School of the University of Pennsylvania, which prepares players for their post-playing careers... He and his wife, Christal, have four children: Tori, Kedric II, Kaden and Avery... Daughter, Tori, is a successful child model who has appeared in Macy's billboards in Times Square and in advertisements for Target, Toys "R" Us and Linens N Things.

COMMUNITY

Was active in the community throughout the 2013 season... Attended the Burgundy & Gold Youth For Tomorrow Banquet... Participated in Tyler Polumbus' Tyler's Kids Outreach Football Camp at Redskins Park... Participated in Ryan Kerrigan's first Blitz for the Better Foundation fundraising event... Contributed at the Adopt a Child Shopping Spree... Attended Darrell Green's annual Christmas With The Redskins party to benefit more than 150 underserved children during the holidays.... In 2010, participated in the Ashburn Volunteer Fire Department Visit, A.C.E.S. Foundation Bowling Fundraiser, NASCAR Day at Old Dominion Speedway with Youth for Tomorrow, A.C.E.S. Foundation 'Big Play' Back-to-School Giveaway, PLAY 60 Guinness World Record Attempt and Renaldo Wynn's Adopt a Child

for the Holidays. During the 2010 offseason, as awarded a grant by the NFL Youth Football Fund to help support his youth football camp... In July 2010, joined teammate Lorenzo Alexander in hosting "Ride to Provide," a charity bike event which helped raise money for the ACES Foundation and other children's charities... Along with Alexander and Jason Campbell, he joined the Tigerlily Foundation during the 2009 offseason to host its Annual Kickoff for Breast Cancer to raise awareness and funds to continue its mission of providing full-lifecycle assistance to young women affected by breast cancer... Joined teammates at Jason Taylor Foundation's "Cool Gear for the School Year" to assist deserving area children pick out new clothes from Old Navy in 2008... Attended the seventh annual "Dancing with the Stars" Sweetheart Ball on Valentine's Day of 2008 to help raise money for Joe Gibbs' Youth for Tomorrow Foundation.

		YEA	AR-	BY-Y	(EAI	R ST	ATS				
DEFENSE											
Year	Team	G	GS	Tack	Solo	Sack	PD	FF	FR		
2006	Was	16	13	44	34	0.5	3	0	1		
2007	Was	15	0	12	8	1	0	0	1		
2008	Was	13	12	28	19	2	1	0	0		
2009	Was	16	5	33	21	2	2	1	0		
2010	Was	13	13	34	19	0	1	0	0		
2011	Was	9	0	16	8	1.5	0	1	0		
2012	Was	16	0	16	8	0	0	0	0		
2013	Was	16	8	21	10	0	0	0	0		
Caree	r	114	51	204	127	7	7	2	2		
*Tackle stats according to STATS, LLC POSTSEASON											
Year	Team	G	GS		Solo	Sack	PD	FF	FR		
2007	Was	1	0	3	3	0	0	0	0		
2012	Was	1	0	2	0	0	0	0	0		
	r	2	0	5	3	0	0	0	0		

CAREER HIGHS

SINGLE-GAME	
Total Tackles:	6, three times, last time at Dallas (9/26/11)
Solo Tackles:	5, three times, last time vs. Cleveland (10/19/08)
Sacks:	1, six times, last time at Buffalo (10/30/11)
Passes Defensed:	1, seven times, last time at Detroit (10/31/10)
Forced Fumbles:	1, twice, last time at Dallas (9/26/11)
Fumble Recoveries:	1, twice, at Minnesota (12/23/07)

SINGLE-SEASON

 Total Tackles:
 44 (2006)


 Solo Tackles:
 34 (2006)

 Sacks:
 2 (2008 and 2009)

 Passes Defensed:
 3 (2006)

 Forced Fumbles:
 1 (2009 and 2011)

 Fumble Recoveries:
 1 (2006 and 2007)



RYAN GRANT

WIDE RECEIVER 6-0 | 193 DOB: 12/19/90



ROOKIE
TULANE
WEST BROOK H.S. (BEAUMONT, TEXAS)

TRANSACTIONS


Selected by the Washington Redskins in the fifth round (142nd overall) of the 2014 NFL Draft.

COLLEGE

Played at Tulane from 2009-13, starting 31 of the 47 games in which he appeared and finishing his career with 196 receptions for 2,769 yards and 21 touchdowns. His receptions and yardage figures finished fifth in school history... As a senior in 2013, led the Green Wave for the second consecutive year with 77 receptions for 1,039 yards and nine touchdowns in 13 games with 12 starts... Earned All-Conference USA honors from the league's coaches as a junior in 2012, starting all 12 games and recording 76 passes for 1,149 yards and six touchdowns. Led CUSA in receiving yards per game (95.8) that season... Redshirted in 2011 with a sports hernia... Started six of 12 games played in 2010, compiling 515 receiving yards with four touchdowns on 33 receptions... Played in nine games as a true freshman in 2009 and caught nine passes for 39 yards.

PERSONAL

Attended West Brook H.S. in Beaumont, Texas, where he lettered three times and helped the Bruins to a combined 27-8 record during his career... Won a District 21-5A title as a senior and advanced to the state playoffs all three seasons... Named first-team all-district as a senior after catching 42 passes for 717 yards and seven touchdowns... Named a two-star recruit by Rivals.com and Scout.com... Majored in business management and minored in marketing... Son of Greta Roberts and Reginald Grant... Full name: Ryan Joseph Grant... Born on Dec. 19, 1990 in Beaumont, Texas.



ROBERT GRIFFIN III

QUARTERBACK 6-2 | 222 DOB: 2/12/90



3rd NFL Season Baylor Copperas Cove, Texas)

HONOR ROLL

Offensive Captain (2012-13) Pro Bowl Selection (2012 season) AP Offensive Rookie of the Year (2012) PFW/PFWA Rookie of the Year; All-Rookie Team (2012) Sporting News Rookie of the Year (2012) Redskins Ed Block Courage Award (2013)

MILESTONES

NFL debut: 9/9/12 (at NO)... First win as starter: 9/9/12: (at NO)... First completion: 9/9/12 (at NO, no gain to Pierre Garçon)... First passing TD: 9/9/12 (at NO, 88 yards to Pierre Garçon)... First four-TD game passing: 11/18/12 (vs. PHI, 4)... First 300-yard passing game: 9/9/12 (at NO, 320 yards)... First rushing TD: 9/16/12 (at STL, 5 yards)... First multi-TD game rushing: 9/16/12 (at STL, 2)... First 100-yard rushing game: 10/14/12 (vs. MIN, 138 yards)... First postseason passing TD: 1/6/13 (vs. SEA, 4 yards to Evan Royster)

TRANSACTIONS

Selected by the Washington Redskins in the first round (second overall) of the 2012 NFL Draft.

PRO

One of the NFL's brightest young stars who enters 2014 having started 28 games plus a postseason game in his first two NFL seasons... Holds NFL rookie records for passer rating (102.4), percentage of passes had intercepted (1.27) and rushing yards by a quarterback (815)... Became the first Redskin quarterback to earn AP Rookie of the Year honors and joined running back Mike Thomas (1975) and Pro Football Hall of Famer Charley Taylor (1964) as the only three Redskins to win the award... Completed 258-of-393 passes (65.6 percent) for 3,200 yards with 20 touchdowns and a passer rating of 102.4 as a rookie in 2012... In 2013, joined Sonny Jurgensen (1966-67), Joe Theismann (1983-84), Mark Rypien (1991-92) and Jason Campbell (2008-09) as the only Redskins to post consecutive 3,000-yard passing seasons... Was the fifth quarterback in NFL history to post 3,000 passing yards in each of his first two NFL seasons, joining Peyton Manning (1998-99), Andy Dalton (2011-12), Cam Newton (2011-12) and Ryan Tannehill (2012-13).

YEAR-BY-YEAR

2013 (REDSKINS)

Voted by his teammates as an offensive captain prior to the season... Started the first 13 games of the season, completing 60.1 percent of his passes and throwing 16 touchdowns... Started vs. PHI (9/9) and posted then-career highs in completions (30) and pass attempts (49) and a career-high in passing yards (329). Threw two fourth-quarter touchdowns to Leonard Hankerson... Started at GB (9/15) and completed 26-of-40 passes for 320 yards with three passing touchdowns... Started vs. DET (9/22) and registered career highs in completions (32) and pass attempts (50), and reaching 326 passing yards to become the first Redskin in the Super Bowl era to post three consecutive 300-yard passing games. Also added 37 rushing yards on six

carries (6.2 avg.)... Started at OAK (9/29) and completed 18-of-31 passes for 227 yards and one passing touchdown. Also added three rushing attempts for 10 yards... Started at DAL (10/13), completing 19-of-39 passes for 246 yards and adding nine rushing attempts for 77 yards, both season highs... Started and completed 18-of-29 passes for 298 yards and two touchdowns vs. CHI (10/20). Also posted season highs in rushing attempts (11) and rushing yards (84). Engineered a fourth quarter comeback, the third of his career in its entirety... Started at DEN (10/27) and completed 15-of-32 passes for 132 yards with one touchdown and two interceptions... Started vs. SD (11/3) and completed 23-of-32 passes for 291 yards and one interception. Directed a 10-play, 78-yard game-winning drive on the first possession of overtime... Started at MIN (11/7), completing 24-of-37 passes for 281 yards with a season-high-tying three touchdowns and a season-high passer rating of 114.8... Started and completed 17-of-35 passes for 264 yards and two touchdowns at PHI (11/17). Also added 44 rushing yards on 10 carries... Started vs. SF (11/25), completing 16-of-26 passes for 118 yards with an interception. Added 27 rushing yards on four carries (6.8 avg.)... Started vs. NYG (12/1) and completed 24-of-32 passes for 207 yards and one touchdown. Added 88 yards on 12 rushing attempts. Connected on his first 12 passes of the game, matching his career best for consecutive completions (12 - at DAL, 2012)... Started and completed 12-of-26 passes for 164 yards with one touchdown and one interception vs. KC (12/8)... Inactive at ATL (12/15), vs. DAL (12/22) and at NYG (12/29).

2012 (REDSKINS)

Started 15 regular season games in helping lead Washington to a 10-6 record and its first division title since 1999... Selected by his teammates as an offensive captain at midseason... Earned his first career Pro Bowl selection, becoming the first Redskins offensive rookie to earn a selection since Larry Brown in 1969... Named PFW/PFWA Rookie of the Year and Offensive Rookie of the Year... Completed 258-of-393 passes (65.6 percent) for 3,200 yards with 20 touchdowns and a passer rating of 102.4... Set NFL rookie records for passer rating (102.4) and percentage of passes had intercepted (1.27) and fell just short of the league rookie record for completion percentage... Shattered virtually every Redskins rookie passing record and every team record for rushing by a quarterback... Made his NFL debut as the starting quarterback in a season-opening win at NO (9/9), becoming the first player born in the 1990s to start at quarterback in NFL history. Completed 19-of-26 passes for 320 yards and two touchdowns and finished with a passer rating of 139.9. Became the first player in NFL history to compile 300-plus passing yards, two or more passing touchdowns and no interceptions in an NFL debut. Threw his first career touchdown on an 88-yard pass to Pierre Garçon, the longest pass play by the Redskins since Ed Rubbert's 88-yard touchdown pass to Anthony Allen in a strike game vs. the St. Louis Cardinals on Oct. 4, 1987, a span of 397 regular season games... Started at STL (9/16) and completed 20-of-29 passes for 206 yards with one touchdown, one interception and a quarterback rating of 86.3. Added 11 carries for 82 yards and his first two career rushing touchdowns, with his 82 rushing yards being the most by a Redskins quarterback since the 1970 merger, surpassing Joe Theismann's 64 rushing yards at Chicago on 11/9/80. Became the first Redskins quarterback to rush for two TD since Mark Rypien vs. Indianapolis on Nov. 7, 1993, a span of 297 regular season games and was the first Redskins rookie QB to do so since Norm Snead at Dallas on 11/19/61... Started vs. CIN (9/23), completing 21-of-34 passes for 221 yards with one touchdown and a 90.4 passer rating. Also added 74 yards on 13 carries with one touchdown. The rushing touchdown was his third of the

GRIFFIN III

season, tying him with Al Dorow (1954) and Norm Snead (1961) for the team record for rushing touchdowns a Redskins rookie quarterback... Started at quarterback and registered his first fourth-quarter comeback win at TB (9/30). Finished the game 26-of-35 for 323 yards (all career highs) and added seven carries for 43 yards and a touchdown on the ground. Engineered a seven-play, 56-yard drive in 1:39 to set up Billy Cundiff for a 41-yard game-winning field goal with three seconds remaining. Scored his fourth rushing touchdown of the season on a five-yard run in the second quarter, tying Joe Theismann (1979) and Eddie LeBaron (1955) for the Redskins record of rushing touchdowns by a quarterback in a single season. Became the sixth NFL quarterback since the 1970 merger to register at least four rushing touchdowns in the first four games of a season, joining Cam Newton (2011), Kordell Stewart (1997), Bubby Brister (1988), Steve Grogan (1976) and Terry Bradshaw (1972). With 1,170 passing yards through four games, joined Cam Newton (2011) and Ryan Tannehill (2012) as the only players to reach 1,000 passing yards in their first four games of their rookie seasons. His 300-yard passing performance was the second of his career and the 100th by a Redskins quarterback in team history... Started vs. ATL (10/7) and completed 10-of-15 passes for 91 yards before exiting the game in the third quarter with a head injury. Rushed once for seven yards, giving him 241 on the season, breaking Sammy Baugh's team record for rushing yards by a rookie quarterback in a season (240 in 1937)... Started vs. MIN (10/14) and completed 17-of-22 passes for 182 yards and a touchdown. Also tied a career high in rushing attempts (13) and set a career high with 138 rushing yards with two rushing touchdowns. Set a franchise record for single-game rushing yardage by a quarterback with the first 100-yard rushing effort by a QB in team history. Broke the team record for rushing yards by a quarterback in a single season, surpassing Harry Gilmer, who had 365 rushing yards in 1952 and saw action at both quarterback and left halfback in that season (the previous high by a Redskins player who played strictly quarterback was Joe Theismann, who rushed for 314 yards in 1984). Ended the evening with a 76yard touchdown run, the longest by a quarterback in team history and the longest by an NFL quarterback since Pittsburgh's Kordell Stewart rushed for an 80-yard touchdown against Carolina on Dec. 22, 1996. The run was the longest by any Redskin since Clinton Portis had a 78-yard run vs. the Kansas City Chiefs on Oct. 18, 2009. Became only the second individual quarterback in team history with at least one rushing touchdown and one passing touchdown in three games three times in a season since 1950 (Joe Theismann, 1980). Joined Michael Vick as the only NFL quarterbacks since 1970 to rush for at least 130 yards and two touchdowns in a game. His six rushing touchdowns are the most by a Redskins quarterback in a single

season in team history. He was previously tied with Joe Theismann (1979) and Eddie LeBaron (1955)... Started at NYG (10/21) and completed 20-of-28 passes for 258 yards with two touchdowns, and added 89 rushing yards on nine carries (9.9 avg.). Had a 108.9 passer rating, marking the third time he had eclipsed 100.0 in a game... Started at PIT (10/28), completing 16-of-34 passes for 177 yards with one touchdown and no interceptions. Threw the eighth touchdown pass of his rookie season, finding wide receiver Santana Moss for a one-yard touchdown on fourth down in the second quarter... Started vs. CAR (11/4) and completed 23-of-39 passes for 215 yards. With 23 completions, he tied Norm Snead's team record for completions in a rookie season (172, set in 1961). Also rushed 13 times for 76 yards, making he and running back Alfred Morris the first rookie quarterback-running back tandem in NFL history to each amass 500 rushing yards in a season... Started in a win vs. PHI (11/18) and completed 14-of-15 passes (93.3 percent) for 200 yards with a career-high four touchdowns, finishing with a perfect 158.3 passer rating and also contributing 84 rushing yards on 12 carries. Became only the third NFL player (Randall Cunningham, Michael Vick) and first rookie ever with 200 pass yards, 75 rush yards and four passing TD in a single game. Was five attempts short of meeting the 20-attempt minimum needed to qualify for team records for completion percentage (Mark Brunell - 89.3 on Sept. 24, 2006 vs. Houston) and passer rating (Sonny Jurgensen - 149.3, Sept. 15, 1968 at Chicago). Became only the third rookie to surpass both 2,000 passing yards and 500 rushing yards in a season, joining Vince Young in 2006 (2,199 passing yards, 552 rushing yards) and Cam Newton in 2011 (4,051 passing yards, 706 rushing yards)... In a Thanksgiving Day win at DAL (11/22), completed 19-of-27 passes for 304 yards and four touchdowns. Became the first rookie in NFL history and the first player in Redskins history to pass for four touchdowns in consecutive games. In the game, he broke single-season team records for passing yards by a rookie (Norm Snead's 2,337 in 1961) and passing touchdowns by a rookie (Eddie LeBaron's 14 in 1952). He became the first player in NFL history to have four 60-yard passing touchdowns and a 60-yard rushing touchdown in a season. His four passing touchdowns are the most in a single game by a Redskins quarterback on Thanksgiving Day, surpassing the three Thanksgiving Day touchdowns thrown by Jim Ninowski (Nov. 28, 1968) and Danny Wuerffel (Nov. 28, 2002). Griffin III's 304 yards are also the most by a Redskins quarterback on Thanksgiving Day, surpassing Ninowski's 280... Started in a win vs. NYG on Monday Night Football (12/3), completing 13-of-21 passes for 163 yards with one touchdown. Helped the Redskins overcome a six-point deficit entering the fourth quarter, becoming the first rookie quarterback for the Redskins to engineer a fourth-quarter comeback when trailing after three quarters since Harry

							MEAD	DAZAZEA	D CTATO	7			
							YEAR	-BY-YEA	R STATS	5			
PASSING													
Year	Team	G	GS	At	t	Comp	Pct	Yds	Yd/A	TD	Int	Lg	Rate
2012	Was	15	15	39:	3	258	65.6	3200	8.1	20	5	88t	102.4
2013	Was	13	13	450	6	274	60.1	3203	7	16	12	62t	82.2
Caree	r	28	28	849	9	532	62.7	6403	7. 5	36	17	88t	91.5
RUSH	ING												
Year	Team	A	tt	Yds	Avg	Lg	TD						
2012	Was	12	20	815	6.8	76t	7						
	Was	8	6	489	5.7	26	0						
2013							7						

Record as Starter: 12-16 (.429) career; 12-16 (.429) with Redskins

Fumbles-Lost: 12-2 in 2012; 11-4 in 2013

Fourth Quarter Comeback Wins: 2 in 2012 (09/30/12 at TB, 12/3/12 vs. NYG), 1 in 2013 (10/20/13 at CHI)

Overtime Wins: 1 in 2013 (11/03/13 vs. SD) **300-Yard Passing Games:** 6 (3 in 2012, 3 in 2013)

POSTSEASON: 2012 (WAS): 1 G (1 GS), 10-for-19 (52.6%), 84 yds, 2 TD, 1 INT, 77.5 rating; 5 carries for 21 yds

GRIFFIN III

Theofiledes on Dec. 15, 1968 vs. Detroit. Also rushed for 72 yards on five carries, surpassing Cam Newton's former NFL record for rushing yards in a season by a rookie quarterback (706 in 2011)... Started in a win vs. BAL (12/9), completing 15-of-26 passes for 246 yards and a touchdown. Threw his 18th touchdown pass of the season on a four-yard throw to Joshua Morgan in the first quarter... Inactive at CLE (12/16) with a sprained LCL... Started in a win at PHI (12/23) and completed 16-of-24 passes for 198 yards with two touchdowns. Surpassed 3,000 passing yards for the season, marking the 20th time in team history a Redskin has done so... Started and completed 9-of-18 passes for 100 yards. Finished the season with NFL rookie records for passer rating (102.4, surpassing Russell Wilson's 100.0 passer rating this season and Ben Roethlisberger's 98.1 from the 2004 season) and for percentage of passes intercepted (1.3 percent, breaking Charlie Batch's 1.98 percent). Concluded 2012 with team rookie records for completions (258), pass attempts (393), passing yards (3,200), passing touchdowns (20), completion percentage (65.6) and passer rating (102.4). He also holds team records for rushing attempts (120), rushing yards (815) and rushing touchdowns (seven) for a quarterback of any experience level. He became the fourth NFL quarterback to rush for 800 yards in a season, joining Randall Cunningham, Bobby Douglass and Michael Vick (twice)... Started in the NFC Wild Card Round vs. SEA (1/6), becoming the first quarterback born in the 1990s (Feb. 12, 1990) to start an NFL playoff game. Completed 10-of-19 passes for 84 yards with two touchdowns and an interception. He also added 21 yards rushing on five carries. Was the first rookie quarterback to start a playoff game for the Redskins since Pro Football Hall of Famer Sammy Baugh started the 1937 NFL Championship on Dec. 12, 1937.

COLLEGE

Played in 41 games at Baylor, starting 40, eventually being named the recipient of the 77th Heisman Memorial Trophy (the first in Baylor history) following the 2011 season... In addition, also won the Davey O'Brien Award, Walter Camp Award, Johnny Unitas Golden Arm Award and Chic Harley Award, as well as earning national Player of the Year recognition from Sporting News, Yahoo! Sports and Fox Sports in 2011... Is the only player in school history to complete over 600 passes (800), attempt over 1,000 throws (1,192), compile a pass completion percentage over .650 (.671), throw for over 6,000 yards (10,366), amass more than 40 touchdown passes (78), compete in more than 1,100 total plays (1,720) and gain over 8,000 yards in total offense (12,620)... Exited Baylor with the lowest percentage of passes intercepted in NCAA FBS history (1.43%), and his pass efficiency rating of 189.48 in 2011 ranks second in NCAA season annals... Holds school single-season records with 454 pass attempts in 2010, along with a pass completion percentage of 72.3 percent, 37 touchdown tosses, 4,293 yards passing, 4,992 yards in total offense and most yards gained per pass attempt (10.68) in 2011... Was also a Track & Field All-American after finishing third at NCAA Outdoor Championships in 400-meter hurdles (49.55)... Won Big 12 gold medal in 400-meter hurdles with third-fastest time (49.22) in school history.

TOUCHD	OWN	N PASS TRACKER	
By Target: PLAYER	TD	By Distance: YARDS	TD
Santana Moss	8	1-10	18
Pierre Garcon	6	11-20	4
Aldrick Robinson	5	21-30	5
Leonard Hankerson	4	31+	9
Logan Paulsen	4		
Jordan Reed	3	By Location: LOCATION	TD
Darrel Young	3	Home	14
Joshua Morgan	2	Away	22
Niles Paul	1	11way	22
	Regular :	season games	

PERSONAL

Graduated from Baylor in December 2010, with a degree in Political Science, three years after enrolling at the university... Selected to the Texas UIL All-Century Boys Track and Field prep team in May 2010... Added 2010 and 2011 Academic All-District VI and Academic All-Big 12 Conference honors... Was a nine-time member of the Big 12 Commissioner's Honor Roll and three-time Dean's List honoree... Was rated the third-best dual-threat quarterback in the country by Rivals.com while starring for the Copperas Cove (Texas) H.S. Bulldawgs... Received a four-star prospect rating from Rivals and was a member of the Texas Top 100 list... Posted a 25-4 record at Copperas Cove, earning first-team Waco Tribune-Herald Super Centex honors as a utility player and honorable mention Class 4A All-State recognition from the Associated Press in 2007... During the 2012 season, volunteered at the annual Redskins All-Star Survivors Celebration, an event that provides an afternoon of pampering and football to area women battling breast cancer... In 2013, worked with the Make-A-Wish Foundation and the Washington Redskins Charitable Foundation to host eight-yearold Lateef Brock for a day during an offseason practice at Redskins Park... Attended the Salute to Play 60 Military Challenge kickoff event at Joint Base Andrews...Volunteered at the annual All-Star Survivors Celebration at Redskins Park for women battling cancer... Participated in the Smashing Walnuts Foundation Fundraiser in honor of Gabriella Miller... Son of Jacqueline and Robert Griffin, Sr... In the 2013 offseason, married his college sweetheart, Rebecca... Hosted the "Friday Night Lights" football camp for 300 local kids at Anacostia H.S. in June 2014... Started a foundation called the "Family Of 3 Initiative," in which he assists three new families a year financially or through other means... Born Robert Lee Griffin III on Feb. 12, 1990 in Japan, where his parents were stationed in the military.

CAREER HIGHS

SINGLE-GAME **Pass Attempts:** 50, vs. Detroit (9/22/13) **Pass Completions:** 32, vs. Detroit (9/22/13) **Yards Passing:** 329, vs. Philadelphia (09/09/13) Long (Passing): 88t, at New Orleans (09/09/12) **Passing Touchdowns:** 4, twice, last at Dallas (11/22/12) Passer Rating: 158.3, vs. Philadelphia (11/18/12) 13, vs. Minnesota (10/14/12) Carries: **Rushing Yards:** 138, vs. Minnesota (10/14/12) Long (Rushing): 76t, vs. Minnesota (10/14/12) **Rushing Touchdowns:** 2, twice, last vs. Minnesota (10/14/12)

2012 AWARDS AND HONORS


Offensive Captain
2013 NFL Pro Bowl Selection
AP Offensive Rookie of the Year
PFW/PFWA Rookie of the Year
PFW/PFWA Offensive Rookie of the Year
PFW/PFWA All-Rookie Team
Sporting News Rookie of the Year
SOTL.com Rookie of the Year

Rolling Stone Rookie of the Year NFL Offensive Rookie of the Month (September and November)

NFC Offensive Player of the Week (Weeks 1 and 11) NFL Pepsi Rookie of the Week (Weeks 1, 4, 5, 11-13, 16)

FedEx Air Player of the Week (Weeks 1 and 12)

ESPN.com Division MVP and All-NFC East Team Fox Galloping Gobbler Award (Thanksgiving)



DEANGELO HALL

CORNERBACK 5-10 | 198 DOB: 11/19/83



11th NFL Season Virginia Tech Deep Creek H.S. (Chesapeake, Va.)

HONOR ROLL

Defensive Captain (2010-11) Three-time Pro Bowler (2005, 2006, 2010 seasons) 2011 Pro Bowl MVP

MILESTONES

NFL debut: 10/24/04 (at KC)... Redskins debut: 11/16/08 (vs. DAL)... 100th NFL game: 12/26/10 (at JAX)... 100th NFL start: 10/16/11 (vs. PHI)... First INT: 11/28/04 (vs. NO, Aaron Brooks)... First multi-INT game: 09/17/06 (vs. TB, 2)... First four-INT game: 10/24/10 (at CHI)... 30th career INT: 10/24/10 (at CHI, Jay Cutler)... 40th career INT: 9/22/13 (vs. DET, Matthew Stafford)... First TD: 01/02/05 (at SEA, 48 yard INT return, Matt Hasselbeck)... First FF: 12/12/04 (vs. OAK, Chris Hetherington)... First FR: 10/16/05 (at NO, Antowain Smith)... First multi-FR game: 12/12/05 (vs. NO, 2)... First sack: 12/12/04 (vs. OAK, Kerry Collins)... First reception: 09/17/06 (vs. TB, no gain from Michael Vick)

TRANSACTIONS

Originally selected by the Atlanta Falcons in the first round (eighth overall) of the 2004 NFL Draft... Traded to the Oakland Raiders on March 21, 2008... Waived by the Oakland Raiders on November 5, 2008... Signed by the Washington Redskins as a free agent on November 8, 2008... Re-signed by the Redskins on March 3, 2009... Released by the Redskins on March 11, 2013... Signed by the Redskins on April 4, 2013... Re-signed by the Redskins on February 19, 2014.

PRO

Enters 2014 having played in 149 career games, with 143 starts, and three-postseason contests (all starts) in 2004 and 2012... Credited by STATS, LLC with 715 career tackles (563 solo), 43 interceptions, 137 passes defensed, nine forced fumbles, 13 fumble recoveries and two sacks through the 2013 season... Was selected to the Pro Bowl with the Atlanta Falcons in 2005 and 2006 and with the Washington Redskins in 2010, earning Pro Bowl MVP honors in the game following the 2010 season... Tied an NFL record with four interceptions at Chicago in 2010... Registered 43 interceptions since entering the league in 2004 through the 2013 season, third-most in the NFL (Ed Reed, Asante Samuel).

YEAR-BY-YEAR

2013 (REDSKINS)

Started all 16 games for a fourth consecutive season... Credited by coaches with 106 tackles (79 solo), third-most on the team... Scored a team-record three defensive touchdowns (two via interception return, one via fumble return)... Started at cornerback vs. PHI (9/9) and had six tackles (three solo) and a fumble recovery he returned 75 yards for a touchdown. The fumble recovery touchdown was Hall's fourth of his career, the most among active NFL players and tied with four players for the third-most career fumble return touchdowns in NFL history... Started at GB (9/15) and had seven tackles (five solo) with a forced fumble... Started vs. DET (9/22) and added four tackles (three solo) and scored his second touchdown of the year on a 17-yard first quarter interception return. The pick made him the fifth active

player to reach 40 career interceptions, joining Ed Reed, Charles Woodson, Champ Bailey and Asante Samuel. The interception return for touchdown was the fourth of his career, making Hall only the second player in NFL history to score at least four touchdowns by both interception return and by fumble return (Ronde Barber)... Started at OAK (9/29) and added two assisted tackles... Started at DAL (10/13), posting seven tackles (five solo) and a pass defensed and helping limit Dez Bryant to only 36 receiving yards... Started vs. CHI (10/20), posting four tackles (three solo) and three passes defensed... Started at DEN (10/27) and posted four solo tackles, three passes defensed and two interceptions, one of which he returned 26 yards for a touchdown. The defensive touchdown was his third of the season (two via interception return, one via fumble return), making him the first player in Redskins history to score three defensive touchdowns in a season. The picksix was the fifth in his career, making him the sixth active player with at least five career interception returns for touchdowns (Charles Woodson, Charles Tillman, Ed Reed, Asante Samuel and Lance Briggs). The two interceptions pushed him past Vernon Dean (1982-87) and Lemar Parrish (1978-81) into the Top 10 in team history... Started and posted five tackles (three solo) vs. SD (11/3)... Started and led the Redskins with 11 tackles (seven solo) and a forced fumble at MIN (11/7)... Started and added two solo tackles at PHI (11/17)... Started vs. SF (11/25), recording a solo tackle, a pass defensed and his career-high third forced fumble of the season... Started and registered seven tackles (five solo) vs. NYG (12/1)... Started and added six tackles (all solo) vs. KC (12/8)... Started and recorded four tackles (two solo) and a pass defensed at ATL (12/15)... Started vs. DAL (12/22), notching four solo tackles and two passes defensed, including his fourth interception... Started and made four solo tackles at NYG (12/29).

2012 (REDSKINS)

Started all 16 regular season games and finished third on the team in tackles (115, 89 solo) as credited by the coaching staff... Credited with 16 passes defensed in addition to one sack, one fumble recovered and four interceptions... Started at cornerback and registered two tackles (both for loss), including the first full sack of his career, dropping Drew Brees for a seven-yard loss in a season-opening win at NO (9/9)... Started at cornerback at STL (9/16) and led the team with eight tackles (all solo), a pass defensed and a fumble recovery — the 10th fumble recovery of his career, making him the 20th active player to reach double digits in fumble recoveries... Started and had 13 tackles (11 solo) and a pass defensed vs. CIN (9/23)... Had five tackles, two passes defensed and an interception as a starter at TB (9/30)... Started and registered nine tackles (five solo) vs. ATL (10/7)... Started and posted seven tackles and had a game-ending interception of QB Christian Ponder in the end zone vs. MIN (10/14)... Started and had three tackles and a pass defensed at NYG (10/21)... Registered six tackles (five solo) as a starter at PIT (10/28)... Started and had three tackles and two passes defensed vs. CAR (11/4)... Started and had an interception of QB Nick Foles in addition to seven tackles (six solo) in a win vs. PHI (11/18)... Started and had three tackles (two solo), two passes defensed and an interception in a Thanksgiving Day win at DAL (11/22). It was Hall's second consecutive game with an interception, marking the first time he had at least one interception in consecutive games since October 2010. He also had a 43-yard onside kick return in the final minute that he downed inside the 5-yard line to allow the offense to kneel out the clock... Started in a win vs. NYG (12/3) on Monday Night Football and registered four tackles (three solo)... Started and posted seven tackles (four solo) in a win vs. BAL (12/9)... Started and registered six tackles (four solo) in a win at CLE (12/16)... Started and had five solo tackles in a win at PHI (12/23)... Started and had three tackles and three passes defensed and was given a game ball by NBC's *Sunday Night Football* for his role in a division-clinching win vs. DAL (12/30)... Started and had six tackles (two solo) in the NFC Wild Card Round vs. SEA (1/6).

2011 (REDSKINS)

Named a defensive captain for the second consecutive season... Named NFC Defensive Player of the Week for his performance in Week 12... Started all 16 games... Totaled 111 tackles (75 solo), three interceptions, one forced fumble and 16 passes defensed... Started at left cornerback vs. NYG (9/11) and recorded eight tackles (four solo) and one pass defensed... Started at left cornerback vs. ARI (9/18) and finished with six tackles (four solo) and one pass defensed... Started at left cornerback at DAL (9/26) and recorded six tackles (six solo)... Started at left cornerback at STL (10/2) and recorded six tackles (five solo) and two passes defensed... Started at left corner vs. PHI (10/16) and recorded five tackles (three solo) and one interception... Started at left cornerback at CAR (10/23) and recorded five tackles (four solo) and one pass defensed... Started at left cornerback at BUF (10/30) and recorded seven tackles (six solo)... Started at left cornerback vs. SF (11/6) and recorded 13 tackles (eight solo) and one forced fumble... Started at left cornerback at MIA (11/13) and recorded eight tackles (four solo) and one pass defensed... Started at left cornerback vs. DAL (11/20) and recorded eleven tackles (nine solo)... Started at left cornerback at SEA (11/27) and recorded seven tackles (two solo), seven passes defensed and one interception, a performance that earned him recognition as the NFC Defensive Player of the Week... Started at left cornerback vs. NYJ (12/4) and recorded seven tackles (six solo) and one pass defensed... Started at left cornerback vs. NE (12/11) and recorded nine tackles (six solo)... Started at left cornerback at NYG (12/18) and recorded seven tackles (five solo), two passes defensed and one interception... Started at left cornerback vs. MIN (12/24) and recorded two tackles (two solo) and one pass defensed... Started at left cornerback at PHI (1/1/12) and recorded three tackles (two solo) and two passes defensed.

2010 (REDSKINS)

Named a defensive captain... Earned his first trip to the Pro Bowl as a member of the Washington Redskins, where he won MVP honors... Named NFC Defensive Player of the Week for his performance in Week 7... Started all 16 games and led all Redskins with six interceptions, which tied him for fifth in the NFL and tied his career high... Also finished third on the team in tackles, with 112 (79 solo)... Totaled two forced fumbles, two fumble recoveries and 16 passes defensed... Finished tied for first in the NFL in takeaways (8)... Started at cornerback vs. DAL (9/12) and registered 12 tackles (10 solo), including one tackle for a loss, two passes defensed, one forced fumble and a fumble recovery, which he returned 32 yards for a touchdown. The fumble recovery for a touchdown, which came after he stripped the ball from running back Tashard Choice, was the first of Hall's career and also accounted for the only touchdown scored by the Redskins... Opened the game at cornerback and led his position group with 13 tackles (nine solo) vs. HOU (9/19)... Started at cornerback at STL (9/26) and led all Redskins cornerbacks with nine tackles (six solo). Also had a pass defensed... Opened the game at cornerback at PHI (10/3) and registered seven tackles (three solo), one pass defensed and an interception. His interception came in the endzone in the final play of regulation to clinch the Washington victory. Helped limit receivers DeSean Jackson and Jeremy Maclin to a combined four catches for 34 yards and no touchdowns... Had 12 tackles (eight solo) vs. GB (10/10)... Totaled seven tackles (four solo) vs. IND (10/17)... Started at cornerback at CHI (10/24). Tied an NFL record by intercepting four passes, one of which he returned 92 yards for a touchdown. Became 19th NFL player and third Redskin to record four interceptions in the same game. He is the first NFL player to do so since Denver's Deltha O'Neal on Oct. 7, 2001. Sammy Baugh (11/14/43 vs. Detroit) and Dan Sandifer (10/31/48 vs. Boston) were the other Redskins to do so. Hall's 92-yard interception return for a touchdown was the longest of his career and tied for the third-longest in Redskins history. Coupled with his 32-yard fumble return for a touchdown in Week 1 against DAL, Hall became

the first Redskins defender to score two defensive touchdowns in the same season since Andre Collins in 1994. It was his third career interception for a touchdown and his sixth career defensive return for a touchdown. Also had nine tackles (seven solo) and four passes defensed. Helped hold quarterback Jay Cutler to a 54.3 passer rating. Was named NFC Defensive Player of the Week for his performance. His jersey from the game is now displayed in the Pro Football Hall of Fame... Started at cornerback at DET (10/31). Had six tackles (four solo), two passes defensed and one interception. The interception gave him six on the season, matching a career high and are the most by a Redskin since Matt Stevens had six in 1999... Had eight tackles (five solo) and one pass defensed vs. PHI (11/15)... Started at cornerback at TEN (11/21). Had two tackles, all solo. Held wide receiver Randy Moss without a catch... Opened the game at cornerback vs. MIN (11/28). Totaled four tackles (four solo) while helping hold quarterback Brett Favre to just 172 passing yards and no touchdowns. Part of a defense which held the Vikings to 299 total yards... Totaled two tackles (two solo) and helped hold quarterback Eli Manning to 161 yards and a 62.2 passer rating at NYG (12/5)... Started at cornerback vs. TB (12/12). Had four tackles (three solo) and two passes defensed. Forced and recovered a fumble from Buccaneers running back LeGarrette Blount, which led to the Redskins first touchdown of the day... Had three tackles (three solo) at DAL (12/19)... Started at cornerback at JAX (12/26). Led all cornerbacks with six tackles (two solo)... Totaled eight tackles (seven solo) and two passes defensed vs. NYG (1/2).

2009 (REDSKINS)

Played in 13 games with 12 starts, declared inactive for three games with a knee sprain (at PHI, 11/29; vs. NO, 12/6; and at OAK, 12/13)... Led the Redskins with four interceptions... Also totaled 64 tackles (44 solo), nine passes defensed and one fumble recovery... Had 10 tackles (seven solo) at CAR (10/11) and intercepted his third pass of the season off quarterback Jake Delhomme leading to running back Clinton Portis' first rushing touchdown of the season... Notched four tackles (three solo) and an interception vs. DEN (11/15)... Sustained a knee sprain against at DAL (11/23) after recovering his first fumble of the season, but returned to total nine tackles.

2008 (RAIDERS/REDSKINS)

Started in eight games with the Oakland Raiders and played in seven games with four starts for the Redskins... Tied for sixth in the NFL in interceptions (5) and fifth in passes defensed (21) in 2008 with Oakland and Washington... Tallied 49 tackles, three interceptions, 13 passes defensed, one fumble recovery, one forced fumble and a half-sack as a member of the Raiders... Released by the Raiders on November 5... Signed with the Redskins on Nov. 8... Totaled 27 tackles (21 solo), two interceptions, eight passes defensed and one fumble recovery with the Redskins... Made his Redskins debut at DAL (11/16) and had three tackles and intercepted Dallas quarterback Tony Romo... Made his first start with the Redskins at BAL (12/7) and had four tackles, one pass defensed, one fumble recovery (returned for 10 yards) and one special teams stop.

2007 (FALCONS)

Tallied a career-high 71 tackles to go along with five interceptions for 80 yards, 16 passes defensed, one fumble recovery, one fumble forced and a touchdown... Posted one tackle, one pass defensed and one interception (19 yards) at MIN (9/9); the interception marked the 13th of his career and second on opening day (9/12/05 vs. PHI)... Recorded one tackle, one fumble recovery (56 yards – in the first quarter for a touchdown) and one pass defensed at TEN (10/7)... Amassed a career high 11 tackles and tied a career high with four passes defensed in addition to recording one interception (33 yards) vs. NYG (10/15).

2006 (FALCONS)

Earned second consecutive Pro Bowl nod after tallying 56 tackles, a teamhigh four interceptions, one fumble recovery and a career-high 16 passes defensed... According to STATS Inc., less than half (48.7 percent) of the passes thrown his direction were completed... Had two tackles, one interception

and two passes defensed against ARI (10/1); his interception was returned 37 yards for a touchdown... Had a then-career-best two interceptions vs. TB (9/17).

2005 (FALCONS)

Started 15 games and led the team with a career-high six interceptions... Also tallied 68 tackles, 10 passes defensed, two fumble recoveries, one forced fumble and one touchdown on the way to his first Pro Bowl selection... Registered eight punt returns for 82 yards and two kickoff returns for 45 yards... Matched up against WR Terrell Owens in the season opener and posted four tackles and one interception as he kept the Pro Bowl receiver out of the end zone before a nationally televised audience on ABC's "Monday Night Football" vs. PHI (9/12).

2004 (FALCONS)

Saw action in 10 games with nine starts after missing the first six games of the season with a hip injury suffered in the preseason... Registered 37 tackles, two interceptions, one forced fumble, six passes defensed and a half-sack; also returned one kickoff for 48 yards... Tied for second on the team with eight passes defensed and third with two interceptions... Posted first career interception vs. NO (11/28).

COLLEGE

Recorded 190 tackles, 20 passes defensed, eight interceptions, two forced fumbles, one fumble recovery and seven receptions for 86 yards with one touchdown in his three-year career at Virginia Tech... Returned 56 punts for 839 yards and five touchdowns... His five punt returns for touchdowns rank second in Big East Conference history to current teammate Santana Moss (6, Miami)... All-America first-team selection as a punt returner as a junior... Semi-finalist for the Jim Thorpe Award, given to the nation's top defensive back, as he ranked sixth on the team with a career high 93 tackles... Tallied 56 tackles, 12 passes defensed, four interceptions and one forced fumble in 10 starts as a sophomore... Registered 42 tackles and three interceptions as a freshman.

PERSONAL

Lettered in basketball, football and track at Deep Creek H.S. in Chesapeake, Va... Rushed for more than 1,300 yards and 30 touchdowns as a senior... First team all-state selection as a defensive back and kick returner as he intercepted nine passes and posted more than 100 tackles... Averaged 9.8 yards per carry as a junior and added seven picks... Placed sixth at the junior nationals in the 60-meter dash as a junior... Majored in secondary education... Married with six children: Tyrel (12), Mya (8), TaLia (7), Bre (4), and twins, Jaden and DJ (2)... In 2013, attended the CareFirst Legislative Reception and participated in Coca-Cola's Get the Ball Rolling Flag Football Experience. Also attended the Darrell Green's annual Christmas With The Redskins party... Participated in the team's 80th Anniversary Thank You Tour throughout Virginia, Maryland and Washington, D.C. in 2012... Led kids in fitness activities in 2011, as part of NFL's PLAY 60 campaign, helping kids get 60 minutes of exercise a day... Participated in the Brian Mitchell Youth Football Camp, PLAY 60 Guinness World Records Attempt, Macy's Redskins Coat Giveaway Event and London's Bridge Holiday events in 2010.

YEAR-BY-YEAR STATS

DEFENSE									
Year	Team	G	GS	Tack	Solo	Sack	INT	PD	
2004	Atl	10	9	36	30	0.5	2	6	
2005	Atl	15	15	66	59	0	6	10	
2006	Atl	16	16	58	51	0	4	16	
2007	Atl	16	15	70	63	0	5	16	
2008	Oak/Was	15	12	74	63	0.5	5	21	
2009	Was	13	12	58	46	0	4	9	
2010	Was	16	16	95	65	0	6	16	
2011	Was	16	16	90	65	0	3	16	
2012	Was	16	16	90	64	1	4	14	
2013	Was	16	16	78	57	0	4	13	
Career		149	143	715	563	2	43	137	

^{*}Tackle stats according to STATS, LLC

KICK	RET	URN

Year	Team	KR	Yds	Avg	Lg	TD
2004	Atl	1	48	48	48	0
2005	Atl	2	45	22.5	23	0
2007	Atl	0	0	-	-	0
2009	Was	0	0	-	-	0
2012	Was	1	43	43	43	0
Career		4	136	34	48	0

PUNT RETURN

Year	Team	PR	Yds	Avg	Lg	TD
2004	Atl	0	0	-	-	0
2005	Atl	8	82	10.3	27	0
2007	Atl	5	41	8.2	16	0
2009	Was	2	-2	-1	0	0
2012	Was	1	0	0	0	0
Career		16	121	7.6	27	0

ADDITIONAL

Fumbles Forced-Recovered: 1-0 in 2004, 1-3 in 2005, 0-1 in 2006, 1-1 in 2007, 0-2 in 2008, 0-1 in 2009, 2-2 in 2010, 1-0 in 2011, 0-1 in 2012, 1-1 in 2013

INT Touchdowns: 1 in 2004, 1 in 2006, 1 in 2010, 2 in 2013 **FR Touchdowns:** 1 in 2005, 1 in 2007, 1 in 2010, 1 in 2013


CAREER HIGHS

SINGLE-GAME	
Total Tackles:	13, vs. Houston (09/19/10)
Solo Tackles:	11, vs. NY Giants (10/15/07)
Interceptions:	4, at Chicago (10/24/10)
Passes Defensed:	5, at Seattle (11/27/11)
Forced Fumbles	1 seven times last time at Green Ray (09/15/13)

Fumble Recoveries: 2, vs. New Orleans (12/12/05)

SINGLE-SEASON

Total Tackles:	95 (2010)
Solo Tackles:	65 (2010 and 2011)
Interceptions:	6 (2005 and 2010)
Passes Defensed:	21 (2008)
Forced Fumbles:	3 (2013)
Fumble Recoveries:	3 (2005)



JASON HATCHER

DEFENSIVE END 6-6 | 299 DOB: 7/13/82



9TH NFL SEASON GRAMBLING STATE JENA (LA.) H.S.

HONOR ROLL

Pro Bowl selection (2013 season)

MILESTONES

NFL debut: 9/10/06 (at JAX)... First NFL start: 9/26/10 (at HOU)... First sack: 9/17/06 (vs. WAS, half sack of Mark Brunell)... First full sack: 11/23/06 (vs. TB, Bruce Gradkowski)... First multi-sack game: 9/18/11 (at SF, 2)... First INT: 11/6/11 (vs. SEA, Tarvaris Jackson)... First FF: 10/21/07 (vs. MIN, Adrian Peterson)... First FR: 10/14/07 (vs. NE, Tom Brady, returned 29 yards for touchdown)

TRANSACTIONS

Selected by the Dallas Cowboys in the third round (92nd overall) of the 2006 NFL Draft... Signed a contract extension with the Cowboys on August 3, 2011... Signed with the Washington Redskins as an unrestricted free agent on March 14, 2014.

PRO

Joined the Redskins in March 2014 as one of the Redskins' most high-profile acquisitions in free agency... Former rotational defensive lineman who turned into one of the NFC East's most disruptive men in the trenches... Signed in Washington following a Pro Bowl season in 2013 in which he led Dallas with a career-high 11 sacks, including eight against divisional opponents... Enters 2014 having previously appeared in 119 career regular season games with 42 starts... As a Cowboy from 2006-13, compiled 205 tackles (143 solo), 27.0 sacks, seven passes defensed, four forced fumbles, four fumbles recovered and one interception.

YEAR-BY-YEAR

2013 (COWBOYS)

Started all 15 games in which he played at defensive tackle... Posted a career-high 11 sacks, smashing his previous career high of 4.5 set in 2011... Became the first Cowboy other than DeMarcus Ware to lead Dallas in sacks alone since Greg Ellis in 2004... Posted eight sacks in NFC East play, tied with St. Louis' Robert Quinn for the second-most sacks against divisional opponents in the NFL... Finished with three tackles, three pressures and one sack vs. NYG (9/8)... Tied for third on the team with six tackles at KC (9/15) while adding one sack, one tackle for loss, two pressures and one pass breakup... Posted two tackles, three pressures and one sack – his third consecutive game with a sack, the longest streak of his career - vs. STL (9/22) as part of a defense that yielded the Rams only 18 total yards in the first half... Finished with five tackles, one tackle for loss, two pressures and two pass breakups at SD (9/29)... Had four tackles and one pressure vs. DEN (10/6)... Finished with four tackles, one tackle for loss, two pressures, two sacks and a forced fumble vs. WAS (10/13)... Had seven tackles, one sack and four pressures as the defense held LeSean McCoy to 55 yards on 18 carries at PHI (10/20)... Recorded three tackles, two pressures and the lone sack for the team at DET (10/27)... Posted three tackles and one tackle for loss vs. MIN (11/3) before suffering a neck stinger early in the fourth quarter... Inactive at NO (11/10) with a neck strain... Had two tackles, two pressures and two sacks at NYG (11/24)... Finished with one tackle, one tackle for loss, and two pressures vs. OAK (11/28)... Posted two tackles and one pressure at CHI (12/9)... Had two tackles and a hurry vs. GB (12/15)... Made two tackles at WAS (12/22)... Registered his third multi-sack game of the season, dropping Nick Foles twice among his four tackles vs. PHI (12/29). Forced a fumble on a third quarter sack of Foles.

2012 (COWBOYS)

Started all 16 games for the first time in his career and finished fifth on the squad with a career-high 77 tackles. Was third with 4.0 sacks and 25 pressures and fourth with a career-high tying three tackles for losses... Had four tackles, one sack and two pressures in the opening win at NYG (9/5)... Finished the game at SEA (9/16) with seven tackles... Added five tackles and a pair of pressures in the home-opening win over TB (9/23)... Had five tackles against CHI (10/1), three with two pressures and a half sack at CAR (10/21) and five with two pressures against NYG (10/28)... Posted three tackles, one for a loss and led the team with a season-best three pressures at ATL (11/4)... Was in on two tackles, had three pressures and recovered a fumble in the end zone for a touchdown in the win at PHI (11/11)... Had a careerbest eight tackles, one pressure and a half sack split with Ware against CLE (11/18)... Added a sack, one pressure and six tackles on Thanksgiving Day against WAS (11/22)... Posted four tackles, two pressures and a sack in the come-from-behind win at CIN (12/9)... Had five tackles, a pass breakup and a pressure in the overtime win against PIT (12/16) before adding seven tackles, two for losses, three pressures and a breakup against NO (12/23)... Tied his career-high with eight tackles with one pressure in the season finale at WAS (12/30).

2011 (COWBOYS)

Started 10 of the 13 games he played and notched 36 tackles with three for losses while setting a career best with 4.5 sacks and intercepting his first career pass... His 4.5 sacks were third on the team... Started in place of Marcus Spears in the season opener at NYJ (9/11) and recorded four tackles, one tackle for a loss and one pressure... Started once again in the overtime win at SF (9/18) and had four tackles, one pressure and a pair of sacks - his first multi-sack game... Had one tackle in the home-opening win over WAS (9/26) before a calf injury sidelined him in the second quarter... Returned to the field at PHI (10/30) and had four tackles... In the win over SEA (11/6), intercepted his first career pass while adding a tackle, one tackle for a loss and a pass breakup... In the win over WAS (11/20), had two tackles, a sack, a tackle for a loss and three pressures... Had four tackles, two pressures and a sack at ARI (12/4)... Closed out the season at NYG (1/1/12) with a season-high six tackles, one pressure and a sack he split with Ware.

2010 (COWBOYS)

Played in 13 games with one start, totaling 17 tackles, a sack and two quarterback pressures while missing three games due to injury (groin)... Logged a season-high four tackles at WAS (9/12) in the season opener... Made his first career start at HOU (9/26) as the team opened in its nickel package, but did not record any statistics... Suffered a groin injury against NYG (10/25) in the second quarter and did not return... Missed the next three games against JAX (10/31), at GB (11/7) and at NYG (11/14) due to the injury... Returned to action against DET (11/21) and tied his season-best with four tackles along with one pressure, a sack and a fumble recovery.

2009 (COWBOYS)

In 16 games played, totaled 29 tackles, one sack, a career-high 27 quarter-

back pressures - fifth on the team - and a pass breakup... Opened the season at TB (9/13) with two tackles, one pass breakup and tied for the team lead with three quarterback pressures... Recorded two tackles and recovered a fumble against CAR (9/28)... Played in his 50th career game at DEN (10/4) and notched two tackles... Registered season-highs in tackles (four) and quarterback pressures (four) against OAK (11/26)... Notched his lone sack of the season against PHI (1/3).

2008 (COWBOYS)

Registered career-highs in tackles (36) along with 15 quarterback pressures, one sack, a tackle for loss and a pass breakup while playing in all 16 contests... Posted a season-high five tackles at STL (10/19)... Recorded his lone sack of the season at PIT (12/7) and notched a season-high tying five tackles.

2007 (COWBOYS)

Played in all 16 games in the defensive line rotation recording 35 tackles, 2.0 sacks, three tackles for a loss, nine quarterback pressures and one forced fumble... Recorded his first sack of the season at BUF (10/8) along with three tackles, two pressures and a tackle for loss... Had his first career fumble recovery which he returned 27 yards for a touchdown following a Greg Ellis sack and forced a fumble of Tom Brady against NE (10/14). Also added one tackle for loss... Forced a fumble that was recovered by Bradie James that led to a field goal against MIN (10/21). Also had two tackles... Recorded a season-high and career-best seven tackles and one sack at WAS (12/30).

2006 (COWBOYS)

Played in 14 games as a rookie, missing two with an ankle sprain, and recorded 13 tackles, 2.5 sacks, one tackle for a loss and seven quarterback pressures... In his NFL debut at JAX (9/10), played mainly on third downs on the defensive line... Recorded his first defensive statistic against WAS (9/17), splitting a sack with Ellis on the final play of the game and added two quarterback pressures... Suffered a sprained ankle in the first half against HOU (10/15) causing him to miss the next two games... Recorded two quarterback pressures against IND (11/19) and helped limit the Colts to a season low 14 points... Had his first solo sack - a 10-yard takedown of Bruce Gradkowski - and two tackles against TB (11/23)... Posted a second quarter sack of Michael Vick on third down and added two tackles at ATL (12/16)... Against PHI (12/25) had a season-high three tackles... In his post-season debut at SEA (1/6) recorded one quarterback pressure.

COLLEGE

Finished his career at Grambling with 111 tackles, 31.5 tackles for a loss, and 18.5 sacks... Also had three passes defensed, 14 quarterback pressures and three blocked kicks... Recorded 65 tackles, including a season-high eight stops in three different games during his senior year... Played his first full season at defensive end as a junior and finished the year with 33 tackles, 10 tackles for a loss and 5.0 sacks... Also blocked two kicks and broke up one pass... As a sophomore, started at tight end and caught one pass for 14 yards and a two-point conversion before moving to defensive end midway through the year... Finished the season with 13 tackles, 3.0 sacks and one pass breakup... Granted a medical redshirt after rupturing his right anterior cruciate ligament in 2002... Was ineligible as a true freshman because of NCAA academic requirements.

PERSONAL

Attended Jena (La.) H.S., where he lettered in football and basketball... As a senior, helped his team go 10-3 and earned all-state honors after catching 28 passes for 1,028 yards as a tight end... Majored in physical education at Grambling and hopes to become a head football coach... He and his wife, Natasha, have two sons, DiCarlos and Jason, Jr., and a daughter, Tamia.

YEAR-BY-YEAR STATS

DEFE	NSE								
Year	Team	G	GS	Tack	Solo	Sack	PD	FF	FR
2006	Dal	14	0	15	11	2.5	0	0	0
2007	Dal	16	0	27	22	2	0	1	1
2008	Dal	16	0	17	11	1	0	0	0
2009	Dal	16	0	13	9	1	1	0	1
2010	Dal	13	1	13	9	1	0	0	1
2011	Dal	13	10	28	20	4.5	2	1	0
2012	Dal	16	16	51	27	4	1	0	1
2013	Dal	15	15	41	34	11	3	2	0
Caree	r	119	42	205	143	27	7	4	4

*Tackle stats according to STATS, LLC

POSTSEASON

Year	Team	G	GS	Tack	Solo	Sack	PD	FF	FR
2006	Dal	1	0	0	0	0	0	0	0
2007	Dal	1	0	2	1	0	0	0	0
2009	Dal	2	0	0	0	0	0	0	0
Career		4	0	2	1	0	0	0	0

ADDITIONAL

Interceptions: 1 in 2011

FR Touchdowns: 1 in 2007, 1 in 2012

CAREER HIGHS

SINGLE-GAME

Total Tackles:7, twice, last time vs. Washington (12/30/12)Solo Tackles:6, twice, last time vs. Kansas City (09/15/13)Sacks:2, four times, last vs. Philadelphia (12/29/13)Passes Defensed:2, at San Diego (09/29/13)

Interceptions: 1, vs. Seattle (11/06/11)

Forced Fumbles: 1 four times last vs. Philadelphia (12/29/13)

Forced Fumbles: 1, four times, last vs. Philadelphia (12/29/13) **Fumble Recoveries:** 1, four times, last vs. Philadelphia (11/11/12)

SINGLE-SEASON

 Total Tackles:
 51 (2012)


 Solo Tackles:
 34 (2013)

 Sacks:
 11 (2013)

 Passes Defensed:
 3 (2013)

 Forced Fumbles:
 2 (2013)

 Fumble Recoveries:
 1 (Four times)



ADAM HAYWARD

LINEBACKER 6-1 | 240 DOB: 6/23/84



8TH NFL SEASON
PORTLAND STATE
MARINA H.S. (WESTMINSTER, CALIF.)

HONOR ROLL

2010 Buccaneers Walter Payton Man of the Year Buccaneers Special Teams Captain (2011-13)

MILESTONES

NFL debut: 9/9/07 (at SEA)... First NFL start: 12/13/09 (vs. NYJ)... First sack: 11/21/10 (at SF, Troy Smith)... First FR: 11/21/10 (at SF, Joshua Morgan)... First TD: 11/11/12 (vs. SD, blocked punt return)

TRANSACTIONS

Selected by the Tampa Bay Buccaneers in the sixth round (182nd overall) of the 2007 NFL Draft... Re-signed with the Buccaneers on August 1, 2011... Signed with the Washington Redskins as an unrestricted free agent on March 12, 2014.

PRO

Veteran special teams standout who agreed to terms with the Redskins on the first day of free agency in 2014... Enters the 2014 season having previously appeared in 107 games with 13 starts with Tampa Bay from 2007-13... Served as the Buccaneers' special teams captain for three years from 2011-13... Led Buccaneers in special teams tackles in five of the last six seasons in Tampa Bay... Established a single-season career highs in special teams tackles in each of his first four seasons.

YEAR-BY-YEAR

2013 (BUCCANEERS)

Elected special teams captain for a third consecutive season... Played in all 16 games for the fourth straight season, including two starts, and finished with 15 tackles on defense, including one for loss... Credited with a teamleading 11 tackles on special teams... Recorded two tackles, including one for loss, vs. PHI (10/13)... Registered one tackle on defense and two on special teams at SEA (11/3)... Recorded one special teams tackle in his 100th career game, vs. MIA (11/11)... Posted four tackles on defense and one on special teams vs. ATL (11/17)... Recorded first start of the season at DET (11/24), recording three tackles and a pass defensed... Notched one tackle on defense and one on special teams vs. BUF (12/15)... Registered one tackle on defense and two on special teams vs. SF (12/15)... Posted one tackle on defense and one tackle on special teams at STL (12/22)... Started and tallied one tackle on defense and one on special teams at NO (12/29).

2012 (BUCCANEERS)

Served as the Buccaneers' special teams captain for second straight season... Played in all 16 games, making five starts and recording 15 tackles and two passes defensed... Recovered a blocked punt and returned it 29 yards for a touchdown in win vs. SD (11/11). Added two tackles on defense and one on special teams... Started at linebacker, making two tackles on defense and two on special teams in win at CAR (11/18)... Started at linebacker and posted season-high five tackles, including one for loss vs. ATL (11/25)... Posted four tackles, including one for loss, at NO (12/16)... Started vs. STL (12/23) and recorded two tackles and a pass defensed... Started in win at

STL (12/30) and notched one tackle on defense and three on special teams.

2011 (BUCCANEERS)

Named as the Buccaneers' special teams captain... Appeared in all 16 games, starting two... Made 24 tackles (21 solo) on defense... Made first start of the season at NO (11/6)... Started vs. HOU (11/13) and posted a career-high eight tackles (seven solo) on defense.

2010 (BUCCANEERS)

Played in all 16 games with three starts... Posted a career-high 20 special teams tackles... Compiled 18 defensive tackles (13 solo), two passes defensed and one sack... Started in Week 11 at SF (11/21) and made two solo tackles. Also recorded the first sack of his career by dropping Troy Smith for a three-yard loss and notched his first fumble recovery of his career on the team's first defensive possession... Recovered a fumble on the opening kick of the second half at WAS (12/12).

2009 (BUCCANEERS)

Appeared in 15 games and made his first NFL start in Week 14 vs. NYJ (12/13)... Ranked third on the team with 15 special teams tackles... Made 13 tackles (10 solo) on defense.

2008 (BUCCANEERS)

Played in all 16 games in his second NFL season... Tied for fourth on the team with 12 special teams tackles.

2007 (BUCCANEERS)

Appeared in 12 games as a rookie... Made his NFL debut at SEA (9/9).

COLLEGE

Played in 22 games with 11 starts for Portland State (2005-06), earning All-American and unanimous All-Big Sky Conference honors for his performance at strongside linebacker... Totaled 123 tackles, 11.0 sacks, 19.0 tackles for loss and seven passes defensed while forcing four fumbles and recovering another with the Vikings... As a senior, was named the league's Defensive Player of the Year... Spent three years at Colorado State (2002-04) before transferring to Portland State... Majored in business administration.

PERSONAL

Attended Marina H.S. in Westminster, Calif... Earned all-region honors from PrepStar and was a two-time all-league choice... Posted 90 tackles, including 10 stops for losses, 6.0 sacks, five forced fumbles, three fumble recoveries and two interceptions as a senior... Has traveled to Bahrain, Italy, South Korea, the Persian Gulf, and Spain to greet and visit with U.S. troops stationed overseas... Married to the former Angela Rumore. The couple has one daughter, Jaslyn Faye... Born Adam Hayward on June 23, 1984 in Long Beach, Calif.

(13/11)

COMMUNITY

Was extremely active in the community in his seven years in Tampa... Named the Buccaneers' 2010 Man of the Year for his leadership on and off the field and efforts to make a difference in the community... Sponsored the "Hayward's Huddle for Hope" Front Row Fans section to provide a special gameday experience at Raymond James Stadium for local charities... In October 2012, served dinner to breast cancer patients and families staying at the American Cancer Society's Hope Lodge... Hosted pediatric cancer patients at the Buccaneers' "Wall of Hope" celebration in September 2012... In June 2012, visited the Highland Pines Cougars youth football program to lead children through football drills and help present thousands of dollars in new sporting equipment that vandals had stolen from the league... Presented a \$5,000 donation on behalf of the Buccaneers to My Hope Chest, nonprofit organization that assists uninsured women with reconstructive surgery post-mastectomy, in October 2011... Named the 2010 Ambassador for the Florida Suncoast Affiliate of Susan G. Komen for the Cure for filming public service announcements, serving as the Honorary Chair for Komen's Pink Tie Gala in May 2010 and serving as Honorary Chair for Komen's Race for the Cure in October 2010, which raised more than \$1 million for breast cancer research... Presented a \$5,000 donation on behalf of the Buccaneers to Faces of Courage, a nonprofit organization that provides life-enriching experiences to families touched by cancer, in October 2010... Participated in the Buccaneers' second, third, fourth and fifth annual Day of Giving events, surprising 30 needy families with gifts, tickets and a shopping spree in December 2008-11... Distributed 400 Thanksgiving meals to underprivileged families with former teammate Ryan Nece at University Area Community Center in November 2010... Served as a celebrity escort to young women fighting cancer in the Fashion Funds the Cure fashion show to benefit the Pediatric Cancer Foundation in March 2010 and February 2012... Has done mission work in Haiti.

YEA	R-BY-	YEAR	STATS

DEFE	NSE							
Year	Team	G	GS	Tack	Solo	Sack	INT	PD
2007	TB	12	0	6	3	0	0	0
2008	TB	16	0	5	5	0	0	0
2009	TB	15	1	13	10	0	0	0
2010	TB	16	3	18	13	1	0	2
2011	TB	16	2	24	21	0	0	0
2012	TB	16	5	18	13	0	0	2
2013	TB	16	2	15	10	0	0	1
Caree	r	107	13	99	75	1	0	5

^{*}Tackle stats according to STATS, LLC

ADDITIONAL

Fumbles Forced-Recovered: 0-2 in 2010 Touchdowns: 1 in 2012 (blocked punt return)

POSTSEASON

Year	Team	G	GS	Tack	Solo	Sack	PD	FF	FR
2007	TB	1	0	0	0	0	0	0	0
Caree	r	1	0	0	0	0	0	0	0

CAREER HIGHS

SINGLE-GAME	
Total Tackles:	8 , vs. Houston (11/
Solo Tackles	7 vs Houston (11/

Sacks:1, at San Francisco (11/21/10)Passes Defensed:2, five times, last at Detroit (11/24/13)Fumble Recoveries:1, twice, last at Washington (12/12/10)

SINGLE-SEASON

Total Tackles:	24 (2011)
Solo Tackles:	21 (2011)
Sacks:	1 (2010)
Passes Defensed:	2 (2010 and 2012)
Fumble Recoveries:	2 (2010)



ROY HELU, JR.

RUNNING BACK 5-11 | 215 DOB: 12/7/88



4th NFL Season Nebraska San Ramon Valley H.S. (Ft. Danville, Calif.)

HONOR ROLL

PFW/PFWA All-Rookie Team (2011)

MILESTONES

NFL debut: 9/11/11 (vs. NYG)... First rushing TD: 11/27/11 (at SEA, 28 yards)... First 100-yard rushing game: 11/27/11 (at SEA, 108 yards)... First reception: 9/18/11 (vs. ARI, 33 yards from Rex Grossman)... First receiving TD: 1/1/12 (at PHI, 47 yards from Rex Grossman)

TRANSACTIONS

Selected by the Washington Redskins in the fourth round (105th overall) of the 2011 NFL Draft.

PRO

Enters 2014 having played in 34 games, starting five... Rushed 215 times for 916 yards (4.3 avg.) and caught 87 passes for 675 yards (7.8 avg.) in his first three seasons (2011-13)... Holds Redskins record for receptions in a single game (14, vs. SF in 2011)... Has three 100-yard rushing games and one 100-yard receiving game in his five career starts through 2013... Named to the 2011 Pro Football Weekly/Pro Football Writers Association All-Rookie Team.

YEAR-BY-YEAR

2013 (REDSKINS)

Played in all 16 games for Washington as a supplement to starter Alfred Morris... Rushed 62 times for 274 yards with four rushing touchdowns and caught 31 passes for 251 yards... Tied a team record with three rushing touchdowns against the Bears in Week 7... Had one carry for five yards and an 11-yard reception vs. PHI (9/9)... Caught one pass for two yards at GB (9/15)... Caught three passes for 35 yards (11.7 avg.) vs. DET (9/22)... Rushed 13 times for 41 yards (3.2 avg.) and scored his first rushing touchdown of the season at OAK (9/29). Also added two receptions for 43 yards (21.5 avg.)... At DAL (10/13), rushed six times for 42 yards (7.0 avg.) and added four receptions for 35 yards (8.8 avg.)... Vs. CHI (10/20), carried 11 times for 41 yards and tied a Redskins record with three rushing touchdowns... Gained 11 yards on five carries (2.2 avg.) and caught a 14-yard pass at DEN (10/27)... Recorded two carries for 23 yards (11.5 avg.) and caught one pass for six yards vs. SD (11/3)... Rushed twice for eight yards (4.0 avg.) and caught three passes for 23 yards (7.7 avg.) at MIN (11/7)... Rushed three times for 39 yards (13.0 avg.) and caught three passes for 11 yards (3.7 avg.) at PHI (11/17)... Gained 26 yards on seven carries (3.7 avg.) and caught a pass for seven yards vs. SF (11/25)... Rushed four times for six yards (1.5 avg.) and caught four passes for 34 yards (8.5 avg.) vs. NYG (12/1)... Rushed once for five yards and caught one pass for two yards vs. KC (12/8)... Rushed three times for five yards and caught one pass for four yards at ATL (12/15)... Caught two passes for five yards and had one rush for -2 yards vs. DAL (12/22)... Rushed three times for 24 yards (8.0 avg.) and caught two passes for 14 yards (7.0 avg.) at NYG (12/29).

2012 (REDSKINS)

Played in three games before being placed on the Reserve/Injured list with an Achilles injury on Sept. 26... Saw action at running back, rushing twice for two yards (1.0 avg.) and caught three passes for 25 (8.3 avg.) in a season-opening win at NO (9/9)... Caught one pass for no yards in limited action at running back at STL (9/16)... Caught three passes for 28 yards as a reserve running back vs. CIN (9/23).

2011 (REDSKINS)

Appeared in 15 games with five starts as a rookie... Earned Pro Football Weekly/Pro Football Writers Association All-Rookie Team honors after a season in which he ran 151 times for 640 yards (4.2 avg.) and had 49 receptions for 379 yards (7.7 avg.)... Scored two touchdowns on the ground and one through the air... Had one carry for two yards (2.0 avg.) vs. NYG (9/11) in his first career game... Saw action at running back vs. ARI (9/18) and had 10 carries for 74 yards (7.4 avg.), while also catching three passes for 38 yards (12.7 avg.)... At STL (10/2), had eight carries for 35 yards (4.4 avg.)... Vs. PHI (10/16), had two carries for six yards (3.0 avg.), while also recording two receptions for 11 yards (5.5 avg.)... Saw action at running back at BUF (10/30) and recorded three receptions for 20 yards (6.7 avg.)... Earned first career start vs. SF (11/6) and had ten carries for 41 yards (4.1 avg.). Also recorded a franchise-record 14 receptions for 105 yards (7.5 avg.). The 14 receptions were the most by any NFL running back in a single game in 2011... At MIA (11/13), had six carries for 41 yards (6.8 avg.), including his then-longest rush of the season for 21 yards, while also recording three receptions for 13 yards (4.3 avg.)... Vs. DAL (11/20), had eight carries for 35 yards (4.4 avg.) and caught two passes for three yards (1.5 avg.)... Started at SEA (11/27) and carried the ball 23 times for 108 yards (4.7 avg.) and recorded seven receptions for 54 yards (7.7 avg.). Helped spur a comeback win with a 28-yard fourth quarter touchdown run in which he hurdled a defender near the line of scrimmage... Started vs. NYJ (12/4) and carried the ball 23 times for 100 yards (4.3 avg.) and a touchdown. He became the first Redskins rookie since Reggie Brooks in Weeks 10-11 in 1993 to rush for more than 100 yards in consecutive games. He also had four catches for 42 yards (10.5 avg.)... Started vs. NE (12/11) and carried the ball a careerhigh 27 times for a career-high 126 yards (4.7 avg.). He became the first rookie running back in franchise history to post three consecutive games of more than 100 yards rushing. He also had two catches for six yards (3.0 avg.)... Started at NYG (12/18) and carried the ball 23 times for 53 yards (2.3 avg.) and recorded three receptions for 16 yards (5.3 avg.)... Was inactive vs. MIN (12/24)... At PHI (1/1/12), carried the ball four times for five yards (1.3 avg.) and caught two passes for 48 yards (24.0 avg.) and a touchdown. The 47-yard touchdown reception was a career-long and the longest by a rookie running back in team history... Led all NFL rookie running backs with 49 receptions... Finished with 1,019 combined rushing and receiving yards, the first time a Redskins rookie running back had reached 1,000 combined yards since Reggie Brooks in 1993.

COLLEGE

Played in 48 career games, making 28 starts and totaled 578 rushes for 3,404 yards (5.89 avg.) and 28 touchdowns at Nebraska (2007-10)... His 3,404 rushing yards rank 11th in Big 12 Conference history... Became the sixth Husker to rush for over 3,000 yards in his career and finished fourth on the school all-time rushing list... Also caught 54 passes for 501 yards (9.28 avg.)... As a senior, played in 14 games (12 starts) and rushed 188 times for 1,245 yards (6.62 avg.) and 11 touchdowns... Caught five passes for 46 yards... Set a school record rushing for 307 yards vs. Missouri... Earned All-Big 12 Conference second-team honors from The NFL Draft Report, the league's coaches and Fort Worth Star-Telegram... Served as a team captain and was named the squad's Most Valuable Player for the second consecutive season... As a junior was named second-team All-Big 12 Conference by The NFL Draft Report, the league's coaches, the Kansas City Star, Dallas Morning News and Rivals.com... Named Nebraska's Offensive MVP and a member of the Doak Walker Award and Maxwell Award Watch Lists... Started 14 games and ranked fourth in the conference with 220 carries for 1,147 yards (6.58 avg.) and 10 touchdowns... Finished third on the team with 19 receptions for 149 yards (7.84 avg.) and ranked second among the Huskers with 1,296 all-purpose yards... As a sophomore, appeared in 13 games, making two starts and earning All-Big 12 Conference honorable mention... Carried the ball 125 times for 803 yards (6.42 avg.) and seven touchdowns, while also catching 25 passes for 266 yards (10.64 avg.)... Played in seven games as a freshman, totaling 209 yards on 45 carries (4.64 avg.)... Earned Academic All-Big 12 Conference and Big 12 Commissioner's Spring and Fall Academic Honor Roll recognition in 2010.

PERSONAL


Attended San Ramon Valley H.S., where he earned All-East Bay League honors in each of his final two seasons... Totaled 181 rushes for 1,085 yards (5.99 avg.), 11 touchdowns and 20 catches for 280 yards (14.0 avg.) and one touchdown, while guiding his team to a 10-2 record... As a junior, rushed for 1,526 yards and 19 touchdowns on 186 carries (8.2 avg.) and caught 30 passes for 500 yards and four touchdowns... Volunteered at the annual All-Star Survivors Celebration for women battling cancer in 2013 at Redskins Park... In 2011, worked with the Washington Redskins Charitable Foundation to speak to students about the importance of good health and lead kids in fitness activities as part of NFL's PLAY 60 campaign, helping kids get 60 minutes of exercise a day... Was a regular participant in Nebraska's community outreach activities working with numerous FCA activities, as well as volunteering at Elliot Elementary School as part of the Huskers' team hospital visits... Hobbies include playing tennis and bowling and enjoys field games such as bocce ball and board games such as Settlers of Catan... Is an avid soccer fan, particularly of Tottenham Hotspur of the English Premier League... Married his best friend, Danielle, in 2011.

	YEAR-BY-YEAR STATS							
RUSHING								
Year Team	GP	GS	Att	Yds	Avg	Lg	TD	
2011 Was	15	5	151	640	4.2	28t	2	
2012 Was	3	0	2	2	1	1	0	
2013 Was	16	0	62	274	4.4	24	4	
Career	34	5	215	916	4.3	28t	6	
RECEIVING								
Year Team	GP	GS	No	Yds	Avg	Lg	TD	
2011 Was	15	5	49	379	7.7	47t	1	
2012 Was	3	0	7	45	6.4	21	0	
2013 Was	16	0	31	251	8.1	28	0	
Career	34	5	87	675	7.8	47t	1	
ADDITIONA	L							
Fumbles-Lost	2-2 in 2011							

CAREER HIGHS

SINGLE-GAME
Carries:
Rushing Yards:
Long (Rushing):
Rushing Touchdowns:
Receptions:
Receiving Yards:
Long (Receiving):
Receiving Touchdowns:
8

27, vs. New England (12/11/11) 126, vs. New England (12/11/11) 28t, at Seattle (11/27/11) 3, vs. Chicago (10/20/13) 14, vs. San Francisco (11/06/11) 105, vs. San Francisco (11/06/11) 47t, at Philadelphia (01/01/12) 1, at Philadelphia (01/01/12)



DUKE IHENACHO

SAFETY
6-1 | 207
DOB: 6/16/89



3rd NFL Season San Jose State Serra H.S. (Gardena, Calif.)

MILESTONES

NFL debut: 9/30/12 (vs. OAK)... First NFL start: 9/5/13 (vs. BAL)... First FF: 10/13/13 (vs. JAX, Justin Forsett)... First FR: 10/6/13 (at DAL, Dez Bryant)... First Super Bowl start: 2/2/14 (Super Bowl XLVIII vs. Seattle)

TRANSACTIONS

Originally signed by the Denver Broncos as a college free agent on May 3, 2012... Waived by the Broncos on August 31, 2013... Signed to the Broncos' practice squad on September 1, 2012... Signed to the Broncos' active roster on September 29, 2012... Waived by the Broncos on October 11, 2012... Signed to the Broncos' practice squad on October 13, 2012... Signed to the Broncos' active roster on October 30, 2012... Waived by the Broncos on November 13, 2012... Signed to the Broncos' practice squad on November 15, 2012... Signed futures contract with the Broncos on January 15, 2013... Re-signed with the Broncos on April 21, 2014... Waived by the Broncos on August 30, 2014... Claimed off waivers by the Washington Redskins on August 31, 2014.

PRO

Joined the Redskins via waiver claim after final cuts prior to the 2014 season... Spent the first two years of his career with the Denver Broncos, appearing in 17 regular season games with 14 starts and amassing 72 tackles (55 solo), six passes defensed, three forced fumbles and two fumbles recovered in his time there... Started all three postseason games for the Broncos following the 2013 season, including a start in Super Bowl XLVIII.

YEAR-BY-YEAR

2013 (BRONCOS)

Started 14 of the 15 regular season games in which he played, ranking third on the team and second among defensive backs with 72 tackles. while adding six pass breakups... Tied for the team lead with three forced fumbles and recovered a team-best two fumbles... Started all three postseason games and finished with 15 tackles... Made his first career start and led the team with 12 tackles (11 solo), including one for a loss and added his first three career pass breakups vs. BAL (9/5)... Recovered his first career fumble and broke up a pair of passes at DAL (10/6)... Ranked second on the team with five tackles in Denver's AFC Championship Game vs. NE (1/19)...

2012 (BRONCOS)

Spent four weeks on the Broncos' active roster as a rookie, seeing action in two games and recording one special teams tackle... Saw action vs. OAK (9/30) and at CIN (11/4)... Spent the remainder of the 2012 campaign on the club's practice squad.

COLLEGE

Played collegiately at San Jose State from 2007-11, totaling 268 tackles (142 solo), seven interceptions, 23 passes defensed, three forced fumbles and four fumble recoveries in his 47 games... Scored three defensive touchdowns, two off interceptions and one resulting from a fumble recovery... Became the first Spartan to earn first-team All-Western Athletic Conference honors three times... Recorded 73 tackles his senior year to rank third

on the team... Named to the preseason Jim Thorpe Award Watch List in 2009 and went on to return an interception for a touchdown in back-to-back games as one of only two players in the country to accomplish that feat... Tallied the Spartans' only blocked punt as a freshman as the youngest player on the squad.

PERSONAL

Attended Serra H.S. in Gardena, Calif., where he played just two seasons of prep football... Made 73 tackles on defense along with 17 receptions for 335 yards (19.7 avg.) and a touchdown on offense as a senior... Majored in business marketing at San Jose State... His older brother, Carl, played at San Diego State from 2007-09, and appeared in three games for the Oakland Raiders in 2012... Last name is pronounced EE-ah-NAH-cho... Born on June 16, 1989, in Torrance, Calif.

YEAR-BY-YEAR STATS

I	DEFE	NSE							
I	Year	Team	G	GS	Tack	Solo	Sack	INT	PD
I	2012	Den	2	0	0	0	0	0	0
I	2013	Den	15	14	72	55	0	0	6
I	Caree	r	17	14	72	55	0	0	6

*Tackle stats according to STATS, LLC

ADDITIONAL

Fumbles Forced-Recovered: 3-2 in 2013

POSTSEASON

SINGLE-GAME

Passes Defensed:

Forced Fumbles:

Fumble Recoveries:

Total Tackles:

2013: 3 G (3 GS), 15 tackles (10 solo)

CAREER HIGHS


12, vs. Baltimore (09/05/13)

6 (2013)

3 (2013)

2 (2013)

Solo Tackles:	11, vs. Baltimore (09/05/13)
Passes Defensed:	2, at Dallas (10/06/13)
Forced Fumbles:	1, three times, last at New England (11/24/13)
Fumble Recoveries:	1, twice, last at Indianapolis (10/20/13)
SINGLE-SEASON	
Total Tackles:	72 (2013)
Solo Tackles:	55 (2013)



DESEAN JACKSON

WIDE RECEIVER 5-10 | 178 DOB: 12/1/86



7th NFL Season California Long Beach (Calif.) Polytechnic H.S.

HONOR ROLL

Three-time Pro Bowler (2009, 2010, 2013 seasons) The Sporting News All-Pro First Team (2009) Associated Press All-Pro Second Team (2009)

MILESTONES

NFL debut: 9/7/08 (vs. STL)... First NFL start: 9/7/08 (vs. STL)... First reception: 9/7/08 (vs. STL, 47 yards from Donovan McNabb)... First receiving TD: 9/28/08 (at CHI, 22 yards from Donovan McNabb)... First multireceiving TD game: 10/13/13 (at TB, 2)... First 100-yard receiving game: 19/7/08 (vs. STL, 106 yards)... First 150-yard receiving game: 12/13/09 (at NYG, 178 yards)... First 200-yard receiving game: 12/12/10 (at DAL, 210 yards)... First rushing attempt: 9/21/08 (vs. PIT, one yard)... First rushing touchdown: 11/9/08 (vs. NYG, nine yards)... First punt return: 9/7/08 (eight yards)... First punt return touchdown: 10/5/08 (68 yards)... First kick return: 9/21/08 (vs. PIT, 12 yards)

TRANSACTIONS

Selected by the Philadelphia Eagles in the second round (49th overall) of the 2008 NFL Draft... Designated Eagles' franchise player on March 1, 2012... Re-signed with the Eagles on March 14, 2012... Released by the Eagles on March 28, 2014... Signed with the Washington Redskins on April 2, 2014.

PRO

Driven competitor who is one of the league's most explosive playmakers... Three-time Pro Bowler in 2009, 2010 and 2013 and became the first player in NFL history to earn a Pro Bowl berth at two positions in 2009... Joined the Redskins as a free agent in the 2014 offseason after having previously appeared in 87 regular season games with 86 starts... In his first six seasons with Philadephia, amassed 356 receptions for 6,117 yards (17.2 avg.) with 32 receiving touchdowns and 57 rushing attempts for 373 yards (6.5 avg.) and three rushing touchdowns. Also returned 131 punts for 1,294 yards (9.9 avg.) with four touchdowns and has added 29 yards on four kick returns in that span... Became one of only two players in NFL history to have recorded a rushing touchdown, receiving touchdown and punt return touchdown in each of his first three seasons, joining Dick Todd, who accomplished the feat with the Redskins from 1939-41... Scored 17 total touchdowns covering 50 yards or more, the most in the NFL, since entering the league in 2008.

YEAR-BY-YEAR

2013 (EAGLES)

Earned Pro Bowl honors for the third time in his career after logging career highs in receptions (82), yards (1,332), touchdowns (9) and 100-yard games (five). Played in all 16 games, starting all 16 for the first time in his career... Ranked ninth in the NFL in both yardage and yards per catch (16.2)... Marked his third 1,000-yard season... His 82 catches were fourth-most in team history... Grabbed seven passes for 104 yards, including a 25-yard TD pass from Vick at WAS (9/9)... Snagged nine passes vs. SD (9/15) for 193 yards and a touchdown, tying Tommy McDonald (five) for the most 150+ yard receiving games in team history... Earned NFC Offensive Player of the Week honors with a seven-catch, 132-yard and one-touchdown per-

formance at NYG (10/6)... Posted a career-high two TD receptions at TB (10/13), both from Nick Foles... Led team with 150 yards on five catches at OAK (11/3), including a 46-yard touchdown from Foles and a 59-yard grab to set up another touchdown... Grabbed a 55-yard touchdown pass from Foles at GB (11/10) after the ball deflected off the hands of two Packers defensive backs... Recorded a 19-yard touchdown reception from Foles vs. DET (12/8)... Recorded a career-high 10 catches for 195 yards and a touchdown at MIN (12/15).

2012 (EAGLES)

Played in 11 games, starting all 11... Caught 45 passes for 700 yards with two touchdowns... Recorded seven receptions for 114 yards, including a 49-yarder vs. BAL (9/16)... Hauled in six passes for 99 yds. vs. NYG (9/30), including a 19-yard touchdown... Snared a 77-yard touchdown pass from Michael Vick at NO (11/5) as part of a 100-yard night.

2011 (EAGLES)

Played in 15 games, starting all 15... Led the Eagles with 961 receiving yards and teamed with Jeremy Maclin and Brent Celek to become the first trio of Eagles to each post 800+ yards in team history... Posted 102 receiving yards on six catches at STL (9/11), including a six-yard touchdown from Vick... Racked up a season-high 171 yards on six catches vs. SF (10/2), including grabs of 61 and 45 yards from Vick... At NYG (11/20), set up a FG with a 32-yard catch from Vince Young, set up a touchdown with a 51-yard punt return, and set up the game-winning touchdown with a 10-yard catch and run from Young on 3rd-and-4... Hauled in a 34-yard touchdown pass from Vick at MIA (12/11)... 62-yard touchdown from Michael Vick vs. WAS (1/1) was his longest of the season, as he totaled four catches for 86 yards in the game.

2010 (EAGLES)

Started all 14 games in which he appeared... Led the Eagles with 1,056 receiving yards and led the NFL with a 22.5 yards per catch average... Grabbed a 45-yard touchdown pass from Vick at DET (9/19) as part of a 135-yard receiving day. Also caught a 53-yard bomb from Vick to set up another touchdown... Racked up 153 receiving yards (five catches) at JAX (9/26), including a 61-yard catch and run for a touchdown from Vick... Scored on a 31-yard rush and a 34-yard reception in the first quarter vs. ATL (10/17). Became the first WR to post a rushing and receiving touchdown in each of his first three NFL seasons since Jerry Rice (1985-87)... Piled up 109 receiving yards (seven catches) vs. IND (11/7), including a nine-yard touchdown and a 58-yard grab from Vick... Snagged an 88-yard touchdown from Vick on first play at WAS (11/15), the longest opening play from scrimmage in team history... Broke a fourth quarter tie in consecutive games at DAL (12/12) and at NYG (12/19).

2009 (EAGLES)

Played in 15 games, starting all 15... Averaged 52.8 yards per score in 2009, the highest in NFL history among players with at least 10 touchdowns in a season, breaking a record set by Chicago's Harlon Hill (50.6 in 1956)... Led the NFL with a 15.2 punt return average, the fourth-highest single-season average in team history. Also returned two punts for touchdowns, tying Brian Westbrook for the most by an Eagle in a season... His 18.6 yards per catch average finished second in the NFL among players with 30+ receptions... Posted a then-career high in receiving yards (1,156), fourth-most in the NFC... His nine touchdowns and 1,156 receiving yards were the highest

totals by an Eagle since Terrell Owens' 14 touchdowns and 1,200 yards in 2004... Garnered five NFC honors in the regular season: NFC Special Teams POW at CAR (9/13) and at NYG (12/13), NFC Offensive POW at WAS (10/26) and NFC Special Teams POM in September and December... Had five 100-yard games in 2009... Garnered NFC Special Teams POM honors in December with a 14.4-yard punt return average and a 72-yard punt return for a touchdown at NYG (12/13)... Notched NFC Special Teams POM honors in Sept. with a 22.2 punt return average and an 85-yard punt return for a touchdown vs. CAR (9/13)... Earned NFC Special Teams POW honors at NYG (12/13) when he had a 72-yard punt return for a touchdown, his second of the season and the third of his career to set a new team record. Also had a 60-yard touchdown reception and posted a career-high 178 yards... Earned NFC Offensive POW honors at WAS (10/26) with a careerlong 67-yard rushing touchdown on the game's opening drive. Also caught a 57-yard touchdown pass from Donovan McNabb, becoming the second player in team history to have a rushing and receiving touchdown of 50+ yards in the same game (Bosh Pritchard vs. WAS on 10/23/49)... Earned NFC Special Teams POW honors for his performance at CAR (9/13) when he broke an 85-yard punt return for a touchdown, the second of his career and the second-longest in team history (Vai Sikahema, 87 yards on 11/22/92 at NYG). His 106 punt return yards that day was the 3rd-highest total in franchise history behind Vai Sikahema (111) and Reno Mahe (108)

2008 (EAGLES)

Played in all 16 games, starting 15... Led the team and finished second among all NFL rookie receivers in receptions (62) and receiving yards (912) in 2008... Scored touchdowns via rushing, receiving and punt return in 2008, becoming the 12th player in Eagles history to achieve that feat and the first since RB Brian Westbrook in 2003... Started in his NFL debut vs. STL (9/7) and recorded six catches for 106 yards - the second-highest total in team history for a rookie... Eclipsed the 100-yard receiving mark in each of his first two games (9/7 vs. STL., 9/15 at DAL), making him only the second player in NFL history to start a career with two consecutive 100-yard games (Eagles WR Don Looney, 1940)... Snagged his first-career touchdown, a 22-yarder from Donovan McNabb, to go along with five receptions for 71 yards at CHI (9/28)... Scored his first-career punt return touchdown on a 68-yard return in the first quarter vs. WAS (10/5)... Scored his firstcareer rushing touchdown on a nine-yard direct snap vs. NYG (11/9)... Recorded a 21.8-yard average on five punt returns, including returns of 62 and 30 yards in a playoff win in the NFC Wild Card Round at MIN (1/4). His 109 punt return yards were the most ever in an Eagles postseason game and his 62-yard return was the second-longest in Eagles postseason history... Scored his first-career postseason touchdown on a 62-yard pass from Donovan McNabb in the NFC Championship game at ARI (1/18).

COLLEGE

Played collegiately at California from 2005-07, appearing in 36 games with 34 starts... Recorded 162 career receptions for 2,423 yards (15.0 avg.) with 22 receiving touchdowns and added 24 rushing attempts for 199 yards (8.3 avg.) and one rushing touchdown. Also returned 38 career punts for 633 yards (16.7 avg.) with six touchdowns... As a junior in 2007, caught 65 passes for 762 yards (11.7 avg) and six touchdowns en route to first-team AFCA All-American honors. Added All-Pac-10 Conference second-team honors as a receiver and punt returner, gaining 132 yards and a TD on 11 carries (12.0 avg) and returning 12 punts for 129 yards (10.8 avg)... Captured the inaugural Randy Moss Award as the top return man in the nation and earned consensus All-American honors as a returner in 2006, leading the NCAA with an 18.2-yard average and school and league season-records with four touchdowns on 25 punt returns for a school-record 455 yards... Was named first-team All-Pac 10 Conference as a receiver and punt returner after starting all 13 games at receiver, hauling in 59 passes for a careerhigh 1,060 yards (18.0 avg) and nine touchdowns... As a true freshman in 2005, started 10 of 11 games at receiver, finishing with 38 catches for 601 yards (15.8 avg) and seven TDs.

PERSONAL

Attended Long Beach (Calif.) Polytechnic H.S, where he received the 2004 Glenn Davis Award from the Los Angeles Times as Southern California's Player of the Year... Registered 60 receptions for 1,075 yards and scored 15 total touchdowns as a senior in leading his team to a CIF Southern Section championship. Also played emergency defensive back in section title game against Los Alamitos H.S. and recorded two interceptions, including one he returned 68 yards for a touchdown... Earned U.S. Army All-American Bowl Most Valuable Player honors in San Antonio after he caught seven passes for 141 yards and passed for a 45-yard touchdown... Created The DeSean Jackson Foundation for Pancreatic Cancer in honor of his father, Bill, who passed away from pancreatic cancer in 2009. The foundation raises money and awareness and also works to improve the quality of life for patients and their immediate family members... In 2011, when then-13-year-old Nadin Khoury made a brave appearance on "The View" to tell his story of being beaten by six older students to a national TV audience, Jackson made it a point to visit him on set and lift his spirits. Jackson regularly speaks with Nadin and took him to the ESPYs as a special guest... Graced the cover of EA Sports NCAA Football 2009... In 2011, took part in a Nike and Foot Locker TV ad along with NBA stars Amar'e Stoudemire and Chris Bosh. Also appeared with Ray Lewis, Shawne Merriman and Tony Gonzalez on a Funny or Die web show entitled "Field of Dreams2: NFL Lockout with Taylor Lautner"... In 2010, was joined by Dwight Howard, Chris Johnson, Tyson Gay, Maurice Greene and Shaquille O'Neal in a relay race on an episode of ABC's "Shaq Vs."... Majored in social welfare... Is the founder and CEO of Jaccpot Records and has five artists in that record label company as of the 2014 offseason... Has four older brothers who all played football in college — Byron (San Jose St.), Derrick (Idaho St.), Travis (Utah St.) and Jay (Santa Monica Junior College). Also has an older sister, Adreea... Born on Dec. 1, 1986.

DIALING LONG DISTANCE

No NFL player has more total touchdowns covering 50+ yards than DeSean Jackson since 2008:

Player	2014 Team	50+ Yard TD
1. DESEAN JACKSON	WAS	17
2. Chris Johnson	NYJ	14
3. Calvin Johnson	DET	12
T4. Adrian Peterson	MIN	10
T4. Mike Wallace	MIA	10

YARDS PER RECEPTION

DeSean Jackson's 17.2 yards per reception since entering the NFL in 2008 are second-most among players with at least 300 catches:

Player	2014 Team	Avg.
1. Vincent Jackson	TB	17.7
2. DESEAN JACKSON	WAS	17.2
3. Calvin Johnson	DET	16.4
4. Mike Wallace	MIA	16.1
5. Steve Smith	BAL	15.5

YEAR-BY-YEAR STATS								
RECE	IVING							
Year	Team	GP	GS :	No '	Yds	Avg	Lg	TD
2008	Phi	16	15	62	912	14.7	60	2
2009	Phi	15	15	62	1156	18.6	71t	9
2010	Phi	14	14	47	1056	22.5	91t	6
2011	Phi	15			961	16.6	62t	4
2012	Phi	11	11	45	700	15.6	77t	2
2013	Phi	16	16	82	1332	16.2	61t	9
Career	r	87	86	356	6117	17.2	91t	32
RUSH	ING							
Year	Team	Rush	Yds	Avg	Lg	TI	O	
2008	Phi	17	96	5.6	21	1		
2009	Phi	11	137	12.5	67	t 1		
2010	Phi	16	104	6.5	31	t 1		
2011	Phi	7	41	5.9	18	0		
2012	Phi	3	-7	-2.3	5	0		
2013	Phi	3	2	0.7	8	0		
Career	•	57	373	6.5	67	t 3		
KICK	RETURN							
Year	Team	KR	Yds	Avg	Lg	TI	O	
2008	Phi	1	12	12	12			
2009	Phi	1	0	0	0	0		
2010	Phi	0	0	-	-	0		
	Phi	1	7	7	7	0		
2012	Phi	0	0	-	-	0		
2013	Phi	1	10	10	10	0		
Career	r	4	29	7.3	12	0		
PUNT	RETURN							
Year	Team	PR	Yds	Avg	Lg	TI	D	
2008	Phi	50	440	8.8				
2009	Phi	29	441	15.2	85	t 2		
2010	Phi	20	231	11.6	65	t 1		
2011	Phi	17	114	6.7	51	0		
2012	Phi	1	-3	-3	-3	0		
	Phi	14	71	5.1	32	0		
Caree		131	1294		85			
	TIONAL les-Lost: 4-2 in	2008, 3	-1 in 20	009, 4-	1 in 20	010, 1	-1 in 2	011, 1-

DEEP THREAT

in 2012, 1-0 in 2013

No NFL player has more receptions of 50+ yards than DeSean Jackson since 2008:

Player	2014 Team	50+ Yard Rec
1. DESEAN JACKSON	WAS	22
2. Calvin Johnson	DET	20
3. Mike Wallace	MIA	20
T4. Greg Jennings	MIN	15
T4. Vincent Jackson	ТВ	15

POSTSEAS	ON	YEA	\R-E	3Y-Y	EAR	ST	ATS
POSTSEASON RECI	EIVIN	G					
Year Team	GP	GS	Rec	Yds	Avg	Lg	TD
2008 Phi	3	3	11	207	18.8	62t	
2009 Phi	1	1	3	14	4.7	6	1
2010 Phi	1	1	2	47	23.5	28	0
2013 Phi	1	1	3	53	17.7	40	0
Career	6	6	19	321	16.9	62t	2
POSTSEASON PUN'	Γ RET	URN					
Year Team	PR	Yd	s A	vg I	g Tl	O	
2008 Phi	7	12:	2 17	'.4 6	0		
2009 Phi	2	9	4.5	5 8	0		
2010 Phi	1	14	14	1	4 0		
2013 Phi	1	29	29) 2	9 0		
Career	11	17	4 15	5.8 6	0		
ADDITIONAL POST Fumbles-Lost: 1-1 in		ON					

CAREER HIGHS

2008: 1 rush, 2 yards (2.0 avg.)

SINGLE-GAME	
Receptions:	10, at Minnesota (12/15/13)
Receiving Yards:	210, at Dallas (12/12/10)
Long (Receiving):	91t, at Dallas (12/12/10)
Receiving Touchdowns:	2, at Tampa Bay (10/13/13)
Carries:	3, three times, last vs. Indianapolis (11/07/10)
Rushing Yards:	67, at Washington (10/26/09)
Long (Rushing):	67t, at Washington (10/26/09)
Rushing Touchdowns:	1, three times, last vs. Atlanta (10/17/10)
Punt Returns:	8, vs. St. Louis (9/7/08)
Punt Return Yards:	106, at Carolina (09/13/09)
Long (Punt Return):	85t, at Carolina (09/13/09)
Punt Return Touchdow	ns: 1, four times, last at NY Giants (12/19/10)

SINGLE-SEASON **Receptions:** 82 (2013) **Receiving Yards:** 1,332 (2013) Receiving Touchdowns: 9 (2009 and 2013) **Receiving Average:** 22.5 (2010) Carries: 17 (2008) **Rushing Yards:** 137 (2009) **Rushing Touchdowns:** 1 (2008, 2009, 2010) Rushing Average: 12.5 (2009) **Punt Returns:** 50 (2008) **Punt Return Yards:** 441 (2009)

Punt Return Average:15.2 (2009)Punt Return Touchdowns:2 (2009)



JARVIS JENKINS

DEFENSIVE END 6-4 | 315 DOB: 4/24/88



4th NFL Season Clemson D.W. Daniel H.S. (Clemson, S.C.)

MILESTONES

NFL debut: 9/9/12 (at NO)... First start: 9/23/12 (vs. CIN)... First sack: 11/17/13 (at PHI, half-sack of Nick Foles)... First full sack: 11/25/13 (vs. SF, Colin Kaepernick)... First postseason FR: 1/6/13 (vs. SEA, Marshawn Lynch)

TRANSACTIONS

Selected by the Washington Redskins in the second round (41st overall) of the 2011 NFL Draft.

PRO

Former second-round pick who enters 2014 having previously appeared in 28 games with 19 starts... After missing rookie season with a knee injury sustained in the preseason in 2011, started in place of injured Adam Carriker beginning in Week 3 in 2012... Totaled 47 tackles (23 solo) with two sacks across the 2012-13 seasons.

YEAR-BY-YEAR

2013 (REDSKINS)

Returned from a four-game suspension and appeared in his first game of the season in a reserve role at DAL (10/13)... Contributed on defense vs. CHI (10/20)... Had a solo tackle at DEN (10/27)... Recorded two tackles (one solo) vs. SD (11/3)... Started and registered two tackles (one solo) at MIN (11/7)... Started at PHI (11/17), adding four tackles (three solo) and the first half-sack of his career... Started vs. SF (11/25), recording two tackles including the first full sack of his career... Started and registered two assisted tackles vs. NYG (12/1)... Started and matched a career high with five tackles (four solo) vs. KC (12/8)... Had three assisted tackles and half a sack at ATL (12/15)... Made one solo tackle vs. DAL (12/22)... Started at NYG (12/29).

2012 (REDSKINS)

Played in all 16 regular season games and made 14 starts in place of the injured Adam Carriker... Credited by coaches with 42 tackles (24 solo) and 22 quarterback pressures... Made his NFL debut at NO (9/9) as part of the defensive end rotation in a season-opening win... Played at defensive end at STL (9/16)... Received the first start of his career vs. CIN (9/23)... Started at defensive end and had a tackle at TB (9/30)... Started and had a career-high four tackles vs. ATL (10/7)... Started and had one tackle and two quarterback hits vs. MIN (10/14)... Started and had three tackles at NYG (10/21)... Started at PIT (10/28) and vs. CAR (11/4)... Started in a win vs. PHI (11/18)... Started and had a quarterback pressure in a Thanksgiving Day win at DAL (11/22)... Started and registered three tackles (one solo) in a win vs. NYG (12/3) on Monday Night Football... Started and had a careerhigh five tackles (three solo) in a win vs. BAL (12/9)... Started and had a tackle assist in a win at CLE (12/16)... Had one tackle — a crucial tackle for loss of RB LeSean McCoy — in a win at PHI (12/23)... Started and made three tackles in a division-clinching win vs. DAL (12/30)... Started his first career playoff game in the NFC Wild Card Round vs. SEA (1/6), registering five assisted tackles and a recovery of Marshawn Lynch's goal line fumble.

2011 (REDSKINS)

Spent the season on Injured Reserve after injuring his knee in the third week of the preseason.

COLLEGE

Played in 49 games, making 38 starts and totaling 166 tackles, 21 tackles for loss, five sacks, 31 quarterback pressures and a school-record four blocked kicks from 2007-10... Started in each of the last 35 games he played in... As a senior, named first-team All-ACC and played in the Senior Bowl... In 12 games (12 starts), totaled 53 tackles, nine tackles for loss, one sack, 16 quarterback pressures and two blocked kicks... Ranked third on the team in tackles for loss... As a junior, led Clemson's interior linemen with 69 tackles... Earned honorable mention All-ACC and Clemson's defensive player of the week in the game at Maryland... Totaled at least three tackles in 13 of the 14 games and finished second on the team with 11 tackles for a loss and one sack... As a sophomore, registered 36 tackles, including three for a loss and two sacks, while starting in 12 of 13 games... His 10 tackles for a loss led the team... As a freshman, appeared in 10 games, finished with eight tackles and registered a sack in his first career game (vs. Florida State).

PERSONAL

Rated as the No. 27 defensive tackle in the nation and member of the Rivals 250 by Rivals.com... Was named an All-American by PrepStar as a senior at D.W. Daniel H.S. (Clemson, S.C.) and the number 10 player in South Carolina by Rivals.com and #12 player by SuperPrep... Had 79 tackles and four blocked kicks as a senior... Was named South Carolina Coaches Association Upperstate AAA Lineman-of-the-Year, Daily Journal/Messenger Player-of-the-Year and AP All-State... A two-time all-region pick in basketball and all-region in the shot put and discus... Led an exercise station at a WRCF Play 60 mini-combine in 2012... Majored in sociology.

YEAR-BY-YEAR STATS **DEFENSE** Year Team Tack Solo Sack FR 2011 Was Injured Reserve Was 2012 0 16 14 25 11 0 0 0 2013 Was 12 5 22 12 2 0 28 19 47 0 Career

*Tackle stats according to STATS, LLC

POSTSEASON

2012 (WAS): 1 G (GS), 5 tackles, 1 FR



AKEEM JORDAN

LINEBACKER 6-1 | 255 DOB: 8/17/85



8th NFL Season James Madison Harrisonburg (Va.) H.S.

MILESTONES

NFL debut: 11/4/07 (vs. DAL)... First NFL start: 12/30/07 (vs. BUF)... First sack: 9/13/09 (vs. CAR, Jake Delhomme)... First INT: 9/13/09 (vs. CAR, Jake Delhomme)... First FF: 10/14/12 (vs. DET, Stefan Logan)... First FR: 10/26/08 (vs. ATL, Adam Jennings)

TRANSACTIONS

Originally signed to the Philadephia Eagles' practice squad as a college free agent on September 4, 2007... Signed to the Eagles' active roster on October 29, 2007... Re-signed with the Eagles on March 22, 2010... Re-signed with the Eagles on July 30, 2011... Signed with the Kansas City Chiefs as an unrestricted free agent on April 15, 2013... Signed with the Washington Redskins as an unrestricted free agent on March 19, 2014.

PRO

Seven-year NFL veteran who joined the Redskins in the 2014 offseason after six seasons with the Eagles from 2007-12 and one season with the Chiefs in 2013... Enters 2014 having compiled 247 tackles (202 solo), seven passes defensed, two interceptions, two forced fumbles, two fumbles recovered and one sack in 98 regular season games with 44 starts from 2007-13.

YEAR-BY-YEAR

2013 (CHIEFS)

Appeared in all 16 regular season games and matched his career high with 10 starts... Posted a career-high 63 total tackles (51 solo) and forced two fumbles... Team posted a 9-1 record in games he started and a 2-4 record in games in which he served as a substitute... Started and forced a Lance Dunbar fumble that was recovered by Eric Berry vs. DAL (9/15)... Started and forced a Ryan Mathews fumble vs. SD (11/24)... Posted a season-high seven tackles (all solo) as a reserve vs. IND (12/22).

2012 (EAGLES)

Played in 14 games with seven starts... Recorded 33 tackles (26 solo) and two forced fumbles... Returned a kickoff for one yard.

2011 (EAGLES)

Saw action in 15 games with seven starts... Posted 26 tackles (20 solo).

2010 (EAGLES)

Played in 16 contests with three starts, recording 15 tackles (13 solo) and one pass defensed... Saw action in one postseason contest.

2009 (EAGLES)

Played in 12 games with 10 starts... Notched 56 tackles (46 solo), one sack, two interceptions and six passes defensed... Registered an interception in each of his first two games of the season, one at CAR (9/13) and one vs. NO (9/20). The interception of Panthers QB Jake Delhomme at Carolina was the first of his career, and he also added his first career sack in the game... Saw action in one postseason contest.

2008 (EAGLES)

Played in all 16 games with six starts... Recorded 45 tackles (38 solo) and had two fumble recoveries... Started all three of the Eagles' postseason games, including the NFC Championship game... Recorded 11 tackles (seven solo).

2007 (EAGLES)

Played in nine games with one start... Registered nine tackles (eight solo).

COLLEGE

Played in 50 games (26 starts) at Division I-AA James Madison... Recorded 299 tackles and 7.5 sacks in his career... Named Atlantic-10 Conference Defensive Player of the Year in 2006 after recording 140 tackles, 17 tackles for a loss, 5.5 sacks, one forced fumble and one fumble recovery his senior year. Finished second in voting for the Buck Buchanan Award voting, given annually to the most outstanding defensive player in Division I-AA (now Division I Football Championship Subdivision)... Left JMU ranked third on the school's all-time interception return yardage list with six interceptions returned for 155 yards... Became the first player from JMU to start in a NFL game since WR Macey Brooks started three games for the Bears in 2000... Majored in sociology.

PERSONAL

Attended Harrisonburg (Va.) H.S., where he earned all-state honors as a linebacker and a running back... Helped his team to a state title his junior year... Named Virginia Group AA player of the year in 2001... Also lettered in basketball and track... Won a championship at both the prep and collegiate levels... Born Akeem Raphael Jordan on Aug. 17, 1985.

CAREER HIGHS

 SINGLE-GAME

 Total Tackles:
 11, vs. Dallas (12/28/08)

 Solo Tackles:
 10, vs. Dallas (12/28/08)

 Sacks:
 1, at Carolina (09/13/09)

 Passes Defensed:
 2, vs, Tampa Bay (10/11/09)

 Forced Fumbles:
 1, four times, last vs. San Diego (11/24/13)

Fumble Recoveries: 1, twice, last vs. Arizona (11/27/08) **Interceptions:** 1, twice, last vs. New Orleans (09/20/09)

SINGLE-SEASON

 SINGLE-SEASON
 63 (2013)

 Total Tackles:
 51 (2013)

 Solo Tackles:
 51 (2009)

 Passes Defensed:
 6 (2009)

 Forced Fumbles:
 2 (2012 and 2013)

 Fumble Recoveries:
 2 (2008)

		YEA	R-E	BY-Y	EA	R ST	ATS	5	
DEFE	NSE								
Year	Team	G	GS	Tack	So	lo S	ack	INT	PD
2007	Phi	9	1	9	8	0		0	0
2008	Phi	16	6	45	38	0		0	0
2009	Phi	12	10	56	46	1		2	6
2010	Phi	16	3	15	13	0		0	1
2011	Phi	15	7	26	20	0		0	0
2012	Phi	14	7	33	26	0		0	0
2013	KC	16	10	63	51	0		0	0
Caree	r	98	44	247	20	2 1		2	7
ADD1 Fumb	e stats acco	C				2-0 ir	ı 2012,	2-0 in	2013
Year	SEASON Team		G	GS	Tools	Cala	Coalr	INT	PD
2008			3	3	11	7	0 0	0	PD 0
2008			1	0	0	0	0	0	0
	Phi		1	0	0	0	0	0	0
	KC		1			_	•	_	•
2013				0	0	0	0	0	0
Caree	r		6	3	11	7	0	0	0



FRANK KEARSE

DEFENSIVE END 6-5 | 310 DOB: 10/28/88



3rd NFL Season Alabama A&M Savannah (Ga.) H.S.

MILESTONES

NFL debut: 10/16/11 (at ATL)... **First NFL start:** 12/11/11 (vs. ATL)... **First sack:** 12/24/11 (vs. TB, half-sack of Josh Freeman)

TRANSACTIONS

Selected by the Miami Dolphins in the seventh round (231st overall) of the 2011 NFL Draft... Waived by the Miami Dolphins on September 4, 2011... Signed to the Dolphins' practice squad on September 6, 2011... Signed to the Carolina Panthers' active roster on September 21, 2011... Waived by the Panthers on October 26, 2012... Signed to the Panthers' practice squad on October 30, 2012... Signed to the Panthers' active roster on November 28, 2012... Waived by the Panthers on September 4, 2013... Signed to the Tennessee Titans' practice squad on November 26, 2013... Signed to the Dallas Cowboys' active roster on December 18, 2013... Waived by the Cowboys on May 12, 2014... Signed by the Washington Redskins on May 17, 2014.

PRO

Enters 2014 having previously appeared in 16 career games with eight starts... Joined Washington as a free agent in the 2014 offseason after having previously spent time with the Dolphins, Panthers, Titans and Cowboys.

YEAR-BY-YEAR

2013 (PANTHERS/TITANS/COWBOYS)

Spent the offseason with the Panthers before being released in early September... Signed to the Titans' practice squad on Nov. 26 and later signed to the Cowboys' active roster on Dec. 18... Appeared in the final two games of the season for Dallas, recording one tackle.

2012 (PANTHERS)

Played in eight games with four starts and was inactive for three games in two stints on Carolina's roster in addition to spending four games on the practice squad... Recorded eight tackles and one sack... Made opening day roster and played in three of the first six games before being waived (10/26) and signed to the Panthers' practice squad (10/30)... Promoted to the active roster on Nov. 28 and started the last four games at nose tackle following a season-ending injury to Ron Edwards... Collected first career solo sack vs. ATL (12/9), dropping quarterback Matt Ryan for an eight-yard loss.

2011 (DOLPHINS/PANTHERS)

Played in six games with four starts at nose tackle for Carolina... Inactive for eight games after being signed as a free agent from Miami's practice squad on Sept. 21... Notched 11 tackles, half a sack and one pass defensed... Started the last four games following season-ending injuries to defensive tackles Sione Fua and Terrell McClain... Made first NFL start vs. ATL (12/11)... Teamed with defensive tackle Jason Shirley to sack Buccaneers quarterback Josh Freeman for a five-yard loss vs. TB (12/24).

COLLEGE

Played in 44 games with 40 starts at Alabama A&M... Finished career with 129 tackles, 32 tackles for loss, six sacks, six quarterback pressures, three forced fumbles, two fumble recoveries, two interceptions and four passes defensed... Started 11 games as a senior in 2010, earning second-team All-Southwestern Athletic Conference honors and ranking second on the Bull-dogs with 57 tackles... Played in the Texas vs. The Nation and HBCU Bowl, two postseason all-star games... Was a second-team All-SWAC selection in 2009 after starting 12 games and producing 33 tackles, 3.5 sacks, three quarterback pressures, one forced fumble and one fumble recovery... Started 11 games in 2008 and collected 30 tackles, one sack, one quarterback pressure, two interceptions and three passes defensed... Played in 10 games with six starts as a freshman in 2007, notching nine tackles, 2.5 tackles for loss, 0.5 sacks, one quarterback pressure and one fumble recovery.


PERSONAI

Attended Savannah (Ga.) H.S... Graduated with a degree in social work from Alabama A&M... Born Oct. 28, 1988.

YEAR-RY-YEAR STATS

ı				M.	ו וע		X 511	113		
	DEFE	NSE								
ı	Year	Team	G	GS	Tack	Solo	Sack	PD	FF	FR
		Car						1	0	0
		Car					1	0	0	0
ı	2013	Dal			1	1	0	0	0	0
ı	Caree	r	16	8	24	16	1.5	1	0	0

*Tackle stats according to STATS, LLC



RYAN KERRIGAN

LINEBACKER 6-4 | 260 DOB: 8/16/88



4th NFL Season Purdue Muncie Central H.S. (Muncie, Ind.)

HONOR ROLL

Pro Bowl selection (2012 season) PFW/PFWA All-Rookie Team (2011)

MILESTONES

NFL debut: 9/11/11 (vs. NYG)... First sack: 9/18/11 (vs. ARI, Kevin Kolb)... First multi-sack game: 11/13/11 (at MIA, 2)... First INT: 9/11/11 (vs. NYG, Eli Manning)... First TD: 9/11/11 (vs. NYG, 9 yard INT return, Eli Manning)... First FF: 9/26/11 (at DAL, Laurent Robinson)... First FR: 11/18/12 (vs. PHI, LeSean McCoy)

TRANSACTIONS

Selected by the Washington Redskins in the first round (16th overall) of the 2011 NFL Draft.

PRO

Enters 2014 having started all 48 regular season games in which he has appeared... Credited by STATS, LLC with 184 tackles (131 solo), 24.5 sacks, two interceptions (both returned for touchdowns), 10 forced fumbles and one fumble recovered through the 2013 season... Named to the Pro Bowl following the 2012 season and to the 2011 PFW/PFWA All-Rookie Team... Was the only NFL player to accumulate 10 sacks and two interception return touchdowns from 2011-12... Scored a touchdown in his NFL debut, intercepting a pass from Eli Manning and returning it nine yards... Set a Redskins' rookie franchise record with four forced fumbles in 2011.

YEAR-BY-YEAR

2013 (REDSKINS)

Started at outside linebacker vs. PHI (9/9) and had a career-high eight tackles (seven solo), one sack and was credited with a forced fumble on a Michael Vick lateral that DeAngelo Hall returned 75 yards for a touchdown... Started at GB (9/15), collecting five tackles (all solo) and matching his career high with two sacks... Started vs. DET (9/22) and posted seven tackles (three solo) and a pass defensed... Started at OAK (9/29), and added four tackles (two solo), including a career-high-matching two sacks and a forced fumble. The multi-sack game was the fourth of his career... Started and registered two solo tackles at DAL (10/13)... Started and posted two tackles (one solo) vs. CHI (10/20)... Started at DEN (10/27), registering two solo tackles, a sack and a forced fumble... Started and added three tackles (two solo) vs. SD (11/3)... Started and contributed four tackles (three solo) and a pass defensed at MIN (11/7)... Started and had two solo tackles at PHI (11/17)... Started and added three tackles (two solo) including two for loss vs. SF (11/25)... Started and recorded four solo tackles vs. NYG (12/1)... Started and had a team-high eight tackles (seven solo), including three for loss, vs. KC (12/8)... Started and registered four tackles (one solo) including a 10-yard sack of Matt Ryan at ATL (12/15)... Started and notched five tackles (two solo), including a sack that brought his season total to a careerhigh-tying 8.5 for the year... Started and made three tackles (one solo) vs. NYG (12/29).

2012 (REDSKINS)

Started all 16 regular season games for the second straight year... Credited by the coaching staff with 62 tackles (32 solo), 25 quarterback pressures and 11 passes defensed... Added a career-high 8.5 sacks and had his second career interception return touchdown... Started at outside linebacker and played every snap in the team's season-opening win at NO (9/9), registering two tackles (both solo), two quarterback hurries and a sack... Started at STL (9/16) and finished with two tackles... Started vs. CIN (9/23), registering a four tackles, three quarterback hits, two passes defensed and a half-sack. Also hit Bengals QB Andy Dalton on the pass interecpted by Rob Jackson for a touchdown... Started at TB (9/30) and registered three tackles, including two tackles for loss, a sack and a pass defensed... Started vs. ATL (10/7) and scored the second touchdown of his career, intercepting a Matt Ryan pass and returning it 28 yards for a touchdown in the second quarter. He became the first Redskin since the 1970 AFL-NFL merger to have an interception return for touchdown in each of his first two NFL seasons... Started and had two tackles vs. MIN (10/14)... Started and had one tackle at NYG (10/21)... Started and registered a sack, a pass defensed and four tackles (all solo) at PIT (10/28)... Started and had one tackle vs, CAR (11/4)... Started in a win vs. PHI (11/18) and had three tackles, one sack, one forced fumble and a fumble recovery. Had his consecutive snaps played streak dating back to his first NFL game end at 1,751 via coaches' decision in the fourth guarter... Started and had four tackles (all solo), one pass defensed and one sack in a Thanksgiving Day win at DAL (11/22)... In a win vs. NYG (12/3) on Monday Night Football, started at outside linebacker and registered four tackles (two solo)... Started and had four solo tackles in a win vs. BAL (12/9)... Started and had three solo tackles and two passes defensed in a win at CLE (12/16)... Started and had five solo tackles, two sacks and a forced fumble in a win at PHI (12/23)... Started and had six tackles (three solo) in a division-clinching win vs. DAL (12/30)... Started and had four tackles in the NFC Wild Card Round vs. SEA (1/6).

2011 (REDSKINS)

Started in all 16 games and played every defensive snap despite not having the luxury of a traditional offseason program... Finished with 70 tackles, nine tackles for loss, 7.5 sacks, and team-highs in forced fumbles (four) and quarterback pressures (42)... Four forced fumbles were a Redskins rookie record... Started at left outside linebacker vs. NYG (9/11) in his first career game and recorded six tackles (one solo) and returned his first career interception nine yards for a touchdown... Started at left outside linebacker vs. ARI (9/18) and finished with three tackles (two solo), his first career sack and two passes defensed... Started at left outside linebacker at DAL (9/26) and recorded four tackles (four solo), one sack and one forced fumble... Was named as the NFL Defensive Rookie of the Month for September... Started at left outside linebacker at STL (10/2) and recorded six tackles (five solo), one sack and a forced fumble... Started at left outside linebacker vs. PHI (10/16) and recorded six tackles (two solo), and one pass defensed... Started at left outside linebacker at CAR (10/23) and recorded three tackles (two solo)... Started at left outside linebacker at BUF (10/30) and recorded five solo tackles... Started at left outside linebacker vs. SF (11/6) and recorded six tackles (four solo) and one sack... Started at left outside linebacker at MIA (11/13) and recorded six tackles (five solo), two sacks and two forced fumbles... Started at left outside linebacker vs. DAL (11/20) and recorded four tackles (one solo), one sack and one pass defensed... Started at left outside linebacker at SEA (11/27) and recorded five tackles (two solo)... Started at left outside linebacker vs. NYI (12/4) and recorded seven tackles (four solo) and one pass defensed... Started at left outside linebacker vs. NE (12/11) and recorded one solo tackle... Started at left outside linebacker at NYG (12/18) and recorded three tackles (two solo) and one sack... Started at left outside linebacker vs. MIN (12/24) and recorded three tackles (two solo)... Started at left outside linebacker at PHI (1/1/12) and recorded two solo tackles.

COLLEGE

Finished career tied for the all-time Football Bowl Subdivision record with 14 fumbles forced (Big Ten record), tied for second all-time at Purdue with 33.5 sacks and fifth in Purdue history in tackles for loss with 57.0... As a senior, was a team co-captain and received team's Most Valuable Player Award for defense... Was the first unanimous All-American at Purdue since 1980 and merely the seventh in school history... Named first team All-America by the American Football Coaches Association, The Walter Camp Football Foundation, the Football Writers Association of America, the Associated Press and The Sporting News... Also earned SI.com first team All-American, Rivals.com first team All-American, Collegefootballnews.com first team All-American, Big Ten Defensive Player of the Year (coaches and media votes), Big Ten Defensive Lineman of the Year (coaches), first team All-Big Ten (coaches and media), Academic All-Big Ten... Was runner up for the Ted Hendricks Award (nation's outstanding defensive end), semifinalist for Chuck Bednarik Award, Rotary Lombardi Award and Ronnie Lott IMPACT Trophy... Led the Football Bowl Subdivision in tackles for loss in the regular season (26.0), tied for second in fumbles forced (5), third in the FBS in sacks (12.5) and led the Big Ten in all three categories... Started all 12 games and totaled 70 tackles (50 solo), 26 tackles for a loss, 12.5 sacks, five forced fumbles and two fumble recoveries... As a junior, received team's Pit Bull Award - Defense (exemplified and sustained tenacity and intense play) for spring practice and was named to Ted Hendricks Award watch list (nation's outstanding defensive end)... Earned second team All-American by Rivals.com, honorable mention All-American by College Football Insiders and SI.com, first team All-Big Ten by media and second team by coaches, second team Academic All-American, Academic All-District V and Academic All-Big Ten... Received team's Most Valuable Player Award for defense... Started all 12 games and led nation with school-record-tying seven forced fumbles (also James Looney, 1979), which are second-most in Big Ten history (Jonal Saint-Dic of Michigan State had eight in 2007)... Topped Big Ten and ranked third nationally with 13.0 sacks... Ranked fourth in Big Ten with 18.5 tackles for loss, fourth on team with 66 tackles (41 solo, 25 assists), and had two pass breakups and one fumble recovery... As a sophomore, named honorable mention All-Big Ten by media, Academic All-Big Ten and Academic All-District V... Appeared in all 12 games, including 11 starts and ranked seventh in Big Ten in sacks (7.0) and 10th in tackles for loss (11.5)... Totaled 56 tackles (31 solo), four passes defensed, one interception and two forced fumbles... As a freshman, appeared in 12 games and totaled 18 tackles (12 solo) and one sack.

PERSONAL

Attended Muncie (Ind.) Central H.S. and lettered four times in football and baseball, starting in each of his last three seasons on the gridiron... Also lettered twice in basketball (freshman and junior years)... Received a three-star prospect rating and was rated the 88th-best player in the nation by Scout.com... Lined up at defensive end and tight end, earning Defensive Lineman of the Year in Mr. Football voting, adding All-State, All-Division 4A and All-North Central League honors in 2006... Recorded 90 tackles and led the state with 19.0 quarterback sacks as a senior... On offense, he pulled down 40 passes for 789 yards (19.73 avg.) and six touchdowns, as the team compiled a 7-6 record... On the basketball court, he was a reserve on the Muncie Central team that lost to future NBA draft picks Greg Oden and Mike Conley at Lawrence North in the 2006 Class 4A title game... Threw out a first pitch with former MLB player Javy Lopez at opening night of the AA Richmond Flying Squirrels of the Eastern League in 2013... Born

Patrick Ryan Kerrigan... Father, Brendan, played football at Ball State... Brother, Kyle, was a member of the DePauw swim team.

COMMUNITY

In 2013, launched Ryan Kerrigan's Blitz for the Better Foundation, which provides opportunities, support and resources to children and families in need in the Greater Washington, D.C. area. Served as a waiter with several teammates at Ruth's Chris Steak House at the organization's launch fundraiser, raising \$108,000 for seriously ill, special needs and physically challenged children... Participated in the Smashing Walnuts Foundation fundraiser



in honor of Gabriella Miller... In 2012, participated in the team's 80th Anniversary Thank You Tour throughout Virginia, Maryland and Washington, D.C... Brought smiles to hospital patients by dressing up in costume and visiting with children at the WRCF Pediatric Halloween Party... In 2011, helped the Washington Redskins Charitable Foundation and the U.S. Marine Corps provide 1,100 youth in need with a toy during the holiday season at the annual Skins Santa Shoppe... Participated in the 4th & Life program, a program for high school athletes focusing on what it takes to be successful on the field, in the classroom, and in the workplace... Led kids in fitness activities as part of NFL's PLAY 60 campaign, helping kids get 60 minutes of exercise a day.

YEAR-RY-YEAR STATS

			111	,, ,,			. 5	
DEFE	NSE							
Year	Team	G	GS	Tack	Solo	Sack	INT	PD
2011	Was	16	16	64	42	7.5	1	4
2012	Was			54	42	8.5	1	8
2013	Was	16	16	66	47	8.5	0	3
Caree	r	48	48	184	131	24.5	2	15

^{*}Tackle stats according to STATS, LLC

ADDITIONAL

Fumbles Forced-Recovered: 4-0 in 2011, 2-1 in 2012, 3-0 in 2013 **INT Touchdowns:** 1 in 2011, 1 in 2012


POSTSEASON

Year	Team	G	GS	Tack	Solo	Sack	INT	PD
2012	Was	1	1	4	2	0	0	0
Caree	r	1	1	4	2	0	0	0

CAREER HIGHS

SINGLE-GAME

Total Tackles:
Solo Tackles
7, vs. Philadelphia (09/09/13)
Interceptions:
1, twice, last time vs. Atlanta (10/07/12)
Sacks:
2, four times, last at Oakland (09/29/13)
Passes Defensed:
2, three times, last time at Cleveland (12/16/12)
Forced Fumbles:
2, at Miami (11/13/11)
1, vs. Philadelphia (11/18/12)



SHAWN LAUVAO

GUARD 6-3 | 315 DOB: 10/26/87



5th NFL Season Arizona State Farrington H.S. (Honolulu, Hawaii)

MILESTONES

NFL debut: 10/24/10 (at NO)... First NFL start: 11/21/10 (at JAX)

TRANSACTIONS

Selected by the Cleveland Browns in the third round (92nd overall) of the 2010 NFL Draft... Signed with the Washington Redskins as an unrestricted free agent on March 12, 2014.

PRO

Agreed to terms with the Redskins on the first day of free agency in 2014... Enters the 2014 season having previously appeared in 53 games with 44 starts with Cleveland from 2010-13.

YEAR-BY-YEAR

2013 (BROWNS)

Started 11 games at right guard, logging 741 offensive snaps... Inactive first four games after sustaining ankle injury at practice Aug. 5 and inactive Week 17 with a thigh injury... Missed his first NFL games since Oct. 24, 2010, snapping streaks of 42 consecutive games played and 32 consecutive starts... Made season debut vs. BUF (10/3) in 37-24 prime time win.

2012 (BROWNS)

Started all 16 games at right guard and did not miss an offensive snap... Part of a line that helped pave the way for Trent Richardson to rush for 950 yards, 11 touchdowns and 1,317 total yards from scrimmage – all of which were Browns rookie records.

2011 (BROWNS)

Started all 16 games at right guard... Part of an offensive line that led the way for 100-yard rushing performances by Chris Ogbonnaya (115 yards vs. JAX 11/20) and Peyton Hillis (112 yards at BAL 12/24).

2010 (BROWNS)

Appeared in 10 games with one start at right guard... Inactive for the first six contests with an ankle injury... Made NFL debut playing in a reserve role on offense at NO (10/24)... Made first NFL start at JAX (11/21).

COLLEGE

Appeared in 42 games at Arizona State from 2006-09, finishing his career with 33 consecutive starts... Saw action at both guard and tackle with 17 starts at left guard, 12 at left tackle and four at right tackle... Started all 12 games at left tackle as a senior and earned second-team All-Pac-10 honors... Served as a team captain and helped the Sun Devils reduce their number of sacks allowed from 34 in 2008 to 27 in 2009... Started the first eight games at left guard and the last four at right tackle en route to an honorable mention All-Pac-10 selection in 2008... Played in all 13 games, with nine starts as a sophomore... Appeared in five games as a redshirt freshman... Graduated with a degree in interdisciplinary studies.

PERSONAL

Born Shawn Sisifo Lauvao (pronounced luh-VOW) in Honolulu, Hawaii... Attended Farrington H.S. in Honolulu, Hawaii, where he was a two-time Scholar-Athlete of the Year... As a senior, earned first-team all-state honors... Was a two-time team captain... Selected to play in the Hawaii Classic All-Star football game and served as captain of the East team... Cousin, Saute Sapolu, played defensive end at ASU from 1985-88... Placed second in the Hawaii Strong Man Competition when he was 16 (16-18-year-old age bracket) and won the 2005 Hawaii Strongest Teen competition.

	YEAR-BY-YEAR STATS					
GAMES/	STARTS					
Year	Team	GP	GS			
2010	Cle	10	1			
2011	Cle	16	16			
2012	Cle	16	16			
2013	Cle	11	11			
Career		53	44			



JOSH LERIBEUS

GUARD 6-2 | 315 DOB: 7/2/89



3rd NFL Season SMU Berkner H.S. (Richardson, Texas)

MILESTONES

NFL debut: 11/4/12 (vs. CAR)

TRANSACTIONS

Selected by the Washington Redskins in the third round (71st overall) of the 2012 NFL Draft.

PRO

Appeared in five games as a rookie in 2012.

YEAR-BY-YEAR

2013 (REDSKINS)

Inactive for all 16 games.

2012 (REDSKINS)

Appeared in five regular season games in his rookie year... Was inactive for the Redskins' season-opening win at NO (9/9), at STL (9/16), and vs. CIN (9/23)... Active but did not play at TB (9/30)... Inactive vs. ATL (10/7), MIN (10/14), at NYG (10/21) and at PIT (10/28)... Made his NFL debut on special teams vs. CAR (11/4)... Played on special teams in a win vs. PHI (11/18) and at DAL (11/22)... Inactive vs. NYG (12/3), vs. BAL (12/9) and at CLE (12/16)... Played special teams in a win at PHI (12/23)... Saw significant action in place of Kory Lichtensteiger in a division-clinching win vs. DAL (12/30), helping Alfred Morris to a career-high 200 rushing yards... Played his first career postseason games in NFC Wild Card Round vs. SEA (1/6), replacing an injured Kory Lichtensteiger early in the contest.

COLLEGE

Played in 36 games with 28 starts in three seasons at Southern Methodist, where he blocked for 2011 Conference USA leading rusher Zach Line (1,224 rushing yards)... In 2011, started all 13 games at left guard and was a member of a Mustangs offense that averaged 274.8 passing yards per game (third in C-USA)... As a sophomore in 2009, started all 13 games at left guard and was named an honorable mention All-C-USA selection by the league's coaches... Blocked for an offense that set single-season school records in total offense (5,093), passing yards (3,666) and points (380)... Helped lead the Mustangs to their first bowl appearance since 1984, defeating Nevada, 45-10, in the 2009 Hawaii Bowl... In 2008, following a redshirt year, played in 10 games with two starts, blocking for an offense that passed for a school-record-tying 29 touchdowns.

PERSONAL

Attended Berkner H.S. in Richardson, Texas... Was named an All-Area selection by The Dallas Morning News following his senior season at Berkner... Was rated the 23rd-best guard prospect in America by ESPN. com... Was one of the top 25 offensive lineman in the state according to Dave Campbell's Texas Football and was labeled a "Player to Watch" by the same publication... Ranked No. 41 on the DMN's Area Top 100 list... Was a three-star Rivals.com and Scout.com prospect... Was ranked the No. 60 offensive guard in the nation by Scout.com and No. 63 by Rivals... Last name pronounced luh-REE-bus... In 2013, participated in Tyler Polumbus' Tyler's Kids Outreach Football Camp at Redskins Park... Born on July 2, 1989.

YEAR-BY-YEAR ST

GAMES/	STARTS		
Year	Team	GP	GS
2012	Was	5	0
Career		5	0

POSTSEASON 2012 (WAS): 1 G



KORY LICHTENSTEIGER

GUARD 6-2 | 296 DOB: 3/22/85



6th NFL Season Bowling Green Crestview H.S. (Convoy, Ohio)

HONOR ROLL

Redskins Ed Block Courage Award (2012)

MILESTONES

NFL debut: 9/8/08 (at OAK)... First start: 9/26/10 (at STL)... Redskins debut: 9/12/10 (vs. DAL)

TRANSACTIONS

Originally selected by the Denver Broncos in the fourth round (108th overall) of the 2008 NFL Draft... Waived by the Broncos on September 4, 2009... Claimed off waivers by the Minnesota Vikings on September 6, 2009... Waived by the Vikings on September 29, 2009... Signed with the Washington Redskins as a free agent on January 11, 2010... Re-signed with the Redskins as a restricted free agent on March 20, 2012... Re-signed with the Redskins on March 11, 2013.

PRO

Versatile interior lineman who has seen action at both the guard and center positions during his career... Enters 2014 having played in 69 career regular season games with 51 starts... Named the team's Ed Block Courage Award recipient in 2012 after returning from a season-ending knee injury in 2011.

YEAR-BY-YEAR

2013 (REDSKINS)

Started at left guard and helped quarterback Robert Griffin III pass for 329 yards vs. PHI (9/9)... Started at left guard and helped the Redskins produce a 300-yard passer and 100-yard rusher at GB (9/15)... Started at left guard vs. DET (9/22) and helped Griffin III throw for 300 yards for a third consecutive week... Started at left guard at OAK (9/29) and helped the team to its first win of the season... Started at left guard at DAL (10/13), helping Washington post more than 200 yards both rushing and passing... Started at left guard vs. CHI (10/20), helping the Redskins post 499 yards and 45 points... Started at left guard at DEN (10/27)... Started at left guard vs. SD (11/3) as the Redskins posted 500 yards of offense... Started at left guard and helped the Redskins to 191 rushing yards at MIN (11/7)... Started at left guard in another 400-yard offensive performance at PHI (11/17)... Started at left guard vs. SF (11/25), vs. NYG (12/1) and vs. KC (12/8)... Started at left guard at ATL (12/15) and helped Kirk Cousins throw for 381 yards... Started at left guard vs. DAL (12/22), his 50th career NFL start... Started at left guard at NYG (12/29).

2012 (REDSKINS)

One season after suffering a season-ending knee injury, returned to start all 16 regular season games at left guard... Named the recipient of the team's Ed Block Courage Award... Started at left guard in a season-opening win at NO (9/9), returning to action for the first time since his knee injury and helping Robert Griffin III pass for 320 yards... Started at left guard and helped the Redskins rush for 176 rushing yards at STL (9/16)... Started at left guard vs. CIN (9/23) and at TB (9/30)... Started and helped Alfred Morris to a second consecutive 100-yard rushing day vs. ATL (10/7)... Started and helped the Redskins rush for 183 yards vs. MIN (10/14)... Started at NYG (10/21),

contributing to the team's 248 rushing yards and 480 yards of total offense... Started at PIT (10/28) and vs. CAR (11/4)... Started in a win vs. PHI (11/18) and helped Griffin III post a perfect passer rating... Started at left guard in a Thanksgiving Day win at DAL (11/22), helping Griffin III become the first player in team history to throw four touchdown passes in consecutive games... Started at left guard and helped the Redskins rush for 207 yards in a win vs. NYG (12/3) on Monday Night Football... Started at left guard and helped Washington rush for 172 yards in a win vs. BAL (12/9)... Started and blocked for Kirk Cousins' 329-yard starting debut in a win at CLE (12/16)... Started in a win at PHI (12/23)... Started and helped Morris break the single-season team record for rushing yardage with a 200-yard effort in a division-clinching win vs. DAL (12/30)... Started at left guard in the NFC Wild Card Round vs. SEA (1/6), his first career playoff game.

2011 (REDSKINS)

Started in all five games in which he played before suffering a knee injury... Started at left guard vs. NYG (9/11) in helping the Redskins to a season-opening win... Started at left guard vs. ARI (9/18) and helped pave the way for a running attack that totaled 35 carries for 172 yards (4.9 avg.)... Started at left guard at DAL (9/26) and helped protect quarterback Rex Grossman, who passed for 250 yards...Started at left guard at STL (10/2) and helped block for a rushing attack that totaled 196 yards, a season-high... Started at left guard vs. PHI (10/16) before suffering a first-half knee injury... Placed on Reserve/Injured List on Oct. 17.

2010 (REDSKINS)

Played in all 16 regular season games and made a career-high 14 starts... Saw action at left guard vs. DAL (9/12)... Rotated at left guard vs. HOU (9/19)... Made his first career start, opening the game at left guard at STL (9/26) and helped open holes for Washington's backs to gain 116 yards on the ground. Cleared the way for running backs Ryan Torain and Clinton Portis to average 6.6 and 6.3 yards per carry, respectively... Started at left guard at PHI (10/3) and opened holes for the team to rush for a seasonhigh 169 yards (4.8 avg.). Limited the Eagles to one sack... Opened the game at left guard vs. GB (10/10). Provided protection for Donovan McNabb to throw 357 yards and one touchdown... Started at left guard vs. IND (10/17) and opened holes for Ryan Torain to gain the first 100-yard rushing game of his career... Started at left guard at CHI (10/24). Cleared the way for Ryan Torain to rush for a career-high 125 yards and average six yards per carry... Opened the game at left guard at DET (10/31)... Started at left guard vs. PHI (11/15). Opened at left guard at TEN (11/21). Played both guard positions due to injuries on the offensive line. Provided protection for quarterback Donovan McNabb to complete 30-of-50 passing attempts for 376 yards and one touchdown... Started at left guard vs. MIN (11/28)... Opened the game at left guard at NYG (12/5). Provided protection for quarterback Donovan McNabb to complete 26-of-44 passing attempts for 296 yards and one touchdown... Started at left guard vs. TB (12/12) and opened holes for running back Ryan Torain to set a career high with 172 yards on 24 carries (7.2 avg.), including 158 yards in the first half and 121 in the first quarter. Provided protection for Donovan McNabb to complete 22-of-35 passing attempts for 228 yards, two touchdowns and have a 100.7 passer rating... Started at left guard at DAL (12/19). Provided protection for quarterback Rex Grossman to complete 25-of-43 passing attempts for 322 yards and a career-high four touchdowns... Opened at left guard at JAX (12/26)... Started at left guard vs. NYG (1/2). Provided protection for quarterback Rex Grossman to complete 26-of-44 passing attempts for 336 yards and

LICHTENSTEIGER

two touchdowns.

2009 (VIKINGS)

Claimed off waivers by the Vikings on September 6, 2009... Was inactive at CLE (9/13), at DET (9/20) and vs. SF (9/27)... Waived by the Vikings on September 29, 2009.

2008 (BRONCOS)

Played in all 16 regular season games... Primarily played on special teams and also saw action as an H-Back in goal-line situations.

COLLEGE

Received All-MAC honors during each of his four seasons at Bowling Green State (2003-07)... Named a finalist for the Rimington Trophy (nation's best center) as a senior... Earned first-team All-MAC honors at center in each of his final two seasons... Posted the highest blocking consistency (85.6 percent) of any center in the country during his time at Bowling Green State according to NFLDraftScout.com... Played guard his first two seasons at Bowling Green State.

PERSONAI

Has been active with the Washington Redskins Charitable Foundation, participating in Redskins Youth Fitness Zone at the Boys & Girls Clubs of Loudoun County, the Mickey Steele Memorial Golf Outing, DC101 Chili Cook-Off benefiting the National Kidney Foundation, Hometown Huddle and Harvest Feast... Participated in the team's 80th Anniversary Thank You Tour throughout Virginia, Maryland and Washington, D.C. in 2012... Volunteered his time to read "A Little Skins Football Story" to the Redskins Kids Club in April 2013... In 2013, participated in the Redskins' Kids Club Reading Combine, helped with the Adopt a Child Shopping Spree and participated in Cakes Against Cancer at INOVA hospital, which provides cakes to children undergoing treatment for cancer... Named All-Northwest Conference Lineman of the Year as well as an all-state selection during his junior and senior seasons at Crestview High School in Convoy, Ohio... First-team all-conference pick as an offensive and defensive lineman at Crestview... Had 125 tackles and eight sacks during his senior year after registering 100 tackles and six sacks his junior year... Earned four letters in basketball... Has one older brother, Kirk, and one younger brother, Luke... Earned a bachelor's degree in criminal justice... Married to his wife, Mandi, and has four sons: Ayden, Kale, Beau and Mack... Born on March 22, 1985, in Van Wert, Ohio.

GAMES/	STARTS		
Year	Team	G	GS
2008	Den	16	0
2010	Was	16	14
2011	Was	5	5
2012	Was	16	16
2013	Was	16	16
Career		69	51
	Was		



SPENCER LONG

GUARD 6-5 | 311 DOB: 11/8/90



Rookie Nebraska Elkhorn (Neb.) H.S.

TRANSACTIONS

Selected by the Washington Redskins in the third round (78th overall) of the $2014 \, \text{NFL}$ Draft.

COLLEGE

Played at Nebraska from 2009-13, blossoming from a walk-on into starting all 33 career games in which he played for the Huskers... As a senior in 2013, started the first six games at right guard before suffering a knee injury at Purdue... In 2012, was a consensus first-team All-Big Ten honoree after starting every game at right guard for a second straight season and helping the Nebraska offense lead the Big Ten in both rushing offense and total offense. Earned second-team All-American honors from the Associated Press and Walter Camp... Started every game in 2011, helping the Huskers top 200 rushing yards seven times, including a trio of 300-yard rushing games (Washington, Wyoming and a season-high 346 yards at Minnesota). Earned second-team All-Big Ten honors from the media... Redshirted as a walk-on in 2009 and did not appear in game action in 2010... One of 16 football student-athletes to earn prestigious National Football Foundation Scholar-Athlete Awards, which carries an \$18,000 postgraduate scholar-ship, which he intends to put toward medical school.

PERSONAL

Attended Elkhorn (Neb.) H.S., where he helped the Antlers to a 7-3 record in their first season of Class A participation in 2008... Was an honorable-mention all-area selection... Was also a member of the Antlers' 2008 state championship baseball team. Thrice named an Academic All-Big Ten selection and was a Capital One/CoSIDA First-Team Academic All-American in 2013... Son of Doug and Ann Long. Brother, Jake, was his teammate at Nebraska... Born Nov. 8, 1990.



COLT MCCOY

QUARTERBACK 6-1 | 215 DOB: 9/5/86



5TH NFL SEASON TEXAS JIM NED H.S. (TUSCOLA, TEXAS)

MILESTONES

NFL debut: 10/17/10 (at PIT)... First start: 10/17/10 (at PIT)... First win as starter: 10/24/10 (at NO, 30-17)... First fourth-quarter comeback win: 9/25/11 (at MIA, 17-16)... First completion: 10/17/10 (at PIT, 8 yards to Brian Robiskie)... First passing TD: 10/17/10 (at PIT, 12 yards to Benjamin Watson)... First multi-passing TD game: 12/19/10 (at CIN, 2)... First 300 yard passing game: 10/2/11 (vs. TEN, 350)... First rushing touchdown: 11/7/10 (vs. NE, 16 yards)

TRANSACTIONS

Selected by the Cleveland Browns in the third round (85th overall) of the 2010 NFL Draft... Traded to the San Francisco 49ers on April 1, 2013... Signed with the Washington Redskins as an unrestricted free agent on April 3, 2014.

PRO

Enters 2014 having appeared in 28 regular season games with 21 starts, completing 410-of-703 passes (58.3 percent) for 4,401 yards with 21 touchdowns in four NFL seasons prior to joining Washington.

YEAR-BY-YEAR

2013 (49ERS)

Appeared in relief in four games, throwing one pass — a 13-yard completion to Bruce Miller at JAX (10/27).

2012 (BROWNS)

Saw action in three games... Completed 9-of-17 attempts for 79 yards and one touchdown in an appearance at DEN (12/23).

2011 (BROWNS)

Started all 13 games in which he appeared... Completed 265-of-463 passes for 2,733 yards with 14 touchdowns and 11 interceptions... Threw a touchdown pass in each of the Browns' first five games, the first Brown to do so since Derek Anderson in 2007... Completed 19-of-39 passes for 210 yards and two touchdowns vs. MIA (9/25), as he completed a 14-yard touchdown pass to WR Mohamed Massaquoi with :43 remaining in regulation to lift the Browns to a 17-16 victory. Connected on 9-of-13 passes for 75 yards on the game-winning drive... Set Browns single-game records with 40 completions and 61 attempts for a career-high 350 yards vs. TEN (10/2). His 350 yards passing were the most by a Brown since Derek Anderson threw for 364 yards in November 2007... Tied his career-high for touchdown passes in a game with two in four contests.

2010 (BROWNS)

Played in eight games, starting all eight... Completed 135-of-222 passes for 1,576 yards and six touchdowns, setting a Browns rookie record with a 60.8 completion percentage and 74.5 passer rating. Led all NFL rookies in completion percentage... Made NFL debut at PIT (10/17), completing 23-of-33 passes for 281 yards and one touchdown. Also added 22 yards rushing on four carries... Earned his first win as an NFL starter at NO (10/24), as he completed 9-of-16 passes for 74 yards in a 30-17 victory. Also caught his first career pass for a 13-yard gain from RB Peyton Hillis... Recorded a 101.6 QB rating vs. NE (11/7), completing 14-of-19 passes for 174 yards while adding his first career rushing touchdown, a 16-yard scamper, to help beat the Patriots... Threw for 241 yards on 17-of-28 passing with a touchdown and carried four times for a career-high 39 yards at JAX (11/21)... Completed 19-of-25 passes for 243 yards with two touchdowns, resulting in a career-high passer rating of 132.6 at CIN (12/19).

	YEAR-BY-YEAR STATS												
PASSI	NG												
Year	Team	G	GS	Att	Comp	Pct	Yds	Yd/A	TD	Int	Lg	Rate	
2010	Cle	8	8	222	135	60.8	1576	7.1	6	9	47	74.5	
2011	Cle	13	13	463	265	57.2	2733	5.9	14	11	56	74.6	
2012	Cle	3	0	17	9	52.9	79	4.6	1	0	21	85.2	
2013	SF	4	0	1	1	100	13	13.0	0	0	13	118.8	
Caree	r	28	21	703	410	58.3	4401	6.3	21	20	56	74.9	

KUSH	IING					
Year	Team	Att	Yds	Avg	Lg	TD
2010	Cle	28	136	4.9	18	1
2011	Cle	61	212	3.5	20	0
2012	Cle	4	15	3.8	15	0
2013	SF	6	-6	-1	-1	0
Caree	r	99	357	3.6	2.0	1

ADDITIONAL

Record as Starter: 6-15 (0.286) career; 0-0 with Redskins

Fumbles-Lost: 1-0 in 2010, 11-2 in 2011

Fourth Quarter Comeback Wins: 1 (9/25/11 vs. MIA)

300-Yard Passing Games: 1 (1 in 2011)



COLLEGE

Starred at Texas from 2006-09, earning 45 victories in 53 career starts to finish as the winningest quarterback in NCAA history at the time... Completed 1,157-of-1,645 passes for 13,253 yards with 112 touchdowns and 45 interceptions, while adding 447 rushes for 1,571 yards and 20 touchdowns... At the time, was the only quarterback in college annals to win at least 10 or more games in each of his four seasons... Finished his collegiate career owning 47 school records... Career pass completion percentage of 70.33 ranked second in NCAA history behind Colt Brennan (70.39)... His 13,253 passing yards ranked sixth in college football annals and his 112 passing touchdowns ranked seventh all-time in NCAA history... As a senior in 2009, received the Maxwell Award, Davey O'Brien Award and Johnny Unitas Golden Arm Award Also and was named the Big-12 Player of the Year... Completed 332-of-470 passes for 3,521 yards, 27 touchdowns and 12 interceptions in 2009... In 2008, completed a school-record 332 completions on 433 attempts, setting an NCAA season-record with his completion percentage of 76.67 and threw for a career-high 3,859 yards and 34 touchdowns... Completed 276-of-424 passes for 3,303 yards, 22 touchdowns and a passer rating of 139.16 in 2007... Named Big 12 Offensive Freshman of the Year and All Big-12 Second Team, completing 217-of-318 passes for 2,570 yards and 29 touchdowns in 2006.

PERSONAL

Attended Jim Ned H.S. in Tuscola, Texas, where his father, Brad, served as head coach of the football team. Was a two-time Associated Press 2A Offensive MVP and first-team all-state pick... Finished his prep career as the all-time leading passer in Texas 2A history and sixth overall across all size classifications in Texas history, completing 536-of-849 pass attempts for 9,344 yards. and 116 touchdowns... Was also a four-year starter in basketball and was an all-state selection as a junior... Was a three-time regional qualifier in track, including the mile relay and 110M hurdles. His wife, Rachel, was a middle-distance track and field athlete for Baylor University... Grandfather, Burl McCoy, is a member of the Abilene Christian University Sports Hall of Fame for his exploits both as an athlete and as the former women's basketball coach... Brother, Case, played quarterback at Texas as well... Graduated with a degree in sports management... Born Daniel Colt McCoy on Sept. 5, 1986 in Hobbs, N.M.

CAREER HIGHS

SINGLE-GAME 61, vs. Tennessee (10/02/11) **Pass Attempts: Pass Completions:** 40, vs. Tennessee (10/02/11) **Yards Passing:** 350, vs. Tennessee (10/02/11) Long (Passing): 56, vs. Cincinnati (09/11/11) **Passing Touchdowns:** 2, five times, last at Cincinnati (11/27/11) Passer Rating: 132.6, at Cincinnati (12/19/10) Carries: 9, vs. Seattle (10/23/11) **Rushing Yards:** 39, at Jacksonville (11/21/10) Long (Rushing): 20, at Cincinnati (11/27/11)



Brandon Meriweather

SAFETY 5-11 | 198 DOB: 1/14/84



7th NFL Season Miami (Fla.) Apopka H.S. (Apopka, Fla.)

HONOR ROLL

Two-time Pro Bowler (2009-10 seasons)

MILESTONES

NFL debut: 9/9/07... Redskins debut: 11/18/12... First INT: 9/14/08 (at NYJ, Brett Favre)... First multi-INT game: 10/25/09 (at TB, 2)... First TD: 10/25/09 (at TB, 39 yard INT return, Josh Johnson)... First sack: 12/7/08 (at SEA, Seneca Wallace)... First FF: 12/23/07 (vs. MIA, Ted Ginn, Jr.)... First FR: 11/07/10 (at CLE, Jermaine Cunningham)

TRANSACTIONS

Originally selected by the New England Patriots in the first round (No. 24 overall) of the 2007 NFL Draft... Released by the Patriots on Sept. 3, 2011... Signed by the Chicago Bears on Sept. 4, 2011... Signed with the Washington Redskins as an unrestricted free agent on March 15, 2012... Re-signed with the Redskins on March 18, 2014.

PRO

Two-time Pro Bowler enters 2014 having played in 89 career games with 58 starts... Credited by STATS, LLC for 349 tackles (243 solo), three sacks, 15 interceptions, 34 passes defensed, five forced fumbles and two fumbles recovered through the 2013 season... Made his first pro start in Super Bowl XLII, opening the game as the Patriots' nickelback.

YEAR-BY-YEAR

2013 (REDSKINS)

Inactive with a groin injury vs. PHI (9/9)... Started at strong safety and posted four tackles (two solo) at GB (9/15) before leaving the game with a concussion... Started vs. DET (9/22) and compiled nine tackles (seven solo)... Started at OAK (9/29) and added five solo tackles... Started at DAL (10/13) and notched two tackles (one solo)... Started and compiled four tackles (three solo) vs. CHI (10/20)... After a one-game suspension, started and registered six tackles (four solo) vs. SD (11/3)... Started at MIN (11/7), adding five tackles (three solo) and recording his first interception of the season... Started and registered a team-high seven tackles (all solo) at PHI (11/17)... Started vs. SF (11/25), recording five tackles (four solo) and his first fumble recovery as a Redskin... Started and amassed four tackles (three solo) and an interception vs. NYG (12/1)... Inactive vs. KC (12/8)... Started and notched four tackles (one solo) at ATL (12/15)... Started and posted six tackles (five solo), including his first sack as a Redskin, vs. DAL (12/22)... Started and recorded a team-high eight tackles (all solo) at NYG (12/29) and added his first forced fumble as a Redskin.

2012 (REDSKINS)

Missed the first nine games of the season with a knee injury... Made his Redskins debut in a win vs. PHI (11/18), starting at safety and posting seven tackles (three solo), two passes defensed and his first interception as a Redskin... Placed on the Reserve/Injured list with a knee injury on Nov. 20.

2011 (BEARS)

Played in 11 games, starting four... Registered 19 tackles (six solo)... Had two passes defensed... Had season-high seven tackles in Week 4 win vs. Carolina in which he started at free safety.

2010 (PATRIOTS)

Played in 16 games with 13 starts... Named to the AFC Pro Bowl team after playing in 16 games with 13 starts and finishing the season with 66 tackles (48 solo) and three interceptions for 39 yards... Came up with a game-clinching interception of Ryan Fitzpatrick at the Patriots 43-yard line with 3:04 left in regulation vs. BUF (9/26) in a 38-30 win... Named AFC Defensive Player of the Week (Week 7) after intercepting two passes at TB (10/15) in London's Wembley Stadium and returning one 39 yards for his first career touchdown in a 35-7 Patriots win... Finished the season with a career-high five interceptions... Made a single-game career best 12 tackles at DEN (10/11)... Led the secondary with a career-high 83 tackles.

2009 (PATRIOTS)

Played in 16 games with 16 starts plus one postseason start... Earned his first Pro Bowl berth after starting all 16 games at strong safety and finishing third on the team with 83 total tackles and tying for the team lead with five interceptions. Also added nine passes defensed, two forced fumbles and five special teams tackles... Set up a New England touchdown with a pick and a 56-yard return vs. JAX (12/27) in the AFC East-clinching 35-7 victory....Started in the postseason game vs. BAL (1/10) and finished with three tackles and one special teams tackle.

2008 (PATRIOTS)

Played in every game and started the final 11 games of the season at safety after opening-day starter Rodney Harrison was placed on injured reserve and went on to lead the Patriots with four interceptions, tying the highest total by a Patriots safety since Lawyer Milloy had six interceptions in 1998... Ranked third on the team with 79 tackles (57 solo), a total that led all Patriots defensive backs, and finished second on the team with nine passes defensed... Collected his first NFL interception at the NYJ (9/14), picking off a Brett Favre pass... Played in reserve as the nickel back at SF (10/5) and pulled down his second interception of the season with an acrobatic catch on his back, grabbing a J.T. O'Sullivan pass intended for Delanie Walker... Collected his team-leading third interception of the season, picking off a Jay Cutler pass intended for Darrell Jackson vs. DEN (10/20)... Snared his fourth interception of the season, picking off a Chad Pennington pass intended for Anthony Fasano at MIA (11/23)... Ensured a Patriots' victory with his first career sack, forcing a fumble on a 7-yard sack of Seneca Wallace at SEA (12/7), while tying for the team lead in tackles with nine... Blindsided Matt Leinart on a 12-yard sack, forcing a fumble that was recovered by Jarvis Green, for his second strip-sack in three games vs. ARI (12/21).

2007 (PATRIOTS)

Played in 16 games plus three postseason contests... Played in all 16 regularseason games in his first pro season, making 16 tackles with three passes defensed and 13 special teams tackles... Appeared in his first NFL game in the Patriots' win over the NYJ (9/9), playing in a reserve role at safety and made his first tackle on Jets wide receiver Justin McCareins... Registered his first career pass defensed, batting down Kyle Boller's downfield attempt intended for Derrick Mason in the Patriots' comeback win at BAL (12/3)... Led the team with four special teams tackles while making three tackles in coverage as the Patriots completed the NFL's first 16-0 season at the NYG (12/29)... Played in all three of the Patriots' postseason games, including his first NFL start in Super Bowl XLII vs. the NYG (2/3), making three tackles and registering a pass defensed.

COLLEGE

Started 21 games at strong safety, six at free safety, three at cornerback and one at nickelback during his career... Holds the Miami career-record for tackles by a defensive back with 293 tackles... His 182 solo tackles broke the Miami all-time record for safeties that was held by Bennie Blades (155) and his 77 solo tackles in 2005 broke the old Miami season-record for safeties that was first set by Daryl Reeh (68)...Became the first defensive back to ever lead the Hurricanes in tackles in a season (115 in 2005).

PERSONAL

Attended Apopka (Fla.) H.S. and led his school to the Florida Class 6A state championship as a senior in 2001 and registered 115 tackles, six interceptions and four touchdowns. Played in the Florida-Georgia All-Star game and was named captain of the defense. Participated in the 2008 Salvation Army Holiday Party at Gillette Stadium with nearly 250 children from the Boston and Providence Salvation Army centers... Was a liberal arts major at Miami... Participated in the Wilson Reading Challenge Finale with his fellow defensive backs in 2013... Has a daughter, Morgan Meriweather, born in 2008... Born Jan. 14, 1984.

YEAR-BY-YEAR STATS

DEFE	NSE							
Year	Team	G	GS	Tack	Solo	Sack	INT	PD
2007	NE	16	0	15	10	0	0	3
2008	NE	16	11	77	57	2	4	9
2009	NE	16	16	82	53	0	5	9
2010	NE	16	13	67	48	0	3	6
2011	Chi	11	4	32	19	0	0	2
2012	Was	1	1	7	3	0	1	2
2013	Was	13	13	69	53	1	2	3
Caree	r	89	58	349	243	3	15	34

^{*}Tackle stats according to STATS, LLC

ADDITIONAL


Fumbles Forced-Recovered: 1-0 in 2007, 2-0 in 2008, 2-0 in 2009, 0-1

in 2010, 1-1 in 2013

INT Touchdowns: 1 in 2009

POSTSEASON

Year Tea	m G	GS	Tack	Solo	Sack	INT	PD
2007 NE	3	1	8	5	0	0	1
2009 NE	1	1	3	2	0	0	0
2010 NE	1	1	4	3	0	0	1
Career	5	3	15	10	0	0	1



GABE MILLER

LINEBACKER 6-3 | 250 DOB: 12/5/87



2nd NFL Season Oregon State Lake Oswego (Ore.) H.S.

TRANSACTIONS

Selected by the Kansas City Chiefs in the fifth round (140th overall) of the 2011 NFL Draft... Waived by the Chiefs on August 31, 2012... Added to the Seattle Seahawks' practice squad on September 6, 2012... Released by the Seahawks on September 11, 2012... Added to the Chicago Bears' practice squad on September 17, 2012... Waived by the Chicago Bears on August 25, 2013... Signed to the Washington Redskins' practice squad on December 24, 2013.

YEAR-BY-YEAR

2013 (REDSKINS)

Signed to the Redskins' practice squad in Week 17 as a tight end. Moved to linebacker in the 2014 offseason.

2012 (SEAHAWKS/BEARS)

Spent the offseason with the Kansas City Chiefs before being released on Aug. 31... Spent one week in September on Seattle's practice squad... Signed to Chicago's practice squad on Sept. 17 and spent the rest of the season with the Bears.

2011 (CHIEFS)

Spent the season on the Chiefs' Reserve/Injured list after suffering a leg injury in the preseason.

COLLEGE

Played in 47 contests (24 starts) at Oregon State... Opened 17 contests at defensive end and seven at tight end... Compiled 67 tackles (29 solo), 13.0 stops for loss (-69.0 yards), 8.0 sacks (-58.0 yards), a forced fumble, three fumble recoveries and two passes defensed... Also caught eight passes for 124 yards (15.5 avg.) with a TD... Started 12 contests as a senior in 2010... Recorded 44 tackles (21 solo), 8.0 tackles for loss (-46.0 yards) and 5.0 sacks (-39.0 yards)... Also had one fumble recovery and two passes defensed... Earned honorable mention All-Pac-10 accolades... Named team co-captain... Played in 13 games (five starts) as a junior in 2009... Tallied 23 tackles (eight solo), 5.0 stops for loss (-23.0 yards) and 3.0 sacks (-19.0 yards)... Added one forced fumble and two fumble recoveries... Named secondteam All-Pac 10... Appeared in nine games, but did not record a reception in 2008 as a sophomore... Started "No Shave November" for the offensive line, tight ends and quarterbacks, leading to an ESPN College GameDay feature... Named Pac-10 Academic honorable mention... Saw action in 13 games (seven starts) as a redshirt freshman in 2007... Registered eight receptions for 124 yards (15.5 avg.) with a TD... Named All-Pac 10 academic honorable mention... Redshirted as a true freshman in 2006... Graduated with a degree in Construction Engineering.

PERSONAL

Attended Lake Oswego (Ore.) H.S., where he played linebacker, tight end and running back... Named the 4A Defensive Player of the Year as a linebacker and earned honorable mention accolades at tight end... Ranked a four-star athlete by Rivals.com... Also ran track... Born on Dec. 5, 1987.



ALFRED MORRIS

RUNNING BACK 5-10 | 224 DOB: 12/12/88



3rd NFL Season Florida Atlantic Pine Forest H.S. (Pensacola, Fla.)

HONOR ROLL

Pro Bowl selection (2013 season) Redskins Walter Payton Man of the Year (2013) Second-team *Associated Press* All-Pro (2012) PFW/PFWA All-Rookie Team (2012)

MILESTONES

NFL debut: 9/9/12 (at NO)... First rushing TD: 9/9/12 (at NO, 1 yard)... First multi-TD game rushing: 9/9/12 (at NO, 2)... First 100-yard rushing game: 9/30/12 (at TB, 113 yards)... First 200-yard rushing game: 12/30/12 (vs. DAL, 200 yards)... First reception: 9/30/12 (at TB, -4 yards from Robert Griffin III)

TRANSACTIONS

Selected by the Washington Redskins in the sixth round (173rd overall) of the 2012 NFL Draft.

PRO

Started all 32 regular season games and one postseason game since entering the league in 2012... His 2,888 rushing yards from 2012-13 were second in the NFL to only Adrian Peterson. His 2,888 yards in those years rank ninthmost in NFL history among players in their first two seasons.... In his debut season, set the Redskins single-season rushing record with 1,613 yards on 335 carries and 13 touchdowns, all team rookie records... His 1,613 rushing yards as a rookie were second-most in the NFL in 2012 behind only MVP Adrian Peterson and were the third-most by a rookie in NFL history, behind Eric Dickerson and George Rogers.

YEAR-BY-YEAR

2013 (REDSKINS)

Started all 16 games, rushing 276 times for 1,275 yards (4.6 avg.) with seven touchdowns... Started and rushed 12 times for 45 yards (3.8 avg.) with one touchdown vs. PHI (9/9)... Started and posted his eighth career 100-yard rushing game at GB (9/15), carrying 13 times for 107 yards with a careerhigh 8.2 avg. per carry... Started vs. DET (9/22) and recorded 73 yards on 15 carries (4.9 avg.) and scored the 15th rushing touchdown of his career on a 30-yard run in the second quarter... Started at OAK (9/29) and registered 71 yards on 16 carries (4.4 avg.)... Started at DAL (10/13) and rushed for 81 yards and matched his then-season high with 16 carries (5.1 avg.). Scored his third rushing touchdown of the season on a career-long 45-yard run in the third quarter... Had game highs in carries (19) and rushing yards (95) vs. CHI (10/20)... Started and rushed for 93 yards on 17 carries (5.5 avg.) and a touchdown at DEN (10/27)... Started and recorded his ninth career 100-yard rushing game vs. SD (11/3), carrying 25 times for 121 yards (4.8 avg.) and a touchdown... Started and posted season highs in rushing attempts (26) and rushing yards (139) at MIN (11/7). The 100-yard game was the 10th of Morris' career, tying him with Clinton Portis for eighthmost 100-yard rushing games in team history. He posted consecutive 100yard rushing games for the first time since posting three straight in Weeks 12-14 last season... Started and gained 93 yards on 22 carries (4.2 avg.) at PHI (11/17)... Started and gained 52 yards on 14 carries (3.7 avg.) vs. SF (11/25)... Started and rushed 11 times for 26 yards (2.4 avg.) and a touchdown vs. NYG (12/1). Also added career highs in receptions (three) and receiving yards (27)... Started and gained 31 yards on 12 carries (2.6 avg.) vs. KC (12/8)... Started and rushed 18 times for 98 yards (5.4 avg.) at ATL (12/15)... Started and gained 88 yards on 24 carries and added a rushing touchdown vs. DAL (12/22). Became the 13th player in team history to rush for 20 career touchdowns with the Redskins... Started and gained 62 rushing yards on 16 carries (3.9 avg.) at NYG (12/29). Also added two receptions for 21 yards (10.5 avg.).

2012 (REDSKINS)

Selected by the Redskins with the draft pick received from Minnesota in exchange for QB Donovan McNabb... Started all 17 games (including postseason) for Washington and rushed 335 times for 1,613 yards and 13 touchdowns, all team rookie records. His 1,613 rushing yards broke Clinton Portis' team record (1,516 in 2005) and were the third highest total by a rookie in NFL history... Named a Pro Bowl Alternate... Started at running back in his NFL debut in a season-opening win at NO (9/9), finishing the game with 28 carries for 96 yards and the first two touchdowns of his career. Became the third Redskins rookie since the merger to score a rushing touchdown in Week 1, joining Michael Westbrook (1995) and Kelvin Bryant (1986)... Started at running back at STL (9/16) and had 16 carries for a team-high 89 yards, in the process becoming the first Redskins running back to post 85-plus-yard games in Weeks 1-2 since Stephen Davis in 1999... Started at running back vs. CIN (9/23), registering 17 rushing attempts for 78 yards and one touchdown on the ground. His third touchdown in the first three weeks made him the first Redskins rookie to score three rushing touchdowns in the first three weeks since Ray McDonald (1967)... Started at running back at TB (9/30), notching his first 100-yard rushing day with 113 yards on 21 carries (5.4 avg.). He and Robert Griffin III beacme the first pair of rookie teammates in NFL history to each rush for four touchdowns over their team's first four games, according to the Elias Sports Bureau... Started vs. ATL (10/7), and had a then-career-high 115 yards on 18 carries. He joined Eric Dickerson as the only rookies in NFL history to rush for at least 75 yards in each of their team's first five games, according to the Elias Sports Bureau. He joined Larry Brown (1972), John Riggins (1983), George Rogers (1986), Earnest Byner (1991) and Terry Allen (1996) as the only backs in team history since the merger to open a season with at least 75 yards in the first five games of a season... Started and rushed 16 times for 47 yards (2.9 avg.) with a touchdown vs. MIN (10/14)... Started at NYG (10/21) and rushed 22 times for a career-high 120 yards (5.5 avg.), marking his third career 100-yard rushing performance. Also had a career-high two receptions for 10 yards (5.0 avg.). Earned Pepsi Rookie of the Week honors... Started at PIT (10/28) and rushed 13 times for 59 yards (4.5 avg.). Became the first Redskins rookie since at least 1970 to have seven 50-yard rushing games in the first eight games of a season... Started vs. CAR (11/4), and rushed for 76 yards on 13 carries (5.8 avg.). His 793 rushing yards through nine games, the most by a rookie through nine games since Adrian Peterson rushed for 1,081 yards through nine games as a rookie with Minnesota in 2007... Started in a win vs. PHI (11/18) and gained 76 rushing yards on 20 carries, giving him 869 rushing yards through 10 games, making him the 12th NFL rookie since the 1970 AFL-NFL merger to rush for 850 yards or more in the first 10 games of a season. Was the first Redskins rookie to accomplish the feat... Rushed for 113 yards on 24 carries (4.7 avg.) with one touchdown in a Thanksgiving Day win at DAL (11/22)... Started on Monday Night Football vs. NYG (12/3) and rushed for a career-high 124 yards on 22 carries, his fifth 100-yard rushing effort of the season. Morris' five 100-yard rushing games became the most by a Redskins rookie in a single season since the 1970 NFL-AFL merger. With a 19-yard run in the first quarter, he eclipsed 1,000 rushing yards for the season and became the first 1,000-yard rusher for the Redskins since Clinton Portis in 2008. It represents the 23rd 1,000-yard rushing season by a Redskins player in team history and only the second by a rookie. Morris broke the Redskins' record for rushing yards by a rookie with a 16-yard gain in the third quarter that pushed him past Reggie Brooks' former rookie record of 1,063 rushing yards for the Redskins during the 1993 season... Started in a win vs. BAL (12/9) and notched his third straight 100-yard rushing day, being credited with 23 carries for 122 yards and one touchdown. The league later amended his yardage total to 129, a career high. The 100-yard rushing game was his sixth of the season, marking the most 100-yard rushing games in a season by a Redskin since 2008 (Clinton Portis – six). Earned Pepsi Rookie of the Week honors for the performance, his second such award of the season... Started in a win at CLE (12/16) and finished the game with 26 carries for 87 rushing yards and two touchdowns. The two rushing touchdowns gave him nine on the season, surpassing Skip Hicks (eight in 1998) to set the Redskins' record for rushing touchdowns in a rookie season. The game was his' second multi-touchdown game of his career and his first since his NFL debut at New Orleans in Week 1... Started in a win at PHI (12/23) and gained 91 yards on 22 carries with one rushing touchdown. With the touchdown, he tied Pro Football Hall of Famer Charley Taylor for the Redskins' rookie record for total touchdowns in a season (10 in 1964). His 10 touchdowns this season mark the 12th double-digit rushing touchdown season in team history and the first since Clinton Portis in 2007 (11)... Started in a divisionclinching win vs. DAL (12/30) and rushed 33 times for 200 rushing yards with three touchdowns, all career highs. Finished the season with 1,613 yards, breaking Clinton Portis' team record for rushing yards in a season (1,516 in 2005). Finished second in the NFL in rushing yards (1,613) and rushing touchdowns (13) this season behind Minnesota's Adrian Peterson and Houston's Arian Foster, respectively. His three rushing touchdowns vs. DAL tied a Redskins' team record, marking the 22nd time a Redskin has rushed for three touchdowns in a game. The 200-yard performance was a Redskins rookie record and the first by a Redskin of any experience level since Gerald Riggs' team-record 221 yards on Sept. 17, 1989, vs. Philadelphia. The game was his seventh 100-yard rushing performance of the season, the most by a Redskin since Portis in 2005 (nine).

COLLEGE

Left Florida Atlantic as the school's all-time leading rusher, finishing his career with 3,529 career rushing yards... His 733 career carries and 27 career rushing touchdowns are also school records... Also added 30 receptions for 300 yards and four receiving touchdowns in his career... Finished his career with 16 games of 100 rushing yards or more, including six of his final eight games with the program... Played in 47 games at Florida Atlantic, starting 35... Twice named the University and the Athletic Department's 2012 Male Student Athlete of the Year... Was the team's Co-MVP for his play in 2011... As a senior, finished second in the Sun Belt in rushing yards (1,186) and was named second-team All-Sun Belt... As a junior, was 72 yards shy of becoming the first player in FAU history to post consecutive 1,000-yard seasons... As a sophomore in 2009, secured the Sun Belt rushing title and the school record with 1,392 rushing yards... Played for legendary coach Howard Schnellenberger, a former Redskins draft pick.

	YEAR-BY-YEAR STATS							
RUSH	IING							
Year	Team	GP	GS	Att	Yds	Avg	Lg	TD
2012	Was	16	16	335	1613	4.8		13
2013	Was	16	16	276	1275	4.6	45t	7
Caree	r	32	32	611	2888	4.7	45t	20
RECE	IVING							
Year	Team	GP	GS	No	Yds	Avg	Lg	TD
2012	Was	16	16	11	77	7.0	20	0
2013	Was	16	16	9	78	8.7	17	0
Caree	r	32	32	20	155	7.8	20	0
ADDI	TIONAL							
Fumb	les-Lost: 4-3 in 2	2012,	4-3 in	2013				
POST	SEASON							
Year	Team	GP	GS	Att	Yds	Avg	_	TD
2012	Was	1	1	16	80	5.0	18	0
NFL t	otals	1	1	16	80	5.0	18	0

CAREER HIGHS

SINGLE-GAME	
Carries:	33, vs. Dallas (12/30/12)
Rushing Yards:	200, vs. Dallas (12/30/12)
Long (Rushing):	45t. at Dallas (10/13/13)
Rushing Touchdowns:	3, vs. Dallas (12/30/12)
Receptions:	3, vs. NY Giants (12/01/13)
Receiving Yards:	27, vs. NY Giants (12/01/13)
Long (Receiving):	20, vs. Atlanta (10/07/12)

REDSKINS HISTORY

Top rushing seasons by yardage in team history: Player (Games) TD Season <u>Att.</u> <u>Yds</u> 1. ALFRED MORRIS (16) 2012 335 1,613 13 2. Clinton Portis (16) 2005 352 1,516 11 9 3. Clinton Portis (16) 2008 342 1,487 4. Stephen Davis (16) 2001 356 1,432 5

REDSKINS ROOKIE RECORDS

1999

290

1,405

17

5. Stephen Davis (14)

Player (Season) ALFRED MORRIS (2012) Reggie Brooks (1993)	Rushing Yards 1,613 1,063
Player (Season) ALFRED MORRIS (2012) Mike Thomas (1975)	Rushing Attempts 335 235
Player (Season) ALFRED MORRIS (2012) Skip Hicks (1998)	Rushing TD 13 8
Player (Season) ALFRED MORRIS (2012) Charley Taylor (1964)	Total TD 13 10

PERSONAL

Played in two all-star games, including the East/West Shrine game... Attended Pine Forest (Fla.) H.S., where he saw action on both sides of the ball... Rushed for 1,049 yards as a senior and recorded 17 touchdowns for the Eagles... Defensively, he recorded 147 tackles and five interceptions... Was named Northwest Florida MVP and first-team All-State and was a game MVP... Participated in the PSA All-Star Game... Was an exercise science major at FAU... Was a consistent member of the FAU Athletic Department's 3.0 GPA list... Son of Yvonne and Ronald Morris... Born in Pensacola, Fla on Dec. 12, 1988... Famously drives a 1991 Mazda 626 — referred to as "The Bentley" — which he purchased from his pastor while in college...

COMMUNITY

Was named the Redskins' 2013 Walter Payton Man of the Year for his contributions both on the field and in the community. Was so instrumental to the Washington Redskins Charitable Foundation's impact on area children that he contributed at the Leadership Council Meeting to help the Foundation achieve its mission... Participated in a surprise school visit to Glen Forest Elementary School in Fairfax, Va... Helped Macy's send 200 children back to school in style at the Macy's Back to School Shopping Spree... Received the "Role Model of the Year" Award from the National Conference on Citizenship... Attended the Salute to Play 60 Military challenge kickoff event at Joint Base Andrews... Contributed to the High School Football Forum... Volunteered at the All-Star Survivors Celebration at Redskins Park to support women battling breast cancer... Participated in Hometown Huddle, which helps motivate children to be active and adopt healthy eating habits... Participated in the Georgetown Pediatric Halloween Party, dressing up as Captain America and visiting children at Georgetown Hospital... Participated in Coca-Cola's Get the Ball Rolling Flag Football Experience... Worked with his teammates for the Kaiser Thriving Schools Play 60 Mini-Combine... Made a Play 60 Super School visit to Glebe Elementary School... Attended and distributed food at the Redskins' annual Harvest Feast event... Worked as a celebrity waiter for Ryan Kerrigan's Blitz for the Better Foundation fundraising event at Ruth's Chris Steak House... Attended Darrell Green's annual Christmas With The Redskins party... Volunteered during the Smashing Walnuts Foundation fundraiser in honor of Gabriella Miller... Assisted the Washington Redskins Charitable Foundation with the annual Skins Santa Shoppe event to distribute more than 1,000 toys to underserved youth.



MORGAN MOSES

TACKLE 6-6 | 318 DOB: 3/3/91



Rookie Virginia Meadowbrook H.S. (Richmond, Va.)

TRANSACTIONS

Selected by the Washington Redskins in the third round (66th overall) of the 2014 NFL Draft.

COLLEGE

Played at Virginia from 2010-13, starting 43 of the 48 career games in which he played — 30 at right tackle and 12 at left tackle... Received All-ACC third-team honors as a senior in 2013 while helping Kevin Parks become the Cavaliers' first 1,000-yard rusher in a season since 2004... Was a Coaches All-ACC honorable mention selection as a junior in 2012, starting 11 of 12 games and helping UVA amass more than 500 yards of total offense multiple times in a season for the first time since 2004... Was one of 13 players to start all 13 games for the Cavaliers in 2011... Appeared in 11 of Virginia's 12 games as a freshman, making his collegiate debut against Richmond. Made first collegiate start against UNC, becoming the seventh true freshman nationally to start at offensive tackle in 2010 when he started at right tackle against the Tar Heels.

PERSONAL

Attended Meadowbrook H.S. in Richmond, Va., and also played prep football at Fork Union Military Academy in 2009... Two-time all-state, all-region and all-district selection... Two-time Richmond Times-Dispatch first-team All-Met selection... Was a Parade and SuperPrep All-American who was rated as a four-star prospect by Rivals.com and Scout.com... Listed as the No. 2 player in Virginia for the class of 2009 by Rivals.com... Son of Marion and Morris Moses... Born March 3, 1991.



SANTANA MOSS

WIDE RECEIVER 5-10 | 193 DOB: 6/1/79



14th NFL Season Miami (Fla.) Carol City H.S. (Miami Gardens, Fla.)

HONOR ROLL

Offensive Captain (2011) Pro Bowl selection (2005 season) Second team *Associated Press* All-Pro (2005) Media Good Guy Award (2013)

MILESTONES

NFL debut: 11/18/01 (at MIA)... Redskins debut: 9/11/05 (vs. CHI)... 100th NFL game: 10/5/08 (at PHI)... 100th career start: 11/29/09 (at PHI)... First reception: 12/02/01 (vs. NE, 33 yards from Vinny Testaverde)... First receiving TD: 10/06/02 (vs. KC, 27 yards from Chad Pennington)... First multi-TD game receiving: 11/02/03 (vs. NYG, 3)... First 100-yard receiving game: 10/20/02 (vs. MIN, 111 yards)... First 150-yard receiving game: 11/07/04 (at BUF, 157)... First PR TD: 10/27/02 (vs. CLE, 63 yards)... First postseason receiving TD: 1/4/03 (vs. IND, 4 yards from Chad Pennington)... First postseason 100-yard receiving game: 1/8/05 (at SD, 100 yards)... First postseason PR TD: 1/15/05 (at PIT, 75 yards)... 500th career receiving yard: 11/18/07 (at DAL, 14 yards from Jason Campbell)... 10,000th career receiving yard: 11/17/13 (at PHI, 28 yards from Robert Griffin III)... 50th career receiving touchdown: 12/12/10 (vs. TB, 6 yards from Donovan McNabb)

TRANSACTIONS

Originally selected by the New York Jets in the first round (16th overall) of the 2001 NFL Draft... Traded to the Washington Redskins in exchange for WR Laveranues Coles on March 10, 2005... Re-signed by the Redskins on July 27, 2011... Re-signed by the Redskins on March 13, 2014.

PRO

Enters 2014 having played in 187 career games with 135 starts... Owns 722 career receptions for 10,167 receiving yards (14.1 avg.) and 66 touchdowns through the 2013 season... Has played in nine postseason games with five starts and totaled 36 receptions for 446 yards (12.4 avg.) and four touchdowns... Played first four professional seasons (2001-04) with the New York Jets and his last nine NFL campaigns with the Redskins (2005-13)... Enters 2014 ranking third in Redskins history in career receptions (571), fourth all-time in receiving yards (7,751) and seventh in receiving touchdowns (47)... Owns the Washington record for receiving yards in a single season (1,483 yards in 2005)... Led the Redskins in receiving yards in each of his first six seasons with the team (2005-10)... Has posted four seasons with more than 1,000 yards receiving in his career (2003 with the New York Jets, 2005, 2008 and 2010 with the Washington Redskins)... Has 113 career punt returns for 1,274 yards (11.3 avg.) with three touchdowns... Has been named Player of the Week on five occasions (three for offense and two for special teams)... Enters 2014 as one of only six active players to reach 10,000 career receiving yards (Reggie Wayne, Andre Johnson, Steve Smith, Larry Fitzgerald and Anquan Boldin.

YEAR-BY-YEAR

2013 (REDSKINS)

Played in all 16 games, making one start. Compiled 42 receptions for 452 yards (10.8 avg.) and two touchdowns on the season... Had five receptions for 54 yards (10.8 avg.) vs. PHI (9/9). Also added a nine-yard punt return... Caught three passes for 41 yards and a receiving touchdown at GB (9/15)... Posted 77 receiving yards on seven receptions (11.0 avg.) vs. DET (9/22)... Saw action as a reserve at OAK (9/29)... Caught two passes for 42 yards at DAL (20/13), surpassing the 7,500-yard mark with the Redskins, joining Art Monk, Charley Taylor and Gary Clark as the only players in team history to reach the milestone... Saw action in a reserve role vs. CHI (10/20)... Caught two passes for 20 yards (10.0 avg.) at DEN (10/27). .. Became the ninth active player to reach 700 receptions vs. SD (11/3), catching one pass for two yards. Also added one rush for 18 yards... At MIN (11/7), gained 13 yards on one reception, the 550th of his tenure in Washington, which passed Gary Clark (549) for third-most in team history... Caught two passes for 41 yards (20.5 avg.) at PHI (11/17), in the process becoming the seventh active player to reach 10,000 career receiving yards... Recorded three receptions for 27 yards (9.0 avg.) vs. SF (11/25). Also added a 13-yard punt return... Caught one pass for 15 yards and returned four punts for 35 yards (8.8 avg.) vs. NYG (12/1). Also added a 10-yard rushing attempt... Caught three passes for 30 yards (10.0 avg.) vs. KC (12/8)... Caught eight passes for 64 yards (8.0 avg.) and a late three-yard touchdown from Kirk Cousins at ATL (12/15). The touchdown was his 48th total touchdown as a Redskin, moving him into the Top 10 in team history... Caught two passes for 13 yards (6.5 avg.) vs. DAL (12/22). Returned three punts for 25 yards (11.7 avg.)... Started in a three-receiver set at NYG (12/29) and caught two passes for 13 yards (6.5 avg.). Also tied a career high with five punt returns, gaining 23 yards.

2012 (REDSKINS)

Played in all 16 regular season games with one start... Caught 41 passes for 573 yards (14.0 avg.) with a team-high eight receiving touchdowns, the third-best season touchdown total of his career... Started at wide receiver and caught three passes for 47 yards in a season-opening win at NO (9/9)... Caught three passes for 14 yards at STL (9/16)... Caught his first touchdown pass of the season on a three-yard out from Robert Griffin III vs. CIN (9/23), his only catch of the game... Had three catches for 33 yards at TB (9/30), including two crucial catches for 22 yards on the game-winning drive... Vs. ATL (10/7), caught two passes for a team-high 80 yards and one touchdown. His first reception was a 77-yard score in the fourth quarter to give the team a late lead on Kirk Cousins' first career touchdown pass. The catch was the 650th of his career. His second catch was the 500th reception of his tenure with the Redskins, making him the fourth player in team history to reach the milestone... Had a team-high four receptions for 46 yards vs. MIN (10/14)... Caught three passes for 67 yards (22.3 avg.) with two touchdowns at NYG (10/21). The first touchdown reception was his 40th as a Redskin; the second was the 60th in career (including his time with the Jets), making him the 70th player in NFL history with 60 receiving touchdowns. Was his eighth career game with two or more receiving touchdowns... Had four receptions for 21 yards (5.3 avg.) and caught a touchdown at PIT (10/28). His five receiving touchdowns through eight games matched the Redskins' individual season high from 2011 (Jabar Gaffney - five)... Had one catch for two yards vs. CAR (11/4)... Had one catch for a 61-yard touchdown in a win vs. PHI (11/18) and, in the process, became the ninth active receiver to



reach 9,500 career receiving yards... Caught four passes for 42 yards (10.5 avg.), including an acrobatic catch in the end zone for a six-yard touchdown reception in a Thanksgiving Day win at DAL (11/22)... Appeared at wide receiver in a win vs. NYG (12/3) on Monday Night Football... Caught three passes for 52 yards in a win vs. BAL (12/9)... Caught five passes for 57 yards (11.4 avg.) in a win at CLE (12/16)... Caught two passes for 26 yards (13.0 avg.) and caught his eighth touchdown of the season in a win at PHI (12/23). The touchdown was Moss' 45th as a member of the Redskins. Moss is one of only seven Redskins to catch 45 touchdowns with the organization... Had two catches for 22 yards (11.0 avg.) and one rush for two yards in a division-clinching win vs. DAL (12/30)... Had three catches for 19 yards (6.3 avg.) in NFC Wild Card Round vs. SEA (1/6).

2011 (REDSKINS)

Started at wide receiver vs. NYG (9/11), adding 76 yards on a team-high six receptions (12.7 avg)... Started at wide receiver vs. ARI (9/18) and caught five passes for 61 yards (12.2 avg.) and a touchdown, coming on the 600th reception of his career... Started at wide receiver at DAL (9/26) and caught five passes for a game-high 70 yards... Started at wide receiver at STL (10/2) and caught five passes for 39 yards (7.8 avg.) and one touchdown... Started at wide receiver vs. PHI (10/16) and caught two passes for 38 yards (19.0 avg.)... Started at wide receiver at CAR (10/23) and caught two passes for 17 yards (8.5 avg.) before getting injured in the first half... Was inactive at BUF (10/30), vs. SF (11/6), at MIA (11/13), and vs. DAL (11/20) with a hand injury... Started at wide receiver at SEA (11/27) and caught four passes for 29 yards (7.3 avg.)... Started at wide receiver vs. NYJ (12/4) and caught five passes for 42 yards (8.4 avg.). He became the fourth-leading receiver in Redskins history during the game... Started at wide receiver vs. NE (12/11) and caught three passes for 81 yards (27.0 avg.) and a touchdown. The touchdown reception was his 37th as a member of the Redskins, which tied him with Ricky Sanders for seventh-most in team history... Started at wide receiver at NYG (12/18) and caught two passes for 40 yards (20.0 avg.) and a touchdown. The touchdown moved him into sole possession of seventh-place in team history... Started at wide receiver vs. MIN (12/24) and caught four passes for 46 yards (11.5 avg.)... Started at wide receiver at PHI (1/1/12) and caught three passes for 45 yards (15.0 avg.).

2010 (REDSKINS)

Started all 16 regular season games... Finished the season with a team-leading 93 receptions for 1,115 yards and six touchdowns... Marked the sixth consecutive year he has led the team in receiving yards... Started at wide receiver and tied Chris Cooley for a team-high six receptions vs. DAL (9/12). Was second on the team with 77 receiving yards (12.8 avg.), including a 17-yard reception... Opened the game at wide receiver vs. HOU (9/19) and led the team in catches and yards with 10 for 89 (8.9 avg.). The 10 receptions were a season high... Led the team for the third consecutive game in receptions with six and amassed a season high 124 yards (20.7 avg.) at STL (9/26). Hauled in a 21-yard touchdown as well as a 56-yard pass in the game... Started at wide receiver at PHI (10/3), but was held to no catches and one rushing attempt for five yards... Tied Chris Cooley for a team-high seven receptions and led the team in receiving yards with 118 (16.9 avg.) vs. GB (10/10). Had a long catch of 52 yards, which was a game high... In backto-back weeks, led the team with eight receptions totaling 77 yards (9.6 avg.) vs. IND (10/17)... For the third consecutive week, hauled in a teamhigh 63 yards on five receptions (12.6 avg.) at CHI (10/24). Also added in a 24-yard touchdown pass in the first quarter... Caught a team-high six passes for 56 yards (9.3 avg.) at DET (10/31), including a long of 18 yards... Started at wide receiver and had three catches for 28 yards (9.3 avg.) vs. PHI (11/15)... Hauled in six receptions for a team-high 106 yards (17.7 avg.) at TEN (11/21). Caught a 5-yard touchdown pass in the first quarter and had a long reception of 48 yards... Tied Chris Cooley for a team-high five grabs while amassing 40 yards (8.0 avg.) vs. MIN (11/28)... Started at wide receiver at NYG (12/5) and made two receptions for 24 yards (12.0 avg.)... Had a game-high seven catches and led the team with 82 yards (11.7 avg.) vs. TB (12/12). Made a six-yard touchdown catch in the fourth quarter and had a long grab of 22 yards... Led the team with eight receptions on 72 receiving yards (9.0 avg.) at DAL (12/19). Hauled in two touchdown passes of 10 and five yards in the third and fourth quarter, respectively. This marked the first game that he had two or more touchdowns since 10/1/06 vs. JAX when he totaled three touchdown receptions... Tied Chris Cooley for a team-high five catches and led the team with 85 receiving yards (17.0 avg.) at JAX (12/26), including a long pass of 38 yards... Hauled in a game-high nine receptions for a team-leading 74 yards (8.2 avg.) vs. NYG (1/2).

2009 (REDSKINS)

Started all 16 regular season games... Finished the season with a team-leading 70 receptions for 902 yards and three touchdowns... Caught five passes for 47 yards at ATL (11/8), passing the 7,000 career receiving yard mark, one of only 15 active players (107 in NFL history) to accomplish the feat... Caught four passes for 28 yards and a touchdown at PHI (11/29), a game that marked his 100th career start... Caught six passes for 55 yards at SD (1/4), with his last reception marking his 500th career catch... Caught a season-high 10 passes for a career-high 178 yards and a touchdown at DET (9/27)... Caught two passes for 74 yards and a touchdown vs. TB (10/4), including a game-winning, season-long 59-yard touchdown catch in the third quarter, which marked the 18th catch of his career to cover at least 50 yards, 13 of which have gone for touchdowns... Prior to Moss, the last Redskins player to have touchdown catches of at least 50 yards in consecutive games was wide receiver Gary Clark on Dec. 6 and Dec. 13, 1987.

2008 (REDSKINS)

Started in all 16 regular season games... Finished second on the Redskins in receptions (79) and led the team in receiving yards (1,044) and touchdown receptions (6)... Tied for eighth in the NFC in receptions (79)... Was eighth in the NFC and 14th in the NFL receiving yards (1,044)... Had the third 1,000-yard receiving season of his career (second as a member of the Redskins)... Tied for 12th in the NFC in touchdown receptions (6)... Had three games with 100 or more yards receiving vs. New Orleans (9/14), at DAL (9/28) and at DET (10/26)... Totaled 16 plays of 20 or more yards from scrimmage (15 receptions and one rushing play in 2008)... Had a receiving touchdown in six consecutive games dating back to the 2007 regular season and postseason - vs. ARI (9/21/08); vs. NO (9/14/08); at NYG (9/4/08); at SEA (1/5/08); vs. DAL (12/30/07) and at MIN (12/23/07)... His sixth straight game with a receiving touchdown against ARI (9/21) tied a club record with WR Bobby Mitchell, who accomplished this feat in 1964... Marked the second-longest touchdown streak of Moss' career (had seven straight games with a receiving touchdown from October 12 - November 23, 2003)... Had a team-high seven receptions for 164 yards vs. New Orleans (9/14) – marking the second-highest single-game yardage total of his career... Hauled in the go-ahead 67-yard touchdown reception in the fourth quarter against the Saints... Posted seven receptions for 75 yards, including the go-ahead 17-yard touchdown reception against ARI (9/21)... Had a 50-yard touchdown catch among his season-high nine receptions for 140 yards at DET (10/26)... Returned just his second punt of the season for an 80-yard touchdown at DET (10/26) and was named NFC Special Teams Player of the Week (fifth overall career honor for Player of the Week, three for offense and two for special teams)... Marked his third career punt return for a touchdown (and first as a member of the Redskins) in the regular season and his first since November 3, 2002 at SD... Became the first Redskins player to return a punt for a touchdown since Antwaan Randle El vs. Indianapolis... Became the first player since Chicago's Devin Hester in 2007 to record an 80-yard punt return for a score and a 50-yard touchdown reception in the same game.

2007 (REDSKINS)

Started in 14 regular season games and one postseason contest at SEA (1/5)... Missed two games with a heel injury vs. DET (10/7) and vs. PHI (11/11)... Led all Redskins wide receivers in receptions (61), receiving yards (808) and touchdowns (3)... Recorded a season-high nine receptions for 121 yards at DAL (11/18)... Totaled eight catches for 115 yards and one



touchdown vs. DAL (12/30).

2006 (REDSKINS)

Had 55 receptions for 790 yards (14.4 avg.) and six touchdowns... Recorded his third career three-touchdown game against JAX (10/1), which included the overtime game-winning 68-yard touchdown reception... Named cowinner of the B.J. Blanchard Award (along with DE Phillip Daniels) – an honor given annually to a Redskins player who best helps the local media do their job.

2005 (REDSKINS)

Started all 16 regular season games... Earned his first trip to the Pro Bowl... Led the Redskins in receptions (84), receiving yards (1,483) and average yards per catch (17.7) and was second on the team with nine touchdowns... Had a career high in receptions (84) and receiving yards (1,483)... Established a new franchise record for the most receiving yards in a singleseason with 1,483 (previous mark of 1,436 was set by Bobby Mitchell in 1963)... Finished second in the NFL in receiving yards behind Carolina's Steve Smith and was sixth in the NFC and 10th in the NFL in receptions... Hauled in two touchdown receptions of 39 and 70 yards, respectively, from QB Mark Brunell in the final 3:46 of regulation to lead the Redskins to a thrilling 14-13 victory at DAL (9/19)... Is ranked fifth in club history in receptions in a single season (84)... Also tied for eighth in club history in receiving touchdowns in a single season (9)... Finished with five receptions for 159 yards (31.8 avg.) to lead Washington to its first win over Dallas at Texas Stadium since 1995... Earned NFC Offensive Player of the Week honors twice: at DAL (9/19) and against the NYG (12/24)... Tied his career high with 10 receptions for a career-high 173 yards and two touchdowns at KC (10/16)... Posted longest touchdown reception (78 yards) of his career at KC (10/16).

2004 (JETS)

Played in 15 regular season games and two playoff contests... Tied for second on the Jets (Jerald Sowell) with 45 receptions and led the team with 838 yards (18.6 avg.) and five touchdowns.

2003 (JETS)

Caught 74 passes for 1,105 yards (fifth in the AFC) and became just the sixth player in Jets history to catch 10 touchdowns in a season... Played in 16 regular season games with 12 starts... Crossed over the 1,000-yard receiving mark for the first time in his career as he caught five passes for 52 yards and returned one punt for eight yards against NE (12/20)... Caught three passes for 67 yards, including a 48-yard TD pass that set a new Jets record for the most consecutive games with a TD reception (six) at IND (11/16).

2002 (JETS)

Played in 15 games, with three starts... Led the AFC with a 16.5-yard average on 25 punt returns including two touchdowns... Had 30 receptions for 433 yards (14.4 avg.) and four touchdowns.

2001 (JETS)

Was inactive for 11 games due to torn cartilage in his left knee, an injury suffered in training camp... Returned after surgery to play in five games and finished the season with two receptions for 40 yards and six punt returns for 82 yards.

COLLEGE

Owns the University of Miami's all-time record with 2,546 receiving yards, topping the old mark of 2,423 yards set by Michael Irvin (1985-87)... Played in 41 games with 31 starts from 1997-2000. Was an All-Big East Conference first-team choice as a senior... Became the first player to earn Big East Offensive and Special Teams Player of the Year honors in the same season... Was a standout performer on Miami's track team and captured both the

	YEA	AR-I	BY-Y	YEA	R ST	TATS		
RECE	IVING							
Year	Team	GP	GS	No	Yds	Avg	Lg	TD
2001	NYJ	5	0	2	40	20	33	0
2002	NYJ	15	3	30	433	14.4	47	4
2003	NYJ	16	12	74	1105	14.9	65t	10
2004	NYJ	15	14	45	838	18.6	69t	5
2005	Was	16	16	84	1483	17.7	78t	9
2006	Was	14	14	55	790	14.4	68t	6
2007	Was	14	14	61	808	13.2	49	3
2008	Was	16	16	79	1044	13.2	67t	6
2009	Was	16	16	70	902	12.9	59t	3
2010	Was	16	16	93	1115	12	56	6
2011	Was	12	12	46	584	12.7	49t	4
2012	Was	16	1	41	573	14	77t	8
2013	Was	16	1	42	452	10.8	28	2
Caree	r	187	135	722	10167	14.1	78t	66
RUSH		CD	66		37.1			TIP.
Year	Team	GP	GS	Att	Yds	Avg	Lg	TD
2001	NYJ	5	0	1	-6	-6	-6	0
2002	NYJ	15	3	7	48	6.9	14	0
2003	NYJ	16	12	10	67	6.7	25	0
2004	NYJ	15	14	6	18	3	12	0
2005	Was	16	16	3	-3	-1	3	0
2006	Was	14	14	7	82	11.7	35	0
2007	Was	14	14		13	4.3	11	0
2008	Was Was	16 16	16 16	1	27	27 4	27 6	0
2009		16	16	2 5	8 -6	-1.2	7	0
2010 2011	Was Was	12	12	0	0		-	0
2011	Was	16	12	3	14	- 4.7	12	0
2012	Was	16	1	3	25	8.3	18	0
Caree		187	135	51	287	5.6	35	0
0200	-	10,	100	-				Ŭ
KICK	RETURN							
Year	Team	KR	Yds	Avg	Lg	TD		
2001	NYJ	0	0	-	-	0		
2002	NYJ	0	0	-	-	0		
2003	NYJ	0	0	-	-	0		
2004	NYJ	0	0	-	-	0		
2005	Was	0	0	-	-	0		
2007	Was	1	12	12.0		0		
2008	Was	1	26	26.0		0		
2009	Was	0	0	-	-	0		
2013	Was	1 3	15 5 2	15.0		0		
Caree	r	3	53	17.7	26	0		
PUNT	Γ RETURN							
Year	Team	PR	Yds	Avg	Lg	TD		
2001	NYJ	6	82	13.7		0		
2002	NYJ	25	413	16.5		2		
2003	NYJ	30	332	11.1	47	0		
2004	NYJ	27	225	8.3	46	0		
2005	Was	7	40	5.7	14	0		
2007	Was	0	0	-	-	0		
2008	Was	6	124	20.7	80t	1		
2009	Was	11	52	4.7	11	0		
2013	Was	18	130	7.2	18	0		
Caree	r	130	1398	10.8	80t	3		

ADDITIONAL

Fumbles-Lost: 2-0 in 2002, 4-2 in 2003, 2-0 in 2004, 3-1 in 2005, 2-0 in 2006, 2-2 in 2007, 1-1 in 2008, 2-1 in 2009, 3-2 in 2010, 2-1 in 2012, 2-2 in 2013



triple jump and the long jump at the 2000 Big East Conference Outdoor Track & Field Championships... Named the Most Outstanding Field Performer for the 2000 Big East Outdoor Track & Field championships and won the 1999 Big East Indoor 60-meter championship, while establishing a conference record (6.83)... Was a member of the 400-meter relay team that captured first place at the 1999 Big East Outdoor Track & Field Championships.

PERSONAL

Earned third team All-State honors following his senior season at Carol City (Fla.) H.S. after leading the team with 25 receptions for 600 yards and 12 touchdowns as a senior, and amassing 450 yards on 12 kickoff returns with one touchdown... Ran track and was a two-time state champion in the triple jump... Set a school record in the triple jump with a leap of 48'6" and won the state title in the long jump during his junior season... Majored in liberal arts at the University of Miami... In 2002, he and brother Sinorice started the Moss Foundation, which is dedicated to strengthening and improving, physically and spiritually, the children in America... In 2009, through the Washington Redskins Charitable Foundation participated in Hometown Huddle, played video games with U.S. troops stationed overseas with Pro vs. GI Joe, handed out coats to needy local youth with Randle El Warms Up Washington's Youth... In 2008, participated in a national public service announcement in conjunction with the National Football League and the United Way for the 1st Down for Fitness program - an initiative that promotes importance of young kids staying fit by exercising... Hosted the Moss Brothers Celebrity Weekend in Miami for the past decade along with his brother Sinorice - a weekend focused on visiting and spending time with youth in South Florida. The weekend includes a cookout, a football clinic, a charity basketball or softball game and an autograph session with current and former NFL and NBA players... In the offseason, Moss' training regimen includes martial arts and a kick-boxing program... Has two sons, Santana, Jr. and Savion, and two daughters, Saniya and Sienna.

CAREER HIGHS

SINGLE-GAME	
Receptions:	10, four times, last vs. Houston (09/19/10)
Receiving Yards:	178, at Detroit (09/27/09)
Long (Receiving):	78t, twice, last vs. Atlanta (10/07/12)
Receiving Touchdowns:	3, three times, last at JAX (10/01/06)
Carries:	3, at Minnesota (09/11/06)
Rushing Yards:	33, vs. Tennessee (10/15/06)
Long (Rushing):	35, vs. Tennessee (10/15/06)
Kick Returns:	1, twice, last vs. Cleveland (10/19/08)
Kick Return Yards:	26, vs. Cleveland (10/19/08)
Kick Return Long:	26, vs. Cleveland (10/19/08)
Punt Returns:	5, twice, last at NYG (12/29/13)
Punt Return Yards:	116, at San Diego (11/03/02)
Punt Return Long:	80t, at Detroit (10/26/08)
Punt Return Touchdowns:	1, three times, last at DET (10/26/08)
SINGLE-SEASON	
Receptions:	93 (2010)
Receiving Yards:	1,483 (2005)
Receiving Touchdowns:	10 (2003)
Carries:	10 (2003)
Rushing Yards:	82 (2006)
Kick Returns:	1 (twice, 2007 and 2008)
Kick Return Yards:	26 (2008)
Punt Returns:	30 (2003)
Punt Return Yards:	413 (2002)
Punt Return Touchdowns:	2 (2002)

	POSTSEASON STATS								
POST	SEASON RECE	IVIN	G						
Year	Team	GP	GS	No	Yds	Avg	Lg	TD	
2001	NYJ	1	0	1	20	20.0			
2002	NYJ	2	0	9	87	9.7	17	1	
	NYJ	2	2	8	131	16.4	47t	1	
2005	Was	2	2	9	121	13.4	39	1	
2007	Was	1	1	6	68	11.3	30t	1	
	Was	1	0	3		6.3		0	
NFL t	otals	9	5	36	446	12.4	47t	4	
	SEASON RUSH								
	Team	No	Yds		Lg				
	NYJ	2				0			
2005	Was	2	12	6.0	11	0			
Caree	r	4	44	11.0	25	0			
	SEASON KICK								
Year	Team	KR		0	Lg				
	NYJ	2	40	20.0		_			
Caree	r	2	40	20.0	21	0			
	SEASON PUNT								
	Team	PR	Yds	U	Lg				
2002	NYJ	2	6	3.0	6	0			
2004	NYJ	5	83	16.6	75t	1			

REDSKINS	ALL-TIME	RECEPTIONS
 	mom. r	*****

12.7 75t

PLAYER	TOTAL	YEARS
Art Monk	888	1980-93
Charley Taylor	649	1964-77
SANTANA MOSS	567	2005-13
Gary Clark	549	1985-92

REDSKINS ALL-TIME RECEIVING YARDS

PLAYER	TOTAL	YEARS
Art Monk	12,026	1980-93
Charley Taylor	9,110	1964-77
Gary Clark	8,732	1985-92
SANTANA MOSS	7,725	2005-13
Bobby Mitchell	6,492	1962-68

REDSKINS 1.000-YARD SEASONS


PLAYER	TOTAL	YEARS
Gary Clark	5	1986-87, 89-91
Art Monk	5	1984-86, 89, 91
Henry Ellard	3	1994-96
SANTANA MOSS	3	2005, 08, 10

REDSKINS TEAM LEADER

Most seasons leading the Redskins in receiving yards:

PLAYER	TOTAL	YEARS
Charley Taylor	8	1966-69, 72-75
Art Monk	6	1980, 81, 84-85, 89, 91
SANTANA MOSS	6 *	2005-10
Hugh Taylor	6*	1949-54
*consecutive		

Career



TRENT MURPHY

LINEBACKER 6-5 | 258 DOB: 12/20/90



Rookie Stanford Brophy College Prep (Phoenix, Ariz.)

TRANSACTIONS


Selected by the Washington Redskins in the second round (47th overall) of the 2014 NFL Draft.

COLLEGE

Played at Stanford from 2009-13, starting 42 of the 44 career games in which he appeared... Finished career with 32.5 career sacks (third in Stanford history) and 52.5 career tackles for loss (fifth)... Was a consensus All-American as a redshirt senior in 2013, earning first-team honors from Walter Camp, AFCA, FWAA, SI.com, ESPN.com, Phil Steele and The Sporting News, as well as second-team honors from the Associated Press, USA Today, Athlon Sports and CBSSports.com after leading the nation with 15.0 sacks. Team captain recorded 62 tackles (37 solo), two forced fumbles, six pass breakups and one blocked kick in addition to adding a 30-yard interception return for touchdown against Washington State... Was an All-Pac-12 performer at defensive end in 2012, starting all 14 games and leading the Cardinal with 10.0 sacks, the program's most since 2004. Notched his first career interception at Washington and returned it 40 yards for a touchdown. Earned the Jack Huston Award for exceptional performance and unheralded efforts... Started all 13 games and posted 40 tackles and 6.5 sacks in 2011... Limited by injury to two games in 2010 after not appearing in game action in 2009... Also participated in track and field in spring 2011, throwing a 158-5 in discus at the Payton Jordan Invitational.

PERSONAL

Attended Brophy College Preparatory in Phoenix, where he was the Arizona Republic All-State Defensive Player of the Year in 2008... Posted 59 tackles, 9.5 sacks, three fumble recoveries and two blocked field goals as a team captain as a senior... Helped team to runner-up Arizona Division 5A1 finish as a senior one year after winning a state title as a junior... Also lettered in basketball and track. Was a state champion in discus after throwing 193, a school record... Rated as the nation's 41st-best strong side defensive end and 19th-best recruit in Arizona by Rivals.com... Majored in science, technology and society and minored in political science... Hobbies include team roping, volunteering, steer wrestling, fishing and spending time with family... Full name: Trenton Allen Murphy... Son of Jerry and Laurie Murphy... Older sister, Kayli, played basketball at Arizona State... Born Dec. 20, 1990.



BRIAN ORAKPO

LINEBACKER 6-4 | 257 DOB: 7/31/86



6th NFL Season Texas Lamar H.S. (Houston, Texas)

HONOR ROLL

Three-time Pro Bowler (2009, 2010, 2013 seasons) PFW/PFWA All-Rookie Team (2009)

MILESTONES

NFL debut: 9/13/09 (at NYG)... First sack: 9/27/09 (at DET, Matthew Stafford)... First multi-sack game: 11/15/09 (vs. DEN, 1.5)... First FF: 12/13/09 (at OAK, JaMarcus Russell)... First FR: 10/30/11 (at BUF, Ryan Fitzpatrick)... 30th sack: 9/15/13 (at Green Bay, Aaron Rodgers)... First INT: 10/20/13 (vs. CHI, Jay Cutler)... First INT TD: (10/20/13, 29 yards, Jay Cutler)

TRANSACTIONS

Selected by the Washington Redskins in the first round (13th overall) of the 2009 NFL Draft... Signed franchise tender on March 27, 2014.

PRO

Enters 2014 having played in 64 career regular season games with 64 starts... Credited by STATS, LLC with 231 tackles (156 solo), 39.5 sacks, six forced fumbles, three fumble recoveries and one interception (returned for a touchdown) through the 2013 season... In 2009, earned a Pro Bowl berth and set a Redskins rookie record for sacks and led all NFL rookies in sacks (11)... Led or tied for the team lead in sacks in each of his first three seasons with the Redskins before spending most of 2012 on the Reserve/Injured list... Climbed to fifth on the Redskins' all-time sack list with 39.5 in his first five NFL seasons from 2009-13.

YEAR-BY-YEAR

2013 (REDSKINS)

Started all 16 games one season removed from injury, earning his third career Pro Bowl berth after leading Washington with 10.0 sacks... Also added the first interception and first touchdown of his career... Started at outside linebacker and had three solo tackles vs. PHI (9/9)... Started at GB (9/15) and registered five tackles (five solo) with one sack, pushing him past the 30-sack milestone for his career... Started and had five tackles (two solo) vs. DET (9/22)... Started at OAK (9/29), registering four tackles (three solo), two passes defensed and two sacks... Started and helped hold the Cowboys to their lowest offensive yardage total in 45 games at DAL (10/13)... Started vs. CHI (10/20), and in addition to his four tackles (two solo), he added the first interception of his career, which he returned 29 yards for his first career touchdown. The pick was the first of his life at any level... Started and recovered a Peyton Manning fumble to set up a Redskins touchdown at DEN (10/27)... Started and recorded five tackles (two solo) vs. SD (11/3)... Started at MIN (11/7), recording three tackles (two solo) including a sack... Started at PHI (11/17) and recorded five tackles (four solo) including 1.5 sacks... Started vs. SF (11/25) and posted three tackles (two solo), including a sack that pushed him past Dave Butz (35.5) for fifth-most on the team's all-time sack list... Started vs. NYG (12/1), posting six tackles (four solo) and two sacks... Started and registered seven tackles (five solo) vs. KC (12/8)... Started and posted a team-high eight tackles (career-high six solo) including 1.5 sacks and a fumble recovery at ATL (12/15)... Started and contributed two

solo tackles vs. DAL (12/22) before leaving the game with an injury... Inactive with a groin injury at NYG (12/29).

2012 (REDSKINS)

Played in and started two games before suffering a season-ending injury to his pectoral... Was credited by the coaching staff with eight tackles (six solo) in those games... Started at outside linebacker at NO (9/9), adding two solo tackles and three passes defensed in a season-opening win... Started at outside linebacker at STL (9/16) and registered three tackles and a sack-fumble before leaving the game with an injury... Placed on the Reserve/Injured list on Sept. 18.

2011 (REDSKINS)

Started in all 16 games... Led the team in sacks (9.0) for the third consecutive season... Finished with 66 tackles (40 solo)... Named the NFC's Defensive Player of the Week during Week 4 after posting five tackles, 2.5 sacks, one forced fumble and three quarterback hits... Started at right outside linebacker and recorded three tackles (two solo) vs. NYG (9/11). Also recorded the first field goal block of his career... Started at right outside linebacker vs. ARI (9/18) and finished with one solo tackle, one sack and a forced fumble... Started at right outside linebacker at DAL (9/26) and recorded one tackle... Started at right outside linebacker at STL (10/2) and recorded five tackles (four solo), 2.5 sacks and one forced fumble, earning NFC Defensive Player of the Week honors for Week 4... Started at right outside linebacker vs. PHI (10/17) and recorded six tackles (three solo) and one pass defensed... Started at right outside linebacker at CAR (10/23) and recorded seven tackles (three solo) and one sack... Started at right outside linebacker at BUF (10/30) and recorded six tackles (four solo) and one fumble recovery... Started at right outside linebacker vs. SF (11/6) and recorded five tackles (four solo) and one sack... Started at right outside linebacker at MIA (11/13) and recorded two tackles (two solo)... Started at right outside linebacker vs. DAL (11/20) and recorded six tackles (four solo)... Started at right outside linebacker at SEA (11/27) and recorded four tackles (three solo), one sack and one pass defensed... Started at right outside linebacker vs. NYJ (12/4) and recorded four tackles (three solo) and one pass defensed... Started at right outside linebacker vs. NE (12/11) and recorded one solo tackle... Started at right outside linebacker at NYG (12/18) and recorded two tackles, one sack and one pass defensed... Started at right outside linebacker vs. MIN (12/24) and recorded nine tackles (three solo)... Started at right outside linebacker at PHI (1/1/12) and recorded three tackles (one solo) and one forced fumble.

2010 (REDSKINS)

Played and started in 15 regular season games... Amassed 78 tackles (62 solo), 8.5 sacks and one forced fumble... Named to his second Pro Bowl... Led the team in sacks (8.5)... Started at linebacker vs. DAL (9/12) and recorded two tackles (two solo) as well as three quarterback pressures. Forced a holding penalty which negated what would have been the game tying touchdown with time expiring in the fourth quarter. Helped hold the Dallas offense to seven points. Contributed to a rush defense which held both Marion Barber and Felix Jones under 40 yards rushing... Started at linebacker vs. HOU (9/19). Totaled six tackles (six solo) and a sack. His sack of quarterback Matt Schaub marked the 12th of his career. Also added a pass defensed... Started at linebacker at STL (9/26). Had seven tackles (six solo) and one sack. This marked the first time he has had sacks in consecutive games since Weeks 9 and 10 of 2009... Started at linebacker and had six

ORAKPO 98

tackles (six solo) at PHI (10/3). Also had two quarterback hurries. Helped limit running back LeSean McCoy to 64 rushing yards... Started at linebacker vs. GB (10/10) and had five tackles (five solo) and two sacks. Became the first Redskin to register multiple sacks in the same game since Andre Carter had two in Week 14 of the 2009 season at OAK... Started at linebacker vs. IND (10/17) and totaled three tackles (three solo), one sack, four quarterback pressures and one forced fumble... Started at linebacker at CHI (10/24) and totaled six tackles (five solo), two sacks and three quarterback pressures. This marked the third consecutive game in which he recorded a sack, the first time in his career he has done so... Started at outside linebacker at DET (10/31). Had six tackles (three solo), including one for a loss, and three quarterback pressures... Started at outside linebacker vs. PHI (11/15). Had nine tackles (six solo) and half a sack... Started at outside linebacker at TEN (11/21). Registered seven tackles (six solo), including two tackles for a loss. Also had two quarterback pressures... Started at outside linebacker vs. MIN (11/28). Amassed six tackles (six solo) and one sack. His sack in the second quarter gave him 8.5 on the season, coupled with his 11 as a rookie last year, he became the first Redskin since Ken Harvey in 1996 and 1997 to register at least eight sacks in consecutive seasons... Started at outside linebacker at NYG (12/5). Totaled six tackles (four solo) and one quarterback pressure... Started at outside linebacker vs. TB (12/12). Had three tackles (one solo) and three quarterback pressures... Started at outside linebacker at DAL (12/19) and had two tackles before leaving the game in the second quarter with an injured hamstring and groin... Declared inactive at JAX (12/26) with an injured hamstring... Started at outside linebacker vs. NYG (1/2). Totaled four tackles (three solo) and three quarterback pressures.

2009 (REDSKINS)

Played and started in 16 regular season games... Totaled 61 tackles (40 solo), 11 sacks and four tackles for loss... Named to the Pro Bowl... Finished fourth in balloting for the Associated Press Defensive Rookie of the Year award... Set a Redskins rookie record for sacks (11), surpassing the previous high of six shared by Dean Hamel (1985) and Andre Collins (1990)... Led all NFL rookies in sacks (11)... Finished tied for fourth in the NFC and tied for seventh in the NFL in sacks (11)... Became just the 13th rookie over the last 15 years to record a double-digit sack season... Made the seamless transition from playing the defensive end position in college to the linebacker position in his rookie NFL season... Recorded first career sack against DET (9/27)... Became the first Redskin rookie to have at least a half-sack in four straight games (at DET, 9/27; vs. TB, 10/4; at CAR, 10/11 and vs. KC, 10/18)... Posted two sacks at ATL (11/8), marking the first multi-sack game of his career... Tied a club record with four sacks at OAK (12/13)... Became the first NFL rookie to record four sacks in a game since Cornelius Bennett on Dec. 27, 1987... His 44 yards lost on the four sacks at OAK were the most in one game since the statistic began being tracked in 1994... Earned the Pepsi NFL Rookie of the Week award for his performance at OAK... Coupled with Andre Carter's two sacks at OAK (12/13) the pair became only the second duo in Redskins history to combine for six sacks in the same game, joining Phillip Daniels and Marcus Washington, who accomplished that feat on December 18, 2005.

COLLEGE

Won the Nagurski Trophy (nation's top defensive player), Lombardi Award (nation's top lineman), Hendricks Award (nation's top defensive end) and was a finalist for the Lott Trophy (defensive IMPACT player of the year) in 2008... One of the strongest members of the Longhorn team who was named the nation's top workout warrior by ESPN; he bench presses 515 pounds, squats 600 pounds and power cleans 380 pounds... A unanimous first-team All-America selection by the American Football Coaches Association, Associated Press, Football Writers Association of America, Sporting News and Walter Camp Football Foundation... The consensus Big 12 Defensive Player of the Year and unanimous first-team All-Big 12 selection; was also named a 2008 preseason Playboy All-American... Posted 132 tackles (93 solo), 22 sacks (tied for 10th on UT's all-time list), 38 tackles

for a loss, 62 pressures, six passes defensed, six forced fumbles and one fumble recovery during his career... Was named the Lott Trophy IMPACT Player of the week twice for his performances against Arkansas and No. 1 Oklahoma... Battled a knee injury for the entire 2007 season, but capped the year by earning Defensive MVP honors at the Holiday Bowl... Earned one of UT's Frank Medina Rehabilitation Awards and was named one of the Longhorns' Outstanding Defensive Ends during his junior year... Named one of the Lowe's Most Improved Defensive Players following his sophomore season after recording 26 tackles, six tackles for loss and 4.5 sacks... Was named Defensive Freshman of the Year and first-team Freshman All-America by The Sporting News... Earned Big 12 Defensive Freshman of the Year from the league's coaches and The Sporting News... Also earned honorable mention All-Big 12 honors from the Big 12 coaches after recording 27 tackles and four tackles for loss during his freshman season... A key member of a 2005 UT defense that ranked 10th nationally in total defense (302.9 ypg), eighth in scoring defense (16.4 ppg), eighth in passing defense (172.0 ypg) and 33rd in rushing defense (130.9 ypg).

PERSONAL

A member of UT's Athletic Director's Honor Roll (Spring 2008) and was a prep honor roll student who posted better than a 3.0 GPA... Graduated with a degree in youth and community studies in May 2009... Played for the Lamar (Texas) H.S. Redskins under Coach Tom Nolan and was a three-year letterman and starter at defensive end as a sophomore, junior and senior... A two-time first-team all-district selection and was part of a Lamar squad that posted at least nine victories all three years (29-8 record)... Posted 36 tackles, 12 TFL and nine sacks but missed one-third of games due to injury... Was active in Texas' community service program and participated in the Teen Summit program, promoting voting as a part of the youth council... Tabbed second-team All-Greater Houston and first-team all-district 18-5A as a junior and senior... Also played high school basketball during his freshman through junior years... Born in Houston, Texas.

COMMUNITY

Annually hosts The Brian Orakpo Leukemia Golf Classic to raise money for the National Capital Area Chapter of the Leukemia and Lymphoma Society... In 2011, helped Fuel Up to Play 60 encourage students to play for 60 minutes daily and fuel up with healthy foods... Helped make a child's dream come true with Make-A-Wish Foundation... In 2010, participated in the A.C.E.S. Foundation Bowling Fundraiser, 'Stuff a Backpack' School Supply Distribution Event, Redskins Read Book Club, Fuel Up to PLAY 60 and a PLAY 60 Super School Visit... During his rookie season, participated in the "1st Down for Fitness," which focused on healthy eating and active lifestyles among area youth. Also helped area high school football players focus on being successful on the field, in the classroom and in the workplace during the "4th & Life High School Football Forum"... Was featured on the cover of Washington Life Magazine, along with Washington Nationals All-Star third baseman Ryan Zimmerman and D.C. United midfielder Santino Quaranta in the summer of 2009... Son of Gloria and Arthur... Has a brother, Michael, who played collegiately at Colorado State and Texas State, and a sister, Jennifer... Married to his wife, Bitura, and has one son, Brian Jr., and one daughter, Brianna.

CAREER HIGHS SINGLE-GAME **Total Tackles:** 8, twice, last at Atlanta (12/15/13) **Solo Tackles:** 6, at Atlanta (12/15/13) Sacks: 4, at Oakland (12/13/09) Interceptions: 1, vs. Chicago (10/20/13) Passes Defensed: 3, at New Orleans (09/09/12) **Forced Fumbles:** 1, six times, last time at STL (09/19/12) **Fumble Recoveries:** 1, three, last at Atlanta (12/15/13) SINGLE-SEASON **Total Tackles:** 60 (2011 and 2013) **Solo Tackles:** 43 (2013) Sacks: 11 (2009) Passes Defensed: 5 (2011) **Forced Fumbles:** 3 (2011) **Fumble Recoveries:** 2 (2013)

EFENSE	0	00	pp. 1	0.1	0 1	TA 175	DD
Team	G	GS	Tack	Solo	Sack	INT	PD
009 Was	16	16	50	37	11	0	2
010 Was	15	15	56	36	8.5	0	2
011 Was	16	16	60	35	9	0	5
012 Was	2	2	5	5	1	0	3
013 Was	15	15	60	43	10	1	4
Career	64	64	231	156	39.5	1	16
Tackle stats a	Ü	to STA	TS, LLC				

INT Touchdowns: 1 in 2013



NILES PAUL

TIGHT END 6-1 | 241 DOB: 8/9/89



4th NFL Season Nebraska North H.S. (Omaha, Neb.)

MILESTONES

NFL debut: 9/11/11 (vs. NYG)... First reception: 10/23/11 (at CAR, 14 yards from John Beck)... First receiving TD: 11/22/12 (at DAL, 29 yards from Robert Griffin III)

TRANSACTIONS

Selected by the Washington Redskins in the fifth round (155th overall) of the 2011 NFL Draft.

PRO

Former wide receiver who made the transition to tight end in 2012 and is one of the league's premier gunners in punt coverage... Handled kick return duties down the stretch run of Washington's 2012 NFC East championship season... One of the league's most lethal punt coverage gunners... Enters 2014 having previously appeared in 44 games with 10 starts... Had 14 catches for 228 yards (16.3 avg.) and one touchdown through 2013.

YEAR-BY-YEAR

2013 (REDSKINS)

Played in 15 games, making four starts... Caught four passes for 51 yards (12.8 avg.) and contributed significantly on special teams... Saw action in a reserve role and on special teams vs. PHI (9/9), at GB (9/15) and vs. DET (9/22)... Caught two passes for 20 yards (10.0 avg.) at OAK (9/29)... Had a nine-yard kick return at DAL (10/13)... Contributed on offense and special teams vs. CHI (10/20) and at DEN (10/27)... Started in a three-tight-end set vs. SD (11/3), catching one pass for six yards and adding a 24-yard kickoff return... Returned three kickoffs for 74 yards (24.7 avg.) at MIN (11/7)... Returned one kickoff for 23 yards at PHI (11/17)... Returned six kickoffs for 102 yards (17.0 avg.), both career highs, vs. SF (11/25)... Inactive with an illness vs. NYG (12/1)... Started at fullback and caught one pass for 25 yards vs. KC (12/8). Also returned eight kickoffs for 179 yards (22.4 avg.) including a season-long 39-yard return... Saw action at ATL (12/15), vs. DAL (12/22) and at NYG (12/29).

2012 (REDSKINS)

Played in 16 regular season games with four starts, posting career highs in receptions (eight), receiving yards (152) and receiving touchdowns (one)... Saw action on special teams and at tight end in a season-opening win at NO (9/9)... Started at tight end — his first career start at that position — and had three receptions for 13 yards (4.3 avg.)... Saw action at tight end and on special teams vs. CIN (9/23)... Played at tight end and on special teams, catching one pass for 30 yards on a flea flicker at TB (9/30)... Started at tight end and played special teams vs. ATL (10/7)... Played tight end and special teams and had a highlight-reel hit on punt returner Marcus Sherels vs. MIN (10/14)... Saw action at tight end at NYG (10/21) and had his first career rushing attemp for -1 yard... Saw action as a reserve at PIT (10/28), catching one pass for a career-long 37 yards... Had one catch for 22 yards vs. CAR (11/4)... Started at tight end and played on special teams in a win vs. PHI (11/18)... Had one catch in a Thanksgiving Day win at DAL (11/22), hauling in a 29-yard pass from Robert Griffin III for the first touchdown of his career... Started and had one reception for no gain in a win vs. NYG on Monday Night Football (12/3). Also returned a kickoff 39 yards in the second quarter, a career long... Had two kick returns for 37 yards (18.5) in a win vs. BAL (12/9)... Saw action at tight end and on special teams in a win at CLE (12/16)... Had one catch for 21 yards and three kick returns for 56 yards (18.7 avg.) in a win at PHI (12/23)... Had three kick returns for 98 yards (30.7 avg.) with a long of 48 in a division-clinching win vs. DAL (12/30). The 48-yard return was the longest by an NFL player listed as a tight end since 1981 (56, Chicago's Emery Moorehead)... Had five kickoff returns for 97 yards (19.4 avg.) in NFC Wild Card Round vs. SEA (1/6).

2011 (REDSKINS)

Saw action on special teams in his first career game and fielded one punt for zero yards vs. NYG (9/11)... Saw action on special teams vs. ARI (9/18) and recorded one tackle... Saw action on special teams at DAL (9/26)... Saw action at wide receiver and on special teams (10/2) and recorded three special teams tackles (two solo)... Saw action on special teams vs. PHI (10/16)... Started at wide receiver at CAR (10/23) and caught two passes for 25 yards (12.5 avg.)... Saw action at wide receiver and on special teams at BUF (10/30)... Saw action at wide receiver and on special teams vs. SF (11/6) and had one kick return for 15 yards... Was inactive at MIA (11/13), vs. DAL (11/20) and at SEA (11/27) with an injury... Saw action at wide receiver and on special teams vs. NYJ (12/4)... Saw action at wide receiver and on special teams vs. NE (12/11)... Saw action at wide receiver and on special teams at NYG (12/18). Had the first rushing attempt of his career, gaining seven yards... Started at wide receiver vs. MIN (12/24) and was held without a catch... Saw action at wide receiver and on special teams at PHI (1/1/12).

COLLEGE

In four seasons at Nebraska, played in 46 games, with 29 starts and totaled 103 receptions for 1,532 yards (14.9 avg.) and five touchdowns... Ranks sixth in school history in receptions (103) and fifth in receiving yards (1,532)... Also had 77 kickoff returns for 1,887 yards (24.5 avg.) and two touchdowns and 60 punt returns for 647 yards (10.8 avg.) and one touchdown... Ranks fifth in school history with 4,122 all-purpose yards... As a senior, earned All-Big 12 Conference second team by the league's coaches... Started 12 games a wide receiver and finished second on the team with 39 receptions for 516 yards (13.2 avg.) and one touchdown... Gained 160

CAREER HIGHS

SINGLE-GAME Receptions: 3, at St. Louis (09/16/12) **Receiving Yards:** 37, at Pittsburgh (10/28/12) 37, at Pittsburgh (10/28/12) Long (Receiving): **Receiving Touchdowns:** 1, at Dallas (11/22/12) 1, at NY Giants (10/21/12) Carries: **Rushing Yards:** -1, at NY Giants (10/21/12) **Kick Returns:** 6, vs. San Francisco (11/25/13) 102, vs. San Francisco (11/25/13) **Kick Return Yards:** 48, vs. Dallas (12/30/12) Long (Kick Return):

SINGLE-SEASON


Receptions:8 (2012)Receiving Yards:152 (2012)Receiving Touchdowns:1 (2012)

yards on 14 punt returns (11.4 avg.) and 464 kickoff return yards and one touchdown on 19 attempts (24.4 avg.)... His 100-yard kickoff return for a touchdown vs. Oklahoma State tied for the second-longest run back in school history... Finished second on the team with 1,154 all-purpose yards (96.2 ypg)... As a junior, earned All-Big 12 Conference first-team honors as an all-purpose back by The NFL Draft Reports and second-team accolades from the Kansas City Star, Fort Worth Star-Telegram, San Antonio News-Express and Dallas Morning News... Totaled 40 receptions for 796 yards (19.9 avg.), which was the fifth-best yardage total in school history... Had nine receptions for 35 yards or longer... Returned 28 punts for 407 yards (10.7 avg.) and one touchdown... Also returned 16 kickoffs for 446 yards (27.9 avg.)... Totaled 1,697 all-purpose yards, the eighth-best season total in school history... Played in all 13 games, with four starts as a sophomore... Finished with 23 receptions for 214 yards (9.3 avg.)... Registered 969 kickoff return yards, which ranked third in school history and 10th in conference history... Played in seven games as a freshman, catching one pass for six yards. Also had an eight-yard kickoff return.

PERSONAL

Attended North (Neb.) H.S.... As a senior, caught 46 passes for 814 yards and 13 touchdowns, while also averaging more than 18 yards per punt return... Named a first-team All-Nebraska and first-team All-Metro selection by the Omaha World-Herald and a first-team Super-State pick by the Lincoln Journal Star... One of 58 players selected as a Parade All-American... As a junior, earned All-State honors from the Lincoln Journal Star and All-Metro accolades from the World-Herald... Rated as one of the top 20 receiving prospects in the nation by both Rivals.com and Scout.com... Led the West team in receiving in the U.S. Army All-American Game in San Antonio... In track, won the 110-meter dash as a senior... Led the Vikings to the Class A state track title in 2006 by winning four gold medals... Captured the Class A titles in the 110- and 300-meter hurdles and was part of all-class gold medal teams in the 4x100 and 4x400-meter relays... In 2013, participated in the Fuel Up To Play 60 Football Clinic and volunteered in the Macy's Back to School Shopping Spree... In 2012, joined fans at the annual Draft Day Party at FedExField as well as the team's 80th Anniversary Thank You Tour... Coached students at the WRCF and Coca-Cola "Play 60 Flag Football Clinic" as part of the Live Positively: Get the Ball Rolling initiative... Dressed up in costume and visited with children at the WRCF "Pediatric Halloween Party"... Joined WRCF and local Marines to distribute more than 1,000 "Touchdown for Tots" toys to underserved area youth at the annual "Skins Santa Shoppe"... In 2011, helped distribute 3,500 whole turkeys and Thanksgiving food baskets at FedExField to Prince George's County residents in need during the team's annual Harvest Feast... Helped the Washington Redskins Charitable Foundation collect new children's books for distribution to underprivileged children in the Washington, D.C. area... Majored in communication studies and sociology, earning secondteam Academic All-Big 12 in 2008 and was also on the Big 12 Commissioner's Spring Academic Honor Roll... Is the nephew of former Green Bay Packers running back Ahman Green.

	YE	AR-I	BY-Y	YEA	R ST	TATS		
RECE	IVING							
Year		GP	GS	No	Yds	Avg	Lg	TD
2011	Was	13	2	2	25	12.5		0
2012	Was	16	4	8	152	19	37	1
2013	Was	15	4	4	51	12.8	25	0
Caree	r	44	10	14	228	16.3	37	1
RUSH	IING							
Year	Team	GP	GS	No	Yds	Avg	Lg	TD
2011		13	2	1	7	7	7	0
2012		16	4	1	-1	-1	-1	0
2013	Was	15	4	0	0	0	0	0
Caree	r	44	10	2	6	3	7	0
KICK	RETURN							
Year	Team	KR	Yds	Avg	Lg	TD		
2011	Was	1	0	15	15.0	0		
2012	Was	13	0	283				
2013	Was	20	0	411	20.6	0		
Caree	r	34	0	709	20.9	0		
PUNT	T RETURN							
Year	Team	PR	Yds	Avg	Lg	TD		
2011	Was	1	0	0	0	0		
2012	Was	0	0	-	-	0		
2013	Was	0	0	-	-	0		
Caree	r	1	0	0	0	0		
	TIONAL les-Lost: 1-0 in	2012						
	SEASON WAS): 1 G							



LOGAN PAULSEN

TIGHT END 6-5 | 261 DOB: 2/26/87



5TH NFL SEASON UCLA Chaminade College Prep (West Hills, Calif.)

MILESTONES

NFL debut: 9/26/10 (at STL)... First reception: 12/05/10 (at NYG, 9 yards from Donovan McNabb)... First receiving TD: 12/12/10 (vs. TB, 1 yard from Donovan McNabb)... First postseason receiving TD: 1/6/13 (vs. SEA, 4 yards from Robert Griffin III)

TRANSACTIONS

Signed as a college free agent by the Washington Redskins on April 29, 2010... Re-signed with the Redskins as a restricted free agent on March 13, 2013.

PRO

Enters 2014 having played in 59 career regular season games with 30 starts in four seasons with the Redskins from 2010-13... Compiled 66 career receptions for 723 yards (11.0 avg.) and five touchdowns through the 2013 season... Also had a four-yard touchdown reception in his postseason debut (1/6/13 vs. SEA).

YEAR-BY-YEAR

2013 (REDSKINS)

Started at tight end vs. PHI (9/9)... Caught two passes for 13 yards (6.5 avg.) at GB (9/15)... Started and registered four receptions for 51 yards (12.8 avg.) vs. DET (9/22)... Started and caught two passes for 46 yards (23.0 avg.) including a career-long 33-yard reception at OAK (9/29)... Started at DAL (10/13), helping the Redskins compile more than 200 yards both passing and rushing... Started and helped the Redskins amass 499 total yards vs. CHI (10/20)... Started at DEN (10/27)... Started in a three-tight-end set vs. SD (11/3) and caught three passes for nine yards (3.0 avg.)... Started and gained three yards on two receptions including his first touchdown of the season at MIN (11/7)... Played on offense and special teams at PHI (11/17) and did so in a start vs. SF (11/25)... Started vs. NYG (12/1) and caught three passes for 41 yards, including a 19-yard touchdown... Started and caught three passes for 44 yards including a seven-yard touchdown vs. KC (12/8)... Started and caught three passes for 21 yards (7.0 avg.) at ATL (12/15)... Caught two passes for seven yards (3.5 avg.) vs. DAL (12/22)... Started and registered four receptions for 32 yards (8.0 avg.) at NYG (12/29).

2012 (REDSKINS)

Played in all 16 regular season games, starting 10... Set career highs in receptions (25) and receiving yards (308) and caught one touchdown...Played special teams and tight end in the season-opening win at NO (9/9), catching one pass for 22 yards for a crucial third-down conversion in the final few minutes of an eight-point win... Saw action at tight end and on special teams at STL (9/16), vs. CIN (9/23), at TB (9/30), vs. ATL (10/7) and vs. MIN (10/14)... Started at NYG (10/21) and caught four passes for 76 yards (19.0 avg.), both career highs... Started at PIT (10/28) and caught four passes for 43 yards (10.8 avg.). Had a career-long 31-yard reception... Started and caught five passes for 59 yards (11.8 avg.) vs. CAR (11/4)... Started and caught one pass for a 17-yard touchdown, his first of the season, in a win vs. PHI (11/18). The touchdown was his first since 12/12/10 against Tampa Bay... Started and had two receptions for 11 yards in a Thanksgiving Day win at DAL (11/22)... Started and had one reception for 11 yards in a win

vs. NYG on Monday Night Football (12/3)... Started and had one catch for eight yards in a win vs. BAL (12/9)... Started and caught four passes for 47 yards (11.8 avg.) in a win at CLE (12/16)... Started and had one catch for six yards in a win at PHI (12/23)... Started and had one catch for eight yards in a division-clinching win vs. DAL (12/30)... Made his first career playoff appearance vs. SEA (1/6) in the NFC Wild Card Round and caught two passes for 15 yards, including his first career postseason touchdown reception.

2011 (REDSKINS)

Saw action at tight end and on special teams vs. NYG (9/11), vs. ARI (9/18), at DAL (9/26), at STL (10/3) and vs. PHI (10/16)... Saw action at tight end at CAR (10/23) and caught two passes for 48 yards (24.0 avg.)... Saw action at tight end at BUF (10/30) and vs. SF (11/6)... Made first career start at tight end at MIA (11/13) and caught one pass for 16 yards (16.0 avg.)... Saw action at tight end vs. DAL (11/20) and caught two passes for 17 yards (8.5 avg.)... Saw action at tight end at SEA (11/27) and caught two passes for 14 yards (7.0 avg.)... Started at tight end vs. NYJ (12/4) and vs. NE (12/11)... Started at tight end at NYG (12/18) and caught one pass for nine yards... Saw action at tight end vs. MIN (12/24) and caught one pass for five yards... Started at tight end at PHI (1/1/12) and caught two passes for a then-career-high 29 yards (14.5 avg.).

2010 (REDSKINS)

Played in 11 games and was declared inactive for five games... Totaled two receptions for 10 yards and one touchdown... Declared inactive vs. DAL (9/12) and vs. HOU (9/19)... Made his NFL debut at STL (9/26), seeing action at tight end and on special teams... Declared inactive at PHI (10/3), vs. GB (10/10) and vs. IND (10/17)... Saw action on special teams at CHI (10/24)... Saw action at tight end and on special teams at DET (10/31)... Played tight end and on special teams vs. PHI (11/15), at TEN (11/21) and vs. MIN (11/28)... Played tight end and on special teams at NYG (12/5). Registered his first career reception, a nine-yard grab from quarterback Donovan McNabb... Saw action at tight end vs. TB (12/12). Caught his first career touchdown, a one-yard reception from quarterback Donovan McNabb... Saw action at tight end and on special teams at DAL (12/19)... Played tight end and on special teams at DAL (12/19)...

COLLEGE

Three-year starter at tight end for UCLA... Played in 46 career games with 39 starts and caught 71 passes for 888 yards (12.5 avg.) and one touchdown... Selected as a season captain for 2009... Named to the 2007, 2008 and 2009 John Mackey Award watch lists, which recognize college football's most outstanding tight end... As a fifth-year senior, started all 13 games and caught 29 passes for 362 yards (12.5 avg.)... Second-team selection to the Pac-10 All-Academic Team... Named a semifinalist for the Draddy Award which is presented by the National Football Foundation for all-around excellence and academic achievement... Earned honorable mention Pac-10 All-Academic team honors... Played in one game in 2008 before injuring his right foot and redshirting... As a junior, started all 13 games and caught 12 passes for 144 yards (12 avg.) and one touchdown... Scored the first touchdown of his career in a win over California... As a sophomore, played in all 13 games at tight end and caught 27 passes for 331 yards (12.3 avg.)... Made his first career start against Utah and led the team with five receptions... Played in six games as a freshman and caught two passes for 33 yards.

PERSONAL

Lettered three seasons as a tight end, defensive end and punter at Chaminade College Preparatory School in Northridge Calif... Rated No. 15 tight end nationally by Scout.com... Named to the All-CIF-Southern Section Division III team as a senior... Named to the Los Angeles Times All-San Fernando Valley team... Named first-team All-Mission League as a junior and senior... Named Male Athlete of the Year as a senior, junior and sophomore at Chaminade... During his junior and senior seasons on offense, totaled 62 receptions for 829 yards and four touchdowns... On defense, totaled 89 tackles and 33 sacks... Established a school record for sacks (24) during his junior season... Lettered three seasons in track and four seasons in soccer... In 2013, participated in the Salute to Play 60 Military Challenge kickoff event at Joint Base Andrews and also served as a celebrity waiter for Ryan Kerrigan's first Blitz for the Better Foundation fundraising event... Has helped the WRCF and Macy's distribute coats, gloves and hats to underserved kids from the Washington, D.C. area at the annual "Covered for the Holidays" event several times... In 2011, helped distribute 3,500 whole turkeys and Thanksgiving food baskets at FedExField to Prince George's County residents in need at the team's annual Harvest Feast... In 2010, participated in the PLAY 60 Challenge Mini-Combine, Chad Rinehart Youth Football Camp and Skins Santa Shoppe... Son of James and Susan Paulsen and has one brother, Hunter... Married his wife, Kelly, in the 2012 offseason and the couple has one son.

YEAR-BY-YEAR STATS								
RECEIVING								
Year Team	GP	GS	No	Yds	Avg	Lg	TD	
2010 Was	11	0	2	10	5	9	1	
2011 Was	16	6	11	138	12.5	24	0	
2012 Was	16	10	25	308	12.3	31	1	
2013 Was	16	14	28	267	9.5	33	3	
Career	59	30	66	723	11	33	5	
POSTSEASON								
Year Team	GP	GS	No	Yds	Avg	Lg	TD	
2012 Was	1	1	2	15	7.5	11	1	
Career	1	1	2	15	7.5	11	1	
ADDITIONAL								
Fumbles-Lost: 1-1 in	2013							

CARE	EER HIGHS
SINGLE-GAME	
Receptions:	5, vs. Carolina (11/04/12)
Receiving Yards:	76, at NY Giants (10/21/12)
Long (Receiving):	31, at Pittsburgh (10/28/12)
Receiving Touchdowns:	1, five times, last vs. KC (12/8/13)
SINGLE-SEASON	
Receptions:	28 (2013)
Receiving Yards:	308 (2012)
Receiving Touchdowns:	3 (2013)



TYLER POLUMBUS

TACKLE
6-8 | 308
DOB: 4/10/85



6th NFL Season Colorado Cherry Creek H.S. (Englewood, Colo.)

MILESTONES

NFL debut: 9/8/08 (at OAK)... First start: 11/9/09 (vs. PIT)... Redskins debut: 11/20/11 (vs. DAL)

TRANSACTIONS

Originally signed by Denver as an undrafted free agent on April 28, 2008... Released by Denver on August 24, 2010... Claimed off waivers by Detroit on August 26, 2010... Traded to Seattle for an undisclosed draft choice on August 31, 2010... Signed with Seattle as a restricted free agent on July 25, 2011... Released by Seattle on October 25, 2011... Signed by Washington on November 9, 2011... Re-signed with the Redskins as an unrestricted free agent on March 19, 2013.

PRO

Enters 2014 having appeared in 87 career games with 50 starts... Joined the Redskins during Week 10 of the 2011 season... Has played both guard and tackle with Washington, including starting 15 games at right tackle during Washington's NFC East championship season in 2012 and all 16 games for the team in 2013.

YEAR-BY-YEAR

2013 (REDSKINS)

Started at right tackle and helped quarterback Robert Griffin III pass for 329 yards vs. PHI (9/9)... Started at right tackle and helped the Redskins produce a 300-yard passer and 100-yard rusher at GB (9/15)... Started at right tackle vs. DET (9/22) and helped Griffin III throw for 300 yards for a third consecutive week... Started at right tackle at OAK (9/29) and helped the team to its first win of the season... Started at right tackle at DAL (10/13), helping Washington post more than 200 yards both rushing and passing... Started at right tackle vs. CHI (10/20), helping the Redskins post 499 yards and 45 points... Started at right tackle at DEN (10/27)... Started at right tackle vs. SD (11/3) as the Redskins posted 500 yards of offense... Started at right tackle and helped the Redskins to 191 rushing yards at MIN (11/7)... Started at right tackle in another 400-yard offensive performance at PHI (11/17)... Started at right tackle vs. SF (11/25), vs. NYG (12/1) and vs. KC (12/8)... Started at right tackle at ATL (12/15) and helped Kirk Cousins throw for 381 yards... Started at right tackle vs. DAL (12/22) and at NYG (12/29).

2012 (REDSKINS)

Started all 15 regular season games in which he played... His 15 starts were a career high, surpassing his previous high of eight in Denver in 2009... Started at right tackle in a season-opening win at NO (9/9), helping protect Robert Griffin III, who threw for 320 yards in a season-opening win... Started at right tackle and helped the Redskins rush for 176 rushing yards at STL (9/16)... Started at right tackle vs. CIN (9/23) and at TB (9/30). Started at right tackle vs. ATL (10/7) and helped Alfred Morris to his second consecutive 100-yard rushing game... Started and helped the Redskins rush for 183 yards vs. MIN (10/14)... Started at NYG (10/21), contributing to the team's 248 rushing yards and 480 yards of total offense... Started at PIT (10/28) and vs. CAR (11/4)... Started in a win vs. PHI (11/18) and helped Robert Griffin III post a perfect passer rating... Started at right tackle in a Thanksgiving Day win at DAL (11/22), helping Grif-

fin III become the first player in team history to throw four touchdown passes in consecutive games... Started at right tackle in a win vs. NYG (12/3) on Monday Night Football and helped the Redskins rush for 207 yards while not allowing a sack... Started at right tackle and helped the Redskins rush for 172 yards in a win vs. BAL (12/9)... Started at right tackle before exiting with a concussion in a win at CLE (12/16)... Inactive (head) at PHI (12/23)... Returned from injury and started in a division-clinching win at DAL (12/30), helping Morris to the single-season team record for rushing yardage with a 200-yard effort in Week 17... Started at right tackle in the NFC Wild Card Round vs. SEA (1/6).

2011 (SEAHAWKS/REDSKINS)

Appeared in five games with Seattle before joining the Redskins in Week 10... Did not play at MIA (11/13)... Started at right tackle vs. DAL (11/20)... Was inactive at SEA (11/27)... Was inactive vs. NYJ (12/4)... Started at right tackle vs. NE (12/11)... Started at right tackle at NYG (12/18)... Saw action on special teams vs. MIN (12/24)... Started at right tackle at PHI (1/1/12).

2010 (SEAHAWKS)

Played in 15 games, starting seven... Ended the season as the team's starting left guard.

2009 (BRONCOS)

Played in 15 games, starting eight.


2008 (BRONCOS)

Played in all 16 games.

COLLEGE

Played 48 career games (28 starts) at Colorado from 2003-07 and earned second-team All-Big 12 Conference accolades as a senior after allowing one sack in 13 starts... Received CU's Eddie Crowder Award in recognition of his leadership as a senior and was the only Buffalo to play every down from scrimmage (961) on either side of the ball while totaling 68 knockdown blocks... Started 12 games as a junior.


PERSONAL



Founded Tyler's Kids Outreach with his wife, Liz, to enrich the lives of children through family, faith and personal growth. Held kids' football clinics at Redskins Park and meet and greets at Ashburn's INOVA Hospital as part of the organization's efforts in 2013... Outside of his foundation work, used the 2013 season to participate in the Fuel Up To Play 60 Football Clinic, and volunteer at the All-Star Survivors Celebration for

women battling breast cancer... Earned SuperPrep All-America honors and first-team all-state recognition from The Denver Post as a senior at Cherry Creek H.S. in Greenwood Village, Colo.... Did not allow a sack as a senior after giving up just one during his junior season... Also lettered twice in basketball and played baseball in high school... Attended the NFL's Business Management and Entrepreneurial Program at the Stanford Graduate School of Business in 2009... Earned a bachelor's degree in business management from Colorado... Married to his wife, Liz, and has two children, Noah (born May 2011) and Lydia (born October 2012).

	YEAR-BY-YEAR STATS							
GAMES/S	STARTS							
Year	Team	GP	GS					
2008	Den	16	0					
2009	Den	15	8					
2010	Sea	15	7					
2011	Sea/Was	10	4					
2012	Was	15	15					
2013	Was	16	16					
Career		87	50					
POSTSEA	ASON							
Year	Team	GP	GS					
2010	Sea	2	2					
2012	Was	1	1					
Career		3	3					



TRACY PORTER

CORNERBACK 5-11 | 188 DOB: 8/11/86



7th NFL Season Indiana Port Allen (La.) H.S.

MILESTONES

NFL debut: 9/7/08 (vs. TB)... First NFL start: 9/7/08 (vs. TB)... First INT: 9/28/08 (vs. SF, J.T. O'Sullivan)... First INT TD: 10/25/09 (at MIA, 54 yards off Chad Henne)... First FF: 11/8/09 (vs. CAR, Gary Barnidge)... First FR: 11/25/10 (at DAL, Will Smith fumble following Dez Bryant fumble)... First postseason INT: 1/24/10 (vs. MIN, NFC Championship, Brett Favre)... First postseason FF: 1/24/10 (vs. MIN, NFC Championship, Bernard Berrian)... First Super Bowl INT: 2/7/10 (vs. IND, Peyton Manning)... First Super Bowl INT TD: 2/7/10 (vs. IND, 74 yards off Peyton Manning)

TRANSACTIONS

Selected by the New Orleans Saints in second round (40th overall) of 2008 NFL Draft... Signed with the Denver Broncos as an unrestricted free agent on March 23, 2012... Signed with the Oakland Raiders as unrestricted free agent on April 3, 2013... Signed with the Washington Redskins as an unrestricted free agent on March 15, 2014.

PRO

Former Super Bowl XLIV hero who joined the Redskins as an unrestricted free agent in March 2014... Enters 2014 having previously appeared in 65 games with 59 starts, recording 283 tackles (228 solo), 51 passes defensed, 10 interceptions (three returned for touchdowns), four forced fumbles and three fumbles recovered and 2.5 sacks... Best known for his 74-yard fourth-quarter pick six of Peyton Manning in Super Bowl XLIV that sealed the title for the Saints... Prime-time performer who has 12 combined regular season and postseason interceptions entering 2014, 10 of which came in fourth quarters of games.

YEAR-BY-YEAR

2013 (RAIDERS)

Played in and started all 16 games for the first time in his career in his first season in Oakland... Amassed career highs in total tackles (67), solo tackles (53), sacks (1.5) and matched a career high in passes defensed (12). Also added two interceptions, one of which he returned 43 yards for the third regular season touchdown of his career... Made Raiders debut in Week 1 at IND (9/8), registering five tackles (four solo) and an eight-yard sack of Andrew Luck... Had a season-high three passes defensed vs. JAX (9/15)... Secured his first interception as a member of the Raiders vs. PIT (10/27), picking off Ben Roethlisberger in Raider territory in the fourth quarter... Vs. NYG (11/10), picked off Giants quarterback Eli Manning and returned it 43 yards for a touchdown.

2012 (BRONCOS)

Played in six games with four starts, registering 21 tackles (16 solo) and six passes defensed, including an interception he returned 43 yards for a touchdown... Started four of the team's first five games, all at right corner, before an illness sidelined him for nine straight contests... Returned to play in Week 16 but sustained a concussion and missed the final three contests, including the team's playoff loss vs. BAL... In his Denver debut, garnered AFC Defensive Player of the Week honors after icing Denver's Game 1 triumph vs. PIT (9/9), picking off Ben Roethlisberger and scoring on a 43-yard return. Also tied for second on the team's single-game franchise list by

matching a career high with five passes defensed... Initially suffered a seizure during the preseason and began feeling symptoms apparently related to the incident prior to Denver's Week 6 game at San Diego.

2011 (SAINTS)

Started 11 of 14 games in his final campaign with the Saints, helping the team to its second 13-3 division-winning season in three years and a third straight playoff berth... Totaled 63 tackles (54 solo), one interception, eight passes defensed, two forced fumbles and one fumble recovery... Also started both postseason games... Forced a Michael Turner fumble, which flew out of bounds, in the third quarter at ATL (11/13)... Racked up a career-high 14 tackles (11 solo) at NYG (11/28), one on which he forced a third-quarter fumble recovered by New Orleans to set up a Saints touchdown two plays later... Helped seal a 31-17 win vs. DET (12/4) by intercepting Matthew Stafford with under three minutes remaining.

2010 (SAINTS)

Registered 63 tackles (48 solo) in 12 games, all starts, as well as one interception, nine passes defensed and one fumble recovery, helping New Orleans to the postseason... Also returned punts (two returns for 6 yards) for the first time since college... Underwent knee surgery and missed games 5-8 before returning to the lineup... Preserved a fourth-quarter Saints lead in eventual 25-22 win on Monday Night Football by intercepting Alex Smith at the New Orleans 10-yard line at SF (9/20).

2009 (SAINTS)

Helped Saints to triumph in Super Bowl XLIV, starting 11 of 12 games played during the regular season and all three in the postseason... Recorded 69 tackles (50 solo), four interceptions and two forced fumbles to assist team to NFC South title, then added 19 stops (15 solo), another forced fumble and two more interceptions in the postseason... Overcame a knee injury that forced him out of four games from Weeks 11-14... Intercepted Kevin Kolb deep in Saints territory on the final play of the game at PHI (9/20)... Broke up three passes vs. NYG (10/18)... Defensed five Chad Henne passes at MIA (10/25), including one tipped into the arms of teammate Darren Sharper en route to a 42-yard touchdown return. Returned an interception of his own for a touchdown, the first of his career, with 1:53 remaining in a 40-34 game to put the game out of reach... Picked off a pass in a second straight game, intercepting Matt Ryan in the fourth quarter to set up a touchdown, the Saints' final points in a 35-27 win vs. ATL (11/2)... Intercepted Josh Freeman in the Saints' end zone vs. TB (12/27)... Played a key role in two fourth-quarter takeaways, helping send the NFC Championship to overtime and sustain New Orleans' playoff run vs. MIN (1/24). Forced a Bernard Berrian fumble, recovered by Jonathan Vilma, at the Saints' 10yard line with Vikings driving for game-tying touchdown. Intercepted Brett Favre with 19 seconds left at the Saints' 22-yard line with Minnesota in range for a game-winning FG... Sealed the Saints' Super Bowl XLIV win vs. IND (2/7) by returning a Peyton Manning interception 74 yards for a touchdown with 3:12 remaining, the Saints' final score in a 31-17 victory.

2008 (SAINTS)

Started the Saints' first five games before a wrist injury landed him on injured reserve, truncating his rookie season... Finished with 32 tackles (26 solo), including his first career sack. Also posted one interception among six passes defensed... Made his NFL debut vs. TB (9/7), starting the season opener and breaking up a pair of passes... Helped Saints to 31-17 win vs.

SF (9/28), posting his first NFL sack and interception in the same contest. Sacked J.T. O'Sullivan late in the first half, then picked him off in the Saints' end zone... Dislocated his wrist and did not return vs. MIN (10/6)... Placed on injured reserve on Oct. 7.

COLLEGE

Started 43 career games at Indiana from 2004-07 and graduated with 16 interceptions, second in school history behind Tim Wilbur (19, 1978-82)... Racked up a school-record 413 interception return yards... Also finished with 212 tackles (175 solo), two forced fumbles and four fumble recoveries... Additionally, returned 35 punts for 477 yards (13.6 avg.), with one TD, becoming the first player in program history to score on a punt, fumble recovery and interception return... Named as a first-team All-Big Ten performer as a senior in 2007, starting every game and posting 83 tackles (63 total), with six interceptions... Majored in recreational sports management.

PERSONAL

Attended Port Allen (La.) H.S., lining up at quarterback, running back, wide receiver and cornerback in only two years of prep football... Earned first-team all-district and all-state recognition as a senior defensive back, with 11 interceptions (two returned for touchdowns)... Also lettered in basketball and track... Following Super Bowl XLIV, hometown temporarily renamed itself Porter Allen, La., then named a street in his honor... Has two children, Samari and Synai.

YEAR-BY-YEAR STATS **DEFENSE** INT PD Year **Team** G GS Tack Solo Sack 2008 NO 5 5 23 5 25 2009 NO 12 11 58 49 0 12 2010 NO 12 7 12 60 45 0 2011 NO 14 42 9 11 52 0 2012 Den 21 0 6 6 4 16 1 2013 Oak 67 1.5 2 12 16 16 53 Career 65 59 283 228 2.5 10 51 *Tackle stats according to STATS, LLC

PUNT RETURN

Year	Team	PR	Yds	Avg	Lg	TD
2010	NO	2	6	3.0	4	0
Caree	r	4	136	34	48	0

POSTSEASON

- 00-0								
Year	Team	G	GS	Tack	Solo	Sack	INT	PD
2009	NO	3	3	17	17	0	2	3
2010	NO	1	1	5	4	0	0	0
2011	NO	2	2	11	11	0	0	0
Career		6	6	33	32	0	2	3

ADDITIONAL


Fumbles Forced-Recovered: 2-0 in 2009, 0-2 in 2010, 2-1 in 2011

INT Touchdowns: 1 in 2009, 1 in 2012, 1 in 2013

Postseason INT Touchdowns: 1 in 2009

CAREER HIGHS

SINGLE-GAME	
Total Tackles:	10, vs. NY Giants (11/28/11)
Solo Tackles:	8, three times, last vs. Pittsburgh (09/09/12)
Interceptions:	1, 10 times, last at NY Giants (11/10/13)
Passes Defensed:	5, vs. Pittsburgh (09/09/12)
Forced Fumbles:	2, vs. Carolina (11/08/09)
Fumble Recoveries:	2, at Dallas (11/25/10)
SINGLE-SEASON	
Total Tackles:	67 (2013)
Solo Tackles:	53 (2013)
Interceptions:	4 (2009)
Passes Defensed:	12 (2009 and 2013)
Forced Fumbles:	2 (2009 and 2011)
Fumble Recoveries:	2 (2010)



BACARRI RAMBO

SAFETY 6-0 | 211 DOB: 6/27/90



2nd NFL Season Georgia Seminole County H.S. (Donalsonville, Ga.)

MILESTONES

NFL debut: 9/9/13 (vs. PHI)

TRANSACTIONS

Selected by the Washington Redskins in the sixth round (191st overall) of the 2013 NFL Draft.

PRO

Played in 11 games with three starts as a rookie in 2013.

YEAR-BY-YEAR

2013 (REDSKINS)

Made his NFL debut as a starter at free safety vs. PHI (9/9) and recorded 10 tackles (six solo) and a sack... Started at free safety at GB (9/15), registering eight tackles (seven solo)... Played on special teams vs. DET (9/22)... Active but did not play at OAK (9/29)... Inactive at DAL (10/13) and vs. CHI (10/20)... Finishsed second on the team with nine tackles (eight solo) at DEN (10/27)... Contributed on defense and special teams vs. SD (11/3)... Recorded a solo tackle at MIN (11/7)... Made one solo tackle at PHI (11/17)... Played on defense and special teams vs. SF (11/25)... Recorded four tackles vs. NYG (12/1)... Posted four tackles (three solo) vs. KC (12/8)... Inactive at ATL (12/15) and vs. DAL (12/22)... Played on special teams at NYG (12/29).

COLLEGE

Started 36 of the 47 games he played at Georgia - 23 at free safety and 13 at strong safety... Recorded 235 tackles (157 solo), six forced fumbles, two fumbles recovered, two blocked punts and one sack... Tied Jake Scott (1967-68) for the school record for career interceptions (16) and interceptions returned for touchdowns (three)... Ranks in the top 10 in SEC history in interceptions, interception return yards and interception returns for touchdown... As a senior in 2012, started the final 10 games of the season and finished fourth on the team with 73 tackles (47 solo)... Had three interceptions, three forced fumbles, and two passes defensed... In 2011, earned first-team All-American honors from various outlets and was a consensus first-team All-SEC selection after finishing first in the conference and second in the country with eight interceptions... Had 55 tackles (34 solo) on the season... Started 13 games in 2010, ranking second on the team with 82 tackles (56 solo) and registering three forced fumbles and three interceptions... In 2009, appeared in 11 games and totaled 25 tackles (20 solo) with two interceptions.


PERSONAL

Attended Seminole County H.S. in Donalsonville, Ga.... As a senior in 2007, earned Prep-Star All-Southeast Region and Super Prep All-Dixie Team honors... Rated as the 40th-best athlete in the country and the 29th-best player in the state of Georgia by Rivals.com... Was a 2007 Georgia Sports Writers Association and Atlanta Journal-Constitution Class A All-State honorable mention... As a junior in 2006, he rushed for 1,186 yards (9.7 avg.) with 21 touchdowns, adding 488 more yards passing and seven touchdowns. Also made 58 tackles, four interceptions and recovered five fumbles on defense, earning Class A All-State honorable mention... Was a consumer economics major... Welcomed his first daughter, Tatum, during the 2014 offseason... Born on June 27, 1990.

YEAR-BY-YEAR STATS

DEFE	Team Was							
Year	Team	G	GS	Tack	Solo	Sack	INT	PD
2013	Was	11	3	38	29	1	0	0
Caree	er	11	3	38	29	1	0	0

*Tackle stats according to STATS, LLC



SILAS REDD

RUNNING BACK 5-10 | 200 DOB: 3/1/92



ROOKIE SOUTHERN CALIFORNIA <u>KingLow Heywood</u> Thomas H.S. (Stamford, Conn.)

TRANSACTIONS


Originally entered the NFL with the Washington Redskins as a college free agent on May 14, 2014.

COLLEGE

Appeared in 43 career games during his collegiate career, including two seasons at Penn State (2010-11) and two at USC (2012-13)... Recorded 569 career rushing attempts for 2,959 yards and 19 rushing touchdowns. Also caught 32 passes for 225 receiving yards with two receiving touchdowns... Limited by injury to six games in 2013, compiling 376 rushing yards and one rushing touchdown on 81 carries. Also had 10 receptions for 45 yards and a touchdown... Transferred to USC prior to 2012 season and appeared in 12 games with six starts, leading the Trojans with 905 yards on 167 carries and nine rushing touchdowns, in addition to nine receptions for 113 yards and one receiving touchdown... As a sophomore in 2011, earned All-Big Ten second team honors at Penn State after appearing in all 13 games (with 11 starts) and running for 1,241 yards (10th most in a season in Penn State history) on 244 carries with seven TDs... Ran for 437 yards on 77 carries with two rushing touchdowns and had four receptions for 27 yards in 12 games as freshman at Penn State in 2010.

PERSONAL

Attended King Low Heywood Thomas School in Stamford, Conn., where he was a 2009 U.S. Army All-American and earned Rivals.com Connecticut Player of the Year honors... Ran for 1,924 yards on 137 carries with 25 touchdowns on offense and registered 47 tackles and an interception on defense in 2009... Rated by Rivals.com as Connecticut's top prep player in 2009, placing him as the nation's No. 4 prep running back... Helped his team to a 16-2 record during his junior and senior seasons... Also played basketball and lacrosse... Full name: Silas Raynard Redd, Jr... Son of Silas Sr. and Yvonne Redd... Born March 1, 1992... Has one son, Nico, born in November 2013.



JORDAN REED

TIGHT END 6-2 | 237 DOB: 7/3/90



2nd NFL Season Florida New London H.S. (New London, Conn.)

HONOR ROLL

PFWA All-Rookie Team (2013)

MILESTONES

NFL debut: 9/9/13 (vs. PHI)... First NFL start: 10/27/13 (at DEN)... First reception: 9/9/13 (vs. PHI, 11 yards from Robert Griffin III)... First rec. TD: 9/15/13 (at GB, 3 yards from Robert Griffin III)

TRANSACTIONS

Selected by the Washington Redskins in the third round (85th overall) of the 2013 NFL Draft.

PRO

Played in nine games with four starts as a rookie in 2013... Named to PFWA All-Rookie Team in 2013 after setting team records in receptions (45) and receiving yards (499) by a rookie tight end.

YEAR-BY-YEAR

2013 (REDSKINS)

Appeared in nine games with four starts before an injury ended his season prematurely... Registered 45 receptions for 499 yards, both franchise records by a rookie tight end... Made his NFL debut vs. PHI (9/9), catching five passes for 38 yards (7.6 avg.)... Caught three passes for 18 yards (6.0 avg.) at GB (9/15), recording his first career touchdown on a three-yard pass from Robert Griffin III in the fourth quarter... Caught five passes for a career-high 50 yards (10.0 avg.) vs. DET (9/22) before leaving the game with a quad contusion... Inactive at OAK (9/29)... Compiled four receptions for a then-career-high 58 yards at DAL (10/13), including a career-long 29yard reception in the second quarter... Set career highs in receptions (nine) and receiving yards (134) and had a touchdown reception vs. CHI (10/20), setting the Redskins' mark for receiving yards in a game by a rookie tight end. The record was previously held by Jerry Smith, who registered 78 receiving yards on six catches vs. Dallas on Nov. 28, 1965. Was targeted nine times and caught all nine passes, becoming the first Redskin to be targeted at least nine times and catch every pass in records available dating back to 1991... Made his first NFL start at DEN (10/27), catching eight passes for 90 yards (11.3 avg.). His 90 yards pushed his season total past Stephen Alexander (383 in 1998) for the most yards by a rookie tight end in team history... Started in a three-tight-end set vs. SD (11/3), catching four passes for 37 yards. With his fourth reception, broke Alexander and Chris Cooley's team season record for receptions by a rookie tight end (37 in 1998 and 2004, respectively). Also added his first career NFL rushing attempt, gaining 18 yards... Started and caught six passes for 62 yards (10.3 avg.) and a touchdown at MIN (11/7)... Started and had one catch for 12 yards at PHI (11/17) before exiting the game with an injury... Inactive vs. SF (11/25), vs. NYG (12/1), vs. KC (12/8) and at ATL (12/15)... Placed on the Reserve/ Injured list on Dec. 20.

COLLEGE

Started 26-of-36 games played at Florida - 25 as a tight end and one at quarterback... Caught 79 passes for 945 yards (12.0 avg.) with six receiving touchdowns in his career and also gained 328 yards with five rushing touchdowns on 77 carries... Amassed 35 yards on a kickoff return and completed 26-of-47 passes for 252 yards, three touchdowns and one interception... Dressed as a quarterback for nine games... In 2012, was named All-SEC first-team by the Associated Press and second-team by the league's coaches after leading the team with a career-high 45 receptions for 559 yards with three touchdowns... His 45 receptions were the most by a Florida tight end since Aaron Hernandez set the school position season-record with 68 catches in 2009... Twenty-three of his grabs resulted in first downs, and 23 of his catches were for at least 10 yards, including 11 for 20 yards or longer... In 2011, appeared in 11 games, finishing second on the team with 28 receptions for 307 yards and a pair of touchdowns... Caught his first receiving touchdown of the season when he nabbed a 31-yard catch from John Brantley on fourth-and-19 vs. the Bulldogs... Played in 12 games in 2010, including starting at quarterback against Penn State in the Outback Bowl... Recorded six catches for 79 yards with one touchdown, gained 335 rushing yards on 77 attempts (4.3 avg.) with five touchdowns, and completed 26-of-46 passes (56.3 percent) for 252 yards, three touchdowns and one interception... Saw action for the first time as a Gator and had a two-yard touchdown reception for his first career catch vs. South Florida... Rushed for a team-high 68 yards on 24 carries and completed eight-of-13 passes for 60 yards in the Gators' win over Penn State in the Outback Bowl.

PERSONAL

Attended New London (Conn.) H.S., where he was a three-year starter at quarterback for the Whalers and led the team to an undefeated regular season record in 2007... Completed 122-of-222 passes for 1,706 yards and 28 touchdowns while throwing just two interceptions as a junior... Also rushed for 370 yards and eight touchdowns on 53 carries... Was a finalist for the 2008 Joe Montana High School Quarterback of the Year Award... Rated the nation's 10th-best dual-threat quarterback and the second-best prospect from the state of Connecticut by Rivals.com... Member of the ESPNU Top 150 squad in 2008... Participated in several community service events at Florida through the Goodwill Gators program, including twice assembling and distributing food during Thanksgiving and a video game challenge with a local youth club... Was a religion major at Florida... Born July 3, 1990 in New London, Conn.

YEAR-BY-YEAR STATS									
RECEIVING Year Team 2013 Was Career	GP 9 9	GS 4 4	No 45 45	Yds 499 499	Avg 11.1 11.1	Lg 38 38	TD 3		
RUSHING Year Team 2013 Was Career	GP 9 9	GS 4 4	No 1 1	Yds 18 18	Avg 18 18	Lg 18 18	TD 0 0		

CARE	ER HIGHS
SINGLE-GAME	
Receptions:	9, vs. Chicago (10/20/13)
Receiving Yards:	134, vs. Chicago (10/20/13)
Long (Receiving):	38, vs. Chicago (10/20/13)
Receiving Touchdowns:	1, twice, last vs. Chicago (10/20/13)
Carries:	1, vs. San Diego (11/03/13)
Rushing Yards:	18, vs. San Diego (11/03/13)
Long (Rushing):	18, vs. San Diego (11/03/13)



PERRY RILEY, JR.

LINEBACKER 6-0 | 238 DOB: 5/3/88



5th NFL Season LSU Stephenson H.S. (Ellenwood, Ga.)

MILESTONES

NFL debut: 9/26/10 (at STL)... First sack: 12/24/11 (vs. MIN, Joe Webb)... First FF: 9/16/12 (at STL, Danny Amendola)... First FR: 12/4/11 (vs. NYJ, Jeremy Kerley)... First postseason sack: 1/6/13 (vs. SEA, Russell Wilson)

TRANSACTIONS

Selected by the Washington Redskins in the fourth round (103rd overall) of the 2010 NFL Draft... Re-signed by the Redskins on March 11, 2014.

PRO

Enters 2014 having played in 56 career games and having started the team's last 40 regular season games and one postseason game... Credited by STATS, LLC with 301 tackles (174 solo), 7.5 sacks, 19 passes defensed, one forced fumble and four fumbles recovered through the 2013 season... In 2013, became the first player other than London Fletcher to lead the Redskins in tackles since 2006.

YEAR-BY-YEAR

2013 (REDSKINS)

Started all 16 games for Washington for the second straight season and became the first Redskin other than London Fletcher to lead the team in tackles since 2006... Credited by the coaching staff with 153 tackles (94 solo). Also posted a career-high eight passes defensed, three sacks and the first interception of his career... Started at jack linebacker vs. PHI (9/9) and registered a team- and career-high 15 tackles (eight solo) and added a sack and a fumble recovery... Started at jack linebacker and posted four tackles (three solo) at GB (9/15)... Started at jack linebacker and had a game-high 10 tackles (three solo) vs. DET (9/22)... Started at jack linebacker at OAK (9/29) and contributed nine tackles (seven solo)... Started at jack linebacker and posted five tackles (four solo) and a sack at DAL (10/13)... Started at jack linebacker and led Washington with seven tackles (four solo) vs. CHI (10/20)... Started at jack linebacker at DEN (10/27), amassing a game-high 11 tackles (10 solo)... Started at jack linebacker and had six solo tackles and a pass defensed vs. SD (11/3)... Started at jack linebacker and recorded three tackles (one solo) at MIN (11/7)... Started at jack linebacker and added five solo tackles at PHI (11/17)... Started at jack linebacker and registered five tackles (two solo) and two passes defensed vs. SF (11/25)... Started at jack linebacker and recorded a team-high nine tackles and a pass defensed vs. NYG (12/1)... Started at jack linebacker and posted two tackles (one solo), a pass defensed and the first interception of his career vs. KC (12/8)... Started at jack linebacker and recorded eight tackles (six solo) at ATL (12/15). Stuffed Steven Jackson on fourth-and-goal from the 1-yard line in the third quarter... Started and had a team-high eight tackles (three solo) vs. DAL (12/22)... Started at jack linebacker at NYG (12/29), compiling four tackles (all solo), a sack and two passes defensed in the season finale.

2012 (REDSKINS)

Started all 16 regular season games... Was second on the team with 167 tackles (92 solo), according to the coaching staff... Added a career-high 3.5 sacks and was credited by the coaches with 14 quarterback pressures and eight passes defensed, as well as a forced fumble and a fumble recovery... Started at jack linebacker and had a team-high five tackles (four solo) in a

season opening win at NO (9/9)... Started at jack linebacker at STL (9/16), registering five tackles, a pass defensed and the first forced fumble of his career... Started at jack linebacker vs. CIN (9/23) and registered 11 tackles and a sack... Started at jack linebacker at TB (9/30) and had one tackle... Started at jack linebacker and had 11 tackles and a fumble recovery vs. ATL (10/7)... Started at jack linebacker and led the Redskins with 13 tackles (six solo) vs. MIN (10/14)... Started at NYG (10/21) and led the Redskins with eight tackles (five solo) and added two passes defensed... Started at PIT (10/28) and compiled eight tackles (five solo)... Started and had five tackles (four solo) vs. CAR (11/4)... Started and had six tackles (all solo, three for loss), a sack and a pass defensed in a win vs. PHI (11/18)... Started and had a team-high eight tackles (six solo) in a Thanksgiving Day win at DAL (11/22)... In a win vs. NYG (12/3) on Monday Night Football, started at jack linebacker and registered six tackles (four solo)... Started and had a team-high 15 tackles (six solo) in a win vs. BAL (12/9)... Started and had five tackles (two solo) in a win at CLE (12/16)... Started and registered eight tackles (all solo) and a sack in a win at PHI (12/23)... Started and had nine tackles in a division-clinching win vs. DAL (12/30)... In his first postseason action in the NFC Wild Card Round vs. SEA (1/6), had eight tackles (seven solo) and his first career postseason sack.

2011 (REDSKINS)

Saw action on special teams vs. NYG (9/11)... Saw action at linebacker vs. ARI (9/18)... Saw action on special teams at DAL (9/26)... Saw action on special teams at STL (10/2) and recorded one solo tackle... Saw action on special teams vs. PHI (10/16)... Saw action on special teams at CAR (10/23)... Saw action on special teams at BUF (10/30)... Saw action on special teams vs. SF (11/6)... Started at linebacker at MIA (11/13) and recorded 14 tackles (nine solo)... Started at linebacker vs. DAL (11/20) and recorded 11 tackles (five solo)... Started at linebacker at SEA (11/27) and recorded 17 tackles (nine solo)... Started at linebacker vs. NYJ (12/4) and recorded eight tackles (five solo) and had a fumble recovery on special teams... Started at linebacker vs. NE (12/11) and recorded eight tackles (five solo) and one pass defensed... Started at linebacker at NYG (12/18) and recorded 12 tackles (five solo)... Started at linebacker vs. MIN (12/24) and recorded seven tackles (two solo) and one pass defensed... Started at linebacker at PHI (1/1/12) and recorded five tackles (four solo), two passes defensed and one fumble recovery.

2010 (REDSKINS)

Appeared in eight games, playing linebacker and on special teams... Totaled three tackles (two solo) and seven special teams stops (five solo)... Declared inactive vs. DAL (9/12) with a foot injury... Ruled inactive vs. HOU (9/19)... Made his NFL debut at STL (9/26) and had one special teams tackle... Declared inactive at PHI (10/3) and vs. GB (10/10)... Saw action at linebacker and on special teams vs. IND (10/17) and had one tackle... Was declared inactive at CHI (10/24), at DET (10/31), vs. PHI (11/15) and at TEN (11/21)... Saw action on special teams vs. MIN (11/28) and had one special teams tackle... Played on special teams at NYG (12/5)... Saw action on special teams vs. TB (12/12) and had one special teams stop... Played inside linebacker and on special teams at DAL (12/19). Had two tackles (one solo) and one special teams stop... Played linebacker and special teams at JAX (12/26). Had three special teams tackles (two solo)... Played linebacker and on special teams vs. NYG (1/2).

COLLEGE

Played in 47 career games with 22 starts at Louisiana State... Was a two-year starter at linebacker and recorded 185 career tackles (88 solo), 13 tackles for a loss, two sacks, two interceptions and two fumbles recovered... As a senior, started in all 13 games and finished second on the team in tackles with 97... Recorded double-digit tackles in three games - 14 vs. Louisiana Tech, 12 vs. Florida and 11 vs. Mississippi State... Played in 13 games with nine starts during his junior year... Recorded 60 tackles (37 solo), seven tackles for a loss and 1.5 sacks... Finalist for the 2008 Butkus Award... Registered a team-high and career-best 11 tackles and had one tackle for a loss of a yard against Georgia Tech in the Chick-fil-A Bowl, earning Defensive MVP honors... Recorded first career interception against Arkansas (11/28/08), which represented the first interception by a Tiger linebacker since the 2007 SEC Championship Game.

PERSONAL

Played linebacker, running back and safety under Coach Ron Gartrell at Stephenson (Ga.) H.S.... As a senior, recorded 131 tackles, four interceptions, two sacks, five tackles for a loss and one defensive touchdown... Named to the Atlanta Journal-Constitution's Top 50 for Georgia and the Mobile Register's Super Southeast 120... Recorded 96 tackles, eight sacks and five forced fumbles as a junior in 2004... Volunteered at the team's annual Harvest Feast as well as the Adopt a Kid Shopping Spree throughout his time in Washington... Son of Perry and Fonda Riley... Has two siblings, Jasmin and Jordan... Majored in general studies with concentrations in African-American studies, communication studies and corrections.

YEAR-BY-YEAR STATS

DEFE	DEFENSE									
Year	Team	G	GS	Tack	Solo	Sack	INT	PD		
2010	Was	8	0	1	1	0	0	0		
2011	Was	16	8	63	34	1	0	4		
2012	Was	16	16	125	70	3.5	0	7		
2013	Was	16	16	112	69	3	1	9		
Caree	r	56	40	301	174	7.5	1	20		

^{*}Tackle stats according to STATS, LLC

ADDITIONAL

Fumbles Forced-Recovered: 0-2 in 2011, 1-1 in 2012, 0-1 in 2013

POSTSEASON

Year	Team	G	GS	Tack	Solo	Sack	INT	PD
2012	Was	1	1	8	7	1	0	0
Career	•	1	1	8	7	1	0	0

CAREER HIGHS

SINGLE-GAME	
Total Tackles:	15, vs. Philadelphia (09/09/13)
Solo Tackles:	8, twice, last vs. Philadelphia (09/09/13)
Sacks:	1, five times, last vs. Philadelphia (09/09/13)
Passes Defensed:	2, three times, last vs. SF (11/25/13)
Fumble Recoveries:	1, four times, last vs. Philadelphia (09/09/13)

1, vs. Kansas City (12/08/13)

SINGLE-SEASON

Interceptions:

Total Tackles:	125 (2012)
Solo Tackles:	70 (2012)
Sacks:	3.5 (2012)
Passes Defensed:	7 (2012 and 2013)
Fumble Recoveries:	2 (2011)



ANDRE ROBERTS

WIDE RECEIVER 5-11 | 187 DOB: 1/9/88



5th NFL Season The Citadel Spring Valley H.S. (Columbia, S.C.)

MILESTONES

NFL debut: 9/19/10 (at ATL)... First reception: 10/10/10 (vs. NO, 13 yards from Max Hall)... First receiving TD: 11/7/10 (at MIN, 30 yards from Derek Anderson)... First multi-TD game: 9/30/12 (vs. MIA, 2)... First 100-yard receiving game: 12/25/10 (vs. DAL, 111 yards)

TRANSACTIONS

Selected by the Arizona Cardinals in the third round (88th overall) of the 2010 NFL Draft... Signed with the Washington Redskins as an unrestricted free agent on March 12, 2014.

PRO

Agreed to terms with the Redskins on the first day of free agency in 2014... Enters the 2014 season having previously appeared in 62 games with 35 starts in four seasons with Arizona from 2010-13... Caught 182 passes for 2,123 yards and 11 touchdowns with the Cardinals before joining the Redskins.

YEAR-BY-YEAR

2013 (CARDINALS)

Played in all 16 games with two starts and finished third on the team with 43 receptions for 471 yards and two touchdowns... Registered a team-high 97 yards on eight receptions at STL (9/8)... Caught three passes for 36 yards vs. DET (9/15)... Had one reception for six yards at NO (9/22)... Made first start of the season and caught one pass for six yards at TB (9/29)... Had one catch for five yards at SF (10/13)... Caught five passes for 33 yards vs. SEA (10/17)... Posted one catch for eight yards vs. ATL (10/27)... Led the team with five catches for 72 yards and caught his first touchdown of the season vs. HOU (11/10)... Had three catches for 14 yards at JAX (11/17)... Caught three passes for 43 yards, including a season-long 32-yard reception in the fourth quarter vs. IND (11/24)... Had four receptions for 29 yards at PHI (12/1)... Had one catch for eight yards vs. STL (12/8)... Caught two passes for 15 yards at TEN (12/15)... Recorded two receptions for 25 yards at SEA (12/22)... Posted 74 yards on three catches, including a game-tying 34-yard touchdown on 3rd-and-13 vs. SF (12/29).

2012 (CARDINALS)

Started 15 games and established career highs in receptions (64), receiving yards (759) and receiving touchdowns (five). His five TD receptions were a team-high... Ran for 29 yards on four carries and returned three punts for 15 yards... Led the team with five catches for 54 yards and caught the game-winning TD in the fourth quarter vs. SEA (9/9). Also had a careerlong 15-yard run on an end-around in the first quarter... Had a two-yard touchdown reception at NE (9/16)... Caught three passes for 55 yards vs. PHI (9/23)... Posted a team-leading 118 yards and two touchdowns on six catches vs. MIA (9/30). Marked his first career multi-score game and his 118 yards established a new career high... Caught five passes for 39 yards at STL (10/4)... Set a then-career high with seven catches for 103 yards and a touchdown at MIN (10/21)... Matched his then-career high with a team-leading seven catches for 65 yards vs. SF (10/29)... Totaled a team-high 86 yards on four catches at GB (11/4)... Recorded a career-high nine catches for 92 yards vs. STL (11/25)... Inactive (ankle) at NYJ (12/2)... caught five

passes for 44 yards vs. CHI (12/23).

2011 (CARDINALS)

Started all 16 games, posting 51 catches for 586 yards and two touchdowns... Added 27 rushing yards on three carries and 33 yards on two kickoff returns... Had two receptions for 21 yards in season opener vs. CAR (9/11)... Started vs. NYG (10/2) and also had one kickoff return for 21 yards... Totaled three receptions for 36 yards at MIN (10/9)... Collected five receptions for 55 yards vs. STL (11/6)... Gained 55 yards on four catches at PHI (11/13). Had first career rushing attempt for 12 yards and returned one kickoff for 12 yards... Recorded a team-high 51 yards on three receptions, including a season-long 45-yard catch in the third quarter at SF (11/20)... Posted 111 yards on six catches vs. DAL (12/4)... Had two catches for eight yards, including a three-yard touchdown in the fourth quarter that proved to be the game-winning score vs. SF (12/11)... Logged six receptions for 60 yards and a touchdown vs. CLE (12/18). Also had a seven-yard rush on a reverse... Caught six passes for 75 yards at CIN (12/24).

2010 (CARDINALS)

Served as the Cardinals primary punt returner and backup kick returner while also earning two starts at receiver in 15 games played... Finished fourth on the team with 24 receptions for 307 yards and two touchdowns... Inactive for the season opener at STL (9/12)... Gained six yards on two punt returns vs. OAK (9/26)... Registered first two receptions of his career vs. NO (10/10)... Made first career start as part of a three-receiver set and recorded 40 yards on two receptions at SEA (10/24). Also registered 37 yards on four punt returns (9.3 avg.), including a 22-yard return... Posted first career touchdown reception at MIN (11/7), a 30-yard catch-and-run... Had six receptions for 52 yards at KC (11/21). Also recorded first career kickoff return (20 yards)... Had one of his best games of the season as a return man vs. DEN (12/12), establishing career highs with five punt returns for 72 yards (14.4 avg.) and a career long of 25 yards... Returned two punts for nine yards and two kicks for 72 yards, including a career-long of 47 yards at CAR (12/19)... Totaled 244 all-purpose yards vs. DAL (12/25), including team-high 110 receiving yards on five receptions with a career-long 74yard touchdown, 25 yards on four punt returns (6.3 avg.) and a career-best 109 yards on five kickoff returns (21.8 avg.) with a long of 32 yards. His 110 receiving yards marked the first 100-yard receiving game of his career. 74-yarder was the longest touchdown reception by a Cards rookie since 12/10/88 (WR Ernie Jones: 93-yard TD rec. from Neil Lomax)... Earned second career start in the season finale at SF (1/2), recording four receptions for 23 yards as well as five kickoff returns for 104 yards.

COLLEGE

Started 35 of the 45 games he appeared in during his career from 2006-09 and holds virtually every school record as both a receiver and a punt returner at The Citadel... Established school records for career receptions (285), receiving yards (3,743), receiving touchdowns (37), 100-yard receiving games (17), punt return yards (1,160), punt return average (13.9) and all-purpose yards (5,215)... Also holds school single-season records for receptions (95), receiving yards (1,334), touchdown receptions (14), punt return yards (461) and punt return average (19.2)... As a junior in 2008, became the first Bulldog to lead the nation in punt returns, averaging 19.2 yards (second-best season average in Southern Conference history) on 24 attempts... Started all 11 games as a senior and was an All-Southern

12.8 (2010)

Conference first-team choice as a receiver, adding second-team honors as a return specialist. Served as team captain for the second straight year. Led team with 77 receptions for 792 yards (10.3 avg.) and eight touchdowns, rushed 12 times for 77 yards and added 217 yards on 14 punt returns (15.5 avg., led the Southern Conference)... As a junior, started all 12 games and was named a first-team All-American by the American Football Coaches Association, adding second-team honors from the Associated Press. Was a finalist for the Walter Payton Award, adding All-Southern Conference first-team recognition as a receiver and return specialist. Established school records with 95 receptions for 1,334 yards and 14 TDs... Became the first Bulldog to lead the nation in punt returns, averaging a school seasonrecord 19.2 yards per return on 24 attempts, setting another school mark with 461 yards. His three punts returned for touchdowns tied the school single-season record... As a sophomore, started 10 of 11 games and made 78 receptions and became the first Bulldog to gain over 1,000 yards receiving (1,060) in a season... Appeared in 11 games as a freshman, finishing second on the team with 35 receptions and led the squad with 557 yards and five touchdowns.

PERSONAI

Attended Spring Valley H.S. in Columbia, S.C., where he earned all-region and all-area honors as a senior and led the Vikings to the regional championship and state semi-finals... Earned MVP honors for his performance in the 2005 North-South All-Star game... Also lettered in track, leading his team to the state championship in 2003 and a second-place finish as a senior, the season he captured All-State recognition... Was an accounting major... Born Jan. 9, 1988 in Columbia, S.C.

	YEA	AR-I	BY-Y	YEA	R ST	TATS		
RECE	IVING							
	Team	GP	GS	No	Yds	Avg	Lg	TD
2010	Ari	15	2	24	307			
2011	Ari	16	16	51		11.5		
2012	Ari	15	15	64	759	11.9	46t	5
2013	Ari	16	2	43	471	11.0	34t	2
Caree	r	62	35	182	2123	11.7	74t	11
RUSH	IING							
	Team	Att	Yds	Avg	Lg	TD		
2010	Ari	0	0	0	0	0		
2011	Ari	3	27	9.0	12	0		
2012	Ari	4	29	7.3	15	0		
2013	Ari	0	0	0	0	0		
Caree	r	7	56	8	15	0		
VICK	RETURN							
_	Team	KP	Vde	Δνα	Lg	TD		
2010		14			25			
2010		2						
2011					10			
Caree		16		6.9		0		
	T RETURN							
	Team				Lg			
2010		35						
2011		2			-1			
2012		3						
Caree	r	40	275	6.9	25	0		
ADDI	TIONAL							
	les-Lost: 2-1 in 2	2010,	1-0 in	2011,	1-0 in 2	2012		

CAREER HIGHS

SINGLE-GAME	
Receptions:	9, vs. St. Louis (11/25/12)
Receiving Yards:	118, vs. Miami (09/30/12)
Long (Receiving):	74t, vs. Dallas (12/25/10)
Receiving Touchdowns:	2, vs. Miami (09/30/12)
Carries:	1, seven times
Rushing Yards:	15, vs. Seattle (09/09/12)
Long (Rushing):	15, vs. Seattle (09/09/12)
SINGLE-SEASON	
Receptions:	64 (2012)
Receiving Yards:	759 (2012)
Receiving Touchdowns	5 (2012)

Receiving Average:



ALDRICK ROBINSON

WIDE RECEIVER 5-10 | 184 DOB: 11/24/88



4TH NFL SEASON SMU

WAXAHACHIE H.S. (WAXAHACHIE, TEXAS)

MILESTONES

NFL debut: 9/9/12 (at NO)... **First reception:** 9/9/12 (at NO, 5 yards from Robert Griffin III)... **First receiving TD:** 9/9/12 (at NO, 5 yards from Robert Griffin III)

TRANSACTIONS

Selected by the Washington Redskins in the sixth round (178th overall) of the 2011 NFL Draft... Re-signed with the Redskins as an exclusive rights free agent on February 6, 2014.

PRO

Deep threat who enters 2014 having appeared in 31 career games with three starts... Posted 29 career receptions for 602 yards (20.8 avg.) and five touchdowns through the 2013 season.

YEAR-BY-YEAR

2013 (REDSKINS)

Played in all 16 games, making one start in Week 17. Posted career highs in receptions (18) and receiving yards (365) during the season and added two touchdown receptions... Saw action at wide receiver and on special teams vs. PHI (9/9)... Caught one pass for 13 yards at GB (9/15)... Saw action vs. DET (9/22), at OAK (9/29) and at DAL (10/13)... Caught two passes for a careerhigh 75 yards (37.5 avg.) including a 45-yard touchdown vs. CHI (10/20)... Saw action in reserve at DEN (10/27)... Caught one pass for four yards vs. SD (11/3)... Saw action on offense at MIN (11/7)... Caught two passes for 60 yards (30.0 avg.) including a 41-yard touchdown at PHI (11/17)... Played on offense and special teams vs. SF (11/25)... Added a nine-yard rush vs. NYG (12/1)... Caught a season-high four passes for 67 yards (16.8 avg.) vs. KC (12/8)... Caught four passes for a career-high 99 yards including a 62-yarder at ATL (12/15)... Caught one pass for 14 yards vs. DAL (12/22)... Started and recorded three receptions for 33 yards (11.0 avg.) at NYG (12/29).

2012 (REDSKINS)

Played in 15 games, starting two... Caught 11 passes for 237 yards for a team-high 21.5-yard average... Caught three touchdown passes... Made his NFL debut at NO (9/9), catching four passes for 52 yards (13.0 avg.) and scored the first receiving touchdown of his career... Made his first career start in Week 2 at STL (9/16), catching two passes for 40 yards (20.0 avg.)... Caught one pass for 12 yards as a reserve receiver vs. CIN (9/23)... Inactive at TB (9/30)... Had one catch for 10 yards vs. ATL (10/7)... Saw action at wide receiver vs. MIN (10/14)... Saw action at wide receiver at NYG (10/21) and received his first career carry, rushing for 14 yards... Saw action at wide receiver at PIT (10/28)... Earned his second start of his career vs. CAR (11/4) and had one catch for six yards... Had one catch for a 49-yard touchdown, the second of his career, in a win vs. PHI (11/18)... Had one catch for a career long 68-yard touchdown in a Thanksgiving Day win at DAL (11/22)... Saw action at wide receiver in a win vs. NYG on Monday Night Football (12/3), a win vs. BAL (12/9), a win at CLE (12/16) and a win at PHI (12/23)... Played wide receiver and special teams in a division-clinching win vs. DAL (12/30)... Saw action at wide receiver in his first career postseason game in the NFC Wild Card Round vs. SEA (1/6).

2011 (REDSKINS)

Spent the majority of the 2011 season on the practice squad before being activated in Week 17... Was inactive at PHI (1/1).

COLLEGE

Appeared in 46 games during his career and caught 181 passes for 3,313 yards (18.3 avg.) and 30 touchdowns at SMU from 2007-10... Ranks second in school history in receiving yards (3,313) and receiving touchdowns (30), and fourth in receptions (181)... Played in all 14 games as senior, and set a single season record for receiving touchdowns (14) and second most receiving yards (1,301) all-time, earning All-CUSA first-team honors... Ranked 12th in the nation with an average of 92.93 receiving yards per game... Totaled 182 yards receiving against Tulane, which is the fourth-highest singlegame total in school history... As a junior, played in 13 games and caught 65 passes for 800 yards (17.0 avg.) and five touchdowns... Caught a 96-yard touchdown pass against East Carolina, which tied for the longest pass play in school history... As a sophomore, played in 10 games and caught 59 passes for 1,047 yards (17.7 avg.) and 11 touchdowns, and earned All-C-USA honorable mentioned honors... Ranked sixth in the nation with an average of 104.7 receiving yards per game... Totaled 210 yards against UCF, which is the second-highest single-game total in school history... As a freshman, played in nine games and caught 10 passes for 166 yards (16.6 avg.).

PERSONAL

Was part of the Redskins' 80 Anniversary Thank You Tour throughout Virginia, Maryland and Washington, D.C. in 2012... Played football and ran track at Waxahachie H.S. (Texas)... Named to the All-District team in 2005 and 2006... As a senior, caught 29 passes for 647 yards and eight touchdowns, totaled 1,500 all-purpose yards, and was the team MVP... As a junior, caught 21 passes for 651 yards and eight touchdowns... Majored in philosophy... Married to the former Bianca Samples, with whom he welcomed their first child during the 2013 season.


CAREER HIGHS

SINGLE-GAME

Receptions:4, three times, last at Atlanta (12/15/13)Receiving Yards:99, at Atlanta (12/15/13)Long (Receiving):68t, at Dallas (11/22/12)

Receiving Touchdowns: 1, five times, last at Philadelphia (11/17/13)

	YE	AR-	BY-	YEA	R S	ΓATS		
RECE	IVING							
Year	Team	GP	GS	No	Yds	Avg	Lg	TD
2012	Was	15	2	11	237	21.5	68t	3
2013	Was	16	1	18	365	20.3	62	2
Caree	r	31	3	29	602	20.8	68t	5
RUSH	IING							
Year	Team	GP	GS	No	Yds	Avg	Lg	TD
2012	Was	15	2	1	14	14	14	0
2013	Was	16	1	3	-4	-1.3	9	0
Caree	r	31	3	4	10	2.5	14	0
	SEASON WAS): 1 G							



KEENAN ROBINSON

LINEBACKER 6-3 | 240 DOB: 7/7/89



3rd NFL Season Texas Plano East H.S. (Plano, Texas)

MILESTONES

NFL debut: 9/9/12 (at NO)

TRANSACTIONS

Selected by the Washington Redskins in the fourth round (119th overall) of the 2012 NFL Draft.

PRO

Enters 2014 having appeared in 11 games as a rookie in 2012 before missing the 2013 season due to injury.

YEAR-BY-YEAR

2013 (REDSKINS)

Placed on the Reserve/Injured list on Aug. 26 after sustaining a pectoral injury during training camp.

2012 (REDSKINS)

Played 11 games in his rookie season, getting credit for nine tackles (four solo) on defense and seven special teams tackles according to the coaching staff... Saw action on special teams in a season-opening win at NO (9/9)... Played at linebacker and on special teams at STL (9/16), vs. CIN (9/23), at TB (9/30), vs. ATL (10/7) and vs. MIN (10/14)... Had one tackle on defense and two special teams tackles at NYG (10/21)... Had two tackles (both solo) at PIT (10/28)... Saw action at linebacker and on special teams vs. CAR (11/4)... Had one tackle in a win vs. PHI (11/18)... Had two tackles (both solo) in a Thanksgiving Day win at DAL (11/22)... Placed on the Reserve/ Injured list with a torn pectoral on Nov. 27.

COLLEGE

Played in 51 games, including 39 starts, at outside linebacker during his five-year career... Was a two-time Butkus Award semifinalist... Graduated in December 2011 with a degree in sports management... Posted 317 tackles (172 solo), 5.5 sacks, 25 TFL, 14 pressures, two INTs, two fumble recoveries, three forced fumbles and 14 passes defensed during his career... Named the 2011 Holiday Bowl Defensive MVP... Started all 13 games in 2011, recording 106 tackles, 10 tackles for loss, one sack, one safety, 13 pressures, seven pass breakups and two caused fumbles... Started all 12 games at linebacker and appeared on special teams in 2010... Posted 113 tackles (61 solo), eight TFL, two sacks, two INTs, two fumble recoveries, one forced fumble, two passes defensed and one TD... Started 14 games at outside linebacker in 2009... Compiled 74 tackles (42 solo), 1.5 sacks, five TFL, a pressure and four passes defensed... Appeared in 12 games at outside linebacker in 2008... Notched 24 tackles (16 solo), a sack, two TFL, a pressure and a pass defensed.

PERSONAL

At Plano East (Texas) H.S., was named first-team All-American by both Parade Magazine and USA Today... Was a member of ESPNU's top 150 national prospects... Finished his high school career with 273 tackles... Won the district championship in the triple jump as a junior... Was a three-time member of UT's Athletics Director's Honor Roll... Graduated with a degree in physical culture and sport with a minor in business... Served as a mentor at local middle schools in the Brothers and Brothers program... In 2013, despite being on injured reserve, volunteered at the All-Stars Survivors Celebration at Redskins Park for women battling breast cancer... Was an active member at church functions at Texas... Brother, Aubrey Smith, played cornerback at NAIA Missouri Valley College... Enjoys video games and cooking... Can do multiple backflips... Born on July 7, 1989.

YEAR-BY-YEAR STATS

					-	
n	E	D.	ы	N	Q	С
.,		г.	12	N		100

Year	Team	G	GS	Tack	Solo	Sack	INT	PD
2012	Was	11	0	7	5	0	0	0
Career	r	11	0	7	5	0	0	0

*Tackle stats according to STATS, LLC



TRENTON ROBINSON

SAFETY 5-9 | 195 DOB: 2/16/90



3rd NFL Season Michigan State Bay City Central H.S. (Bay City, Mich.)

MILESTONES

NFL debut: 9/9/12 (at GB)... Redskins debut: 10/20/13 (vs. CHI)

TRANSACTIONS

Selected by the San Francisco 49ers in the sixth round (180th overall) of the 2012 NFL Draft... Released by the 49ers on August 31, 2013... Signed to the Philadephia Eagles' practice squad on September 2, 2013... Released by the Eagles on October 8, 2013... Signed by the Washington Redskins on October 15, 2013.

PRO

Joined the Redskins prior to Week 7 of the 2013 season... Enter 2014 having previously appeared in 14 NFL games in his career, three with the San Francisco 49ers in 2012 and 11 with Washington in 2013.

YEAR-BY-YEAR

2013 (EAGLES/REDSKINS)

Appeared in 11 games, primarily as a special teams contributor, after spending the first five weeks of the season on the Eagles' practice squad... Signed with the Redskins on Oct. 15... Made his Redskins debut on special teams vs. CHI (10/20)... Contributed on special teams at DEN (10/27), vs. SD (11/3) and at MIN (11/7)... Recorded two solo tackles at PHI (11/17)... Played on defense and special teams vs. SF (11/25), vs. NYG (12/1), vs. KC (12/8), at ATL (12/15) and vs. DAL (12/22)... Registered a solo tackle and two passes defensed at NYG (12/29).

2012 (49ERS)

Played in first three games of the season, adding one special teams tackle.... Made NFL debut at GB (9/9).

COLLEGE

Played in 46 games with 32 starts at Michigan State from 2008-11, registering 229 tackles, 9 INTs, 2 TFLs and 12 PDs... In 2011, earned first-team All-Big Ten honors and was elected team captain... Started all 14 games in 2011 and led the Spartans with 4 INTs, while adding 80 tackles and 2 TFLs... Helped Michigan State rank first in the Big Ten and sixth in the nation in total defense (277.4 avg.)... As a junior, earned Second-Team All-Big Ten honors, notching 76 tackles, 4 INTs and 8 PDs and was awarded the team's Outstanding Underclass Back Award... As a sophomore, played in 11 games (seven starts), recording 67 tackles, 1 INT and 2 PDs. In 2008, played in 8 games and tallied 6 tackles... Majored in sociology.

PERSONAL

Attended Bay City Central (Mich.) H.S. and was named to Prep Star's All-Midwest team, as a senior... Was a three-year starter and was selected to The Detroit News and Detroit Free Press Dream Teams in 2007... As a senior, recorded 45 tackles, 4 INTs, 2 FRs and 14 PDs on defense. Also rushed for 472 yards and five TDs, while adding 16 catches for 238 yards and two TDs.... Participated with fellow defensive backs at the Wilson Reading Challenge Finale in 2013... Born Trenton Robinson on Feb. 16, 1990 in Bay City, Mich.

YEAR-BY-YEAR STATS

DEFE	ENSE							
Year	Team	G	GS	Tack	Solo	Sack	INT	PD
2012	SF	3	0	0	0	0	0	0
2013	Was	11	0	2	1	0	0	2
Caree	r	14	0	2	1	0	0	2

*Tackle stats according to STATS, LLC



NICK SUNDBERG

LONG SNAPPER 6-0 | 264 DOB: 7/29/87



5th NFL Season California North Canyon H.S. (Phoenix, Ariz.)

MILESTONES

NFL debut: 9/12/10 (vs. DAL)

TRANSACTIONS

Originally entered the NFL with the Carolina Panthers as a college free agent on May 1, 2009... Waived by the Panthers on August 7, 2009... Signed to the Baltimore Ravens' practice squad on December 23, 2009... Signed with the Washington Redskins as a free agent on January 28, 2010... Resigned with the Redskins as a restricted free agent on March 11, 2013.

PRO

Enters 2014 having appeared in 45 career regular season games, all with Washington... Became a cult hero in 2012 after snapping an entire half with a broken arm during the team's season-opening win at NO... Had an 8-0 record in regular season games in which he played in 2012.

YEAR-BY-YEAR

2013 (REDSKINS)

Played in five games before suffering a season-ending injury... Snapped for all kicks and punts vs. PHI (9/9)... Snapped for all kicks and punts at GB (9/15), including the first point of kicker John Potter's career on a third-quarter PAT... Snapped for all kicks and punts, including Potter's first career made field goal vs. DET (9/22)... Snapped for all kicks and punts at OAK (9/29)... Snapped at DAL (10/13) before leaving the game with a knee injury... Placed on the Reserve/Injured list on Oct. 15.

2012 (REDSKINS)

Appeared in eight regular season games, with the Redskins finishing the regular season 8-0 in games in which he served as long snapper... Was the long snapper during the Redskins' 40-32 win at NO (9/9), snapping for all 16 points scored by kicker Billy Cundiff (4/4 FG, 4/4 PAT) despite playing with a broken arm for the entire second half... Placed on Reserve/Injured list following the game but was designated for return... Returned to action in Week 11 in a win vs. PHI (11/18)... Snapped in a Thanksgiving Day win at DAL (11/22), including snapping on Kai Forbath's fourth-quarter field goal that pushed Forbath to 10-for-10 in his career... Snapped in a win vs. NYG (12/3) on Monday Night Football... Snapped in a win vs. BAL (12/9)... Snapped in a win at CLE (12/16)... Snapped in a win at PHI (12/23), including for the 17th consecutive made field goal to open kick Kai Forbath's career, setting an NFL record... Snapped in a division-clinching win vs. DAL (12/30)... Made his postseason debut in the NFC Wild Card Round vs. SEA (1/6).

2011 (REDSKINS)

Appeared in all 16 games at long snapper... Snapped for kicker Graham Gano's 4-for-4 performance on PATs vs. NYG (9/11)... Snapped for kicker Graham Gano's 3-for-4 field goal attempts and 1-for-1 PATs vs. ARI (9/18)... Snapped for kicker Graham Gano's 3-for-4 field goal attempts and 1-for-1 PATs at DAL (9/26)... Snapped for kicker Graham Gano's 1-for-1 on field goal attempts and 2-for-2 PATs at STL (10/2)... Snapped for kicker Graham Gano's 2-for-2 on field goal attempts and 1-for-1 PATs vs. PHI (10/16)... Snapped for kicker Graham Gano's 2-for-2 on field goal attempts and 2-for-

2 PATs at CAR (10/23)... Snapped for kicker Graham Gano's 0-for-1 field goal attempts at BUF (10/30)... Snapped for kicker Graham Gano's 1-for-1 field goal attempts vs. SF (11/6)... Snapped for kicker Graham Gano's 3-for-5 field goal attempts at MIA (11/13)... Snapped for kicker Graham Gano's 1-for-2 field goal attempts at SEA (11/27)... Snapped for kicker Graham Gano's 4-for-4 field goal attempts vs. NYJ (12/4)... Snapped for kicker Graham Gano's 2-for-2 field goal attempts vs. NE (12/11)... Snapped for kicker Graham Gano's 3-for-3 field goal attempts at NYG (12/18)... Snapped for kicker Graham Gano's 4-for-4 field goal attempts vs. MIN (12/24)... Snapped for kicker Graham Gano's 1-for-2 field goal attempts at PHI (1/1/12)... Also spent the season snapping for punter Sav Rocca, who had the third-best net punting season in team history (39.0 net yards per punt).

2010 (REDSKINS)

Appeared in all 16 regular season games... Made his NFL debut vs. DAL (9/12) while handling all long snapping duties. ... Handled all long snapping duties vs. HOU (9/19), at STL (9/26) and at PHI (10/3). ... Handled long snapping duties vs. GB (10/10). Snapped for kicker Graham Gano's gametying and game-winning field goals. ... Handled all long snapping duties vs. IND (10/17), at CHI (10/24), at DET (10/31), vs. PHI (11/15), at TEN (11/21), vs. MIN (11/28), at NYG (12/5), vs. TB (12/12), at DAL (12/19) and at JAX (12/26)... Handled long snapping duties vs. NYG (1/2) and had one special teams tackle.

2009 (RAVENS)

Spent the final two weeks of the regular season and two playoff games as a member of the Baltimore Ravens' practice squad.


COLLEGE

Played in 52 consecutive games as the long snapper at California... Started at long snapper all four years at California.

PERSONAL

Attended North Canyon H.S. in Phoenix, serving as a team captain and earning all-region honorable mention his senior season. Also participated in track and wrestling... Majored in legal studies at California... Has been active with the Washington Redskins Charitable Foundation throughout his tenure with the Redskins... In 2013, helped with the Recess at Guilford Elementary School event, attended the annual Harvest Feast event and volunteered at the Adopt a Child Shopping Spree... In 2012, volunteered at the annual Redskins All-Star Survivors Celebration, an event that provides an afternoon of pampering for area women battling breast cancer... In 2011, worked with the Washington Redskins Charitable Foundation and the U.S. Marine Corps to provide 1,100 youth in need with a toy during the holiday season at the annual Skins Santa Shoppe... Helped distribute 3,500 whole turkeys and Thanksgiving food baskets at FedExField to Prince George's County residents in need at the team's annual Harvest Feast... Participated in Pros vs. GI Joes video game competition between Redskins players and troops stationed in Kandahar, Afghanistan... Was active with the Washington Redskins Charitable Foundation in 2010, participating in the PLAY 60 Challenge Mini-Combine, Hometown Huddle, Rehabbing with the Troops, Harvest Feast, Renaldo Wynn's Adopt a Child for the Holidays and Skins Santa Shoppe.

	YEAR-	BY-YEAR S	ΓATS	
GAMES/	STARTS			
Year	Team	GP	GS	
2010	Was	16	0	
2011	Was	16	0	
2012	Was	8	0	
2013	Was	5	0	
Career		45	0	
POSTSEA 2012 (WA				



TRESS WAY

Punter 6-1 | 215 DOB: 4/18/90



1st NFL Season Oklahoma Union H.S. (Tulsa, Okla.)

TRANSACTIONS

Originally entered the NFL with the Chicago Bears as a college free agent on April 28, 2013... Waived by the Bears on August 25, 2013... Signed with the Bears on January 1, 2014... Waived by the Bears on August 18, 2014... Claimed on waivers by the Washington Redskins on August 20, 2014.

YEAR-BY-YEAR

2013 (BEARS)

Spent the offseason with the Bears before being released on Aug. 25.

COLLEGE

Appeared in 53 games at Oklahoma from 2008-12, punting 250 times for 10,988 yards (44.0 avg) with 36 touchbacks and 91 punts downed inside the 20... Had 71 punts of 50-plus yards during his career with a long of 85... Exited OU ranking No. 1 in school history with a 44.0 yards-per-punt average... Set Oklahoma career record with 71 punts of 50-plus yards... Named All-Big 12 Honorable Mention by coaches as a senior, placing 22 of his 53 punts inside the opponents' 20-yard line with just eight touchbacks... Named honorable mention All-Big 12 by AP and coaches as a junior after placing 34 of his 63 punts inside the opponents' 20-yard line with just six touchbacks... Was honorable mention All-American by Sports Illustrated, All-Big 12 second team by Phil Steele and All-Big 12 honorable mention by AP and the coaches as a sophomore. Rotated with kickoff duties as well and had nine touchbacks on 70 kickoffs while averaging 63.0 yards per kick... Named Sporting News third-team All-American and first-team All-Big 12 by the Waco Tribune Herald and second-team by AP, coaches, Dallas Morning News and Fort Worth Star-Telegram as a redshirt freshman. Led the Big 12 and ranked No. 3 nationally in punting average that season.

PERSONAL

Attended Union H.S. in Tulsa, Okla., where he was a member of all-state teams for both The Oklahoman and Tulsa World... Named district special teams player of the year as a senior... Handled kicking duties, converting all 42 extra point attempts and 14-of-19 field goal attempts... Selected to play in the 2008 Oil Bowl... Son of Debra and Leo Way... Born on April 18, 1990.



TRENT WILLIAMS

TACKLE 6-5 | 337 DOB: 7/19/88



5TH NFL SEASON OKLAHOMA LONGVIEW H.S. (LONGVIEW, TEXAS)

HONOR ROLL

Offensive Captain (2011-13) Two-time Pro Bowl selection (2012-13 seasons)

MILESTONES

NFL debut: 9/12/10 (vs. DAL)

TRANSACTIONS

Selected by the Washington Redskins in the first round (fourth overall) of the 2010 NFL Draft.

PRO

One of the game's preeminent left tackles who enters 2014 having played in 56 career regular season games with 55 starts... Earned his first career Pro Bowl selection following the 2012 season and followed it up with another berth in 2013. Joined Chris Samuels, Jim Lachey and Jow Jacoby as the only Redskins tackles to make consecutive trips to the Pro Bowl since the 1970 AFL-NFL merger... Was the first offensive tackle selected by the Redskins in the first round of the NFL Draft since Chris Samuels in 2000 (third overall).

YEAR-BY-YEAR

2013 (REDSKINS)

Made his second consecutive Pro Bowl after starting all 16 games for the second straight seasons... Voted by his teammates as an offensive captain prior to the start of the season... Started at left tackle and helped quarterback Robert Griffin III pass for 329 yards vs. PHI (9/9)... Started at left tackle and helped the Redskins produce a 300-yard passer and 100-yard rusher at GB (9/15)... Started at left tackle vs. DET (9/22) and helped Griffin III throw for 300 yards for a third consecutive week... Started at left tackle at OAK (9/29) and helped the team to its first win of the season... Started at left tackle at DAL (10/13), helping Washington post more than 200 yards both rushing and passing... Started at left tackle vs. CHI (10/20), helping the Redskins post 499 yards and 45 points... Started at left tackle at DEN (10/27)... Started at left tackle vs. SD (11/3) as the Redskins posted 500 yards of offense... Started at left tackle and helped the Redskins to 191 rushing yards at MIN (11/7)... Started at left tackle in another 400-yard offensive performance at PHI (11/17)... Started at left tackle vs. SF (11/25), vs. NYG (12/1) and vs. KC (12/8)... Started at left tackle at ATL (12/15) and helped Kirk Cousins throw for 381 yards... Started at left tackle vs. DAL (12/22) and at NYG (12/29).

2012 (REDSKINS)

Started all 16 regular season games and earned his first career Pro Bowl nod for his performance at left tackle all season... Was named by his teammate as an offensive captain prior to the start of the season... Started at left tackle and helped Robert Griffin III throw for 320 yards in a season-opening win at NO (9/9)... Started at left tackle and helped the Redskins rush for 176 yards at STL (9/16)... Started at left tackle at CIN (9/23) and eventually left the game with a bone bruise in his knee... Started at left tackle at TB (9/30) and was specifically praised by Mike Shanahan for his toughness and his play in playing the entire game despite missing most of the week of practice with a bone bruise in his knee... Started at left tackle and

helped Alfred Morris to his second consecutive 100-yard rushing game vs. ATL (10/7)... Started and helped the Redskins rush for 183 yards vs. MIN (10/14)... Started at NYG (10/21), contributing to the team's 248 rushing yards and 480 yards of total offense... Started at PIT (10/28) and vs. CAR (11/4)... Started in a win vs. PHI (11/18) and helped Robert Griffin III post a perfect passer rating... Started at left tackle in a Thanksgiving Day win at DAL (11/22), helping Griffin III become the first player in team history to throw four touchdown passes in consecutive games... Despite playing with a thigh bruise that significantly limited him during the week, started at left tackle in a win vs. NYG (12/3) on Monday Night Football and helped the Morris rush for a career-high 124 yards while also anchoring a unit that did not allow a sack... Started at left tackle and helped the Redskins rush for 172 yards in a win vs. BAL (12/9)... Started and blocked for Kirk Cousins' 329-yard starting debut in a win at CLE (12/16)... Started in a win at PHI (12/23)... Started and helped Morris to the single-season team record for rushing yardage with a 200-yard effort in a division-clinching win vs. DAL (12/30)... Started his first career postseason game in the NFC Wild Card Round vs. SEA (1/6).

2011 (REDSKINS)

Started 10 games at left tackle... Started at left tackle in a season-opening win vs. NYG (9/11)... Started at left tackle vs. ARI (9/18) and helped pave the way for a running attack that totaled 35 carries for 172 yards (4.9 avg.)... Started at left tackle at DAL (9/26) and helped protect quarterback Rex Grossman, who passed for 250 yards... Started at left tackle at STL (10/2) and helped blocked for a rushing attack that totaled 196 yards, a season high... Started at left tackle vs. PHI (10/16) before exiting with a knee injury... Was inactive at CAR (10/23) and at BUF (10/30)... Started at left tackle vs. SF (11/6) and at MIA (11/13)... Started at left tackle vs. DAL (11/20) and protected quarterback Rex Grossman, who passed for 292 yards and two touchdowns for a quarterback rating of 95.5... Started at left tackle at SEA (11/27) in a comeback road win. Blocked for Grossman, who passed for a season-high 314 yards, as well as running back Roy Helu, who rushed for 108 yards and a touchdown... Started at left tackle vs. NYJ (12/4), blocking for Helu, who rushed for more than 100 yards for the second consecutive game... Placed on Reserve/Suspended by Commissioner List on Dec. 6...

2010 (REDSKINS)

Appeared in 14 games, making 13 starts... Made his NFL debut starting at left tackle vs. DAL (9/12) and helped hold the Dallas defense to only one sack... Opened the game at left tackle vs. HOU (9/19) and helped provide protection for Donovan McNabb to throw for 426 yards, which is the fourth-highest total in team history. Also helped open up lanes for Clinton Portis to rush for two touchdowns for the first time since Oct. 12, 2008 vs. St. Louis. Left the game with 1:20 remaining in the fourth quarter with a knee injury... Declared inactive at STL (9/26) and at PHI (10/3) with a knee/toe injury... Started at left tackle vs. GB (10/10) and provided protection for Donovan McNabb to throw for 357 yards and one touchdown... Started at left tackle vs. IND (10/17) and opened holes for Ryan Torain to gain the first 100-yard rushing game of his career. Held defensive end Dwight Freeney without a sack... Started at left tackle at CHI (10/24). Cleared the way for Ryan Torain to rush for 125 yards and average six yards per carry. Held Julius Peppers without a sack... Started at left tackle at DET (10/31)... Started at left tackle vs. PHI (11/15). Opened holes for running back Keiland Williams to set career highs with 16 rushes for 89 yards (5.6 avg.) and two touchdowns. Provided protection for Donovan McNabb to complete 17-of-31 passing attempts for 295 yards and a season-high two touchdowns... Started at left tackle at TEN (11/21). Provided protection for quarterback Donovan McNabb to complete 30-of-50 passing attempts for 376 yards and one touchdown... Started at left tackle vs. MIN (11/28)... Played at left tackle at NYG (12/5) and provided protection for quarterback Donovan McNabb to complete 26-of-44 passing attempts for 296 yards and one touchdown. Was limited by a shoulder injury... Started at left tackle vs. TB (12/12). Opened holes for running back Ryan Torain to set a career high with 172 yards on 24 carries (7.2 avg.), including 158 yards in the first half and 121 in the first quarter. Provided protection for Donovan McNabb to complete 22-of-35 passing attempts for 228 yards, two touchdowns and have a 100.7 passer rating... Started at left tackle at DAL (12/19) and provided protection for quarterback Rex Grossman to complete 25-of-43 passing attempts for 322 yards and a career-high four touchdowns... Opened the game at left tackle at JAX (12/26)... Started at left tackle vs. NYG (1/2). Provided protection for quarterback Rex Grossman to complete 26-of-44 passing attempts for 336 yards and two touchdowns.

COLLEGE

Started 39-of-50 games during his Oklahoma career, including 12 at left tackle and 27 on the right side... Was named first-team All-American as a senior in 2009, a third-team All-American as a junior in 2008 and a second-team Freshman All-American in 2006... Also earned first-team All-America honors by The NFL Draft Report, American Football Coaches Association, Walter Camp Football Foundation, Associated Press, Dallas Morning News, Fort Worth Star-Telegram, Kansas City Star and Waco Herald Tribune as a senior... Earned consensus first-team All-Big 12 Conference honors after he shifted to left tackle in his final season and allowed just two quarterback sacks... Played in 11 games as a senior before sustaining a concussion and did not play against Oklahoma State or in the Sun Bowl against Stanford... As the lone returning starter along the offensive line as a senior, the Sooners ranked 11th in the nation with an average of 289.23 passing yards per game and 16th nationally in fewest sacks allowed per game (1.15)... As a junior, started all 14 games, the first contest at left tackle and the remaining 13 games at right tackle... Earned All-Big 12 firstteam honors by the coaches, second-team honors by Dallas Morning News and San Antonio Express News and was an honorable mention selection by Associated Press as a junior... Allowed just a half-sack and two pressures in 517 pass plays while being penalized only twice... Was an instrumental member of an offensive line that helped Oklahoma finish third in the nation in passing (349.36 ypg), total offense (547.86 ypg) and fewest sacks allowed (0.93 spg), while leading the country in scoring (51.14 ppg)... As a sophomore, saw action in all 14 games and had seven starts at right tackle... Helped the Sooners rank fifth in the nation in scoring (42.29 ppg) and fewest sacks allowed (1.0 spg), while averaging 448.93 yards per game, good for 19th in the country... As a freshman, played in 11 games at right tackle and moved into the starting lineup his final six contests... Part of the unit that led the Big 12 and finished 11th in the nation in fewest sacks allowed per game (1.21)... Paved the way for a Sooners rushing attack to average 177.14 yards per game, while the offense averaged 30.29 points, the 19th-best mark in the country.

PERSONAL

Participated in Pros vs. GI Joes video game competition between Redskins players and troops stationed in Kandahar, Afghanistan in 2011... In his first season with the Redskins in 2010, participated in the Draft Day Fan Party and the Skins Santa Shoppe... Honored in his hometown of Longview, Texas, with "Trent Williams Day" on May 12, 2010 to celebrate his selection in the NFL Draft... Ran a 4.88 40-yard dash at the NFL Combine and boasts a personal best time of 4.78 seconds. Attended Longview H.S., where he played with former Redskins Malcolm Kelly and Robert Henson... Was a unanimous first-team All-District selection as a senior... Earned first-team All-East Texas and second-team Texas all-state... Played in the Max Emfinger All-Star game... Was a second-team all-district 12-5A as a junior... Considered a three-star recruit by Rivals.com as he was rated the 28th-best offensive guard prospect in the nation and also placed 63rd on its Texas Top 100 squad... Parents are Freddie and Veronica Williams... Born July 19, 1988 in Longview, Texas.

	YEAR	-BY-YEAR S	TATS
GAMES/	STARTS		
Year	Team	GP	GS
2010	Was	14	13
2011	Was	10	10
2012	Was	16	16
2013	Was	16	16
Career		56	55
POSTSEA 2012 (WA	ASON AS): 1 G (GS)		



Darrel Young

FULLBACK 5-11 | 251 DOB: 4/8/87



5th NFL Season Villanova Amityville H.S. (Amityville, N.Y.)

HONOR ROLL

Media Good Guy Award (2013)

MILESTONES

NFL debut: 9/19/10 (vs. HOU)... First rushing TD: 12/18/11 (at NYG, 6 yards)... First reception: 11/15/10 (vs. PHI, 3 yards from Donovan McNabb)... First receiving TD: 11/15/10 (vs. PHI, 3 yards from Donovan McNabb)

TRANSACTIONS

Entered the NFL with the Washington Redskins as a college free agent on May 6, 2009... Waived by the Redskins on September 5, 2009, but signed to the team's practice squad on September 7, 2009... Released from the Redskins' practice squad on September 24, 2009... Signed with the Redskins as a free agent on January 5, 2010... Re-signed with the Redskins as a restricted free agent on March 11, 2013.

PRO

One of the league's most dynamic fullbacks, who transitioned to the position after playing linebacker at Villanova... Enters 2014 having played in 58 career regular season games with 23 starts... Through 2013, has totaled 36 rushes for 153 yards (4.3 avg.) and four rushing touchdowns, as well as 28 receptions for 329 yards (11.8 avg.) and four receiving touchdowns in his career... Tied a Redskins single-game record with three rushing touchdowns in an overtime win vs. San Diego in 2013.

YEAR-BY-YEAR

2013 (REDSKINS)

Played in 13 games with seven starts, adding 12 carries for 41 yards (3.4 avg.) with three rushing touchdowns and four receptions for 71 yards (17.8) avg.) and one touchdown... Played offense and special teams vs. PHI (9/9)... Started and helped the Redskins produce a 300-yard passer and 100-yard rusher at GB (9/15)... Started and contributed on offense and special teams vs. DET (9/22)... Started and helped the team to its first win of the season at OAK (9/29)... Started and had one carry for a career-long 19 yards at DAL (10/13)... Started and had one carry for no gain vs. CHI (10/20)... Contributed on offense and special teams at DEN (10/27)... Tied a team record with three rushing touchdowns including a four-yard game-winning score in an overtime win vs. SD (11/3). Scored his three touchdowns on only five carries, gaining 12 yards (2.4 avg.)... Had a carry for no gain at MIN (11/7)... Started at PHI (11/17), carrying twice for six yards (3.0 avg.) and catching one pass for a career-long 62-yard touchdown... Inactive vs. SF (11/25), vs. NYG (12/1) and vs. KC (12/8)... Contributed on offense at ATL (12/15)... Caught two passes for five yards vs. DAL (12/22)... Played on offense at NYG (12/29).

2012 (REDSKINS)

Played in 16 games with eight starts, becoming one of the most quietly efficient pieces of a Washington attack that was the first in NFL history with 3,600 passing yards and 1,700 rushing yards... Had career highs in rushes (14) and rushing yards (60) while also adding eight receptions for 109 yards

(13.6 avg.) with a career-high two receiving touchdowns... Saw action at fullback and on special teams, carrying twice for three yards (1.5 avg.) in a season-opening win at NO (9/9)... Played at fullback and on special teams at STL (9/16)... Started at fullback vs. CIN (9/23)... Started at fullback and had two receptions and tied a career-high with 40 receiving yards at TB (9/30)... Saw action at fullback and on special teams vs. ATL (10/7)... Started at fullback vs. MIN (10/14) and caught the second touchdown reception of his career and first of the season on a six-yard pass from Robert Griffin III... Saw action at fullback at NYG (10/21) and posted career highs in carries (five) and rushing yards (26) and added one reception for six yards... Saw action at fullback and on special teams at PIT (10/28), carrying once for 10 yards... Had one carry for three yards on a fourth down conversion vs. CAR (11/4)... Helped block for the Redskins to rush for 169 yards in addition to catching one pass for a six-yard touchdown in a win vs. PHI (11/18)... Started in a Thanksgiving Day win at DAL (11/22)... Had two carries for eight yards (4.0 avg) and also recorded one reception for 15 yards in a Monday Night Football win vs. NYG (12/3)... Started and had a careerlong 28-yard reception in a win vs. BAL (12/9)... Started and had three carries for 10 yards (3.3 avg.) and one reception for eight yards in a win at CLE (12/16)... Started in a win at PHI (12/23)... Started and helped running back Alfred Morris break the single-season team record for rushing yardage with a 200-yard effort in a division-clinching win vs. DAL (12/30)... Started and had one carry for three yards in his first career postseason game in the NFC Wild Card Round vs. SEA (1/6).

2011 (REDSKINS)

Set career highs in rushing attempts and yards with six rushes for 33 yards. Also set career highs in receptions and receiving yards with 15 for 146... Saw action at fullback in the team's season-opening win vs. NYG (9/11)... Saw action at fullback vs. ARI (9/18) and helped pave the way for a running attack that totaled 35 carries for 172 yards (4.9 avg.)... Was inactive at DAL (9/26) and at STL (10/2)... Saw action at fullback vs. PHI (10/16) and at CAR (10/23)... Started at fullback at BUF (10/30)... Started at fullback vs. SF (11/6) and recorded one catch for 12 yards... Saw action at fullback at MIA (11/13) and caught one pass for -3 yards... Started at fullback vs. DAL (11/20) and caught one pass for 27 yards, a career long... Started at fullback at SEA (11/27) and caught two passes for 22 yards (11.0 avg.)... Was inactive vs. NYJ (12/4)... Started at fullback vs. NE (12/11) and caught one pass for eight yards and blocked for a 100-yard rushing performance by Roy Helu... Started at fullback at NYG (12/18) and had four rushing attempts for 14 yards (3.5 avg.), including the first rushing touchdown of his career. He also caught one pass for zero yards... Started at fullback vs. MIN (12/24) and recorded two receptions for a career-high 33 yards (16.5 avg.). Helped RB Evan Royster to his first 100-yard rushing performance... Started at fullback at PHI (1/1/12) and had one rushing attempt for 12 yards. Also had a single-game career high four receptions for 40 yards (10.0 avg.) and blocked for Royster to have another 100-yard rushing effort.

2010 (REDSKINS)

Appeared in 15 games, seeing action at fullback and on special teams... Amassed four rushes for 19 yards (4.8 avg.)... Caught one pass, a three-yard touchdown catch... Totaled 14 special teams tackles (11 solo)... Made NFL debut vs. DAL (9/12) in a win on Sunday Night Football... Played on special teams at STL (9/26)... Had one special teams tackle at PHI (10/3)... Saw action on special teams vs. GB (10/10)... Played special teams vs. IND (10/17), at CHI (10/24) and at DET (10/31)... Saw action at fullback and on

special teams vs. PHI (11/15). Had his first career carry (16 yards) and his first reception, a three-yard touchdown pass from quarterback Donovan McNabb. Also had one special teams tackle... Saw action at running back and on special teams at TEN (11/21). Had a career-high three carries for three yards. Also led the team with two special teams tackles... Saw action on special teams vs. MIN (11/28). Had one special teams tackle... Played on special teams at New York (12/5) and had one tackle... Saw action on special teams vs. TB (12/12) and at DAL (12/19)... Played special teams at JAX (12/26) and led the team with six special teams stops (five solo)... Played on special teams vs. NYG (1/2) and had two tackles.

2009 (REDSKINS)

Joined the Redskins as a college free agent on May 6, 2009... Spent training camp with Washington before being released on Sept. 5... A member of the Redskins' practice squad for the first two weeks of the regular season.

COLLEGE

Played in 44 games as a linebacker during his collegiate career at Villanova and totaled 244 total tackles (113 solo), 19.5 tackles for loss, six sacks, one interception, one forced fumble and three blocked kicks... Ranked second on the squad as a senior in 2008 with 73 tackles (41 solo), including two sacks, earning third team All-CAA honors after moving from safety to linebacker... Played in all 11 games as a junior in 2007 and had 78 tackles (second on team), four tackles for loss, one interception and two passes defensed... Recorded a game-high 12 tackles, two tackles for loss and one pass break-up versus Lehigh... As a sophomore, played in all 11 games and had 44 tackles, 4.5 tackles for loss, one sack, one forced fumble and two blocked kicks... Registered 10 tackles, one tackle for loss, one forced fumble and a pass break-up versus Towson... Recorded 13 tackles, three sacks, two tackles for loss, a pass defensed and a blocked kick during his freshman season... Blocked a punt and recovered it for a touchdown versus Northeastern.

PERSONAL

At Amityville (N.Y.) H.S., earned three varsity letters in football and four in track and basketball... Two-time team MVP, three-year captain, All-County and All-League player... Two-time First Team All-Long Island... All-State honoree (2004), Collatta Award winner in 2003 for top linebacker in county, All-County track runner, Team MVP (Basketball and Track), three-year honor roll student and All-County Academic Team for basketball... Majored in communications... Youngest of three children of David and Geneva Young... Born April 8, 1987 in Amityville, N.Y.

CAREER HIGHS

SINGLE-GAME	
Carries:	5, twice, last vs. San Diego (11/03/13)
Rushing Yards:	26, at NY Giants (10/21/12)
Long (Rushing):	19, at Dallas (10/13/13)
Rushing Touchdowns:	3, vs. San Diego (11/03/13)
Receptions:	4, at Philadelphia (01/01/12)
Receiving Yards:	62, at Philadelphia (11/17/13)
Long (Receiving):	62t, at Philadelphia (11/17/13)
Receiving Touchdowns:	1, four times , last at PHI (11/17/13)

COMMUNITY

Is annually one of the team's stars in the community, frequently volunteering his time with the Washington Redskins Charitable Foundation... Was one of four Redskins, alongside backfield companion Alfred Morris, recognized for his commitment to contribute in the community each week of the 2013 season... In 2013, helped the Washington Redskins Charitable Foundation and Macy's send 200 children back to school in style at the Macy's Back to School Shopping Spree, helped with the Salute to Play 60 Military Challenge kickoff event at Joint Base Andrews, sat on a panel at the 4th & Life High School Football Forum, volunteered at All-Star Survivors Celebration for area women battling breast cancer, volunteered for the Redskins Read Across Prince George's County event, visited hospitalized children at the Georgetown Pediatric Halloween Party, participated in Coca-Cola's Get the Ball Rolling Flag Football Experience, volunteered in the Kaiser Thriving Schools Play 60 Mini-Combine, participated in the Macy's "Believe" Campaign Launch in partnership with the Make-A-Wish Foundation, raising over \$200,000 to grant wishes across America, made a Play 60 Super School visit to Glebe Elementary School, attended a Financial Literacy seminar by Washington Accounting Services at Friendship Collegiate Academy in Washington, D.C. and attended the Smashing Walnuts Foundation Fundraiser in honor of Gabriella Miller... In 2012, joined fans at the annual Draft Day Party at FedExField and participated in the team's 80th Anniversary Thank You Tour throughout Virginia, Maryland and Washington, D.C. Also led an exercise station at the WRCF Play 60 Mini-Combine... In 2011, worked with the Washington Redskins Charitable Foundation and the U.S. Marine Corps to provide 1,100 youth in need with a toy during the holiday season at the annual Skins Santa Shoppe. Also participated in the 4th & Life program, a program for high school athletes focusing on what it takes to be successful on the field, in the classroom, and in the workplace... Spoke to students about the importance of good health, and also lead kids in fitness activities, as part of NFL's PLAY 60 campaign, helping kids get 60 minutes of exercise a day... During the 2010 season, participated in Hometown Huddle, Rehabbing with the Troops, Harvest Feast and 4th & Life High School Football Forum.

TD 0
_
4
1
0
3
4
TD
1
0
2
1
4




PLAYER BIOS



PRACTICE SQUAD





TED BOLSER

TIGHT END 6-5 | 249 DOB: 10/22/90



Rookie Indiana Indian Hill H.S. (Cincinnati, Ohio)

TRANSACTIONS


Selected by the Washington Redskins in the seventh round (217th overall) of the 2014 NFL Draft.

COLLEGE

Played at Indiana from 2009-13, exiting as the Hoosiers' all-time tight ends leader with 117 receptions, 1,337 yards and 15 touchdowns in 48 games played and with 37 starts... As a senior in 2013, served as team captain and notched 35 receptions (fifth-most by an IU tight end all-time) for 320 yards with six touchdowns. Elected team captain in 2012 and started all 12 games and finished fourth on the team with 41 receptions, 445 yards and three touchdowns... Caught 14 passes for 165 yards with one touchdown in 2011, starting six times and appearing in all 12 games... Appeared in all 12 games with seven starts as a freshman in 2010, catching 27 passes for 407 yards with five touchdowns. Set an IU tight end record and tied for seventh nationally among all tight ends in receiving touchdowns that season... Earned honorable mention All-Big Ten honors in all four seasons.

PERSONAL

Attended Indian Hill H.S. in Cincinnati, where he compiled first-team Southwest District All-City, Cincinnati Enquirer All-Star, Southwest Ohio Football Coaches Association All-City, Cincinnati Hill League and All-Ohio honors... Team won the Cincinnati Hill League title and did not lose a conference game in each of his three seasons... Finished senior season with 63 receptions for 845 yards and 11 touchdowns... Caught 68 passes for 1,038 yards and eight TDs as a junior and 38 receptions for 580 yards as a sophomore... Rated the 41st-best tight end nationally by Rivals.com... Three-year football, basketball and lacrosse letterwinner... Son of Tom and Toni Bolser... Full name: Theodore Richard Bolser... Born Oct. 22, 1990.



RICHARD CRAWFORD

CORNERBACK 5-11 | 192 DOB: 8/1/90



3rd NFL Season SMU El Camino H.S. (Oceanside, Calif.)

MILESTONES

NFL debut: 09/09/12 (at NO)... **First INT:** 12/30/12 (vs. DAL, Tony Romo)... **First FR:** 12/23/12 (at PHI, Nick Foles)

TRANSACTIONS

Selected by the Washington Redskins in the seventh round (213th overall) of the 2012 NFL Draft... Waived/injured by the Redskins on August 26, 2013... Reverted to the team's Reserve/Injured list on August 27, 2013.

PRO

Enters 2014 having appeared in 10 regular season games with Washington in his rookie season in 2012... Assumed Washington's punt returner role late in his rookie season, including a key 64-yard return in an overtime win against Baltimore... Secured his first career interception against Tony Romo in Washington's NFC East-clinching game in Week 17 in 2012.

YEAR-BY-YEAR

2013 (REDSKINS)

Placed on the Reserve/Injured list on Aug. 27 after sustaining a knee injury in the team's third preseason game.

2012 (REDSKINS)

Played in 10 regular season games as a rookie at cornerback and as the team's primary punt returner late in the season... Saw action on special teams in a season-opening win at NO (9/9)... Played on special teams and at cornerback at STL (9/16), registering two tackles... Had three tackles at cornerback vs. CIN (9/23)... Had three tackles at cornerback at TB (9/30)... Played at cornerback and on special teams vs. ATL (10/7) and vs. MIN (10/14)... Active but did not play at NYG (10/21)... Inactive at PIT (10/28), vs. CAR (11/4), vs. PHI (11/18), at DAL (11/22) and vs. NYG (12/3)... Saw one snap on defense but made crucial contributions on special teams in a win vs. BAL (12/9). In his first game returning punts in the NFL, had three punt returns for 100 yards (33.3 avg.), including a 64-yard return in overtime that set up Kai Forbath's game-winning field goal... Had two punt returns for 18 yards (9.0 avg.) in a win at CLE (12/16)... In a win vs. PHI (12/23), had a career-high four tackles (three solo) and registered the first fumble recovery of his career. Also had one punt return for 20 yards... Had one tackle, two passes defensed and his first career interception in a division-clinching win vs. DAL (12/30). Also had two punt returns for 18 yards (9.0 avg.)... Returned two punts for 12 yards (6.0 avg.) in NFC Wild Card Round vs. SEA (1/6).

COLLEGE

Played collegiately at SMU for two seasons after transferring from Saddleback (Calif.) College... Started in 26 of 27 games played during his time at SMU... Posted 106 tackles (73 solo), six interceptions, 21 passes defensed and two forced fumbles in two seasons... In 2011, started all 13 games as a senior, finishing with 47 tackles (31 solo), two interceptions, 13 passes defensed and one forced fumble... Also added 16 punt returns for 189 yards (11.8 avg.)... As a junior in 2010, played in 14 games with 13 starts, earning All-Conference USA honorable mention... Recorded 59 total tackles (42

solo)... Intercepted four passes... Had nine punt returns for a total of 83 yards (9.2 avg.)... Was first-team All-Mission Conference at Saddleback... Notched 34 tackles, six interceptions and five pass breakups as a sophomore... Earned a three-star Rivals.com ranking before choosing to commit to transfer to SMU.

PERSONAI

Lettered in both football and track & field at El Camino (Calif.) H.S.... Participated in the Wilson Reading Challenge Finale with his fellow defensive backs in 2013... Born on Aug. 1, 1990.

YEAR-BY-YEAR STATS

DEFENSE											
Year	Team	G	GS	Tack	Solo	Sack	INT	PD			
2012	Was	10	0	17	12	0	1	3			
Career		10	0	17	12	0	1	3			

*Tackle stats according to STATS, LLC

PUNT RETURN


Year	Team	PR	Yds	Avg	Lg	TD
2012	Was	8	156	19.5	64	0
Career		8	156	19.5	64	0

ADDITIONAL

Fumbles Forced-Recovered: 0-1 in 2012

POSTSEASON

2012 (WAS): 1 G, 2 PR for 12 yards (6.0 avg.)



AKEEM DAVIS

SAFETY 6-1 | 200 DOB: 12/25/89



ROOKIE MEMPHIS LAUREL (MISS.) H.S.

TRANSACTIONS


Signed with the Redskins as a free agent on April 9, 2014.

COLLEGE

Played at Memphis from 2008-12, after spending his freshman season in 2007 at Jones County Junior College in Ellisville, Miss... At Memphis, he played in 34 career games with 27 starts and twice being named a team captain. Recorded 162 career tackles (13 for loss), three interceptions, 2.5 sacks, five forced fumbles and seven fumble recoveries... As a senior in 2012, started all 12 games as a senior, finishing with 68 total tackles including 37 solo stops and 31 assists and helping Memphis lead Conference USA in total defense (331.6 yards per game)... Started all 12 games as a junior in 2011 and ranked second on the team with 78 total tackles, including 57 solo stops... Saw action in eight games and made one start as a sophomore in 2010... Started the first two games at free safety before suffering a season-ending ACL injury against Middle Tennessee in 2009... Played in eight games, starting five at safety, as a freshman at Jones County Junior College in 2008.

PERSONAL

Attended Laurel (Miss.) H.S., where he started at cornerback as a sophomore and started at quarterback as a junior and senior... Led Laurel to the Mississippi state 4A championship in 2007. Threw for over 2,600 yards and rushed for 926 yards that year, tossing 32 touchdown passes and scoring 12 rushing touchdowns... Son of Robert Davis and the late Karen Davis... Graduated Cum Laude in December 2011 with a Bachelor's degree in Business Administration... Married to his wife, Sierra, and has a daughter, Carsyn... Born on Dec. 25, 1989.



CHASE MINNIFIELD

CORNERBACK 6-0 | 186 DOB: 3/31/89



2nd NFL Season Virginia Henry Clay H.S. (Lexington, Ky.)

TRANSACTIONS

Originally entered the NFL with the Washington Redskins as a college free agent on May 3, 2012... Waived by the Redskins on August 31, 2013... Signed to the Redskins' practice squad on September 1, 2013.

YEAR-BY-YEAR

2013 (REDSKINS)

Promoted to the Redskins' active roster in Week 13... Inactive vs. NYG (12/1), vs. KC (12/8), at ATL (12/15), vs. DAL (12/22) and at NYG (12/29).

2012 (REDSKINS)

Spent the entire season on the Reserve/Injured list after sustaining a knee injury in the preseason.

COLLEGE

Played collegiately at University of Virginia, where he appeared in 48 games with 25 starts...As a senior in 2011, he finished second in the nation in interceptions among active players, with 13 career interceptions, and finished sixth all-time at UVA...Had 50 tackles (33 solo), eight pass breakups, three interceptions and blocked a FG attempt... Was the recipient of the Pop Warner National College Football award... Was voted second-team All-American by CBSSports.com and first-team All-ACC...As a junior in 2010, started all 12 games and finished No. 2 in the ACC and No. 5 nationally for most interceptions, 6 interceptions...Finished No. 8 on the team with 48 tackles and four deflected passes... Finished his final four games with an ankle injury...As a redshirt sophomore in 2009, he made a strong impact on special teams, as well as defense, ranking third on the team in all-purpose yards with 601... Returned a team-high 22 kickoffs for 513 yards...As a redshirt freshman in 2008, played every game... Recorded 25 tackles (21 solo) and four passes defensed.

PERSONAL

Attended Henry Clay (Lexington, Ky.) H.S. and received first team all-state honors as a defensive back his senior year... First team all-city selection as a junior and earned all-state academic honors... Born Chase Onassis Minnifield in Lexington, Ky.... Son of Diane and Frank Minnifield... Father, Frank, was a Pro Bowl cornerback for the Cleveland Browns from 1984-92.



TEVITA STEVENS

OFFENSIVE LINEMAN 6-2 | 302 DOB: 7/4/87



1st NFL Season Utah Hemet H.S. (Hemet, Calif.)

TRANSACTIONS

Originally entered the NFL with the Washington Redskins as a college free agent on May 2, 2013... Waived on August 31, 2013... Signed to the Redskins' practice squad on September 1, 2013.

COLLEGE

Appeared in 51 games at Utah, starting the final 48 of his career... Was the starting center as a junior and senior and played right guard his first two seasons with Utah... As a senior in 2012, earned All-Pac 12 honors after ranking No. 2 on the team in pancake blocks (seven) and knockdowns (18)... Played every snap and led the offensive line in total plays (746)... In 2011, started all 13 games at center and led the offensive line in total plays (759)... Graded second among offensive linemen on the team by Utah coaches... Started 13 games in 2010, 12 at right guard and one at center... Did not allow a sack all season... In 2009, recorded 24 cuts and six pancake blocks in 13 games at right guard... Redshirted in 2008.

PERSONAL

Attended Hemet H.S. in Hemet, Calif... Was an all-region and all-league offensive and defensive lineman... Helped Hemet win two Tri-League Championships... Played in the 2006 Cali-Florida Bowl... Four-year letterman in track and wrestled for one year... All-league performer in track... Father, Ron, attended USC... Brother, Hamani, is a guard at Oregon and brother, Chris, played linebacker at BYU... Volunteered with the Washington Redskins Charitable Foundation at the annual Skins Santa Shoppe event in 2013... Full name is Ronald Tevita Stevens... Pronounced ta-vee-ta... Was a Spanish major... Born July 4, 1987.



CHAZ SUTTON

LINEBACKER 6-5 | 263 DOB: 9/7/89



Rookie South Carolina Jenkins H.S. (Savannah, Ga.)

TRANSACTIONS

Originally entered the NFL with the Tampa Bay Buccaneers as a college free agent on May 12, 2014... Waived by the Buccaneers on August 25, 2014... Signed to the Washington Redskins' practice squad on September 1, 2014.

COLLEGE

Appeared in 50 games with 15 starts at South Carolina from 2009-13), finishing his career with 75 tackles, eight sacks, four forced fumbles, one fumble recovery and one interception (returned for a touchdown)... As a senior in 2013, started all 13 games recording 32 tackles, three sacks, two forced fumbles and one fumble recovery... Played in 13 games with one start as a junior in 2012, finishing the season with 25 tackles, five sacks and two forced fumbles... As a sophomore in 2011, played in 13 games with one start, tallying 13 tackles... As a redshirt freshman in 2010, appeared in seven games finishing with five tackles, one interception and one touchdown... Recorded first career interception against Troy and returned it 56 yards for a touchdown... Saw action in four games as a true freshman (2009) before suffering a season-ending injury. Granted a medical redshirt for the year... Spent the fall of 2008 at Fork Union Military Academy.

PERSONAL

Attended Jenkins H.S. in Savannah, Ga., where he played on both sides of the ball, recording 85 tackles with six sacks and 75 rushing attempts for 830 yards as a junior... Was considered a four-star prospect and ranked as the No. 6 weakside defensive end in the nation by Rivals.com for the 2008 signing class. Was also ranked as the 17th-best player in the state of Georgia... Graduated from South Carolina in December 2013 with a degree in hospitality management... Born on Sept. 7, 1989.



PHILLIP THOMAS

SAFETY 6-0 | 223 DOB: 3/1/89



2nd NFL Season Fresno State Bakersfield H.S. (Bakersfield, Calif.)

TRANSACTIONS

Selected by the Washington Redskins in the fourth round (119th overall) of the 2013 NFL Draft.

YEAR-BY-YEAR

2013 (REDSKINS)

Placed on the Reserve/Injured list on Aug. 27 after sustaining a foot injury during the team's first preseason game.

COLLEGE

Started 24 of the 39 games in which he played at Fresno State... Recorded 178 tackles (125 solos) with four sacks, six fumbles forced and one fumble recovered... Deflected 15 passes and had 13 interceptions for 214 return yards and four return touchdowns... His four interception returns for touchdowns tied Kevin Thomas and Andre Dyson of Utah (1999-2000) for the conference all-time record and broke the old Fresno State all-time record of three scoring runbacks by Richard Marshall (2003-05)... In 2012, became the first player in Fresno State history to be an unanimous All-American first-team selection... Was one of three finalists for the Jim Thorpe Award given to the top defensive back in the nation... Named All-Mountain West Conference first-team and the league's Defensive Player of the Year... Started all 13 games, becoming the first defensive back to lead the Bulldogs in tackles (84, with 64 solo)... His eight interceptions led the nation and set a new league record... In 2010, started 11 games after moving to free safety, adding 64 tackles (39 solo), two forced fumbles, nine passes defensed and three interceptions... In 2009, appeared in 13 games at strong safety, recording 30 tackles (22 solo) and two interceptions (one returned for touchdown).

PERSONAL

Attended Bakersfield (Calif.) H.S., seeing action at wide receiver, quarterback, tailback and safety en route to the Drillers posting a 12-2 record and winning the Southeast Yosemite League title in his junior season... In his junior season, rushed for 1,104 yards on 150 carries (7.36 avg.) and 19 touchdowns, adding 418 yards and four scores on 15 receptions... Completed 28-of-57 passes (49.1 percent) for 295 yards and three touchdowns, and on defense, intercepted a pass, returned a fumble 80 yards for a score and posted 78 tackles with five interceptions... Earned All-League honors in both 2006 and 2007... As a senior, Thomas played in six games, piling up 762 yards and nine touchdowns on 110 carries (6.93 avg.), catching three balls for 26 yards and a score, along with hitting on 32-of-65 passes for 402 yards and three touchdowns... As a safety, he made 21 tackles and had two interceptions that season... Was a criminology major... Is the son of Janice Venus... Born on March 1, 1989.



ROBERT THOMAS

Nose Tackle 6-3 | 325 DOB: 2/18/91



Rookie Arkansas Muskogee (Okla.) H.S.

TRANSACTIONS

Originally entered the NFL with the Washington Redskins as a college free agent on May 14, 2014.

COLLEGE

Appeared in 31 career games at Arkansas from 2011-13 after transferring from Coffeyville (Kan.) Community College... Made 72 career tackles (30 solo) as a Razorback and added six career sacks... As a senior in 2013, recorded 31 tackles (16 solo) and 3.5 sacks despite being limited to seven games by a leg injury... In 2012, played in all 12 games, earning two starts, and compiling 18 tackles (six solo) with 2.5 sacks... Played in 12 games in his first season at Arkansas in 2011, making five starts and recording 23 tackles with one sack... Made 48 tackles, including 15 for loss, 4.5 sacks and two pass deflections at Coffeyville in 2010.

PERSONAL

Attended Muskogee (Okla.) H.S., where he registered 89 tackles (68 solo), five sacks, two forced fumbles, two fumble recoveries and two blocked field goals as a senior... Listed as the No. 71 defensive tackle in the nation and the No. 19 prospect in Oklahoma by Rivals.com... Named Muskogee Phoenix Defensive Player of the Year and also selected by the District 6A-3 coaches as the lineman of the year... Has a wife, Kayla, and son, Raylen... Son of Roslynn Thomas... Born Feb. 18, 1991.



CHRIS THOMPSON

RUNNING BACK 5-8 | 193 DOB: 10/20/90



2nd NFL Season Florida State Madison County H.S. (Madison, Fla.)

MILESTONES

NFL debut: 9/9/13 (vs. PHI)... **First PR:** 9/9/13 (vs. PHI, 5 yards)... **First KR:** 9/9/13 (vs. PHI, 14 yards)

TRANSACTIONS

Selected by the Washington Redskins in the fifth round (154th overall) of the 2013 NFL Draft.

PRO

Potential scatback who played in four games during his rookie season in 2013.

YEAR-BY-YEAR

2013 (REDSKINS)

Appeared in four games as a rookie as a kick and punt returner. Returned eight kickoffs for 160 yards (20.0 avg.) and seven punts for 36 yards (5.1 avg.)... Made his NFL debut vs. PHI (9/9), returning three kickoffs for 56 yards (18.7 avg.) and one punt for five yards... Returned three kicks for 59 yards (19.7 avg.) and two punts for nine yards (4.5 avg.) at GB (9/15)... Vs. DET (9/22), had two punt returns for 11 yards (5.5 avg.) and recorded two kickoff returns for 45 yards (22.5 avg.)... Had two punt returns for 11 yards at OAK (9/29)... Inactive at DAL (10/13), vs. CHI (10/20), at DEN (10/27), vs. SD (11/3) and at MIN (11/7)... Placed on the Reserve/Injured list on Nov. 12.


COLLEGE

Appeared in 38 games with eight starts at Florida State, rushing 277 times for 1,735 yards with 14 rushing touchdowns as well as compiling 45 receptions for 430 yards with one receiving touchdown... As a senior in 2012, carried 91 times for 687 yards and five touchdowns in only eight games before suffering a season-ending knee injury. Before injury, was on pace to become FSU's first 1,000-yard back since Warrick Dunn in 1996... Was a co-winner of the ACC's Brian Piccolo Award as the Most Courageous player in 2012 after returning from two broken vertebrae in his back suffered at Wake Forest in early October of 2011... Earned All-ACC second team honors from the media and coaches... Turned in three 100-yard rushing performances in 2012, highlighted by his career-best 197 yards against Wake Forest, which included TD runs of 74 and 80 yards... Was given the Leadership Award on offense at the team's annual banquet... Played in the first five games and started twice in 2011... Was fourth on the team in carries (29) and yards (83)... In 2010, led the Seminoles in rushing with 845 yards on 134 carries, including six rushing touchdowns...Appeared in 14 games with six starts that season and was a home run threat, scoring on runs of 90, 83 and 70 yards. Named Chick-fil-A Bowl Offensive MVP after logging 147 yards on a career-high 25 carries against South Carolina.

PERSONAL

Ranked as the nation's second best all-purpose player coming out of Madison County (Fla.) H.S... Was a four-star prospect who earned PrepStar and Under Armour All-American honors... Battled ankle injuries throughout his senior season... Rushed for 2,300 yards and 33 TDs in leading his team to the state championship... Ran for 203 yards and two TDs in the 2007 state championship game... Born on Oct. 20, 1990.

YEAR-BY-YEAR STATS										
RUSHING										
Year Team	GP	GS	No	Yds	Avg	Lg	TD			
2013 Was	4	0	0	0	-	-	0			
Career	4	0	0	0	-	-	0			
KICK RETURN										
Year Team	KR	Yds	Avg	Lg	TD					
2013 Was	8	160	20	28	0					
Career	8	160	20	28	0					
PUNT RETURN										
Year Team	PR	Yds	Avg	Lg	TD					
2013 Was	7	36	5.1	11	0					
Career	7	36	5.1	11	0					



NICK WILLIAMS

WIDE RECEIVER 5-10 | 184 DOB: 11/23/90



2nd NFL Season Connecticut The Hun School (Princeton, N.J.)

MILESTONES

NFL debut: 11/17/13 (at PHI)... **First reception:** 11/17/13 (at PHI, five yards from Robert Griffin III)... **First points:** 11/17/13 (at PHI, two-point conversion from Robert Griffin III)

TRANSACTIONS

Originally entered the NFL with the Washington Redskins as a college free agent on May 2, 2013... Waived on August 31, 2013... Signed to the Redskins' practice squad on September 1, 2013.

PRO

Played in five games as a rookie in 2013 as a receiver and returner.

YEAR-BY-YEAR

2013 (REDSKINS)

Played in five games, returning nine kickoffs for 188 yards (20.9 avg.) and one punt for no gain... Made NFL debut in Week 11 at PHI (11/17). Caught one pass for five yards and also scored the first points of his career on a successful two-point conversion... Active but did not play vs. SF (11/25)... Caught one pass for six yards vs. NYG (12/1)... Active but did not play vs. KC (12/8)... Recorded a four-yard reception at ATL (12/15)... Returned four kickoffs for 95 yards (23.8 avg.) vs. DAL (12/22)... Returned five kickoffs for 93 yards (18.6 avg.) at NYG (12/29).

COLLEGE

Appeared in 42 games at UConn from 2009-12... Recorded 43 career receptions for 588 yards and two receiving touchdowns; 11 career rushing attempts for 43 yards and one rushing touchdown... Amassed 2,045 yards, on 79 career kick returns with two touchdowns, an average of 25.9 yards per return with a career long of 100 yards... Had 52 punt returns for 470 yards with two touchdowns and a long of 80 yards... Holds the school record for career kickoff return yards (2,045) and ranks second in yards per return (25.9)... He is the only player in UConn history with at least two kickoff returns and two punt returns for touchdowns in a career... As a senior in 2012, earned second-team All-Big East honors after finishing with 253 punt return yards and two touchdowns... Had 334 receiving yards and one rushing touchdown... In 2011, appeared in 12 games as the primary kickoff returner for UConn with 37 returns for 920 yards and an average of 24.9 yards per return... Had 236 receiving yards and two receiving touchdowns... In 2010, finished ranked first in the nation in kickoff returns with a singleseason school record 35.29 yards per return, earning first-team All-Big East honors... Was only the second player in school history to have two kickoff returns for a touchdown in a single season... In 2009, appeared in seven games as a true freshman.

PERSONAL

Attended The Hun School in Princeton, N.J.... As a senior in 2008, was named the Trenton Times Player of the Year... Earned all-conference honors on both offense and defense as a junior and senior... As a sophomore in 2006, earned all-conference honors on defense with 11 interceptions... Was an economics major... Active with the Washington Redskins Charitable Foundation in his rookie season in 2013. Volunteered with the TKO Football Camp at Redskins Park, attended the Salute to Play 60 Military Challenge kickoff event at Joint Base Andrews, visited children at Georgetown Hospital at the Georgetown Pediatric Halloween Party, and participated at the annual Skins Santa Shoppe... Born on Nov. 23, 1990.

YEAR-BY-YEAR STATS								
RECE	IVING							
Year	Team	GP	GS	No	Yds	Avg	Lg	TD
2013	Was	5	0	3	15	5	6	0
Caree	r	5	0	3	15	5	6	0
KICK	RETURN							
Year	Team	KR	Yds	Avg	Lg	TD		
2013	Was	9	188	_	29			
Caree	r	9	188	20.9	29	0		
PUNT	RETURN							
Year	Team	PR	Yds	Avg	Lg	TD		
2013	Was	1	0	0	0	0		
Career		1	0	0	0	0		
	TIONAL les-Lost: 1-0 in	2013						





2013 GAME SUMMARIES

Sept. 9, 2013 GAME 1 FedExField (Landover, Md.)

EAGLES 33, REDSKINS 27

LANDOVER, Md. – The Washington Redskins scored 20 unanswered points in the second half but ultimately fell short in their comeback bid, dropping their season debut to the Philadelphia Eagles, 33-27, in front of 82,743 people at FedExField.

Quarterback Robert Griffin III completed 30-of-49 passes for 329 yards with two passing touchdowns, two interceptions and a quarterback rating of 77.7. Griffin III set career highs in completions (30), pass attempts (49) and passing yards (329) in attempting to rally the Redskins from a 33-7 third-quarter deficit. Both touchdowns were thrown to receiver Leonard Hankerson, who registered the second multi-touchdown game of his career.

Cornerback DeAngelo Hall scored the Redskins' first points of the season, and returning a fumbled lateral 75 yards for a touchdown in the first quarter. The fumble return for touchdown was the fourth of Hall's career, and it marked the first time since 1973 that the Redskins' first points of a season were scored via fumble return. That season, defensive end Verlon Biggs scored on a two-yard fumble return for the first points of the Redskins' season debut vs. San Diego on Sept. 16, 1973.

Linebacker London Fletcher earned his 200th consecutive regular season start, becoming only the second linebacker in NFL history to accomplish the feat (Derrick Brooks – 208). The game was also the 241st consecutive regular season game played by the league's active Iron Man.

TEAM	QTR	TIME	SCORING PLAY	DRIVE	WAS	TEN
WAS	1	11:54	D. Hall 75 yd. fumble return (K. Forbath kick)		7	0
PHI	1	9:15	A. Henery 48 yd. Field Goal	9-51, 2:39	7	3
PHI	1	8:59	D. Jackson 25 yd. pass from M. Vick (A. Henery kick)	1-25, 0:08	7	10
PHI	1	4:50	A. Morris tackled in end zone by T. Cole for a Safety		7	12
PHI	2	6:10	B. Celek 28 yd. pass from M. Vick (A. Henery kick)	5-62, 2:07	7	19
PHI	2	0:58	M. Vick 3 yd. run (A. Henery kick)	9-44, 3:13	7	26
PHI	3	13:26	L. McCoy 34 yd. run (A. Henery kick)	2-30, 0:34	7	33
WAS	3	0:06	A. Morris 5 yd. run (K. Forbath kick)	8-66, 3:30	14	33
WAS	4	12:24	L. Hankerson 10 yd. pass from R. Griffin (pass failed)	4-29, 1:22	20	33
WAS	4	1:14	L. Hankerson 24 yd. pass from R. Griffin (K. Forbath kick)	9-89, 2:28	27	33

PASSING

WAS: R. Griffin III 30-49 329, 2 TD, 2 INT

PHI: M. Vick 15-25 203, 2 TD

RUSHING

WAS: A. Morris 13-45, 1 TD; R. Griffin III 5-24; R. Helu, Jr. 1-5 PHI: L. McCoy 31-184, 1 TD; M. Vick 9-54, 1 TD; B. Brown 9-25

RECEIVING

WAS: P. Garçon 7-64; L. Hankerson 5-80, 2 TD; S. Moss 5-54; J. Reed 5-38; J. Morgan 4-51; F. Davis 2-22; R. Helu, Jr. 1-11; A. Morris 1-9 PHI: D. Jackson 7-104, 1 TD; B. Celek 2-56, 1 TD; R. Cooper 2-14; J. Avant 2-13; Z. Ertz 1-11; L. McCoy 1-5

PUNT RETURNS

WAS: S. Moss 1-9; C. Thompson 1-5

PHI: None

KICKOFF RETURNS

WAS: C. Thompson 3-56

PHI: D. Johnson 1-27; D. Jackson 1-10

SACKS

WAS: R. Kerrigan 1-13; P. Riley 1-6; B. Rambo 1-4 PHI: F. Cox 1-8; D. Ryans 1-7; C. Williams 1-6

Sept. 15, 2013 GAME 2

Lambeau Field (Green Bay, Wis.)

PACKERS 38, REDSKINS 20

GREEN BAY, Wis. – The Washington Redskins fell to the Green Bay Packers, 38-20, in front of an announced crowd of 78,020 people at Lambeau Field in Week 2. Washington scored 20 second-half points but was unable to close an early deficit.

Quarterback Robert Griffin III completed 26-of-40 passes for 320 yards with three passing touchdowns and an interception. Running back Alfred Morris rushed for 107 yards on 13 carries and added 13 receiving yards on two receptions. With their performances, Washington had a 300-yard passer and 100-yard rusher in the same game for the first time since Rex Grossman and Roy Helu, Jr. accomplished the feat on Nov. 27, 2011 at Seattle.

Griffin III completed passes to 10 different receivers, tied for the most in a game in team history. The last time the Redskins completed passes to 10 different receivers in a game was Jan. 3, 2010 at San Diego. It was the ninth time in team history the Redskins have had 10 different receivers register a catch in a game. Wide receiver Pierre Garçon finished the game with eight receptions for 143 yards and one receiving touchdown. Garçon's 143 yards represented the third-highest single-game total of his career and his most in a game as a member of the Redskins.

Morris averaged a career-high 8.2 yards per carry, surpassing his previous high of 6.4 against Atlanta on Oct. 7, 2012. His 100-yard effort was the eighth of his career and broke a streak of the team's last 13 100-yard rushing games having been posted by rookies.

TEAM	QTR	TIME	SCORING PLAY	DRIVE	GB	WAS
GB	1	8:02	M.Crosby 28 yd. Field Goal	14-70, 6:58	0	3
GB	1	2:27	R.Cobb 35 yd. pass from A.Rodgers (M.Crosby kick)	4-42, 0:41	0	10
GB	2	11:40	J.Nelson 14 yd. pass from A.Rodgers (M.Crosby kick)	8-75, 3:13	0	17
GB	2	7:07	J.Finley 3 yd. pass from A.Rodgers (M.Crosby kick)	6-90, 2:57	0	24
GB	3	8:16	J.Nelson 15 yd. pass from A.Rodgers (M.Crosby kick)	4-60, 1:53	0	31
WAS	3	4:15	P.Garcon 6 yd. pass from R.Griffin (J.Potter kick)	8-83, 4:01	7	31
GB	3	2:41	J.Starks 32 yd. run (M.Crosby kick)	4-80, 1:34	7	38
WAS	4	11:02	J.Reed 3 yd. pass from R.Griffin (J.Potter kick)	12-80, 6:39	14	38
WAS	4	7:36	S.Moss 9 yd. pass from R.Griffin (pass failed)	6-45, 1:38	20	38

PASSING

WAS: R. Griffin III 26-40 320, 3 TD, INT GB: A. Rodgers 34-42 480, 5 TD

RUSHING

WAS: A. Morris 13-107; R. Griffin III 4-1

GB: J. Starks 20-132, 1 TD; E. Lacy 1-10; A. Rodgers 3--3

RECEIVING

WAS: P. Garçon 8-143, 1 TD; S. Moss 3-41, 1 TD; L. Hankerson 3-35; J. Reed 3-18, 1 TD; J. Morgan 2-39; L. Paulsen 2-13; A. Morris 2-13; A. Robinson 1-13; F. Davis 1-3; R. Helu, Jr. 1-2

GB: J. Jones 11-178; R. Cobb 9-128, 1 TD; J. Finley 6-65, 1 TD; J. Starks 4-36; J. Nelson 3-66, 2 TD; A. Quarless 1-7

PUNT RETURNS

WAS: C. Thompson 2-9 GB: J. Ross 1-11

KICKOFF RETURNS

WAS: C. Thompson 3-59 GB: J. Ross 1-14; R. Cobb 1-10

SACKS

WAS: R. Kerrigan 2-15; B. Orakpo 1-12; J. Wilson 1-12

GB: D. House 1-6

Sept. 22, 2013 GAME 3 FedExField (Landover, Md.)

LIONS 27, REDSKINS 20

LANDOVER, Md. - The Washington Redskins fell to the Detroit Lions, 27-20, in front of an announced crowd of 80,111 people at FedExField in Week 3.

Linebacker London Fletcher played in his 243rd consecutive regular season game, tying Bill Romanowski for the most by a defensive player since the 1970 AFL-NFL merger. Fletcher registered a sack on the game's first offensive play, dropping Lions quarterback Matthew Stafford for a seven-yard loss.

Redskins cornerback DeAngelo Hall opened the scoring, returning an interception of Stafford 17 yards for a touchdown. The interception was the 40th of Hall's career, allowing him to join Ed Reed, Charles Woodson, Champ Bailey and Asante Samuel as the only active players to reach 40 career interceptions. The touchdown was his second of the season and the eighth combined touchdown of his career (four via rumble return, four via interception return).

Washington quarterback Robert Griffin III set career highs in pass attempts (50) and completions (32), finishing the game with 326 passing yards, the second-highest total of his career. He became the first Redskins quarterback in the Super Bowl era to throw for 300 yards in three consecutive games. His 32 completions were one shy of the team record set by Jason Campbell on Nov. 18, 2007 (33).

Running back Alfred Morris scored on a 30-yard touchdown run in the second quarter, his 15th career rushing touchdown. Morris joined Mike Thomas as the only two Redskins running backs since the 1970 merger to score 15 touchdowns in their first two NFL seasons.

Kicker John Potter converted his first made field goal of his career on a 43-yard attempt in the third quarter, and followed that up with a 21-yarder in the fourth quarter to pull the Redskins within seven.

TEAM	QTR	TIME	SCORING PLAY	DRIVE	WAS	DET
WAS	1	9:23	D. Hall 17 yd. interception return (J. Potter kick)		7	0
DET	1	5:14	J. Bell 12 yd. run (D. Akers kick)	8-85, 4:09	7	7
DET	2	14:47	J. Fauria 5 yd. pass from M. Stafford (D. Akers kick)	10-92, 3:52	7	14
WAS	2	3:29	A. Morris 30 yd. run (J. Potter kick)	7-72, 3:24	14	14
DET	2	0:44	D. Akers 32 yd. Field Goal	9-66, 2:45	14	17
WAS	3	12:11	J. Potter 43 yd. Field Goal	6-35, 2:49	17	17
DET	4	11:08	D. Akers 28 yd. Field Goal	6-65, 1:30	17	20
DET	4	3:56	C. Johnson 11 yd. pass from M. Stafford (D. Akers kick)	9-71, 4:19	17	27
WAS	4	1:40	J. Potter 21 yd. Field Goal	13-72, 2:16	20	27

PASSING

WAS: R. Griffin III 32-50 326, 1 INT DET: M. Stafford 25-42 385, 2 TD, 1 INT

RUSHING

WAS: A. Morris 15-73, 1 TD; R. Griffin III 6-37; P. Garcon 1-10 DET: J. Bell 20-63, 1 TD; M. Stafford 1-2; T. Riddick 1--2

RECEIVING

WAS: P. Garcon 8-73; S. Moss 7-77; J. Reed 5-50; L. Paulsen 4-51; R. Helu, Jr. 3-35; L. Hankerson 3-21; J. Morgan 2-19

DET: C. Johnson 7-115, 1 TD; N. Burleson 6-116; J. Bell 4-69; R. Broyles 3-34; T. Scheffler 2-5; K. Durham 1-33; T. Riddick 1-8; J. Fauria 1-5, 1 TD

PUNT RETURNS

WAS: C. Thompson 2-11 DET: M. Spurlock 2-9

KICKOFF RETURNS

WAS: C. Thompson 2-45; J. Morgan 2-43

DET: M. Spurlock 1-15

SACKS

WAS: L. Fletcher 1-7 DET: E. Ansah 2-26

Sept. 29, 2013 GAME 4

O.co Coliseum (Oakland, Calif.)

REDSKINS 24, RAIDERS 14

OAKLAND, Calif. – The Washington Redskins earned their first win of the season in Week 4, scoring 24 unanswered points en route to a 24-14 win against the Oakland Raiders in front of an announced crowd of 53,549 people at O.co Coliseum. With the 24-point output, the Redskins pushed their streak of scoring 20 or more points to eight consecutive regular season games, dating back to 2012, marking the first time the Redskins have scored 20-plus points in eight straight regular season games since Weeks 9-16 of the 1998 season.

Rookie cornerback David Amerson began the scoring for the Redskins by picking off a Matt Flynn pass and returning it 45 yards for a touchdown on the first interception of his NFL career. Including an interception return for touchdown by cornerback DeAngelo Hall vs. Detroit in Week 3, with Amerson's score, the Redskins recorded interception returns for touchdowns in consecutive weeks for the first time since Weeks 5-6 of the 2012 season when Ryan Kerrigan and Madieu Williams scored on pick sixes in two straight games. The 45-yard interception return for touchdown by Amerson was the longest by a Redskins' rookie since cornerback Champ Bailey scored on a 59-yard interception return at Arizona on Oct. 17, 1999.

The defense registering seven sacks, the Redskins' most in a game since compiling seven sacks at St. Louis in Week 4 in 2011, a span of 31 games. Three different Redskins – nose tackle Barry Cofield and linebackers Ryan Kerrigan and Brian Orakpo – each finished the game with two sacks. Prior to Week 4, the last time the Redskins had three different players register at least two sacks in a single game was on Dec. 19, 1993 vs. Atlanta (Monte Coleman, Al Noga and Sterling Palmer).

On offense, wide receiver Pierre Garçon led the Redskins with six receptions for 59 yards and a five-yard third quarter touchdown. Running back Roy Helu, Jr. entered the game in place of Alfred Morris and finished with 41 yards on 13 carries as well as catching two passes for 43 yards. He scored his first touchdown of the season and third rushing touchdown of his career on a 14-yard run with 6:59 left in the fourth quarter to seal the victory for the Redskins.

TEAM	QTR	TIME	SCORING PLAY	DRIVE	WAS	OAK
OAK	1	10:40	J. Stewart blocked punt recovery in end zone (S. Janikowski kick)		0	7
OAK	1	3:06	M. Rivera 18 yd. pass from M. Flynn (S. Janikowski kick)	10-81, 5:21	0	14
WAS	2	14:21	J. Potter 25 yd. Field Goal	11-73, 3:45	3	14
WAS	2	10:59	D. Amerson 45 yd. interception return (J. Potter kick)		10	14
WAS	3	2:58	P. Garçon 5 yd. pass from R. Griffin III (J. Potter kick)	8-58, 3:53	17	14
WAS	4	6:59	R. Helu, Jr. 14 yd. run (J. Potter kick)	2-42, 0:55	24	14

PASSING

WAS: R. Griffin III 18-31 227, 1 TD OAK: M. Flynn 21-32 227, 1 TD, 1 INT

RUSHING

WAS: A. Morris 16-71; R. Helu, Jr. 13-41 1 TD; R. Griffin III 3-10

OAK: R. Jennings 15-45; D. McFadden 5-29; M. Flynn 3-4; T. Jones 1-19; J. Olawale 1-4; J. Ford 1-3

RECEIVING

WAS: P. Garçon 6-59, 1 TD; L. Hankerson 4-49; L. Paulsen 2-46; R. Helu, Jr. 2-43; N. Paul 2-20; J. Morgan 1-6; D. Young 1-4

OAK: R. Jennings 8-71; D. Moore 4-66; M. Rivera 2-44, 1 TD; R. Streater 2-18; J. Olawale 1-11; J. Mastrud 1-8; B. Butler 1-6; J. Stewart 1-5; M. Reece 1--2

PUNT RETURNS

WAS: C. Thompson 2-11 OAK: J. Ford 2-15; P. Adams 1-9

KICKOFF RETURNS

WAS: N/A

OAK: J. Ford 1-25; J. Stewart 1-24

SACKS

WAS: B. Cofield 2-8; R. Kerrigan 2-14; B. Orakpo 2-10; D. Tapp 1-1

OAK: C. Woodson 1-10

Oct. 13, 2013 GAME 5

AT&T Stadium (Arlington, Texas)

COWBOYS 31, REDSKINS 16

ARLINGTON, **Texas** – The Washington Redskins dropped a 31-16 decision to the Dallas Cowboys in front of an announced crowd of 90,239 at AT&T Stadium in Week 6.

The defense had its best performance of the young season, holding the Cowboys to 213 total yards of offense, the Redskins' best defensive performance since holding the St. Louis Rams to 172 yards in Week 4 of the 2011 season, a span of 32 regular season games. The output was also the lowest offensive yardage total for the Cowboys since Week 9 of the 2010 season, a span of 45 games. Linebacker Rob Jackson, in his first action since completing his four game suspension, registered his first interception of the season in the second quarter.

Washington rushed for a season-high 216 yards on a season-high 33 carries. Both totals were the most by the team since rushing for 274 yards on 42 carries vs. Dallas in Week 17 last season. The Redskins also passed for 217 yards. This was the first game of at least 200 passing yards and 200 rushing yards for the Redskins since Week 7 of the 2012 season at the New York Giants. Alfred Morris continued to be productive against the Cowboys, scoring his third rushing touchdown of the season, the 16th of his career, on a career-long 45-yard run in the third quarter.

Quarterback Robert Griffin III completed 19-of-39 passes for 246 yards. He also added nine rushing attempts for 77 yards, both season highs. Griffin III posted his fourth career game of 200-plus passing yards and 75-plus rushing yards, his first since Week 11 vs. Philadelphia last season. He is two shy of matching Randall Cunningham and Michael Vick, both of whom are responsible for six career games with 200 passing yards and 75 rushing yards. Griffin III's nine carries and 77 rushing yards were his most since posting 12 carries for 84 yards vs. Philadelphia in Week 11 last season.

Wide receiver Pierre Garçon built on his stellar start to the season, becoming the first Redskin in the Super Bowl era to post at least six receptions in each of the team's first five games of a season. Garçon's 35 receptions are the most by a Redskin through the first five games of a season in the Super Bowl era, surpassing teammate Santana Moss' 33 receptions through the first five games of the 2005 season.

TEAM	QTR	TIME	SCORING PLAY	DRIVE	WAS	DAL
DAL	1	8:52	D. Murray 4 yd. run (Dan Bailey kick)	10-80, 6:08	0	7
WAS	1	1:38	K. Forbath 20 yd. Field Goal	13-78, 7:14	3	7
DAL	2	2:26	D. Harris 86 yd. punt return (D. Bailey kick)		3	14
WAS	2	0:00	K. Forbath 32 yd. Field Goal	11-68, 2:26	6	14
WAS	3	10:03	K. Forbath 33 yd. Field Goal	10-65, 4:57	9	14
DAL	3	9:03	T. Williams 15 yd. pass from T. Romo (D. Bailey kick)	2-15, 1:00	9	21
WAS	3	3:43	A. Morris 45 yd. run (K. Forbath kick)	3-71, 0:37	16	21
DAL	4	10:36	D. Bailey 30 yd. Field Goal	9-49, 4:06	16	24
DAL	4	8:49	I. Randle 1 vd. run (D. Bailev kick)	2-3, 0:47	16	31

PASSING

WAS: R. Griffin III 19-39 246, 1 INT DAL: T. Romo 18-30 170, 1 TD, 1 INT

RUSHING

WAS: A. Morris 16-81, 1 TD; R. Griffin III 9-77; R. Helu, Jr. 6-42; D. Young 1-19; S. Moss 1--3 DAL: D. Murray 7-29, 1 TD; J. Randle 11-17, 1 TD; P. Tanner 1-2

RECEIVING

WAS: P. Garçon 6-69; J. Reed 4-58; R. Helu, Jr. 4-35; S. Moss 2-42; L. Hankerson 2-36; J. Morgan 1-6 DAL: D. Bryant 5-36; C. Beasley 4-44; J. Witten 3-27; T. Williams 2-27, 1 TD; D. Murray 2-21; J. Randle 2-15

PUNT RETURNS

WAS: J. Morgan 4-17; J. Murphy 1-0 DAL: D. Harris 2-109 1 TD

KICKOFF RETURNS

WAS: J. Morgan 1-20; N. Paul 1-9 DAL: D. Harris 2-113

SACKS

WAS: P. Riley, Jr. 1-5

DAL: J. Hatcher 2-22; K. Wilber 1-7

Oct. 20, 2013 GAME 6 FedExField (Landover, Md.)

REDSKINS 45, BEARS 41

LANDOVER, Md. – The Redskins earned their second win of the season in comeback fashion in Week 7, scoring in the final minute to complete a 45-41 win against the Chicago Bears. The game was played in front of an announced crowd of 83,147 people at FedExField.

Washington gained 499 yards offensively, the team's most since posting 511 yards vs. San Francisco on Dec. 26, 1999, a game which went into overtime. The last time the Redskins posted at least 499 yards in a game that ended in regulation was on Nov. 10, 1991 vs. Atlanta. The 45-point performance was the Redskins' most in the Shanahan era and the team's most since scoring 52 points vs. San Francisco on Oct 23, 2005, a span of 128 regular season games.

Running back Roy Helu, Jr. tied a team record with three rushing touchdowns. He became the first player to score three rushing touchdowns for Washington since Alfred Morris vs. Dallas in Week 17 last season. Washington broke the 200-yard rushing mark in consecutive games for the first time since Weeks4-5 of the 1984 season. Redskins' rookie tight end Jordan Reed set career highs in receptions (nine) and receiving yards (134). Reed set the Redskins' mark for receiving yards in a game by a rookie tight end. The record was previously held by Jerry Smith, who registered 78 receiving yards on six catches vs. Dallas on Nov. 28, 1965.

Quarterback Robert Griffin III completed 18-of-29 passes for 298 yards and two touchdowns. He also posted season highs in rushing attempts (11) and rushing yards (84). Also on offense, wide receiver Aldrick Robinson caught two passes for a career-high 75 yards, including his first touchdown of the season on a 45-yard pass in the fourth quarter.

On the first play from scrimmage following Helu, Jr.'s first touchdown, linebacker Brian Orakpo intercepted Bears quarterback Jay Cutler and returned it 29 yards for a touchdown. The interception and the defensive touchdowns were both career firsts for Orakpo. According to Orakpo, the interception was the first of his life at any level. The defensive touchdown also marked the Redskins' fourth such score of the season, matching their full-season total from a year ago.

TEAM	QTR	TIME	SCORING PLAY	DRIVE	WAS	CHI
WAS	1	11:28	K. Forbath 38 yd. Field Goal	7-60, 3:32	3	0
CHI	1	7:03	R. Gould 47 yd. Field Goal	5-18, 1:27	3	3
CHI	1	6:02	M. Forte 2 yd. run (R. Gould kick)	2-10, 0:49	3	10
WAS	2	13:44	R. Helu, Jr. 14 yd. run (K. Forbath kick)	13-80, 7:18	10	10
WAS	2	13:27	B. Orakpo 29 yd. interception return (K. Forbath kick)		17	10
CHI	2	5:52	D. Hester 81 yd. punt return (R. Gould kick)		17	17
WAS	2	0:27	J. Reed 3 yd. pass from R. Griffin III (K. Forbath kick)	11-74, 5:25	24	17
CHI	3	6:34	M. Forte 50 yd. run (R. Gould kick)	3-80, 1:32	24	24
WAS	3	3:19	R. Helu, Jr. 3 yd. run (K. Forbath kick)	8-83, 3:15	31	24
CHI	4	12:44	M. Forte 6 yd. run (R. Gould kick)	9-89, 5:35	31	31
WAS	4	10:55	A. Robinson 45 yd. pass from R. Griffin III (K. Forbath kick)	5-80, 1:49	38	31
CHI	4	8:39	R. Gould 49 yd. Field Goal	6-34, 2:16	38	34
CHI	4	3:57	M. Bennett 7 yd. pass from J. McCown (R. Gould kick)	4-67, 2:30	38	41
WAS	4	0:45	R. Helu, Jr. 3 yd. run (K. Forbath kick)	12-80, 3:12	45	41

PASSING

WAS: R. Griffin III 18-29 298, 2 TD, 1 INT

CHI: J. McCown 14-20 204, 1 TD; J. Cutler 3-8 28, 1 INT

RUSHING

WAS: A. Morris 19-95; R. Griffin III 11-84; R. Helu, Jr. 11-41, 3 TD; D. Young 1-0; A. Robinson 1--11

CHI: M. Forte 16-91, 3 TD; J. McCown 4-33; A. Jeffery 2-16

RECEIVING

WAS: J. Reed 9-134, 1 TD; P. Garçon 5-58; A. Robinson 2-75, 1 TD; L. Hankerson 1-26; R. Helu, Jr. 1-5

CHI: B. Marshall 6-75; A. Jeffery 4-105; E. Bennett 3-24; M. Forte 2-18; M. Bennett 1-7, 1 TD; M. Wilson 1-3

PUNT RETURNS

WAS: None

CHI: D. Hester 3-85, 1 TD

KICKOFF RETURNS

WAS: J. Morgan 3-53

CHI: D. Hester 2-40; Jo. Anderson 2-36; E. Weems 2-23; D. Rosario 1-6

SACKS

WAS: B. Cofield 1-7; C. Baker 1-6

CHI: Ja. Anderson 1-8

Oct. 27, 2013

GAME 7

Sports Authority Field at Mile High (Denver)

BRONCOS 45, REDSKINS 21

DENVER – The Washington Redskins fell to the Denver Broncos, 45-21, in front of an announced crowd of 77,031 people at Sports Authority Field at Mile High in Denver in Week 8. The game marked Redskins Executive Vice President Mike Shanahan's return to Denver, where he won two Super Bowl titles in 14 years as the Broncos' head coach from 1995-2008.

Wide receiver Leonard Hankerson opened the Redskins' scoring on the day when he caught his third touchdown pass of the season, a seven-yard pass from Robert Griffin III in the second quarter. The touchdown pass was the culmination of a 16-play, 95-yard drive, both season longs for the Redskins. The 95-yard scoring drive was the longest Redskins scoring drive by yardage in the Shanahan era.

Tight end Jordan Reed finished the game with team highs in receptions (eight) and receiving yards (90) for the second straight game. With 90 yards on Sunday he pushed his season total to 388, breaking the team record for receiving yards by a rookie tight end, previously set by Stephen Alexander in 1998 (383).

The Redskins defense posted a season-high four takeaways against the league's top offense. It was the Redskins' first four-takeaway game since forcing six turnovers at Chicago on Oct. 24, 2010. Linebacker Ryan Kerrigan forced his third fumble of the season on a sack of Peyton Manning, which was recovered by Brian Orakpo and led an Alfred Morris touchdown run. On the following possession, cornerback DeAngelo Hall intercepted Manning and scored on a 26-yard interception return. The pick-six was Hall's fifth in his career and his second of the season, a new career high.

The defensive touchdown was Hall's team-record third of the season. Hall later added another interception in the fourth quarter. The two picks were his 21st and 22nd as a Redskin, pushing him past Vernon Dean (1982-87) and Lemar Parrish (1978-81) for sole possession of 10th in team history.

TEAM	QTR	TIME	SCORING PLAY	DRIVE	WAS	DEN
DEN	1	10:02	W. Welker 6 yd. pass from P. Manning (M. Prater kick)	9-77, 3:40	0	7
WAS	2	0:19	L. Hankerson 7 yd. pass from R. Griffin III (K. Forbath kick)	16-95, 7:03	7	7
WAS	3	11:34	A. Morris 1 yd. run (K. Forbath kick)	3-19, 1:22	14	7
WAS	3	11:25	D. Hall 26 yd. interception return (K. Forbath kick)		21	7
DEN	3	7:48	M. Ball 4 yd. run (M. Prater kick)	11-75, 3:37	21	14
DEN	4	14:56	J. Dreessen 1 yd. pass from P. Manning (M. Prater kick)	16-83, 4:59	21	21
DEN	4	14:19	K. Moreno 35 yd. pass from P. Manning (M. Prater kick)	1-35, 0:10	21	28
DEN	4	11:14	M. Prater 19 yd. Field Goal	5-23, 2:01	21	31
DEN	4	6:35	D. Thomas 35 yd. pass from P. Manning (M. Prater kick)	2-25, 0:34	21	38
DEN	4	2:07	D. Rodgers-Cromartie 75 yd. interception return (M. Prater kick)		21	45

PASSING

WAS: R. Griffin III 15-30 132, 1 TD, 2 INT; K. Cousins 5-9 48, 2 INT

DEN: P. Manning 30-44 354, 4 TD, 3 INT

RUSHING

WAS: A. Morris 17-93, 1 TD; R. Helu Jr. 5-11; R. Griffin III 5-7; K. Cousins 1-1

DEN: K. Moreno 14-44; M. Ball 11-37, 1 TD; C. Anderson 4-22, T. Holliday 1-7; P. Manning 4--3

RECEIVING

WAS: J. Reed 8-90; P. Garçon 7-46; S. Moss 2-20; R. Helu Jr. 1-14; L. Hankerson 1-7, 1 TD; J. Morgan 1-3

DEN: D. Thomas 7-75, 1 TD; K. Moreno 6-89, 1 TD; W. Welker 6-81, 1 TD; E. Decker 4-42; J. Thomas 3-29; J. Dreessen 2-9, 1 TD; J. Tamme 1-15; A. Caldwell 1-14

PUNT RETURNS

WAS: J. Morgan 2-36 DEN: T. Holliday 1-10

KICKOFF RETURNS

WAS: None

DEN: T. Holliday 1-30

SACKS

WAS: R. Kerrigan 1-10; R. Jackson 1-5

DEN: V. Miller 1-9; D. Wolfe 1-9; T. Knighton 1-8

Nov. 3, 2013 GAME 8 FedExField (Landover, Md.)

REDSKINS 30, CHARGERS 24 (OT)

LANDOVER, Md. – After a goal line stand at the end of regulation, the Washington Redskins earned a 30-24 overtime victory against the San Diego Chargers in front of an announced crowd of 80,115 people at FedExField in Week 9. The Redskins improved to 24-14-1 all-time in games decided in overtime with the win. The win snapped a three-game losing streak to San Diego and gave Washington its first win against the Chargers since Dec. 6, 1998.

Washington compiled 500 total yards for the first time since registering 511 at San Francisco on Dec. 26, 2009. The Redskins rushed for 209 yards, their third 200-yard rushing game of the season.

Fullback Darrel Young tied a team record and set a career high with three rushing touchdowns, including a walk-off four-yard touchdown run in overtime. Young's three touchdowns were his first touchdowns of the season. Young entered the day with one career rushing touchdown, scored on Dec. 18, 2011 against the New York Giants.

Running back Alfred Morris posted season highs in rushing attempts (25) and rushing yards (121). The Redskins improved to 10-1 in games in which Morris records 20 or more rushing attempts, dating back to Morris' rookie season in 2012.

Wide receiver Pierre Garçon caught seven passes for a career-high 172 yards. Garçon's 172 yards were the most by a Redskin since Santana Moss' 178-yard effort at Detroit on Sept. 27, 2009. Tight end Jordan Reed caught four passes for 55 yards. Reed's four catches gave him 38 on the season, setting the Redskins record for receptions by a rookie tight end, held previously by Stephen Alexander (37 in 1998) and Chris Cooley (37 in 2004).

Wide receiver Santana Moss recorded the 700th reception of his career in the third quarter. He became the ninth active player to reach the milestone. The reception was also the 549th of Moss' tenure with the Redskins, tying him with Gary Clark for third-most in team history.

The game was the culmination of the team's annual Homecoming Weekend. Not including staff and coaches, former players in attendance at various events this weekend accounted for more than 600 seasons of Redskins service, 98 Super Bowl appearances and 56 Super Bowl wins. The team welcomed back 32 of the 80 Greatest Redskins, 19 Ring of Fame members and six Pro Football Hall of Famers as part of the celebration.

TEAM	QTR	TIME	SCORING PLAY	DRIVE	WAS	SD
SD	2	11:35	S. Lissemore interception in end zone (N. Novak kick)		0	7
WAS	2	5:25	A. Morris 5 yd. run (K. Forbath kick)	4-67, 1:55	7	7
SD	2	0:42	E. Royal 15 yd. pass from P. Rivers (N. Novak kick)	11-85, 4:43	7	14
WAS	3	9:43	D. Young 1 yd. run (K. Forbath kick)	9-74, 5:17	14	14
WAS	4	14:17	D. Young 1 yd. run (K. Forbath kick)	11-79, 7:45	21	14
WAS	4	6:59	K. Forbath 47 yd. Field Goal	7-22, 3:26	24	14
SD	4	4:10	K. Allen 16 yd. pass from P. Rivers (N. Novak kick)	8-77, 2:49	24	21
SD	4	0:03	N. Novak 19 yd. Field Goal	14-91, 2:07	24	24
WAS	OT	8:59	D. Young 4 yd. run	10-78, 6:01	30	24

PASSING

WAS: R. Griffin III 23-32 291, 1 INT SD: P. Rivers 29-46 341, 2 TD, 2 INT

RUSHING

WAS: A. Morris 25-121, 1 TD; R. Griffin III 6-17; D. Young 5-12, 3 TD; R. Helu Jr. 2-23; J. Reed 1-18; S. Moss 1-18 SD: R. Matthews 7-34; D. Woodhead 7-21; P. Rivers 2-14

RECEIVING

WAS: P. Garçon 7-172; L. Hankerson 5-55; J. Reed 4-37; L. Paulsen 3-9; N. Paul 1-6; R. Helu Jr. 1-6; A. Robinson 1-4; S. Moss 1-2 SD: D. Woodhead 9-77; K. Allen 8-128, 1 TD; A. Gates 6-53; E. Royal 4-56, 1 TD; V. Brown 1-17; L. Green 1-10

PUNT RETURNS

WAS: J. Morgan 1-6

SD: None

KICKOFF RETURNS

WAS: J. Morgan 3-63; N. Paul 1-24; S. Moss 1-15

SD: L. Hawkins 5-114

SACKS

WAS: R. Jackson 1-0

SD: None

Nov. 7, 2013 GAME 9

Mall of America Field (Minneapolis)

VIKINGS 34, REDSKINS 27

MINNEAPOLIS – The Washington Redskins lost to the Minnesota Vikings, 34-27, in front of an announced crowd of 64,011 people at Mall of America Field in Minneapolis in Week 10.

Quarterback Robert Griffin III completed 24-of-37 passes for 281 yards with a season-high-tying three touchdowns and a season-high passer rating of 114.8. Griffin III's three first-half passing touchdowns tied the most in his career, a three-touchdown first half at Dallas on Thanksgiving last season. Griffin III has thrown three first half touchdowns in each of his two career Thursday games.

On the team's second drive, Griffin III connected with wide receiver Pierre Garçon for an eight-yard touchdown. The touchdown was Washington's first first-quarter offensive touchdown of the season.

Garçon recorded seven receptions for 119 yards and the touchdown. He has surpassed 100 receiving yards in consecutive games for the first time since Weeks 4-5 of the 2011 season as a member of the Indianapolis Colts. Including a 172-yard performance last week, Garçon's 291 yards in the last two games represent his best two-game total in his career. He is now tied with Pittsburgh's Antonio Brown for most receptions in the NFL entering the weekend (61).

On defense, the Redskins held Minnesota running back Adrian Peterson to 75 rushing yards. Peterson, who has averaged 98.3 yard per game in his career, has averaged 51.0 yards per game in five career games against the Redskins.

Safety Brandon Meriweather recorded his first interception of the seasons, intercepting Vikings quarterback Christian Ponder on the game's first possession. With the interception, the Redskins pushed their consecutive games turnover streak to 13 straight regular season games.

Running back Alfred Morris posted season highs in rushing attempts (26) and rushing yards (139). Wide receiver Santana Moss caught his 550th pass as a Redskins, passing Gary Clark (549) for sole possession of third-most in team history.

TEAM	QTR	TIME	SCORING PLAY	DRIVE	WAS	MIN
WAS	1	8:16	K. Forbath 20 yd. Field Goal	11-50, 4:53	3	0
MIN	1	5:10	A. Peterson 18 yd. run (B. Walsh kick)	6-65, 3:06	3	7
WAS	1	1:17	P. Garçon 8 yd. pass from R. Griffin III (K. Forbath kick)	7-78, 3:53	10	7
MIN	2	12:59	C. Patterson 2 yd. pass from C. Ponder (B. Walsh kick)	8-73, 3:18	10	14
WAS	2	5:02	J. Reed 11 yd. pass from R. Griffin III (K. Forbath kick)	13-80, 7:57	17	14
WAS	2	0:10	L. Paulsen 1 yd. pass from R. Griffin III (K. Forbath kick)	11-77, 3:57	24	14
WAS	3	9:22	K. Forbath 40 yd. Field Goal	12-59, 5:38	27	14
MIN	3	4:32	J. Carlson 28 yd. pass from C. Ponder (B. Walsh kick)	9-74, 4:50	27	21
MIN	3	0:57	A. Peterson 1 yd. run (B. Walsh kick)	5-41, 2:00	27	28
MIN	4	9:54	B. Walsh 39 yd. Field Goal	7-30, 2:38	27	31
MIN	4	3:36	B. Walsh 40 yd. Field Goal	10-40, 4:47	27	34

PASSING

WAS: R. Griffin III 24-37 281, 3 TD

MIN: C. Ponder 17-21 174, 2 TD, 1 INT; M. Cassel 4-6 47

RUSHING

WAS: A. Morris 26-139; R. Griffin III 7-44; R. Helu Jr. 2-8; D. Young 1-0 MIN: A. Peterson 20-75, 2 TD; C. Ponder 2-13; T. Gerhart 1-4; M. Cassel 1--1

RECEIVING

WAS: P. Garçon 7-119, 1 TD; J. Reed 6-62, 1 TD; L. Hankerson 5-61; R. Helu Jr. 3-23; L. Paulsen 2-3, 1 TD; S. Moss 1-13

MIN: J. Carlson 7-98, 1 TD; J. Simpson 4-45; G. Jennings 3-18; J. Wright 2-34; C. Patterson 2-22, 1 TD; A. Peterson 2-2; C. Ford 1-2

PUNT RETURNS

WAS: J. Morgan 1-0 MIN: M. Sherels 2-34

KICKOFF RETURNS

WAS: N. Paul 3-74

MIN: C. Patterson 2-37; T. Gerhart 2-31; A. Jefferson 1-21; Jo. Webb 1-9

SACKS

WAS: B. Orakpo 1-5

MIN: K. Williams 2.5-23.5; E. Griffen 1-10; J. Allen 0.5-5.5

Nov. 17, 2013 GAME 10

Lincoln Financial Field (Philadelphia)

EAGLES 24, REDSKINS 16

PHILADELPHIA – The Washington Redskins scored 16 points in the fourth quarter but ultimately fell to the Philadelphia Eagles, 24-16, at Lincoln Financial Field in Philadelphia in Week 11.

Linebacker London Fletcher played in his 250th consecutive regular season game, joining Jeff Feagles, Brett Favre and Jim Marshall as the only players in NFL history to accomplish the feat. Fletcher also started his 209th consecutive regular season game, surpassing Derrick Brooks (208) for the most by an NFL linebacker all-time.

The Redskins amassed 427 total yards and have now gained at least 400 yards in three consecutive regular season games for the first time since Weeks 7-9 of the 1983 season. The offense also went over the 100-yard mark in rushing for the ninth consecutive game.

Fullback Darrel Young scored on a career-long 62-yard pass from Robert Griffin III in the fourth quarter. The touchdown reception was Young's first since Week 11 last season vs. Philadelphia. Three of Young's four career touchdown receptions have come against the Eagles. The pass was also Griffin III's longest completion of the season.

Wide receiver Nick Williams made his NFL debut and recorded his first career reception, a five-yard gain on a pass from Griffin III. Williams scored on a two-point conversion on a pass from Griffin III following the Young touchdown reception. It was the team's first two-point conversion since a successful Kirk Cousins run vs. Baltimore in Week 14 last season.

On the following possession, Griffin III connected with Aldrick Robinson for a 41-yard touchdown pass. Griffin III rushed for the first two-point conversion of his career on the ensuing PAT. The Redskins' second two-point conversion of the game matched a team record set previously on Dec. 19, 2010 (at Dallas) and Nov. 6, 1994 (vs. San Francisco).

Wide receiver Santana Moss gained 41 receiving yards on two receptions. With the effort, Moss surpassed the career 10,000-yard milestone, becoming the seventh active player to do so (Tony Gonzalez, Reggie Wayne, Andre Johnson, Steve Smith, Larry Fitzgerald and Anquan Boldin). Moss now has 10,005 career receiving yards.

TEAM	QTR	TIME	SCORING PLAY	DRIVE	WAS	PHI
PHI	1	2:48	N. Foles 4 yd. run (A. Henery kick)	4-68, 1:16	0	7
PHI	2	14:31	L. McCoy 1 yd. run (A. Henery kick)	6-69, 1:48	0	14
PHI	2	3:51	A. Henery 24. Yd Field Goal	8-83, 3:53	0	17
PHI	3	9:41	L. McCoy 1 yd. run (A. Henery kick)	13-80, 5:19	0	24
WAS	4	12:56	D. Young 62 yd. pass from R. Griffin III (R. Griffin III-N. Williams pass)	1-62, 0:12	8	24
WAS	4	5:57	A. Robinson 41 yd. pass from R. Griffin III (R. Griffin III run)	7-85, 2:40	16	24

PASSING

WAS: R. Griffin III 17-35 264, 2 TD, 1 INT

PHI: N. Foles 17-26 298

RUSHING

WAS: A. Morris 22-93; R. Griffin III 10-44; R. Helu Jr. 3-39; P. Garçon 1-9; D. Young 2-6

PHI: L. McCoy 20-77, 2 TD; N. Foles 9-47, 1 TD; B. Brown 4-2

RECEIVING

WAS: P. Garçon 6-68; R. Helu Jr. 3-11; A. Robinson 2-60, 1 TD; S. Moss 2-42; D. Young 1-62, 1 TD; J. Reed 1-12; N. Williams 1-5; L. Hankerson 1-5 PHI: D. Jackson 4-82; L. McCoy 4-73; R. Cooper 3-37; Z. Ertz 2-31; B. Brown 2-28; B. Celek 1-42; J. Avant 1-5

PUNT RETURNS

WAS: N. Williams 1-0 PHI: D. Jackson 2-6

KICKOFF RETURNS

WAS: N. Paul 1-23 PHI: B. Boykin 2-23

SACKS

WAS: B. Orakpo 1.5-9; L. Fletcher 1-9; J. Jenkins 0.5-4 PHI: T. Cole 2-14; C. Barwin 1-8; N. Goode 1-6

Nov. 25, 2013 GAME 11 FedExField (Landover, Md.)

49ERS 27, REDSKINS 6

LANDOVER, Md. – The Washington Redskins fell to the San Francisco 49ers, 27-6, in front of an announced crowd of 79,773 people at FedExField in Week 12.

The Redskins' defense responded strongly in a matchup against the 49ers' potent rushing attack, holding San Francisco to 2.3 yards per carry, the Niners' lowest average in its last 40 regular season games. It marked the third time in 2013 the Redskins had held opponents to less than 3.0 yards per carry (Week 3 vs. Detroit, Week 6 at Dallas, Week 12 vs. San Francisco).

Kicker Kai Forbath opened the scoring for the Redskins in the second quarter, converting on a 36-yard attempt to complete a 13-play, 63-yard drive. Later in the quarter, he added a 35-yard field goal completing the Redskins' 11-play, 63-yard drive to end the first half.

Linebacker Brian Orakpo registered a first-quarter sack, giving him 36.0 for his career and passing Dave Butz (35.5) for fifth on the Redskins' all-time sack list. Defensive end Jarvis Jenkins also added a sack in the first quarter. The sack was the first full sack of his career after he registered his first career half-sack the week before at Philadelphia.

On offense, wide receiver Pierre Garçon registered eight receptions for 48 yards. Garçon now has 75 receptions this season, surpassing his previous career high of 70 with the Indianapolis Colts in 2011.

The Redskins rushed for 100 yards on 27 carries. Washington has rushed for at least 100 yards in 10 straight games, the second longest streak of the Mike Shanahan era (13 across the 2011-12 seasons). Washington's 10 games with 100 or more rushing yards thorugh Week 12 are tied with Carolina and Kansas City for most in the NFL.

TEAM	QTR	TIME	SCORING PLAY	DRIVE	WAS	SF
SF	1	2:54	A. Boldin 19 yd. pass from C. Kaepernick (P. Dawson kick)	7-62, 3:19	0	7
SF	2	12:09	P. Dawson 24 yd. Field Goal	5-47, 2:51	0	10
WAS	2	6:43	K. Forbath 36 yd. Field Goal	13-63, 5:26	3	10
WAS	2	0:00	K. Forbath 35 yd. Field Goal	11-62, 4:55	6	10
SF	3	9:25	A. Boldin 6 yd. pass from C. Kaepernick (P. Dawson kick)	6-60, 2:41	6	17
SF	3	1:05	V. Davis 1 yd. pass from C. Kaepernick (P. Dawson kick)	5-39, 2:30	6	24
SF	4	5:40	P. Dawson 49 yd. Field Goal	11-24, 5:40	6	27

PASSING

WAS: R. Griffin III 17-27 127, 1 INT SF: C. Kaepernick 15-24 235, 3 TD

RUSHING

WAS: A. Morris 14-52; R. Helu, Jr. 7-26; R. Griffin III 6-22

SF: F. Gore 13-31; C. Kaepernick 9-20; A. Dixon 3-13; K. Hunter 8-12

RECEIVING

WAS: P. Garçon 8-48; J. Morgan 5-45; S. Moss 3-27; R. Helu, Jr. 1-7

SF: A. Boldin 5-94, 2 TD; V. Davis 4-70, 1 TD; M. Manningham 4-45; V. McDonald 1-23; F. Gore 1-3

PUNT RETURNS

WAS: S. Moss 1-13 SF: L. James 5-72

KICKOFF RETURNS

WAS: N. Paul 6-102 SF: L. James 2-53

SACKS

WAS: B. Orakpo 1-4; J. Jenkins 1-3 SF: A. Brooks 2-23; A. Smith 2-14

Dec. 1, 2013 GAME 12 FedExField (Landover, Md.)

GIANTS 24, REDSKINS 17

LANDOVER, Md. – The Washington Redskins fell to the New York Giants, 24-17, in front of an announced crowd of 75,220 people at FedExField in Week 14. The Redskins pushed their NFL-best home sellout streak to 383 games, including both regular season and postseason games.

Washington opened the game with a 14-play, 72-yard drive that resulted in a one-yard touchdown run by Alfred Morris. The opening drive touchdown was Washington's first of the season and first since Week 14 vs. Baltimore last season.

Quarterback Robert Griffin III completed 24-of-32 passes for 207 yards and one touchdown for a quarterback rating of 102.0. He matched his career best for consecutive completions, connecting on his first 12 passes of the game. The last time Griffin III completed 12 consecutive passes came on Nov. 22, 2012 at Dallas during the second and third quarters of the team's Thanksgiving Day win. The 12 consecutive completions were also Griffin III's most to open a game in his career.

During the game, Griffin III surpassed the 3,000-yard passing mark for the season (3,039). He joined Sonny Jurgensen, Joe Theismann, Mark Rypien and Jason Campbell as the only Redskins to accomplish the feat. He also became the fifth quarterback in NFL history to post 3,000 yard passing yards in each of his first two NFL seasons, joining Peyton Manning, Andy Dalton, Cam Newton, and Ryan Tannehill.

Griffin III also registered season and game highs in rushing attempts (12) and rushing yards (88). The effort marked the first time since Week 11 last year vs. Philadelphia that Griffin III had led the Redskins in rushing yardage.

Wide receiver Pierre Garçon caught a season-high nine passes, tying his career high set on Dec. 4, 2011 at New England. Garçon's receptions gained 61 yards, giving him 980 yards for the seasons. He surpassed his previous career high of 947 receiving yards with the Indianapolis Colts in 2011.

On defense, linebacker Brian Orakpo recorded two sacks, the 37th and 38th of his career. It marked the eight time in Orakpo's career he had registered at least two sacks in a game. Orakpo now has at least one full sack in the last four games, marking the first time in his career he has recorded such a streak. The two sacks came in the midst of recording a total of 5.5 sacks in a four-game span, the best four-game stretch of his career.

TEAM	QTR	TIME	SCORING PLAY	DRIVE	WAS	NYG
WAS	1	7:54	A. Morris 1 yd. run (K. Forbath kick)	14-73, 7:06	7	0
WAS	2	11:45	L. Paulsen 19 yd. pass from R. Griffin III (K. Forbath kick)	8-59, 4:02	14	0
NYG	2	8:46	A. Brown 23 yd. run (J. Brown kick)	6-74, 2:59	14	7
NYG	2	0:35	B. Myers 22 yd. pass from E. Manning (J. Brown kick)	9-81, 2:59	14	14
WAS	3	4:25	K. Forbath 33 yd. Field Goal	43, 0:38	17	14
NYG	4	14:26	A. Brown 1 yd. run (J. Brown kick)	4-46, 1:28	17	21
NYG	4	2:32	J. Brown 39 yd. Field Goal	8-40, 3:57	17	24

PASSING

WAS: R. Griffin III 24-32 207, 1 TD NYG: E. Manning 22-28 235, 1 TD, 1 INT

RUSHING

WAS: R. Griffin III 12-88; A. Morris 11-26, 1 TD; S. Moss 1-10; A. Robinson 1-9; R. Helu Jr. 4-6; E. Royster 2-0

NYG: P. Hillis 6-45; A. Brown 14-35, 2 TD; E. Manning 3-0

RECEIVING

WAS: P. Garçon 9-61; R. Helu Jr. 4-34; L. Paulsen 3-41, 1 TD; A. Morris 3-27; F. Davis 2-13; S. Moss 1-15; J. Morgan 1-10; N. Williams 1-6 NYG: V. Cruz 6-80; B. Myers 5-61, 1 TD; A. Brown 3-23; R. Randle 3-20; H. Nicks 2-34; B. Pascoe 2-11; P. Hillis 1-6

PUNT RETURNS

WAS: S. Moss 4-35 NYG: R. Randle 3-22

KICKOFF RETURNS

WAS: J. Morgan 2-48; A. Gettis 1-5

NYG: M. Cox 4-69

SACKS

WAS: B. Orakpo 2-17; J. Wilson 1-12 NYG: J. Tuck 4-21; C. Jenkins 1-2

Dec. 8, 2013 GAME 13 FedExField (Landover, Md.)

CHIEFS 45, REDSKINS 10

LANDOVER, Md. – The Washington Redskins lost to the Kansas City Chiefs, 45-10, in front of an announced crowd of 56,247 people at FedExField in Week 14.

Running back Alfred Morris eclipsed 1,000 rushing yards for the season, the 24th 1,000-yard rushing season in team history. Morris became the first Redskins running back to post consecutive 1,000-yard rushing seasons since Clinton Portis in 2007-08. Wide receiver Pierre Garçon surpassed the 1,000-yard receiving mark for the season, the 27th in Redskins history and the first of his career.

The scoring for the Redskins started with Logan Paulsen catching his third touchdown of the season, pulling in a seven-yard pass from Robert Griffin III in the second quarter. The Redskins ended the half with kicker Kai Forbath's 50-yard field goal, matching his career long.

On defense, linebacker Perry Riley Jr. recorded his first career interception in the fourth quarter, picking off Chiefs quarterback Chase Daniel.

The Redskins kickoff return unit produced their best game of the season with 179 yards on kickoff returns, the team's highest total since October 31, 2010 at Detroit.

TEAM	QTR	TIME	SCORING PLAY	DRIVE	WAS	KC
KC	1	11:30	R. Succop 33 yd. Field Goal	8-52, 3:30	0	3
KC	1	5:52	J. Charles 2 yd. run	5-13, 2:54	0	10
KC	1	1:02	D. Bowe 21 yd. pass from A. Smith	3-25, 1:29	0	17
KC	2	11:27	J. Charles 5 yd. pass from A. Smith	5-41, 2:25	0	24
KC	2	9:45	D. McCluster 74 yd. punt return		0	31
WAS	2	1:07	L. Paulsen 7 yd. pass from R. Griffin III	7-80, 2:42	7	31
KC	2	0:53	Q. Demps 95 yd. kickoff return	0-0, 0:14	7	38
WAS	2	0:00	K. Forbath 50 yd. Field Goal	7-20, 0:53	10	38
KC	4	13:37	K. Davis 17 yd. run	6-80, 3:16	10	45

PASSING

WAS: R. Griffin III 12-26 164, 1 TD, 1 INT; K. Cousins 7-16 59 KC: A. Smith 14-20 137, 2 TD; C. Daniel 1-3 17, 1 INT

RUSHING

WAS: A. Morris 12-31; R. Griffin III 4-29; R. Helu Jr. 1-5

KC: J. Charles 19-151, 1 TD; K. Davis 11-30, 1 TD; C. Gray 3-8; A. Smith 2-7; C. Daniel 3--3

RECEIVING

WAS: P. Garçon 5-37; A. Robinson 4-67; L. Paulsen 3-44, 1 TD; S. Moss 3-30; N. Paul 1-25; J. Morgan 1-15; E. Royster 1-3; R. Helu Jr. 1-2 KC: D. Bowe 4-69, 1 TD; D. McCluster 4-22; S. McGrath 2-20; J. Charles 2-8, 1 TD; K. Davis 1-17; J. Hemingway 1-11; D. Avery 1-7

PUNT RETURNS

WAS: None

KC: D. McCluster 7-177, 1 TD

KICKOFF RETURNS

WAS: N. Paul 8-179

KC: Q. Demps 2-123, 1 TD

SACKS

WAS: None

KC: T. Hali 2-7; T. Jackson 2-1; F. Zombo 1-15; E. Berry 1-8

Dec. 15, 2013 GAME 14 Georgia Dome (Atlanta)

FALCONS 27, REDSKINS 26

ATLANTA - The Washington Redskins lost to the Atlanta Falcons 27-26, in front of an announced crowd of 70,069 people at the Georgia Dome in Week 15.

Quarterback Kirk Cousins earned his second career start and his first of the season, completing 29-of-45 passes for 381 yards and three touchdowns, all career highs. Including a 329-yard effort in his first start at Cleveland in Week 15 last year, Cousins became the first Redskins quarterback in the Super Bowl era to throw for 300 yards in each of his first two career starts, according to the Elias Sports Bureau. Cousins' 381 passing yards were the most by a Redskins quarterback since Donovan McNabb threw for 426 yards vs. Houston on Sept. 19, 2010.

After an early 14-0 deficit, the Redskins went on a 20-3 run to take a 20-17 lead into halftime. Facing a seven-point deficit in the fourth quarter, Cousins drove the Redskins 80 yards in 13 plays in 3:07 for a touchdown pass to Santana Moss to pull within one point before a potential game-winning two-point conversion attempt fell incomplete.

On defense, the Redskins held the Falcons to 3.92 yards per play, the teams lowest since allowing 3.62 yards per play to Philadelphia in Week 11 last season. They also held the Falcons to 2.57 yards per rush, marking the fourth time this season Washington had held an opponent to less than three yards per carry.

Linebacker Ryan Kerrigan forced his fourth fumble of the season, tying his career high from 2011. The fumble was recovered by linebacker Brian Orakpo., who added 1.5 sacks to reach double digits in sacks for the first time since 2009. Additionally, safety Jose Gumbs recorded his first career interception in the second quarter, picking off Atlanta quarterback Matt Ryan.

The Redskins gained 476 yards, giving them 5,367 yards of offense for the season. With the effort, the Redskins broke 5,000 yards in a season for the ninth consecutive year, matching the longest streak in team history. Washington had a season-high 373 net passing yards, surpassing the team's 314 net passing yards at Green Bay in Week 2. The team's 320 first-half yards were the most in a first half in records available dating back to 1991.

TEAM	QTR	TIME	SCORING PLAY	DRIVE	WAS	ATL
ATL	1	8:14	S. Jackson 3 yd. run (M. Bryant kick)	14-83, 6:46	0	7
ATL	1	3:52	T. Gonzalez 13 yd. pass from M. Ryan (M. Bryant kick)	3-36, 1:17	0	14
WAS	1	0:48	F. Davis 23 yd. pass from K. Cousins (K. Forbath kick)	6-80, 3:04	7	14
ATL	2	10:39	M. Bryant 10 yd. Field Goal	5-12, 1:59	7	17
WAS	2	6:35	P. Garçon 53 yd. pass from K. Cousins (K. Forbath kick)	4-59, 1:26	14	17
WAS	2	0:49	K. Forbath 33 yd. Field Goal	10-53, 3:47	17	17
WAS	2	0:00	K. Forbath 37 yd. Field Goal	5-19, 0:35	20	17
ATL	3	8:13	S. Jackson 2 yd. run (M. Bryant kick)	1-2, 0:03	20	24
ATL	4	3:25	M. Bryant 51 yd. Field Goal	4-6, 2:13	20	27
WAS	4	0:18	S. Moss 3 yd. pass from K. Cousins (pass failed)	13-80, 3:07	26	27

PASSING

WAS: K. Cousins 29-45 381, 3 TD, 2 INT ATL: M. Ryan 29-38 210, 1 TD, 1 INT

RUSHING

WAS: A. Morris 18-98; R. Helu Jr. 3-5

ATL: S. Jackson 15-38, 2 TD; J. Rodgers 4-17; J. Snelling 1-0; M. Ryan 1--1

RECEIVING

WAS: S. Moss 8-64, 1 TD; P. Garçon 7-129, 1 TD; A. Robinson 4-99; J. Morgan 3-29; L. Paulsen 3-21; F. Davis 1-23, 1 TD; A. Morris 1-8; N. Williams 1-4; R. Helu Ir. 1-4

ATL: T. Gonzalez 6-62, 1 TD; R. White 5-53; H. Douglas 5-37; J. Rodgers 4-24; S. Jackson 4-5; D. Johnson 3-19; P. DiMarco 1-7; J. Snelling 1-3

PUNT RETURNS

WAS: S. Moss 4-15 ATL: R. McClain 3-25

KICKOFF RETURNS

WAS: None

ATL: J. Rodgers 3-78; J. Snelling 1-0

SACKS

WAS: B. Orakpo 1.5-10; R. Kerrigan 1-10; J. Jenkins 0.5-1

ATL: O. Umenyiora 1-8

O13 GAME RECAPS

Dec. 22, 2013 **GAME 15** FedExField (Landover, Md.)

COWBOYS 24, REDSKINS 23

LANDOVER, Md. - The Washington Redskins dropped to 3-12 with a 24-23 loss to the Dallas Cowboys in front of an announced crowd of 80,411 people at FedExField in Week 16. The Redskins pushed their NFL-best home sellout streak to 385 games, including both regular season and postseason games.

Wide receiver Pierre Garçon posted a career-high 11 receptions, recording 144 receiving yards and a receiving touchdown. Garçon pushed his season total to 107 receptions, breaking Pro Football Hall of Famer Art Monk's team record for receptions in a single season (106 in 1984). Garçon joined Monk as the only players in team history to record triple-digit catches in a season.

The Redskins rushed for 100 yards, pushing them past the 2,000-yard mark for the season (2,073). Running back Alfred Morris rushed for 88 yards on 24 carries and added a rushing touchdown. The third quarter touchdown was Morris' seventh rushing touchdown of the season. Washington allowed no sacks in the game, the first time the team had done so since Week 9 vs. San Diego.

The Redskins' defense forced two second half turnovers. Cornerback Josh Wilson recorded his second forced fumble of the season in the third quarter, the ninth of his career. Wilson also recovered the fumble, his second fumble recovery of the season and the 10th of his career. Cornerback DeAngelo Hall recorded his fourth interception of the season, picking off Cowboys quarterback Tony Romo on Dallas' next possession.

Safety Brandon Meriweather recorded his first sack as a Redskin, dropping Tony Romo for a four-yard loss in the first quarter. Linebacker Ryan Kerrigan also added a sack in the third quarter, giving him 8.5 on the season, tying his career high set in 2012.

TEAM	QTR	TIME	SCORING PLAY	DRIVE	WAS	DAL
DAL	1	12:49	D. Murray 3 yd. run (D. Bailey kick)	2-3, 0:11	0	7
WAS	1	4:15	K. Forbath 36 yd. Field Goal	7-19, 3:53	3	7
WAS	2	7:36	K. Forbath 22 yd. Field Goal	10-75, 7:15	6	7
DAL	2	4:37	D. Bryant 14 yd. pass from T. Romo (D. Bailey kick)	6-93, 2:59	6	14
WAS	3	9:09	P. Garçon 8 yd. pass from K. Cousins (K. Forbath kick)	7-33, 4:20	13	14
WAS	3	3:41	A. Morris 4 yd. run (K. Forbath kick)	7-47, 3:13	20	14
WAS	4	14:56	K. Forbath 47 yd. Field Goal	7-23, 2:55	23	14
DAL	4	6:09	D. Bailey 25 yd. Field Goal	15-73, 8:47	23	17
DAL	4	1:08	D. Murray 10 yd. pass from T. Romo (D. Bailey kick)	9-87, 2:31	23	24

PASSING

WAS: K. Cousins 21-36 197, 1 TD, 1 INT DAL: T. Romo 17-27 226, 2 TD, 1 INT

WAS: A. Morris 24-88, 1 TD; K. Cousins 2-10; J. Morgan 1-4; R. Helu Jr. 1--2

DAL: D. Murray 22-96, 1 TD; T. Romo 1--1

WAS: P. Garçon 11-144, 1 TD; S. Moss 2-13; L. Paulsen 2-7; D. Young 2-5; R. Helu Jr. 2-5; A. Robinson 1-14; F. Davis 1-9

DAL: T. Williams 4-84; D. Bryant 4-73, 1 TD; D. Murray 3-15, 1 TD; C. Beasley 2-29; J. Witten 2-13; M. Austin 1-8; T. Clutts 1-4

PUNT RETURNS

WAS: S. Moss 3-35 DAL: M. Spurlock 1-62

KICKOFF RETURNS

WAS: N. Williams 4-95; J. Morgan 1-12

DAL: M. Spurlock 3-51

WAS: R. Kerrigan 1-8; B. Meriweather 1-4

DAL: None

Dec. 29, 2013 GAME 16

MetLife Stadium (East Rutherford, N.J.)

GIANTS 20, REDSKINS 6

EAST RUTHERFORD, N.J. – The Redskins finished the 2013 season with a 20-6 loss to the New York Giants in front of an announced crowd of 80,177 people at MetLife Stadium in Week 17.

Wide receiver Pierre Garçon caught six passes for 56 yards, finishing the season with a team-record 113 receptions for 1,346 yards. Garçon became the third player in NFL history to record at least five receptions in all 16 games of a season since the adoption of the 16-game schedule in 1978, joining Jacksonville's Jimmy Smith (2001) and Pittsburgh's Antonio Brown (2013).

Quarterback Kirk Cousins set a career high with 49 pass attempts. This put the Redskins at 611 attempts on the season, breaking the previous franchise mark of 605 attempts in 2010. The Redskins also finished the season with 355 completions, setting a new team record by surpassing the 349 completions recorded by the 2010 squad.

Running back Alfred Morris gained 62 yards on 16 carries to finish the season with 1,275 rushing yards on 276 carries (4.6 avg.). Morris has rushed for 2,888 yards in his first two NFL seasons, ninth-most in NFL history.

In the second quarter, safety Brandon Meriweather forced his first fumble as a Redskin. It was his first forced fumble since Week 17 of the 2009 season at Houston as a member of the New England Patriots. The fumble was recovered by cornerback Josh Wilson, the 11th of his career and his career-high third of the season. It was his second recovery in as many games, marking the second time in his career he had posted fumble recoveries in back-to-back weeks (Weeks 2-3 of 2012).

On the ensuing possession, kicker Kai Forbath converted a 31-yard field goal attempt. He added a 49-yard field goal later in the quarter, pushing his streak of consecutive successful field goal attempts to end the season to 14.

Wilson later recorded his first interception of the season, picking off Manning in the second quarter. It was his first interception since Week 17 last season vs. Dallas. Safety Reed Doughty registered his first interception of the season in the third quarter, picking off Giants quarterback Curtis Painter.

TEAM	QTR	TIME	SCORING PLAY	DRIVE	WAS	NYG
WAS	2	8:16	K. Forbath 31 yd. Field Goal	4-5, 1:30	3	0
NYG	2	5:21	J. Jernigan 24 yd. pass from E. Manning (J. Brown kick)	6-75, 2:55	3	7
NYG	2	1:38	J. Brown 34 yd. Field Goal	7-30, 2:00	3	10
WAS	2	0:04	K. Forbath 49 yd. Field Goal	5-23, 0:44	6	10
NYG	3	0:00	J. Jernigan 49 yd. run (J. Brown kick)	1-49, 0:02	6	17
NYG	4	4:53	J. Brown 38 yd. Field Goal	11-33, 7:06	6	20

PASSING

WAS: K. Cousins 19-49 169, 2 INT

NYG: E. Manning 10-24 152, 1 TD, 1 INT; C. Painter 2-8 11, 1 INT

RUSHING

WAS: A. Morris 16-62; R. Helu Jr. 3-24; D. Young 2-4; K. Cousins 1-3; Al. Robinson 1--2

NYG: J. Jernigan 2-57, 1 TD; P. Hillis 17-56; A. Brown 13-11; C. Painter 3--2

RECEIVING

WAS: P. Garçon 6-56; L. Paulsen 4-32; Al. Robinson 3-33; A. Morris 2-21; R. Helu Jr. 2-14; S. Moss 2-13

NYG: J. Jernigan 6-90, 1 TD; H. Nicks 2-50; B. Myers 2-9; L. Murphy 1-8; P. Hillis 1-6

PUNT RETURNS

WAS: S. Moss 5-23

NYG: J. Hosley 3-9; C. James 1-0

KICKOFF RETURNS

WAS: N. Williams 5-93

NYG: M. Cox 2-54; D. Moore 1-12

SACKS

WAS: P. Riley Jr. 1-7

NYG: J. Tuck 2-9; C. Jenkins 1-0





REDSKINS RECORDS

100-YARD RUSHING GAMES

(As of the 2014 offseason)

Date	Player	.G	ame	W/L/T	Att	Yds	TD
	Gerald Riggs						
10/8/1933	Cliff Battles	. vs	NY Giants	W	16	215	1
12/21/1985	George Rogers	. at	St Louis	W	34	206	1
1/31/1988	Timmy Smith	. vs	Denver	W	22	204	2
12/30/2012	Alfred Morris	.vs	Dallas	W	33	200	3
11/4/2007	Clinton Portis	. at	NY Jets	W	36	196	1
11/21/1976	Mike Thomas	. at	St Louis	W	31	195	1
10/29/1972	Larry Brown	. at	Giants	W	29	191	1
11/15/1959	Johnny Olszewski Stephen Davis	. VS	Arizona	L	18	190	I
1/15/1983	John Riggins	. vs	Minnecota	VV	37	185	1
11/21/1999	Stephen Davis	. vs	NY Giants	w W	33	183	1
10/19/2008	Clinton Portis	. vs	Cleveland	W	27	175	1
12/12/2010	Ryan Torain	. vs	Tampa Bay	L	24	172	0
10/17/2004	Clinton Portis	. at	Chicago	W	36	171	0
12/10/2006	Ladell Betts	. vs	Philadelphia	L	33	171	0
10/21/1945	Frank Akins	.vs	Philadelphia	W	24	168	2
11/1/1959	Don Bosseler	. at	Philadelphia	L	23	168	2
11/1/1942	Andy Farkas	. vs	Philadelphia	W	24	166	1
1/30/1983	John Riggins	. vs	Miami	W	38	166	1
	Cliff Battles						
10/19/1958	Johnny Olszewski	. vs	Green Bay	W	21	165	1
10/14/1984	John Riggins	. VS	Dallas	W	32	165	0
	Keith Griffin						
	Earnest Byner Ladell Betts						
	Earnest Byner						
9/19/1993	Reggie Brooks	. at	Philadelphia	L L	22	154	0 1
12/17/1988	Jamie Morris	.at	Cincinnati	L	45	152	0
12/16/1979	John Riggins	. at	Dallas	L	22	151	2
	Frank Akins						
10/17/1971	Larry Brown	. vs	St. Louis	W	25	150	0
12/16/1973	Larry Brown	. vs	Philadelphia	W	26	150	1
12/8/1985	George Rogers	. at	Philadelphia	W	36	150	1
	Earnest Byner						
11/25/1951	Rob Goode	. vs	Los Angeles	W	23	148	2
9/24/1972	Larry Brown	. vs	St. Louis	W	26	148	0
1/6/2002	Stephen Davis Clinton Portis	. vs	Arizona	W	38	148	I
9/12/2004	Clinton Portis Clinton Portis	. VS	NV Giante	VV	29	148 148	I
10/23/1083	Joe Washington	. vs	Detroit	VV	22	140 147	1
11/7/2004	Clinton Portis	. və at	Detroit	w W	34	147	0
12/17/1961	Dick James	. vs	Dallas	W	27	146	3
9/15/1996	Terry Allen	. at	NY Giants	W	27	146	1
12/7/1958	Don Bosseler	. vs	Pittsburgh	L	25	145	2
10/5/2008	Clinton Portis	. at	Philadelphia	W	29	145	1
10/30/1932	Cliff Battles	.vs	Chicago	T	24	144	0
	Joe Washington						
	Clinton Portis						
	Mike Thomas						
	Stephen Davis						
	Clinton Portis						
	Stephen Davis Terry Allen						
	Stephen Davis						
	John Riggins						
	John Riggins						
	Kelvin Bryant						
	Larry Brown						
	Alfred Morris						
	Larry Brown						
	Robert Griffin III						
	Clinton Portis						
	Jim Castiglia						
	Leo Elter						
11/9/1958	Johnny Olszewski	. vs	Cni. Cardinals	vv	19	136	1

	Don Bosseler						
9/19/1982	John Riggins Lionel Vital	at	Tampa Bay	. W	34	136	0
	Clinton Portis						
	Cliff Battles						
12/21/1980	Bobby Hammond	at	St. Louis	. W	17	135	0
10/2/2011	Ryan Torain	at	St Louis	. W	19	135	1
12/6/1987	George Rogers	at	St. Louis	. W	29	133	1
10/13/1991	Ricky Ervins	vs	Cleveland	. W	13	133	2
9/3/2000	Stephen Davis Jim Musick	vs	Carolina	. W	23	133	1
11/19/1933	Jim Musick	vs	Green Bay	L	21	132	2
10/10/1937	Cliff Battles	vs	Philadelphia	L	26	132	0
9/11/1938	Max Krause	at	Philadelphia	. W	6	132	2
12/24/2011	Evan Royster	vs	Minnesota	L	19	132	0
9/3/1995	Terry Allen	vs	Arizona	. W	26	131	0
11/3/1935	Bill Shepherd Larry Brown	vs	Philadelphia	L	19	129	1
12/3/19/1	Larry Brown	VS	St Louis	. vv	29	129	2
	Clinton Portis						
	Alfred Morris						
11/23/1980	Wilbur Jackson	at	Dallas	L	21	128	1
10/11/1987	Lionel Vital	at	Giants	. W	27	128	1
12/5/1993	Reggie Brooks	at	Tampa Bay	. W	20	128	1
10/23/1938	Andy Farkas	vs	Philadelphia	. W	21	126	2
0/10/1000	John Riggins Stephen Davis	at	Chicago	. VV	23		2
12/16/2007	Clinton Portis	at	NY Giants	. w	25 25	126	3
	Clinton Portis						
12/11/2011	Roy Helu, Jr	vs	New England	L	27	. 126	0
9/20/1936	Cliff Battles	at	Philadelphia	. W	16	125	2
11/1/1987	George Rogers	at	Buffalo	. W	30	125	0
11/2/1997	Terry Allen	at	Chicago	. W	20	125	0
10/24/2010	Ryan Torain Andy Farkas	at	Chicago	. W	21	125	0
11/12/1939	Andy Farkas Mike Thomas	at	Cleveland	. VV	25 27	124	3
11/3/1985	George Rogers	at	Atlanta	. W	16	124	1
10/27/1996	Terry Allen	vs	Indianapolis	. W	22	124	3
11/10/1996	Terry Allen	vs	Arizona	L	31	124	2
	Stephen Davis						
9/24/2006	Ladell Betts	at	Houston	. W	16	124	1
	Alfred Morris Rob Goode						
11/9/1975	Mike Thomas	at.	NV Giants	. w	25	123	1
1/8/1984	John Riggins	vs	San Francisco	. W	36	123	2
11/6/1932	Oran Pape	vs	Staten Island	. W	4	122	1
10/21/1934	Cliff Battles	vs	Philadelphia	. W	6	122	1
	John Riggins						
	Terry Allen						
11/14/1999	Stephen Davis Earnest Byner	at	Chicago	L	25 28	121	2
10/1/1995	Terry Allen	vs vs	Dallas	. w	30	121	1
	Clinton Portis						
	Clinton Portis						
	Alfred Morris						
	Charley Justice						
	John Riggins						
	Earnest Byner Terry Allen						
	Stephen Davis						
	Alfred Morris						
	Larry Brown						
	John Riggins						
	John Riggins						
	Stephen Davis						
	Ladell Betts George Rogers						
	Kelvin Bryant						
	Ladell Betts						
12/4/2005	Rock Cartwright	at	St. Louis	. W	9	118	0
	Dick Todd						
11/1/1993	Reggie Brooks	at	Buffalo	L	24	117	1

				26 0
				25 116 0
9/6/1993	Brian Mitchell	vs Dallas	W	21 2
				20 1
				13 1
12/22/19/3	Larry Brown	at Minnesota	L	29 1 23 1
				22 115 3
0/20/1006	John Riggins	at St. Louis	VV	25 115 2
12/28/1980	George Rogers	vs Seattle	VV	29 115 1
11/30/2003	George Rogers Trung Canidata	ve New Orleane	vv T	16 1 0
				18 115 0
9/27/1970	Larry Brown	at St. Louis	L	17 1 14 1
9/24/1978	Iohn Riggins	vs NY lets	W	21 114 0
11/11/1984	Keith Griffin	vs Detroit	W	32 1140
				21 114 3
10/22/2000	Stephen Davis	at Jacksonville	W	24 114 2
11/15/2009	Ladell Betts	vs Denver	W	26 1
10/31/1971	Larry Brown	vs New Orleans	W	20 113 0
10/1/1972	Larry Brown	at New England	L	20 113 0
1/1/2012	Evan Royster	at Philadelphia	L	20 1130
9/30/2012	Alfred Morris	at Tampa Bay	W	21 1131
11/22/2012	Alfred Morris	at Dallas	W	24 1131
10/27/1985	John Riggins	at Cleveland	W	30 1
11/3/1991	Earnest Byner	vs Houston	W	21 1
				23 0
				27 2
10/1/2006	Clinton Portis	vs Jacksonville	W	27 1
				18 1
12/9/1984	John Riggins	at Dallas	W	24 1
9/11/1989	Gerald Riggs	vs NY Giants	L	24 0
9/1/1996	Terry Allen	vs Philadelphia	L	20 2
12/16/2001	Stephen Davis	vs Philadelphia	L	24 1 1 1 1
12/30/2001	Stepnen Davis	at New Orleans	VV	21 110 1
10/1/196/	Boddy Mitchell	VS N I Glants	VV	27 110 1
10/4/19/0	Laffy Diowii	at Filliadeipilia	vv	2/
		ve Cincinnati	1/1/	22 110 0
10/15/1972	Larry Brown	vs Cincinnati	W	22 110 0
10/15/1972	Larry Brown	at St. Louis	W	23 110 0
10/15/1972 10/5/1986	Larry Brown George Rogers	at St. Louis	W W	23 110 0 31 110 1
10/15/1972 10/5/1986 10/22/1995	Larry Brown George Rogers Terry Allen	at St. Louis at New Orleans vs Detroit	W W W	23 110 0 31 110 1 24 110 2
10/15/1972 10/5/1986 10/22/1995 12/9/2001	Larry Brown	at St. Louis	W W W	23 110 0 1 1 1 24 110 2 26 110 1
10/15/1972 10/5/1986 10/22/1995 12/9/2001 11/3/2002	Larry Brown	at St. Louis	W W W W	231100
10/15/1972 10/5/1986 10/22/1995 12/9/2001 11/3/2002 12/22/2002	Larry Brown	at St. Louis	W W W W	23 110 0 1 1 1 24 110 2 26 110 1
10/15/1972 10/5/1986 10/22/1995 12/9/2001 11/3/2002 12/22/2002 12/18/2004 9/15/1991	Larry Brown	at St. Louis	W W W W W	23
10/15/1972 10/5/1986 10/22/1995 12/9/2001 11/3/2002 12/18/2004 9/15/1991	Larry Brown	at St. Louis	W W W W W W W	23
10/15/1972 10/5/1986 10/22/1995 12/9/2001 11/3/2002 12/18/2004 9/15/1991	Larry Brown	at St. Louis	W W W W W W W	23
10/15/1972 10/5/1986 10/22/1995 12/9/2001 11/3/2002 12/18/2004 9/15/1991 1/2/1993 9/12/1999	Larry Brown	at St. Louis	W W W W W W W W	23
10/15/1972 10/5/1986 10/22/1995 12/9/2001 11/3/2002 12/18/2004 12/18/2004 12/18/2009 1/2/1993 9/12/1999 10/18/2009 11/18/1951	Larry Brown	at St. Louis	W W W W W	
10/15/1972 10/5/1986 10/22/1995 12/9/2001 11/3/2002 12/18/2004 9/15/1991 1/2/1993 9/12/1999 10/18/2009 11/18/1951	Larry Brown	at St. Louis	W .	
10/15/1972 10/5/1986 10/22/1995 12/9/2001 11/3/2002 12/18/2004 9/15/1991 1/2/1993 10/18/2009 11/18/1951 12/9/1951 9/17/1978	Larry Brown	at St. Louis	W W	
10/15/1972 10/5/1986 10/22/1995 12/9/2001 11/3/2002 12/18/2004 9/15/1991 1/2/1993 9/12/1999 10/18/2009 11/18/1951 12/9/1951 9/17/1978 12/24/2005	Larry Brown	at St. Louis	W W W W W W W W W W W W W L W	
10/15/1972 10/5/1986 10/22/1995 12/9/2001 11/3/2002 12/18/2004 9/15/1991 1/2/1993 10/18/2009 11/18/1951 12/9/1951 12/9/1951 12/24/2005 11/27/2011	Larry Brown	at St. Louis	W W	
10/15/1972 10/5/1986 10/22/1995 12/9/2001 11/3/2002 12/18/2004 9/15/1991 1/2/1993 9/12/1999 11/18/2009 11/18/2009 11/18/2009 11/18/1951 12/9/1951 12/9/1951 11/27/2011 11/6/1949	Larry Brown	at St. Louis	W W W W W W W W W W W L W	
10/15/1972 10/5/1986 10/22/1995 12/9/2001 11/3/2002 12/18/2004 9/15/1991 1/2/1993 9/12/1999 11/18/2009 11/18/2009 11/18/2009 11/18/1951 12/9/1951 12/24/2005 11/27/2011 11/6/1949 12/16/1951	Larry Brown	at St. Louis	W W W W W W W W W W W L W	
10/15/1972 10/5/1986 10/22/1995 12/9/2001 11/3/2002 12/18/2004 9/15/1991 1/2/1993 10/18/2009 11/18/1951 12/9/1951 12/24/2005 11/27/2011 11/6/1949 12/16/1951 11/22/1973	Larry Brown	at St. Louis	W W	
10/15/1972 10/5/1986 10/22/1995 12/9/2001 11/3/2002 12/18/2004 9/15/1991 1/2/1993 10/18/2009 11/18/1951 12/9/1951 12/24/2005 11/27/2011 11/6/1949 12/16/1951 9/18/1988	Larry Brown	at St. Louis	W W	
10/15/1972 10/5/1986 10/22/1995 12/9/2001 11/3/2002 12/18/2004 9/15/1991 1/2/1993 10/18/2009 11/18/1951 12/9/1951 12/24/2005 11/27/2011 11/6/1949 12/16/1951 11/22/1973 9/18/1988 10/28/2001	Larry Brown	at St. Louis	W W	
10/15/1972 10/5/1986 10/22/1995 12/9/2001 11/3/2002 12/22/2002 12/18/2004 9/15/1991 1/2/1993 9/12/1999 10/18/2009 11/18/1951 12/9/1951 12/24/2005 11/27/2011 11/6/1949 12/16/1951 11/22/1973 9/18/1988 10/28/2001 9/15/2013	Larry Brown	at St. Louis	W W	
10/15/1972 10/5/1986 10/22/1995 12/9/2001 11/3/2002 12/18/2004 9/15/1991 1/2/1993 9/12/1999 10/18/2009 11/18/1951 12/9/1951 9/17/1978 12/24/2005 11/27/2011 11/6/1949 11/2/1973 9/18/1988 10/28/2001 9/15/2013 11/12/1972	Larry Brown	at St. Louis	W U W W W U W W W U W W U The first read of the first read o	23
10/15/1972 10/5/1986 10/22/1995 12/9/2001 11/3/2002 12/18/2004 9/15/1991 12/18/2009 11/18/1993 9/12/1999 11/18/1951 12/9/1951 12/9/1951 11/2/1978 12/24/2005 11/27/2011 11/6/1949 11/22/1973 11/22/1973 9/18/1988 10/28/2001 9/15/2013 11/12/1972 11/12/1972	Larry Brown	at St. Louis	W U W U W U W U W U W U W U W U W U W U W U W U U W U U W U U W U .	
10/15/1972 10/5/1986 10/22/1995 12/9/2001 11/3/2002 12/18/2004 12/18/2004 12/18/2009 1/2/1993 9/12/1999 11/18/1951 12/9/1951 11/2/1978 11/2/1978 11/2/1979 11/2/1973 9/18/1988 10/28/2001 9/15/2013 11/12/1972 11/12/1972 11/12/1972 11/14/1976	Larry Brown	at St. Louis	W U W W U U W U .	
10/15/1972 10/5/1986 10/22/1995 12/9/2001 11/3/2002 12/18/2004 9/15/1991 1/2/1993 9/12/1999 10/18/2009 11/18/1951 12/9/1951 11/2/1978 12/24/2005 11/27/2011 11/6/1949 12/16/1951 11/22/1973 9/18/1988 10/28/2001 9/15/2013 11/12/1972 11/14/1976 10/19/1969 9/18/1972	Larry Brown	at St. Louis	W L W W L W L W W L W W W L W L W	
10/15/1972 10/5/1986 10/22/1995 12/9/2001 11/3/2002 12/18/2004 9/15/1991 1/2/1993 9/12/1999 11/18/1951 12/9/1951 11/2/1978 11/27/2011 11/6/1949 11/22/1973 9/18/1988 10/28/2001 9/15/2013 11/12/1972 11/14/1976 10/19/1969 9/18/1972	Larry Brown	at St. Louis	W W	
10/15/1972 10/5/1986 10/22/1995 12/9/2001 11/3/2002 12/18/2004 9/15/1991 1/2/1993 9/12/1999 11/18/1951 12/9/1951 11/2/1978 11/27/2011 11/6/1949 11/22/1973 9/18/1988 10/28/2001 9/15/2013 11/12/1972 11/14/1976 10/19/1969 9/18/1972 11/7/1993 11/7/1993 11/7/1993	Larry Brown	at St. Louis	W U W	
10/15/1972 10/5/1986 10/22/1995 12/9/2001 11/3/2002 12/18/2004 9/15/1991 1/2/1993 9/12/1999 10/18/2009 11/18/1951 12/9/1951 12/9/1951 11/27/2011 11/6/1949 12/16/1951 11/22/1973 9/18/1988 10/28/2001 9/15/2013 11/12/1972 11/14/1976 10/19/1969 9/18/1972 11/7/1993 12/11/2005 10/21/1951	Larry Brown	at St. Louis	W L W W L W W L W W W U W W U W	23
10/15/1972 10/5/1986 10/22/1995 12/9/2001 11/3/2002 12/18/2004 9/15/1991 1/2/1993 1/2/1993 9/12/19951 11/18/1951 12/9/1951 11/2/1973 11/2/1973 11/2/1973 9/18/1988 10/28/2001 11/12/1973 11/12/1973 11/12/1973 11/12/1973 11/12/1973 11/12/1973 11/12/1973 11/12/1973 11/12/1973 11/12/1973 11/12/1973 11/12/1973 11/12/1973 11/12/1973 11/12/1973 11/12/1973 11/12/1973 12/11/2005 10/21/1951 12/11/1955	Larry Brown	at St. Louis	W L W W U W W U L W W L W	23
10/15/1972 10/5/1986 10/22/1995 12/9/2001 11/3/2002 12/18/2004 9/15/1991 1/2/1993 9/12/1999 11/18/1951 11/2/1973 11/2/2011 11/6/1949 12/16/1951 9/18/1988 10/28/2001 9/15/2013 11/12/1972 11/14/1976 11/14/1976 11/1993 11/1993 12/11/2005 11/7/1993 12/11/2005 11/21/1951 12/11/2005 11/21/1951 12/11/1955 12/5/1976	Larry Brown	at St. Louis	W L W W W W L W W W L W W W L W	
10/15/1972 10/5/1986 10/22/1995 12/9/2001 11/3/2002 12/18/2004 12/18/2004 12/18/2004 12/18/2004 11/18/1991 11/18/1951 11/18/1951 11/18/1951 11/18/1951 11/18/1951 11/18/1951 11/18/1951 11/18/1951 11/18/1951 11/18/1951 11/18/1951 11/18/1951 11/18/1972 11/18/1973 11/19/1969 11/19/1969 11/1/1975 11/1/1975 11/1/1955 12/5/1976 10/13/1980 9/20/1981	Larry Brown	at St. Louis	W L W W W L W L L L L L L L L L L	23
10/15/1972 10/5/1986 10/22/1995 12/9/2001 11/3/2002 12/18/2004 12/18/2004 12/18/2009 11/18/1993 9/12/1999 11/18/1951 12/9/1951 9/17/1978 12/24/2005 11/27/2011 11/6/1949 12/16/1951 11/22/1973 9/18/1988 10/28/2001 9/15/2013 11/12/1972 11/14/1976 10/19/1969 9/18/1972 11/7/1993 12/11/2005 10/21/1951 12/5/1976 10/13/1980 9/20/1981 9/30/1984	Larry Brown	at St. Louis	W L W I L W U W W W U W W U W W U W W U U W W U U W W U U W W U W U W U W U W U W U W U U W U W U W U W U W U W U W U W U W U W U W U W U W U W U W U U W U W U U W U U W U U W U U W U .	

9/7/1986George Rogers	vs Philadelphia	W	20	104	1
11/17/1986 George Rogers	vs San Francisco.	W	24	104	1
1/4/1992 Ricky Ervins	vs Atlanta	W	23	104	1
9/8/2002 Stephen Davis	vs Arizona	W	26	104	1
11/26/2006 Ladell Betts	vs Carolina	W	24	104	0
12/30/2007 Clinton Portis	vs Dallas	W	25	104	2
10/24/1937Cliff Battles	at Philadelphia	W	34	103	0
10/7/1985 John Riggins					
10/9/2006 Clinton Portis	at Denver	L	20	103	0
9/24/1950Rob Goode					
11/23/1969 Larry Brown	vs Atlanta	W	23	102	1
12/15/1974 Duane Thomas	vs Chicago	W	8	102	1
10/29/1950 Bill Dudley	at Philadelphia	L	11	101	0
10/11/1970Larry Brown	vs Detroit	W	22	101	1
12/24/1972Larry Brown					
9/9/1991 Earnest Byner					
9/29/1996Terry Allen	vs NY Jets	W	20	101	2
10/23/2005 Clinton Portis	vs San Francisco.	W	19	101	3
12/2/1951Rob Goode					
11/21/1954 Billy Wells					
10/13/1975 Mike Thomas					
9/11/1983 John Riggins	at Philadelphia	W	27	100	1
11/5/1984 John Riggins					
9/5/1988Timmy Smith	at NY Giants	L	20	100	0
9/24/1989 Jamie Morris					
10/8/1989 Earnest Byner					
12/6/1992 Earnest Byner	at NY Giants	W	20	100	2
10/17/2010 Ryan Torain	vs Indianapolis	L	20	100	2
12/4/2011 Roy Helu, Jr	vs NY Jets	L	23	100	1
, ,,,,,,,,,,,,,,,,,,,,,,,,,,,,,,,,,,,,,	Rookies bolded				

NO. OF 100-YARD RUSHING GAMES

RankPlayer Games
126
2 John Riggins25
321
4 Stephen Davis
512
5 George Rogers
512
8 Alfred Morris10
99
99
118
12 Mike Thomas6
13 Reggie Brooks4
13 Ryan Torain4
15 Andy Farkas3
15 Don Bosseler3
15 Johnny Olszewski3
15 Roy Helu3
15 Timmy Smith
15 Wilbur Jackson3
21 Brian Mitchell2
212
21 Evan Royster2
21 Frank Akins2
21 Gerald Riggs2
21 Jamie Morris2

21 Jim Musick2	
212	
21 Keith Griffin2	
21 Kelvin Bryant2	
21 Kenny Watson	
21 Lionel Vital2	
21 Ricky Ervins2	
34 Bill Dudley1	
34 Bill Shepherd	
34 Billy Wells1	
34 Bobby Hammond1	
34 Bobby Mitchell	
34 Charley Justice	
34 Dick James1	
341	
34 Duane Thomas	
341	
34 Jim Monachino1	
34 Leo Elter1	
34 Max Krause1	
34 Oran Pape1	
34 Pete Stout1	
341	
34 Rock Cartwright	
34 Trung Canidate	
NO. OF PLAYERS51	
TOTAL GAMES239	

ENTERING 2014

Record when a Redskin rushes for 100 yards or more: 179-55-1 Record when two Redskins rush for 100 yards or more: 4-0 Games with two Redskins rushing for 100 yards or more: 27-10 win vs. STL, 10/7/85 (G. Rogers 104, J. Riggins 103) 44-10 win at ATL, 11/3/85 (K. Griffin 164, G. Rogers 124) 26-10 win vs. HOU, 12/22/02 (L. Betts 116, K. Watson 110) 24-9 win at STL, 12/4/05 (C. Portis 136, R. Cartwright 118)

300-YARD PASSING GAMES

(As of the 2014 offseason)

10/21/1998	DatePla	ayer	G	ame	W/L/T	. Att-Cmp-Yds-TD-INT
11/10/1991 Mark Rypien vs Atlanta W 31-16-442-6-6 9/11/1988 Doug Williams vs Pittsburgh W 52-30-430-2-1 9/11/1988 Doug Williams vs Pittsburgh L 40-23-424-2-2 11/17/1963 Norm Snead vs Pittsburgh L 40-23-424-2-1 11/17/1963 Norm Snead vs Pittsburgh L 40-23-424-2-1 11/26/1967 Sonny Jurgensen at Cleveland L 50-32-418-3-1 11/28/1965 Sonny Jurgensen vs Dallas W 43-26-411-3-2 11/28/1965 Sonny Jurgensen vs Dallas W 47-26-411-3-2 11/28/1965 Sonny Jurgensen vs Dallas W 47-30-401-4-1 10/17/1983 Joe Theismann at Green Bay L 39-27-398-2 9/20/1981 Joe Theismann at Green Bay L 39-27-388-2-9 9/20/1981 Joe Theismann at St. Louis L 37-25-388-4-1 10/11/1964 Sonny Jurgensen vs Philadelphia W 33-22-385-5-2 9/12/1999 Brad Johnson vs Dallas L 33-20-382-2-6 9/12/1999 Brad Johnson vs Dallas L 33-20-382-2-6 9/12/1999 Joe Theismann at Philadephia W 39-28-382-3-6 11/22/1998 Trent Green vs Cardinals L 49-30-382-4-1 9/18/1994 John Friesz at Giants L 49-30-382-4-1 11/27/1986 Jay Schroeder vs Minnesota W 47-24-378-2-1 11/2/1970 Donovan McNabb at Tennessee W 50-30-376-1-1 12/6/2009 Jason Campbell vs New Orleans L 34-21-376-3-1 12/3/1967 Sonny Jurgensen vs Philadephia T 50-30-366-4 12/2/1970 Jason Campbell vs New Orleans L 34-21-366-3-1 12/2/1970 Jason Campbell vs New Orleans L 34-21-366-3-1 12/2/1970 Jason Campbell vs New Orleans L 34-21-366-3-1 12/12/1990 Jason Campbell vs New Orleans L 34-21-366-3-1 12/12/1991 Mark Rypien at Brodoklyn W 28-16-376-6-3 12/12/1992 Mark Rypien at Brodoklyn W 28-16-376-6-3 12/12/1993 Mark Rypien at Brodoklyn W 28-16-376-6-3 12/12/1994 Sammy Baugh at Brodoklyn W 28-23-358-1 12/3/1997 Sonny Jurgensen vs Philadephia L 34-21-366-2 12/12/1998 Jay Sch	12/26/1999 Br	ad Johnson	at	San Francisco	W	47-32-471-2-1
9/11/1988						
9/19/2010						
11/17/1963 Norm Snead						
10/12/1986	9/19/2010 Do	onovan McNabb	vs	Houston	L	38-28-426-1-0
11/26/1967 Sonny Jurgensen x Cleveland L. \$0.32-418-3-1 10/2/1983 Joe Theismann x s Raiders W 39-23-417-36-1 11/26/1989 Mark Rypien x v Chicago W 47-30-401-41 10/17/1983 Joe Theismann at Green Bay L. 39-27-398-26 9/20/1981 Joe Theismann at Green Bay L. 39-27-398-26 9/20/1981 Joe Theismann at St. Louis L. 37-25-388-4-1 10/11/1964 Sonny Jurgensen x v Philadelphia W 33-22-385-52 9/12/1999 Brad Johnson x v Dallas L. 33-20-382-2-6 9/12/1982 Joe Theismann at Philadelphia W 39-28-382-36 9/12/1982 Joe Theismann at Philadelphia W 39-28-382-3-6 9/12/1982 Joe Theismann at Philadelphia W 39-28-382-3-6 9/12/1982 Joe Theismann at Philadelphia L. 49-30-382-4-1 9/18/1994 John Friesz at Giants L. 49-30-382-4-1 12/21/52013 Kirk Cousins at Atlanta L. 45-29-381-3-2 12/15/2013 Kirk Cousins at Atlanta L. 45-29-381-3-2 10/31/1943 Sammy Baugh at Brooklyn W 28-16-376-6-3 11/21/2010 Donovan McNabb at Tennessee W 50-30-366-6-3 12/3/1967 Sonny Jurgensen x v Philadelphia T 50-30-366-4-2 9/28/1947 Sammy Baugh at Philadelphia L. 34-21-366-4-2 12/3/1967 Sonny Jurgensen x Philadelphia L. 34-21-366-1-2 11/2/1998 Mark Rypien at Raiders L. 34-23-366-1-1 11/2/1991 Mark Rypien at San Francisco L. 48-27-361-1-3 11/2/1948 Sammy Baugh at Philadelphia L. 34-21-366-1-1 10/10/2010 Donovan McNabb x Green Bay L. 49-26-357-1-1 10/10/2010 Donovan McNabb x Green Bay L						
10/21/1983	10/2//1980 Jay	nny Jurganean	at	Claveland	L I	40-22-420-1-2 50 32 418 3 1
11/28/1965 Sonny Jurgensen vs Dallas W. 47-30-401-4-1	10/2/1983 Inc	Theismann	aı vs	Raiders	W	39-23-417-3-0
11/26/1989						
10/17/1981	11/26/1989 Ma	ark Rypien	vs	Chicago	W	47-30-401-4-1
	10/17/1983 Joe	Theismann	at	Green Bay	L	39-27-398-2-0
9/20/1998	9/20/1981 Joe	e Theismann	at	St. Louis	L	37-25-388-4-1
9/12/1999	10/11/1964 So	nny Jurgensen	vs	Philadelphia	W	33-22-385-5-2
9/12/1982 Joe Theismann at Philadephia W 39-28-382-3-0						
11/22/1998	9/12/1999 Br	ad Johnson	vs	Dallas	L	33-20-382-2-0
9/18/1994	9/12/1982 Joe	e Theismann	at	Philadephia	W	39-28-382-3-0
12/15/2013	11/22/1998 Tr	ent Green	VS	Cardinals	L	49-30-382-4-1
11/2/1986	9/18/1994 Jol	nn Friesz	at	Giants	L	50-32-381-2-2
10/31/1943						
11/21/2010						
12/6/2009	10/31/1943 Sa 11/21/2010 Da	nnovan McNabb	at	Tennessee	vv W	50-30-376-0-3 50-30-376-1-1
12/3/1967 Sonny Jurgensen vs Philadephia T 50-30-366-4-29/28/1947 Sammy Baugh at Philadephia L 34-21-364-5-2 10/29/1989 Mark Rypien at Raiders L 53-27-364-1-3 11/4/1990 Jeff Rutledge at Detroit W 42-30-363-1-6 1/12/1991 Mark Rypien at San Francisco L 48-27-361-1-3 10/10/2010 Donovan McNabb vs Green Bay L 49-26-357-1-1 9/14/2003 Patrick Ramsey at Atlanta W 39-25-356-2-6 12/21/1948 Sammy Baugh vs Cardinals W 33-25-356-2-6 12/21/1948 Sammy Baugh at New York W 42-25-354-3-3 12/8/1962 Norm Snead at Baltimore L 33-18-350-3-3 9/11/1989 Mark Rypien vs Giants L 32-22-349-3 12/12/1995 Jay Schroeder vs Giants L 54-33-348-2-1 11/18/2007 Jason Campbell at Dallas L 54-33-348-2-1 11/13/1966 Sonny Jurgensen vs Dallas L 54-33-348-2-1 11/22/21/996 Gus Frerotte vs Dallas W 31-22-346-0-1 10/28/1962 Norm Snead at Giants L 40-17-346-4-3 10/29/1995 Gus Frerotte vs Giants L 40-17-346-33-31 12/21/2001 Tony Banks vs Carolina W 31-22-346-0-1 10/28/1962 Norm Snead at Giants L 40-17-346-33-31 12/21/1964 Jay Schroeder at San Diego W 36-16-341-1-0 9/27/2009 Jason Campbell at Detroit L 27-41-340-2-1 1/31/1988 Doug Williams vs Denver W 29-18-340-31 1/2/1969 Sonny Jurgensen at Baltimore L 38-28-339-2-1 1/2/1969 Sonny Jurgensen at San Francisco L						
9/28/1947 Sammy Baugh	12/3/1967 So	nny Jurgensen	vs	Philadephia	T	50-30-366-4-2
10/29/1989 Mark Rypien						
1/12/1991						
10/10/2010 Donovan McNabb vs Green Bay L 49-26-357-1-19/14/2003 Patrick Ramsey at Atlanta W 39-25-356-2-0-11/23/1947 Sammy Baugh vs Cardinals W 33-25-355-6-2-12/12/1948 Sammy Baugh at New York W 42-25-354-3-3-12/8/1962 Norm Snead at Baltimore L 33-18-350-3-3-9/11/1989 Mark Rypien vs Giants L 32-22-349-2-1-12/1/1985 Jay Schroeder vs San Francisco L 58-30-348-0-2-9/21/2003 Patrick Ramsey vs Giants L 45-23-348-2-1-11/18/2007 Jason Campbell at Dallas L 54-33-348-2-1-11/13/1966 Sonny Jurgensen vs Dallas L 46-26-347-3-0-1-12/22/1996 Gus Frerotte vs Dallas W 30-17-346-1-1-12/22/1996 Gus Frerotte vs Giants L 40-17-346-3-1-10/28/1962 Norm Snead at Giants L 40-17-346-3-1-10/28/1962 Norm Snead at Giants L 44-24-345-0-4-1-10/28/1965 Gus Frerotte vs Giants L 44-24-345-0-4-1-1-1-1-1-1-1-1-1-1-1-1-1-1-1-1-1-1	11/4/1990 Jef	f Rutledge	at	Detroit	W	42-30-363-1-0
9/14/2003 Patrick Ramsey at Atlanta						
11/23/1947 Sammy Baugh vs Cardinals W 33-25-355-6-2 12/12/1948 Sammy Baugh at New York W 42-25-354-3-3 12/8/1962 Norm Snead at Baltimore L 33-18-350-3-3 9/11/1989 Mark Rypien vs Giants L 32-22-349-2-1 12/1/1985 Jay Schroeder vs San Francisco L 58-30-348-0-2 9/21/2003 Patrick Ramsey vs Giants L 45-23-348-2-1 11/18/2007 Jason Campbell at Dallas L 54-33-348-2-1 11/13/1966 Sonny Jurgensen vs Dallas L 46-26-347-3-6 12/21/2001 Tony Banks vs Carolina W 30-17-346-1-1 12/22/1996 Gus Frerotte vs Dallas W 31-22-346-0-1 10/28/1962 Norm Snead at Giants L 40-17-346-4-3 10/29/1995 Gus Frerotte vs Giants L 44-24-345-0-4 12/14/1947 Sammy Baugh vs Boston W 41-25-343-3-1 9/21/1986 Jay Schroeder at San Diego W 36-16-341-1-0 9/27/2009 Jason Campbell at Detroit L 27-41-340-2-1 1/31/1988 Doug Williams vs Denver W 29-18-340-4-1 12/13/1981 Joe Theismann vs Baltimore W 36-23-339-2-1 11/2/1969 Sonny Jurgensen at Baltimore L 38-28-339-2-2 11/6/1969 Sonny Jurgensen at Baltimore L 38-28-339-2-2 11/16/1969 Sonny Jurgensen at Giants L 42-4-334-3-1 10/22/1967 Sonny Jurgensen at Giants L 42-4-334-3-1 10/21/1987 Ed Rubbert vs St. Louis W 24-14-334-3-1 10/21/1987 Jay Schroeder vs Giants L 42-23-333-3-1 12/1/1963 Norm Snead vs Baltimore L 33-18-332-1-2 11/2/1963 Norm Snead vs Baltimore L 33-18-332-1-2 11/2/1967 Sonny Jurgensen at Rams T 41-18-334-3-1 11/2/2016 Mark Brunell vs Baltimore L 33-18-332-1-2 11/2/1967 Sonny Jurgensen at Rams T 41-18-334-3-1 11/2/1967 Sonny Jurgensen at San Francisco L 43-24-331-2-0 11/2/1967 Sonny Jurgensen at San Francisco L 43-24-331-2-0 11/2/1967 Sonny Jurgensen at San Francisco L 43-24-331-2-0 11/2/1967 Sonny Jurgensen at Cleveland W 37-26-329-21 11/2/1967 Sonny Jurgensen at Cleveland W 37-26-						
12/12/1948 Sammy Baugh at New York W 42-25-354-3-3 12/8/1962 Norm Snead at Baltimore L 33-18-350-3-3 9/11/1985 Mark Rypien vs Giants L 32-22-349-2-1 12/1/1985 Jay Schroeder vs San Francisco L 58-30-348-0-2 9/21/2003 Patrick Ramsey vs Giants L 45-23-348-2-1 11/18/2007 Jason Campbell at Dallas L 54-33-348-2-1 11/13/1966 Sonny Jurgensen vs Dallas L 46-26-347-3-0 12/21/2001 Tony Banks vs Carolina W 30-17-346-1-1 12/22/1996 Gus Frerotte vs Dallas W 31-22-346-0-1 10/28/1962 Norm Snead at Giants L 40-17-346-3-1 10/28/1995 Gus Frerotte vs Giants L 40-17-346-3-1 10/28/1995 Gus Frerotte vs Giants L 40-17-346-3-1 10/29/1995 Gus Frerotte vs Giants L 41-25-343-3-1 10/29/1995<	9/14/2003 Pa	trick Ramsey	at	Atlanta	W	39-25-356-2-0
12/8/1962	11/23/1947 Sa	mmy Baugh	vs	Cardinals	W	33-25-355-6-2
9/11/1989 Mark Rypien vs Giants. L 32-22-349-2-1 12/1/1985 Jay Schroeder. vs San Francisco. L 58-30-348-0-2 9/21/2003 Patrick Ramsey. vs Giants. L 45-23-348-2-1 11/18/2007 Jason Campbell at Dallas L 54-33-348-2-1 11/13/1966 Sonny Jurgensen vs Dallas L 46-6-347-3-0-1 12/21/2001 Tony Banks vs Carolina W 30-17-346-1-1 12/22/1996 Gus Frerotte vs Dallas W 31-22-346-0-1 10/28/1962 Norm Snead at Giants L 40-17-346-4-3 10/29/1995 Gus Frerotte vs Giants L 44-24-345-0-4 12/14/1947 Sammy Baugh vs Boston W 41-25-343-3-1 9/21/1986 Jay Schroeder at San Diego W 36-16-341-1-0 9/27/2009 Jason Campbell at Detroit L 27-41-340-2-1 1/31/1988 Doug Williams vs Denver W 29-18-340-4-1 11/2/13/1981 Joe Theismann vs Baltimore W 36-23-339-2-1 11/2/1969 Sonny Jurgensen at Baltimore L 38-28-339-2-2 11/16/1969 Sonny Jurgensen vs Dallas L 35-24-338-4-4 10/3/1999 Brad Johnson vs Carolina W 33-20-337-4-0 1/2/2011 Rex Grossman at Giants L 44-26-336-2-1 10/4/1987 Ed Rubbert vs St. Louis W 24-14-334-3-1 10/22/1967 Sonny Jurgensen at Rams T 41-18-334-4-0 10/8/1989 Mark Rypien vs Phoenix W 33-18-332-1-2 9/10/1984 Joe Theismann at San Francisco L 33-18-332-1-2 9/10/1984 Joe Theismann at San Francisco L 33-18-332-1-2 9/10/1987 Jay Schroeder vs Giants W 37-26-331-3-0 10/16/2005 Mark Brunell at Kansas City L 41-25-331-3-0 10/16/2005 Mark Brunell vs Jacksonville W 30-18-329-3-1 12/16/2012 Kirk Cousins at Cleveland W 37-26-329-2-1 10/26/2008 Jason Campbell at Detroit W 28-23-338-1 0/18/1902 Shane Matthews vs Arizona W 40-28-327-3-1 0/18/1967 Sonny Jurgensen at Cleveland W 37-26-239-2-1 0/26/2008 Jason Campbell at Detroit W 28-23-338-1-0 9/8/2002 Shane Matthews vs Arizona W 40-28-327-3-1	12/12/1948 Sa	mmy Baugh	at	New York	W	42-25-354-3-3
12/1/1985 Jay Schroeder vs San Francisco L 58-30-348-0-2 9/21/2003 Patrick Ramsey vs Giants L 45-23-348-2-1 11/18/2007 Jason Campbell at Dallas L 54-33-348-2-1 11/13/1966 Sonny Jurgensen vs Dallas L 46-26-347-3-6 12/21/2001 Tony Banks vs Carolina W 30-17-346-1-1 12/22/1996 Gus Frerotte vs Dallas W 31-22-346-0-1 10/28/1962 Norm Snead at Giants L 40-17-346-4-3 10/29/1995 Gus Frerotte vs Giants L 44-24-345-0-4 12/14/1947 Sammy Baugh vs Boston W 41-25-343-3-1 9/21/1986 Jay Schroeder at San Diego W 36-16-341-1-0 9/27/2009 Jason Campbell at Detroit L 27-41-340-2-1 1/31/1988 Doug Williams vs Denver W 29-18-340-4-1 1/2/1969 Sonny Jurgensen at Baltimore W 36-23-339-2-1 11						
9/21/2003 Patrick Ramsey vs Giants L 45-23-348-2-1 11/18/2007 Jason Campbell at Dallas L 54-33-348-2-1 11/13/1966 Sonny Jurgensen vs Dallas L 46-26-347-3-0 12/21/2001 Tony Banks vs Carolina W 30-17-346-1-1 12/22/1996 Gus Frerotte vs Dallas W 31-22-346-0-1 10/28/1962 Norm Snead at Giants L 40-17-346-4-3 10/29/1995 Gus Frerotte vs Giants L 44-24-345-0-4 12/14/1947 Sammy Baugh vs Boston W 41-25-343-3-1 9/21/1986 Jay Schroeder at San Diego W 36-16-341-1-0 9/27/2009 Jason Campbell at Detroit L 27-41-340-2-1 1/31/1988 Doug Williams vs Denver W 29-18-340-4-1 12/13/1981 Joe Theismann vs Baltimore W 36-23-339-2-1 11/2/1969 Sonny Jurgensen at Baltimore L 38-28-339-2-2 11/2/1969 Sonny Jurgensen vs Dallas L 35-24-338-4-4 10/3/1999 Brad Johnson vs Carolina W 33-20-337-4-0 11/2/2011 Rex Grossman at Giants L 44-26-336-2-1 10/4/1987 Ed Rubbert vs St. Louis W 24-14-334-3-1 10/22/1967 Sonny Jurgensen at Rams T 41-18-334-4-0 10/8/1989 Mark Rypien vs Phoenix W 42-23-333-3-1 12/1/1963 Norm Snead vs Baltimore L 33-18-332-1-2 9/10/1984 Joe Theismann at San Francisco L 43-24-331-3-0 10/16/2005 Mark Brunell at Kansas City L 41-25-331-3-0 10/16/2005 Mark Brunell vs Jacksonville W 30-18-329-3-1 12/16/2012 Kirk Cousins at Cleveland W 37-26-329-2-1 19/9/2013 Robert Griffin III vs Philadelphia L 49-30-329-2-2 10/26/2008 Jason Campbell at Detroit W 28-23-338-1 0/16/2002 Shane Matthews vs Arizona W 40-28-327-3-1 0/15/1967 Sonny Jurgensen at Atlanta T 41-28-326-3-2	12/1/1985 Ias	z Schroeder	vs ve	San Francisco	Ŀ T	58-30-349-2-1 58-30-348-0-2
11/18/2007. Jason Campbell at Dallas L .54-33-348-2-1 11/13/1966. Sonny Jurgensen vs Dallas L .46-26-347-3-0 12/21/2001. Tony Banks vs Carolina W .30-17-346-1-1 12/22/1996. Gus Frerotte vs Dallas W .31-22-346-0-1 10/28/1962. Norm Snead at Giants L .40-17-346-4-3 10/29/1995. Gus Frerotte vs Giants L .44-24-345-0-4 12/14/1947. Sammy Baugh vs Boston W .41-25-343-3-1 9/21/1986. Jay Schroeder at San Diego W .36-16-341-1-0 9/27/2009. Jason Campbell at Detroit L .27-41-340-2-1 1/31/1988. Doug Williams vs Denver W .29-18-340-4-1 12/13/1981. Joe Theismann vs Baltimore W .36-23-339-2-1 11/2/1969. Sonny Jurgensen at Baltimore L .38-28-339-2-2 11/16/1969. Sonny Jurgensen vs Dallas L .35-24-338-4-4 10/3/1999. Brad Johnson vs Carolina W .33-20-337-4-0 1/2/2011. Rex Grossman at Giants L .44-26-336-2-1 10/4/1987. Ed Rubbert						
11/13/1966 Sonny Jurgensen vs Dallas L 46-26-347-3-0 12/21/2001 Tony Banks vs Carolina W 30-17-346-1-1 12/22/1996 Gus Frerotte vs Dallas W 31-22-346-0-1 10/28/1962 Norm Snead at Giants L 40-17-346-4-3 10/29/1995 Gus Frerotte vs Giants L 44-24-345-0-4 12/14/1947 Sammy Baugh vs Boston W 41-25-343-3-1 9/21/1986 Jay Schroeder at San Diego W 36-16-341-1-0 9/27/2009 Jason Campbell at Detroit L 27-41-340-2-1 1/31/1988 Doug Williams vs Denver W 29-18-340-4-1 12/13/1981 Joe Theismann vs Baltimore W 36-23-339-2-1 11/2/1969 Sonny Jurgensen at Baltimore L 38-28-339-2-2 11/16/1969 Sonny Jurgensen vs Dallas L 35-24-338-4-4 10/3/1999 Brad Johnson vs Carolina W 33-20-337-4-0 1/2/2011 Rex Grossman at Giants L 44-26-336-2-1 10/4/1987 Ed Rubbert vs St. Louis W 24-14-334-3-1 10/22/1967 Sonny						
12/21/2001 Tony Banks vs Carolina W 30-17-346-1-1 12/22/1996 Gus Frerotte vs Dallas W 31-22-346-0-1 10/28/1962 Norm Snead at Giants L 40-17-346-4-3 10/29/1995 Gus Frerotte vs Giants L 44-24-345-0-4 12/14/1947 Sammy Baugh vs Boston W 41-25-343-3-1 9/21/1986 Jay Schroeder at San Diego W 36-16-341-1-0 9/27/2009 Jason Campbell at Detroit L 27-41-340-2-1 1/31/1988 Doug Williams vs Denver W 29-18-340-4-1 12/13/1981 Joe Theismann vs Baltimore W 36-23-339-2-1 11/2/1969 Sonny Jurgensen at Baltimore L 38-28-339-2-2 11/16/1969 Sonny Jurgensen vs Dallas L 38-24-338-4-4 10/3/1999 Brad Johnson vs Carolina W 33-20-337-4-0 1/2/2011 Rex Grossman at Giants L 44-26-336-2-1 10/4/1987 Ed Rubbert vs St. Louis W 24-14-334-3-1 <	11/13/1966 So	nny Jurgensen	vs	Dallas	L	46-26-347-3-0
12/22/1996 Gus Frerotte vs Dallas W 31-22-346-0-1 10/28/1962 Norm Snead at Giants L 40-17-346-4-3 10/29/1995 Gus Frerotte vs Giants L 44-24-345-0-4 12/14/1947 Sammy Baugh vs Boston W 41-25-343-3-1 9/21/1986 Jay Schroeder at San Diego W 36-16-341-1-0 9/27/2009 Jason Campbell at Detroit L 27-41-340-2-1 1/31/1988 Doug Williams vs Denver W 29-18-340-4-1 12/13/1981 Joe Theismann vs Baltimore W 36-23-339-2-1 11/2/1969 Sonny Jurgensen at Baltimore L 38-28-392-2-2 11/16/1969 Sonny Jurgensen vs Dallas L 35-24-338-4-4 10/3/1999 Brad Johnson vs Carolina W 33-20-337-4-0 1/2/2011 Rex Grossman at Giants L 44-26-336-2-1 10/4/1987 Ed Rubbert vs St. Louis W 24-14-334-3-1 10/22/1967 Sonny Jurgensen at Rams T 41-18-334-4-0	12/21/2001 To	ny Banks	vs	Carolina	W	30-17-346-1-1
10/29/1995 Gus Frerotte vs Giants L 44-24-345-0-4 12/14/1947 Sammy Baugh vs Boston W 41-25-343-3-1 9/21/1986 Jay Schroeder at San Diego W 36-16-341-1-0 9/27/2009 Jason Campbell at Detroit L 27-41-340-2-1 1/31/1988 Doug Williams vs Denver W 29-18-340-4-1 12/13/1981 Joe Theismann vs Baltimore W 36-23-339-2-1 11/2/1969 Sonny Jurgensen at Baltimore L 38-28-339-2-2 11/16/1969 Sonny Jurgensen vs Dallas L 35-24-338-4-4 10/3/1999 Brad Johnson vs Carolina W 33-20-337-4-0 1/2/2011 Rex Grossman at Giants L 44-26-336-2-1 10/4/1987 Ed Rubbert vs St. Louis W 24-14-334-3-1 10/22/1967 Sonny Jurgensen at Rams T 41-18-334-4-0 10/8/1989 Mark Rypien vs Phoenix W 24-23-333-3-1 12/11/963 Norm Snead vs Baltimore L 33-18-332-1-2	12/22/1996 Gu	is Frerotte	vs	Dallas	W	31-22-346-0-1
12/14/1947 Sammy Baugh vs Boston W 41-25-343-3-1 9/21/1986 Jay Schroeder at San Diego W 36-16-341-1-0 9/27/2009 Jason Campbell at Detroit L 27-41-340-2-1 1/31/1988 Doug Williams vs Denver W 29-18-340-4-1 12/13/1981 Joe Theismann vs Baltimore W 36-23-339-2-1 11/2/1969 Sonny Jurgensen at Baltimore L 38-28-339-2-2 11/16/1969 Sonny Jurgensen vs Dallas L 35-24-338-4-4 10/3/1999 Brad Johnson vs Carolina W 33-20-337-4-0 1/2/2011 Rex Grossman at Giants L 44-26-336-2-1 10/4/1987 Ed Rubbert vs St. Louis W 24-14-334-3-1 10/22/1967 Sonny Jurgensen at Rams T 41-18-334-4-0 10/8/1989 Mark Rypien vs Phoenix W 42-23-333-3-1 12/1/1963 Norm Snead vs Baltimore L 43-24-331-2-0 9/10/1984 Joe Theismann at San Francisco L 43-24-331-2-0 </td <td></td> <td></td> <td></td> <td></td> <td></td> <td></td>						
9/21/1986	10/29/1995 Gu	ıs Frerotte	vs	Giants	L	44-24-345-0-4
9/27/2009 Jason Campbell at Detroit L 27-41-340-2-1 1/31/1988 Doug Williams vs Denver W 29-18-340-4-1 12/13/1981 Joe Theismann vs Baltimore W 36-23-339-2-1 11/2/1969 Sonny Jurgensen at Baltimore L 38-28-339-2-2 11/16/1969 Sonny Jurgensen vs Dallas L 35-24-338-4-4 10/3/1999 Brad Johnson vs Carolina W 33-20-337-4-0 1/2/2011 Rex Grossman at Giants L 44-26-336-2-1 10/4/1987 Ed Rubbert vs St. Louis W 24-14-334-3-1 10/22/1967 Sonny Jurgensen at Rams T 41-18-334-4-0 10/8/1989 Mark Rypien vs Phoenix W 42-23-333-3-1 12/1/1963 Norm Snead vs Baltimore L 33-18-332-1-2 9/10/1984 Joe Theismann at San Francisco L 43-24-331-2-0 11/29/1987 Jay Schroeder vs Giants W 46-28-331-3-2 10/16/2005 Mark Brunell at Kansas City L 41-25-331-3-0 10/1/2006 Mark Brunell vs Jacksonville W 30-18-329-3-1 12/16/2012 Kirk Cousins at Cleveland W 37-26-329-2-1 9/9/2013 Robert Griffin III vs Philadelphia L 49-30-329-2-2 10/26/2008 Jason Campbell at Detroit W 40-28-337-3-1 10/15/1967 Sonny Jurgensen at Atlanta T 41-28-326-3-2	12/14/1947 Sa	mmy Baugh	vs	Boston	W	41-25-343-3-1
1/31/1988 Doug Williams vs Denver W 29-18-340-4-1 12/13/1981 Joe Theismann vs Baltimore W 36-23-339-2-1 11/2/1969 Sonny Jurgensen at Baltimore L 38-28-339-2-2 11/16/1969 Sonny Jurgensen vs Dallas L 35-24-338-4-4 10/3/1999 Brad Johnson vs Carolina W 33-20-337-4-0 1/2/2011 Rex Grossman at Giants L 44-26-336-2-1 10/4/1987 Ed Rubbert vs St. Louis W 24-14-334-3-1 10/22/1967 Sonny Jurgensen at Rams T 41-18-334-4-0 10/8/1989 Mark Rypien vs Phoenix W 42-23-333-3-1 12/1/1963 Norm Snead vs Baltimore L 33-18-332-1-2 9/10/1984 Joe Theismann at San Francisco L 43-24-331-2-0 11/29/1987 Jay Schroeder vs Giants W 46-28-331-3-2 10/16/2005 Mark Brunell at Kansas City L 41-25-331-3-0 10/16/2005 Mark Brunell vs Jacksonville W 30-18-329-3-1 12/16/2012 Kirk Cousins at Cleveland W 37-26-329-2-1 9	9/21/1986 Jay	Schroeder	at	San Diego	W	36-16-341-1-0
12/13/1981 Joe Theismann vs Baltimore W 36-23-339-2-1 11/2/1969 Sonny Jurgensen at Baltimore L 38-28-339-2-2 11/16/1969 Sonny Jurgensen vs Dallas L 35-24-338-4-4 10/3/1999 Brad Johnson vs Carolina W 33-20-337-4-0 1/2/2011 Rex Grossman at Giants L 44-26-336-2-1 10/4/1987 Ed Rubbert vs St. Louis W 24-14-334-3-1 10/8/1989 Mark Rypien at Rams T 41-18-334-4-0 10/8/1989 Mark Rypien vs Phoenix W 42-23-333-3-1 12/1/1963 Norm Snead vs Baltimore L 33-18-332-1-2 9/10/1984 Joe Theismann at San Francisco L 43-24-331-2-0 11/29/1987 Jay Schroeder vs Giants W 46-28-331-3-2 10/16/2005 Mark Brunell at Kansas City L 41-25-331-3-0 10/16/2005 Mark Brunell vs Jacksonville W 30-18-329-3-1 12/16/2012 Kirk Cousins at Cleveland W 37-26-329-2-1	9/27/2009 Jas	son Campbell	at	Detroit	L	27-41-340-2-1
11/2/1969 Sonny Jurgensen						
11/16/1969 Sonny Jurgensen vs Dallas L 35-24-338-4-4 10/3/1999 Brad Johnson vs Carolina W 33-20-337-4-0 1/2/2011 Rex Grossman at Giants L 44-26-336-2-1 10/4/1987 Ed Rubbert vs St. Louis W 24-14-334-3-1 10/22/1967 Sonny Jurgensen at Rams T 41-18-334-4-0 10/8/1989 Mark Rypien vs Phoenix W 42-23-333-3-1 12/1/1963 Norm Snead vs Baltimore L 33-18-332-1-2 9/10/1984 Joe Theismann at San Francisco L 43-24-311-2-0 11/29/1987 Jay Schroeder vs Giants W 46-28-331-3-2 10/16/2005 Mark Brunell at Kansas City L 41-25-331-3-0 10/1/2006 Mark Brunell vs Jacksonville W 30-18-329-3-1 12/16/2012 Kirk Cousins at Cleveland W 37-26-329-2-1 9/9/2013 Robert Griffin III vs Philadelphia L 49-30-329-2-2 10/26/2008 Jason Campbell at Detroit W 28-23-328-1						
10/3/1999 Brad Johnson vs Carolina W 33-20-337-4-0 1/2/2011 Rex Grossman at Giants L 44-26-336-2-1 10/4/1987 Ed Rubbert vs St. Louis W 24-14-334-3-1 10/22/1967 Sonny Jurgensen at Rams T 41-18-334-4-0 10/8/1989 Mark Rypien vs Phoenix W 42-23-333-3-1 12/1/1963 Norm Snead vs Baltimore L 33-18-332-1-2 9/10/1984 Joe Theismann at San Francisco L 43-24-331-2-0 11/29/1987 Jay Schroeder vs Giants W 46-28-331-3-2 10/16/2005 Mark Brunell at Kansas City L 41-25-331-3-0 10/1/2006 Mark Brunell vs Jacksonville W 30-18-329-3-1 12/16/2012 Kirk Cousins at Cleveland W 37-26-329-2-1 9/9/2013 Robert Griffin III vs Philadelphia L 49-30-329-2-2-2 10/26/2008 Jason Campbell at Detroit W 28-23-328-1-0 9/8/2002 Shane Matthews vs Arizona W 40-28-327-3						
1/2/2011 Rex Grossman at Giants L 44-26-336-2-1 10/4/1987 Ed Rubbert vs St. Louis W 24-14-334-3-1 10/22/1967 Sonny Jurgensen at Rams T 41-18-334-4-0 10/8/1989 Mark Rypien vs Phoenix W 42-23-333-3-1 12/1/1963 Norm Snead vs Baltimore L 33-18-332-1-2 9/10/1984 Joe Theismann at San Francisco L 43-24-331-2-0 11/29/1987 Jay Schroeder vs Giants W 46-28-331-3-2 10/16/2005 Mark Brunell at Kansas City L 41-25-331-3-0 10/1/2006 Mark Brunell vs Jacksonville W 30-18-329-3-1 12/16/2012 Kirk Cousins at Cleveland W 37-26-329-2-1 9/9/2013 Robert Griffin III vs Philadelphia L 49-30-329-2-2 10/26/2008 Jason Campbell at Detroit W 28-23-328-1-0 9/8/2002 Shane Matthews vs Arizona W 40-28-327-3-1 10/15/1967 Sonny Jurgensen at Atlanta T 41-28-326-						
10/4/1987 Ed Rubbert vs St. Louis W 24-14-334-3-1 10/22/1967 Sonny Jurgensen at Rams T 41-18-334-4-0 10/8/1989 Mark Rypien vs Phoenix W 42-23-333-3-1 12/1/1963 Norm Snead vs Baltimore L 33-18-332-1-2 9/10/1984 Joe Theismann at San Francisco L 43-24-331-2-0 11/29/1987 Jay Schroeder vs Giants W 46-28-331-3-2 10/16/2005 Mark Brunell at Kansas City L 41-25-331-3-0 10/1/2006 Mark Brunell vs Jacksonville W 30-18-329-3-1 12/16/2012 Kirk Cousins at Cleveland W 37-26-329-2-1 9/9/2013 Robert Griffin III vs Philadelphia L 49-30-329-2-2 10/26/2008 Jason Campbell at Detroit W 28-23-328-1-0 9/8/2002 Shane Matthews vs Arizona W 40-28-327-3-1 10/15/1967 Sonny Jurgensen at Atlanta T 41-28-326-3-2 <td></td> <td></td> <td></td> <td></td> <td></td> <td></td>						
10/22/1967 Sonny Jurgensen at Rams T 41-18-334-4-0 10/8/1989 Mark Rypien vs Phoenix W 42-23-333-3-1 12/1/1963 Norm Snead vs Baltimore L 33-18-332-1-2 9/10/1984 Joe Theismann at San Francisco L 43-24-331-2-0 11/29/1987 Jay Schroeder vs Giants W 46-28-331-3-2 10/16/2005 Mark Brunell at Kansas City L 41-25-331-3-0 10/1/2006 Mark Brunell vs Jacksonville W 30-18-329-3-1 12/16/2012 Kirk Cousins at Cleveland W 37-26-329-2-1 9/9/2013 Robert Griffin III vs Philadelphia L 49-30-329-2-2 10/26/2008 Jason Campbell at Detroit W 28-23-328-1-0 9/8/2002 Shane Matthews vs Arizona W 40-28-327-3-1 10/15/1967 Sonny Jurgensen at Atlanta T 41-28-326-3-2						
10/8/1989						
9/10/1984						
11/29/1987 Jay Schroeder						
10/16/2005 Mark Brunell at Kansas City L 41-25-331-3-0 10/1/2006 Mark Brunell vs Jacksonville W 30-18-329-3-1 12/16/2012 Kirk Cousins at Cleveland W 37-26-329-2-1 9/9/2013 Robert Griffin III vs Philadelphia L 49-30-329-2-2 10/26/2008 Jason Campbell at Detroit W 28-23-328-1-0 9/8/2002 Shane Matthews vs Arizona W 40-28-327-3-1 10/15/1967 Sonny Jurgensen at Atlanta T 41-28-326-3-2						
10/1/2006						
12/16/2012 Kirk Cousins at Cleveland W 37-26-329-2-1 9/9/2013 Robert Griffin III vs Philadelphia L 49-30-329-2-2 10/26/2008 Jason Campbell at Detroit W 28-23-328-1-0 9/8/2002 Shane Matthews vs Arizona W 40-28-327-3-1 10/15/1967 Sonny Jurgensen at Atlanta T 41-28-326-3-2						
9/9/2013 Robert Griffin III vs Philadelphia L						
10/26/2008 Jason Campbell at Detroit W 28-23-328-1-0 9/8/2002 Shane Matthews vs Arizona W 40-28-327-3-1 10/15/1967 Sonny Jurgensen at Atlanta T 41-28-326-3-2						
9/8/2002 Shane Matthews ws Arizona W 40-28-327-3-1 10/15/1967 Sonny Jurgensen at Atlanta T 41-28-326-3-2						
10/15/1967 Sonny Jurgensen at Atlanta						

11/17/1991 Mark Rypienat Pittsburgh	W	28-21-325-2-0
11/23/1986 Jay Schroedervs Dallas	W	31-16-325-2-1
9/5/1983 Joe Theismann vs Dallas	L	38-28-325-2-1
9/27/2004 Mark Brunellvs Dallas	L	43-25-325-2-0
9/17/1967 Sonny Jurgensen at Philadephia	L	46-25-324-1-0
10/31/1983 Joe Theismann at San Diego		
9/30/2012Robert Griffin IIIat Tampa Bay	W	35-26-323-2-0
10/9/2005 Mark Brunell at Denver		
12/19/2010 Rex Grossman at Dallas	L	43-25-322-4-2
9/14/2008 Jason Campbell vs New Orleans		
12/7/1975 Billy Kilmer at Atlanta	W	38-25-320-3-1
10/13/2002 Patrick Ramseyvs New Orleans	L	43-21-320-1-4
9/9/2012Robert Griffin IIIat New Orleans	W	26-19-320-2-0
9/15/2013 Robert Griffin III at Green Bay	L	40-26-320-3-1
11/29/1964 Sonny Jurgensen vs Giants	W	43-24-319-4-0
9/13/1981 Joe Theismannvs Giants	L	48-27-318-1-1
11/27/2011 Rex Grossman at Seattle	W	35-26-314-2-2
11/14/1999 Brad Johnsonat Philadelphia	L	33-18-313-2-3
11/25/1984 Joe Theismannvs Buffalovs	W	33-26-311-2-1
11/18/1990 Mark Rypienvs New Orleans	W	38-26-311-4-0
10/20/1963 Norm Snead at Pittsburgh	L	28-13-309-1-3
9/26/1971 Billy Kilmer at Giants	W	32-23-309-2-0
12/7/1986 Jay Schroedervs Giants	L	51-28-309-1-6
12/11/1966 Sonny Jurgensen at Dallas	W	33-18-308-3-1
11/23/1987 Doug Williamsvs Rams	L	46-24-308-2-1
12/11/1949 Sammy Baugh at Rams	L	48-29-308-3-2
10/19/1980 Joe Theismannvs St. Louis	W	31-21-307-2-1
11/22/1964 Sonny Jurgensen vs Dallas	W	33-20-307-1-1
11/9/1980 Joe Theismann at Chicago	L	34-24-305-2-2
9/11/2011 Rex Grossmanvs Giants		
11/22/2012Robert Griffin IIIat Dallas		
10/16/1988Mark Rypienvs Phoenix	W	27-15-303-4-1
10/13/1974 Sonny Jurgensen vs Miami		
9/25/1988 Mark Rypienat Phoenix		
1/1/1984 Joe Theismannvs Rams	W	23-18-302-2-0
11/7/1976 Joe Theismann at San Francisco	W	32-20-302-3-2
12/10/1989 Mark Rypienvs San Diego	W	39-23-302-2-1
11/2/1975 Billy Kilmervs Dallas	W	39-21-301-3-4
11/25/2007 Jason Campbell at Tampa Bay	L	49-30-301-1-2
11/23/1969 Sonny Jurgensen vs Atlanta	W	32-26-300-2-1
Rookies bolded		

NO. OF 300-YARD PASSING GAMES

NO. OF 300-	YAR
RankPlayer300-yd. (Games
1 Sonny Jurgensen	15
2 Joe Theismann	14
3 Mark Rypien	11
4 Jay Schroeder	7
4 Sammy Baugh	7
6 Jason Campbell	6
6 Robert Griffin III	6
8 Norm Snead	5
9 Brad Johnson	4
9 Mark Brunell	4
9 Rex Grossman	4
12 Billy Kilmer	3
12 Donovan McNabb	3
12 Doug Williams	3
12 Patrick Ramsey	3
16 Gus Frerotte	
16 Kirk Cousins	2
16 Trent Green	2
19 Ed Rubbert	1
19 Jeff Rutledge	1
19 John Friesz	1
19 Shane Matthews	1
19 Tony Banks	1
NO. OF PLAYERS	23

TOTAL GAMES.....106

ENTERING 2014

Record when a Redskin passes for 300 yards or more: 54-49-3

Fewest attempts in a 300-yard game: 23, Joe Theismann (1/1/84, vs. LA Rams)

Fewest completions in a 300-yard game: 13, Norm Snead (10/20/63, at Pittsburgh)

100-YARD RECEIVING GAMES

(As of the 2014 offseason)

	Player					
	. Anthony Allen					
10/27/1986	. Gary Clark	. at NY Giants	L	11	241	1
	. Art Monk					
11/1//1963	. Bobby Mitchell	. vs Pittsburgn	L	11	218	2
10/31/1943 9/28/1947		. at Brooklyn at Philadelphia	VV	/ Q	213 212	2
10/22/2000	. Albert Connell	at Iacksonville	W	7	212 211	3
10/21/2001	Rod Gardner	.vs Carolina	W	6	208	1
11/10/1991	. Gary Clark	. vs Atlanta	W	4	203	3
9/10/1984	. Art Monk	. at San Francisco	L	10	200	0
11/7/1976	. Frank Grant	. at San Francisco	W	11	200	0
	. Charley Taylor					
	. Bobby Mitchell					
9/18/1994	. Henry Ellard	. at NY Giants	L	10	197	1
12/7/1952	. Hugh Taylor	at NY Giants	W	6	196	3
12/12/1948	Hugh Taylor	at NY Giants	W	9	194	2
	Ricky Sanders Gary Clark					
	. Henry Ellard					
12/13/1987	. Gary Clark	vs Dallas	W	9	187	1
10/11/1964	. Bobby Mitchell	. vs Philadelphia	W	12	183	2
10/2/1983	. Charlie Brown	. vs LA Raiders	W	11	180	1
	. Laveranues Coles					
	. Santana Moss					
9/21/1986	Art Monk	. at San Diego	W	7	174	0
	Bobby Mitchell					
10/16/2005	. Santana Moss	. at Kansas City	L	10	173	2
11/3/2013	Pierre Garçon	. vs San Diego	W	7	172	0
	Charlie Brown					
9/24/1961	. Fred Dugan . Bill Anderson	at Philadelphia	L Т	6	168 160	1
11/19/1901	. Art Monk	at Dallas at Detroit	1 \[\lambda I \]	13	100	0
	. Ricky Sanders					
	. Rod Gardner					
	. Art Monk					
10/10/1965	. Bobby Mitchell	. vs St. Louis	L	8	164	1
12/26/1987	. Ricky Sanders	. at Minnesota	W	8	164	2
	. Santana Moss					
	. Art Monk					
	. Antwaan Randle El					
9/25/1994	. Henry Ellard	. vs Atlanta	L	6	162	1
10/28/1945	Steve Bagarus . Gary Clark	at NY Giants	W	8	162	0
12/12/1937	. Wayne Millner	at Chicago	VV	ωο	102	2
12/12/1937	. Santana Moss	ve NV Giante	vv	5	160	2
	. Michael Westbrook					
	. Santana Moss					
10/31/1948	. Dick Todd	. vs Boston	W	5	158	2
	. Bobby Mitchell					
10/14/1962	. Bobby Mitchell	. at St. Louis	T	7	158	1
	. Ricky Sanders					
	Charlie Brown					
	. Charley Taylor					
	. Charley Taylor					
	. Gary Clark . Charley Taylor					
	. Michael Westbrook					
11/23/1986	. Gary Clark	. vs Dallas	W	8	152	1
	. Henry Ellard					
	. Art Monk					
	. Hugh Taylor					
10/2/1966	. Bobby Mitchell	. vs Pittsburgh	W	6	150	2
	. Art Monk					
12/23/1989	. Gary Clark	. at Seattle	W	9	149	1
10/22/1967	. Charley Taylor	. at Los Angeles	T	3	148	1
12/13/1981	. Art Monk	. vs Baltimore	W	7	148	1

9/30/1962 Bobby Mitchell vs St. Louis	W	7	147 2
11/27/1983 Charlie Brownvs Philadelphia	W	7	147 1
10/21/1962 Bobby Mitchell at Philadelphia			
12/31/1972 Charley Taylorvs Dallasvs Dallas	W	7	146 2
11/19/1939 Andy Farkas vs Chi. Cardinals	W	3	145 2
12/11/1966 Charley Taylor at Dallas 9/11/1988 Ricky Sanders vs Pittsburgh	W	4	145 1
11/8/1981Virgil Seayvs Detroit	VV	3 Q	145 1
10/29/1989 Gary Clark at LA Raiders	** T.	8	145 1
12/3/1967Jerry Smithvs Philadelphia	T	9	145 2
9/8/2008 Santana Moss at Dallas	W	8	145 0
9/21/1986 Gary Clark at San Diego	W	6	144 1
10/30/1949 Harold Crisler at NY Bulldogs			
9/17/1967 Charley Taylor at Philadelphia	L	8	144 0
12/23/2013 Pierre Garçon vs Dallas			
9/11/1989 Ricky Sanders vs NY Giants			
10/26/1947 Eddie Saenz vs Chicago	L I	9 Q	143 1
10/4/1958 John Carson at Chi. Cardinals	L	o g	143 1
9/24/1950 Howie Livingston at Green Bay			
10/2/1988 Ricky Sandersvs NY Giants			
10/7/1984 Art Monk at Indianapolis	W	8	141 3
12/16/1962 Dick Jamesvs Pittsburgh	L	5	140 2
11/20/1983 Charlie Brown at LA Rams	W	8	140 1
10/3/1999 Michael Westbrook vs Carolina			
10/26/2008 Santana Moss at Detroit	W	9	140 1
11/2/1952 Hugh Taylorvs Pittsburgh	L	4	139 1
11/28/1965 Charley Taylor vs Dallas 10/10/1976 Frank Grant vs Kansas City			
10/1/2006 Santana Moss vs Kansas City vs Kansas City	L	0 1	138 1
9/12/1999 Albert Connell vs Dallas			
1/8/1984 Charlie Brown vs San Francisco			
12/18/1966 Jerry Smithvs Philadelphia			
12/13/1971 Roy Jefferson at Los Angeles			
10/9/1949 Hugh Taylorvs NY Giants	L	4	136 2
12/16/1984 Art Monkvs St. Louis	W	11	136 2
12/7/1975 Frank Grant at Atlanta at Atlanta			
9/16/1962 Bobby Mitchell at Dallas			
10/29/1995 Leslie Shepherd vs NY Giants 11/22/1998 Michael Westbrook vs Arizona	L I	10	135 0
10/3/1999 Albert Connell vs Carolina			
10/1/1972 Charley Taylor at New England			
9/12/1982 Art Monk at Philadelphia	W	8	134 1
9/30/1979 Danny Buggs at Atlanta	W	10	134 0
10/20/2013Jordan Reedvs Chicagovs			
9/20/1998 Michael Westbrook at Seattle			
11/4/1990 Gary Clark at Detroit at Detroit			
9/23/1973 Charley Taylor at St. Louis			
11/4/1990 Ricky Sanders			
9/8/2002 Rod Gardner vs Arizona			
11/18/1990 Gary Clark vs New Orleans			
12/6/1987 Gary Clark at St. Louis			
12/4/1994 Desmond Howard at Tampa Bay			
9/26/1948 Harold Crislervs Pittsburgh	W	6	130 0
11/18/1985 Art Monkvs NY Giants	W	7	130 0
11/17/1991 Art Monk at Pittsburgh			
12/7/1986Kelvin Bryantvs NY Giants			
12/15/1991 Gary Clark vs NY Giants			
12/13/1986 Art Monk at Denver			
15/15/2013 Pierre Garçon			
12/4/1988 Ricky Sanders at Philadelphia			
11/10/1940 Dick Todd at Brooklyn			
11/24/1996 Michael Westbrook vs San Francisco	L	7	126 0
1/11/1987 Art Monk at NY Giants	L	8	126 0
9/26/1971 Charley Taylor at NY Giants			
10/24/1971 Charley Taylor at Kansas City	L	7	125 2
12/26/1999 Michael Westbrook at San Francisco			
11/23/1997 Michael Westbrook vs NY Giants 11/9/2003 Laveranues Coles vs Seattle			
11/7/2005 Daverallues Coles VS Stattle	v v		120 1

11/28/1982 Charlie Brown	vs Philadelphia	W	3	1241
11/27/1966 Charley Taylor	vs NY Giants	W	6	124 2
10/11/1970 Charley Taylor	vs Detroit	W	6	124 2
11/9/1980Art Monk				
11/26/1989 Gary Clark				
9/6/1981 Joe Washington 9/26/2010 Santana Moss				
9/27/1959 Bill Anderson				
11/2/1986 Gary Clark	vs Minnesota		6	123 0
9/27/1981 Terry Metcalf	at Philadelphia	L	8	123 0
11/26/1967 Charley Taylor	at Cleveland	L	11	123 2
12/3/2006 Santana Moss	vs Atlanta	L	7	123 1
12/8/1962Leroy Jackson	at Baltimore	L	3	1221
9/15/1963 Bobby Mitchell				
9/24/2000 Albert Connell	at NY Giants	W	4	122 0
12/8/2002 Derrius Thompson 12/30/1984 Art Monk				
10/3/2004 Laveranues Coles				
10/22/1950 Hugh Taylor	vs Chi. Cardinals	L	4	121 3
9/15/1968 Gerry Allen	at Chicago	W	4	121 1
10/10/1943 Wilbur Moore	vs Brooklyn	W	5	121 2
11/26/2000 James Thrash				
11/9/1958 Jim Podoley				
11/18/2007 Santana Moss				
11/13/1988 Craig McEwen				
12/13/1970 Jon Henderson				
12/17/1988 Ricky Sanders 10/8/1961 Fred Dugan				
12/15/1974 Fred Dugan	at Cleveland	L M	/ 1	120 0
11/19/1978 John McDaniel	vs St. Louis	vv L	4 4	119 1
11/14/1948 Harold Crisler				
11/8/1987 Gary Clark				
10/20/1996 Henry Ellard	vs NY Giants	W	5	119 0
12/11/1983 Art Monk	at Dallas	W	6	119 1
9/18/1966 Bobby Mitchell				
11/7/2013 Pierre Garçon				
12/7/1947 Eddie Saenz 10/16/1949 Harold Crisler				
12/12/1965 Bobby Mitchell				
12/21/1985 Gary Clark				
12/7/1980 Clarence Harmon	vs San Diego	W	12	118 0
9/14/2003 Rod Gardner	at Atlanta	W	9	118 1
10/10/2010 Santana Moss	vs Green Bay	L	7	118 0
10/29/1944 Joe Aguirre	vs Chi. Cardinals	W	3	117 2
11/25/1962 Dick James	vs NY Giants	L	5	117 2
9/24/1937 Wayne Millner				
11/29/1964 Preston Carpenter 11/28/1968 Jerry Smith				
12/13/1998 Albert Connell				
12/1/1985 Gary Clark				
10/9/2005 Santana Moss				
9/13/1964 Bobby Mitchell				
11/29/1984 Calvin Muhammad.				
12/30/2007 Santana Moss				
11/20/2011 Jabar Gaffney				
11/17/1968 Charley Taylor 10/15/1967 Bobby Mitchell				
9/24/1989 Art Monk				
1/26/1992 Gary Clark				
12/20/1992 Ricky Sanders				
12/2/1962 Bobby Mitchell	vs Philadelphia	L	8	114 0
10/2/1953 Hugh Taylor	at Philadelphia	T	4	113 2
11/8/1964 Bobby Mitchell				
1/26/1992 Art Monk				
11/30/1947 Bob Nussbaumer				
10/15/1939 Andy Farkas 10/13/1963 Bobby Mitchell				
10/22/1995 Henry Ellard				
11/29/1987 Gary Clark				
10/23/2005 Santana Moss				
10/19/1952 Hugh Taylor				

10/3/1949 Hugh Taylor at Pittsburgh	W	5	111 2
11/18/1979 Danny Buggsvs Dallas	W	5	111 0
10/29/1995 Henry Ellardvs NY Giants	L	6	111 0
10/13/1974 Roy Jefferson vs Miami	W	7	111 1
10/2/1954 Hugh Taylor at Pittsburgh	L	8	111 0
11/6/1966 Charley Taylor at Baltimore.	L	8	111 1
12/18/2004 Rod Gardner at San Francis			
12/16/1984 Calvin Muhammad vs St. Louis			
10/8/1995 Henry Ellard at Philadelphi			
11/23/1969 Charlie Harraway vs. Atlanta	W	6	110 1
1/8/1983 Alvin Garrett vs Detroit	W	6	110 3
11/29/1998 Stephen Davis at Oakland			
10/17/1999 Albert Connell at Arizona	W	8	110 0
10/12/1969 Bob Longvs St. Louis	W	9	110 0
1/3/2010 Malcolm Kelly at San Diego. 11/21/1948 Harold Crisler at Philadelphi	L	5	109 0
11/9/1975 Frank Grant at Philadelphi	L	∠	109 2
11/29/1970 Walt Roberts vs NY Giants			
9/14/1998 Michael Westbrook vs San Francis			
10/30/1949 Hugh Taylor at NY Bulldo	re T	5	109
12/8/1985 Art Monk at Philadelphi	35 ia W	7	1091
10/5/2008 Chris Cooley at Philadelphi			
9/9/2012 Pierre Garçon at New Orlean			
12/26/1943 Wilbur Moore at Chicago			
12/6/1959 Bill Andersonvs Philadelph			
12/5/1999 Michael Westbrook at Detroit			
10/23/1994 Henry Ellard at Indianapol			
10/19/1987 Craig McEwenat Dallas		. 7	1080
11/23/1969 Bob Longvs Atlanta	W	10	108 0
11/22/1964 Angelo Coia vs Dallas	W	6	107 1
9/1/1991 Gary Clarkvs Detroit	W	6	107 1
12/8/1962 Bobby Mitchell at Baltimore.	L	7	107 0
11/20/1994 Desmond Howard at Dallas			
11/22/1998 Leslie Shepherd vs Arizona	L	7	107 1
10/4/1959 Bill Anderson at Pittsburgh	W	3	106 1
11/3/1940 James Johnstonvs Pittsburgh	W	4	106 2
11/2/1958 Joe Walton at Pittsburgh			
10/4/1992 Gary Clark at Phoenix	L	4	106 0
12/12/1954 Hugh Taylorvs Chi. Cardi	nalsW	5	106 3
9/28/1975 Roy Jeffersonvs NY Giants	W	5	106 2
12/26/1999 Albert Connell at San Francis			
11/26/1967 Bobby Mitchell at Cleveland.	L	6	106 1
11/3/1985 Art Monk	W	6	106 1
10/1/1967 Charley Taylorvs NY Giants	W	/	106 0
9/20/1981 Ricky Thompson at St. Louis 10/31/1983 Art Monk at San Diego.	L	/	106 2
10/51/1985 Art Monk at San Diego.	VV	/	106 0
9/16/1990 Gary Clark at San Francis 10/13/1991 Art Monk vs Cleveland.			
9/4/2003 Laveranues Coles vs NY Jets			
11/13/2011Leonard Hankersonat Miami			
11/21/2010 Santana Moss			
12/3/2012 Pierre Garçonvs NY Giants			
12/14/1958Bill Andersonvs Philadelph			
10/9/1966 Charley Taylor vs Atlanta			
12/16/1973 Larry Brownvs Philadelph			
10/17/1983 Art Monk at Green Bay			
11/2/1975 Frank Grant vs Dallas			
11/11/1984 Calvin Muhammad vs. Detroit	W	7	105 0
9/4/1994 Henry Ellardvs Seattle	L	7	105 0
9/21/2003 Laveranues Coles vs NY Giants	L	7	105 0
10/14/2007 Chris Cooley at Green Bay			
9/11/2011 Fred Davisvs NY Giants			
11/6/2011 Roy Helu, Jrvs San Franci			
11/18/2001 Michael Westbrook at Denver	W	9	104 1
10/13/1957Jim Podoleyvs NY Giants			
12/11/1988 Terry Orr			
9/27/1998 Michael Westbrook vs Denver			
10/28/1984 Art Monk at NY Giants			
10/6/1957 John Carson at Cardinals			
10/14/1984 Calvin Muhammad vs Dallas 12/13/1981Virgil Seayvs Baltimore			

10/4/1970 Jerry Smith at Philadelphia	W	8 104	1
11/25/1984 Art Monkvs Buffalovs	W	11 104	1
10/31/1948 Tom Farmervs Boston	W	5 103	0
11/12/1967 Bobby Mitchellvs San Francisco	W	5 103	0
11/10/1985 Art Monkvs Dallas			
9/28/1986 Art Monkvs Seattle			
11/18/1945Steve Bagarusvs Chicago			
11/23/1947 Paul McKeevs Chi. Cardinals			
12/8/1968 Jerry Smithvs Cleveland			
12/11/1988 Art Monkvs Dallas		7 103	0
12/30/2006 Santana Moss vs NY Giants			
10/1/1950 Hugh Taylorvs Pittsburgh			
10/26/1947Joe Duckworthvs Chicago	I	5102	2
11/2/1986 Art Monk vs Minnesota	W	6 102	1
11/5/2000 James Thrash at Arizona	 T	6 102	1
10/22/1967 Jerry Smith at Los Angeles	т	7 102	3
10/19/1970 Charley Taylor at Oakland	I I	7 102	J
11/26/1967 A.D. Whitfield at Cleveland		8 102	1
9/13/1987 Gary Clark vs Philadelphia		0 102	0
10/8/1989 Art Monk	VV TAT	0 102	0
10/13/1940 Dick Todd vs Chi. Cardinals.			
9/11/1989 Gary Clark vs NY Giants			
10/31/1983 Charlie Brown at San Diego	L	6 101	0
10/31/1983 Charile Brown at San Diego	VV	8 101	0
11/12/1967 Jerry Smith vs San Francisco	VV	9 101	2
9/5/1983 Alvin Garrett vs Dallas			
12/6/2009 Devin Thomasvs New Orleans			
11/15/1953 Hugh Taylorvs Chicagovs	L	2 100	1
10/31/1943 Joe Aguirre at Brooklyn	W	4 100	2
11/3/1963 Bobby Mitchell at Dallas	L	5 100	0
11/15/1970 Charley Taylor at NY Giants	L	5 100	1
10/13/1957 John Carsonvs NY Giants	L	6 100	1
10/22/1972 Larry Brownvs Dallas	W	7 100	1
12/5/1982 Art Monkvs Dallas	L	7 100	0
9/7/1986 Gary Clarkvs Philadelphia	W	7 100	0
1/9/1993 Gary Clark at San Francisco	L	7 100	0
11/10/2002Rod Gardner at Jacksonville	L	7 100	1
10/7/2007 Antwaan Randle El vs Detroit	W	7 100	0
12/19/2010 Anthony Armstrong at Dallas	L	5 100	0
Rookies holded			

Rookies bolded

NO. OF 100-YARD RECEIVING GAMES

RankPlayerGames			
1 Art Monk36	24 Steve Bagarus2		
2 Gary Clark28	24 Virgil Seay2		
3 Bobby Mitchell23	24 Wayne Millner2		
4 Charley Taylor22	43 A.D. Whitfield		
5 Santana Moss	43 Angelo Coia		
615	43 Anthony Allen		
7 Michael Westbrook12	431		
8 Ricky Sanders11	43 Bob Nussbaumer1		
9 Henry Ellard10	43 Charlie Harraway1		
10 Charlie Brown	43 Clarence Harmon		
11 Albert Connell7	43 Derrius Thompson		
11 Jerry Smith7	43 Devin Thomas		
11 Pierre Garçon	43 Fred Davis		
14 Frank Grant6	43 Gerry Allen1		
14 Rod Gardner6	43 Howie Livingston		
16 Bill Anderson5	43 Jabar Gaffney		
16 Harold Crisler5	43 James Johnston		
16 Laveranues Coles5	43 Joe Duckworth		
19 Calvin Muhammad4	43 Joe Walton		
20 Dick Todd	43 Joe Washington		
20 John Carson	43 John McDaniel		
20 Roy Jefferson3	43 Jon Henderson		
20 Wilbur Moore3	43 Jordan Reed1		
24 Alvin Garrett2	43 Kelvin Bryant1		
24 Andy Farkas2	431		
24 Antwaan Randle El2	43 Leroy Jackson1		
24 Bob Long2	43 Malcolm Kelly1		
24 Chris Cooley2	43 Paul McKee1		
24 Craig McEwen2	431		
24 Danny Buggs2	431		
24 Desmond Howard2	43 Roy Helu1		
24 Dick James2	431		
24 Eddie Saenz2	431		
24 Fred Dugan2	431		
24 James Thrash2	43 Tom Farmer1		
242	43 Walt Roberts1		
24 Joe Aguirre2			
242	NO. OF PLAYERS75		
24 Leslie Shepherd2	TOTAL GAMES317		

ENTERING 2014

Record when at least one Redskin registers 100 or more receiving yards: 148-127-9

Record when only one Redskin registers 100 or more receiving yards:

Record when only two Redskins register 100 or more receiving yards: 16-11-2

Record when three Redskins register 100 or more receiving yards:

Record when at least one Redskin registers 150 or more receiving yards: \$36-24-2\$

Record when at least one Redskin registers 200 or more receiving yards: 7--4

*Asterisks indicate NFL records	
	•
CHAMPIONSHIPS	5
League Championships	
5	1937, 42, 82, 87, 91
NFC Championships 5	1072 92 92 97 01
J	17/2, 02-03, 07, 71
Division Championships	
141936-37, 40, 42-43, 45, 72, 82	2-84, 87, 91, 99, 2012
GAMES WON	
Most Consecutive Games Won	
14	43 (includes playoffs)
11	1991
11198	83 (includes playoffs)
Most Consecutive Games Without Defeat	
17 (16 wins, 1 tie)	43 (includes playoffs)
11 (all wins)	
11(all wins)198	
Most Games Won, Season	1002
14	
12	
Most Games Won, Season (Including Playoffs)	
17	
1614	
14	
11.	
Most Consecutive Games Won, Season	
11	
9	1983
9	19/2
Most Consecutive Games Won, Start of Season	
11	1991
7	
5	
5	19/1
Most Consecutive Games Won, End of Season	
9	1942
9	
7	2012
Most Consecutive Games Without Defeat, Start of Sea	son
11 (all wins)	
7(6 wins, 1 tie)	1943
7(all wins)	1940
Most Consecutive Games Without Defeat, End of Seas	
9(all wins) 9(all wins)	
7 (all wins)	2012

7.....(all wins)......2012

Most Consecutive Home Games Won	
11	1939-40
11	
10	
10	19/4-/3
M (C) (C) H (C) Wid (D) (
Most Consecutive Home Games Without Defeat	4000 40
14 (won 2, tied 1, won 11)	
11 (all wins)	
10 (all wins)	1974-75
Most Consecutive Road Games Won	
9	1981-83
7	1991
7	1985-86
7	1942-43
Most Consecutive Road Games Without Defeat	
9(all wins)	1001 03
8(7 wins, 1 tie)	
7	
/(Inree times(I	_ast: 1991)
No real control of the second	
Most Shutout Games Won or Tied, Season	
4(all wins)	
3	Last: 1991)
Most Consecutive Shutout Games Won or Tied	
2(Last: 12/23/89 and	. 09/09/90)
Largest Margin of Victory	
45vs Lions	09/01/91
44vs Rams	01/01/84
42vs Bears	12/15/74
42vs Dodgers	
12 Vo Dougeto	11/21/57
Overtime Games, Played, Season	
4	2010
3Two times	
3	_ast: 1999)
Overtime Games, Won, Season	
3	
2Two times(1	Last: 2007)
GAMES LOST	
UANILS LOST	
Most Consecutive Games Lost	
17	1960-61
8	2013
8	
8	
· · · · · · · · · · · · · · · · · · ·	
Most Consecutive Comes Without Victory	
Most Consecutive Games Without Victory	1060 61
23 (20 losses, 3 ties)	
8(all losses)	
8(all losses)	
8 (all losses)	1935
Most Games Lost, Season	
13	2013
13	1994
4.0	

Most Consecutive Games Lost, Season	Largest Margin of Defeat
91961	73vs Bears
82013	59vs Browns
8	53 vs Giants
	TIE GAMES
Most Consecutive Games Lost, Start of Season 9	Most Tie Games, Season
7	3
5Three times(Last: 1981)	2
Most Consecutive Games Lost, End of Season	Most Consecutive Tie Games
82013	2
81960	
5 Three times(Last: 1978)	SCORING
Most Consecutive Games Without Victory, Season	Seasons Leading League, Scoring
13(lost 9, tied 1, lost 3)	3
8(all losses)	
8(all losses)	Most Consecutive Seasons Leading League, Scoring
8	1
Most Consecutive Games Without Victory, Start of Season	DOINTS
13 (lost 9, tied 1, lost 3)	POINTS
7(all losses)	Most Points, Season
5(Last: 2001)	541
	485
Most Consecutive Games Without Victory, End of Season	443
82013	
81960	Fewest Points, Season
5(Last: 1978)	551932
	65
Most Consecutive Home Games Lost	103193
10	
9	Most Points, Game
82011-12	72*vs Giants11/27/60
8	59vs Yanks10/31/48
	56vs Falcons
Most Consecutive Home Games Without Victory	
11	Most Points, Both Teams, Game
9	113* Redskins (72) vs Giants (41)
8	95
8	87
Most Consecutive Road Games Lost	87 Redskins (42) vs Eagles (45)
9	Fewest Points, Both Teams, Game
9	0 Four times(Last: vs Giants 10/01/39
8	0(Last: vs Giants 10/01/39
	Most Points, Shutout Victory Game
Most Consecutive Road Games Without Victory	45
18	42vs. Bears
92008-09	42vs Dodgers11/12/39
8	
	Most Consecutive Games Scoring
Most Shutout Games Lost or Tied, Season	128
5	117
5	116
4	
4(all losses)	Fewest Points, Shutout Victory, Game
	3vs Dodgers
Most Consecutive Shutout Games Lost or Tied	6vs Eagles10/21/34
2	7

Most Points Overcome to Win Game	Most Touchdowns, Game
21 vs Panthers (trailed 0-21, won 38-36)	10* vs Giants
21 vs Faithers (trailed 0-21, won 38-30)	8 vs Falcons
21vs Cowboys (trailed 0-21, won 34-31)	8 vs Yanks 10/31/48
18 vs Cowboys (trailed 0-21, wolf 34-31)	0
18vs Giants (trailed 21-3, won 27-24)	Most Touchdowns, Both Teams, Game
10 vs Giants (traned 3-21, won 2/-24)	16* Redskins (10) vs Giants (6)
Most Points Overcome to Tie Game	12 Redskins (4) vs Eagles (8)
21 vs Eagles (trailed 14-35, tied 35-35)	12
21 vs Eagles (trailed 14-33, tied 33-33)	12
Most Points, One Half	Most Consecutive Games Scoring Touchdowns
43vs Lions (2nd)11/14/48	86
38vs Rams (1st)01/01/84	
38vs Giants (2nd)11/27/66	POINTS AFTER TOUCHDOWN
38vs Cardinals (1st)11/09/58	TOINTS AFTER TOUCHDOWN
	Most (One-Point) PATs, Season
Most Points, Both Teams, One Half	62
65Redskins (38) vs Giants (27), 2nd11/27/66	561991
55 Redskins (13) vs Bears (42), 2nd	502012
52 Redskins (14) vs Broncos (38), 2nd	
52Redskins (28) vs Panthers (24), 1st10/03/99	Fewest (One-Point) PATs, Season
52	8
52Redskins (14) vs Cardinals (38), 1st10/22/50	12
	13
Most Points, One Quarter	
35vs Broncos (2nd)01/31/88	Most (One-Point) PATs, Game
28 Multiple times (Last: vs Dallas, 11/22/12)	9vs Giants
	8vs Falcons11/10/91
Most Points, Each Quarter	8vs Yanks
Q1: 21 Four times(Last: at Giants, 09/19/99)	
Q2: 35 vs Broncos	Most (One-Point) PATs, Both Teams, Game
Q3: 28 at Eagles	14Redskins (9) vs Giants (5)11/27/66
Q4: 27 vs Lions	
	Most Two-Point Conversions, Season
Most Points, Both Teams, Each Quarter	3
Q1: 28 Multiple times(Last: vs Eagles, 0-28, 11/15/10)	2
Q2: 42 Redskins (21) vs Eagles (21)	
Q3: 42 Redskins (28) vs Eagles (14)	Most Two-Point Conversions, Game
Q4: 37 Redskins (24) vs Giants (13)	2 vs Philadelphia
	2vs Dallas
Most Points, Both Teams, One Quarter	2vs San Francisco
42	W. T. D.L.O. A. D.A.T. O.
42	Most Two-Point Conversions, Both Teams, Game
38	2
TOUCHDOWNS	FIELD GOALS
Seasons Leading League, Touchdowns	Seasons Leading League, Field Goals
2	8Last: 1992
Most Touchdowns, Season	Most Consecutive Seasons Leading League, Field Goals
63	2
56	2
54	Most Field Goals Attempted, Season
52	49*
2012	47
Fewest Touchdowns, Season	43
8	1991
9	
14	
171933	

Fewest Field Goals Attempted, Season	Most First Downs, Game
5	39* vs Lions (14 rush/25 pass)
7	35vs Bears (9 rush/22 pass/4 pen)
7	33vs Packers (12 rush/21 pass)
7	33vs Browns (9 rush/22 pass/2 pen)11/26/
W (F.110 1 W) (10	
Most Field Goals Attempted, Game	Fewest First Downs, Game
7 vs Oilers	4vs Browns (2 rush/1 pass/1 pen)11/07/
6 Multiple times (Last: vs Titans, 11/21/10)	Most First Downs, Both Teams, Game
Most Field Goal Attempts, Both Teams, Game	57 Redskins (25) vs Cardinals (32)
11* Redskins (6) vs Giants (5)	56
11* Redskins (6) vs Bears (5)	56 Redskins (33) vs Packers (23)
10	55 Redskins (25) vs Cowboys (30)
W (F.110 1 6	Francis First Danier Both Trans. Com.
Most Field Goals, Season	Fewest First Downs, Both Teams, Game
33	10
312011	
311991	Most First Downs, Rushing, Season
	165
Fewest Field Goals, Season	154
01935	147
0	
	Fewest First Downs, Rushing, Season
Most Field Goals, Game	5519
5	55
	5919
Most Field Goals, Both Teams, Game	59
9Redskins (3) vs Cowboys (6)	
8	Most First Downs, Rushing, Game
8	17vs Cowboys
0	15vs Bengals
Most Consecutive Games, Scoring Field Goals	15vs Bengals
28	15 vs Colts 11/10/
SAFETIES	Fewest First Downs, Rushing, Game
	0
Most Safeties, Season	0vs Giants
31989	0 vs Cowboys
2	0vs Dolphins10/13/
	0 vs Saints
Most Safeties, Game	1
1	
	Most First Downs, Rushing, Both Teams, Game
Most Safeties Allowed, Game	36* Redskins (11) vs Eagles (25)
2 vs Giants	31 Redskins (13) vs Lions (18)
EIDCT DOWNE	Fewest First Downs, Rushing, Both Teams, Game (since 1991)
FIRST DOWNS	4Redskins (2) vs Cowboys (2)
Seasons Leading League, First Downs	5
1	5
1	5
Most First Downs Sassan	510/20/
Most First Downs, Season	Most First Doving Possing Cosses
353	Most First Downs, Passing, Season
341	217
339	204
Fewest First Downs, Season	20219
95	Fewest First Downs, Passing, Season
112	49
133	62
1/11	64
	01

Most First Downs, Passing, Game	Most Yards Gained, Game
25vs Lions11/04/90	676vs Lions
23 vs Titans	625 vs Yanks
22vs Bears	602 vs Broncos
22vs Browns	
	Fewest Yards Gained, Game
Fewest First Downs, Passing, Game	64vs Browns
2 vs Cardinals	82vs Giants
2	85vs Steelers
Most First Downs, Passing, Both Teams, Game	12/10/30
40	Most Yards Gained, Both Teams, Game
39 Redskins (21) vs Lions (18)	1,045 Redskins (504) vs Cowboys (541)
38	1,031 Redskins (416) vs Cardinals (615)
38 Redskins (21) vs Packers (1/)10/1//83	
	1,027 Redskins (676) vs Lions (351)11/04/90
Fewest First Downs, Passing, Both Teams, Game (since 1991)	n water to the first
8	Fewest Yards Gained, Both Teams, Game
9	154 Redskins (103) vs Giants (51)
10	
	Most Consecutive Games, 400 or More Yards Gained (since 1940)
Most First Downs, Penalty, Season	32013
341999	31983
312002	3
292011	31949
292010	
291987	Most Consecutive Games, 300 or More Yards Gained (since 1950)
	17
Fewest First Downs, Penalty, Season	
41944	DIJCHING ATTEMPTS
61945	RUSHING - ATTEMPTS
7	Seasons Leading League, Rushing Attempts
	4
Most First Downs, Penalty, Game	
6 vs Packers	Most Rushing Attempts, Season
6vs Eagles	629
6vs Packers	609 1979
6 vs 49ers 11/12/67	588 1984
0	300
Forwart First Daying Panalty Come	Forwart Durking Attamenta Conson
Fewest First Downs, Penalty, Game 0(Last: vs Giants, 12/29/13)	Fewest Rushing Attempts, Season
0(Last: vs Giants, 12/29/13)	304
M (P) (P) P I P I P I	315
Most First Downs, Penalty, Both Teams, Game	320
12	
10	Most Rushing Attempts, Game
	64vs Rams
Fewest First Downs, Penalty, Both Teams, Game	62 vs Packers
0(Last: vs 49ers, 11/25/13)	
	Most Rushing Attempts, Both Teams, Game
NET YARDS GAINED RUSHING AND PASSING	99
NET TARDS GAINED RUSHING AND PASSING	
Seasons Leading League, Net Yards Gained	Fewest Rushing Attempts, Both Teams, Game
11945	36
Most Yards Gained, Season	DIJOHNIC WARDS CANED
6,253	RUSHING - YARDS GAINED
6,139	Seasons Leading League, Yards Gained, Rushing
0,137	Seasons Leading League, Tarus Gameu, Rushing
6 131	1022 2012
6,1312012	2
Fewest Yards Gained, Season	Most Yards Gained Rushing, Season
Fewest Yards Gained, Season 1,432	Most Yards Gained Rushing, Season 2,709
Fewest Yards Gained, Season 1,432	Most Yards Gained Rushing, Season 2,709 2012 2,625 1983
Fewest Yards Gained, Season 1,432	Most Yards Gained Rushing, Season 2,709

Fewest Yards Gained Rushing, Season	
904	PASSING - ATTEMPTS
1,037	Seasons Leading League, Passing Attempts
1,069	61937-38, 43-44, 47, 67
Mark Vanda Cata ad Bankton Comm	Consecutive Seasons Leading League, Passing Attempts
Most Yards Gained Rushing, Game	2
420vs Giants	2
352 vs Rams	Most Passes Attempted, Season
307 vs Falcons	611
	605
Fewest Yards Gained Rushing, Game	592
5vs Bears	3921988
10vs Buccaneers	Forwart Dassas Attompted Sessan
14 vs Eagles	Fewest Passes Attempted, Season 92
M (V 1 C) In It n I m	
Most Yards Gained Rushing, Both Teams, Game	106
558 Redskins (420) vs Giants (138)	152
531 Redskins (255) vs Browns (276)	Mark Decree Attenueted Comm
E (V.1.C.: 1D.1: D.4.E. C. (: 1050)	Most Passes Attempted, Game
Fewest Yards Gained Rushing, Both Teams, Game (since 1950)	63vs Lions (43 comp)
64	63vs Raiders (32)
65	60vs Giants (28)
76	Francis Decree Attenuated Comme
	Fewest Passes Attempted, Game
RUSHING - AVERAGE GAIN	7
	10vs Cowboys
Highest Average Gain, Rushing, Season	M (D A) (D A) (T C
5.2	Most Pass Attempts, Both Teams, Game
4.8	100
4.8	95
	95
Lowest Average Gain, Rushing, Season	94
2.6	M (C) (C) D (C) (C)
2.7	Most Consecutive Passes Attempted, No Interceptions (reg. season)
2.8	3792007-08
RUSHING - TOUCHDOWNS	PASSING - COMPLETIONS
Seasons Leading League, Touchdowns, Rushing	Seasons Leading League, Passing Completions
	91937, 41, 43-45, 47-49, 67
41983, 91, 96, 99	7
Most Touchdowns, Rushing, Season	Consecutive Seasons Leading League, Passing Completions
301983	3
271996	
231999	Most Passes Completed, Season
231986	3552013
	3492010
Fewest Touchdowns, Rushing, Season	3462011
4	
41932	Fewest Passes Completed, Season
5	33
	44
Most Touchdowns, Rushing, Game	
6vs Steelers10/14/34	Most Passes Completed, Game
5vs Browns10/13/91	43vs Lions
	37vs Cardinals12/16/84
Most Touchdowns, Rushing, Both Teams, Game	35vs Cardinals10/11/96
7 Redskins (2) at Bills (5)	
7	Fewest Passes Completed, Game
	0vs Giants

Most Passes Completed, Both Teams, Game	1
66	Most Times Sacked, Game
65Redskins (30) vs Saints (35)12/06/09	10 at Bills
58	9vs Cardinals
30	9vs Cardinals
Fewest Passes Completed, Both Teams, Game (since 1950)	7 1111111111111111111111111111111111111
6	Most Times Sacked, Both Teams, Game
8	13
11	13 Redskins (8) vs Chiefs (5)
11	15
PASSING - YARDS GAINED	PASSING - COMPLETION PCT.
Seasons Leading League, Passing Yardage	Seasons Leading League, Completion Percentage
8	10
Most Consecutive Seasons Leading League, Passing Yardage	Consecutive Seasons Leading League, Completion Percentage
2	4
Most Net Yards Gained, Passing, Season	Highest Completion Percentage, Season
4,349	65.8 (442 atts/291 comp)
4,136	64.0 (253 atts/162 comp)
3,926	64.0 (228 atts/146 comp)
Fewest Net Yards Gained, Passing, Season	Lowest Completion Percentage, Season
2161932	18.5 (92 atts/17 comp)
459	25.4 (138 atts/35 comp)
514	27.4 (175 atts/48 comp)
311	27.11 (17.5 acts) to comp/
Most Net Yards Gained, Passing, Game	DACCING TOUGHDOWNS
501 vs Yanks	PASSING - TOUCHDOWNS
482 vs Lions	Most Touchdown Passes, Season
454 vs 49ers	33
13 1	31
Fewest Yards Gained, Passing, Game	30 1991
-32 vs Steelers	30
-28 vs Steelers 12/07/58	Fewest Touchdowns Passes, Season
-13 vs Steelers	1
-13 vs steelets	1 1933
Most Yards Gained, Passing, Both Teams, Game	1
871 Redskins (403) vs Texans (468)	Most Touchdowns Passes, Game
	6vs Falcons
849	
821 Redskins (316) vs Giants (505)	6vs Cardinals
E (V 1 C : 1 D : D d E C /: 1050)	6vs Brooklyn
Fewest Yards Gained, Passing, Both Teams, Game (since 1950)	W off 11 P P d F
52	Most Touchdowns Passes, Both Teams, Game
95	11
100Redskins (23) vs Steelers (77)10/18/59	9
	9 Redskins (3) vs Rams (6)
PASSING - TIMES SACKED	
	PASSING - HAD INTERCEPTED
Seasons Leading League, Fewest Times Sacked (since 1982)	
11991	Most Passes Had Intercepted, Season
	351935
Most Times Sacked, Season	34
61	32
52	
52	Fewest Passes Had Intercepted, Season
	62008
Fewest Times Sacked, Season	82012
91991	9
11	
171971	

Most Posses Had Intercented Come	
Most Passes Had Intercepted, Game	Most Compositive Seasons Leading League (Avenues Detum)
8vs Bears	Most Consecutive Seasons Leading League (Average Return)
7vs Eagles	2
7vs Giants	No are a second
7vs Steelers	Most Punt Returns, Season
	61
Most Passes Had Intercepted, Both Teams, Game	571977
11	56
11Redskins (6) vs Pirates (5)	
11 Eagles (7) vs Redskins (4)	Fewest Punt Returns, Season
	15
PUNTING	22
	23
Seasons Leading League (Average Distance)	
6, most recently	Most Punt Returns, Game
,	11vs Buccaneers
Most Consecutive Seasons Leading League (Average Distance)	10vs Saints
4	
1, 10, 10, 10	Most Punt Returns, Both Teams, Game
Most Punts, Season	16Redskins (11) vs Buccaneers (5)
113	15
	13
112	
103	PUNT RETURNS - FAIR CATCHES
1031978	
	Fewest Fair Catches, Season
Fewest Punts, Season (since 1940)	21984
331945	2
45	4
48	4
Most Punts, Game	Most Fair Catches, Season
14vs Eagles11/05/39	282005
13vs Giants11/28/97	241994
12vs Eagles	231997
Fewest Punts, Game	Most Fair Catches, Game
0	5vs Steelers
	5vs Cardinals
Most Punts, Both Teams, Game	0 1111111111111111111111111111111111111
28	
20 10 dolario (11) vo Eugleo (11)	PUNT RETURNS - YARDS GAINED
Fewest Punts, Both Teams, Game	Most Yards, Punt Returns, Season
2	688
	675
2	
2	615
PUNTING - AVERAGE DISTANCE	Fewest Yards, Punt Returns, Season
	45
Highest Average Distance, Punting, Season (since 1939)	65
45.5	1191959
45.4	
45.31942	Most Yards, Punt Returns, Game
	155 vs Rams
Lowest Average Distance, Punting, Season (since 1939)	146vs Steelers
34.5	142vs Giants
37.3	10/11/0/
37.5	Fewest Yards, Punt Returns, Game
37.5	-28* vs Cowboys
	-28 vs Cowboys 12/11/86
PUNT RETURNS	
	-9vs Eagles
Seasons Leading League (Average Return)	

May I hand half C		Mark V. Jack Dataman Bash Transa Comm	
Most Yards, Punt Returns, Both Teams, Game	12/09/12	Most Kickoff Returns, Both Teams, Game	11/27/66
177 Redskins (0) vs Chiefs (177)		19* Redskins (7) vs Giants (12)	
1// Redskins (55) vs Packers (122)	09/24/50	1/ Redskins (9) vs Packers (8)	10/1//83
Fewest Yards, Punt Returns, Both Teams, Game (since 1941))	VIOU DETUDNIC WARDS	
-9Redskins (-9) vs Eagles (0)		KICK RETURNS - YARDS (JAINED
-8Redskins (-2) at Eagles (-6)		Most Yards, Kickoff Returns, Season	
-8Redskins (-8) vs Giants (0)		1,720	1962
ORedoknik (o) vo Glarito (o)		1,718	
DINE DETUDNE AVEDAGEN	ADDC	1,685	
PUNT RETURNS - AVERAGE Y	ARDS	1,000	
Highest Average, Punt Returns, Season (since 1941)		Fewest Yards, Kickoff Returns, Season (since 1941)	
15.0	1941	580	1941
14.1	1994	616	1943
13.3	1991	628	1945
T (A D (D (C (' 1041)		M (V 1 V 1 CD (C	
Lowest Average, Punt Returns, Season (since 1941)	1070	Most Yards, Kickoff Returns, Game 239vs Giants	11/25/62
1.7			
4.0		236 vs Browns	
4.3	1960	236vs Eagles	09/28/4/
		Mart Vanda Wiele C. D. tarren D. th. Trans. Carre	
PUNT RETURNS - TOUCHDO	WNS	Most Yards, Kickoff Returns, Both Teams, Game	00/00/45
		453 Redskins (236) vs Eagles (217)	
Most Touchdowns, Punt Returns, Season	1041	401 Redskins (193) vs Packers (208)	10/17/83
3	1941	WIGH DEFINAL AMEDICE	MADDO
Most Touchdowns, Punt Returns, Game		KICK RETURNS - AVERAGE	YARDS
1(Last: vs C	Colts, 10/22/06)	Highest Average, Kickoff Returns, Season (since 1941)	
•		28.2 (61 returns/1720 yds)	1962
Most Touchdowns, Punt Returns, Both Teams, Game		27.8 (23 returns/640 yds)	
2* Redskins (1) vs Eagles (1)	11/09/52	26.8 (64 returns/1718 yds)	
KICKOFF RETURNS		Lowest Average, Kickoff Returns, Season (since 1941)	
		18.0 (62 returns/1113 yds)	
Seasons Leading League (Average Return)		18.3 (74 returns/1355 yds)	
8*1942, 47, 62-6.	3, 73-74, 81, 95	18.4 (37 returns/682 yds)	1944
Most Consecutive Seasons Leading League (Average Return)	WICK DETUDNIC TOLICUD	OMNIC
2		KICK RETURNS - TOUCHD	JOWNS
		Most Touchdowns, Kickoff Returns, Game	
Most Kickoff Returns, Season		1Multiple times(Last: v	vs Lions, 10/31/10)
78	2003		
74	1988	Most Touchdowns, Kickoff Returns, Both Teams, Game	
73	2010	2 Redskins (1) vs Eagles (1)	09/28/47
73	2006	2Redskins (1) vs Eagles (1)	11/01/42
71	1994		
The state of the s		FUMBLES	
Fewest Kickoff Returns, Season	1042		
23		Fewest Fumbles, Season	1002
26		13	
29		14	
29	1941	15	1982
Most Kickoff Returns, Game		Most Fumbles, Season	
9vs Packers	10/17/83	36	1976
8 vs Chiefs		35	
8 vs Giants vs Giants		35	
8 vs Saints		33	1900
8 vs Saints		Most Fumbles, Game	
o və banıtə		8vs Raiders	10/20/90
		8 vs Pirates	
		7vs Chargers	
		/vs Chargers	09/09/01

	Fewest Turnovers, Season
Most Fumbles, Both Teams, Game	142012
13Redskins (4) vs Cardinals (9)10/25/	76 16
13 Redskins (6) vs Giants (7)	50 17
13 Redskins (8) vs Pirates (5)	37
	Most Turnovers, Game
FUMBLES LOST	10vs Giants
FUIVIDLES LOST	10vs Giants
Most Fumbles Lost, Season	9vs Bears
23	76
21	Fewest Turnovers, Game
	0(Last: vs Vikings, 11/7/13)
Fewest Fumbles Lost, Season	β·, · · · · ,
620	Most Turnovers, Both Teams, Game
6	· · · · · · · · · · · · · · · · · · ·
7	
,	Highest Turnover/Takeaway Ratio, Season
Most Fumbles Lost, Game	+43
5vs Falcons	
5vs Oilers	
5	30 T22
	Lowest Turnover/Takeaway Ratio, Season
FUMBLES RECOVERED	-24
Most Fumbles Recovered, Season, Own and Opponents'	-24
40 (own 18, opponents 22)	
35 (own 13, opponents 22)	/6
n .n 11 n . 10	PENALTIES
Fewest Fumbles Recovered, Season, Own and Opponents'	
12 (6 own, 6 opp)19	
	41954, 57-58, 85
Most Fumbles Recovered, Game, Own and Opponents'	
10* vs Cardinals (2 own, 8 opp)10/25/	Most Consecutive Seasons Leading League, Fewest Penalties
	2
Fewest Own Fumbles Recovered, Season	
2	Seasons Leading League, Most Penalties
	21945, 48
Most Own Fumbles Recovered, Season	
2619	Fewest Penalties, Season
	401958
Fewest Opponents' Fumbles Recovered, Season (since 1945)	21
520	08
	Most Penalties, Season
Most Opponents' Fumbles Recovered, Season	124
26	
20	116Three times(Last: 2012)
	(Edst. 2012)
FUMBLES - TOUCHDOWN	Forwart Donalties Come
	Fewest Penalties, Game
Most Touchdowns, Fumbles Recovered, Season, Own and Opponents'	0 many times
3Five times (Last: 201	
	Most Penalties, Game
Most Touchdowns, Fumbles Recovered, Game, Own and Opponents'	17
2 at Vikings	
2 vs Chargers	
	16vs Eagles11/02/47
TURNOVERS	16vs Yanks
IUNNOVENS	
Most Turnovers, Season	Fewest Penalties, Both Teams, Game
46	
46	
	0 (-)
	Most Penalties, Both Teams, Game
	32 Redskins (17) vs Giants (15)
	52

TEAM RECORDS/DEFENSIVE RECORDS

VADDO DENALIZED	Most Points Allowed, One Quarter
YARDS PENALIZED	31vs Broncos (4th)
Seasons Leading League, Fewest Yards Penalized	31vs Bears (2nd)09/29/85
91953-54, 56-58, 70, 85, 93, 97	28vs Eagles (1st)
	28vs Chiefs (2nd)
Most Consecutive Seasons Leading League, Fewest Yards Penalized	28vs Cardinals (2nd)10/22/50
3	Francis Translations Allered Conse
Fewest Yards Penalized, Season	Fewest Touchdowns Allowed, Season 10
	11
166	12
	121935
321	Francis Translations Allege 1 Comm
Mact Vanda Danalinad Casaan	Fewest Touchdowns Allowed, Game 0Multiple times(Last: vs Eagles, 11/18/18)
Most Yards Penalized, Season	UViulupie times(Last: vs Eagles, 11/18/18)
1,110	Mark Tarrah January Allianna I Carran
1,047	Most Touchdowns Allowed, Season 59
1,038	
n (v. i.n. it i.e.	57
Fewest Yards Penalized, Game	51
0	
W . W . I. D B L. C.	Fewest Touchdowns Allowed, Season
Most Yards Penalized, Game	9
178 vs Giants	10
160 vs Steelers	10
142 vs Giants	
Most Yards Penalized, Both Teams, Game	POINTS AFTER TOUCHDOWN
226 Redskins (142) vs Cardinals (124)	Fewest PATs Allowed, Season
220	12
	141982
	16
DEFENIOUE DECORDO	
DEFENSIVE RECORDS	Most PATs Allowed, Season
	592013
SCORING	541954
	491961
Most Seasons Leading League, Fewest Points Allowed	
2	Most PATs Allowed, Game
	8
Fewest Points Allowed, Season	
79	FIELD GOALS
94	
941934	Fewest Field Goals Allowed, Season
	1
Fewest Points Allowed, Game	2
0Multiple times(Last: vs Eagles, 09/30/91)	31948
	31946
Most Points Allowed, Season	
478	Most Field Goals Allowed, Season
432	342011
421	31(Last: 2009)
412	
Most Points Allowed Came	Most Field Goals Allowed, Game
Most Points Allowed, Game 73vs Bears	6vs Cowboys
	5
62vs Browns	
59vs Eagles	FIRST DOWNS
Most Points Allowed, One Half	Fewest First Downs Allowed, Season
45vs Eagles (1st)	79
17/13/10	1935

DEFENSIVE RECORDS

	Fewest Yards Allowed, Season
Most First Downs Allowed, Season	1,926
358	1,941
3402012	
Most First Daying Allayed Come	RUSHING
Most First Downs Allowed, Game	
34vs Patriots	Most Seasons Leading League, Fewest Yards Allowed
3311/0//34	41935-36, 41, 83
Fewest First Downs Allowed, Rushing, Season	Most Consecutive Seasons Leading League, Fewest Yards Allowed
47	2
52	2
	Fewest Yards Allowed, Rushing, Season
Most First Downs Allowed, Rushing, Season	848
149	946
1461996	
	Fewest Yards Allowed, Rushing, Game
Most First Downs Allowed, Rushing, Game	-29vs Rams10/11/42
25vs Eagles12/02/51	-12vs Eagles10/29/6
21vs Bills	
	Most Yards Allowed, Rushing, Season
Fewest First Downs Allowed, Passing, Season	2,5361978
34	2,524
391945	
	Most Yards Allowed, Rushing, Game
Most First Downs Allowed, Passing, Season	382vs Bears
2232012	376vs Eagles11/21/48
2072010	
	Fewest Rushing Attempts Allowed, Season
Most First Downs Allowed, Passing, Game	247
24vs Saints	329
24vs Eagles	
	Fewest Rushing Attempts Allowed, Game
Fewest First Downs Allowed, Penalty, Season	6vs Cardinals
3	9Two times(Last: vs Seahawks, 12/23/89
Most First Downs Allowed, Penalty, Season	Most Rushing Attempts Allowed, Season
36	625
32	585
321990	303
Most First Downs Allowed, Penalty, Game	Most Rushing Attempts Allowed, Game
7vs Cowboys	64Three times(Last: 12/02/51
7	(2404. 12/02/01
NET VADDO CAINED DUCHING AND DACCING	Fewest Touchdowns Allowed, Rushing, Season
NET YARDS GAINED RUSHING AND PASSING	3
Most Seasons Leading League, Fewest Yards Allowed	3
51935-37, 39, 46	
	Most Touchdowns Allowed, Rushing, Season
Most Consecutive Seasons Leading League, Fewest Yards Allowed	26
3*	24Two times(Last: 1998
Fewest Yards Allowed, Season	Most Touchdowns Allowed, Rushing, Game
1,9501943	5Four times(Last: vs Bills, 11/03/96
Fewest Yards Allowed, Game	PASSING
51vs Giants (-1 rush/52 pass)12/11/60	IASSINU
51vs Giants (1 rush/50 pass)09/27/42	Most Seasons Leading League, Fewest Yards Allowed
	7
Most Yards Allowed, Season	
6,228	Most Consecutive Seasons Leading League, Fewest Yards Allowed
	1

DEFENSIVE RECORDS

Fewest Yards Allowed, Passing, Season
682
928
Fewest Yards Allowed, Passing, Game
-12vs Cardinals
-3vs Giants
Most Yards Allowed, Passing, Season
4,511
4,1872010
Most Yards Allowed, Passing, Game
507vs Cardinals11/10/96
505vs Giants
Fewest Touchdowns Allowed, Passing, Season
4
5
1742
Most Touchdowns Allowed, Passing, Season
37
35
W. C. II. All I.D. C.
Most Touchdowns Allowed, Passing, Game
7vs Eagles
7vs Giants
Fewest Pass Attempts Allowed, Season
159
162
Fewest Pass Attempts Allowed, Game
1
8vs Cowboys
0
Most Pass Attempts Allowed, Season
-
636
6022007
Most Pass Attempts Allowed, Game
63vs Bears
62vs Cowboys
Fewest Pass Completions Allowed, Season
45
62
Fewest Pass Completions Allowed, Game
0vs Eagles
1
1(Last. vs Giaitts, 07/2//42)
Most Pass Completions Allowed Season
Most Pass Completions Allowed, Season
393
3672010
Most Pass Completions Allowed, Game
38vs Texans
37

SACKS
Most Sacks, Season
661984
55
Fewest Sacks, Season
18
19
Most Sacks, Game
10vs Buccaneers
9vs Cardinals
Most Opponents Yards Lost Attempting to Pass, Season
529
424
424
Most Omnomento Vando Loot Attanzation to Day
Most Opponents Yards Lost Attempting to Pass, Game 99vs Buccaneers10/09/77
81vs Browns
02 11111111111 10 220 120 120 1111111111
Fewest Opponents Yards Lost Attempting to Pass, Season
952006
110
INTERCEPTIONS DV
INTERCEPTIONS BY
Most Seasons Leading League, Interceptions
whost Season's Leading League, Interceptions
3
31964, 71, 83
3
3
3
3
3
3
3
3
3
3
3 1964, 71, 83 Most Passes Intercepted By, Season 1983 34 1966 33 1980 Most Passes Intercepted By, Game 11/03/35 6 vs Chargers 10/31/83 Fewest Passes Intercepted By, Season 2006 11 2009 11 1982
3
3
3
3
3
3
3
3
3
3
3

DEFENSIVE RECORDS

Most Yards Returning Interceptions, Both Teams, Game	Most Yards Allowed, Kickoff Returns, Season (since 1940)
206Redskins (23) vs Cardinals (183)11/08/42	1,772
	1,772199
Most Touchdowns, Returning Interceptions, Season	I All All I V: I C (-: 1040)
5	Lowest Average Allowed, Kickoff Returns, Season (since 1940)
4	16.8
17/3	10.0
Most Touchdowns, Returning Interceptions, Game	Highest Average Allowed, Kickoff Returns, Season
2vs Steelers	28.2195
2vs Cowboys	27.7199
2vs Yanks	
v .m. 11. D I v D.1m	Most Touchdowns Allowed, Kickoff Returns, Season
Most Touchdowns, Returning Interceptions, Both Teams, Game	2Three times(Last: 1998
3Redskins (0) vs Bears (3)12/08/40	
DITATE DESCRIPTION OF	FUMBLES
PUNT RETURNS	Most Opponents' Fumbles, Season
Fewest Opponents Punt Returns, Season	46
7*1962	42196
14	
	Fewest Opponents' Fumbles, Season
Most Opponents Punt Returns, Season	9
65	9
52	Most Owner outs' Furnished Come
Fewest Yards Allowed, Punt Returns, Season	Most Opponents' Fumbles, Game 9vs Cardinals
34	7
39	Most Opponents' Fumbles Recovered, Season
	27
Most Yards Allowed, Punt Returns, Season	
7272004	Most Opponents' Fumbles Recovered, Game
6552013	8vs Cardinals
I (A All I D (D) C	F 40 42F 11 P 16
Lowest Avg., Allowed, Punt Returns, Season	Fewest Opponents' Fumbles Recovered, Season 5
2.1	6. Four times (Last: 200
2.1	O
Highest Avg. Allowed, Punt Returns, Season	Most Touchdown Returns, Fumbles Recovered, Game
16.8	2Two times(Last: vs Vikings, 11/29/84
14.4	
	TURNOVERS
Most Touchdowns Allowed, Punt Returns, Season	
3	Fewest Opponents Turnovers, Season
3	12
2(Last: 2000)	18200
VICUATE DETLIDAG	Most Opponents Turnovers, Season
KICKOFF RETURNS	61
Fewest Opponents Kickoff Returns, Season (since 1940)	55196
261944	
28	Most Opponent Turnovers, Game
	10vs Cardinals (9 ints/1 fum)10/25/7
Most Opponents Kickoff Returns, Season (since 1940)	8vs Chargers (6 ints/2 fum)10/31/8
91	
77	
Format Vanda Allamad Videa C.D. town C	
Fewest Yards Allowed, Kickoff Returns, Season (since 1940)	

*Asterisks indicate NFL records	Most Po
SERVICE	105
	97.
Most Seasons 20	
16Monte Coleman	Most Po
	24.
16Sammy Baugh	24.
Most Games Played, Career	20.
295Darrell Green	
215Monte Coleman	Most C
205Art Monk	92
200	91.
Most Consecutive Games Played, Career	70.
196Len Hauss	
170Mark Moseley1974-86	
163Joe Theismann	Most Se
	1
Most Consecutive Games Started, Career	1
192Len Hauss	1
SCORING	1
	1 1
Most Seasons Leading League, Scoring	1
1Chip Lohmiller	
1Mark Moseley	Most S
1Sam Baker	5
1Andy Farkas	5
Most Seasons Leading Team (all consecutive)	5
12Mark Moseley	4
7Chip Lohmiller1988-94	4
5Curt Knight	4 4
	4
POINTS	4
Most Points, Career	- W (C
1,206 Mark Moseley	Most C
787Chip Lohmiller	5
540Charley Taylor	4 4
	4
Most Points, Season	4
161Mark Moseley	
149Chip Lohmiller	Most To
144John Riggins	90
Most Points, No Touchdowns, Season	85
161Mark Moseley	65
149Chip Lohmiller	
131Chip Lohmiller	Most To
A	24 21
Most Seasons, 100 or More Points	18
4Chip Lohmiller	10
3Mark Moseley	Most To
2Graham Gano	13
2Shaun Suisham	10
2Brett Conway	8
2	8

Mo	st Points, Rookie Season	
	118Scott Blanton	1996
	105Charlie Gogolak	
	97Chip Lohmiller	1988
	77 S.MP 20	
Mo	ost Points, Game	
	24Larry Brown vs Eagles (4 TDs)	12/16/73
	24Dick James vs Cowboys (4 TDs)	
	20Andy Farkas vs Rams (3 TDs, 2 I	
		11110)
Mo	ost Consecutive Games Scoring	
	92Chip Lohmiller	1988-93
	91Mark Moseley	
	70Mark Moseley	
	,	
	TOUCHDOV	VNIC
	TOUCHDOV	VIND
Mo	st Seasons Leading League, Touchdowns	
	1Stephen Davis	1999
	1Terry Allen	1996
	1George Rogers	1986
	1John Riggins	1983
	1Larry Brown	1973
	1Richard Todd	1940
	1Cliff Battles	1937
Mo	ost Seasons Leading Team	
	5Clinton Portis	2004-08
	5John Riggins	1979, 1981, 83-85
	5Hugh Taylor	1949-50, 52-54
	4Stephen Davis	1999-2002
	4Gary Clark	1986-87, 89-90
	4Larry Brown	1971-74
	4Charley Taylor	1964-67
	4Bobby Mitchell	1962-65
	4Andy Farkas	1938-39, 1942-43
Mo	ost Consecutive Seasons Leading Team	
	5Clinton Portis	
	4Stephen Davis	
	4Larry Brown	
	4Charley Taylor	
	4Bobby Mitchell	1962-65
	· · · · · · · · · · · · · · · · · · ·	
Mo	ost Touchdowns, Career	1064.55
	90Charley Taylor	
	85John Riggins	
	65Art Monk	1980-93
Ma	ot Touch dovers Cosses	
IVIO	ost Touchdowns, Season	1082
	24John Riggins	
	21Terry Allen	
	18George Rogers	1986
Mα	ost Touchdowns, Rookie, Season	
	13Alfred Morris	2012
	10Charley Taylor	
	8Skip Hicks	
	8Charlie Brown	
	C	1702

Most Touchdowns, Game	Most Two-Point Conversions, Career
4Larry Brown vs Eagles12/16/73	3Chris Cooley
4Dick James vs Cowboys12/17/61	2Darnerien McCants
3, Multiple times (Last: Darrel Young vs Chargers, 11/3/13)	2Stephen Davis
Most Consecutive Games Scoring Touchdowns	Most Two-Point Conversions, Season
13George Rogers	2Darnierian McCants
13John Riggins	Zamini Surinci diri Me Guitto
131702-03	Most Two-Point Conversions, Game
POINTS AFTER TOUCHDOWN	1Multiple times(Last: Robert Griffin III vs Eagles, 11/17/13
Most Seasons Leading League, PATs	
1Chip Lohmiller1991	FIELD GOALS
1Mark Moseley	Most Seasons Leading League
1Riley Smith	4Mark Moseley
1Rifey Silliui	41970-77, 79, 6
Most (Kicking) PATs Attempted, Career	Most Consecutive Seasons Leading League
442 Mark Moseley	2
267Chip Lohmiller1988-94	2Mark Moseley1976-7
176Curt Knight1969-73	
	Most Seasons Leading Team (all consecutive)
Most (Kicking) PATs Attempted, Season	12Mark Moseley
63Mark Moseley1983	7
56Chip Lohmiller1991	5Curt Knight1969-7
51Mark Moseley1984	
	Most Field Goals Attempted, Career
Most (Kicking) PATs Attempted, Game	397Mark Moseley1974-8
10*Charlie Gogolak vs Giants11/27/66	245Chip Lohmiller
	175Curt Knight1969-7
Most (One-Point) PATs, Career	
417Mark Moseley1974-86	Most Field Goals Attempted, Season
262Chip Lohmiller1988-94	49*Curt Knight197
172Curt Knight1969-73	47Mark Moseley198
	43Chip Lohmiller199
Most (One-Point) PATs, Season	
62Mark Moseley1983	Most Field Goals Attempted, Game
56Chip Lohmiller1991	7Curt Knight vs Oilers10/10/7
49Brett Conway1999	6Graham Gano vs Titans11/21/1
	6Brett Conway vs Giants11/21/9
Most (One-Point) PATs, Game	6Chip Lohmiller vs Eagles
9*Charlie Gogolak vs Giants11/27/66	6
8Chip Lohmiller vs Falcons11/10/91	6
8Dick Poillon vs Yanks10/31/48	6Curt Knight vs Bears11/14/7
Most Consequeive (Vieling) DATe	Most Field Coals Course
Most Consecutive (Kicking) PATs	Most Field Goals, Career
213Chip Lohmiller	263Mark Moseley
TY 1 (/Y/ 1:) DATED (C (: 200 DATE)	175Chip Lohmiller
Highest (Kicking) PAT Percentage, Career (min. 200 PATs)	101Curt Knight1969-7
98.1Chip Lohmiller (262-267)	
94.6 Mark Moseley (417-441)	Most Field Goals, Season
	33Mark Moseley
Most (Kicking) PATs, No Misses, Season	31Graham Gano
56Chip Lohmiller1991	31Chip Lohmiller
41Chip Lohmiller1990	30Chip Lohmiller
41Chip Lohmiller	30Chip Lohmiller
Most (Kicking) PATs, No Misses, Game	Most Field Goals, Rookie, Season
8Chip Lohmiller vs Falcons11/10/91	26Scott Blanton
7Nick Novak vs 49ers	22Charlie Gogolak
7Mark Moseley vs Giants	19Chip Lohmiller
/	171980

Most Field Goals, Game	CAECTICS
5Shaun Suisham vs Jets11/04/07	SAFETIES
5	Most Safeties, Career
5Chip Lohmiller vs Eagles12/22/91	1(Last: Kedric Golston)
5Chip Lohmiller vs Bills12/30/90	
5Mark Moseley vs Saints10/26/80	Most Safeties, Season
5Curt Knight vs Colts11/18/73	1Multiple players(Last: Kedric Golston, 2007)
5Curt Knight vs Bears11/14/71	
5	Most Safeties, Game
0	1Multiple players (Last: Kedric Golston vs Vikings, 12/23/07)
Most Field Goals, One Quarter	
4*11/15/70	DICIUNG ATTRADTO
1 minimi out things to Grand (200) miniminimining 17, 20,70	RUSHING - ATTEMPTS
Most Consecutive Games Scoring Field Goals	Most Seasons Leading Team, Attempts
28Chip Lohmiller	6Larry Brown
15Mark Moseley	5
	5John Riggins
Most Consecutive Field Goals	00
23Mark Moseley1981-82	Most Consecutive Seasons Leading Team, Attempts
17Kai Forbath2012	6Larry Brown1969-74
14Graham Gano2011	4Stephen Davis1999-2002
14Chip Lohmiller	4Dan Bosseler
Most Consecutive Field Goals Made to Start a Career	Most Attempts, Career
17*Kai Forbath2012	1,988 John Riggins
	1,667 Clinton Portis
Longest Field Goal	1,530 Larry Brown
59Graham Gano vs. 49ers	
57Steve Cox vs Seahawks	Most Attempts, Season
56Chip Lohmiller vs Colts12/22/90	375John Riggins1983
•	356Stephen Davis2001
Highest Field Goal Percentage, Career (min. 100 FGA)	352Clinton Portis2005
80.2Shaun Suisham (81/101)2006-09	
71.4Chip Lohmiller (175/245)	Most Attempts, Rookie, Season
66.2Mark Moseley (263/397)1974-86	335Alfred Morris2012
	235Mike Thomas
Highest Field Goal Percentage, Season (min. 20 FGA)	233Reggie Brooks1993
95.2Mark Moseley (20/21)	
85.7Shaun Suisham (18/21)	Most Attempts, Game
82.9Shaun Suisham (29/35)2007	45*Jamie Morris vs Bengals12/17/88
	39Earnest Byner vs Patriots12/15/90
Most Field Goals, No Misses, Game	38Stephen Davis vs Cardinals01/06/02
5Shaun Suisham vs Jets11/04/07	38Jamie Morris vs Eagles11/12/89
5	
5Chip Lohmiller vs Bills12/30/90	RUSHING - YARDS GAINED
-	RUSHING - TARDS GAINED
Most Field Goals, 50 or More Yards, Career	Most Seasons Leading League, Yards Gained, Rushing
12Mark Moseley1974-86	11970
9	1
5Brett Conway1998-2002	1Jim Musick1933
	1Cliff Battles
Most Field Goals, 50 or More Yards, Season	
4Graham Gano2011	Most Yards Gained, Rushing, Career
4Mark Moseley1977	7,472John Riggins1976-79, 1981-85
3Brett Conway1999	6,824Clinton Portis
3Chip Lohmiller1990	5,875 Larry Brown
	5,790Stephen Davis
Most Field Goals, 50 or More Yards, Game	
2Four times (Last: Brett Conway, vs Bears, 10/31/99)	

Most Seasons, 1,000 or More Yards Rushing	Longest Run From Scrimmage
42004-05, 2007-08	88Billy Wells vs Cardinals
4John Riggins	85Reggie Brooks vs Eagles
31999-2001	80Rob Goode vs Packers
J	00
Most Consecutive Seasons, 1,000 or More Yards Rushing	RUSHING - AVERAGE GAIN
3Stephen Davis	
2Alfred Morris	Highest Average Gain, Rushing, Career (min. 750 att.)
2Clinton Portis	4.2Stephen Davis (1,383 for 5,790)1996-2002
2Clinton Portis	4.2Cliff Battles (839-3,511)1932-37
2Terry Allen1995-96	4.1Clinton Portis (1,667-6,824)2004-10
2Earnest Byner1990-91	4.1Ladell Betts (776-3,176)2002-09
2George Rogers1985-86	
2John Riggins1983-84	Highest Average Gain, Rushing, Season (min. 100 att.)
2John Riggins1978-79	6.79Robert Griffin III (120-815)2012
	5.42 Frank Atkins (147-797)
Most Yards Gained, Rushing, Season	5.41Don Bosseler (119-644)
1,613 Alfred Morris	
1,516 Clinton Portis	Highest Average Gain, Rushing, Game (min 10 att.)
1,487Clinton Portis	11.9Stephen Davis (12-143) vs Bears10/31/99
2)10/	10.6Robert Griffin III (13-138) vs Vikings
Most Yards Gained, Rushing, Rookie, Season	10.5Johnny Olszewski (18-190) vs Browns
1,613Alfred Morris	10.3Jollilly Olszewski (10-170) vs blowiis
1,063Reggie Brooks	BUGUNIC FOLICUB OUNIC
919Mike Thomas	RUSHING - TOUCHDOWNS
717	Most Seasons Leading League, Touchdowns, Rushing
Most Yards Gained, Rushing, Game	1Stephen Davis
221Gerald Riggs vs Eagles	1Terry Allen
215Cliff Battles vs NYG	1George Rogers
206George Rogers vs Cardinals	1John Riggins
204Timmy Smith vs Broncos	1Rob Goode
204 Thinny Shirti vs Dioneos	1Andy Farkas
Most Games, 200 or More Yards Rushing, Career (Regular Season)	1
1	TCilli Datties
1Gerald Riggs	Most Seasons Leading Team, Touchdowns, Rushing
1George Rogers	7John Riggins
11932-3/	
Most Comes 200 on More Vanda Bushing Coscon	4Stephen Davis
Most Games, 200 or More Yards Rushing, Season	4Larry Brown
1 Alfred Morris 2012	Most Compositive Consens I anding Toom. Tough downs. Dushing
1Gerald Riggs	Most Consecutive Seasons Leading Team, Touchdowns, Rushing
1George Rogers	5
1	5John Riggins
W (C 100 W V 1 D 1; C (D 1 C)	4Stephen Davis
Most Games, 100 or More Yards Rushing, Career (Regular Season)	41970-73
26Clinton Portis	W (T 11 P 11 C
19John Riggins	Most Touchdowns, Rushing, Career
19Larry Brown	79John Riggins
18Stephen Davis	46Clinton Portis
	45Stephen Davis
Most Games, 100 or More Yards Rushing, Season	371995-98
9	351970-73
7Alfred Morris2012	
7Rob Goode1951	Most Touchdowns, Rushing, Season
	24John Riggins
Most Consecutive Games, 100 or More Yards Rushing	21Terry Allen
5Clinton Portis	18George Rogers
5Ladell Betts2006	
5Clinton Portis	Most Touchdowns, Rushing, Rookie, Season
5Rob Goode1951	13Alfred Morris
	8Skip Hicks
	7Don Bosseler

Most Touchdowns, Rushing, Game		Highest Passer Rating, Rookie, Season (min. 150 at	
3Darrel Young vs Chargers		102.4*Robert Griffin III	
3Roy Helu, Jr. vs Bears		76.5Jason Campbell	
3Alfred Morris vs Cowboys		71.8 Patrick Ramsey	200
3Clinton Portis vs 49ers			
3Stephen Davis vs Rams		PASSING - ATTEM	PTS
3Stephen Davis vs Jets			
3Stephen Davis vs Giants		Most Seasons Leading League, Attempts, Passing	100= 10 1= 1
3Skip Hicks vs Eagles		4Sammy Baugh	
3Terry Allen vs Colts		3Sonny Jurgensen	1966-67, 6
3Terry Allen vs Giants		Mark Commentions Comment and Street Comment	A. D
3Gerald Riggs vs Bengals		Most Consecutive Seasons Leading League, Attemp	-
Earnest Byner vs Dolphins John Riggins vs Lions		2Sonny Jurgensen	
3Otis Wonsley vs Lions		ZSammy Baugh	194/-4
3John Riggins vs Rams		Most Passes Attempted, Career	
3Reggie Evans vs Lions		3,602Joe Theismann	1974-8
3John Riggins vs Cardinals		3,155Sonny Jurgensen	
3Ray McDonald vs Saints		2,995Sammy Baugh	
3Dick James vs Cowboys		2,555ouimii) Buugii	
3Don Bosseler vs Eagles		Most Passes Attempted, Season	
3Andy Farkas vs Bears		541Jay Schroeder	198
3Andy Farkas vs Dodgers		519Brad Johnson	
3Andy Farkas vs Rams		509Trent Green	
3Cliff Battles vs Giants			
		Most Passes Attempted, Rookie, Season	
Most Consecutive Games Rushing for Touchdowns		393Robert Griffin III	201
13George Rogers	1985-86	375Norm Snead	196
13John Riggins	1982-83	265Heath Shuler	199
10Terry Allen	1995-96	Most Passas Attempted Come	
DISSING DISSER DI	TIN 10	Most Passes Attempted, Game 58Jay Schroeder vs 49ers	12/01/8
PASSING - PASSER RA	TING	54 Jason Campbell vs Cowboys	
Most Seasons Leading League, Passer Rating		54Trent Green vs Cardinals	
6*Sammy Baugh1	937, 40, 43, 45, 47, 49	54Mark Rypien vs Cowboys	
2Sonny Jurgensen		71	
77 0		DASSING - COMDIE	FIONS
Most Seasons Leading Team, Passer Rating		PASSING - COMPLET	HUNS
14Sammy Baugh	1937-43, 1945-51	Most Seasons Leading League, Completions	
8Joe Theismann		5Sammy Baugh	1937, 43, 45, 47-4
8Sonny Jurgensen		4Sonny Jurgensen	
Most Consecutive Seasons Leading Team, Passer Rati	ng	Most Consecutive Seasons Leading League, Comple	etions
8Joe Theismann		2Sonny Jurgensen	
7Sonny Jurgensen		2Sammy Baugh	1947-4
7Sammy Baugh			
7Sammy Baugh	1937-43	Most Seasons Leading Team, Completions	
		13Sammy Baugh	
Highest Passer Rating, Career (min. 1500 att.)		8Joe Theismann	
85.0Sonny Jurgensen		7Billy Kilmer	
82.3Jason Campbell		7Sonny Jurgensen	1964-7
80.2Mark Rypien			
77.4Joe Theismann	1974-85	Most Consecutive Seasons Leading Team, Complete	
Habard Darram Dading Co. (1 170 m)		8Joe Theismann	
Highest Passer Rating, Season (min. 150 att.)	10/5	7Billy Kilmer	
109.9Sammy Baugh		7Sonny Jurgensen	
102.4Robert Griffin III		7Sammy Baugh	1945-5
97.9Mark Rypien	1991	Mart Paris Completed C	
		Most Passes Completed, Career	1074.0
		2,044 Joe Theismann	
		1,831Sonny Jurgensen	1964-/

Most Passes Completed, Season	1
327Jason Campbell	Most Yards Gained, Passing, Career
316Brad Johnson1999	25,206 Joe Theismann
315Jason Campbell	22,585Sonny Jurgensen
, 1	21,886Sammy Baugh1937-5
Most Passes Completed, Rookie, Season	
258Robert Griffin III2012	Most Seasons, 3,000 or More Yards Passing
172Norm Snead1961	3Mark Rypien
120Heath Shuler1994	3Joe Theismann
	3
Most Passes Completed, Game	
33Jason Campbell vs Cowboys11/18/07	Most Yards Gained, Passing, Season
32Robert Griffin III vs Lions	4,109 Jay Schroeder
32Brad Johnson vs 49ers12/26/99	4,005 Brad Johnson
32John Friesz vs Giants09/18/94	3,768Mark Rypien198
32Sonny Jurgensen vs Browns11/26/67	
	Most Yards Gained, Passing, Rookie, Season
Most Consecutive Passes Completed	3,200Robert Griffin III201
22Mark Brunell vs Texans09/24/06	2,337Norm Snead196
	1,658 Heath Shuler
PASSING - COMPLETION PCT.	
rassing - confletion fci.	Most Yards Gained, Passing, Game
Most Seasons Leading League	471Brad Johnson vs 49ers12/26/9
7	446Sammy Baugh vs Yanks
, 0	442Mark Rypien vs Falcons11/10/9
Most Consecutive Seasons Leading League	,
3Sammy Baugh1947-49	Most Games, 400 or More Passing Yards, Career
, 0	2Mark Rypien1988-9
Highest Completion Percentage, Career (min. 1,500 att.)	2Sonny Jurgensen
61.2Jason Campbell2005-09	
58.2Sonny Jurgensen1964-74	Most Games, 400 or More Passing Yards, Season
56.7Joe Theismann	1Multiple times(Last: Donovan McNabb, 2010
56.5Sammy Baugh1937-52	
, 0	Most Games, 300 or More Yards Passing, Career
Highest Completion Percentage, Season (min. 150 att.)	15Sonny Jurgensen1964-7
70.33Sammy Baugh (128-182)1945	14Joe Theismann
65.65Robert Griffin III (258-393)	10Mark Rypien
64.49Jason Campbell (327-507)2009	
•	Most Games, 300 or More Yards Passing, Season
Highest Completion Percentage, Rookie, Season	5Mark Rypien198
65.7Robert Griffin III2012	5Jay Schroeder198
53.1Jason Campbell	5Sonny Jurgensen
51.5Patrick Ramsey	
·	Most Consecutive Games, 300 or More Yards Passing, Season
Highest Completion Percentage, Game (min. 20 att.)	3Robert Griffin III201
88.9 Mark Brunell vs Texans (24-27)	3Sonny Jurgensen196
DACCING - VADDS CAINED	Longest Pass Completion (all TDs)
PASSING - YARDS GAINED	99*Sonny Jurgensen (to Allen) vs Bears09/15/6
Most Seasons Leading League, Yards Gained, Passing, Passing	99*George Izo (to Mitchell) vs Browns09/15/6
4Sammy Baugh	99*Frank Filchock (to Farkas) vs Steelers10/15/3
3	
,	DACCING AVEDAGE CAIN
Most Consecutive Seasons Leading League, Yards Gained, Passing, Passing	PASSING - AVERAGE GAIN
2Sonny Jurgensen1966-67	Most Seasons Leading League, Average Gain, Passing
2Sammy Baugh	3Sammy Baugh
, ,	, ,
Most Seasons Leading Team, Yards Gained, Passing, Passing	Highest Average Gain, Career (1,500 att.)
13Sammy Baugh1937-38, 40-43, 45-51	7.31Sammy Baugh
8Joe Theismann	7.22Mark Rypien
7Billy Kilmer1971-77	7.16Sonny Jurgensen
7 Sonny Jurgensen 1964-70	, , , , , , , , , , , , , , , , ,

Highest Average Gain, Season (150 att.)	PASSING - HAD INTERCEPTED
9.17Sammy Baugh1945	
9.03Eddie LeBaron	Most Consecutive Passes Attempted, No Interceptions
8.47Mark Rypien1991	271Jason Campbell2007-08
	162Joe Theismann
Highest Average Gain, Rookie, Season	146Brad Johnson1999
8.14Robert Griffin III	
7.22Al Dorow1954	Most Passes Had Intercepted, Career
	203Sammy Baugh
Highest Average Gain, Game (20 att.)	138Joe Theismann
18.58*Sammy Baugh vs Yanks (24 att-446 yds)10/31/48	116Sonny Jurgensen1964-74
	Mark Danner IV. 1 Latermark 1 Comme
PASSING - TOUCHDOWNS	Most Passes Had Intercepted, Season
	27Norm Snead
Most Seasons Leading League, Touchdowns, Passing	23Sammy Baugh
2Sammy Baugh	22Jay Schroeder
2Frank Filchock	22Norm Snead
	22Norm Snead
Most Seasons Leading Team	
13Sammy Baugh	Most Passes Had Intercepted, Game
8Joe Theismann	6Jay Schroeder vs Giants
8Sonny Jurgensen1964-70, 74	6Sammy Baugh vs Giants11/11/51
Most Consecutive Seasons Leading Team	Most Attempts, No Interceptions, Game
8	50Doug Williams vs Giants
7Sonny Jurgensen	John Doug Williams vs Glants
7Sammy Baugh	Most Seasons Leading League, Lowest Percentage,
/aiiiiiy Daugii	Passes Had Intercepted
Most Touchdown Passes, Career	5*
187Sammy Baugh	5
179Sonny Jurgensen	Lowest Percentage, Passes Had Intercepted, Career (min. 1,000 att.)
160Joe Theismann	2.3Jason Campbell
100	3.4Mark Rypien
Most Touchdown Passes, Season	3.6Jay Schroeder
31Sonny Jurgensen	3.8Joe Theismann
29Joe Theismann	3.6
28Mark Rypien	Lawart Darcontage Darcon Had Intercented Season (min 150 ett.)
**	Lowest Percentage, Passes Had Intercepted, Season (min. 150 att.)
28Sonny Jurgensen1966	1.19Jason Campbell (6-506)
M-4 T 1 1 D1: C	1.27Robert Griffin III (5-393)
Most Touchdown Passes, Rookie, Season	1.54Mark Brunell (4-250)
20Robert Griffin III	I ADA OCD HAIL A LD 11 C
14Eddie LeBaron	Lowest Pct. Of Passes Had Intercepted, Rookie, Season
11Norm Snead1961	1.3Robert Griffin III
	3.5Patrick Ramsey2002
Most Touchdown Passes, Game	4.2Sammy Baugh
6Mark Rypien vs Falcons11/10/91	
6Sammy Baugh vs Cardinals11/23/47	PASSING - TIMES SACKED
6Sammy Baugh vs Dodgers10/31/43	
	Most Times Sacked, Career
Most Games, Four or More Touchdown Passes, Career	340Joe Theismann
9Sonny Jurgensen	160Sonny Jurgensen
5Mark Rypien	117Billy Kilmer1971-78
Most Cames Four or More Touchdown Decese Cases	Most Times Secked Seesen
Most Games, Four or More Touchdown Passes, Season	Most Times Sacked, Season
2 Conny Jurganean 1074 77	40 Trant Croon
3Sonny Jurgensen	49Trent Green
	48Joe Theismann
Most Consecutive Games, Touchdown Passes	
Most Consecutive Games, Touchdown Passes 23	48Joe Theismann
Most Consecutive Games, Touchdown Passes	48Joe Theismann
Most Consecutive Games, Touchdown Passes 23	48Joe Theismann

PASS RECEPTIONS	Most Consecutive Seasons Leading Team, Yards Gained, Receiving
	6Santana Moss
Most Seasons Leading League, Receptions	6Hugh Taylor1949-5-
2	4Gary Clark1989-9
	4
Most Seasons Leading Team, Receptions	4Bobby Mitchell
8	
6Santana Moss	Most Yards Gained, Pass Receiving, Career
6	12,026 Art Monk
6Hugh Taylor1949-54	9,110 Charley Taylor
	8,742 Gary Clark
Most Consecutive Seasons Leading Team, Receptions	Was a second with the property of the property
6Santana Moss	Most Seasons, 1,000 or More Yards, Pass Receiving
6Hugh Taylor	5
4	5
4	3Santana Moss
4Bobby Mitchell	3Henry Ellard
Most Pass Receptions, Career	Most Yards Gained, Pass Receiving, Season
888Art Monk1980-93	1,483Santana Moss
649Charley Taylor1964-77	1,436Bobby Mitchell
571Santana Moss	1,397 Henry Ellard
Most Seasons, 50 or More Pass Receptions	Most Yards Gained, Pass Receiving, Rookie, Season
9	926Gary Clark
7	814Charley Taylor
6Santana Moss	797Art Monk
6Bobby Mitchell	, , , , , , , , , , , , , , , , , , , ,
5 Table 1 Tabl	Most Yards Gained, Pass Receiving, Game
Most Pass Receptions, Season	255Anthony Allen vs Cardinals (7 rec)
113Pierre Garçon2013	241Gary Clark vs Giants (11)
106Art Monk	230 Art Monk vs Bengals (13)
93Santana Moss	<i>g</i> (, ,
	Most Games, 100 or More Yards Pass Receiving, Career
Most Pass Receptions, Rookie, Season	36Art Monk
72Gary Clark1985	28Gary Clark1985-9
58Art Monk	23
53	23Bobby Mitchell
	,
Most Pass Receptions, Game	Most Games, 100 or More Yards Pass Receiving, Season
14Roy Helu, Jr. vs 49ers (105 yds)	7Bobby Mitchell
13Art Monk vs Lions (168 yds)	6Art Monk
13Kelvin Bryant vs Giants (130 yds)	6Art Monk
13Art Monk vs Bengals (230 yds)12/15/85	6Bobby Mitchell
Most Consecutive Games, Pass Receptions	Most Consecutive Games, 100 or More Yards Pass Receiving
164Art Monk1983-93	3Art Monk (weeks 9-11)
	3Art Monk (weeks 13-15)
RECEIVING - YARDS GAINED	Longest Pass Reception (all TDs)
Most Seasons Leading League, Yards Gained, Receiving	99*Gerry Allen (from Jurgensen) vs Bears09/15/66
2Bobby Mitchell	99*Bobby Mitchell (from Izo) vs Browns
	99*Andy Farkas (from Filchock) vs Steelers10/15/39
Most Consecutive Seasons Leading League, Yards Gained, Receiving	
2Bobby Mitchell	RECEIVING - AVERAGE GAIN
Most Seasons Leading Team Varde Cained Dessiving	
Most Seasons Leading Team, Yards Gained, Receiving 8	Highest Average Gain, Career (min. 200 rec.) 19.24Hugh Taylor
6Santana Moss	19.24 Hugh Taylor
6	16.52Bobby Mitchell
	10.521902-00
6Hugh Taylor1949-54	

Highest Average Gain, Season (min. 24 rec.)		Most Consecutive Games, Receiving Touchdown	
23.44 Hugh Taylor	1952	62007-08 (includes play	voffs)
21.56 Charlie Brown		6Bobby Mitchell	
21.36 Hugh Taylor		5Charlie Brown	
Highest Average Gain, Game (min. 3 rec.)		YARDS FROM SCRIMMAGE	
50.75 Gary Clark vs Falcons (4/208)			
49.33 Charley Taylor vs Rams (3/148)		Most Scrimmage Yards, Career	
48.33 Andy Farkas vs Cardinals (3/145)	11/19/39	12,358 Art Monk	
		10,628 Charley Taylor	
RECEIVING - TOUCHDOW	NS	8,796Gary Clark198	35-92
	110	W 10	
Most Seasons Leading Team		Most Scrimmage Yards, Season	• • • •
7Gary Clark19		1,732Clinton Portis	
7Hugh Taylor	1947, 49-54	1,705 Clinton Portis	
5Santana Moss		1,690 Alfred Morris	.2012
5Charley Taylor	1969, 71-74		
		Most Scrimmage Yards, Rookie, Season	
Most Consecutive Seasons Leading Team		1,690 Alfred Morris	
6Hugh Taylor		1,569Charley Taylor	
4Gary Clark		1,402Mike Thomas	.1975
4Charley Taylor			
4Bobby Mitchell	1962-65	Most Scrimmage Yards, Game	
		255Larry Brown vs Eagles	16/73
Most Touchdowns, Career			
79Charley Taylor		INTERCEPTIONS BY	
65Art Monk			
60Jerry Smith	1965-77	Most Seasons Leading League, Interceptions By	
		1Barry Wilburn	
Most Touchdowns, Season		1Mark Murphy	
12Ricky Sanders		1Paul Krause	
12Jerry Smith		1Dan Sandifer	
12Charley Taylor		1Sammy Baugh	.1943
12Hugh Taylor	1952		
		Most Seasons Leading Team, Interceptions By	
Most Touchdowns, Rookie, Season	4000	4Sammy Baugh	11-43
8Charlie Brown		3Multiple players(Last: DeAngelo Hall, 2009	9-11)
6Chris Cooley			
6Hugh Taylor	1947	Most Consecutive Seasons Leading Team, Interceptions By	
		3DeAngelo Hall	
Most Touchdowns, Game	10/01/06	3Fred Smoot	
3Santana Moss vs Jaguars		3Norb Hecker	
3Santana Moss vs Giants		3Sammy Baugh	11-43
3Chris Cooley vs Cowboys		N 40 Y 11 T	
3Albert Connell vs Jaguars		Most Seasons Leading Team	
3Michael Westbrook vs Cardinals		4DeAngelo Hall	
3Gary Clark vs Falcons		3Fred Smoot	
3Anthony Allen vs Cardinals		3Darrell Green	
3Art Monk vs Colts		3Tom Carter	
3Alvin Garrett vs Lions		3Vernon Dean	
3Jean Fugett vs 49ers		3Ken Houston	
3Larry Brown vs Eagles		3Brig Owens	
3Jerry Smith vs Cowboys		3Paul Krause	
3Pat Richter vs Bears		3Norb Hecker	
3Jerry Smith vs Rams		3Sammy Baugh	13, 45
3Hugh Taylor vs Cardinals		W 10 11 10 11 11 11 11 11 11 11 11 11 11	
3Hugh Taylor vs Giants		Most Consecutive Seasons Leading Team	
3Hugh Taylor vs Cardinals		3DeAngelo Hall	
3Hugh Taylor vs Colts		3Fred Smoot	
3Hal Crisler vs Bulldogs		3Norb Hecker	>5-57
3Hugh Taylor vs Eagles	09/28/47		

Most Interceptions By, Career	3Mike Bass	1969-7
54		
36Brig Owens	Most Touchdowns, Season	
31Sammy Baugh	2DeAngelo Hall	201
01	2Andre Collins	
Most Interceptions By, Season	2Vernon Dean	
13Dan Sandifer	2Dale Hackbart	
12Paul Krause	2Dan Sandifer	
11Sammy Baugh	2Pug Rentner	
11	Zug icitilei	173
Most Interceptions By, Rookie, Season	Most Touchdowns, Rookie, Season	
13Dan Sandifer1948	2Dan Sandifer	194
12Paul Krause		
7Brig Owens1966	Most Touchdowns, Game	
7Jim Kerr1961	2*Dan Sandifer vs Yanks	10/31/4
Most Interceptions By, Game	PUNTING	
4*DeAngelo Hall vs. Bears		
4*Dan Sandifer vs Yanks	Most Punts, Career	40.00
4*Sammy Baugh vs Lions11/14/43	896Mike Bragg	
V . C	388Matt Turk	
Most Consecutive Games, Passes Intercepted By	338Pat Richter	
7Paul Krause	338Sammy Baugh	1937-5
6Barry Wilburn		
6Lemar Parrish	Most Punts, Season	
	103Tom Tupa	
INTERCEPTIONS - YARDS GAINED	103Mike Bragg	
	93Matt Turk	199
Most Yards Gained, Career		
686Brig Owens	Most Punts, Rookie, Season	
631Darrell Green	76Mike Bragg	
491Sammy Baugh1937-52	74Matt Turk	
	54Doug Elmore	196
Most Yards Gained, Season		
258Dan Sandifer	Most Punts, Game	
168George Cheverko1948	14Sammy Baugh vs Eagles	11/05/3
165Brig Owens		
	Longest Punt	
Most Yards Gained, Rookie, Season	85Sammy Baugh vs Eagles	
258Dan Sandifer	81Sammy Baugh vs Lions	11/14/4
165Brig Owens	77Steve Cox vs Bills	11/01/8
140Paul Krause1964		
	PUNTING - AVERAGE YARI	DAGE
Most Yards Gained, Game		5110 2
110Jim Steffen vs Cowboys	Highest Average, Punting, Career (min. 250 punts)	
103Brad Edwards vs Cardinals	45.10 Sammy Baugh	
100Barry Wilburn vs Vikings12/26/87	43.77 Matt Turk	
(411)	41.96Pat Richter	1963-7
Longest Return (All TDs)		
100Barry Wilburn vs Vikings	Highest Average, Punting, Season (min. 30 punts)	
93Dick Poillon vs Eagles	51.40*Sammy Baugh	
92DeAngelo Hall vs. Bears10/24/10	48.73Sammy Baugh	
92Andre Collins vs Buccaneers	48.24 Sammy Baugh	194
DEED CEDITION C. TOHICHE ON TO	Highest Avg., Punting, Rookie, Season	
INTERCEPTIONS - TOUCHDOWNS	43.26Mike Bragg	196
Most Touchdowns, Career	42.43Matt Turk	
6	42.16Eddie LeBaron	
3DeAngelo Hall		
3Monte Coleman	Highest Average, Punting, Game (min. 4 punts)	
3Andre Collins	59.40Sammy Baugh vs Lions (5-297)	10/27/4
3. Brig Owens. 1966-77	57.10 Daugii va Liona (3-277)	10/2//1

PUNTING - NET YARDAGE	Most Punt Returns, Career
runting - net tandage	317Brian Mitchell
Since 1976	212Mike Nelms
	129Antwaan Randle El
Highest Net Average, Punting, Career (min. 250 att.)	
38.3Matt Turk1995-99	Most Punt Returns, Season
	57Eddie Brown
Highest Net Average, Punting, Season	53Larry Jones
39.2 Matt Turk	49Mike Nelms
39.2Matt Turk	171701
39.0 Sav Rocca 2011	Most Dunt Detume Realis Seesan
	Most Punt Returns, Rookie, Season
39.0Matt Turk1998	48Mike Nelms
	421978
Highest Net Punting Average, Rookie, Season	38Brandon Banks
37.7Matt Turk1995	
33.3Jeff Hayes1982	Most Punt Returns, Game
	11*Eddie Brown vs Buccaneers
Highest Net Average, Punting, Game (min. 4 att.)	10Mike Nelms vs Saints
49.8Matt Turk vs Broncos09/27/98	9Mike Nelms vs Cardinals12/21/80
48.0 Reggie Roby vs Buccaneers	
47.5Reggie Roby vs Dolphins10/04/93	EAID CATCLIES
7 1	FAIR CATCHES
DINTING HAD DIGGUED	Most Fair Catches, Career
PUNTING - HAD BLOCKED	151Brian Mitchell
Most Punts Had Blocked, Career	101
8Mike Bragg	Most Fair Catches, Season
7Sammy Baugh	24Brian Mitchell
4Kelly Goodburn1990-93	23Brian Mitchell
V . D V . IN . 1 . 1 . 0	21Antwaan Randle El
Most Punts Had Blocked, Season	21Brian Mitchell1991
3Kelly Goodburn1991	
3Sammy Baugh1943	Most Fair Catches, Game
	5Antwaan Randle El vs Steelers11/03/08
DIDITING DIGIDE 40	5 Prior Mitchell vo Condinals 00/14/07
	5Brian Mitchell vs Cardinals09/14/97
PUNTING - INSIDE 20	509/14/9/
Since 1976	
Since 1976	PUNT RETURNS - YARDS GAINED
Since 1976 Most Punts Inside the 20, Career	PUNT RETURNS - YARDS GAINED Most Seasons Leading League, Yards Gained, Punt Returns
Since 1976 Most Punts Inside the 20, Career 134Matt Turk	PUNT RETURNS - YARDS GAINED Most Seasons Leading League, Yards Gained, Punt Returns 1Eddie Brown
Since 1976 Most Punts Inside the 20, Career 134	PUNT RETURNS - YARDS GAINED Most Seasons Leading League, Yards Gained, Punt Returns 1Eddie Brown
Since 1976 Most Punts Inside the 20, Career 134Matt Turk	PUNT RETURNS - YARDS GAINED Most Seasons Leading League, Yards Gained, Punt Returns 1Eddie Brown
Since 1976 Most Punts Inside the 20, Career 134	PUNT RETURNS - YARDS GAINED Most Seasons Leading League, Yards Gained, Punt Returns 1
Since 1976 Most Punts Inside the 20, Career 134Matt Turk	PUNT RETURNS - YARDS GAINED Most Seasons Leading League, Yards Gained, Punt Returns 1
Since 1976 Most Punts Inside the 20, Career 134	PUNT RETURNS - YARDS GAINED Most Seasons Leading League, Yards Gained, Punt Returns 1
Since 1976 Most Punts Inside the 20, Career 134Matt Turk	PUNT RETURNS - YARDS GAINED Most Seasons Leading League, Yards Gained, Punt Returns 1
Since 1976 Most Punts Inside the 20, Career 134	PUNT RETURNS - YARDS GAINED Most Seasons Leading League, Yards Gained, Punt Returns 1
Since 1976 Most Punts Inside the 20, Career 134	PUNT RETURNS - YARDS GAINED Most Seasons Leading League, Yards Gained, Punt Returns 1976 1 Bert Zagers 1957 1 Andy Farkas 1943 Most Seasons Leading Team, Yards Gained, Punt Returns 1991-99 5 Mike Nelms 1980-84
Since 1976 Most Punts Inside the 20, Career 134	PUNT RETURNS - YARDS GAINED Most Seasons Leading League, Yards Gained, Punt Returns 1976 1
Since 1976 Most Punts Inside the 20, Career 134	PUNT RETURNS - YARDS GAINED Most Seasons Leading League, Yards Gained, Punt Returns 1976 1 Bert Zagers 1957 1 Andy Farkas 1943 Most Seasons Leading Team, Yards Gained, Punt Returns 1991-99 5 Mike Nelms 1980-84 5 Rickie Harris 1965-69 5 Dick James 1959-63
Since 1976 Most Punts Inside the 20, Career 134	PUNT RETURNS - YARDS GAINED Most Seasons Leading League, Yards Gained, Punt Returns 1976 1 Bert Zagers 1957 1 Andy Farkas 1943 Most Seasons Leading Team, Yards Gained, Punt Returns 9 Brian Mitchell 1991-99 5 Mike Nelms 1980-84 5 Rickie Harris 1965-69 5 Dick James 1959-63 Most Yards Gained, Punt Returns, Career
Since 1976 Most Punts Inside the 20, Career 134	PUNT RETURNS - YARDS GAINED Most Seasons Leading League, Yards Gained, Punt Returns 1976 1
Since 1976 Most Punts Inside the 20, Career 134	PUNT RETURNS - YARDS GAINED Most Seasons Leading League, Yards Gained, Punt Returns 1976 1
Since 1976 Most Punts Inside the 20, Career 134	PUNT RETURNS - YARDS GAINED Most Seasons Leading League, Yards Gained, Punt Returns 1976 1
Most Punts Inside the 20, Career 134	PUNT RETURNS - YARDS GAINED Most Seasons Leading League, Yards Gained, Punt Returns 1976 1
Most Punts Inside the 20, Career 134	PUNT RETURNS - YARDS GAINED Most Seasons Leading League, Yards Gained, Punt Returns 1976 1
Most Punts Inside the 20, Career 134	PUNT RETURNS - YARDS GAINED Most Seasons Leading League, Yards Gained, Punt Returns 1976 1
Most Punts Inside the 20, Career 134	PUNT RETURNS - YARDS GAINED Most Seasons Leading League, Yards Gained, Punt Returns 1976 1
Most Punts Inside the 20, Career 134	PUNT RETURNS - YARDS GAINED Most Seasons Leading League, Yards Gained, Punt Returns 1976 1
Since 1976 Most Punts Inside the 20, Career 134	PUNT RETURNS - YARDS GAINED Most Seasons Leading League, Yards Gained, Punt Returns 1.976 1
Since 1976 Most Punts Inside the 20, Career 134	PUNT RETURNS - YARDS GAINED Most Seasons Leading League, Yards Gained, Punt Returns 1976 1
Since 1976 Most Punts Inside the 20, Career 134	PUNT RETURNS - YARDS GAINED Most Seasons Leading League, Yards Gained, Punt Returns 1976 1
Since 1976 Most Punts Inside the 20, Career 134	PUNT RETURNS - YARDS GAINED Most Seasons Leading League, Yards Gained, Punt Returns 1976 1
Since 1976 Most Punts Inside the 20, Career 134	PUNT RETURNS - YARDS GAINED Most Seasons Leading League, Yards Gained, Punt Returns 1976 1

Most Yards Gained, Punt Returns, Game	Most Consecutive Seasons Leading League, Kick Returns
146Rickie Harris vs Steelers11/21/65	2Dan Sandifer
142Ted Wilson vs Giants10/11/87	
118Derrick Shepard vs Cardinals10/04/87	Most Seasons Leading Team
	9Brian Mitchell1991-99
Longest Punt Return (All TDs)	5Mike Nelms
96Bill Dudley vs Steelers12/03/50	5Dick James1959-63
90Jacquez Green vs Eagles09/16/02	
89Eric Metcalf vs Giants10/28/01	Most Kickoff Returns, Career
	421Brian Mitchell
PUNT RETURNS - AVG. YARDAGE	222Rock Cartwright
	175Mike Nelms
Highest Average, Career (min. 40 returns) 13.20 Dick Todd	Most Kickoff Returns, Season
13.20	64Rock Cartwright
12.01Johnny Williams	59Brian Mitchell
12.11Aliuy Faikas	58Brian Mitchell
Highest Average, Season (min. 20 returns)	John Mitchell
15.25Johnny Williams	Most Kickoff Returns, Rookie, Season
14.12 Brian Mitchell	46Brandon Banks
13.46 Eddie Brown	38Mike Nelms
	34Tony Green1978
Highest Average, Rookie, Season	'
15.25 Johnny Williams	Most Kickoff Returns, Game
12.16 Rickie Harris	8Terry Metcalf vs Cardinals09/20/81
11.95Steve Bagarus1945	
	KICK RETURNS - YARDS GAINED
Highest Average, Game	
39.3Derrick Shepard vs Cardinals10/04/97	Most Yards Gained, Kickoff Returns Career
34.0Pervis Atkins vs Eagles11/01/64	9,586 Brian Mitchell
33.3Brian Mitchell vs Giants11/01/92	5,332Rock Cartwright
	4,128Mike Nelms
PUNT RETURNS - TOUCHDOWNS	3,949Dick James
Most Touchdowns, Punt Returns, Career	Most Yards Gained, Kickoff Returns Season
7Brian Mitchell	1,541Rock Cartwright
3Rickie Harris	1,478 Brian Mitchell
3Dick Todd1939-48	1,408 Brian Mitchell
Most Touchdowns, Punt Returns, Season	Most Yards Gained, Kickoff Returns Rookie, Season
2Brian Mitchell1994	1,155 Brandon Banks
2Brian Mitchell	870Tony Green
2Mike Nelms	810Mike Nelms
2Bert Zagers	
2John Williams	Most Yards Gained, Kickoff Returns Game
W (T. 11 D. (D. (D. 1) C.	225Herb Mul-Key vs Cardinals
Most Touchdowns, Punt Returns, Rookie, Season	213Brandon Banks vs Lions
2John Williams	189Brian Mitchell vs Chargers12/06/98
1Five players(Last: Desmond Howard, 1992)	Longoot Vickoff Datum (All TDc)
Most Touchdowns, Punt Returns, Game	Longest Kickoff Return (All TDs) 102Larry Jones vs Eagles11/24/74
1Multiple times(Last: Santana Moss vs Lions, 10/26/08)	102Brian Mitchell vs Chargers
1(Last. Jantalia Wioss vs Liolis, 10/20/06)	100Rock Cartwright vs Dallas
KICKOFF RETURNS	
Most Seasons Leading League, Kick Returns	KICK RETURNS - AVG. YARDAGE
2Eddie Saenz	Most Seasons Leading League, Average Yardage, Kick Returns
2Dan Sandifer	1Mike Nelms
1Brandon Banks2011	1Eddie Saenz1947
1Larry Jones1975	

Highest Average, Career (min. 40 returns)	Most Yards Returned, Game
28.50Bobby Mitchell	271Brandon Banks vs Lions
27.87Herb Mul-key1972-74	240Brian Mitchell vs Broncos
25.98Joe Scudero	226Brian Mitchell vs Chargers
Highest Average, Season (min. 20 returns)	COMBINED KICK RETURNS - TDs
29.70Mike Nelms1981	COMBINED RICK RETURNS TDS
29.38Dick James1961	Most Touchdowns, Career
29.22Larry Jones1974	9Brian Mitchell
	3Rickie Harris
Highest Average, Rookie, Season	3Bert Zagers1955-58
29.22Larry Jones1974	3Dick Todd
25.96Dale Atkeson	3Andy Farkas
25.59Tony Green	
	Most Touchdowns, Season
KICK RETURNS - TOUCHDOWNS	2Brian Mitchell1997
	2Brian Mitchell1994
Most Touchdowns, Career	2Brian Mitchell1991
2Brian Mitchell1990-99	2Mike Nelms1981
2Bobby Mitchell1962-68	2Tony Green1978
2Eddie Saenz1946-51	2Bert Zagers1957
2Andy Farkas	2Joe Scudero
	2John Williams
Most Touchdowns, Season	2Eddie Saenz
2Eddie Saenz1947	
	Most Touchdowns, Game
Most Touchdowns, Rookie, Season	1Multiple times(Last: Brandon Banks vs Lions, 10/31/10)
1Multiple times(Last: Brandon Banks, 2010)	
	FUMBLES
Most Touchdowns, Game	
1Many players(Last: Brandon Banks vs Lions, 10/31/10)	Most Fumbles, Career
	47Sammy Baugh
COMBINED KICK/PUNT RETURNS	42Mark Rypien
Most Combined Kick/Punt Returns, Career	42Joe Theismann
738Brian Mitchell	Most Fumbles, Season
386Mike Nelms	15Sammy Baugh
253 Dick James	13
233Dick jaines	14Mark Rypien
Most Combined Kick/Punt Returns, Season	13Jason Campbell
103Brian Mitchell	15ason Campoch
100Larry Jones	Most Fumbles, Game
91Mike Nelms	5Patrick Ramsey vs Packers
91Eddie Brown	J10/20/02
71	FILL (B) EC DECOUEDED
Most Combined Kick/Punt Returns, Game	FUMBLES RECOVERED
12Eddie Brown vs Buccaneers (11/1)10/09/77	Most Fumbles Recovered, Career, Own and Opponents'
12Larry Jones vs Cowboys (P-6/K-6)12/13/75	21Sammy Baugh
11Brandon Banks vs. Lions (5/6)	16Brad Dusek
11Larry Jones vs Raiders (6/5)11/23/75	15Monte Coleman
11	15,177,771
COMPINED RICK DETUDNIC VADDO	Most Fumbles Recovered, Season, Own and Opponents'
COMBINED KICK RETURNS - YARDS	8Donovan McNabb
Most Yards Returned, Career	7Sammy Baugh
13,062Brian Mitchell	6Joe Theismann
6,076Mike Nelms	,
4,743Dick James	OWN FLIMBLES DECOVEDED
	OWN FUMBLES RECOVERED
Most Yards Returned, Season	Most Own Fumbles Recovered, Career
1,930 Brian Mitchell	18Sammy Baugh1937-52
1,843 Brian Mitchell	16Charley Taylor1964-77
1,723Brian Mitchell	14Joe Theismann

Most Own Fumbles Recovered, Season	6Larry Brown	1969-7-
8Donovan McNabb	· ·	
7Sammy Baugh1947	COMBINED NET YARDS	2 - ATTEMPTS
6Joe Theismann	COMBINED NET TAKES	o Allemia
	Most Attempts, Career	
Most Own Fumbles Recovered, Game	2,109John Riggins	1976-79, 81-8
2Many players	1,834Clinton Portis	
	1,768 Larry Brown	1969-7
OPPONENTS' FUMBLES RECOVERED	Most Attempts, Season	
Most Opponents' Fumbles Recovered, Career	384 Stephen Davis	200
16Brad Dusek1974-81	383Clinton Portis	
16	382Clinton Portis	200
14Monte Coleman1979-94		
14Chris Hanburger1965-78	Most Attempts, Game	
14John Paluck1956-65	45Jamie Morris vs Bengals	12/17/8
	41Jamie Morris vs Eagles	11/12/8
Most Opponents' Fumbles Recovered, Season	39Earnest Byner vs Patriots	12/15/9
5Ken Houston1973		
5Paul Krause	COMBINED NET YARI	DS - VARDS
5Bob Toneff1959	COMDINED NET TAKE	Do IMNDS
	Most Yards Gained, Career	
Most Opponents' Fumbles Recovered, Game	16,900Brian Mitchell	
2LaVar Arrington12/29/02	12,358 Art Monk	
2Shawn Barber12/03/00	10,803 Charley Taylor	1964-7
2Pat Eilers		
2Danny Copeland	Most Yards Gained, Season	
	2,477Brian Mitchell	
YARDS RETURNING FUMBLES	2,357Brian Mitchell	
	2,348Brian Mitchell	199
Longest Fumble Return (all TDs)	W W 1 C 1 I D 11 C	
78Darrell Green vs Colts	Most Yards Gained, Rookie, Season	201
76John Paluck vs Giants	1,690Alfred Morris	
75DeAngelo Hall vs Eagles09/09/13	1,602Brandon Banks	
	1,589Charley Taylor	190
FUMBLE RETURN TOUCHDOWNS		
Most Touchdowns, Career	SACKS	
3	Most Seasons Leading Team	
3Brad Dusek	5Dexter Manley	1982, 84-86, 8
	4Brian Orakpo	
Most Touchdowns, Season	4Andre Carter	
2Harold McPhail	3Ken Harvey	
1Multiple times (Last: DeAngelo Hall vs Eagles, 09/09/13)	3Charles Mann	
	3Coy Bacon	
COMPINED NET VADDS CAINED	'	
COMBINED NET YARDS GAINED	Most Sacks, Career	
Rushing, Receiving, Returns	97.5Dexter Manley	1981-8
	82.0Charles Mann	
Most Seasons Leading League, Net Yards Gained	59.5Dave Butz	1975-8
4Brian Mitchell1994-96, 98		
	Most Sacks, Season	
Most Consecutive Seasons Leading League, Net Yards Gained	18.5Dexter Manley	198
3Brian Mitchell	15.0Dexter Manley	
	15.0Coy Bacon	197
Most Seasons Leading Team, Net Yards Gained	·	
7Brian Mitchell	Most Sacks, Rookie, Season	
6Larry Brown1969-74	11.0Brian Orakpo	200
4	7.5Ryan Kerrigan	
	6.0Andre Collins	199
Most Consecutive Seasons Leading Team	6.0Dean Hamel	198
7Brian Mitchell1993-99		

INDIVIDUAL RECORDS/OPPONENT RECORDS

Most Sacks, Game	
4.0Brian Orakpo vs Raiders	RUSHING
4.0Phillip Daniels vs Cowboys	Most Yards Gained vs Redskins, Career
4.0Ken Harvey vs Giants11/23/97	2,440 Emmitt Smith
4.0Dexter Manley vs Giants	,
4.0Diron Talbert vs Giants09/28/75	Most Yards Gained vs Redskins, Game
	234Tiki Barber, Giants
Most Seasons, 10 or More Sacks	234Bobby Mitchell, Browns11/15/59
5	
4Dexter Manley1983-86	Most Rushing Attempts vs Redskins, Game
3Coy Bacon1978-80	40Errict Rhett, Buccaneers
Most Consecutive Seasons, 10 or More Sacks	Most Rushing Touchdowns vs Redskins, Game
4Dexter Manley	3Multiple players(Last: Matt Forte, Bears, 10/20/13)
3Charles Mann	Last. Watt Forte, Bears, 10/20/15)
3Coy Bacon1978-80	DACCINIC
3	PASSING
	Most Passing Yards Gained vs Redskins, Career
OPPONENT RECORDS	4,559Jim Hart
off of the tree tree	W (D) V 1 C) 1 D 111 C
	Most Passing Yards Gained vs Redskins, Game
SCORING	522Boomer Esiason, Cardinals11/10/96
Most Points vs Redskins, Career	Most Passing Attempts vs Redskins, Career
242Lou Groza	703Jim Hart
212	700
Most Points vs Redskins, Game	Most Passing Attempts vs Redskins, Game
25Bobby Joe Conrad, Cardinals09/27/59	62Tony Romo, Cowboys11/22/12
Touchdowns vs Redskins, Career	Most Completions vs Redskins, Career
24Emmitt Smith	356Donovan McNabb1999-2009
Total Lance Politica Comp	Mark Completions on Budding Comp
Touchdowns vs Redskins, Game	Most Completions vs Redskins, Game 38Matt Schaub, Texans09/19/10
4Terrell Owens, Cowboys	3809/19/10
4Wilbert Montgomery, Eagles 10/07/79 4Wilbert Montgomery, Eagles 09/10/78	Most Passing Touchdowns vs Redskins, Career
4Ollie Matson, Cardinals	38Charlie Conerly
4Bob Shaw, Rams	361940-01
412/11/47	Most Passing Touchdowns vs Redskins, Game
Points After Touchdown vs Redskins, Career	7*
101Lou Groza	7*Adrian Burk, Eagles
Points After Touchdown vs Redskins, Game	Most Interceptions Thrown vs Redskins, Career
7Stephen Gostkowski, Patriots10/28/07	43Jim Hart1967-82
7Pat Summerall, Giants10/05/61	
7Bobby Joe Conrad, Cardinals09/27/59	Most Interceptions Thrown vs Redskins, Game
7Ray McLean, Bears10/26/47	6Ed Luther, Chargers
THIS I DITE O	T IN COLUMN 111
Field Goals vs Redskins, Career	Longest Pass Completion vs Redskins
451950-67	99Jim Plunkett (to Cliff Branch), Raiders10/02/83
Field Goals vs Redskins, Game	DECEMBLE
6Dan Bailey, Cowboys09/26/11	RECEIVING
	Most Receiving Yards Gained vs Redskins, Career
Field Goals Attempted vs Redskins, Game	1,437Roy Green1979-91
6	
6	Most Receiving Yards Gained vs Redskins, Game
6Ali Haji-Sheikh, Giants	269Del Shofner, Giants (11 rec.)
Languet Field Coal ve Dadelrine	Most Pasantians vs Padakins Career
Longest Field Goal vs Redskins	Most Receptions vs Redskins, Career
58	99Jason Witten2003-13

PPONENT RECORDS

Most Receptions vs Redskins, Game	00/1//10	PUNT RETURNS	
15Danny Amendola, Rams	09/16/12	Most Punt Returns vs Redskins, Career	
Most Receiving Touchdowns vs Redskins, Career		29Kelvin Martin	1987-9
15Pete Pihos	1947-55		
		Most Punt Returns vs Redskins, Game	
Most Receiving Touchdowns vs Redskins, Game		8Dedric Ward, Cowboys	
4Terrell Owens, Cowboys		8Stump Mitchell, Cardinals	
4Bob Shaw, Rams	12/11/49	8Leon Bright, Giants	09/13/8
Longest Reception		Most Punt Return Yards Gained vs Redskins, Career	
99tCliff Branch (from Jim Plunkett), Raiders	10/02/83	336Vai Sikahema	1986-9
INTERCEPTIONS		Most Punt Return Yards Gained vs Redskins, Game	4010511
Most Interceptions vs Redskins, Career		140Alvin Haymond, Eagles	10/06/8
9Terence Newman	2003-12	Longest Punt Return vs Redskins	
9Everson Walls		98tCharlie West, Vikings	11/03/6
9Bill Bradley			21001
9Mel Renfro	1964-77	FUMBLE RETURNS	
Most Interceptions vs Redskins, Game		Longest Return vs Redskins	
4Jerry Norton, Cardinals	11/20/60	103t Aeneas Williams, Cardinals	11/05/
4Jack Butler, Steelers			
Most Interception Yards Gained vs Redskins, Career			
157 Aeneas Williams	1991-2000		
Most Interception Yards Gained vs Redskins, Game			
121Mike Gaechter, Cowboys	11/03/63		
Most Interception Return Touchdowns vs Redskins, Career	•		
3Larry Cole			
Most Interception Return Touchdowns vs Redskins, Game			
2Robert Massey, Cardinals	10/04/92		
Longest Interception Return vs Redskins			
99tGeorge Buksar, Colts, ran 18, lateralled to Ern			
ran 81 yds 96Dennis Thurman, Cowboys			
96Dennis Inurman, Cowboys	09/06/81		
KICKOFF RETURNS			
Most Kickoff Returns vs Redskins, Career			
36Vai Sikahema	1986-93		
Most Kickoff Returns vs Redskins, Game			
8Maurice Hicks, 49ers	10/23/05		
8Erric Pegram, Falcons			
8Harlan Huckleby, Packers			
Most Kickoff Return Yards Gained vs Redskins, Career			
795Vai Sikahema	1986-93		
Most Kickoff Return Yards Gained vs Redskins, Game			

Longest Kickoff Return vs Redskins

105t......Ollie Matson, Cardinals......10/14/56

PUNT RETURNS
Most Punt Returns vs Redskins, Career
29Kelvin Martin1987-96
Most Punt Returns vs Redskins, Game
8Dedric Ward, Cowboys
8Stump Mitchell, Cardinals
8
Most Punt Return Yards Gained vs Redskins, Career
336Vai Sikahema1986-93
Most Punt Return Yards Gained vs Redskins, Game
140Alvin Haymond, Eagles10/06/88
Longest Punt Return vs Redskins
98tCharlie West, Vikings11/03/68
FUMBLE RETURNS

Largest Margin of Defeat, Game **TEAM POSTSEASON CHAMPIONSHIPS** Most Points, Shutout Victory, Game League Championships Most Points Overcome to Win Game **NFC Championships** 14.....vs Bears (trailed 14-0, won 21-17).....01/10/88 5......1972, 82-83, 87, 91 Most Points, One Half NFC East Championships Most Points, One Quarter 35.....vs Broncos (second quarter)......01/31/88 GAMES, VICTORIES, DEFEATS Seasons Participating in Postseason Games **TOUCHDOWNS** Most Touchdowns, Game 6......vs Broncos.......01/31/88 Most Consecutive Seasons Participating in Postseason Games Most Touchdowns, Both Teams, Game **Games Played** Fewest Touchdowns, Both Teams, Game Games Won POINTS AFTER TOUCHDOWN **Most Consecutive Games Won** Most (One-Point) Points After Touchdown, Game 6......vs Broncos.......01/31/88 **Games Lost** Most (One-Point) Points After Touchdown, Both Teams, Game **Most Consecutive Games Lost SCORING** Most Points, Game Fewest (One-Point) Points After Touchdown, Both Teams, Game Most Points, Both Teams, Game Most Two-Point Conversions, Game None..... FIELD GOALS Fewest Points, Both Teams, Game Most Field Goals, Game Most Field Goals, Both Teams, Game Largest Margin of Victory, Game

Most Safeties, Both Teams, Game	Fewest First Downs, Passing, Both Teams, Game	
1* Redskins (1) vs Bears (0)	7 Redskins (2) vs Bears (5)	12/13/42
	7 Redskins (3) vs Packers (4)	12/13/36
FIRST DOWNS	8 Redskins (4) vs Rams (4)	12/16/45
Most First Downs, Game	PENALTY FIRST DC	WNIC
25vs 49ers01/12/91	FENALI I TIKSI DO	/
25vs Broncos	Most First Downs, Penalty, Game	
Fewest First Downs, Game	3 Seven times (La	ast: vs Lions, 01/08/00
9 vs Buccaneers	Most First Downs, Penalty, Both Teams, Game	
9vs Bears	5 Redskins (2) vs Bills (3)	01/26/32
10vs Buccaneers	4	
Most First Downs, Both Teams, Game	NIET WINDS STANDS DISCUSSES	NID DAGGING
49	NET YARDS GAINED RUSHING A	AND PASSING
	Most Yards Gained, Game	
Fewest First Downs, Both Teams, Game	602vs Broncos	
19	445 vs Rams	
	441 vs 49ers	
RUSHING FIRST DOWNS	441vs Bears	12/12/37
Most First Downs, Rushing, Game	Fewest Yards Gained, Game	
14vs Dolphins01/30/83	120vs Buccaneers	01/07/06
13vs Broncos01/31/88	130 vs Packers	12/13/36
12vs Vikings01/02/93	166 vs Bears	12/13/42
12vs Vikings01/15/83		
	Most Yards Gained, Both Teams, Game	
Fewest First Downs, Rushing, Game	942 Redskins (441) vs Bears (501)	
1vs Buccaneers01/15/00	870 Redskins (415) vs Vikings (455)	
2	822 Redskins (602) vs Broncos (220)	01/31/88
3 Three times (Last: vs Seahawks, 01/14/06)	Francis Vanis Calmai Dath Tanna Cama	
Most First Daying Bushing Both Tooms Come	Fewest Yards Gained, Both Teams, Game 358 Redskins (167) vs Buccaneers (191)	01/15/00
Most First Downs, Rushing, Both Teams, Game 21	362 Redskins (167) vs Buccaneers (191)	
19	409 Redskins (166) vs Bears (243)	
18	407 Redskiis (100) vs Dears (243)	12/13/42
10	RUSHING - ATTEM	IDTC
Fewest First Downs, Rushing, Both Teams, Game		ПТЭ
4	Most Attempts, Game	01/20/02
6	52vs Dolphins	
/ (Last: vs Seanawks, 01/05/08)	47vs Vikings	
PASSING FIRST DOWNS		
Most First Downs, Passing, Game	Fewest Attempts, Game 16vs Giantsvs	01/11/85
18vs 49ers	18vs Vikings	
16vs Seahawks	21 vs 49ers	
15 vs 49ers	21	
15vs Vikings	Most Attempts, Both Teams, Game	
	81 Redskins (52) vs Dolphins (29)	01/30/83
Fewest First Downs, Passing, Game	78 Redskins (39) vs 49ers (39)	
2vs Bears12/13/42	78 Redskins (34) vs Rams (44)	
3vs Packers		
4 Four times (Last: vs Buccaneers, 01/07/06)	Fewest Attempts, Both Teams, Game	
	48 Redskins (24) vs 49ers (24)	
Most First Downs, Passing, Both Teams, Game	50 Redskins (29) vs Seahawks (21)	
34Redskins (18) vs 49ers (16)	50 Redskins (23) vs Buccaneers (27)	01/15/00
30		
27		

27 Redskins (15) vs 49ers (12) 01/09/93

DUCHING WARDS CAN	NIED	Fewest Attempts, Both Teams, Game	
RUSHING - YARDS GAI	NED	33 Redskins (13) vs Bears (20)	12/13/42
Most Yards Gained, Game		38 Redskins (14) vs Packers (24)	
280 vs Broncos	01/31/88	39 Redskins (28) vs Dolphins (11)	
276vs Dolphins		39 Redskins (18) vs Cowboys (21)	
223vs Lions		(10) to some of a (21)	
		PASSING - COMPLETIO	NS
Fewest Yards Gained, Game	12/00/40		
22vs Bears		Most Completions, Game	01/05/00
35vs Rams		29vs Seahawks	
39vs Packers	12/13/36	27vs 49ers	
Most Yards Gained, Both Teams, Game		26vs Vikings	12/18//6
404 Redskins (22) vs Bears (382)	12/08/40	Fewest Completions, Game	
377 Redskins (280) vs Broncos (97)		5vs Bears	12/13/42
372 Redskins (276) vs Dolphins (96)		7vs Buccaneers	
3/2 Redskiils (2/0) vs Doipiiliis (70)	01/30/03	7vs Buccaricers	
Fewest Yards Gained, Both Teams, Game		7vs Fackers	
90Redskins (46) vs Buccaneers (44)	01/15/00	/ VS Fackers	12/13/30
106Redskins (39) vs Packers (67)		Most Completions Poth Teams Come	
		Most Completions, Both Teams, Game 50	01/12/01
126 Redskins (80) vs 49ers (46)	01/12/91		
		49	
RUSHING - AVERAGE G	AIN	47 Redskins (18) vs Bills (29)	
Highest Average Gain, Game		Fewest Completions, Both Teams, Game	
7.0vs Broncos	01/31/88	15 Redskins (5) vs Bears (10)	12/13/42
5.3 vs Dolphins		16Redskins (7) vs Dolphins (9)	
4.9 vs Vikings		19 Redskins (15) vs Packers (4)	
0		19 Redskins (7) vs Dolphins (12)	
Lowest Average Gain, Game			
1.0vs Rams	12/16/45	PASSING - COMPLETION	DCT
1.2vs Packers		PASSING - COMPLETION	rci.
1.6vs Bears	12/08/40	Highest Completion Percentage, Game (min. 20 att.)	
		80.0vs Rams (25-20)	01/01/84
BUILDING TOUGHDON			
	MNIC	77.3 vs Giants (22-17)	12/19/43
RUSHING - TOUCHDOV	VNS	77.3 vs Giants (22-17) vs Vikings (23-17)	
RUSHING - TOUCHDOY Most Touchdowns, Game	VNS		
Most Touchdowns, Game	01/04/92	73.9 vs Vikings (23-17)	01/15/83
Most Touchdowns, Game 3vs Falcons	01/04/92	Lowest Completion Percentage, Game (min. 20 att.) 26.9 vs Packers (26-7)	01/15/83
Most Touchdowns, Game 3vs Falcons 3vs Rams	01/04/92	73.9 vs Vikings (23-17) Lowest Completion Percentage, Game (min. 20 att.)	01/15/83
Most Touchdowns, Game 3vs Falcons 3vs Rams 3vs Giants Most Touchdowns, Both Teams, Game		73.9 vs Vikings (23-17) Lowest Completion Percentage, Game (min. 20 att.) 26.9 vs Packers (26-7) 34.6 vs Vikings (26-9) 39.2 vs Bears (51-20)	01/15/83
Most Touchdowns, Game 3	01/04/9201/01/8412/19/4312/08/40	73.9 vs Vikings (23-17) Lowest Completion Percentage, Game (min. 20 att.) 26.9 vs Packers (26-7) 34.6 vs Vikings (26-9) 39.2 vs Bears (51-20)	01/15/83
Most Touchdowns, Game 3	01/04/92 01/01/84 12/19/43 12/08/40 01/04/92	73.9 vs Vikings (23-17) Lowest Completion Percentage, Game (min. 20 att.) 26.9 vs Packers (26-7) 34.6 vs Vikings (26-9) 39.2 vs Bears (51-20) PASSING - YARDS GAIN	01/15/83
Most Touchdowns, Game 3	01/04/9201/01/8412/19/4312/08/40	73.9 vs Vikings (23-17) Lowest Completion Percentage, Game (min. 20 att.) 26.9 vs Packers (26-7) 34.6 vs Vikings (26-9) 39.2 vs Bears (51-20) PASSING - YARDS GAIN Most Yards Gained, Game	
Most Touchdowns, Game 3vs Falcons		73.9 vs Vikings (23-17) Lowest Completion Percentage, Game (min. 20 att.) 26.9 vs Packers (26-7) 34.6 vs Vikings (26-9) 39.2 vs Bears (51-20) PASSING - YARDS GAIN Most Yards Gained, Game 371 vs Bears	
Most Touchdowns, Game 3vs Falcons		73.9 vs Vikings (23-17) Lowest Completion Percentage, Game (min. 20 att.) 26.9 vs Packers (26-7) 34.6 vs Vikings (26-9) 39.2 vs Bears (51-20) PASSING - YARDS GAIN Most Yards Gained, Game 371 vs Bears	
Most Touchdowns, Game 3		73.9 vs Vikings (23-17) Lowest Completion Percentage, Game (min. 20 att.) 26.9 vs Packers (26-7) 34.6 vs Vikings (26-9) 39.2 vs Bears (51-20) PASSING - YARDS GAIN Most Yards Gained, Game 371 vs Bears	
Most Touchdowns, Game 3		73.9 vs Vikings (23-17) Lowest Completion Percentage, Game (min. 20 att.) 26.9 vs Packers (26-7) 34.6 vs Vikings (26-9) 39.2 vs Bears (51-20) PASSING - YARDS GAIN Most Yards Gained, Game 371 vs Bears 361 vs 49ers	
Most Touchdowns, Game 3		73.9 vs Vikings (23-17) Lowest Completion Percentage, Game (min. 20 att.) 26.9 vs Packers (26-7) 34.6 vs Vikings (26-9) 39.2 vs Bears (51-20) PASSING - YARDS GAIN Most Yards Gained, Game 371 vs Bears 361 vs 49ers	
Most Touchdowns, Game 3		73.9 vs Vikings (23-17) Lowest Completion Percentage, Game (min. 20 att.) 26.9 vs Packers (26-7) 34.6 vs Vikings (26-9) 39.2 vs Bears (51-20) PASSING - YARDS GAIN Most Yards Gained, Game 371 vs Bears 361 vs 49ers	
Most Touchdowns, Game 3		73.9 vs Vikings (23-17) Lowest Completion Percentage, Game (min. 20 att.) 26.9 vs Packers (26-7) 34.6 vs Vikings (26-9) 39.2 vs Bears (51-20) PASSING - YARDS GAIN Most Yards Gained, Game 371 vs Bears 361 vs 49ers 340 vs Broncos Fewest Yards Gained, Game 41 vs Buccaneers 65 vs Bears	
Most Touchdowns, Game 3		73.9 vs Vikings (23-17) Lowest Completion Percentage, Game (min. 20 att.) 26.9 vs Packers (26-7) 34.6 vs Vikings (26-9) 39.2 vs Bears (51-20) PASSING - YARDS GAIN Most Yards Gained, Game 371 vs Bears 361 vs 49ers	
Most Touchdowns, Game 3		73.9 vs Vikings (23-17) Lowest Completion Percentage, Game (min. 20 att.) 26.9 vs Packers (26-7) 34.6 vs Vikings (26-9) 39.2 vs Bears (51-20) PASSING - YARDS GAIN Most Yards Gained, Game 371 vs Bears	
Most Touchdowns, Game 3		73.9 vs Vikings (23-17) Lowest Completion Percentage, Game (min. 20 att.) 26.9 vs Packers (26-7) 34.6 vs Vikings (26-9) 39.2 vs Bears (51-20) PASSING - YARDS GAIN Most Yards Gained, Game 371 vs Bears 361 vs 49ers 340 vs Broncos Fewest Yards Gained, Game 41 vs Buccaneers 65 vs Bears 90 vs Rams Most Yards Gained, Both Teams, Game	
Most Touchdowns, Game 3		73.9 vs Vikings (23-17) Lowest Completion Percentage, Game (min. 20 att.) 26.9 vs Packers (26-7) 34.6 vs Vikings (26-9) 39.2 vs Bears (51-20) PASSING - YARDS GAIN Most Yards Gained, Game 371 vs Bears 361 vs Bears 361 vs 49ers 340 vs Broncos Fewest Yards Gained, Game 41 vs Buccaneers 65 vs Bears 90 vs Rams Most Yards Gained, Both Teams, Game 663 Redskins (361) vs 49ers (302)	
Most Touchdowns, Game 3		73.9 vs Vikings (23-17) Lowest Completion Percentage, Game (min. 20 att.) 26.9 vs Packers (26-7) 34.6 vs Vikings (26-9) 39.2 vs Bears (51-20) PASSING - YARDS GAIN Most Yards Gained, Game 371 vs Bears 361 vs 49ers 340 vs Broncos Fewest Yards Gained, Game 41 vs Buccaneers	
Most Touchdowns, Game 3 vs Falcons 3 vs Giants Most Touchdowns, Both Teams, Game 7 Redskins (0) vs Bears (7) 4 Redskins (3) vs Falcons (1) 3 Five times Last: vs V PASSING - ATTEMPT Most Attempts, Game 51 50 vs Bears 50 vs Giants Fewest Attempts, Game 13 vs Bears 14 vs Packers 16 vs Buccaneers		73.9 vs Vikings (23-17) Lowest Completion Percentage, Game (min. 20 att.) 26.9 vs Packers (26-7) 34.6 vs Vikings (26-9) 39.2 vs Bears (51-20) PASSING - YARDS GAIN Most Yards Gained, Game 371 vs Bears 361 vs Bears 361 vs 49ers 340 vs Broncos Fewest Yards Gained, Game 41 vs Buccaneers 65 vs Bears 90 vs Rams Most Yards Gained, Both Teams, Game 663 Redskins (361) vs 49ers (302)	
Most Touchdowns, Game 3		73.9 vs Vikings (23-17) Lowest Completion Percentage, Game (min. 20 att.) 26.9 vs Packers (26-7) 34.6 vs Vikings (26-9) 39.2 vs Bears (51-20) PASSING - YARDS GAIN Most Yards Gained, Game 371 vs Bears 361 vs 49ers 340 vs Broncos Fewest Yards Gained, Game 41 vs Buccaneers	
Most Touchdowns, Game 3 vs Falcons 3 vs Giants Most Touchdowns, Both Teams, Game 7 Redskins (0) vs Bears (7) 4 Redskins (3) vs Falcons (1) 3 Five times Last: vs V PASSING - ATTEMPT Most Attempts, Game 51 vs Bears 50 vs Giants Fewest Attempts, Game 13 vs Bears 14 vs Packers 16 vs Buccaneers Most Attempts, Both Teams, Game		73.9 vs Vikings (23-17) Lowest Completion Percentage, Game (min. 20 att.) 26.9 vs Packers (26-7) 34.6 vs Vikings (26-9) 39.2 vs Bears (51-20) PASSING - YARDS GAIN Most Yards Gained, Game 371 vs Bears 361 vs 49ers 340 vs Broncos Fewest Yards Gained, Game 41 vs Buccaneers	

80......Redskins (48) vs 49ers (32)01/12/91

Fewest Yards Gained, Both Teams, Game	Fewest Net Yards Allowed
192 Redskins (104) vs Dolphins (88)	148vs Vikings
195	146
226	176vs Dolphins
220 10d3Kiii3 (70) 73 Raiii3 (130)	170
PASSING - TIMES SACKED	FIRST DOWNS
Most Times Sacked, Game	Most First Downs Allowed
7vs Bears	25vs Bills01/26/92
6vs Raiders01/22/84	22 vs Seahawks
5vs 49ers01/09/93	22vs 49ers01/09/93
Most Times Sacked, Both Teams, Game	Fewest First Downs Allowed
12Redskins (7) vs Bears (5)	7vs Packers12/13/36
8	8 vs Cowboys
8Redskins (6) vs Raiders (2)01/22/84	8 vs Giants
PASSING - TOUCHDOWNS	RUSHING
Most Touchdowns, Game	Most Yards Allowed Rushing
4	382vs Bears
3vs Lions	231vs Raiders
3vs Bears	224vs Seahawks
Most Touchdowns, Both Teams, Game	Fewest Yards Allowed Rushing
7	43 vs Bills
5	43 vs Falcons
5	44vs Buccaneers01/15/00
5	
PASSING - HAD INTERCEPTED	PASSING
	Most Opponent Passes Attempted
Most Passes Had Intercepted, Game	59vs Bills01/26/92
8vs Bears	48vs 49ers01/08/84
4vs Bears	46vs Lions01/08/00
3 Four times (Last: vs 49ers, 01/12/91)	
	Fewest Opponent Passes Attempted
PENALTIES	10vs Bears
Most Penalties, Game	11 vs Dolphins
9vs Giants	14
8vs Bears	Most Opponent Passes Completed
8vs Bears	29vs Bills
0	27 vs 49ers
Most Yards Penalized, Game	25vs Buccaneers
83vs Giants	25vs Lions
82 vs Bills	20 111111111 10 22010 11111111111111111
	Fewest Opponent Passes Completed
	4vs Dolphins01/30/83
DEFENSE POSTSEASON	4vs Giants
DEFENSE I OSTSEMISON	6 vs Vikings
	Most Opponent Not Yords Passing
TOTAL NET YARDS	Most Opponent Net Yards Passing 347 vs 49ers
Most Net Yards Allowed, Game	292 vs 49ers 01/12/91
425vs 49ers	286vs Bears
401 vs 49ers 01/09/93	12/20/43
385 vs Raiders 01/22/84	Fewest Opponent Net Passing Yards
01) 22/01	57 vs Giants
	69vs Dolphins
	73vs Cowboys

SCORING	
	INDIVIDUAL POSTSEASON
Most Opponent Points Scored	
73vs Bears	
41vs Bears	SERVICE
38vs Raiders	
Fewest Opponent Points Scored	Most Games, Career
0vs Giants	21
3vs Cowboys	19
3vs Packers	18 Jeff Bostic
2 1 1 2 2 1 7 2	101702-71
Most Opponent Touchdowns Scored	Most Games, Head Coach
11* vs Bears	24Joe Gibbs
6vs Bears	
5vs Vikings12/18/86	Most Championships Won, Head Coach
5vs Raiders01/22/84	3
Most Opponent Field Goals Scored	Most Games Won, Head Coach
2 Five times (Last: vs 49ers, 01/09/93)	17 Joe Gibbs
SACKS	Most Games Lost, Head Coach
	7
Most Sacks by Redskins, Game	
7vs Bears	POINTS
5 vs 49ers 01/09/93	
5V8 4961801/09/95	Most Points, Career
WATER CERTICALS	72John Riggins
INTERCEPTIONS	63
Most Passes Intercepted by Redskins, Game	33
4vs Bills	Most Points, Game
4vs Falcons	18John Riggins vs Rams
3vs Bears	18
	18 Andy Farkas vs Giants
PENALTIES	
I LINALI IES	Most Points, Single Postseason
Most Opponent Penalties	36 Gerald Riggs
12 vs Lions	36 John Riggins
8vs Rams	
7	Most Points, No Touchdowns, Single Postseason
	30 Chip Lohmiller
Fewest Opponent Penalties	
2vs Seahawks	TOUCHDOWNS
2vs Buccaneers	
2vs Vikings	Most Touchdowns, Career
2vs Vikings	12
	8
	7
	7
	/
	Most Touchdowns, Game
	3 John Riggins vs Rams
	3
	3
	Consecutive Games Scoring Touchdowns
	7
	, 66

POINTS AFTER TOUCHDOWN	RUSHING - YARDS GAINED
Most (Kicking) PATs, Career	Most Yards Gained, Career
27 Mark Moseley 1976-84	996 John Riggins
19	499 Larry Brown
11 Ali Haji-Sheikh	359 Earnest Byner
Most (Kicking) PATs, Game	Most Yards Gained, Game
6	204 Timmy Smith vs Broncos
6	185 John Riggins vs Vikings
5	166 John Riggins vs Dolphins
Most (Kicking) PATs, No Misses, Career	Most Games, 100 or More Yards Rushing, Career
19 Chip Lohmiller	6
Most Two-Point Conversions, Career	Most Consecutive Games, 100 or More Yards Rushing
None	6
	Longest Run From Scrimmage
FIELD GOALS	58
Most Field Goals Attempted, Career	58t Timmy Smith vs Broncos
18	44
Most Field Goals Attempted, Game	DUCHNIC AVED ACE CADA
5	RUSHING - AVERAGE GAIN
·	Highest Average Gain, Career (min. 100 att.)
Most Field Goals, Career	4.0John Riggins
12	3.5 Earnest Byner
12 Mark Moseley	3.3 Larry Brown
Most Field Goals, Game	Highest Average Gain, Game (min 10 att.)
4 Jess Atkinson vs Rams	9.3 Timmy Smith vs Broncos
4	7.9 Stephen Davis vs Lions
Longest Field Goal	6.8 Brian Mitchell vs Vikings
52 Curt Knight vs Vikings	
48 Brett Conway vs Buccaneers	RUSHING - TOUCHDOWNS
47John Hall vs Buccaneers	Most Touchdowns, Career
47 Mark Moseley vs Vikings	12John Riggins
,	6Gerald Riggs
Highest Field Goal Percentage, Career (min. 10 FG)	5
73.3 Curt Knight (11-15)	
	Most Touchdowns, Game
SAFETIES	3 John Riggins vs Rams
Most Safeties, Game	3
None	Most Consecutive Games Rushing for Touchdowns
	7
RUSHING - ATTEMPTS	
Most Attempts, Career	PASSING - PASSER RATING
251John Riggins	Highest Passer Rating, Career (min. 150 att.)
151 Larry Brown	91.4 Joe Theismann
104 Earnest Byner	74.5 Mark Rypien
•	68.6 Billy Kilmer
Most Attempts, Game	
38	PASSING - ATTEMPTS
37 John Riggins vs Vikings	
36John Riggins vs 49ers	Most Passes Attempted, Career
36 John Riggins vs Cowboys	222 Mark Rypien
	211 Joe Theismann
	178 Billy Kilmer

Most Passes Attempted, Game	Highest Average Gain, Game (20 attempts)	
50	13.13 Joe Theismann vs Rams	01/01/84
50	11.72 Doug Williams vs Broncos	
49 Billy Kilmer vs Vikings	10.15 Sammy Baugh vs Bears	12/12/37
PASSING - COMPLETIONS	PASSING - TOUCHDO	WNS
Most Passes Completed, Career	Most Touchdown Passes, Career	
128 Joe Theismann	11Joe Theismann	
121 Mark Rypien	8 Mark Rypien	
92 Billy Kilmer	8 Billy Kilmer	19/1-/6
Most Passes Completed, Game	Most Touchdown Passes, Game	
29	4 Doug Williams vs Broncos	
27 Mark Rypien vs 49ers	3 Joe Theismann vs Lions	
26 Billy Kilmer vs Vikings	3 Sammy Baugh vs Bears	12/12/37
PASSING - COMPLETION PCT.	PASSING - HAD INTERO	CEPTED
Highest Completion Percentage, Career (min. 150 att.)	Lowest Percentage, Passes Had Intercepted, Career (n	
60.7 Joe Theismann	3.3Joe Theismann	
54.5 Mark Rypien	3.9 Billy Kilmer	
51.7 Billy Kilmer	4.1 Mark Rypien	1990-92
Highest Completion Percentage, Game (min. 15 comp.)	Most Attempts Without Interception, Game	
78.3 Joe Theismann vs Rams	37 Mark Brunell vs Seahawks	
76.2 Sammy Baugh vs Giants	26 Doug Williams vs Vikings	
73.9 Joe Theismann vs Vikings	23 Jay Schroeder vs Rams	
DACCING - VADDO CAINED	23 Joe Theismann vs Rams	01/01/84
PASSING - YARDS GAINED	Most Passes Had Intercepted, Career	
Most Yards Gained, Career	9 Mark Rypien	1990-92
1,782 Joe Theismann	W (D HILL (10)	
1,699 Mark Rypien	Most Passes Had Intercepted, Game 5Frankie Filchock vs Bears	12/08/40
1,000 Dilly Klillici	JTranke i henoek vs bears	12/00/40
Most Yards Gained, Game	RECEPTIONS	
361 Mark Rypien vs 49ers	Most Pass Receptions, Career	
335 Sammy Baugh vs Bears	69 Art Monk	1983-92
335 3dfilli) Badgii 10 Badii	56Gary Clark	
Most Games, 300 or More Yards Passing, Career	31Ricky Sanders	
1 Mark Rypien	31 Charlie Brown	1982-83
1 Doug Williams		
1	Most Pass Receptions, Game	
1 Sammy Baugh	10 Antwaan Randle El vs Seahawks	
Longest Pass Completion	10 Art Monk vs 49ers	
80t Doug Williams vs Broncos	10Art Work vs Dears	12/30/04
60	DECEMBE VADDE C	AINIED
52 Mark Brunell vs Seahawks	RECEIVING - YARDS G	AINED
	Most Yards Gained, Career	1002.02
PASSING - AVERAGE GAIN	1,062 Art Monk	
Highest Average Gain, Career (150 att.)	643Charlie Brown	
8.45 Joe Theismann		
7.65 Mark Rypien	Most Yards Gained, Game	
5.96 Billy Kilmer	193Ricky Sanders vs Broncos	01/31/88
	171 Charlie Brown vs Rams	
	163 Art Monk vs 49ers	01/12/91

Most Games, 100 or More Yards Pass Receiving, Career	DIINTING
4	PUNTING
2 Gary Clark	Most Punts, Career
2	37 Steve Cox
	35 Jeff Hayes
Longest Pass Reception	35 Mike Bragg
80tRicky Sanders vs Broncos01/31/88	
60 Charlie Brown vs Rams	Most Punts, Game
52	10
	9
RECEIVING - AVERAGE GAIN	9
Highest Average Gain, Career (min. 20 rec.)	Longest Punt
20.7 Charlie Brown	66 Mike Bragg vs 49ers
16.7 Ricky Sanders	61
15.4 Art Monk	58 Mike Bragg vs Rams
Highest Average Gain, Game (min. 3 rec.)	DUNTING - AVED ACE VADDACE
31.7 Steve Bagarus vs Rams	PUNTING - AVERAGE YARDAGE
31.0 Charlie Brown vs Raiders	Highest Average, Punting, Career (min. 25 punts)
28.5 Charlie Brown vs Rams	39.5 Mike Bragg
	38.9 Steve Cox
RECEIVING - TOUCHDOWNS	36.9 Kelly Goodburn
Most Touchdowns, Career	Highest Average, Punting, Game (min. 4 punts)
7	52.5 Sammy Baugh vs Bears
6 Gary Clark	48.3 Sav Rocca vs Seahawks
5	46.5 Mike Bragg vs Packers
	46.2 Mike Bragg vs 49ers
Most Touchdowns, Game	
3*	PUNT RETURNS
INTERCEPTIONS BY	Most Punt Returns, Career
	18 Brian Mitchell
Most Interceptions By, Career	15 Mike Nelms
6	11 Eric Yarber
4 Barry Wilburn	
	Most Punt Returns, Game
Most Interceptions By, Game	6
2 Six players(Last: LaRon Landry vs Seahawks, 01/05/08)	6
INTERCEPTIONS VARDS CAINED	5
INTERCEPTIONS - YARDS GAINED	PUNT RETURNS - YARDS GAINED
Most Yards Gained, Career 133 Darrell Green	
77 Jarren Green	Most Yards Gained, Career 204 Brian Mitchell
67	164Mike Nelms
07	102 Darrell Green
Most Yards Gained, Game	
77	Most Yards Gained, Game
72 Darrell Green vs Rams	70 Brian Mitchell vs Vikings
56 Brad Edwards vs Bills	60 Mike Nelms vs Lions
INTERCEPTIONS TOLICLIPOWNS	56 Nick Giaquinto vs Rams
INTERCEPTIONS - TOUCHDOWNS	Longest Punt Return
Most Touchdowns, Career	34 Darrell Green vs Raiders
2	15 Brian Mitchell vs Buccaneers
1	13 Antonio Brown vs Buccaneers
1	

Most Touchdowns, Game

PUNT RETURNS - AVG. YARDAGE	KICK RETURNS - TOUCHDOWNS
Highest Average, Career (min. 10 returns)	Most Touchdowns, Career
11.3 Brian Mitchell	1Brian Mitchell
10.3 Mike Nelms	
	Most Touchdowns, Game
Highest Average, Game	1* Brian Mitchell vs Buccaneers01/15/00
23.3 Brian Mitchell vs Vikings	
20.0 Mike Nelms vs Lions	FUMBLES
18.7 Nick Giaquinto vs Rams	
	Most Fumbles, Career 2Stephen Davis
PUNT RETURNS - TOUCHDOWNS	2
Most Touchdowns, Career	2 Dian viididi
1	Most Fumbles, Game
	2
Most Touchdowns, Game	
1*	YARDS RETURNING FUMBLES
KICKOFF RETURNS	Longest Fumble Return
	49 Mike Bass vs Dolphins
Most Kickoff Returns, Career	
14	FUMBLE RETURN TOUCHDOWNS
9	Most Touchdowns, Career
9 Aiviii Garrett	3 Brad Dusek
Most Kickoff Returns, Game	3
6	Caraca ranno di Seria
6 Eddie Brown vs Vikings	CACVC
5 Alvin Garrett vs Raiders	SACKS
	Most Sacks, Career
KICK RETURNS - YARDS GAINED	10.0 Charles Mann
	8.0 Dexter Manley
Most Yards Gained, Career	7.0 Fred Stokes
353 Brian Mitchell	V
308 Mike Nelms	Most Sacks, Game
178 Alvin Garrett	3.5
Most Yards Gained, Game	3.0 Fred Stokes vs Vikings
176 Rock Cartwright vs Seahawks	3.0
170 Speedy Duncan vs 49ers	3.0 Charles Haini vs Bears
136 Eddie Brown vs Vikings	INTERCEPTIONS DV
8	INTERCEPTIONS BY
Longest Return	Most Interceptions, Career
100t Brian Mitchell vs Buccaneers	6
	4Barry Wilburn
KICK RETURNS - AVG. YARDAGE	
	Most Interceptions, Game
Highest Average, Career (min. 10 returns)	2 Four times(Last: LaRon Landry vs Seahawks, 01/05/08)
25.2 Brian Mitchell	
23.7 Mike Nelms	
Highest Average Came (min 2 returns)	
Highest Average, Game (min. 3 returns) 56.7* Speedy Duncan vs 49ers	
30.7 Special Duncan vs 47c18	

TOP TENS - CAREER

	C	AMEC DI AMED		DIIG		
		AMES PLAYED			IING TOUCHDOV	
		YEARS	•		YEARS	
1		1983-02		John Riggins	1976-85	79
2		1979-94	I =		2004-10	
3		1980-93			1996-02	
4		1975-88	-		1995-98	
5		1964-77			1969-76	
6		1979-92			1985-87	
7		1965-78			1989-93	
8		1980-83			1932-37	
9		1974-86			1957-64	
10	Mike Bragg	1968-79	172	t Andy Farkas	1938-44	21
		SCORING	10		1989-91	21
		SPTSTD PA]	PASSING YARDS	
1		36 1206 0 41		PLAYERYE	ARS YDSATT COM	PPCTTDIN
2		94 787 0 26		Joe Theismann 197	74-8525,2063,6022,044	56.7 160 13
3	Charley Taylor 1964-7	77 540 90	0 0 2	Sonny Jurgensen 196	54-7422,5853,1551,831	58.0 179 11
4	John Riggins1976-8	35 510 85			37-5221,886 2,995 1,693	
5		73 475 0 17			38-9315,928 2,207 1,244	
6		93 65			71-7812,3521,791953.	
7		77 360 60			06-0910,860 1,637 1,002	
8t		2 58			94-989,769 1,422744	
8t		5458			61-638,306 1,092531.	
10		76 55			52-598,068 1,104539	
	•				35-877,445 1,017517.	
		L TOUCHDOW	N 5		SSING ATTEMPTS	
1		YEARS			YEARS	
1 2		1976-85				
			I		1974-85	
3		1980-93	[=		1964-74	
4		1965-77			1937-52	
5t		1985-92	I		1988-93	
5t		1947-54			1971-78	
7		1969-76	I		2006-09	
8		1962-68			1994-98	
9		2004-10			1952-59	
10t		1996-02			1961-63	
10t		2005-13	48		1985-87	
	RU	ISHING YARDS		PA	SS COMPLETION	S
	PLAYER YEA	RS YDS ATT	AVGLG TD	PLAYER	YEARS	COMJ
1	John Riggins1976-	85 1,988	.3.866t79	Joe Theismann	1974-85	2,044
2	Clinton Portis2004-	10 1,667	.4.1 78 46		1964-74	
3	Larry Brown1969-	76 1,530	.3.875t35		1937-52	
4	Stephen Davis 1996-	02 1,383			1988-93	
5	Terry Allen1995-	981,043	. 3.9 49t 37 5		2006-09	
6		.93990			1971-78	
7		.37839			1994-98	
8		78878	• · · · · · · · · · · · · · · · · · · ·		1999-00	
9		.09776			2004-06	
10		-64775			1952-59	
		HING ATTEMPT			ING TOUCHDOW	
		YEARS				
1					YEARS	
1		1976-85	I		1937-52	
2		2004-10			1964-74	
3		1969-76			1974-85	
4		1996-02			1971-78	
_		1995-98			1988-93	
5		1989-93	990 6		1952-59	
6			0.50			
6 7	Mike Thomas	1975-78			2006-09	
6 7 8	Mike ThomasCliff Battles	1975-78 1932-37	839 8	Gus Frerotte	1994-98	48
6 7	Mike Thomas	1975-78	839 8 776 9	Gus Frerotte Norm Snead		48 46

TOP TENS - CAREER

	RF	CEIVING YARDS	
	PLAYER	YEARS	YDS.
1	Art Monk	1980-93	12,026
2	Charley Taylor	1964-77	9,110
3	Gary Clark	1985-92	8,742
4	•	2005-13	
5	Bobby Mitchell	1962-68	6,492
6	Ricky Sanders	1986-93	5,854
7		1965-77	
8	•	1947-54	
9		2004-12	
10		1995-01	

	RECEI HONS				
	PLAYER	YEARS	.REC	. YDS AVG LG TD	
1	Art Monk	. 1980-93	888	.12,026 13.5 79t 65	
2	Charley Taylor	. 1964-77	649	9,110 14.0 88t79	
3	Santana Moss	. 2005-13	571	7,751 13.6 78t47	
4	Gary Clark	. 1985-92	549	8,742 15.9 84t58	
5	Chris Cooley	. 2004-12	429	4,711 11.0 66t 33	
6	Jerry Smith	. 1965-77	421	5,496 13.1 56 60	
7	Ricky Sanders	. 1986-93	414	5,8547136	
8	Bobby Mitchell	. 1962-68	393	6,492 16.5 99t49	
9	Michael Westbrook	. 1995-01	277	4,280 15.5 76t 24	

RECEIVING TOUCHDOWNS PLAYER. YEARS. TD 1 Charley Taylor 1964-77 79 2 Art Monk 1980-93 65 3 Jerry Smith 1965-77 60 4t Gary Clark 1985-92 58 4t Hugh Taylor 1947-54 58 6 Bobby Mitchell 1962-68 49 7 Santana Moss 2005-12 47 8 Ricky Sanders 1986-93 36

 Chris Cooley
 2004-12
 33

 Michael Westbrook
 1995-01
 24



SACKS (SINCE 1982)					
	PLAYER	YEARS	SACKS		
1	Dexter Manley	1981-89	*91		
2	Charles Mann	1983-93	82		
3	Monte Coleman	1979-94	*43.5		
4	Ken Harvey	1994-98	41.5		
5		2009-13			
6	Dave Butz	1975-88	*35.5		
7	Andre Carter	2006-10	34		
8	Bruce Smith	2000-03	29		
9	Darryl Grant	1981-90	*27		
10t		1988-92			
10t	Ryan Kerrigan	2011-13	24.5		
	* Incomplete Data (stat was not tracked during some included years)				

		INTER	CEPT	IONS		
	PLAYER	YEARS	INT	YDS	AVG	LG TD
1	Darrell Green	1983-02	54	621	11.5	*83t6
2	Brig Owens	1966-77	36	686	19.1	*60t3
3	Sammy Baugh	1937-52	*31	*491	*15.8	*740
4	Mike Bass	1969-75	30	478	15.9	68t3
5	Joe Lavender	1976-82	*29	*338	*11.7	*51t1
6	Paul Krause	1964-67	28	333	11.9	431
7t	Pat Fischer	1968-77	27	412	15.3	*671
7t	Mark Murphy	1977-84	27	282	10.4	*480
9	Ken Houston	1973-80	24	248	10.3	*370
10	DeAngelo Hall	2008-13	23	369	16.0	92t3

FIEL	D GOAL FERCEN.	IAGE
PLAYER	YEARS	PCT. (min. 50 att.)
Shaun Suisham	2006-09	80.2 (81-101)
John Hall	2003-06	78.3 (54-69)
Brett Conway	1998-02	75.4 (52-69)
Graham Gano	2009-11	73.8 (36-59)
Scott Blanton	1996-98	73.3 (44-60)
Chip Lohmiller	1988-94	71.4 (175-245)
Mark Moseley	1974-86	66.2 (263-397)
Curt Knight	1969-73	57.7 (101-175)
Sam Baker	1953-59	56.3 (54-96)
Charlie Gogolak	1966-68	56.1 (32-57)
	PLAYER	PLAYER YEARS Shaun Suisham 2006-09 John Hall 2003-06 Brett Conway 1998-02 Graham Gano 2009-11 Scott Blanton 1996-98 Chip Lohmiller 1988-94 Mark Moseley 1974-86 Curt Knight 1969-73 Sam Baker 1953-59 Charlie Gogolak 1966-68

	J	FIELD GOALS MADE	
	PLAYER	YEARS	FG
1	Mark Moseley	1974-86	263
2		1988-94	
3		1969-73	
4		2006-09	
5	Graham Gano	2009-11	59
6t	Sam Baker	1953-59	54
6t	John Hall	2003-06	54
8	Brett Conway	1998-02	52
9		1996-98	
10	Bob Khayat	1960-63	38
		PUNTING AVERAGE	

	1	UNTING AVERAGE	L'
	PLAYER	YEARS	AVG. (min. 50 punt)
1		1937-52	
2		1993-94	
3		2004	
4	Matt Turk	1995-99	43.8
5	Sam Baker	1953-59	43.4
6	Sav Rocca	2011-13	42.9
7t	Steve Cox	1985-88	42.0
7t	Eagle Day	1950-60	42.0
7t		1963-70	
10	Ryan Plackemeier	2008	41.7

TOP TENS - CAREER

PUNTING YARDS PLAYER YEARS YDS. Mike Bragg 1968-79 35,746 Matt Turk 1995-99 16,981 Sammy Baugh 1937-52 15,245 Pat Richter 1963-70 14,183 Sam Baker 1953-59 9,673 Derrick Frost 2005-07 9,617 Sav Rocca 2011-13 9,352

		PUNTS	
	PLAYER	YEARS	PUNTS
1	Mike Bragg	1968-79	896
2		1995-99	
3t	Sammy Baugh	1937-52	338
3t	Pat Richter	1963-70	338
5	Derrick Frost	2005-07	232
6	Sam Baker	1953-59	223
7	Bryan Barker	2001-03	222
8	Sav Rocca	2011-13	218
9	Jeff Hayes	1982-85	211
10	Steve Cox	1985-88	196

 Bryan Barker
 2001-03
 9,048

 Steve Cox
 1985-88
 8,238

 Jeff Hayes
 1982-85
 8,232

KICKOFF RETURN YARDS PLAYER YEARS YDS KR AVG LG TD 1 Brian Mitchell 1990-99 9,586 421 22.8 101t 2 2 Rock Cartwright 2002-09 5,332 222 24.4 100t 1 3 Mike Nelms 1980-84 4,128 175 23.6 84 0 4 Dick James 1956-63 3,949 155 25.5 72 0 5 Brandon Banks 2010-12 2,856 119 24.0 96t 1 6 Rickie Harris 1965-70 2,326 102 22.8 54 0 7 Eddie Saenz 1946-51 2,191 93 23.6 94t 2 8 Ladell Betts 2002-09 2,062 86 24.0 94t 1 9 James Thrash 1997-00,04-09 1,903 85 22.5

	PU	NT RE	TURN Y	(AR)	DS		
	PLAYER	. YEARS	YDS	PR	AVG	LG	TD
1	Brian Mitchell	1990-99	3,476	317	11.0	84t	7
2	Mike Nelms	1980-84	1,948	212	9.2	75t	2
3	Eddie Brown	1975-77	1,150	111	10.4	*71t	1
4	Rickie Harris	1965-70	1,005	119	8.4	86t	3
5	Brandon Banks	2010-12	937	100	9.4	55	0
6	Antwaan Randle El	2006-09	907	129	7.0	87t	1
7	Dick James	1956-63	794	98	8.1	39	0
8	Eddie Saenz	1946-51	643	59	10.9	*32	0
9	Andy Farkas	1938-44	*630	*52	*12.1	*59	1
10	Darrell Green	1983-02	611	51	12.0	*37	0





TOP TENS - SEASON

			SCORIN	NG.						PAS	SING	YAR	DS		
	DI AIVED	TIP 4 P			D. H.	TOM.	. DII		DI AVIED					mp.	X 2 2 2 2 2 2 2 2 2 2 2 2 2 2 2 2 2 2 2
	PLAYER							١.	PLAYER						
1	Mark Moseley							1	Jay Schroeder						
2	Chip Lohmiller	1991	149	0	56	31	0	2	Brad Johnson						
3	John Riggins							3	Mark Rypien						
4	Chip Lohmiller	1990	131	0	41	30	0	4	Sonny Jurgensen						
5	Chip Lohmiller	1989	128	0	41	29	0	5	Joe Theismann						
6	Terry Allen							6	Jason Campbell						
7t	Chip Lohmiller							7	Joe Theismann						
7t	Mark Moseley							8	Mark Rypien						
9t	Graham Gano							9	Gus Frerotte						
9t	Scott Blanton (R)	1996	118	0	40	26	0	10	Trent Green	1998	3,441	509	278	23	11
	Т	OTAI	TOUC	HDOV	WNS					PASSI	NG A	ΓΤΕΝ	MPTS		
	PLAYER						TD		PLAYER						ATT
1	John Riggins							1	Jay Schroeder						
2	Terry Allen							2	Brad Johnson		1999)			519
3	George Rogers							3	Trent Green						
4	Stephen Davis		1999				. 17	4	Sonny Jurgensen						
5	Charley Taylor							5	Jason Campbell						
6t	Larry Brown							6	Jason Campbell						
_	John Riggins							7	Joe Theismann						
6t	John Riggins							8	Mark Rypien						
8t	Alfred Morris								Joe Theismann	•••••	100		•••••		4/9
8t								9	Joe Theismann	•••••	1984	t \	•••••		4//
10t	Six players tied					•••••	. 12	10	Mark Rypien						4/0
		RU	SHING Y	YARD	S]	PASS (COMF	LETI	ONS		
	PLAYER	YEAR	YDS	ATT.	AVC	LG	TD		PLAYER		YEAI	RS			. COMP.
1	Alfred Morris							1	Jason Campbell						
2	Clinton Portis							2	Brad Johnson		1999)			316
3	Clinton Portis							3	Jason Campbell						
4	Stephen Davis							4	Joe Theismann						
5	Stephen Davis							5	Sonny Jurgensen						
6	Terry Allen							6	Joe Theismann						
7	John Riggins							7	Mark Rypien						
	Stephen Davis	2000	1,34/	٥/٥. مورد	ا 3.0 م م	44	24	0	Trent Green						
8								8							
9	Clinton Portis Terry Allen	2004	1,315	343 .	3.8	641	5	9t	Jay Schroeder Joe Theismann						
10	•					28	10	9t	•						2/6
			IING AT										OWNS		
	PLAYER								PLAYER						
1	John Riggins		1983				375	1	Sonny Jurgensen						
2	Stephen Davis		2001				356	2	Joe Theismann		1983	;			29
3	Clinton Portis		2005				352	3t	Sonny Jurgensen		1966				28
4	Terry Allen		1996				347	3t	Mark Rypien		1991				28
5	Clinton Portis		2004				343	5	Sammy Baugh		1947	⁷			25
6	Clinton Portis		2008				342	6t	Brad Johnson						
7	Terry Allen		1995				338	6t	Sonny Jurgensen						
8	Alfred Morris (R)							6t	Joe Theismann						
9	Stephen Davis							9t	Sammy Baugh						
10	John Riggins							9t	Mark Brunell						
10							327	9t	Trent Green						
	RU	ISHIN	IG TOU	CHDC)WN	S		9t	Sonny Jurgensen						
	PLAYER		VEAR				TD	9t	Billy Kilmer						
1	John Riggins							1	2111 ₁ 10111101						20
2	Terry Allen														
3	George Rogers														
4	Stephen Davis														
5	John Riggins														
6t	John Riggins														
6t	Alfred Moris														
8t	Stephen Davis														
8t	Clinton Portis														
8t	Clinton Portis		2007				. 11								

TOP TENS - SEASON

					~		
		PASSER RATING			S	ACKS (SINCE 198	32)
		YEAR				YEAR	
1		1945		1		1986	
2		2012		2		1985	
3		1991		3		1985	
4 5		1983		4t 4t		1994	
6		1947		6		2000	
7	Ine Theirmann	1982	91.3	7t		1983	
8		1999		7t		1991	
9		1989		9t		2009	
10	Sonny Jurgensen	1967	87.3	9t		2009	
	, , ,	ECEIVING YARDS		9t	LaVar Arrington	2002	11.0
				9t	Dexter Manley	1983	11.0
1		YEAR		9t	Rich Owens	1996	11.0
1		2005				INTERCEPTION	S
2		1903				YEAR	
4		1962		1		1948	
5	Art Monk	1984	1.372	2		1964	
6		2013		3		1943	
7		1991		4		1953	
8		1986		5t		1954	
9	Gary Clark	1989	1,229	5t	Mark Murphy	1983	9
10	Art Monk	1985	1,226	5t		1979	
		RECEPTIONS		5t		1987	
				9t		1971	
		YEAR		9t		1956	
1		2013		9t		1967	
2		1984		9t		1976	
3		2010		9t		1968	
4 5		2004			FIELI	D GOAL PERCEN	TAGE
6		1989			DI AVER	YEAR	PCT (min 1 FGA/G
7		2005		1		1982	
8		2008		2		2012	
9		2003		3	Shaun Suisham	2009	85.7 (18-21)
10	Larry Centers	2000	81	4	Shaun Suisham	2007	82.9 (29-35)
	DECEL	VING TOUCHDO	WNIC	5		2013	
				6		1996	
		YEAR		7	•	2001	
1t		1988		8		1984	
lt		1967		9		1951	
lt		1966		10t		2003	
1t 5		1952		101	•	1979	
5 6t	•	1962 1991			Fl	IELD GOALS MA	DE
6t		1964			PLAYER	YEAR	FG
8t		1989		1		1983	
8t		1966		2t		2011	
8t		2005		2t		1991	
8t	Pat Richter	1968	9	4t		1990	
8t		1969		4t	Chip Lohmiller	1992	30
8t		1970		6t		1971	
8t		1967		6t		1989	
8t		1949		6t		2007	
8t		1950		9		1995	
8t	iviichaei Westbrook	1999	9	10t		1996	
				10t 10t		2001	
				101	onaun Juishalli		∠0

TOP TENS - SEASON

	DI		
	PU	INTING AVERAC	j E
	PLAYER	YEAR	AVG.
1	Sammy Baugh	1940	51.4
2	Sammy Baugh	1941	48.7
3		1942	
4		1943	
5		1959	
5		1958	
t'	Matt Turk	1997	45.1
t	Matt Turk	1996	45.1
ť		1946	
0		1994	
	NET	PUNTING AVER	AGE
	PLAYER	YEAR	AVG.
t	Matt Turk	1997	39.2
t	Matt Turk	1996	39.2
t	Sav Rocca	2011	39.0
t	Matt Turk	1998	39.0
	Matt Turk	1995	37.7
	Reggie Roby	1993	37.2
	00 1	2012	
		2009	
t		2006	
t		2005	
		UNTING YARDS	
		YEAR	
	1	2004	
		1998	
		1978	
		1997	-
		1964	······································
		2001	
		1994	
		2013	
		1976	
0	Mike Bragg	1977	3,502
		PUNTS	
	PLAYER	YEAR	PUNTS
t		1978	
t		2004	
·		1998	
t		1977	
t.		1964	
t		2001	
t		1976	
ı		1976	
	WHE COMMEN	170U	85

	KICKO	OFF RE	TURN	AVER	AGE	
	PLAYER	YEAR	AVG	ATT	YDS	LG TD
1	Mike Nelms					
2	Dick James	1961	29.4	21	617	480
3	Larry Jones (R)	1974	29.2	23	672	102t1
4	Herb Mul-Key	1973	28.1	36	1,011	97t1
5	Joe Scudero					
6	Dick James					
7	Dick James					
8	Eddie Saenz					
9	Speedy Duncan					
10	Dale Atkeson (R)	1954	26.0	24	623	99t1
	KICK	COFF R	ETURN	N YAF	RDS	
	PLAYER		YEAR			YARDS
1	Rock Cartwright					
2	Brian Mitchell					
3	Brian Mitchell		1995			1,408
4	Rock Cartwright		2007			1,339
5	Brian Mitchell		1998			1,337
6	Rock Cartwright		2008			1,307
7	Brian Mitchell					
8	Brandon Banks					
9	Brandon Banks (R)					
10	Michael Bates		2001			1,150
	PUN	T RET	URN A	VERA	GE	
	PLAYER	YEAR	ATT	YDS	AVG	LG TD
1	Johnny Williams (R)	1952	24	366	15.3	74t2
2	Brian Mitchell	1994	32	452	14.1	78t2
3	Eddie Brown					
4	Brian Mitchell	1001	4.5			60± 2
5		1 / / / 1	45	600	13.3	091
-	Eddie Saenz	1947	24	308	12.8	300
6	Brian Mitchell	1947 1995	2425	308 315	12.8 12.6	300 59t1
6 7	Brian Mitchell Eric Metcalf	1947 1995 2001	24 25 33	308 315 412	12.8 12.6 12.5	300 59t1
6 7 8	Brian Mitchell Eric Metcalf Rickie Harris (R)	1947 1995 2001 1965	24 25 33	308 315 412 377	12.8 12.6 12.5 12.2	300 59t1 89t1
6 7 8 9	Brian Mitchell Eric Metcalf Rickie Harris (R) Steve Bagarus (R)	1947 1995 2001 1965	24 25 33 31 21	308 315 412 377 251	12.8 12.6 12.5 12.2	300 59t1 89t1 57t1 280
6 7 8	Brian Mitchell Eric Metcalf Rickie Harris (R)	1947 1995 2001 1965	24 25 33 31 21	308 315 412 377 251	12.8 12.6 12.5 12.2	300 59t1 89t1 57t1 280
6 7 8 9	Brian Mitchell Eric Metcalf Rickie Harris (R) Steve Bagarus (R) Dan Sandifer (R)	1947 1995 2001 1965 1948	24 25 33 31 21	308 315 412 377 251 236	12.8 12.6 12.5 12.2 12.0 11.8	300 59t1 89t1 57t1 280
6 7 8 9	Brian Mitchell Eric Metcalf Rickie Harris (R) Steve Bagarus (R) Dan Sandifer (R)	1947	24 25 33 21 20	308 315 412 377 251 236	12.8 12.6 12.5 12.2 12.0 11.8	30059t189t157t1280350
6 7 8 9	Brian Mitchell	19471995	24 25 33 31 21 20 20 20	308 315 412 377 251 236 YARI	12.8 12.6 12.5 12.2 12.0 11.8	30059t189t157t1280350
6 7 8 9 10	Brian Mitchell	1947	24 25 33 21 20 20 20 	308 315 412 377 251 236 YARI	12.8 12.6 12.5 12.2 12.0 11.8	30059t189t157t1280350
6 7 8 9 10	Brian Mitchell	19471995	24 25 33 21 20 20 20 	308 315 412 377 251 236 YARI	12.8 12.6 12.5 12.2 12.0 11.8	30059t189t157t1280350
6 7 8 9 10	Brian Mitchell	1947 1995 2001 1965 1945 NT RE	24	308 315 412 377 251 236 YARI	12.8	30059t189t157t1280350 YARDS646600506492
6 7 8 9 10	Brian Mitchell	1947 1995 20011965 1945 1948 NT RE	24	308 315 412 377 251 236 YARI	12.8	30059t189t157t1280350 YARDS646600506492487
6 7 8 9 10 1 2 3 4 5 6t	Brian Mitchell	1947 1995 20011965 1945 1948 NT RE	24	308 315 412 377 251 236 YARI	12.8	30059t189t157t1280350 YARDS646600506492487452
6 7 8 9 10 1 2 3 4 5 6t 6t	Brian Mitchell	1947 1995 20011965 1945 1948 NT RE	242533312020	308 315 412 377 251 236 YARI	12.8	30059t189t157t1280350 YARDS646600506492487452
6 7 8 9 10 1 2 3 4 5 6t	Brian Mitchell	1947 1995 20011965 1945 1948 NT RE		308 315 412 377 251 236 YARI	12.8	30059t189t157t1280350 YARDS646600506492487452