

2014 WEEKLY GUIDE



WEEK 12 REDSKINS AT 49ERS Nov. 23, 2014





WASHINGTON REDSKINS

GAME RELEASE

21300 Redskin Park Drive | Ashburn, VA 20147 | 703.726.7000 @Redskins | www.redskins.com | media.redskins.com



REGULAR SEASON - WEEK 12 WASHINGTON REDSKINS (3-7) at SAN FRANCISCO 49ERS (6-4)



Sunday, Nov. 23 — 4:25 p.m. ET Levi's Stadium (68,500) — Santa Clara, Calif.

REDSKINS HEAD WEST FOR WEEK 12 BATTLE WITH 49ERS

The Redskins will travel to the West Coast in Week 12 for their Levi's Stadium debut against the San Francisco 49ers. Kickoff is set for 4:25 p.m. ET.

The Redskins enter the game ranked tied for seventh in the NFL in total offense (380.4 yards per game) and 10th in the league in total defense (332.9 yards allowed per game). The Redskins are one of only two teams in the NFL to rank in the Top 10 in both categories, joining the defending AFC champion Denver Broncos.

If the Redskins maintain their Top 10 ranking in both total offense and total defense, it would represent the first time the organization had done so since its Super Bowl championship season in 1991. That year, the Redskins the finished the season boasting the NFL's fourth-ranked offense and the league's third-ranked defense in terms of yardage.

Sunday's game is expected to feature a matchup of two of the league's most dependable starting running backs. Redskins running back Alfred Morris has started 42 consecutive games for Washington, the second longest active streak by an NFL running behind only San Francisco's Frank Gore (54).

MEDIA CENTER

 Tony Wyllie
 Senior Vice President
 wylliet@redskins.com

 Daniel Sampson
 Asst. Director of Communications
 sampsond@redskins.com

 Ross Taylor
 Communications Manager
 taylorr@redskins.com

 Susanna Nickell
 Corporate Communications
 nickells@redskins.com

MEDIA INFORMATION:

Media Guide and Online Media Portal: http://redskins.1stroundmediagroup.com

MEDIA AVAILABILITY (SUBJECT TO CHANGE):

Wednesday (11/19): 11:30 a.m: Robert Griffin III available at the podium

1 p.m.: Practice

Open Locker Room directly following practice

Jay Gruden available at the podium San Francisco 49ers Conference Calls 3:20 p.m. ET: Head Coach Jim Harbaugh

3:40 p.m. ET: QB Colin Kaepernick

Thursday (11/20): 11:25 a.m.: Practice

Open Locker Room directly following practice

Jay Gruden available at the podium

Jim Haslett available coming off the field following practice

Friday (11/21): 11:10 a.m.: Practice

Open Locker Room directly following practice

Jay Gruden available at the podium

Sean McVay available coming off the field following practice

Saturday (11/22): No Media Availability

Sunday (11/23): 4:25 p.m.: Washington Redskins at San Francisco 49ers

GAME CENTER

SERIES HISTORY: Redskins trail overall series, 10-19-1

Redskins trail regular season series, 9-16-1 Last meeting: Nov. 25, 2013 (27-6, SF)

TELEVISION: CBS

Kevin Harlan (play-by-play)

Rich Gannon (color)

RADIO: Redskins Radio Network

Larry Michael (play-by-play) Sonny Jurgensen (color) Chris Cooley (analysis) Rick "Doc" Walker (sidelines)

Westwood One Sports Kevin Lee (play-by-play) Rod Woodson (color)







REDSKINS 2014 SCHEDULE/RESULTS

<u>PRESEASON</u>			
Date	Opponent	TV	Time/Result
Aug. 7 (Thu.)	vs. NEW ENGLAND PATRIOTS	NBC4/CSN	23-6 W
Aug. 18 (Mon.)	vs. CLEVELAND BROWNS	ESPN	24-23 W
Aug. 23 (Sat.)	at Baltimore Ravens	NBC4/CSN	23-17 L
Aug. 28 (Thu.)	at Tampa Bay Buccaneers	NBC4/CSN	24-10 W

REGULAR SEASON

Opponent	TV	Time/Result
at Houston Texans	FOX	17-6 L
vs. JACKSONVILLE JAGUARS	CBS	41-10 W
at Philadelphia Eagles	FOX	37-34 L
vs. NEW YORK GIANTS #	CBS/NFL	45-14 L
vs. SEATTLE SEAHAWKS #	ESPN	27-17 L
at Arizona Cardinals	FOX	30-20 L
vs. TENNESSEE TITANS	CBS	19-17 W
at Dallas Cowboys #	ESPN	20-17 (OT) W
at Minnesota Vikings	FOX	29-26 L
BYE		
vs. TAMPA BAY BUCCANEERS	FOX	27-7 L
at San Francisco 49ers	CBS	4:25 p.m.*
at Indianapolis Colts	FOX	1:00 p.m.*
vs. ST. LOUIS RAMS	FOX	1:00 p.m.*
at New York Giants	FOX	1:00 p.m.*
vs. PHILADELPHIA EAGLES	TBD	TBD
vs. DALLAS COWBOYS	FOX	1:00 p.m.*
	at Houston Texans vs. JACKSONVILLE JAGUARS at Philadelphia Eagles vs. NEW YORK GIANTS # vs. SEATTLE SEAHAWKS # at Arizona Cardinals vs. TENNESSEE TITANS at Dallas Cowboys # at Minnesota Vikings BYE vs. TAMPA BAY BUCCANEERS at San Francisco 49ers at Indianapolis Colts vs. ST. LOUIS RAMS at New York Giants vs. PHILADELPHIA EAGLES	at Houston Texans vs. JACKSONVILLE JAGUARS at Philadelphia Eagles vs. NEW YORK GIANTS # vs. SEATTLE SEAHAWKS # at Arizona Cardinals vs. TENNESSEE TITANS at Dallas Cowboys # at Minnesota Vikings BYE vs. TAMPA BAY BUCCANEERS at Indianapolis Colts vs. ST. LOUIS RAMS at New York Giants vs. PHILADELPHIA EAGLES FOX VS. POX VS. PHILADELPHIA EAGLES TOX CBS

All times Eastern # Nationally televised
Home games bolded Homecoming Game

* Subject to flexible scheduling





ALUMNI CENTER

Formally organized in 1958, the Washington Redskins Alumni Association was the first organization of its kind in the country. The organization spearheaded the alumni movement among former professional football players and was the model for other alumni groups that later formed in all NFL cities. Now entering its 56th year, the Alumni Association continues to celebrate those who have contributed to more than eight decades of Redskins football dating back to the

team's inception in 1932.

The primary objectives of the Redskins Alumni are promoting a continuing interest in current and past players of the Washington Redskins, as well as promoting and fostering interest and funding for charitable purposes. With respect to the latter, the alumni conduct fundraising events to raise money that can be donated to charitable organizations or used in other ways to help improve the quality of life for youth in the Greater Washington community.

Today, Redskins alumni continue to make their presence known throughout the community. As a very active chapter of the NFL Alumni Association, their motto is "Caring for Kids." In addition to the numerous events and appearances Redskins Alumni participate in throughout the year, they hold two major fundraising events of their own — the Redskins Alumni Charity Golf Classic, now in its 36th year, and the annual Washington Redskins Welcome Home Luncheon, now in its 53rd year.

The alumni have an office at Redskins Park and can be reached at 703-726-7488. Since his arrival in Washington in December of 2009, President/General Manager Bruce Allen has made it a priority to build a bridge to the franchise's historic past. During the Redskins' NFC East title-winning season in 2012, that mission came to the forefront as the team celebrated its 80th anniversary.

"This year, the Washington Redskins will be celebrating our 80th anniversary season. I'm proud to be with the franchise in our nation's capital, one with such a rich tradition and gloried past on and off the field," Allen said in a July 2012 column filling in for *Sports Illustrated's* Peter King. "The current Redskins players, coaches, fans and staff owe a big debt of gratitude to the people who have made the Redskins one of the flagship franchises in sports."

Throughout the 2012 offseason, the Redskins traversed the Washington D.C./Maryland/Virginia area as part of the team's 'Thank You Tour,' which brought players, coaches, alumni, cheerleaders, team officials and more to fans throughout the entire region to help celebrate the team's historic heritage.

That heritage continues to be honored amongst the game's elite, as in August 2011, former Redskin great Chris Hanburger was enshrined in the Pro Football Hall of Fame in Canton, Ohio. He was presented by his son, Chris. Hanburger was voted into the Hall after being a nominee of the seniors committee. In all, he waited 28 years to be elected.

Hanburger joined Darrell Green (2008), Art Monk (2008) and Russ Grimm (2010) to make four players who spent the majority of their careers with the Redskins to earn the honor in the past five years. In addition, former Redskins Bruce Smith (2009) and Deion Sanders (2011) have also been elected over that time. Hanburger said of his election to the Hall of Fame: "It's wonderful, I'm overwhelmed. It's just such a tremendous honor to even be nominated, let alone be voted in. You have to think about all of the men that played before I did, certainly the men that I played with and against, and then you look at the guys playing now. It's just a select few that make it in. I was fortunate to play with players on the Redskins defense that made it all work for me."

On Aug. 22, the Washington Redskins Charitable Foundation and Redskins Alumni Association held the 53rd annual Welcome Home Luncheon at the Gaylord National Resort and Convention Center in National Harbor, Md.



The annual event celebrates the burgundy and gold and kicks off each football season with Redskins players, coaches and alumni.

The Redskins Welcome Home Luncheon is annually the only event where fans and corporate partners have the chance to spend time with the entire Redskins team. Each table is guaranteed at least one player or coach seated with the attendees. Proceeds from the event benefit the youth programs of the Washington Redskins Charitable Foundation and Redskins Alumni Association.

The Redskins used the 2014 event to honor their players for contributions both on and off the field. Tackle Trent Williams earned the 2013 Bobby Mitchell Offensive Player of the Year award, cornerback DeAngelo Hall earned the 2013 Sam Huff Defensive Player of the Year award, quarterback Robert Griffin III won the 2013 Redskins Salute Award for his efforts with the military, and running back Alfred Morris accepted the 2013 Community Service Award.

Also among the Redskins Alumni Association's premier events is the team's annual Alumni Homecoming celebration, which the Redskins hosted in 2014 during the team's Week 7 win against Tennessee. Not including staff and coaches, players in attendance represented nearly 500 combined seasons of Redskins service, 77 combined Super Bowl appearances, 47 combined Super Bowl titles, 25 members of the 80 Greatest Redskins, 14 Redskins Ring of Famers and five Pro Football Hall of Famers. In addition, as announced by Allen at the Welcome Home Luncheon in August, the Redskins used the Alumni Homecoming celebration to induct Super Bowl XXVI MVP Mark Rypien as the 46th member of the team's Ring of Fame.

"Homecoming and Alumni Weekend is very special," Rypien said. "We get to honor those that played before us that paved the path, that showed us what it was like to be a Redskin. We get to honor those who played after us that represented this organization. And last night, and throughout this day today, I get to honor those that I played with. A piece of every one of those players is up there with me along with the 56,000 fans at RFK Stadium that cheered us to a Super Bowl and greatness."

WORLD CHAMPIONSHIP LEGACY

The Washington Redskins' five World Championships are tied for fifth-most in NFL history.

Franchise	Total	SB	NFL/AFL
1. Green Bay Packers	13	4	9
2. Chicago Bears	9	1	8
3. New York Giants	8	4	4
4. Pittsburgh Steelers	6	6	0
5t. Washington Redskins	5	3	2
5t. Dallas Cowboys	5	5	0
5t. San Francisco 49ers	5	5	0
8t. Detroit Lions	4	0	4
8t. Baltimore/Indianapolis Colts	4	2	2
8t. Cleveland Browns	4	0	4

Combined NFL/AFL Championships (1920-66) and Super Bowls (1967-2013)



WHAT TO WATCH FOR THIS WEEK

- The Redskins rushing for at least 150 yards in a second consecutive game for the first time since exceeding 150 yards in three straight games from Weeks 9-11 last season.
- The Redskins possessing the ball for 34 minutes or more for a second consecutive game for the first time since Weeks 2-3 this year.
 - The Redskins making their Levi's Stadium debut.
- The NFL's most dependable starting running backs facing one another. San Francisco's Frank Gore (54) and Washington's Alfred Morris (42) have the two longest active streaks for consecutive starts by NFL running backs.
- Kicker **Kai Forbath** maintaining the highest field goal percentage in team history among players with at least 50 field goal attempts (86.2 percent).
- Wide receiver **Pierre Garçon** recording two touchdown receptions to match his single-season best as a member of the Redskins (five in 2013).
 - **Garçon** compiling 38 receiving yards to reach 5,000 for his career.
 - Garçon catching 12 passes to reach 400 career receptions.
- Quarterback **Robert Griffin III** (38) recording one passing touchdown to tie or two passing touchdowns to surpass Jay Schroeder (39) for 10th-most in Redskins history.
- **Griffin III** (7,166) throwing for 280 yards to pass Jay Schroeder (7,445) for 10th-most in team history.
- **Griffin III** scoring a rushing touchdown to tie Eddie LeBaron, Mark Rypien and Norm Snead for fourth-most rushing touchdowns by a quarterback in Redskins history (eight).
- Running back **Roy Helu, Jr.** scoring a receiving touchdown in a second consecutive game for the first time in his career and scoring a touchdown of any kind in consecutive games for the first time since Weeks 12-13 of the 2011 season.
- Helu, Jr. registering another 30-yard reception. This season, Helu, Jr. has become the first Redskins running back in records available dating back to 1994 to record a reception of at least 30 yards in four games in a single season.
- Wide receiver **DeSean Jackson** improving upon his league-leading 20.5 yards per reception this season.
- **Jackson** recording four passes and 64 receiving yards to reach 400 career receptions and 7,000 career receiving yards, respectively.
- **Jackson** registering his sixth 100-yard receiving game this season to record six 100-yard games in one season by a single Redskins receiver for the fourth time since 1960 (Bobby Mitchell, 7 in 1962 and 6 in 1963; Art Monk, 6 in 1985).
- Jackson gaining 181 receiving yards to post the 28th 1,000-yard receiving season in team history. Jackson would become the fifth player to accomplish the feat in his first season in Washington (Bobby Mitchell in 1962, Henry Ellard in 1994, Laveranues Coles in 2003 and Santana Moss in 2005).
- **Jackson** adding to his league-leading totals in total touchdowns of 50-plus yards (20), receptions of 25-plus yards (85) and receptions of 50-plus yards (27) since entering the league in 2008.
- **Jackson** scoring another touchdown covering 50 yards or more to become the first member of the Redskins with four 50-yard touchdowns in a season since Santana Moss (four in 2005).
- **Jackson** recording a 50-plus yard touchdown to tie Ken Burrough and Devin Hester (21) for sixth-most total touchdowns of 50 yards or more in the NFL since the 1970 merger.
- Defensive end **Frank Kearse** (3.0), safety **Brandon Meriweather** (3.0) and linebacker **Keenan Robinson** (1.5) adding to their career highs

in sacks this season.

- Linebacker **Ryan Kerrigan** forcing a fumble to tie Ken Harvey (13) for the most forced fumbles by a member of the Redskins since 1994.
- **Kerrigan** recording two sacks to tie Andre Carter for seventh-most career sacks by a member of the Redskins since sacks became an official stat in 1982.
- **Kerrigan** recording one sack to match and/or 1.5 sacks to surpass his single-season career high (8.5) set previously in 2012 and 2013.
- Running back **Alfred Morris** maintaining the highest rushing average in team history (4.58).
- Morris recording multiple rushing touchdowns for a third time this season to match his career high (three multi-touchdown games in 2012).
- Morris rushing for 100 yards for the first time this season and the 11th time in his career.
- Morris recording another 70-yard rushing game. His 31 games with 70 or more rushing yards are the most in the NFL since he entered the league in 2012.
- Morris improving upon his career-best 104 receiving yards this season.
- Wide receiver **Santana Moss** scoring a touchdown to tie former teammate Clinton Portis for ninth-most total touchdowns in team history (49).
- Tight end Niles Paul adding to his 33 receptions and 446 receiving yards this season, already single-season career highs.
- Punter **Tress Way** continuing his league-leading pace of 48.9 yards per punt. If maintained, Way's average would rank second in team history, trailing only Sammy Baugh's full-season NFL record (51.4 yards per punt in 1940).
- Way recording a 60-yard punt to become the first Redskins punter to record a 60-yard punt in five games in a single season since Matt Turk (five in 1998).
- Fullback **Darrel Young** tying a career high with his fourth total touchdown of the season. Young had four touchdowns a season ago (three rushing, one receiving).

A WIN WOULD.

- ... give the Redskins their second road win of the season.
- ... represent the Redskins' second win against an NFC opponent this season.
- ... surpass the Redskins' win total from a season ago (three) with their fourth victory of the season.
- ... be the Redskins' first victory against an NFC West opponent since a 23-17 victory against the Seattle Seahawks on Nov. 27, 2011.
- ... represent the Redskins' first road win against the 49ers since Dec. 18, 2004.

ALL-TIME WINS

The Redskins have the fifth-most victories in NFL history, including both regular season and postseason play.

Franchise (Founded)	Total Wins
1. Chicago Bears (1920)	751
2. Green Bay Packers (1921)	735
3. New York Giants (1925)	688
4. Pittsburgh Steelers (1933)	609
5. Washington Redskins (1932)	591





HEAD COACH JAY GRUDEN

Jay Gruden was named the 29th head coach of the Washington Redskins on January 9, 2014.

Excluding interim coaches, Gruden, 46 at the time of his hiring, became the team's youngest head coaching hire since hiring eventual Pro Football Hall of Famer Joe Gibbs at 40 years of age in 1981. He became the first Redskins coach hired directly from an offensive coordinator role on another team since Nory Turner in 1994.

Before joining the Redskins, Gruden spent his previous three seasons as offensive coordinator for the Cincinnati Bengals. In his tenure in Cincinnati, the Bengals averaged 10 wins a season, making three consecutive playoff appearances and earning an AFC North championship in 2013. Members of the Bengals' offense accounted for seven Pro Bowl selections in his three seasons in Cincinnati.

Gruden was tasked with the development of quarterback Andy Dalton, a 2011 second-round pick. In three seasons together, Gruden helped Dalton to a 30-18 regular season record as a starter (.625), as Dalton's 30 wins in that time frame ranked tied for fifth-most among NFL quarterbacks. Dalton's 80 passing touchdowns rank third-most in NFL history for a quarterback in his first three seasons, trailing only Dan Marino (98) and Peyton Manning (85).

Prior to joining the Bengals, Gruden served two years with the Florida Tuskers of the United Football League from 2009-10. In 2009, Gruden served as offensive coordinator under current Redskins defensive coordinator Jim Haslett as the Tuskers compiled a 6-0 regular season record and earned a UFL championship game berth. In 2010, he assumed the roles of head coach and general manager and led the Tuskers to their second consecutive championship game appearance.

Gruden coached for seven seasons (2002-08) with the Tampa Bay Buccaneers, earning a Super Bowl championship ring as an offensive assistant in 2002. There he worked under his brother, Jon, then the Bucs' head coach, and current Redskins Executive Vice President/General Manager Bruce Allen, the Bucs' general manager from 2004-08. Gruden helped guide the Buccaneers to the team's first league championship, a 48-21 victory in Super Bowl XXXVII.

Gruden also ranks among the most outstanding players and coaches in the history of the Arena Football League, having won six combined league championships – four as a quarterback and two as a head coach. Gruden played quarterback (2002-03) and served as head coach (2004-08) of the AFL's Orlando Predators, all while simultaneously working as an offensive assistant with the Buccaneers. In all, Gruden served as head coach of the Predators for nine seasons (1998-2001 and 2004-08), leading the Predators to four championship game appearances and two league titles as a coach. During a two-year hiatus from coaching the Predators in 2002-03, he returned to the playing field as Orlando's quarterback, leading the Predators to playoff appearances in both seasons.

In his eight seasons as a player in the AFL, Gruden completed 1,673-of-2,775 passes (60.3 percent) for 21,578 yards with 398 touchdowns and 99 interceptions. In addition to his time with Orlando, he spent six seasons (1991-96) at quarterback for the Tampa Bay Storm, winning four AFL titles and being named MVP of ArenaBowl VII in 1993. He was also named the 1992 AFL Most Valuable Player and was honored with induction into the AFL Hall of Fame in 1999.

Gruden played quarterback for four seasons for former Redskins draft pick Howard Schnellenberger at the University of Louisville (1985-88) and was a two-time team MVP.

Gruden was born March 4, 1967 in Tiffin, Ohio. He and his wife, Sherry, have three sons — J.J., Joey and Jack.



Jay Gruden, 46 at the time of his hiring, became the youngest head coach hired by the Redskins on a non-interim basis since the team hired 40-year-old Joe Gibbs in 1981.

GRUDEN FOOTBALL TIMELINE

1985-88: Quarterback, University of Louisville1989: Student Assistant, University of Louisville

1990: Quarterback, Barcelona Dragons and Sacramento Surge ^

1990-91: Graduate Assistant, University of Louisville
1991-96: Quarterback, Tampa Bay Storm (AFL)
1997: Offensive Coordinator, Nashville Kats (AFL)
1998-2001: Head Coach, Orlando Predators (AFL)
2002-08*: Offensive Assistant, Tampa Bay Buccaneers

2002-03*: Quarterback, Orlando Predators 2004-08*: Head Coach, Orlando Predators

2009: Offensive Coordinator, Florida Tuskers (UFL)

2010: Head Coach, Florida Tuskers

2011-13: Offensive Coordinator, Cincinnati Bengals2014: Head Coach, Washington Redskins

^ World League of American Football

* Held jobs concurrently



THE GRUDEN FILE

GRUDEN BY THE NUMBERS

21,578

Career passing yards in the AFL

4,778

Career postseason passing yards in the AFL, third-most all-time

4,136

Passing yards by the 2013 Bengals, a team record

1999

Year of induction into the AFL Hall of Fame

430

Points scored by the 2013 Bengals, third-most in Cincinnati history

398

Career AFL passing touchdowns

84.0

Percentage of goal-to-go drives culminating in TDs for the 2013 Bengals, tops in the NFL $\,$

80

Andy Dalton passing TDs under Gruden, third-most in an NFL player's first three years

<u>13</u>

Combined years as a quarterback in the NCAA, WLAF and AFL

10

NFL seasons coaching with the Buccaneers (2002-08) and Bengals (2011-13)

6

Arena Bowl championships (four as a player, two as a coach)

<u>5</u>

NFL teams, including Gruden's Bengals, to make three playoff appearances from 2011-13

4

Ranking by the AFL on its 2012 list of the league's 25 Greatest Players

REDSKINS COACHING HISTORY

The Washington Redskins have had 28 different head coaches preside over 29 head coaching tenures in team history.

		<u> </u>	
]	1.	Lud Wray	1932
2	2.	Lone Star Dietz	1933-34
3	3.	Eddie Casey	1935
4	4.	Ray Flaherty	1936-42
Į.	5.	Arthur "Dutch" Bergman	1943
6	5.	Dudley DeGroot	1944-45
2	7.	A.G. "Turk" Edwards	1946-48
8	3.	John Whelchel	1949
9	9.	Herman Ball	1949-51
1	10.	Dick Todd	1951 (Interim)
j	11.	Earl "Curly" Lambeau	1952-53
]	12.	Joe Kuharich	1954-58
]	13.	Mike Nixon	1959-60
]	14.	Bill McPeak	1961-65
j	15.	Otto Graham	1966-68
j	16.	Vince Lombardi	1969
1	17.	Bill Austin	1970
j	18.	George Allen	1971-77
1	19.	Jack Pardee	1978-80
- 2	20.	Joe Gibbs**	1981-92
2	21.	Richie Petitbon	1993
2	22.	Norv Turner	1994-2000
2	23.	Terry Robiskie	2000 (Interim)
2	24.	Marty Schottenheimer	2001
2	25.	Steve Spurrier	2002-03
2	26.	Joe Gibbs**	2004-07
2	27.	Jim Zorn	2008-09
2	28.	Mike Shanahan	2010-13
2	29.	Jay Gruden	2014
_		<u> </u>	_

Pro Football Hall of Famers bolded and italicized.

PASSING RUSHING Year **Team** Comp Att **Pct** Yds Rating TD Int Att Yds TD 1991 Tampa Bay Storm 127 199 63.8 96.4 1504 26 11 17 55 2 1992 Tampa Bay Storm 188 107.6 50 305 61.6 2568 15 13 0 1993 Tampa Bay Storm 59.9 2526 99.9 15 187 312 41 14 15 1 1994 Tampa Bay Storm 206 56.0 98.1 49 12 368 2622 2 1995 Tampa Bay Storm 198 352 56.3 2787 100.2 45 11 20 7 0 1996 Tampa Bay Storm 274 61.9 3616 114.0 70 14 8 0 443 -14 2002 Orlando Predators 310 501 61.9 3621 101.1 68 20 7 -4 0 2 2003 Orlando Predators 183 295 62.0 2334 123.5 49 2 3 0 **TOTAL** 1673 2775 60.3 21578 105.7 398 99 92 130

HONORS: Most Valuable Player (1992), First-Team All-Arena (1992), All-Star Game (1993), First-Team All-Arena (1995), 10th Anniversary Team (1996), AFL Hall of Fame Inductee (1999), All-ArenaBowl Team (1999), Second-Team 15th Anniversary Team (2001), 20 Greatest Players - No. 4 (2006), 25 Greatest Players - No. 4 (2012)

ARENABOWL APPEARANCES: ArenaBowl V Champion (Quarterback, Tampa Bay Storm, 1991), ArenaBowl VII Champion* (Quarterback, Tampa Bay Storm, 1993), ArenaBowl XI Champion (Quarterback, Tampa Bay Storm, 1996), ArenaBowl XII Champion (Head Coach, Orlando Predators, 1998), ArenaBowl XIII Runner-up (Head Coach, Orlando Predators, 1999), ArenaBowl XIV Champion (Head Coach, Orlando Predators, 2000), ArenaBowl XX Runner-up (Head Coach, Orlando Predators, 2006)

* Named ArenaBowl VII Most Valuable Player

AFL COACHING RECORD: 93-61 (.604)



^{**} Considered both the 20th and 26th head coach in franchise history





LEAGUE LEADERS

Redskins Offense

- Ranks first in the NFL in yards after catch (1,659)
- Ranks first in the NFL in average yards after catch (7.1)
- Ranks second in the NFL in yards per first-down play (6.22)
- Ranks second in the NFC and third in the NFL in completion percentage (67.6%)
- Ranks tied for first in the NFC and tied for third in the NFL in longest pass reception (81 yards)
- Ranks tied for first in the NFC and tied for fourth in the NFL in 25+ yard passes (24)
- Ranks tied for second in the NFC and tied for fourth in the NFL in yards per play (6.0)
- Ranks third in the NFC and tied for fourth in the NFL in yards per reception (12.4)
- Ranks fourth in the NFC and fifth in the NFL in 10+ yard rushes percentage (12.6%)
- Ranks second in the NFC and tied for fifth in the NFL in yards per pass attempt (7.2)
- Ranks fourth in the NFC and sixth in the NFL in total yards on first-down plays (1,842)
- Ranks third in the NFC and seventh in the NFL in rushing touchdowns (10)
- Ranks fourth in the NFC and seventh in the NFL in net passing yards per game (270.8)
- Ranks fourth in the NFC and tied for seventh in the NFL in total net yards per game (380.4)
- Ranks fifth in the NFC and tied for ninth in the NFL in pass completions per game (23.4)
 - Ranks fifth in the NFC in yards per rush (4.20)
 - Ranks sixth in the NFC in 10+ yard rushes (33)
 - Ranks seventh in the NFC in rushing yards per game (109.6)
 - Ranks seventh in the NFC in first downs passing percentage (35.8%)

Redskins Defense

- Ranks first in the NFL in pass attempts allowed per game (32.3)
- Ranks first in the NFC and tied for second in the NFL in least first downs passing allowed (114)
- Ranks tied for second in the NFC and tied for fourth in the NFL in pass completions allowed per game (20.8)
- Ranks third in the NFC and sixth in the NFL in lowest 10+ yard rushes percentage allowed (8.0%)
- Ranks tied for third in the NFC and tied for seventh in the NFL in least 10+ yard rushes allowed (21)
- Ranks sixth in the NFC and ninth in the NFL in lowest first downs rushing percentage allowed (19.2%)
- Ranks fourth in the NFC and 10th in the NFL in lowest total net yards allowed (332.9)
- Ranks fifth in the NFC and 10th in the NFL in net passing yards allowed per game (228.7)
 - Ranks tied for fourth in the NFC in the NFL in sacks (25)
 - Ranks fifth in the NFC in rushing yards allowed per game (104.2)
 - Ranks sixth in the NFC in rushing touchdowns allowed (6)
 - Ranks seventh in the NFC in yards per rush allowed (3.99)

Redskins Special Teams

- Ranks first in the NFL in punting average (47.8)
- Ranks first in the NFL in longest punt (77 yards)
- Ranks fifth in the NFC in net punting average (40.0)

Redskins Players

- Kirk Cousins ranks first in the NFC and second in the NFL in passing yards per completion (13.57)
- Cousins ranks second in the NFL in yards per pass attempt (8.4)
- Cousins ranks tied for first in the NFC and tied for third in the NFL in longest pass completion (81t)
- Cousins ranks tied for fifth in the NFC and tied for 10th in the NFL in 25+ yard passes (17)
- Adam Hayward ranks tied for third in the NFL in special teams tack-les (10)
- Roy Helu Jr. ranks first in the NFL among running backs in 25+ yard receptions (5)
- Helu Jr. ranks third in the NFL among running backs in yards per reception (11.4)
 - Helu Jr. ranks third in the NFL in yards after catch average (12.7)
- Helu Jr. ranks second in the NFC and third in the NFL among running backs in receiving yards (366)
 - DeSean Jackson ranks first in the NFL in yards per reception (20.5)
- Jackson ranks tied for first in the NFC and tied for third in the NFL in longest reception (81t)
- Jackson ranks tied for second in the NFC and tied for fifth in the NFL in 25+ yard receptions (10)
- Jackson ranks fifth in the NFC and ninth in the NFL in receiving yards (819)
- Jackson ranks sixth in the NFC and 10th in the NFL in receiving yards per game (81.9)
- Ryan Kerrigan ranks fourth in the NFC and ninth in the NFL in sack yards (50.5)
- Kerrigan ranks fourth in the NFC in sacks (7.5)
- Alfred Morris tied for third in the NFC and tied for fifth in the NFL in rushing touchdowns (6)
- Morris ranks sixth in the NFC and seventh in the NFL in rushing attempts (172)
- Morris ranks fifth in the NFC and eighth in the NFL in rushing yards (701)
- Morris ranks sixth in the NFC and eighth in the NFL rushing attempts per game (17.2)
- Niles Paul ranks tied for first in the NFL among tight ends in 25+ yard receptions (5)
 Paul ranks second in the NFC and fifth in the NFL among tight ends
- in yards per reception (13.5)
 Paul ranks tied for fourth in the NFC and tied for ninth in the NFL
- among tight ends in receiving yards (446)
- Andre Roberts ranks first in the NFC and tied for third in the NFL in percentage of receptions caught for first downs (81.5%)
- Roberts ranks fifth in the NFC and 10th in the NFL in total return yards (536)
- Roberts ranks sixth in the NFC in punt return average (8.5)
- Keenan Robinson ranks sixth in the NFC and 10th in the NFL in total tackles (82)
- Trenton Robinson ranks tied for sixth in the NFC in special teams tackles (9)
 - Tress Way ranks first in the NFL in punting average (48.9)
 - Way ranks first in the NFL in longest punt (77)
- Way ranks fourth in the NFC and ninth in the NFL in net punting average (40.9)





NOTES FROM LAST GAME

The Redskins fell to the Tampa Bay Buccaneers, 27-7, in front of an announced crowd of 77,442 people at FedExField on Sunday.

The Redskins rushed for 155 yards, their second highest rushing total this season (191 vs. Jacksonville in Week 2).

The Redskins gained 5.0 yards per carry, the team's most since Week 1 at Houston (5.7).

The Redskins' defense held the Buccaneers to 48 yards on 21 carries. It marked the first time since Week 2 that the Redskins have held an opponent under 50 rushing yards in a game (25 yards vs. Jacksonville).

The Redskins have now held two separate opponents under 50 rushing yards in a single season for the first time since 2012 (Weeks 1 and 12).

Running back Alfred Morris posted a season-high 96 rushing yards on 20 carries.

With the performance, Morris (3,589) passed Cliff Battles (3,511) for seventh-most career rushing yards in team history.

Morris now has 783 career carries, passing Don Bosseler (775) and Ladell Betts (776) for ninth-most rushing attempts in team history.

Morris has posted 31 career games with at least 70 rushing yards, the most in the NFL since entering the league in 2012.

Morris gained 69 yards in the first half, his most productive output through two quarters since rushing for 75 yards in the first half at Atlanta in Week 15 last season.

Morris added a 24-yard reception in the second quarter, the second-longest of his career and his longest since a 26-yarder vs. the New York Giants in Week 4 this season.

Morris posted a career-high 36 yards on two receptions. His previous single-game high was 27 yards, set twice, including most recently in Week 4 this season.

Morris now has a career-high 104 receiving yards this season.

Running back Roy Helu, Jr. recorded his second career receiving touchdown, scoring on a 30-yard touchdown pass from Robert Griffin III.

The receiving touchdown was the second of Helu's career and his first since scoring via reception at Philadelphia in Week 17 of the 2011 season.

The 30-yard reception was Helu's fourth of the season, the most by a Redskins running back in a single season in records available back to 1994.

For Griffin III, the touchdown pass was his second of the season and the 38th of his career.

Griffin III completed 23-of-32 passes for 207 yards with one touchdown. He also added a season-high 41 rushing yards on six carries.

Returner Andre Roberts set career highs in kickoff returns (five) and kickoff return yardage (117).

Fullback Darrel Young recorded his career-high second fumble recovery of the season on a muffed punt in the second quarter. It was the third fumble recovery of Young's career.

Punter Tress Way punted four times with an average of 44.3 yards per punt. Way leads the NFL with an average of 48.4 yards per punt this season.

Linebacker Trent Murphy registered a sack-fumble on Buccaneers quarterback Josh McCown in the first quarter, the rookie's second sack of his career and first career forced fumble.

Defensive lineman Barry Cofield, Jr. made his return off of the Reserve/Injured Designated for Return list and recorded his first sack of the season in the fourth quarter. It was his first full sack since registering two sacks at Oakland in Week 4 last season.

Wide receiver Leonard Hankerson made his season debut, playing in his first game since sustaining an injury in Week 11 last season.



Running back Roy Helu, Jr. scored on a 30-yard reception against Tampa Bay, his first receiving touchdown since Week 17 of the 2011 season.

BUCCANEERS DEF. REDS	KINS, 1	27-7
	Buccaneers	Redskins
TOTAL FIRST DOWNS	12	20
By Rushing	3	9
By Passing	8	8
By Penalty	1	3
THIRD DOWN EFFICIENCY	3-10-30%	4-13-31%
FOURTH DOWN EFFICIENCY	0-0-0%	1-1-100%
TOTAL NET YARDS	329	322
Total Offensive Plays (inc. times thrown passing)	46	69
Average gain per offensive play	7.2	4.7
NET YARDS RUSHING	48	155
Total Rushing Plays	21	31
Average gain per rushing play	2.3	5.0
Tackles for a loss-number and yards	4-8	1-3
NET YARDS PASSING	281	167
Times thrown - yards lost attempting to pass	2-7	6-40
Gross yards passing	288	207
PASS ATTEMPTS-COMPLETIONS-HAD INTERCEPTE	D 23-15-0	32-23-2
Avg gain per pass play (inc.# thrown passing)	11.2	4.4
KICKOFFS Number-In End Zone-Touchbacks	6-5-1	2-0-0
PUNTS Number and Average	4-41.3	4-44.3
Had Blocked	0	0
FGs - PATs Had Blocked	0-0	0-0
Net Punting Average	39.5	34.3
TOTAL RETURN YARDAGE (Not Including Kickoffs)	19	7
No. and Yards Punt Returns	1-0	2-7
No. and Yards Kickoff Returns	2-27	5-117
No. and Yards Interception Returns	2-19	0-0
PENALTIES Number and Yards	11-101	9-67
FUMBLES Number and Lost	2-1	4-1
TOUCHDOWNS	3	1
Rushing	0	0
Passing	2	1
Interceptions	1	0
EXTRA POINTS Made-Attempts	3-3	1-1
Kicking Made-Attempts	3-3	1-1
FIELD GOALS Made-Attempts	2-2	0-2
RED ZONE EFFICIENCY	0-1-0%	0-1-0%
GOAL TO GO EFFICIENCY	0-0-0%	0-1-0%
SAFETIES	0	0
FINAL SCORE	27	7
TIME OF POSSESSION	25:49	34:11



THE OPPONENT

Head coach Jim Harbaugh leads the San Francisco 49ers in 2014. The Niners enter Week 12 with a 6-4 record and currently sit in second place in the NFC West.

Quarterback Colin Kaepernick has completed 194-of-318 passes (61.0 percent) this season for 2,359 yards. In 10 games, Kaepernick has recorded 14 touchdown passes and five interceptions.

Running back Frank Gore has rushed for a team-leading 648 yards on 158 carries (4.1 avg.) and two touchdowns in 2014. Kaepernick has added 322 yards on 66 carries, and running back Carlos Hyde leads the Niners with three rushing touchdowns on 63 carries.

Wide receiver Anquan Boldin leads the 49ers with 56 receptions. He has recorded 688 receiving yards (12.3 avg.) and is tied for second on the team with three receiving touchdowns. Wide receiver Michael Crabtree leads the team with four receiving touchdowns and ranks second on the team in receptions (43) and receiving yards (509).

Linebacker Chris Borland leads the team with 57 total tackles (43 solo). He has one sack in 2014. Cornerback Perrish Cox leads San Francisco with four interceptions.

Phil Dawson handles kicking duties for the Niners. Dawson is 19-of-23 on field goal attempts this season (82.6 percent). Andy Lee has punted 44 times with a 46.7-yard average this season.

Bruce Ellington serves as the return specialist for San Francisco. On kick returns, Ellington has gained 361 yards on 14 returns (25.8 avg,) and has returned 17 punts for 119 yards (7.0 avg.).

MATCHUP: NFL RANKINGS					
<u>OFFENSE</u>					
REDSKINS		49ERS			
22	Pts/Game	20			
6	Yds/Play	23			
7t	Yds/Game	18			
16	Rush Yds/Game	7			
7	Pass Yds/Game	23			
29	3rd Down Pct.	14			
12	Time of Poss.	3			
	DEFENSE				
REDSKINS		49ERS			
24	Pts/Game	10t			
19	Yds/Play	5			
10	Yds/Game	4			
11	Rush Yds/Game	6			
10	Pass Yds/Game	4			
20	3rd Down Pct.	25			

JIM HARBAUGH

Jim Harbaugh was named the 18th head coach in the storied history of the San Francisco 49ers franchise on January 7, 2011. Harbaugh is in his 6th NFL season (4th with the 49ers).

Since 2011, the 49ers have tallied a 47-19-1 overall record (5-3 in the postseason). After a 13-3 regular season record, and a trip to the NFC Championship game in 2011, the Niners went 11-4-1



in 2012, on their way to Super Bowl XLVII. Harbaugh's 49ers competed for the Lombardi Trophy against the Baltimore Ravens, coached by his brother, John Harbaugh. The 49ers ultimately fell three points shy of the trophy. In 2013, San Francisco posted a 12-4 regular season record and earned its third consecutive trip to the NFC Championship Game.

Harbaugh logged 18 years of coaching experience prior to joining the 49ers - Stanford (head coach, 2007-10); San Diego, (head coach, 2004-06); Oakland Raiders (offensive asst., 2002-03) and Western Kentucky (volunteer asst., 1994-2001).

Stanford appointed him the Bradford M. Freeman Director of Football on December 19, 2006, and in four years as head coach of the Cardinal, Harbaugh recorded a 29-21 (.580) overall record. Stanford was one of the most improved teams in the Pacific-10 Conference in his first season as he led the Cardinal to a 4-8 overall record in 2007, a marked improvement over Stanford's 1-11 record in 2006. That season included two landmark victories: An upset win over a USC team that was ranked first in the USA Today Coaches' Poll at the time and another over defending Pac-10 Conference co-champion California.

Harbaugh came to Stanford from the University of San Diego, where he guided the Toreros to an impressive three-year overall record of 29-6 (.829), including back-to-back 11-1 seasons that netted a pair of Division I-AA Mid Major national titles in 2005 and '06.

Harbaugh had his first stint as an NFL coach when he served two years (2002-03) as quarterbacks coach of the Oakland Raiders. In his first season, the Raiders posted an 11-5 regular season record and won the AFC Western Division title and advanced to Super Bowl XXXVII following playoff wins over the New York Jets and Tennessee Titans.

Harbaugh served as an NCAA-certified unpaid assistant coach at Western Kentucky under his father and Hilltopper head coach Jack Harbaugh from 1994-2001. As an offensive consultant, Harbaugh scouted and recruited prep prospects in several states and was involved in recruiting 17 players on WKU's team that captured the 2002 Division I-AA National Championship.

A product of Palo Alto High School, Harbaugh played quarterback. He enjoyed a storied career at the University of Michigan, where he led the Wolverines to three bowl appearances and garnered Big Ten Player of the Year and first team All-America honors. As a senior in 1986, Harbaugh finished third in the Heisman Trophy balloting.

A first round draft pick of the Chicago Bears in 1987, Harbaugh played for five teams over 15 seasons, including the Chicago Bears (1987-93), Indianapolis Colts (1994-97), Baltimore Ravens (1998), San Diego Chargers (1999-2000) and Carolina Panthers (2001). Harbaugh finished his professional career ranked among the NFL's top-50 in several passing categories and was named the AFC's Offensive Player of the Year in 1995.

Jim and his wife, Sarah, have three children – sons Jay and James, Jr. and daughter, Grace.



REDSKINS/49ERS CONNECTIONS

Former 49ers on Redskins:

Offensive Line Coach Chris Foerster (2008-09) Assistant Offensive Line Coach Shane Day (Offensive Quality Control, 2007-09)

S Trenton Robinson (2012) QB Colt McCoy (2013)

Former Redskins on 49ers:

General Manager Trent Baalke (National Scout 2001-03, College Scouting Coordinator 2004)

Offensive Assistant Richmond Flowers (2010-13)

49ers who went to college in the D.C./Maryland/Virginia area:

LB Ahmad Brooks (Virginia) TE Vernon Davis (Maryland)

S Antoine Bethea (Howard)

Redskins who went to college near the Bay Area:

WR DeSean Jackson (Cal)

LB Trent Murphy (Stanford)

LS Nick Sundberg (Cal)

49ers from the D.C./Maryland/Virginia area:

Offensive Assistant Ronald Curry (Hampton, Va.)

LB Ahmad Brooks (Woodbridge, Va.)

TE Vernon Davis (Washington, D.C.)

S Antoine Bethea (Newport News, Va.)

Redskins from the Bay Area:

RB Roy Helu, Jr. (Danville)

Notable Pro Connections:

G Shawn Lauvao played in Cleveland in 2010 when 49ers Special Teams Coordinator/Assistant Head Coach Brad Seely held the same position, Tight Ends Coach Eric Mangini was the Head Coach and Special Teams Assistant Tracy Smith held the same position.

S Brandon Meriweather and 49ers S Bubba Ventrone played for the New England Patriots when Seely was the Special Teams Coordinator there from 2007-08.

G Chris Chester played in Baltimore (2006-10) when Offensive Line Coach Chris Foerster was the Assistant Head Coach/Offensive Line Coach (2005-07) there, 49ers Defensive Coordinator Vic Fangio was a Special Assistant to the Head Coach (2006-09) and Offensive Coordinator Greg Roman was the Assistant Offensive Line Coach (2006-07).

G Chris Chester played in Baltimore with 49ers WR Anquan Boldin in 2010.

Defensive Line Coach Jacob Burney held the same position in Baltimore in 1996 when 49ers Tight Ends Coach Eric Mangini was the Offensive Assistant/Quality Control Coach there.

Burney held the same position in Carolina (1999-01) when Roman was the Offensive Assistant (1999-00) and Assistant Offensive Line Coach (2001) and 49ers Head Coach Jim Harbaugh was a quarterback there (2001).

Director of Football Operations Paul Kelly was the Assistant to the Head Coach in Oakland from 2002-03 when 49ers Offensive Assistant Ronald Curry played wide receiver there.

T Tyler Polumbus (2008-09) and DL Chris Baker (2010) played in Denver with 49ers CB Perrish Cox (2010) when 49ers Secondary Coach Ed Donatell held the same position there from 2009-10.

Special Teams Coordinator Ben Kotwica was the Quality Control Coach (2007-08) for the New York Jets when Donatell was a Special Assistant (2007) and Tight Ends Coach Eric Mangini was the Head Coach there (2006-08).

Defensive Backs Coach Raheem Morris was the Defensive Backs Coach (2007-08) and Head Coach (2009-11) in Tampa when Head Coach Jay Gruden (2002-08) and Offensive Coordinator Sean McVay (2008) were both Offensive Assistants, Wide Receivers Coach Ike Hilliard played wide receiver and 49ers Offensive Assistant Ejiro Evero was the Defensive Quality Control Coach from 2007-09.

Defensive Coordinator Jim Haslett held the same position in New Orleans in 1996 when 49ers Assistant Secondary Coach Greg Jackson played safety there.

Assistant Special Teams Coach Brad Banta played long snapper in Detroit (2002-03) when 49ers Running Backs Coach Tom Rathman held the same position there (2001-05).

T Tyler Polumbus played in Seattle when 49ers Special Teams Assistant Tracy Smith was a Coaching Assistant there in 2011.

NT Barry Cofield played for the New York Giants with 49ers S Craig Dahl from 2007-08.

WR Pierre Garçon played in Indianapolis with 49ers S Antoine Bethea from 2008-11.

Notable College Connections:

Offensive Line Coach Chris Foerster played at Colorado State when 49ers Special Teams Coordinator/Assistant Head Coach Brad Seely was the Offensive Line Coach there from 1979-80.

LB Trent Murphy (2009-13) played at Stanford with 49ers T Jonathan Martin (2008-11) and LB Chase Thomas (2009-12) when 49ers Head Coach Jim Harbaugh (2007-10) and Defensive Coordinator Vic Fangio held the same position there (2010) and Offensive Coordinator Greg Roman held various offensive coaching positions there (2009-10).

S Brandon Meriweather played with 49ers RB Frank Gore at Miami from 2002-04.

CB David Amerson played with 49ers CB Dontae Johnson at North Carolina State from 2010-12.

RB Silas Redd, Jr. played with 49ers C Marcus Martin at USC from 2012-13.



Redskins wide receiver DeSean Jackson played collegiately at Cal in Berkeley, Calif., less than 50 miles away from the 49ers' current home in Santa Clara, Calif.





SERIES HISTORY

Sunday's matchup between the Redskins and 49ers is the 27th regular season meeting between the two teams and the 31st all-time meeting.

The 49ers hold a 10-19-1 overall series lead, including a 9-16-1 record in regular season contests. Included below are the 30 all-time games contested between the Redskins and Niners, with postseason games denoted by an asterisk:

Date	Game	Result
11/16/1952	vs. San Francisco	23-17 L
9/26/1954	at San Francisco	41-7 L
11/13/1955	vs. San Francisco	7-0 W
9/17/1961	at San Francisco	35-3 L
11/12/1967	vs. San Francisco	31-28 W
10/5/1969	at San Francisco	17-17
9/20/1970	at San Francisco	26-17 L
12/26/1971*	at San Francisco	24-20 L
11/11/1973	vs. San Francisco	33-9 W
11/7/1976	at San Francisco	24-21 W
10/29/1978	vs. San Francisco	38-20 W
10/4/1981	vs. San Francisco	30-17 L
1/8/1984	vs. San Francisco	24-21 W
9/10/1984*	at San Francisco	37-31 L
12/1/1985	vs. San Francisco	35-8 L
11/17/1986	vs. San Francisco	14-6 W
11/21/1988	at San Francisco	37-21 L
9/16/1990	at San Francisco	26-13 L
1/12/1991*	at San Francisco	28-10 L
1/9/1993*	at San Francisco	20-13 L
11/6/1994	vs. San Francisco	37-22 L
11/24/1996	vs. San Francisco	19-16 (OT) L
9/14/1998	vs. San Francisco	45-10 L
12/26/1999	at San Francisco	26-20 (OT) W
9/22/2002	at San Francisco	20-10 L
12/18/2004	at San Francisco	26-16 W
10/23/2005	vs. San Francisco	52-17 W
12/28/2008	at San Francisco	27-24 L
11/6/2011	vs. San Francisco	19-11 L
11/25/2013	vs. San Francisco	27-6 L

2014 SCORING CHANGES

Week 1 at Houston

9:14 remaining in second quarter:

Hatcher sack changed to aborted play

6:06 remaining in second quarter:

Return credited for 27 yds. Line of scrimmage was the HOU10.

7:26 remaining in fourth quarter:

Penalty for six yards, not five

Week 2 vs. Jacksonville

12:37 remaining in first quarter:

Sack credit has been changed to split by Orakpo and Hatcher

13:27 remaining in second quarter:

Sack credit has been changed to a full sack for Hatcher

Week 8 at Dallas

2:16 remaining in fourth quarter:

McCoy fumbled on the play and recovered, forced by Mincey



SERIES NOTABLES

Below are some notable games and streaks from Washington's 30-game all-time series with the San Francisco 49ers, dating back to the franchises' first meeting in 1952.

The Redskins will attempt to break a three-game losing streak against the 49ers and earn their first win against the Niners since Oct. 23, 2005. A win in their debut at Levi's Stadium would give the Redskins their first road win against San Francisco since a 26-16 win at Candlestick Park in 2004.

Most Points Scored, Redskins:

52 (Oct. 23, 2005)

Most Points Scored, 49ers:

45 (Sept. 14, 1998)

Largest Redskins Margin of Victory:

35 (Oct. 23, 2005)

Largest Redskins Margin of Defeat:


35 (Sept. 14, 1998)

Longest Redskins Winning Streak:

Won 3 (1973-78)

Longest Redskins Losing Streak:

Lost 7 (1988-98)



Redskins running back Clinton Portis rushed for 101 yards and three touchdowns in Washington's 52-17 win against the 49ers on Oct. 23, 2005. The 52 points scored by the Redskins that game are the most either team has scored in a game in the 61-year series between the two franchises.



SERIES SUPERLATIVES

REDSKINS

DACCINIC		
PASSING	2.2	D 171 10/06/00
Completions	32	Brad Johnson, 12/26/99
Attempts	58	Jay Schroeder, 12/01/85
Yards	471	Brad Johnson, 12/26/99
TDs	3	4 Times
		Last Time: Mark Brunell, 10/23/05
RUSHING		
Attempts	36	John Riggins, 01/08/84
Yards	123	John Riggins, 01/08/84
TDs	3	Clinton Portis, 10/23/05
RECEIVING		
Receptions	14	Roy Helu, Jr., 11/06/11
Yards	200	Art Monk, 09/10/84
14140		Frank Grant, 11/07/76
TDs	3	Jean Fugett, 11/07/76
1103	3	jean ragett, 11/0///0
DEFENSE		
Sacks	3	Dave Butz, 11/17/86
	2	
Interceptions	2	Jake Scott, 10/29/78
		49ERS
		<u>49ERS</u>
PASSING		<u>49ERS</u>
PASSING Completions	33	
Completions	33	Joe Montana, 11/17/86
Completions Attempts	60	Joe Montana, 11/17/86 Joe Montana, 11/17/86
Completions Attempts Yards	60 441	Joe Montana, 11/17/86 Joe Montana, 11/17/86 Joe Montana, 11/17/86
Completions Attempts	60	Joe Montana, 11/17/86 Joe Montana, 11/17/86
Completions Attempts Yards TDs	60 441	Joe Montana, 11/17/86 Joe Montana, 11/17/86 Joe Montana, 11/17/86
Completions Attempts Yards TDs	60 441 4	Joe Montana, 11/17/86 Joe Montana, 11/17/86 Joe Montana, 11/17/86 John Brodie, 09/17/61
Completions Attempts Yards TDs	60 441	Joe Montana, 11/17/86 Joe Montana, 11/17/86 Joe Montana, 11/17/86 John Brodie, 09/17/61 Roger Craig, 11/21/88
Completions Attempts Yards TDs RUSHING Attempts	60 441 4	Joe Montana, 11/17/86 Joe Montana, 11/17/86 Joe Montana, 11/17/86 John Brodie, 09/17/61 Roger Craig, 11/21/88 Ken Williard, 11/12/67
Completions Attempts Yards TDs RUSHING Attempts Yards	60 441 4 24 180	Joe Montana, 11/17/86 Joe Montana, 11/17/86 Joe Montana, 11/17/86 John Brodie, 09/17/61 Roger Craig, 11/21/88 Ken Williard, 11/12/67 Delvin Williams, 11/07/76
Completions Attempts Yards TDs RUSHING Attempts	60 441 4	Joe Montana, 11/17/86 Joe Montana, 11/17/86 Joe Montana, 11/17/86 John Brodie, 09/17/61 Roger Craig, 11/21/88 Ken Williard, 11/12/67 Delvin Williams, 11/07/76 3 Times
Completions Attempts Yards TDs RUSHING Attempts Yards	60 441 4 24 180	Joe Montana, 11/17/86 Joe Montana, 11/17/86 Joe Montana, 11/17/86 John Brodie, 09/17/61 Roger Craig, 11/21/88 Ken Williard, 11/12/67 Delvin Williams, 11/07/76
Completions Attempts Yards TDs RUSHING Attempts Yards TDs	60 441 4 24 180	Joe Montana, 11/17/86 Joe Montana, 11/17/86 Joe Montana, 11/17/86 John Brodie, 09/17/61 Roger Craig, 11/21/88 Ken Williard, 11/12/67 Delvin Williams, 11/07/76 3 Times
Completions Attempts Yards TDs RUSHING Attempts Yards TDs RECEIVING	60 441 4 24 180 2	Joe Montana, 11/17/86 Joe Montana, 11/17/86 Joe Montana, 11/17/86 John Brodie, 09/17/61 Roger Craig, 11/21/88 Ken Williard, 11/12/67 Delvin Williams, 11/07/76 3 Times Last Time: Wendell Tyler, 12/01/85
Completions Attempts Yards TDs RUSHING Attempts Yards TDs RECEIVING Receptions	60 441 4 24 180 2	Joe Montana, 11/17/86 Joe Montana, 11/17/86 Joe Montana, 11/17/86 John Brodie, 09/17/61 Roger Craig, 11/21/88 Ken Williard, 11/12/67 Delvin Williams, 11/07/76 3 Times Last Time: Wendell Tyler, 12/01/85 Jerry Rice, 11/17/86
Completions Attempts Yards TDs RUSHING Attempts Yards TDs RECEIVING Receptions Yards	60 441 4 24 180 2	Joe Montana, 11/17/86 Joe Montana, 11/17/86 Joe Montana, 11/17/86 John Brodie, 09/17/61 Roger Craig, 11/21/88 Ken Williard, 11/12/67 Delvin Williams, 11/07/76 3 Times Last Time: Wendell Tyler, 12/01/85 Jerry Rice, 11/17/86 Jerry Rice, 11/17/86
Completions Attempts Yards TDs RUSHING Attempts Yards TDs RECEIVING Receptions	60 441 4 24 180 2	Joe Montana, 11/17/86 Joe Montana, 11/17/86 Joe Montana, 11/17/86 John Brodie, 09/17/61 Roger Craig, 11/21/88 Ken Williard, 11/12/67 Delvin Williams, 11/07/76 3 Times Last Time: Wendell Tyler, 12/01/85 Jerry Rice, 11/17/86 Jerry Rice, 11/17/86 3 Times
Completions Attempts Yards TDs RUSHING Attempts Yards TDs RECEIVING Receptions Yards	60 441 4 24 180 2	Joe Montana, 11/17/86 Joe Montana, 11/17/86 Joe Montana, 11/17/86 John Brodie, 09/17/61 Roger Craig, 11/21/88 Ken Williard, 11/12/67 Delvin Williams, 11/07/76 3 Times Last Time: Wendell Tyler, 12/01/85 Jerry Rice, 11/17/86 Jerry Rice, 11/17/86
Completions Attempts Yards TDs RUSHING Attempts Yards TDs RECEIVING Receptions Yards TDs	60 441 4 24 180 2	Joe Montana, 11/17/86 Joe Montana, 11/17/86 Joe Montana, 11/17/86 John Brodie, 09/17/61 Roger Craig, 11/21/88 Ken Williard, 11/12/67 Delvin Williams, 11/07/76 3 Times Last Time: Wendell Tyler, 12/01/85 Jerry Rice, 11/17/86 Jerry Rice, 11/17/86 3 Times
Completions Attempts Yards TDs RUSHING Attempts Yards TDs RECEIVING Receptions Yards	60 441 4 24 180 2	Joe Montana, 11/17/86 Joe Montana, 11/17/86 Joe Montana, 11/17/86 John Brodie, 09/17/61 Roger Craig, 11/21/88 Ken Williard, 11/12/67 Delvin Williams, 11/07/76 3 Times Last Time: Wendell Tyler, 12/01/85 Jerry Rice, 11/17/86 Jerry Rice, 11/17/86 3 Times

CAREER STATS VS. 49ERS

Projected Offensive Starters

QB Robert Griffin III (one game):

16-of-26, 118 yards

4 att., 27 yards

RB Alfred Morris (one game):

14 att., 52 yards

FB Darrel Young (one game):

1 rec., 12 yards

WR Pierre Garçon (two games):

12 rec., 101 yards

WR DeSean Jackson (four games):

20 rec., 433 yards, 1 TD

3 att., 18 yards

TE Jordan Reed:

First game vs. 49ers

Projected Defensive Starters

(Stats according to STATS, INC.)

DE Jarvis Jenkins (one game):

2 tackles (1 solo), 1 sack

NT Chris Baker (one game):

3 tackles (all solo)

DE Jason Hatcher (two games):

4 tackles (all solo), 2 sacks

OLB Ryan Kerrigan (two games):

9 tackles (5 solo), 1 sack

JLB Perry Riley, Jr. (two games):

5 tackles (2 solo), 2 PD

MLB Keenan Robinson:

First game vs. 49ers

OLB Trent Murphy:

First game vs. 49ers

CB Bashaud Breeland:

First game vs. 49ers

CB David Amerson (one game):

1 solo tackle

S Brandon Meriweather (two games):

7 tackles (6 solo), 1 INT, 1 FR, 1 PD

S Ryan Clark (five games):

10 tackles (8 solo), 4 PD

Milt McColl, 09/10/84

Pierce Holt, 01/09/93

Dwight Hicks, 10/04/81

Sacks

Interceptions

3

2



TALE OF THE TAPE

	<u>OFFENSE</u>			<u>DEFENSE</u>	
REDSKINS		49ERS	REDSKINS		49ERS
204	Points	212	256	Points	212
30	Points in 1st Quarter	61	41	Points in 1st Quarter	61
70	Points in 2nd Quarter	48	93	Points in 2nd Quarter	48
44	Points in 3rd Quarter	59	33	Points in 3rd Quarter	59
57	Points in 4th Quarter	44	89	Points in 4th Quarter	44
22	Offensive Touchdowns	20	26	Offensive Touchdowns	23
10	Rushing TDs	5	6	Rushing TDs	5
13	Passing TDs	12	20	Passing TDs	18
0	Returns	2	4	Returns	3
15	Field Goals	19	15	Field Goals	10
3804	Yards From Scrimmage	3428	3329	Yards From Scrimmage	3088
380.4	Yards Per Game	342.8	332.9	Yards Per Game	308.8
635	Total Plays	659	609	Total Plays	609
6.0	Avg. Per Play	5.2	5.5	Avg. Per Play	5.1
15/7	Fumbles/Lost	11/6	15/6	Fumbles/Lost	13/5
13	Had Intercepted	5	3	Had Intercepted	16
42/122	Third-down Conversions	58/140	56/133	Third-down Conversions	55/123
34.4	Third-down Percentage	41.4	42.1	Third-down Percentage	44.7
4/8	Fourth-down Conversions	5/10	2/5	Fourth-down Conversions	4/9
50.0	Fourth-down Percentages	50.0	40.0	Fourth-down Percentages	44.4
76/697	Penalties/Yards	74/572	89/715	Penalties/Yards	73/558
30:34	Time of Possession Avg.	32:58	29:26	Time of Possession Avg.	27:02
	PASSING			PASSING	
346	Pass Attempts	327	323	Pass Attempts	363
234	Pass Completions	197	208	Pass Completions	208
67.6	Completion Percentage	60.2	64.4	Completion Percentage	57.3
2708	Passing Yards	2180	2287	Passing Yards	2202
270.8	Avg. Yards/Game	218.0	228.7	Avg. Yards/Game	220.2
13	Passing Touchdowns	15	20	Passing Touchdowns	18
13	Interceptions	5	3	Interceptions	16
90.2	Rating	91.7	104.4	Rating	74.3
28	Times Sacked	32	25	Times Sacked	17
24	Completions of 25+ yards	20	18	Completions of 25+ yards	14
	RUSHING			RUSHING	
261	Rush Attempts	300	261	Rush Attempts	229
1096	Rush Yards	1248	1042	Rush Yards	886
4.20	Yards Per Carry	4.16	3.99	Yards Per Carry	3.87
109.6	Yards Per Game	124.8	104.2	Yards Per Game	88.6
10	Touchdowns	5	6	Touchdowns	5
56	First Downs	64	50	First Downs	43
33	Rushes of 10+ yards	34	21	Rushes of 10+ yards	17
	RECEIVING			RECEIVING	
234	Receptions	197	208	Receptions	197
2900	Receiving yards	2397	2469	Receiving yards	2295
12.4	Yards Per Catch	12.2	11.9	Yards Per Catch	11.0
290.0	Yards Per Game	239.7	246.9	Yards Per Game	229.5
13	Touchdowns	15	18	Touchdowns	18
124	First Downs	115	114	First Downs	120
24	Receptions of 25+ yards	20	18	Receptions of 25+ yards	14



LAST MEETING

49ers 27, Redskins 6

Associated Press Nov. 25, 2013

LANDOVER, Md. -- Colin Kaepernick looked left, scrambled right, then found Anquan Boldin open in the end zone for a 6-yard touchdown.

Quarterback and receiver raced toward each other for a celebratory chest-bump, proving to all that the San Francisco 49ers' offense is alive and well

"We showed people we can pass the ball," running back Frank Gore said. "That's big for this team."

If Kaepernick and Robert Griffin III have become the future of football suddenly put on hold, consider Kaepernick the one who looks ready to play his way out of the doldrums.

The young, mobile quarterbacks, who have struggled in 2013 after breakout seasons in 2012, faced off for the first time Monday night, and Kaepernick outperformed his counterpart as the 49ers broke a two-game losing streak with a 27-6 win over the Washington Redskins.

"I did comment to him in the middle of the week, Wednesday or Thursday, that he was being exactly perfect -- leadership and demeanor-wise," 49ers coach Jim Harbaugh said.

"A combination of loose and focused. ... Some people have baby deer skin. Some people have armadillo skin. He's got the armadillo skin."

Kaepernick completed 15 of 24 passes for 235 yards -- the first time in five games he has topped 200 yards -- with three touchdowns and no interceptions for a career-best 134.5 passer rating.

The Redskins dared him to throw the ball by bottling up Gore (13 carries, 31 yards), and the QB responded by showing some veteran-like chemistry with the veteran Boldin, who had five catches for 94 yards and two touchdowns.

"Colin, he's been taking a lot of criticism, but one thing I like about Colin, he's always hanging in there," receiver Vernon Davis said. "He's always fighting through adversity. He's one of those guys who's tough."

Davis also had a touchdown catch for the 49ers (7-4), who are tied for second with the Arizona Cardinals in the NFC West and are three games back of the Seattle Seahawks with five to play.

"We knew what type of game this was for us," Boldin said. "We're right in the hunt. We've got to come out with a win."

A loss would have put the defending NFC champions in trouble in their quest to return to the playoffs, but they're nowhere near as bad off as the Redskins (3-8), who have dropped three straight and sit alone in last place in the NFC East a year after a late-season run that won the division.

Contrast the Kaepernick chest-bump scene with the sight of Griffin lying on his stomach after throwing an interception on the final play of the first quarter, a 15-minute span in which he completed 1 of 6 passes for minus-1 yard.

It used to be a guarantee that the fans would chant "R-G-3!" at some point during every Redskins home game, but not on a night when the franchise player completes 17 of 27 passes for only 127 yards and gets sacked four times -- and when the offense as a whole amasses a mere 190 total yards.

"We've got to conquer some of the demons that we have going on as an offense and just as a team in general -- and I think we will," Griffin said. "It takes all of us."

Griffin took some flak last week from teammate Santana Moss for not taking enough responsibility for mistakes, and on Monday, Griffin said a report on the NFL Network that he asked for his negative plays not to be shown during team meetings was evidence that "people are trying to character assassinate" him.

Regardless, there was plenty of fault to go around after this game, including a fair share of blame for coach Mike Shanahan, who said his team was

"embarrassed" against the 49ers and whose future is unclear as his team heads for a third last-place finish in his four years in Washington.

"We haven't got dominated like that since I've been here," the coach said. Kaepernick and Griffin seemed poised to take the quarterback position to a new dimension last season when they wowed the NFL with their mobility when running zone-read and play-action.

But defenses have adjusted, and the two QBs' stats have tumbled accordingly when they've been forced to throw in conventional dropback situations.

Griffin's fall has been more precipitous. He threw his 11th interception Monday, more than twice the number he had all last season.

And, even though the 49ers have a winning record, they've been relying heavily -- possibly too much -- on Gore and the running game while Kaepernick has floundered. They began the weekend ranked last in the NFL in yards passing.

"It's great to say, 'OK, we played well in a certain area.' But going into this one, it was by any means necessary," Harbaugh said. "And our guys rose up to the challenge and got it done."

TOTAL FIRST DOWNS	19ers	Redskins
TOTAL FIRST DOWNS		Keuskiiis
	15	10
By Rushing	3	5
By Passing	12	5
By Penalty	0	0
· · · · · · · · · · · · · · · · · · ·	-29%	4-15-27%
FOURTH DOWN EFFICIENCY 1-2	-50%	0-2-0%
TOTAL NET YARDS	304	190
Total Offensive Plays (inc. times thrown passing)	59	58
Average gain per offensive play	5.2	3.3
NET YARDS RUSHING	76	100
Total Rushing Plays	33	27
Average gain per rushing play	2.3	3.7
Tackles for a loss-number and yards	5-7	1-3
NET YARDS PASSING	228	90
Times thrown - yards lost attempting to pass	2-7	4-37
Gross yards passing	235	127
, 1	-15-0	27-17-1
Avg gain per pass play (inc.# thrown passing)	8.8	2.9
	6-1-0	2-0-0
PUNTS Number and Average 4	-49.0	7-45.0
Had Blocked	0	0
FGs - PATs Had Blocked	0-0	0-0
Net Punting Average	40.8	34.7
TOTAL RETURN YARDAGE (Not Including Kickoffs)	79	13
No. and Yards Punt Returns	5-72	1-13
No. and Yards Kickoff Returns	2-53	6-102
No. and Yards Interception Returns	1-7	0-0
PENALTIES Number and Yards	4-25	4-30
FUMBLES Number and Lost	3-1	1-0
TOUCHDOWNS	3	0
Rushing	0	0
Passing	3	0
EXTRA POINTS Made-Attempts	3-3	0-0
Kicking Made-Attempts	3-3	0-0
FIELD GOALS Made-Attempts	2-2	2-2
	-75%	0-2-0%
GOAL TO GO EFFICIENCY 2-2-	100%	0-0-0%
SAFETIES	0	0
FINAL SCORE	27	6
TIME OF POSSESSION	31:26	28:34



2014 NFL STANDINGS AND RANKINGS

STARROSTAT	TO OTTO ATT	COMPEDENTOR
NATIONAL	. FOOTBALL	CONFERENCE

East Division Team Eagles Cowboys Giants Redskins	W 7 7 3 3 3	L 3 3 7 7	T 0 0 0 0	Pct .700 .700 .300 .300	Conf 4-3-0 4-3-0 2-6-0 1-6-0	Div 2-0-0 1-1-0 1-2-0 1-2-0	Streak Lost 1 Won 1 Lost 5 Lost 2
North Division Team Lions Packers Bears Vikings	W 7 7 4 4	L 3 3 6 6	T 0 0 0	Pct .700 .700 .400	Conf 5-2-0 5-3-0 3-3-0 4-4-0	Div 2-0-0 3-1-0 1-2-0 0-3-0	Streak Lost 1 Won 2 Won 1 Lost 1
South Division Team Falcons Saints Panthers Buccaneers	W 4 4 3 2	L 6 6 7 8	T 0 0 1 0	Pct .400 .400 .318 .200	Conf 4-4-0 4-4-0 3-5-0 1-6-0	Div 4-0-0 2-1-0 1-2-0 0-4-0	Streak Won 2 Lost 2 Lost 5 Won 1
West Division Team Cardinals 49ers Seahawks Rams	W 9 6 6 4	L 1 4 4	T 0 0 0	Pct .900 .600 .600 .400	Conf 7-0-0 5-3-0 4-2-0 3-5-0	Div 2-0-0 1-2-0 0-1-0 2-2-0	Streak Won 6 Won 2 Lost 1 Won 1

AM	ERIO	CAN	FOC	TRALI.	CONFER	RENCE	
		01111	100	TDITLL	0011121	CETTOE	
East Division	T A7		TT.	D 4	0 (D.	C4 1
Team	W	L	T	Pct	Conf	Div	Streak
Patriots	8	2	0	.800	6-2-0	2-1-0	Won 6
Dolphins	6	4	0	.600	5-2-0	2-1-0	Won 1
Bills	5	5	0	.500	2-5-0	2-2-0	Lost 2
Jets	2	8	0	.200	2-5-0	0-2-0	Won 1
North Division	ı						
Team	W	L	T	Pct	Conf	Div	Streak
Bengals	6	3	1	.650	4-3-0	2-1-0	Won 1
Steelers	7	4	0	.636	6-3-0	2-2-0	Won 1
Ravens	6	4	0	.600	3-4-0	2-3-0	Won 1
Browns	6	4	0	.600	4-4-0	2-2-0	Lost 1
South Division							
Team	W	L	T	Pct	Conf	Div	Streak
Colts	6	4	0	.600	5-3-0	3-0-0	Lost 1
Texans	5	5	0	.500	4-2-0	1-1-0	Won 1
Titans	2	8	0	.200	2-6-0	1-2-0	Lost 4
Jaguars	1	9	0	.100	1-6-0	0-2-0	Lost 3
M74 D!!-!							
West Division	W	т	T	Pct	Conf	Div	Streak
Team	7 7	L 3	0	.700	5-1-0	3-0-0	Lost 1
Broncos Chiefs	7	3					
	-		0	.700	5-2-0	1-1-0	Won 5
Chargers	6	4	0	.600	5-3-0	2-2-0	Won 1
Raiders	0	10	0	.000	0-8-0	0-3-0	Lost 10

REDSKINS S	SEASON RA	NKINGS
OFFENSE	No.	Rank (NFL/NFC)
Yards / Game	380.4	7t/4
Yards / Play	5.99	6/4
Rushing Yards / Game	109.6	16/7
Rushing Yards / Play	4.2	13/5
Passing Yards / Game	270.8	7/4
Passing Yards / Play	7.83	2/2
Interception Rate	3.76%	31/16
Sacks / Pass Attempt	8.09%	23/11
First Downs / Game	20.7	16t/9t
3rd Down Pct	34.43%	29/16
4th Down Pct	50.00%	11t/6t
Red Zone Pct	55.17%	18/8
Goal to Go%	70.59%	18/9
Avg Time of Possession	30:34:00	12/8
Points / Game	20.4	22/11
DEFENSE	No.	Rank (NFL/NFC)
Yards / Game	332.9	10/4
Yards / Play	5.47	19/7
Rushing Yards / Game	104.2	11/5
Rushing Yards / Play	3.99	13/7
Passing Yards / Game	228.7	10/5
Passing Yards / Play	7.08	19/8
Interception Rate	0.93%	31/16
Sacks / Pass Attempt	7.74%	9/3
First Downs / Game	18.6	4t/2t
3rd Down Pct	42.11%	20/8
4th Down Pct	40.00%	12/3
Red Zone Pct	53.33%	16/7
Goal to Go%	85.71%	28/13
Points / Game	25.6	24/11
Point Differential / Game	-5.2	23/11
Yard Differential / Game	47.5	6/3
SPECIAL TEAMS	No.	Rank (NFL/NFC)
Field Goals Made	83.33%	20t/9t
Punt Return Avg	8.5	13/10
Kickoff Return Avg	21.7	27/14
Punt Coverage Avg	8.3	16/6
Kickoff Coverage Avg	25.1	24/12



SKINFORMATION

PRONUNCIATION GUIDE

PLAYER PRONUNCIATION GUIDE

David Amerson AM-urh-sun **Stephen Bowen** BO-en **Bashaud Breeland** BUSH-aud **Greg Ducre** doo-CRAY (rhymes with eye) Kai Forbath Gar-SOAN Pierre Garçon KEH-drick GOAL-stun **Kedric Golston** Heh-lu Roy Helu, Jr. EE-ah-NAH-cho **Duke Ihenacho** Frank Kearse **KEERse** Shawn Lauvao Lah-VOW **Josh LeRibeus** Luh-REE-bus **Kory Lichtensteiger** LICK-ten-STY-grr Chris Neild **KNEELed Brian Orakpo** uh-RACK-po **Aldrick Robinson** ALL-drick

COACHING STAFF PRONUNCIATION GUIDE

Chris FoersterFUR-sterBen KotwicaCot-WEE-kuh

A NOTE ON NAMES

Please include suffixes for the names of nose tackle Barry Cofield, Jr., quarterback Robert Griffin III, running back Roy Helu, Jr., line-backer Perry Riley, Jr. and running back Silas Redd, Jr. when possible. In addition, for all text media, please include the cedilla on the "c" in the name of wide receiver Pierre Garçon. On a full keyboard, the ς character can be inserted by holding ALT while typing "0231" on the numpad.

ROSTER SUPERLATIVES

As of Nov. 18:

Tallest Players	Tyler Polumbus (6'8")
Average Height	6' 1.5"
Heaviest Player	Trent Williams (337 lbs.)
Lightest Player	DeSean Jackson (178 lbs.)
Average Weight	
Oldest Player	Santana Moss (35)
Youngest Player	Silas Redd (22 years, 8 months, 18 days)
Average Age	

WEEK 12 SCHEDULE Thursday, Nov. 20 TVTIME (ET) Kansas City at Oakland 8:25 PM NFL Sunday, Nov. 23 TVTIME (ET) Cleveland at Atlanta 1:00 PM **CBS** Tennessee at Philadelphia 1:00 PM **CBS** Detroit at New England 1:00 PM **FOX** Green Bay at Minnesota 1:00 PM **FOX** Jacksonville at Indianapolis 1:00 PM **CBS** Cincinnati at Houston 1:00 PM **CBS** NY Jets at Buffalo 1:00 PM **CBS FOX** Tampa Bay at Chicago 1:00 PM Arizona at Seattle 4:05 PM FOX St. Louis at San Diego 4:05 PM **FOX** Miami at Denver 4:25 PM **CBS** Washington at San Francisco 4:25 PM CBS Dallas at NY Giants NBC 8:30 PM


TIME (ET)

8:30 PM

TV

ESPN

MEDIA GUIDE INFORMATION



Darrel Young

The 2014 Washington Redskins Media Guide is available for download online by directing your browser to http://redskins.1stroundmediagroup.com.

Monday, Nov. 24

Baltimore at New Orleans

The bookmarked PDF includes:

DUH-rell

- Bios for executives, coaches, players and other team personnel
- Rosters and pronunciation guides
- 2013 recap information
- Team history and records
- Information on FedExField, Redskins Park and Training Camp
- 2014 media policies and guidelines

The guide can be downloaded in PDF format and can be viewed with Adobe Acrobat Reader, which can be downloaded for free at **get.adobe.com/reader**. No printed or flash drive copies are available.

Furthermore, updated weekly information will be made available throughout the season on the team's online medial portal, located at <u>redskins.1stroundmediagroup.com</u>.





DESEAN JACKSON

The Washington Redskins knew first-hand what kind of playmaking ability wide receiver DeSean Jackson possesses. In six years as a Philadephia Eagle, Jackson faced the Redskins 11 times, catching 32 passes for 572 yards (17.9 avg.) with five receiving touchdowns, his most receiving touchdowns against any opponent.

So when Jackson hit the free agent market on March 28, the Redskins were quick to act, signing the three-time Pro Bowler on April 2. Now the Redskins and first-year head coach Jay Gruden have set about finding ways to feature the dynamic seventh-year playmaker as part of its arsenal of weapons in 2014.

"You want to get people involved. That's what the beauty of this offense hopefully is – being able to spread the ball around," Gruden said during training camp. "We are able to get the running game involved, we are able to get Andre Roberts, DeSean and Pierre Garçon their touches and Robert [Griffin III] whatever he needs to do. Darrel Young, Jordan Reed, even [Logan] Paulsen, we've got to try to get everybody involved."

It's been Jackson's explosiveness that has turned heads his entire career since entering the league in 2008. Jackson leads the NFL in receptions of 50-plus yards (27) and total touchdowns of 50-plus yards (20) in that time-frame.

Jackson's explosiveness and flair for the dramatic took center stage in Week 3 in his return to Philadelphia. Despite being questionable after suffering an injury to his AC joint a week earlier, Jackson played and played spectacularly against the Eagles, posting a season-high 117 receiving yards on five receptions including an 81-yard touchdown on a bomb in his return. He would add touchdowns of 60 yards and 64 yards in Week 5 and Week 6, respectively.

In Week 3, Jackson and Garçon became the first Redskins to accumulate 100 receiving yards in the same game since Laveranues Coles (180) and Rod Gardner (118) accomplished the feat at Atlanta on Sept. 13, 2003. With Garçon and Jackson comprising a one-two receiving punch among Washington's array of offensive weapons for 2014, the question was posed to Jackson early in training camp: Will there be enough touches to keep everyone happy?

"I'm sure that's the question everyone will want to know. Honestly, me and Andre [Roberts] were just talking about it earlier. It's very dangerous and it's very scary – I'd rather be on the team that has all the weapons," Jackson said. "With me, Tana [Santana Moss], Pierre, J-Reed [Jordan Reed], Roberts, it's so many options – Alfred Morris. There's just so many options that regardless of how you play it... If somebody doesn't get double teamed, another receiver is going to be open."

"I'd rather be on the team with all the weapons."


- Wide receiver DeSean Jackson in response to a question about if there are enough touches to keep all of Washintgon's offensive threats happy

Jackson's addition was called a "hand-in-glove" fit by Pro Bowl left tackle Trent Williams, and it's how Jackson fits both with and without the ball that Gruden envisions helping the attack.

"Some days DeSean will have 10 catches for 200 yards. Maybe he will have two catches for eight yards. We don't know how it's going to play out, how the defenses are going to cover us," Gruden said. "The coverage should dictate where the ball goes and hopefully with the weapons that we have, a certain guy can make a defense pay depending on how they are playing us."

Jackson joined the Redskins following a season in which he posted career highs in receptions (82) and receiving yards (1,332) and matched his career high in receiving touchdowns (nine).

"Honestly, man," Jackson opined when asked his expectations for 2014. "I just want to help my team win games."



DIALING LONG DISTANCE

No NFL player has more total touchdowns covering 50+ yards than DeSean Jackson since 2008:

Player	2014 Team	50+ Yard TD
1. DESEAN JACKSON	WAS	20
2. Chris Johnson	NYJ	14
3t. Calvin Johnson	DET	13
3t. Jordy Nelson	GB	13

YARDS PER RECEPTION

DeSean Jackson's 17.6 yards per reception since entering the NFL in 2008 is the most among players with at least 300 catches:

Player	2014 Team	Avg.
1. DESEAN JACKSON	WAS	17.5
2. Vincent Jackson	TB	17.2
3. Calvin Johnson	DET	16.3
4. Mike Wallace	MIA	15.7
5. Steve Smith, Sr.	BAL	15.4

DEEP THREAT

No NFL player has more receptions of 50+ yards than DeSean Jackson since 2008:

Player	2014 Team	50+ Yard Rec
1. DESEAN JACKSON	WAS	27
2. Calvin Johnson	DET	21
3. Jordy Nelson	GB	18
4. Mike Wallace	MIA	17
5. Steve Smith, Sr.	BAL	16



NO. 11 BY THE NUMBERS

50-YARD RECEPTIONS

DeSean Jackson's 27 receptions of 50 yards or more since entering the league in 2008 are the most in the NFL. Provided below are each of Jackson's 26 receptions of 50-plus yards.

Date	Opponent	Quarterback	<u>Yards</u>
12/12/2010	Cowboys	Michael Vick	91t
11/15/2010	Redskins	Michael Vick	88t
9/21/2014	Eagles	Kirk Cousins	81 <i>t</i>
11/5/2012	Saints	Michael Vick	77t
9/20/2009	Saints	Kevin Kolb	71t
10/12/2014	Cardinals	Kirk Cousins	64t
9/27/2009	Chiefs	Kevin Kolb	64t
1/1/2012	Redskins	Michael Vick	62t
9/15/2013	Chargers	Michael Vick	61t
10/2/2011	49ers	Michael Vick	61
9/26/2010	Jaguars	Michael Vick	61t
10/6/2014	Seahawks	Kirk Cousins	60t
12/12/2010	Cowboys	Michael Vick	60
12/13/2009	Giants	Donovan McNabb	60t
9/15/2008	Cowboys	Donovan McNabb	60
11/3/2013	Raiders	Nick Foles	59
12/20/2009	49ers	Donovan McNabb	59
11/7/2010	Colts	Michael Vick	58
10/6/2014	Seahawks	Kirk Cousins	57
10/26/2009	Redskins	Donovan McNabb	57t
11/2/2014	Vikings	Robert Griffin III	56
10/6/2013	Giants	Michael Vick	56
11/10/2013	Packers	Nick Foles	55t
11/1/2009	Giants	Donovan McNabb	54t
9/19/2010	Lions	Michael Vick	53
12/15/2013	Vikings	Nick Foles	51
10/18/2009	Raiders	Donovan McNabb	51

PASS LOCATION/DISTANCE

Below is a breakdown of how DeSean Jackson has done his damage this season, according to STATS, LLC:

Rec	Yds	Avg	Lg	TD
7	126	18	57	0
6	34	5.7	16	0
2	130	65	81	1
7	140	20	64	1
18	389	21.6	60	2
Rec	Yds	Avg	Lg	TD
8	78	9.8	42	0
17	146	8.6	17	0
7	165	23.6	64	2
1	56	56	56	0
4	187	46.8	60	1
3	187	62.3	81	1
tch		<u>Yards</u>		
Yards		819		
	7 6 2 7 18 Rec 8 17 7 1 4 3	7 126 6 34 2 130 7 140 18 389 Rec Yds 8 78 17 146 7 165 1 56 4 187 3 187	7 126 18 6 34 5.7 2 130 65 7 140 20 18 389 21.6 Rec Yds Avg 8 78 9.8 17 146 8.6 7 165 23.6 1 56 56 4 187 46.8 3 187 62.3 tch Yards	7 126 18 57 6 34 5.7 16 2 130 65 81 7 140 20 64 18 389 21.6 60 Rec Yds Avg Lg 8 78 9.8 42 17 146 8.6 17 7 165 23.6 64 1 56 56 56 4 187 46.8 60 3 187 62.3 81

"The guy is playing at a level that I haven't been around. The guy gets downfield and can adjust to the ball like nobody else."

- Head Coach Jay Gruden on DeSean Jackson during his Nov. 3 press conference

50-YARD TOUCHDOWNS SINCE 1970

DeSean Jackson is one of 10 players to record at least 20 total touchdowns covering 50 yards or more since the 1970 merger.

Player	Team(s)	50+ Yard TD
1. Jerry Rice	SF	36
2. Randy Moss	MIN/OAK/NE	29
3. Terrell Owens	Five teams	27
4. Steve Smith, Sr.	CAR/BAL	24
Joey Galloway	SEA/DAL/TB	22
T6. Ken Burrough	HOU	21
T6. Devin Hester	CHI/ATL	21
T8. DeSean Jackson	PHI/WAS	20
T8. Mel Gray	STL	20
T8. Stanley Morgan	NE	20

Note: Teams listed are only ones for which the listed player recorded at least one 50-yard touchdown.

SINGLE-GAME RECEIVING AVERAGES (2014)

DeSean Jackson is the only player in the NFL to record multiple games with a 30-yard receiving average with a minimum of three receptions this season. He is responsible for three of the 10 such games recorded in the NFL this season:

Player	Date	Team	Average
1. Sammy Watkins	10/26/2014	BUF	52.3
2. DeSean Jackson	10/12/2014	WAS	38.3
3. Martavis Bryant	11/9/2014	PIT	35.8
4. Jordan Cameron	10/12/2014	CLE	34.0
5. Justin Hunter	10/5/2014	TEN	33.0
6. Kenny Britt	11/16/2014	STL	32.0
7. DeSean Jackson	10/6/2014	WAS	31.4
8. Clay Harbor	10/12/2014	JAX	30.3
9. Andre Holmes	10/12/2014	OAK	30.3
10. DeSean Jackson	11/2/2014	WAS	30.0

50-YARD RECEPTIONS IN A SEASON

Jackson's five receptions of 50-plus yards this season are tied for the most by a member of the Redskins since 2000.

Player	Season	50-Yd. Rec.
T1. Santana Moss	2005	5
T1. DeSean Jackson	2014	5
3. Anthony Armstrong	2010	4

489

330

Yards At Catch

Yards After Catch



NO. 11 BY THE NUMBERS (CONT.)



100-YARD RECEIVING GAMES (NFL)

DeSean Jackson's five 100-yard receiving games this season are tied for third-most in the NFL.

Player	Team	100-Yd. Games
1. Demaryius Thomas	Den	7
2. Emmanuel Sanders	Den	6
T3. DeSean Jackson	Was	5
T3. Antonio Brown	Pit	5
T3. Jordy Nelson	GB	5
T3. Golden Tate	Det	5
T7. Randall Cobb	GB	4
T7. T.Y. Hilton	Ind	4
T7. Julio Jones	Atl	4
T7. Steve Smith, Sr.	Bal	4

100-YARD RECEIVING GAMES (REDSKINS)

DeSean Jackson is only two 100-yard receiving games shy of matching Pro Football Hall of Famer Bobby Mitchell's team record of seven, set in 1962.

Player	Season	100-Yd. Games
1. Bobby Mitchell	1962	7
T2. Bobby Mitchell	1963	6
T2. Art Monk	1985	6
T4. DeSean Jackson	2014	5
T4. Charley Taylor	1966	5
T4. Art Monk	1984	5
T4. Gary Clark	1986	5
T4. Gary Clark	1987	5
T4. Gary Clark	1989	5
T4. Henry Ellard	1994	5
T4. Michael Westbrook	1999	5
T4. Santana Moss	2005	5
T4. Pierre Garcon	2013	5

RECEIVING AVG. (NFL LEADERBOARD)

DeSean Jackson leads the league with 20.5 yards per reception this season. No other qualifying NFL player has averaged more than 20.0 yards per catch.

Player	Team	Avg.	Rec.	Yds.
1. DeSean Jackson	Was	20.5	40	819
2. Taylor Gabriel	Cle	18.2	29	527
3. Malcom Floyd	SD	17.9	32	574
4. Kenny Britt	StL	17.6	25	440
5. Justin Hunter	Ten	17.5	21	368
6. A.J. Green	Cin	17.5	29	508
7. Michael Floyd	Ari	17.5	26	454
8. Mike Evans	TB	17.3	46	794
9. Jordy Nelson	GB	16.6	60	998
10. DeAndre Hopkins	Hou	16.6	46	764

RECEIVING AVG. (REDSKINS HISTORY)

If maintained, DeSean Jackson's 20.5 yards per reception would be only the ninth receiving average of 20-plus yards in team history.

Player	Year	Avg.	Rec.	Yds.
1. Hugh Taylor	1952	23.4	41	961
2. Charlie Brown	1982	21.6	32	690
3. Hugh Taylor	1950	21.4	39	833
4. Bill Anderson	1959	21.0	35	734
5. Bobby Mitchell	1963	20.8	69	1436
6. Jim Podoley	1957	20.5	27	554
7. DeSean Jackson ^	2014	20.5	40	819
8. Clint Didier	1986	20.3	34	691
9. Hugh Taylor	1953	20.1	35	703
10. Anthony Armstrong	2010	19.8	44	871

[^] Season in progress

Minimum two receptions per team game

40-YARD RECEPTIONS (NFL)

DeSean Jackson has recorded nine receptions of 40 yards or more this season, three more than any other NFL player.

Player	Team	40+ Yd. Rec.
1. DeSean Jackson	Was	9
2. Jordy Nelson	GB	6
T3. Jeremy Maclin	Phi	5
T3. Steve Smith, Sr.	Bal	5
T3. Demaryius Thomas	Den	5
T6. Golden Tate	Det	4
T6. DeAndre Hopkins	Hou	4
T6. Allen Hurns	Jax	4
T6. Malcom Floyd	SD	4
T6. Mike Evans	TB	4
T6. T.Y. Hilton	Ind	4





P.G.'S COUNTY

Prince George's County, Maryland — home to FedExField — quickly became Pierre Garçon's county in 2013. The receiver made himself at home in opposing secondaries in 2013 and produced one of the greatest receiving seasons in the Redskins' eight-decade history.

Washington signed Garçon on the first day of free agency during the 2012 offseason, believing his speed and tenacious on-field demeanor would add another dimension to the Red-

skins' offense. Garçon was a difference-maker during the team's NFC East title run in 2012, as the Redskins posted a 9-1 record with him in the lineup and were 1-5 with him sidelined.

Garçon amassed 113 receptions for 1,346 yards and five touchdowns in 2013. His 113 receptions broke Pro Football Hall of Famer Art Monk's 29-year-old team record for receptions in a season.

RECEPTIONS IN A SEASON (REDSKINS HISTORY):

Player	Year	Rec.	Yds.	TD
1. Pierre Garçon	2013	113	1,346	5
2. Art Monk	1984	106	1,372	7
3. Santana Moss	2010	93	1,115	6

Garçon led the league in receptions in 2013 and became the first Redskin since Monk in 1984 to finish a season atop the NFL in receptions.

NFL RECEPTIONS LEADERS (2013):

Player	Team	Rec	Yds	TD
1. Pierre Garçon	WAS	113	1,346	5
2. Antonio Brown	PIT	110	1,499	8
3. Andre Johnson	HOU	109	1,407	5

Garçon's 1,346 receiving yards were the sixth-most in a season by a Redskin all-time and the most since Santana Moss' team record 1,483 yards in 2005.

The numbers were not buoyed by any outlier performances either, as Garçon became only the third NFL player since the adoption of the 16-game schedule in 1978 to post at least five receptions in all 16 games of a season, joining Jacksonville's Jimmy Smith (2001) and Pittsburgh's Antonio Brown (2013). Though the streak was snapped in Week 2 of the 2014 season, Garçon ultimately caught five or more passes in 17 straight contests across the 2013-14 seasons, the longest streak in team history.

CONSECUTIVE GAMES WITH 5+ RECEPTIONS (REDSKINS HISTORY):

Player	Year(s)	Games
1. Pierre Garçon	2013-14	<i>17</i>
2. Art Monk	1984-85	10
3. Santana Moss	2010-11	8

Garçon's numbers and his acrobatic highlight-reel catches were worthy of attention, but the Redskins' coaching staff also tried to draw attention to what Garçon — a ferocious perimter blocker — did for Washington's prolific rushing attack in 2013.

Garçon has made great strides to make sure his impact transcends the football field. In the 2013 offseason, Garçon hosted an event that raised more than \$30,000 for the Boys & Girls Club of Greater Washington. In 2014, his second annual event raised more than \$100,000.

"We're just coming together to help support the [organization]," he told *The Washington Post*. "I grew up in a similar atmosphere, and if we can help kids grow, and keep them out of trouble from the time they get out of the classroom, and especially in the summertime... We're just trying



to raise money to help them out, keep their doors open so more kids can benefit from it."

In addition, Garçon helped donate new football jerseys to one high school in Washington, D.C., one in Virginia and one in Maryland. The gesture was personal for the Division III Mount Union product.

"It just makes me happy that I could help out, especially in high school, where for kids, it's a big moment in their lives," Garcon told *The Washington Post*. "Having nice uniforms could make you play a little bit better and hopefully help you earn a scholarship to play Division I football, and that goes a long way between playing Division I instead of Division III, not having to pay your loans and all that."

Garçon's interest in helping the young men and women of the greater Washington, D.C. has been a staple of his time in burgundy and gold. Garçon is one of several Redskins players to have befriended 17-year-old Juwaan Espinal, a major Redskins fan from nearby Centreville High School who is non-verbal and confined to a wheelchair as the result of cerebral palsy. In September 2014, as told by WJLA, "Fans lined up outside a Paisano's Pizza on Pershing Drive in Arlington to see Garçon. Each fan paid \$25 to meet him, with the money going to help the Espinal family."

With Garçon's assistance, the community raised in excess of \$26,000 to buy a special-equipped van for Juwaan and his family. Garçon surprised Juwaan by driving the family's new van onto the sidelines during halftime of Centreville's game on Sept. 12,

Garçon's off-field efforts have even carried him overseas, as he joined Saints tight end Jimmy Graham and Dolphins punter Brandon Fields on a USO tour of U.S. military bases in Afghanistan and the United Arab Emirates in March 2014.





DYNAMIC DUO

Pierre Garçon and DeSean Jackson have been the Redskins' most prolific receiving duo through the first half of the 2014 season, leading the team with 42 and 36 receptions, respectively.

Copied below are the top 10 Redskins receiving duos in team history. Garçon and Jackson are on pace to combine for 133 receptions and 2,053 receiving yards this season.

TOP DUOS, RECEPTIONS (REDSKINS HISTORY):

Season	Rec.	Leading Receiver	Second-Leading Receiver
2010	170	Santana Moss (93)	Chris Cooley (77)
1989	166	Art Monk (86)	Ricky Sanders (80)
1985	163	Art Monk (91)	Gary Clark (72)
2008	162	Chris Cooley (83)	Santana Moss (79)
2013	158	Pierre Garcon (113)	Jordan Reed (45)
2005	155	Santana Moss (84)	Chris Cooley (71)
1984	148	Art Monk (106)	Calvin Muhammad (42)
1986	147	Gary Clark (74)	Art Monk (73)
1988	145	Ricky Sanders (73)	Art Monk (72)
1990	143	Gary Clark (75)	Art Monk (68)

TOP DUOS, RECEIVING YARDS (REDSKINS HISTORY):

Season	Yds.	Leading Receiver	Second-Leading Receiver
1989	2415	Gary Clark (1,229)	Art Monk (1,186)
1991	2389	Gary Clark (1,340)	Art Monk (1,049)
1986	2333	Gary Clark (1,265)	Art Monk (1,068)
1999	2323	Michael Westbrook (1,191)	Albert Connell (1,132)
2005	2257	Santana Moss (1,483)	Chris Cooley (774)
1985	2152	Art Monk (1,226)	Gary Clark (926)
1994	2124	Henry Ellard (1,397)	Desmond Howard (727)
1984	2101	Art Monk (1,372)	Calvin Muhammad (729)
1988	2094	Ricky Sanders (1,148)	Art Monk (946)
1966	2024	Charley Taylor (1,119)	Bobby Mitchell (905)



100-YARD RECEIVING DUOS

In Week 3, Jackson and Garçon each eclipsed 100 receiving yards at Philadelphia. The feat was the 21st time since the 1970 merger that the Redskins have had multiple players reach the 100-yard receiving threshold in a single game.

<u>MULTIPLE 100-YARD RECEIVERS IN A SINGLE GAME</u> (REDSKINS SINCE 1970):

Date	Opp.	Players (Yds.)
9/20/81	STL	Art Monk (128) & Ricky Thompson (106)
12/13/81	BAL	Art Monk (148) & Virgil Seay (104)
10/31/83	SD	Art Monk (106) & Charlie Brown (101)
12/16/84	STL	Art Monk (136) & Calvin Muhammad (110)
12/1/85	SF	Art Monk (150) & Gary Clark (116)
9/21/86	SD	Art Monk (174) & Gary Clark (144)
12/2/86	MIN	Gary Clark (123) & Art Monk (102)
12/11/88	DAL	Terry Orr (104) & Art Monk (103)
9/11/89	NYG	Ricky Sanders (143) & Gary Clark (101)
10/29/89	LAA	Ricky Sanders (158) & Gary Clark (145)
11/26/89	CHI	Art Monk (152) & Gary Clark (124)
12/17/89	ATL	Ricky Sanders (167) & Art Monk (131)
11/4/90	DET	A. Monk (168) & G. Clark (132) & R. Sanders (132
11/10/91	ATL	Gary Clark (203) & Art Monk (164)
10/29/95	NYG	Leslie Shepherd (135) & Henry Ellard (111)
11/22/98	ARI	Michael Westbrook (135) & Leslie Shepherd (107)
9/12/99	DAL	Michael Westbrook (159) & Albert Connell (137)
10/3/99	CAR	Michael Westbrook (140) & Albert Connell (134)
12/26/99	SF	Michael Westbrook (125) & Albert Connell (106)
9/14/03	ATL	Laveranues Coles (180) & Rod Gardner (118)
9/21/14	PHI	Pierre Garçon (138) & DeSean Jackson (117)



____20



#HBKerrigan

If patience is a virtue, the Redskins were virtuous in the first round of the 2011 NFL Draft, as the team opted to trade back from its No. 10 overall selection to the 16th overall pick. With the 16th selection, the Redskins used the pick acquired from Jacksonville to select Ryan Kerrigan, a then-defensive end out of Purdue. In three-plus seasons, the end-turned-linebacker has blossomed into one of the Redskins' most consistent

performers and one of the league's up and coming pass rushers.

Named to his first career Pro Bowl following the 2012 season, the Muncie, Ind. native registered 8.5 sacks in each of the past two seasons after posting 7.5 in his rookie season in 2011. The 26-year-old who enters Week 12 only one sack shy of matching his career high has started all 58 regular season games and one postseason game played by the organization since he was drafted.

In Week 2 of the 2014 season, Kerrigan launched a simultaneous assault on Jaguars quarterback Chad Henne and the Redskins' record book, tying a franchise record by becoming the fifth player in team history to record four sacks in a game. But more stunning than Kerrigan's four-sack outburst was the way the normally subdued man from America's heartland celebrated his first and fourth sacks of the day in the midst of a 41-10 win.

"[Linebacker] Will Compton has been kind of getting in my ear for a while to do the Shawn Michaels from wrestling — the HBK," Kerrigan said of the inspiration for his celebrations. "All he kept saying was, 'Hit the HBK, hit the HBK.' Finally, I did right by him and hit the HBK a couple times. On the second and third ones, when I didn't do it, he was giving me a bunch of hell on the sidelines, like, 'Why didn't you do it? You need to trademark it. I'm like, 'Well, I can't trademark it, it's HBK,' But that's where it came from. You guys can thank Will Compton for the motivation for that one."

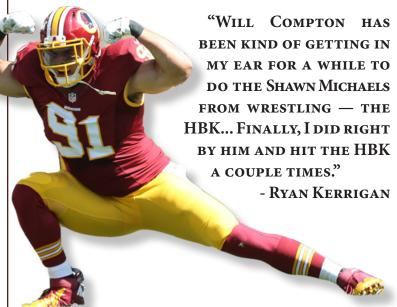
The gesture resonated with wrestling fans and Redskins fans alike. The celebration was promoted by WWE on Twitter, and Redskins fans immediately began referring to the celebration as the "#HBKerrigan." Kerrigan hit the pose again in Week 5, celebrating a sack of quarterback Russell Wilson in a tight game against the Seattle Seahawks.

Kerrigan is one of six players selected in the 2011 NFL Draft to have already reached 30 career sacks. Houston's J.J. Watt (46.0), Denver's Von Miller (45.0), San Francisco's Aldon Smith (42.0), St. Louis' Robert Quinn (40.5), Kansas City's Justin Houston (38.5) and Kerrigan (32.0) have combined for 244 sacks since entering the league together in the 2011 NFL Draft.

The Purdue product ended his college career tied for the Football Bowl Subdivision record with 14 career forced fumbles, and his innate knack for knocking the ball loose has translated to the NFL. Kerrigan has been credited with 12 forced fumbles in his young career and joins Ken Harvey (13), Bruce Smith (11), LaVar Arrington (10), London Fletcher (10) and Marcus Washington (10) as the only Redskins players since 1994 to post double figures in career forced fumbles in burgundy and gold.

Kerrigan's impact on the Redskins has transcended football this season, as his strong 2014 campaign also includes an NFL Players Association Community MVP award to his credit. One day after his four-sack performance in Week 2, Kerrigan hosted the second annual Celebrity Waiter Night at Ruth's Chris Steakhouse in Arlington, Va. The linebacker and his teammates served customers and helped raise more than \$100,000 for Kerrigan's Blitz for the Better Foundation, which provides support to seriously ill, special needs and physically challenged children throughout the Greater Washington D.C. area.

The money raised will help establish Kerrigan's Korner in Children's National Medical Center, which will provide a locker for extended stay patients at the hospital. The lockers will be filled with iPads, handheld gaming devices, DVDs and more to bring a sense of joy to their stay.



NFC SACK LEADERS

2014:

Player	Team	Sacks
1. Connor Barwin	PHI	10.5
2. Everson Griffen	MIN	9.0
3. Willie Young	CHI	8.0
4. Ryan Kerrigan	WAS	7.5
5. Gerald McCoy	ТВ	6.5

REDSKINS ALL-TIME SACK LEADERS

TOP 10 SINCE SACKS BECAME OFFICIAL IN 1982:

Player	Seasons	Sacks
1. Dexter Manley	1982-89 (8)	91.0
2. Charles Mann	1983-93 (11)	82.0
3. Monte Coleman	1979-94 (16)	43.5
4. Ken Harvey	1994-98 (5)	41.5
5. Brian Orakpo	2009-14 (6)	40.0
6. Dave Butz	1982-88 (7)	35.5
7. Andre Carter	2006-10 (5)	34.0
8. Ryan Kerrigan	2011-14 (4)	32.0
9. Bruce Smith	2000-03 (4)	29.0
10. Darryl Grant	1982-90 (9)	27.0

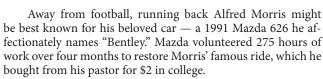
2011 NFL DRAFT

CAREER SACKS, 2011 NFL DRAFT PICKS:

Player	Team	Sacks
1. J.J. Watt	HOU	46.0
2. Von Miller	DEN	45.0
3. Aldon Smith	SF	42.0
4. Robert Quinn	STL	40.5
5. Justin Houston	KC	38.5
6. Ryan Kerrigan	WAS	32.0







It's been Morris himself that's run like an old classic since he entered the league in 2012. Morris was one of the engines that drove the Redskins to their first team rushing title since 1933 in 2012 and has continued to drive the Redskins' offense ever since.

Morris was one of seven backs to post 1,000 rushing yards in both 2012 and 2013 and is one of only four to exceed 1,250 yards in both seasons. Morris' 3,589 rushing yards since 2012 are second-most in the league, and he can boast the most 70-yard rushing games in that time frame.

MOST RUSHING YARDS SINCE 2012 (NFL):

Player	Team	Yards
1. Marshawn Lynch	SEA	3,660
2. Alfred Morris	WAS	3,589
3. Jamaal Charles	KC	3,488
4. Adrian Peterson	MIN	3,438

MOST 70-YARD RUSHING GAMES SINCE 2012 (NFL):

Player	Team	70-Yard Games
1. Alfred Morris	WAS	31
2. Marshawn Lynch	SEA	29
3. Jamaal Charles	KC	28

Morris ranked third in the NFC and fourth in the NFL in rushing yardage a season ago.

MOST RUSHING YARDS (NFL, 2013):

Player	Team	Yards	Att.	Avg.
1. LeSean McCoy	PHI	314	1,607	5.12
2. Matt Forte	CHI	289	1,339	4.63
3. Jamaal Charles	KC	259	1,287	4.97
4. Alfred Morris	WAS	276	1,275	4.62
5. Adrian Peterson	MIN	279	1,266	4.54

Morris' stretch of success began with a 2012 rookie season in which he blossomed from an overlooked sixth-round pick to the team's new record-holder for rushing yards in a season. His performance was the third-most prolific by a rookie in league history.

RUSHING YARDS, ROOKIE SEASON (NFL HISTORY):

Player	Season/Team	Rush Yds.
1. Eric Dickerson	1983 Rams	1,808
2. George Rogers	1981 Saints	1,674
3. Alfred Morris	2012 Redskins	1,613
4. Ottis Anderson	1979 Cardinals	1,605

Morris amassed the most rushing yardage of any Redskin in his first two NFL seasons.

MOST RUSHING YARDS, FIRST TWO NFL SEASONS (REDSKINS):

Player	Seasons	Rush Yds.
1. Ålfred Morris	2012-13	2,888
2. Mike Thomas	1975-76	2,020
3. Larry Brown	1969-70	2,013





Morris' 2,888 rushing yards from 2012-13 ranked ninth-most in NFL history among players in their first two seasons. In Week 11, Morris became only the 16th back in NFL history to reach 2,500 rushing yards in his first two seasons. The list includes five Pro Football Hall of Famers: Eric Dickerson (3,913), Earl Campbell (3,147), Barry Sanders (2,774), Curtis Martin (2,639) and Emmitt Smith (2,500).

RUSHING YARDS (FIRST TWO SEASONS, NFL HISTORY):

Player	Seasons	Yds.
1. Eric Dickerson	1983-84	3,913
•••		
8. LaDainian Tomlinson	2001-02	2,919
9. Alfred Morris	2012-13	2,888
10. Barry Sanders	1989-90	2,774

Morris eclipsed 3,000 career rushing yards in Week 2, becoming the fastest player to reach 3,000 career yards as a member of the Redskins, doing so in 34 career games. During the 2014 season, Morris has cracked the franchise's Top 10 in both rushing yards and rushing touchdowns.

CAREER RUSHING TOUCHDOWNS (REDSKINS HISTORY):

Seasons	Rush TD
1976-85 (9)	79
1985-87 (3)	31
2012-14 (3)	26
1989-93 (5)	25
1932-37 (6)	23
	1976-85 (9) 1985-87 (3) 2012-14 (3) 1989-93 (5)



THAT'S THE WAY

The Redskins spent the majority of the 2014 offseason evaluating a punting battle between newcomers Robert Malone and Blake Clingan, but the race received a darkhorse candidate when the team claimed punter Tress Way off waivers from Chicago on Aug. 20. Way was given 10 days to stake a claim to the punting job, a task he performed en route to making his NFL debut at Houston in Week 1.

Thus far in 2014, Way's punting numbers have rewarded the coaching staff's faith. Way has averaged 48.9 yards per punt, which if maintained would rank among the 10 best single-season averages in NFL history.

SINGLE-SEASON PUNTING AVERAGE (NFL HISTORY):

Player	Season	Avg.	Long
1. Sammy Baugh**	1940 Was	51.4	85
2. Shane Lechler	2009 Oak	51.1	70
3. Andy Lee	2011 SF	50.9	68
4. Shane Lechler	2011 Oak	50.8	80
Brandon Fields	2012 Mia	50.2	67
6. Thomas Morstead	2012 NO	50.1	70
7. Donnie Jones	2008 StL	50.0	68
8. Shane Lechler	2007 Oak	49.1	70
9. Yale Lary	1963 Det	48.9	73
10. Tress Way ^	2014 Was	48.9	77

[^] Season Incomplete (in progress)

Though Way has been with the organization for only a limited amount of time, he is no stranger to playing for the Redskins. The University of Oklahoma product is a native of Tulsa, Okla., where he played his prep career for the Union H.S. Redskins. Part of the school's pregame traditions include chanting "All My Life I Wanted To Be A Redskin" and "Work, Work, Baby, Work, Work."

"I must've got 65, 'All my life I wanted to be a Redskin' texts," Way told multiple news outlets after making the team's Week 1 roster.

His reply via text: "Work, work, baby, work, work!"

HOMETOWN INSIGHT

The following are excerpts from an article by Michael Baldwin that appeared in the Oct. 25 edition of *The Oklahoman*.

After completing his redshirt freshman year at Oklahoma, Tress Way was coming off a freshman All-American season playing for Sunny Golloway's baseball program the day football coach Bob Stoops called him into his office.

'Coach Stoops told me, "Tress, you not only can be a leader on this football team, you have the talent to make some money playing this game (in the NFL)," Way recalled in a phone interview with The Oklahoman. 'To hear that from one of the most respected coaches in the world fired me up. I decided to quit playing baseball.'

Stoops' prediction came true.

"Sometimes it comes down to catching a lucky break," Way said. "I'm so grateful for everyone who has helped me get to this point. It's been a lot of hard work and there have been a lot of prayers. It's been a huge blessing. I can't tell you how cool it is to be playing in the NFL, a dream come true."



PUNTING AVERAGE

NFL LEADERS, 2014:

Player	Team	Avg.
1. Ťress Way	Was	48.9
2. Ryan Quigley	NYJ	47.4
3. Pat McAfee	Ind	47.4
4. Kevin Huber	Cin	47.4
5. Shane Lechler	Hou	46.8
6. Andy Lee	SF	46.7
7. Sam Martin	Det	46.7
8. Ryan Allen	NE	46.3
9. Chris Jones	Dal	46.3
10. Tim Masthay	GB	46.2

REDSKINS HISTORY

SINGLE SEASON PUNTING AVERAGE:

Player	Season	Avg.
1. Sammy Baugh	1940	51.4**
2. Tress Way	2014	48.9 ^
3. Sammy Baugh	1941	48.7
4. Sammy Baugh	1942	48.2
5. Sammy Baugh	1943	45.9
6. Sam Baker	1959	45.5
7. Sam Baker	1958	45.4
8. Matt Turk	1996	45.1
9. Matt Turk	1997	45.1
10. Sammy Baugh	1946	45.1

** NFL Record

^ Season Incomplete

^{**} NFL Record



TRENDING

ED BLOCK COURAGE AWARD

The Redskins announced on Tuesday, Nov. 11 that they named line-backer Keenan Robinson the winner of the team's 2014 Ed Block Courage Award. The honor is given annually to a player from each National Football League team who displays extraordinary courage in the face of adversity.

Robinson has started all 10 games for the Redskins this season, compiling a team-high 82 tackles (54 solo), according to NFL GSIS, with 1.5 sacks, one forced fumble, one fumble recovery and one interception. In Week 7, Robinson earned NFC Defensive Player of the Week honors following a performance in which he posted a career-high and game-high 14 tackles in a win against the Tennessee Titans, becoming the first Redskins linebacker to earn the honor since Brian Orakpo in Week 4 of the 2011 season.

Robinson's standout performance in 2014 comes after consecutive campaigns in which pectoral tears ended his 2012 and 2013 seasons prematurely. In his rookie year in 2012, Robinson's season ended after he tore his right pectoral during a Thanksgiving Day win against the Dallas Cowboys. The following season, he suffered a tear to his left pectoral in training camp.

"After his second surgery in two years, Keenan knew what it took to work hard since he had just gotten done rehabbing from his right pec and was disappointed to tear his left pec. He worked hard again, missing another season, and put in time and effort throughout the whole 2013 season, rehabbing in the offseason as well. He came back at full strength and ready to go for 2014," Redskins Head Athletic Trainer Larry Hess said. "He has played at a high level as the starting middle linebacker. He continues to work hard and just really showed a lot of dedication and determination coming back on the field after sustaining two season-ending injuries back-to-back."

The Courage Award is named after Ed Block, the longtime head athletic trainer of the Baltimore Colts who was a pioneer in his profession and a respected humanitarian. The inaugural Ed Block Courage Award was presented in 1978 to Baltimore Colts defensive end Joe Ehrmann. Following the Colts' departure from Baltimore in 1984, the scope of the award expanded to include one player from every team in the NFL.

"This is definitely an honor to be chosen by my teammates," Robinson said. "I put a lot of work in during the last two seasons to get back from these two injuries. I'm just glad I'm now able to contribute to this team."



ANCHORING THE LINE

In the midst of changes throughout the coaching staff during the 2014 offseason, the Redskins made the decision to retain Offensive Line Coach Chris Foerster, a man who has presided since 2010 over a position group whose heritage runs deep in team lore dating back to the beloved "Hogs" in the 1980s and 1990s.

Since the start of the 2012 season, Foerster's big men have helped the Redskins rush for more yards than all but one other NFL team.

NFL RUSHING YARDS SINCE 2012:

Team	Att.	Yards	Avg.	TD
 Seattle Seahawks 	1,361	6,509	4.78	44
Washington Redskins	1,233	5,969	4.84	46
3. San Francisco 49ers	1,297	5,940	4.58	40
4. Minnesota Vikings	1,163	5,885	5.06	48
5. Kansas City Chiefs	1,239	5,863	4.73	42
6. Philadelphia Eagles	1,200	5,582	4.65	36
7. Buffalo Bills	1,236	5,480	4.43	30
8. New York Jets	1,289	5,463	4.24	32
New England Patriots	1,288	5,404	4.20	51
10. Houston Texans	1,257	5,312	4.23	34

Featured on the offensive line is Trent Williams, the now two-time Pro Bowler who has blossomed from the fourth overall pick in the 2010 NFL Draft to one of the game's premier left tackles. The Oklahoma product nicknamed "Silverback" is often described as a freak athlete, an imposing 337-pounder who recorded a 34.5-inch vertical and 4.87 40-yard dash at the 2010 NFL Combine.

"He's a giant of a man plus he's got the feet of a ballerina."

- Head Coach Jay Gruden on Trent Williams during training camp

It's a breathtaking combination of size, speed and strength that often leaves coaches, teammates and observers in awe. During training camp, Head Coach Jay Gruden was asked if Williams' ability with his feet is coachable to other players or if it was simply blessed.

"Yeah, that's blessed," Gruden said. "You can't teach what Trent Williams has. He's a giant of a man plus he's got the feet of a ballerina, so that is genetics right there at its finest."

Williams has continued a tradition of strong left tackle play in Washington this century. Between Williams (2012-13) and former Redskins great Chris Samuels (2001-02, 05-08), Redskins left tackles have been selected to six of the last nine Pro Bowls.

"Trent through the years has become a true professional," Foerster said. "He continues to prepare and work hard every week... He's just continued to improve everything trying to work on his complete game."





UNSUNG HERO

Darrel Young entered the NFL as a college free agent linebacker out of Villanova in 2009. One position change and two head coaching changes later, Young has found a home as one of the league's most dynamic fullbacks.

A favorite of teammates, fans, coaches and media members alike, there was consternation in the 2014 off-season about whether or not new coach Jay Gruden —

who did not prominently feature a fullback as Offensive Coordinator of the Cincinnati Bengals — would have a significant role for Young. That question was laid to rest early in training camp.

"I didn't have Darrel Young in Cincinnati – if I had him, I would have used him," Gruden said. "He's very versatile, he can run, he can catch, so we're excited about having him... The personnel will vary but DY will be a major part of this offense."

"I didn't have Darrel Young in Cincinnati. If I had him, I would have used him."

- Head Coach Jay Gruden during training camp, discussing his limited usage of fullbacks while Offensive Coordinator for the Cincinnati Bengals

Gruden's statements have proven prophetic, as Young scored touchdowns in each of the Redskins' first three games this season, including a one-yard touchdown plunge at Houston in Week 1 and touchdown receptions of 20 yards and four yards in Weeks 2 and 3, respectively.

In Week 9 last season, Young helped the Redskins to an overtime win against the San Diego Chargers, receiving five carries for 12 yards and three rushing touchdowns, including a 4-yard walk-off touchdown in overtime. The three touchdowns were a single-game career high for Young. Young had entered the game with only one career rushing touchdown to his credit — a six-yard score against the New York Giants on Dec. 18, 2011. He added a career-long 62-yard touchdown reception two weeks later at Philadelphia.

As a blocker, Young has helped pave the way for a rushing attack that gained a league-high 4,873 rushing yards on 972 carries across the 2012-13 seasons. Among the beneficiaries of Young's blocks is Alfred Morris, whose 2,888 rushing yards from 2012-13 rank ninth-most in NFL history among players in their first two seasons.

Young was a crucial component of the Redskins' league-high 2,709 rushing yards in 2012, which broke the team record of 2,625 set in 1983. The team broke the 200-yard rushing mark four times in 2012, tied for the most in a season in team history since the 1970 merger. With Young, the Redskins surpassed the 200-yard rushing plateau three times in 2013 as well

Though Young continues to adapt and thrive in his unsung hero role in Washington's offense, the "hero" label is nothing new to the Young family. Young was raised in a military family, as his father served in the Army and his brother, Sgt. 1st Class David Young Jr., has completed several tours in the Middle East in recent years. Young has travelled overseas to visit troops in order to show his appreciation for members of the military and has repeatedly been supportive of all members of the military.

"I just run 100 yards and tackle people, hit people, block people. He's out there to serve the country. He's the real hero in my life."

 Fullback Darrel Young discussing his brother, Sgt. 1st Class David Young Jr., on ESPN's Sunday NFL Countdown (segment screenshots on right)

The mentality of sacrifice and hard work that was ingrained in Young while growing up in a military family established the foundation for his success doing football's so-called "dirty work" both as a fullback and as one of the Redskins' leaders on special teams.



Fullback Darrel Young (right) has been one of Washington's unsung heroes in recent years, notably in scoring three touchdowns — including the game-winning score in overtime — vs. San Diego in 2013. Young is pictured here with the man he considers his hero — his brother, Sgt. 1st Class David Young, Jr.







WEEK 8 IN REVIEW

COLT'S COMPLETION PERCENTAGE

In Week 8 at Dallas, quarterback Colt McCoy made his first start as a member of the Redskins and his first NFL start since Dec. 8, 2011 as a member of the Cleveland Browns. The Texas native completed 25-of-30 passes for 299 yards and a passer rating of 94.3.

McCoy's 83.3 percent completion percentage was the highest of his career among games he has started. It is the fourth-highest completion percentage by a Redskins quarterback with at least 20 attempts since the 1970 AFL-NFL merger and the most by a Redskins quarterback with at least 30 attempts.

Included below are the Redskins' top 10 performances by completion percentage since 1960 (minimum 20 att.).

SINGLE-GAME COMPLETION PERCENTAGE (REDSKINS OBS SINCE 1960, MIN. 20 ATT.):

Date	Player	Opp.	Comp/Att	Pct.
9/24/2006	Mark Brunell	HOU	24/27	88.9
12/5/2004	Patrick Ramsey	NYG	19/22	86.4
10/7/1984	Joe Theismann	IND	17/20	85.0
10/27/2014	Colt McCoy	DAL	25/30	83.3
10/26/2008	Jason Campbell	DET	23/28	82.1
11/23/1969	Sonny Jurgensen	ATL	26/32	81.3
9/30/1990	Stan Humphries	PHX	20/25	80.0
10/7/2007	Jason Campbell	DET	23/29	79.3
11/29/1984	Joe Theismann	MIN	19/24	79.2
11/25/1984	Joe Theismann	BUF	26/33	78.8

SECOND HALF STARTS

Trailing 7-3 at halftime in Dallas, the Redskins received the ball to start the second half and immediately strung together an eight-play, 80-yard drive lasting 5:09 and culminating with a five-yard go-ahead touchdown run by running back Alfred Morris.

The drive and the touchdown align with a pattern of success the offense has had scoring points coming out of the locker room after halftime under the guidance of Head Coach Jay Gruden and Offensive Coordinator Sean McVay this season. Entering Week 12, the Redskins have scored 27 points on their first possession of the second halves this season, tied for second-most the NFC and tied for fifth-most in the NFL. Last season, the Redskins scored 30 points on such drives in 16 games.

<u>POINTS ON FIRST POSSESSION OF SECOND HALVES</u> (NFL, 2014):

Ran	k Team	Poss	Points	Avg Pts	TD Eff.	Score %
1	Dolphins	10	34	3.4	40	60
2	Colts	10	31	3.1	40	50
3t	Cowboys	10	28	2.8	40	40
3t	Broncos	10	28	2.8	40	40
5t	Falcons	10	27	2.7	30	50
5t	Redskins	10	27	2.7	30	50
7t	Several teams tied	d	2.4			

COWBOY KEEPAWAY

Prior to their Week 8 meeting with the Washington Redskins, the Dallas Cowboys ranked second in the NFL in average time of possession, averaging an even 34:00 minutes of possession per game en route to a 6-1 start.

The Redskins reversed the script in the team's meeting on *Monday Night Football*, holding the ball for a total of 38:12, the team's second-highest possession time in the first eight weeks of the season.

REDSKINS' TIME OF POSSESSION (2014, WEEKS 1-8):

Date	Game	T.O.P.	Result
9/14/2014	vs. Jaguars	39:01	41- 10 W
10/27/2014	at Cowboys	38:12	20-17 W
9/21/2014	at Eagles	34:48	34-37 L
9/7/2014	at Texans	30:54	6-17 L
10/19/2014	vs. Titans	29:04	19-17 W
10/12/2014	at Cardinals	25:41	20-30 L
10/6/2014	vs. Seahawks	25:04	17-27 L
9/25/2014	vs. Giants	22:43	14-45 L

Conversely, the Cowboys' possession time of 28:37 was their second shortest of the 2014 season. In fact, excluding 1:32 elapsed time on the Cowboys' lone overtime drive, the Redskins held the Cowboys to 27:05 of possession in regulation, which would be their lowest of the first eight weeks.

COWBOYS' TIME OF POSSESSION (2014, WEEKS 1-8):

Date	Game	T.O.P.	DAL Result
9/14/2014	at Titans	41:11	26-10 W
10/12/2014	at Seahawks	37:39	30-23 W
10/5/2014	vs. Texans	36:07	20-17 W
9/28/2014	vs. Saints	34:45	38-17 W
10/19/2014	vs. Giants	33:49	31-21 W
9/7/2014	vs. 49ers	31:24	17-28 L
10/27/2014	vs. Redskins	28:37	17-20 L
9/21/2014	at Rams	27:10	34-31 W



Quarterback Colt McCoy made his first start as a member of the Redskins at Dallas in Week 8. McCoy completed 83.3 percent of his passes, the highest by any Redskins quarterback with at least 30 attempts.



WEEK 7 IN REVIEW

GAME-WINNING FG SINCE 2000

The Redskins may be beginning a trend of homecoming heroics, as the team registered a second consecutive walkoff victory on its annual Alumni Homecoming game in 2014. A year after fullback Darrel Young scored a one-yard touchdown run in overtime to beat the San Diego Chargers during Alumni Homecoming weekend in 2013, kicker Kai Forbath converted a 22-yard field goal in the final seconds of regulation to give the Redskins a 19-17 victory against the Tennessee Titans in Week 7 this season.

The game-winning field goal — part of Forbath's career-high four field goals on the day — was the second of Forbath's career and his first since Dec. 9, 2012 vs. Baltimore. The game-winner was Forbath's first of his career in regulation, as his first career game-winning field goal against Baltimore in 2012 came in overtime. The game-winner with no time remaining in regulation was the Redskins' first since Nick Novak's last-second 47-yard field goal to defeat the Dallas Cowboys, 22-19, on Nov. 5, 2006. Forbath would add another game-winner a week later, hitting a 40-yard field goal in overtime to help the Redskins defeat Dallas.

Included below are all of the Redskins' eventual game-winning field goals in the final two minutes of regulation or in overtime.

GAME-WINNING FIELD GOALS SINCE 2000 (OVERTIME OR <2:00 REMAINING IN 4TH QUARTER):

Date	Opp.	Qtr.	Kicker	Yds	Final
10/27/2014	DAL	OT	Kai Forbath	40	20-17 W
10/19/2014	TEN	4	Kai Forbath	22	19-17 W
12/9/2012	BAL	OT	Kai Forbath	34	31-28 W
9/30/2012	TB	4	Billy Cundiff	41	24-22 W
9/18/2011	ARI	4	Graham Gano	34	22-21 W
12/26/2010	JAX	OT	Graham Gano	31	20-17 W
11/21/2010	TEN	OT	Graham Gano	48	19-16 W
10/10/2010	GB	OT	Graham Gano	33	16-13 W
11/4/2007	NYJ	OT	Shaun Suisham	46	23-20 W
9/9/2007	MIA	OT	Shaun Suisham	39	16-13 W
11/5/2006	DAL	4	Nick Novak	47	22-19 W
10/2/2005	SEA	OT	Nick Novak	39	20-17 W
9/4/2003	NYJ	4	John Hall	33	16-13 W
10/21/2001	CAR	OT	Brett Conway	23	17-14 W
10/8/2000	PHI	4	Michael Husted	24	17-14 W
10/1/2000	TB	OT	Michael Husted	20	20-17 W

QB DUOS

In Week 7, Colt McCoy and Kirk Cousins became the first quarterback duo to each complete at least 10 passes in the same game for the Redskins since 2007. They are the 10th Redskins duo to do so since 1970.

MULTIPLE QUARTERBACKS WITH 10+ COMPLETIONS (REDSKINS SINGLE GAMES SINCE 1970):

Date	Opp.	Players (Yds.)
10/19/2014	TEN	Colt McCoy (11) & Kirk Cousins (10)
12/6/2007	CHI	Todd Collins (15) & Jason Campbell (10)
12/8/2002	NYG	Danny Wuerffel (13) & Patrick Ramsey (12)
12/3/2000	NYG	Brad Johnson (14)& Jeff George (10)
11/19/1995	SEA	Gus Frerotte (14) & Heath Shuler (10)
9/25/1994	ATL	John Friesz (17) & Heath Shuler (10)
11/4/1990	DET	Stan Humphries (13) & Jeff Rutledge (30)
10/4/1981	SF	Tom Flick (12) & Joe Theismann (10)
10/6/1974	CIN	Sonny Jurgensen (12) & Billy Kilmer (12)
9/23/1973	STL	Billy Kilmer (14) & Sonny Jurgensen (12)



Kicker Kai Forbath connects on a 22-yard field goal with no time remaining to give the Redskins a 19-17 victory against the Tennessee Titans in Week 7.

4-FOR-FORBATH

With his 4-for-4 performance on field goal attempts in Week 7, Kai Forbath became the 28th Redskins kicker since the 1970 merger to post a 100 percent field goal percentage with a minimum of four made field goals. Forbath's 100.0 percent performance with four successful kicks was the Redskins' first since Billy Cundiff's 4-for-4 game in the 2012 season opener.

100 PERCENT FIELD GOAL ACCURACY (REDSKINS SINGLE GAMES SINCE 1970, MIN. 4 FG):

Date	Kicker	Opp.	FG	FGA
10/19/2014	Kai Forbath	TEN	4	4
9/9/2012	Billy Cundiff	NO	4	4
12/24/2011	Graham Gano	MIN	4	4
12/4/2011	Graham Gano	NYJ	4	4
9/28/2008	Shaun Suisham	DAL	4	4
11/4/2007	Shaun Suisham	NYJ	5	5
12/10/2006	Shaun Suisham	PHI	4	4
12/18/2004	Jeff Chandler	SF	4	4
10/5/2003	John Hall	PHI	4	4
10/27/2002	James Tuthill	IND	4	4
12/30/2001	Brett Conway	NO	4	4
11/20/2000	Eddie Murray	STL	4	4
12/15/1996	Scott Blanton	ARI	4	4
11/17/1996	Scott Blanton	PHI	4	4
11/27/1994	Chip Lohmiller	NYG	4	4
10/25/1992	Chip Lohmiller	MIN	5	5
9/9/1991	Chip Lohmiller	DAL	4	4
12/30/1990	Chip Lohmiller	BUF	5	5
9/23/1990	Chip Lohmiller	DAL	4	4
12/10/1989	Chip Lohmiller	SD	4	4
9/23/1984	Mark Moseley	NE	4	4
11/13/1983	Mark Moseley	NYG	4	4
12/12/1982	Mark Moseley	STL	4	4
11/8/1981	Mark Moseley	DET	4	4
12/10/1977	Mark Moseley	STL	4	4
11/18/1973	Curt Knight	BAL	5	5
10/15/1972	Curt Knight	STL	4	4
11/15/1970	Curt Knight	NYG	4	4



HISTORICAL CONTEXT: WEEK 2 IN REVIEW

'WHO IS GOING TO BE NEXT?'

"We were joking around on the sideline like, 'Who is going to be next?' It was such a great feeling, unlike anything I've ever been a part of, getting that many sacks and to play the type of defense we played."

- Linebacker Ryan Kerrigan, who tied a team record with four sacks as the Redskins tied a team record with 10 sacks vs. Jacksonville in Week 2

When the Redskins arrived at FedExField in advance of their Week 2 game against the Jacksonville Jaguars, 36 years, 11 months and 6 days had elapsed since the franchise set a team record with 10 sacks against the Tampa Bay Buccaneers.

That stretch of time met a sudden and vicious end in Week 2 as the Redskins dropped Jaguars quarterback Chad Henne 10 times to tie the franchise record. The 10-sack game was the 31st by an NFL franchise since 1982 and the seventh since the turn of the century.

TEN-SACK GAMES SINCE 2000:

Date	Team	Game	Sacks
9/14/2014	Washington Redskins	vs. JAX	10
12/23/2012	San Diego Chargers	at NYJ	11
10/30/2011	Buffalo Bills	vs. WAS	10
10/3/2010	New York Giants	vs. CHI	10
9/30/2007	New York Giants	vs. PHI	12
9/23/2007	Philadelphia Eagles	vs. DET	10
10/21/2001	Pittsburgh Steelers	at TB	10

The Redskins had seven different players record at least a partial sack for the first time since eight players registered sacks on Sept. 23, 1990 vs. Dallas.

NUMBER OF PLAYERS WITH PARTIAL SACKS REDSKINS GAMES SINCE 1982:

Date	Game	No. of Players
9/23/1990	vs. Dallas	8
9/14/2014	vs. Jacksonville	7
Six times	Last vs. Houston (2010)	6

Leading the pack was linebacker Ryan Kerrigan, who tied a team record with four sacks. Kerrigan became the fifth member of the Redskins to record four sacks in a game and the first since Brian Orakpo accomplished the feat during the 2009 season.

SINGLE-GAME SACK LEADERS (REDSKINS HISTORY):

Date	Player	Game	Sacks
9/14/2014	Ryan Kerrigan	vs. JAX	4.0
12/13/2009	Brian Orakpo	at OAK	4.0
12/18/2005	Phillip Daniels	vs. DAL	4.0
11/23/1997	Ken Harvey	vs. NYG	4.0
10/2/1988	Dexter Manley	vs. NYG	4.0

30-POINT WINS

The Redskins' 31-point margin of victory against the Jacksonville Jaguars in Week 2 was the team's largest since defeating the Detroit Lions by a final score of 34-3 on Oct. 7, 2007.

30-POINT REGULAR SEASON WINS (REDSKINS HISTORY):

Date	Game	Result	Margin
9/1/1991	vs. Detroit Lions	45-0 W	+45
12/15/1974	vs. Chicago Bears	42-0 W	+42
11/12/1939	at Brooklyn Dodgers	42-0 W	+42
10/14/1934	vs. Pittsburgh Pirates	39-0 W	+39
11/29/1992	vs. Phoenix Cardinals	41-3 W	+38
11/6/1983	vs. St. Louis Cardinals	45-7 W	+38
9/21/1975	vs. New Orleans Saints	41-3 W	+38
9/16/1973	vs. San Diego Chargers	38-0 W	+38
10/31/1943	at Brooklyn Dodgers	48-10 W	+38
12/8/1957	vs. Philadephia Eagles	42-7 W	+35
9/15/1991	vs. Phoenix Cardinals	34-0 W	+34
11/3/1985	at Atlanta Falcons	44-10 W	+34
9/14/2014	vs. Jacksonville Jaguars	41-10 W	+31
10/7/2007	vs. Detroit Lions	34-3 W	+31
10/12/1992	vs. Denver Broncos	34-3 W	+31
9/9/1990	vs. Phoenix Cardinals	31-0 W	+31
11/20/1955	at Chicago Cardinals	31-0 W	+31
10/3/1948	vs. New York Giants	41-10 W	+31
12/30/2001	at New Orleans Saints	40-10 W	+30
10/15/1972	at St. Louis Cardinals	33-3 W	+30
11/15/1964	at Pittsburgh Steelers	30-0 W	+30
12/4/1949	vs. Green Bay Packers	30-0 W	+30
10/6/1940	at Pittsburgh Steelers	40-10 W	+30
11/29/1936	vs. Pittsburgh Pirates	30-0 W	+30

GROUNDED

The Redskins held the Jaguars to 25 rushing yards in Week 2, the fewest allowed by the Redskins since holding the Cowboys to one rushing yard on Dec. 30, 2007. Since the 1970 merger, the Redskins have held opponents to 25 yards or fewer in nine games, posting a perfect 9-0 record in those contests.

25 OR FEWER RUSHING YARDS ALLOWED (REDSKINS SINCE 1970):

Date	Game	Result	Rush Yds.
10/17/1971	vs. St. Louis Cardinals	20-0	25
11/13/1983	at New York Giants	33-17	25
9/23/1984	at New England Patriots	26-10	17
11/1/1987	at Buffalo Bills	27-7	21
10/22/1989	vs. Tampa Bay Buccaneers	32-28	1
12/23/1989	at Seattle Seahawks	29-0	25
11/3/1991	vs. Houston Oilers	16-13	25
12/30/2007	vs. Dallas Cowboys	27-6	1
9/14/2014	vs. Jacksonville Jaguars	41-10	25





2014 ROSTER, DEPTH CHART AND TRANSACTIONS

2014 WASHINGTON REDSKINS ROSTER (ALPHABETICAL)

NO	T A CIT	EIDGE	DOG	TTT	XX/(I)	D O D	185220	COLLEGE	HC HOMETOWN	HOWAGO
	LAST	David	POS	6.1	WT			North Carolina State	HS HOMETOWN	HOW ACQ.
39 92	Amerson Baker	David Chris	CB DL	6-1 6-2	205 325	12/8/91 10/8/87	2	North Carolina State Hampton	Greenboro, N.C. Windsor, Conn.	D2-'13 FA-'11
30		E.J.	CB	6-0	185	6/13/87	6	Western Michigan	North Miami Beach, Fla.	UFA (TB)-'13
	Biggers		DE	6-5			9			* *
72	Bowen	Stephen Bashaud		5-11	300	3/28/84	R	Hofstra Clemson	Dix Hills, N.Y.	UFA (DAL)-'11
26 90	Breeland		CB LB	6-1	197	1/30/92		Florida State	Allendale, S.C.	D4-'14
	Brown	Everette			263	8/7/87	5		Stantonsburg, N.C.	FA-'14
66	Chester	Chris	G	6-3	303	1/12/83	9	Oklahoma	Tustin, Calif.	UFA (BAL)-'11
25	Clark	Ryan	S	5-11	205	10/12/79	13	Louisiana State	Marrero, La.	UFA (PIT)-'14
96	Cofield, Jr.	Barry	NT	6-4	303	3/19/84	9	Northwestern	Cleveland Heights, Ohio	UFA (NYG)-'11
68	Compton	Tom	T	6-5	308	5/10/89	2	South Dakota	Rosemount, Minn.	D6b-'12
51	Compton	Will	LB	6-1	230	9/19/89	1	Nebraska	Bonne Terre, Mo.	CFA-'13
8	Cousins	Kirk	QB	6-3	202	8/19/88	3	Michigan State	Holland, Mich.	D4a-'12
47	Davis	Akeem	S	6-1	200	12/25/89	R	Memphis	Laurel, Miss.	FA-'14
38	Ducre	Greg	CB	5-10	183	1/22/92	R	Washington	Los Angeles, Calif.	PS (SD)-'14
2	Forbath	Kai	K	5-11	197	9/2/87	3	UCLA	Sherman Oaks, Calif.	FA-'12
88	Garçon	Pierre	WR	6-0	216	8/8/86	7	Mount Union	Greenacres, Fla.	UFA (IND)-'12
64	Golston	Kedric	DL	6-4	318	5/30/83	9	Georgia	Tyrone, Ga.	D6-'06
14	Grant	Ryan	WR	6-0	193	12/19/90	R	Tulane	Beaumont, Texas	D5-'14
10	Griffin III	Robert	QB	6-2	222	2/12/90	3	Baylor	Copperas Cove, Texas	D1-'12
85	Hankerson	Leonard	WR	6-2	211	1/30/89	4	Miami (Fla.)	Fort Lauderdale, Fla.	D3-'11
97	Hatcher	Jason	DE	6-6	299	7/13/82	9	Grambling State	Jena, La.	UFA (DAL)-'14
55	Hayward	Adam	LB	6-1	240	6/23/84	8	Portland State	Westminster, Calif.	UFA (TB)-'14
29	Helu, Jr.	Roy	RB	5-11	215	12/7/88	4	Nebraska	Danville, Calif.	D4-'11
11	Jackson	DeSean	WR	5-10	178	12/1/86	7	California	Long Beach, Calif.	FA-'14
99	Jenkins	Jarvis	DE	6-4	315	4/24/88	4	Clemson	Central, S.C.	D2-'11
73	Kearse	Frank	DE	6-5	310	10/28/88	3	Alabama A&M	Savannah, Ga.	FA-'14
91	Kerrigan	Ryan	LB	6-4	260	8/16/88	4	Purdue	Muncie, Ind.	D1-'11
77	Lauvao	Shawn	G	6-3	315	10/26/87	5	Arizona State	Honolulu, Hawaii	UFA (CLE)-'14
67	LeRibeus	Josh	G	6-2	315	7/2/89	3	SMU	Richardson, Texas	D3-'12
78	Lichtensteiger	Kory	C/G	6-2	296	3/22/85	6	Bowling Green	Convoy, Ohio	FA-'10
60	Long	Spencer	G	6-5	311	11/8/90	R	Nebraska	Elkhorn, Neb.	D3b-'14
16	McCoy	Colt	QB	6-1	215	9/5/86	5	Texas	Tuscola, Texas	UFA (CLE)-'14
31	Meriweather	Brandon	S	5-11	198	1/14/84	8	Miami (Fla.)	Apopka, Fla.	UFA (CHI)-'12
46	Morris	Alfred	RB	5-10	224	12/12/88	3	Florida Atlantic	Pensacola, Fla.	D6a-'12
76	Moses	Morgan	T	6-6	318	3/3/91	R	Virginia	North Chesterfield, Va.	D3a-'14
89	Moss	Santana	WR	5-10	193	6/1/79	14	Miami (Fla.)	Carol City, Fla.	T (NYJ)-'05
93	Murphy	Trent	LB	6-5	258	12/20/90	R	Stanford	Phoenix, Ariz.	D2-'14
84	Paul	Niles	TE	6-1	241	8/9/89	4	Nebraska	Omaha, Neb.	D5b-'11
82	Paulsen	Logan	TE	6-5	261	2/26/87	5	UCLA	West Hills, Calif.	CFA-'10
74	Polumbus	Tyler	T	6-8	308	4/10/85	6	Colorado	Englewood, Colo.	FA-'11
22	Porter	Tracy	CB	5-11	188	8/11/86	7	Indiana	Port Allen, La.	UFA (OAK)-'14
32	Redd, Jr.	Silas	RB	5-10	200	3/1/92	R	Southern California	Stamford, Conn.	CFA-'14
86	Reed Reed	Jordan	TE	6-2	237	7/3/90	2	Florida	New London, Conn.	D3-'13
56	Riley, Jr.	Perry	LB	6-0	238	5/3/88	5	Louisiana State	Stone Mountain, Ga.	D4-'10
12	Roberts	Andre	WR	5-11	187	1/9/88	5	The Citadel	Columbia, S.C.	UFA (ARI)-'14
15	Robinson	Aldrick	WR	5-10	184	11/24/88	3	SMU	Waxahachie, Texas	D6b-'11
52	Robinson	Keenan	LB	6-3	238	7/7/89	3	Texas	Plano, Texas	D4b-'12
34		Trenton	S	5-9	195	2/16/90	3	Michigan State		FA-'13
	Robinson			6-0				0	Bay City, Mich.	
57	Sundberg	Nick	LS S		264	7/29/87	5 2	California	Phoenix, Ariz.	FA-'10
41	Thomas	Phillip	P P	6-0	223	3/1/89 4/18/90		Fresno State	Bakersfield, Calif.	D4-'13
5	Way	Tress		6-1	215		1	Oklahoma	Tulsa, Okla.	W (CHI)-'14
71	Williams	Trent	T	6-5	337	7/19/88	5	Oklahoma	Longview, Texas	D1-'10
36	Young	Darrel	FB	5-11	251	4/8/87	5	Villanova	Amityville, N.Y.	FA-'10
DD 4-4	TIOT COLLE									
	TICE SQUAD		1.0	()	220	E /0 /00	^	Destaura	Caldla David Mil	EA !14
58	Beauharnais	Steve	LB	6-2	230	5/2/90	2	Rutgers	Saddle Brook, N.J.	FA-'14
83	Dixon	Chase	TE	6-5	240	5/30/91	R	Central Arkansas	Fort Smith, Ark.	FA-'14
87	Hamm	Je'Ron	TE	6-3	236	6/15/92	R	Louisiana-Monroe	Leesville, La.	FA-'14
79	Huey	Michael	T	6-5	310	9/28/88	1	Texas	Kilgore, Texas	FA-'14
53	Jackson	Jeffcoat	LB	6-3	253	12/26/91	R	Texas	Plano, Texas	FA-'14
50	Miller	Gabe	LB	6-3	250	12/5/87	2	Oregon State	Lake Oswego, Ore.	FA-'13
20	Minnifield	Chase	CB	6-0	185	3/31/89	2	Virginia	Lexington, Ky.	CFA-'12
62	Stevens	Tevita	OL	6-1	302	7/4/87	1	Utah	Hemet, Calif.	CFA-'13
75	Thomas	Robert	NT	6-3	325	2/18/91	R	Arkansas	Muskogee, Okla.	CFA-'14
25	Thompson	Chris	RB	5-8	193	10/20/90	2	Florida State	Madison, Fla.	D5a-'13
DING	DVID/INCHEIDE									
14191	RVE/INJURE		CD	6.2	105	2/22/01	D	Hampte:	Poltimore M.J	CEA 114
22	Bridget, Jr.	Courtney	CB	6-3	195	3/22/91	R	Hampton	Baltimore, Md.	CFA-'14
23	Hall	DeAngelo	CB	5-10	198	11/19/83	11	Virginia Tech	Chesapeake, Va.	FA-'08
35	Ihenacho	Duke	S	6-1	207	6/16/89	3	San Jose State	Gardena, Calif.	W (DEN)-'14
54	Jordan	Akeem	LB	6-1	255	8/17/85	8	James Madison	Harrisonburg, Va.	UFA (KC)-'14
95	Neild	Chris	NT	6-2	328	12/1/87	4	West Virginia	Stroudsburg, Pa.	D7d-'11
98	Orakpo	Brian	LB	6-4	257	7/31/86	6	Texas	Houston, Texas	D1-'09
	Rice, Jr.	Jerry	WR	5-10	185	7/27/91	R	UNLV	Atherton, Calif.	CFA-'14
D 26	DVD/0200	DED DAY GO	n nagre							
RESE	RVE/SUSPEN				102	7/01/05	-	C	Determen M.I	EA 112
	Jackson	Tanard	S	6-0	193	7/21/85	5	Syracuse	Potomac, Md.	FA-'12

Key: UFA - unrestricted free agent | FA - free agent | RFA - restricted free agent | CFA - college free agent | T - trade | W - waivers | D - draft | SD - supplemental draft | PS - signed from practice squad

Head Coach: Jay Gruden

Assistant Coaches: Jim Haslett (Defensive Coordinator), Ben Kotwica (Special Teams Coordinator), Sean McVay (Offensive Coordinator), Brian Baker (Outside Linebackers), Bradford Banta (Assistant Special Teams), Jacob Burney (Defensive Line), Shane Day (Assistant Offensive Line/Offensive Quality Control), Chad Englehart (Asst. Strength & Conditioning), Chris Foerster (Offensive Line), Ike Hilliard (Wide Receivers), Randy Jordan (Running Backs), Paul Kelly (Director of Football Operations), Raheem Morris (Defensive Backs), Bret Munsey (Special Projects), Kirk Olivadotti (Inside Linebackers), Jake Peetz (Offensive Quality Control), Wes Phillips (Tight Ends), Aubrey Pleasant (Defensive Quality Control), Ray Wright (Strength & Conditioning)



2014 WASHINGTON REDSKINS ROSTER (NUMERICAL)

NO	FIRST	LAST	POS	шиг	WT	AGE	EVD	COLLEGE	HS HOMETOWN	HOW ACQ.
NO. 2	Kai	Forbath	K K	5-11	W I 197	27	3	UCLA	Sherman Oaks, Calif.	FA-'12
5	Tress	Way	P	6-1	215	24	1	Oklahoma	Tulsa, Okla.	W (CHI)-'14
8	Kirk	Cousins	QB	6-3	202	26	3	Michigan State	Holland, Mich.	D4a-'12
10	Robert	Griffin III	QB	6-2	222	24	3	Baylor	Copperas Cove, Texas	D1-'12
11	DeSean	Jackson	WR	5-10	178	27	7	California	Long Beach, Calif.	FA-'14
12	Andre	Roberts	WR	5-11	187	26	5	The Citadel	Columbia, S.C.	UFA (ARI)-'14
14	Ryan	Grant	WR	6-0	193	23	R	Tulane	Beaumont, Texas	D5-'14
15	Aldrick	Robinson	WR	5-10	184	25	3	SMU	Waxahachie, Texas	D6b-'11
16 22	Colt Tracy	McCoy Porter	QB CB	6-1 5-11	215 188	28 28	5 7	Texas Indiana	Tuscola, Texas Port Allen, La.	UFA (CLE)-'14 UFA (OAK)-'14
25	Ryan	Clark	S	5-11	205	35	13	Louisiana State	Marrero, La.	UFA (PIT)-'14
26	Bashaud	Breeland	CB	5-11	197	22	R	Clemson	Allendale, S.C.	D4-'14
29	Roy	Helu, Jr.	RB	5-11	215	25	4	Nebraska	Danville, Calif.	D4-'11
30	E.J.	Biggers	CB	6-0	185	27	6	Western Michigan	North Miami Beach, Fla.	UFA (TB)-'13
31	Brandon	Meriweather	S	5-11	198	30	8	Miami (Fla.)	Apopka, Fla.	UFA (CHI)-'12
32	Silas	Redd, Jr.	RB	5-10	200	22	R	Southern California	Stamford, Conn.	CFA-'14
34 36	Trenton Darrel	Robinson	S FB	5-9 5-11	195 251	24 27	3 5	Michigan State Villanova	Bay City, Mich.	FA-'13 FA-'10
38	Greg	Young Ducre	СВ	5-11	183	22	R	Washington	Amityville, N.Y. Los Angeles, Calif.	PS (SD)-'14
39	David	Amerson	CB	6-1	205	22	2	North Carolina State	Greenboro, N.C.	D2-'13
41	Phillip	Thomas	S	6-0	223	25	2	Fresno State	Bakersfield, Calif.	D4-'13
46	Alfred	Morris	RB	5-10	224	25	3	Florida Atlantic	Pensacola, Fla.	D6a-'12
47	Akeem	Davis	S	6-1	200	24	R	Memphis	Laurel, Miss.	FA-'14
51	Will	Compton	LB	6-1	230	25	1	Nebraska	Bonne Terre, Mo.	CFA-'13
52	Keenan	Robinson	LB	6-3	238	25	3	Texas	Plano, Texas	D4b-'12
55 56	Adam	Hayward Riley, Jr.	LB LB	6-1 6-0	240 238	30 26	8 5	Portland State Louisiana State	Westminster, Calif. Stone Mountain, Ga.	UFA (TB)-'14 D4-'10
57	Perry Nick	Sundberg	LS	6-0 6-0	264	27	5	California	Phoenix, Ariz.	FA-'10
60	Spencer	Long	G	6-5	311	24	R	Nebraska	Elkhorn, Neb.	D3b-'14
64	Kedric	Golston	DL	6-4	318	31	9	Georgia	Tyrone, Ga.	D6-'06
66	Chris	Chester	G	6-3	303	31	9	Oklahoma	Tustin, Calif.	UFA (BAL)-'11
67	Josh	LeRibeus	G	6-2	315	25	3	SMU	Richardson, Texas	D3-'12
68	Tom	Compton	T	6-5	308	25	2	South Dakota	Rosemount, Minn.	D6b-'12
71	Trent	Williams	T	6-5	337	26	5	Oklahoma	Longview, Texas	D1-'10
72	Stephen	Bowen	DE	6-5	300	30	9	Hofstra	Dix Hills, N.Y.	UFA (DAL)-'11
73 74	Frank Tyler	Kearse Polumbus	DE T	6-5 6-8	310 308	26 29	3 6	Alabama A&M Colorado	Savannah, Ga. Englewood, Colo.	FA-'14 FA-'11
76	Morgan	Moses	T	6-6	318	23	R	Virginia	North Chesterfield, Va.	D3a-'14
77	Shawn	Lauvao	G	6-3	315	27	5	Arizona State	Honolulu, Hawaii	UFA (CLE)-'14
78	Kory	Lichtensteiger	C/G	6-2	296	29	6	Bowling Green	Convoy, Ohio	FA-'10
82	Logan	Paulsen	TE	6-5	261	27	5	UCLA	West Hills, Calif.	CFA-'10
84	Niles	Paul	TE	6-1	241	25	4	Nebraska	Omaha, Neb.	D5b-'11
85	Leonard	Hankerson	WR	6-2	211	25	4	Miami (Fla.)	Fort Lauderdale, Fla.	D3-'11
86	Jordan	Reed	TE	6-2	237	24	2	Florida	New London, Conn.	D3-'13
88	Pierre Santana	Garçon Moss	WR WR	6-0 5-10	216 193	28 35	7	Mount Union Miami (Fla.)	Greenacres, Fla. Carol City, Fla.	UFA (IND)-'12 T (NYJ)-'05
90	Everette	Brown	LB	6-1	263	27	5	Florida State	Stantonsburg, N.C.	FA-'14
91	Ryan	Kerrigan	LB	6-4	260	26	4	Purdue	Muncie, Ind.	D1-'11
92	Chris	Baker	DL	6-2	325	27	3	Hampton	Windsor, Conn.	FA-'11
93	Trent	Murphy	LB	6-5	258	23	R	Stanford	Phoenix, Ariz.	D2-'14
96	Barry	Cofield, Jr.	NT	6-4	303	30	9	Northwestern	Cleveland Heights, Ohio	UFA (NYG)-'11
97	Jason	Hatcher	DE	6-6	299	32	9	Grambling State	Jena, La.	UFA (DAL)-'14
99	Jarvis	Jenkins	DE	6-4	315	26	4	Clemson	Central, S.C.	D2-'11
DD A	CTICE SQUAL									
20	Chase	Minnifield	CB	6-0	185	25	2	Virginia	Lexington, Ky.	CFA-'12
25	Chris	Thompson	RB	5-8	193	24	2	Florida State	Madison, Fla.	D5a-'13
50	Gabe	Miller	LB	6-3	250	26	2	Oregon State	Lake Oswego, Ore.	FA-'13
53	Jackson	Jeffcoat	LB	6-3	253	22	R	Texas	Plano, Texas	FA-'14
58	Steve	Beauharnais	LB	6-2	230	24	2	Rutgers	Saddle Brook, N.J.	FA-'14
62	Tevita	Stevens	OL	6-1	302	27	1	Utah	Hemet, Calif.	CFA-'13
75	Robert	Thomas	NT	6-3	325	23	R	Arkansas	Muskogee, Okla.	CFA-'14
79	Michael	Huey	T	6-5	310	26	1	Texas	Kilgore, Texas	FA-'14
83 87	Chase Je'Ron	Dixon Hamm	TE TE	6-5 6-3	240	23 22	R R	Central Arkansas Louisiana-Monroe	Fort Smith, Ark.	FA-'14
0/	Je Kon	нашш	IE	0-3	236	22	K	Louisiana-Monroe	Leesville, La.	FA-'14
RESE	ERVE/INJURE	D								
	Courtney	Bridget, Jr.	CB	6-3	195	23	R	Hampton	Baltimore, Md.	CFA-'14
	Jerry	Rice, Jr.	WR	5-10	185	23	R	UNLV	Atherton, Calif.	CFA-'14
23	DeAngelo	Hall	CB	5-10	198	30	11	Virginia Tech	Chesapeake, Va.	FA-'08
35	Duke	Ihenacho	S	6-1	207	25	3	San Jose State	Gardena, Calif.	W (DEN)-'14
54	Akeem	Jordan	LB	6-1	255	29	8	James Madison	Harrisonburg, Va.	UFA (KC)-'14
95	Chris	Neild	NT	6-2	328	26	4	West Virginia	Stroudsburg, Pa.	D7d-'11
98	Brian	Orakpo	LB	6-4	257	28	6	Texas	Houston, Texas	D1-'09
RECE	RVE/SUSPEN	DED BY COMMI	ISSION	ER						
1 (20 - 20)	Tanard	Jackson	S	6-0	193	29	5	Syracuse	Potomac, Md.	FA-'12
			-				_	y .	,	

Key: UFA - unrestricted free agent | FA - free agent | RFA - restricted free agent | CFA - college free agent | T - trade | W - waivers | D - draft | SD - supplemental draft | PS - signed from practice squad

Head Coach: Jay Gruden

Assistant Coaches: Jim Haslett (Defensive Coordinator), Ben Kotwica (Special Teams Coordinator), Sean McVay (Offensive Coordinator), Brian Baker (Outside Linebackers), Bradford Banta (Assistant Special Teams), Jacob Burney (Defensive Line), Shane Day (Assistant Offensive Line/Offensive Quality Control), Chad Englehart (Asst. Strength & Conditioning), Chris Foerster (Offensive Line), Ike Hilliard (Wide Receivers), Randy Jordan (Running Backs), Paul Kelly (Director of Football Operations), Raheem Morris (Defensive Backs), Bret Munsey (Special Projects), Kirk Olivadotti (Inside Linebackers), Jake Peetz (Offensive Quality Control), Wes Phillips (Tight Ends), Aubrey Pleasant (Defensive Quality Control), Ray Wright (Strength & Conditioning)



2014 WASHINGTON REDSKINS ROSTER (POSITIONAL)

NO	FIRST	LAST	POS	HT	WT	D.O.B.		COLLEGE	HS HOMETOWN	HOW ACQ.
NO.	TIKOI	DAGI	105		WI			BACKS (3)	IIS HOMETOWN	now Acq.
8	Kirk	Cousins	QB	6-3	202	8/19/88	3	Michigan State	Holland, Mich.	D4a-'12
10	Robert	Griffin III	QB	6-2	222	2/12/90	3	Baylor	Copperas Cove, Texas	D1-'12
16	Colt	McCoy	QB	6-1	215_	9/5/86	5	Texas	Tuscola, Texas	UFA (CLE)-'14
	_							S/FULLBACKS (4)		
29	Roy	Helu, Jr.	RB	5-11	215	12/7/88	4 D	Nebraska	Danville, Calif.	D4-'11
32	Silas	Redd, Jr.	RB	5-10	200	3/1/92	R	Southern California	Stamford, Conn.	CFA-'14
36 46	Darrel Alfred	Young	FB RB	5-11 5-10	251 224	4/8/87 12/12/88	5 3	Villanova Florida Atlantic	Amityville, N.Y. Pensacola, Fla.	FA-'10 D6a-'12
40	Airea	Morris	KD	3-10	224			EIVERS (7)	Pensacoia, Fia.	D0a-12
11	DeSean	Jackson	WR	5-10	178	12/1/86	7	California	Long Beach, Calif.	FA-'14
12	Andre	Roberts	WR	5-11	187	1/9/88	5	The Citadel	Columbia, S.C.	UFA (ARI)-'14
14	Ryan	Grant	WR	6-0	193	12/19/90	R	Tulane	Beaumont, Texas	D5-'14
15	Aldrick	Robinson	WR	5-10	184	11/24/88	3	SMU	Waxahachie, Texas	D6b-'11
85	Leonard	Hankerson	WR	6-2	211	1/30/89	4	Miami (Fla.)	Fort Lauderdale, Fla.	D3-'11
88	Pierre	Garçon	WR	6-0	216	8/8/86	7	Mount Union	Greenacres, Fla.	UFA (IND)-'12
89	Santana	Moss	WR	5-10	193	6/1/79	14	Miami (Fla.)	Carol City, Fla.	T (NYJ)-'05
						TIC	HT F	ENDS (3)		
82	Logan	Paulsen	TE	6-5	261	2/26/87	5	UCLA	West Hills, Calif.	CFA-'10
84	Niles	Paul	TE	6-1	241	8/9/89	4	Nebraska	Omaha, Neb.	D5b-'11
86	Jordan	Reed	TE	6-2	237	7/3/90	2	Florida	New London, Conn.	D3-'13
								LINEMEN (9)		
60	Spencer	Long	G	6-5	311	11/8/90	R	Nebraska	Elkhorn, Neb.	D3b-'14
66	Chris	Chester	G	6-3	303	1/12/83	9	Oklahoma	Tustin, Calif.	UFA (BAL)-'11
67	Josh	LeRibeus	G	6-2	315	7/2/89	3	SMU	Richardson, Texas	D3-'12
68	Tom	Compton Williams	T	6-5	308	5/10/89	2	South Dakota	Rosemount, Minn.	D6b-'12
71 74	Trent	Polumbus	T T	6-5 6-8	337 308	7/19/88 4/10/85	5 6	Oklahoma Colorado	Longview, Texas Englewood, Colo.	D1-'10 FA-'11
74 76	Tyler Morgan	Moses	T	6-6	318	3/3/91	R	Virginia	North Chesterfield, Va.	D3a-'14
70 77	Shawn	Lauvao	G	6-3	315	10/26/87	5	Arizona State	Honolulu, Hawaii	UFA (CLE)-'14
78	Kory	Lichtensteiger	C/G	6-2	296	3/22/85	6	Bowling Green	Convoy, Ohio	FA-'10
70	nory	Diemensterger	C/ G	0 2	270			LINEMEN (7)	convoy, emo	111 10
64	Kedric	Golston	DL	6-4	318	5/30/83	9	Georgia	Tyrone, Ga.	D6-'06
72	Stephen	Bowen	DE	6-5	300	3/28/84	9	Hofstra	Dix Hills, N.Y.	UFA (DAL)-'11
73	Frank	Kearse	DE	6-5	310	10/28/88	3	Alabama A&M	Savannah, Ga.	FA-'14
92	Chris	Baker	DL	6-2	325	10/8/87	3	Hampton	Windsor, Conn.	FA-'11
96	Barry	Cofield, Jr.	NT	6-4	303	3/19/84	9	Northwestern	Cleveland Heights, Ohio	UFA (NYG)-'11
97	Jason	Hatcher	DE	6-6	299	7/13/82	9	Grambling State	Jena, La.	UFA (DAL)-'14
99	Jarvis	Jenkins	DE	6-4	315	4/24/88	4	Clemson	Central, S.C.	D2-'11
٠.	*****			- 4	220			KERS (7)		GT 1 112
51	Will	Compton	LB	6-1	230	9/19/89	1	Nebraska	Bonne Terre, Mo.	CFA-'13
52 55	Keenan	Robinson	LB	6-3 6-1	238	7/7/89	3	Texas	Plano, Texas	D4b-'12
56	Adam Perry	Hayward Riley, Jr.	LB LB	6-0	240 238	6/23/84 5/3/88	8 5	Portland State Louisiana State	Westminster, Calif. Stone Mountain, Ga.	UFA (TB)-'14 D4-'10
90	Everette	Brown	LB	6-1	263	8/7/87	5	Florida State	Stantonsburg, N.C.	FA-'14
91	Ryan	Kerrigan	LB	6-4	260	8/16/88	4	Purdue	Muncie, Ind.	D1-'11
93	Trent	Murphy	LB	6-5	258	12/20/90	R	Stanford	Phoenix, Ariz.	D2-'14
								BACKS (10)		
22	Tracy	Porter	CB	5-11	188	8/11/86	7	Indiana	Port Allen, La.	UFA (OAK)-'14
25	Ryan	Clark	S	5-11	205	10/12/79	13	Louisiana State	Marrero, La.	UFA (PIT)-'14
26	Bashaud	Breeland	CB	5-11	197	1/30/92	R	Clemson	Allendale, S.C.	D4-'14
30	E.J.	Biggers	CB	6-0	185	6/13/87	6	Western Michigan	North Miami Beach, Fla.	UFA (TB)-'13
31	Brandon	Meriweather	S	5-11	198	1/14/84	8	Miami (Fla.)	Apopka, Fla.	UFA (CHI)-'12
34	Trenton	Robinson	S	5-9	195	2/16/90	3	Michigan State	Bay City, Mich.	FA-'13
38	Greg	Ducre	CB	5-10	183	1/22/92	R	Washington	Los Angeles, Calif.	PS (SD)-'14
39	David	Amerson	CB	6-1	205	12/8/91	2	North Carolina State	Greenboro, N.C.	D2-'13
41	Phillip	Thomas	S	6-0	223	3/1/89	2	Fresno State	Bakersfield, Calif.	D4-'13
47	Akeem	Davis	S	6-1	200	12/25/89	R	Memphis	Laurel, Miss.	FA-'14
2	Voi	Forbath	I/	5-11	107			LISTS (3) UCLA	Charmon Oalra Calif	EA 112
2 5	Kai Tress	Forbath Way	K P	5-11 6-1	197 215	9/2/87 4/18/90	3 1	Oklahoma	Sherman Oaks, Calif. Tulsa, Okla.	FA-'12 W (CHI)-'14
5 57	Nick	Sundberg	LS	6-0	264	4/18/90 7/29/87	5	California	Phoenix, Ariz.	w (CHI)- 14 FA-'10
31	MICK	Sundberg	പാ	0-0	204	1147101	5	Camorina	I HOUHA, MIL.	1.W- 10

Key: UFA - unrestricted free agent | FA - free agent | RFA - restricted free agent | CFA - college free agent | T - trade | W - waivers | D - draft | SD - supplemental draft



2014 UNOFFICIAL WASHINGTON REDSKINS DEPTH CHART (AS OF NOV. 18)

OFFEN	ISE			
OFFILE	/SE			
WR	88 Pierre Garçon	89 Santana Moss	15 Aldrick Robinson	
LT	71 Trent Williams	76 Morgan Moses		
LG	77 Shawn Lauvao	67 Josh LeRibeus		
C	78 Kory Lichtensteiger	66 Chris Chester		
RG	66 Chris Chester	60 Spencer Long		
RT	68 Tom Compton	74 Tyler Polumbus		
TE	86 Jordan Reed	84 Niles Paul	82 Logan Paulsen	
WR	11 DeSean Jackson	12 Andre Roberts	14 Ryan Grant	
			85 Leonard Hankerson	
QB	10 Robert Griffin III	16 Colt McCoy	8 Kirk Cousins	
FB	36 Darrel Young			
RB	46 Alfred Morris	29 Roy Helu, Jr.	32 Silas Redd, Jr.	
RB	46 Alfred Morris	29 Roy Helu, Jr.	32 Silas Redd, Jr.	
RB <i>DEFE</i> N		29 Roy Helu, Jr.	32 Silas Redd, Jr.	
		29 Roy Helu, Jr.	32 Silas Redd, Jr.	
		29 Roy Helu, Jr. 72 Stephen Bowen	32 Silas Redd, Jr.	
DEFEN	VSE		32 Silas Redd, Jr. 64 Kedric Golston	
<i>DEFE</i>	99 Jarvis Jenkins	72 Stephen Bowen		
DEFEN LDE NT	99 Jarvis Jenkins 92 Chris Baker	72 Stephen Bowen 96 Barry Cofield, Jr.		
DEFEN LDE NT RDE	99 Jarvis Jenkins 92 Chris Baker 97 Jason Hatcher	72 Stephen Bowen 96 Barry Cofield, Jr. 73 Frank Kearse		
LDE NT RDE LOLB	99 Jarvis Jenkins 92 Chris Baker 97 Jason Hatcher 91 Ryan Kerrigan	72 Stephen Bowen96 Barry Cofield, Jr.73 Frank Kearse90 Everette Brown		
LDE NT RDE LOLB MLB	99 Jarvis Jenkins 92 Chris Baker 97 Jason Hatcher 91 Ryan Kerrigan 52 Keenan Robinson	72 Stephen Bowen 96 Barry Cofield, Jr. 73 Frank Kearse 90 Everette Brown 51 Will Compton		
LDE NT RDE LOLB MLB JLB	99 Jarvis Jenkins 92 Chris Baker 97 Jason Hatcher 91 Ryan Kerrigan 52 Keenan Robinson 56 Perry Riley, Jr.	72 Stephen Bowen 96 Barry Cofield, Jr. 73 Frank Kearse 90 Everette Brown 51 Will Compton 55 Adam Hayward		
LDE NT RDE LOLB MLB JLB ROLB	99 Jarvis Jenkins 92 Chris Baker 97 Jason Hatcher 91 Ryan Kerrigan 52 Keenan Robinson 56 Perry Riley, Jr. 93 Trent Murphy	72 Stephen Bowen 96 Barry Cofield, Jr. 73 Frank Kearse 90 Everette Brown 51 Will Compton 55 Adam Hayward 90 Everette Brown		

34 Trenton Robinson

47 Akeem Davis

SPECIAL TEAMS

FS

P	5 Tress Way
K	2 Kai Forbath
H	5 Tress Way
LS	57 Nick Sundberg

25 Ryan Clark

KOR 12 Andre Roberts **26 Bashaud Breeland**

PR 12 Andre Roberts 11 DeSean Jackson 89 Santana Moss

Rookies Bolded and Underlined (Injured Players in Parentheses)

HOW THE REDSKINS WERE BUILT

VEAD				SUPPORT	
I DAIN	DNAF I/CFA			WAIVENS	SIGNED FROM PRACTICE SQUAD
	70	24	1	T	
2005		WR Santa	WR Santana Moss (NYJ)		
2006	DL Kedric Golston (6b)				
2009		FB Darrel Young			
2010	T Trent Williams (1)	G/C Kory Lichtensteiger			
	LB Perry Riley, Jr. (4)	LS Nick Sundberg			
	TE Logan Paulsen (CFA)				
2011	LB Ryan Kerrigan (1)	DL Chris Baker			
	DE Jarvis Jenkins (2)	DE Stephen Bowen (UFA - DAL)			
	WR Leonard Hankerson (3)	OL Chris Chester (UFA - BAL)			
	RB Roy Helu, Jr. (4)	NT Barry Cofield, Jr. (UFA - NYG)			
	TE Niles Paul (5b)	T Tyler Polumbus			
	WR Aldrick Robinson (6b)				
2012	QB Robert Griffin III (1)	K Kai Forbath			
	G Josh LeRibeus (3)	WR Pierre Garçon (UFA - IND)			
	QB Kirk Cousins (4a)	S Brandon Meriweather (UFA - CHI)			
	LB Keenan Robinson (4b)				
	RB Alfred Morris (6a)				
	T Tom Compton (6b)				
2013	CB David Amerson (2)	CB E.J. Biggers (UFA - TB)			
	TE Jordan Reed (3)	S Trenton Robinson			
	S Phillip Thomas (4)				
	LB Will Compton (CFA)				
2014	LB Trent Murphy (2)	LB Everette Brown	P Tres	P Tress Way (CHI)	CB Greg Ducre (SD)
	T Morgan Moses (3a)	S Ryan Clark (UFA - PIT)			
	G Spencer Long (3b)	S Akeem Davis			
	CB Bashaud Breeland (4)	DE Jason Hatcher (UFA - DAL)			
	WR Ryan Grant (5)	LB Adam Hayward (UFA - TB)			
	RB Silas Redd, Jr. (CFA)	WR DeSean Jackson			
		DE Frank Kearse			
		G Shawn Lauvao (UFA - CLE)			



HOW THE REDSKINS ENTERED THE NFL

			DENTERMED THE THE	
YEAR	1ST ROUND	2ND ROUND	3RD ROUND	4TH ROUND
	5	7	9	8
2001	WR Santana Moss (NYJ, 16)			
2006		G Chris Chester (BAL, 56)	DE Jason Hatcher (DAL, 92)	NT Barry Cofield, Jr. (NYG, 124)
2007	S Brandon Meriweather (NE, 24)			
2008		CB Tracy Porter (NO, 40)		G/C Kory Lichtensteiger (DEN, 108)
		WR DeSean Jackson (PHI, 49)		
2009		LB Everette Brown (CAR, 43)		
2010	T Trent Williams (WAS, 4)		QB Colt McCoy (CLE, 85)	LB Perry Riley, Jr. (WAS, 103)
			WR Andre Roberts (ARI, 88)	
			G Shawn Lauvao (CLE, 92)	
2011	LB Ryan Kerrigan (WAS, 16)	DE Jarvis Jenkins (WAS, 41)	WR Leonard Hankerson (WAS, 79)	RB Roy Helu, Jr. (WAS, 105)
2012	QB Robert Griffin III (WAS, 2)		G Josh LeRibeus (WAS, 71)	QB Kirk Cousins (WAS, 102)
				LB Keenan Robinson (WAS, 119)
2013		CB David Amerson (WAS, 51)	TE Jordan Reed (WAS, 85)	S Phillip Thomas (WAS, 119)
2014		LB Trent Murphy (WAS, 47)	T Morgan Moses (WAS, 66)	CB Bashaud Breeland (WAS, 102)
			G Spencer Long (WAS, 78)	

YEAR	5TH ROUND	6TH ROUND	7TH ROUND	COLLEGE FA
	2	7	2	11
2002				S Ryan Clark (NYG)
2006		DE Kedric Golston (WAS, 196)		DE Stephen Bowen (DAL)
2007		LB Adam Hayward (TB, 184)		
2008		WR Pierre Garçon (IND, 205)		T Tyler Polumbus (DEN)
2009			CB EJ Biggers (TB, 217)	DL Chris Baker (DEN)
				LS Nick Sundberg (CAR)
				FB Darrel Young (WAS)
2010				TE Logan Paulsen (WAS)
2011	TE Niles Paul (WAS, 155)	WR Aldrick Robinson (WAS, 178)	DE Frank Kearse (MIA, 231)	K Kai Forbath (DAL)
2012		RB Alfred Morris (WAS, 173)		
		S Trenton Robinson (SF, 180)		
		T Tom Compton (WAS, 193)		
2013				LB Will Compton (WAS)
				P Tress Way (CHI)
2014	WR Ryan Grant (WAS, 142)			S Akeem Davis (WAS)
				CB Greg Ducre (SD)
				RB Silas Redd, Jr. (WAS)

2014 WASHINGTON REDSKINS PRONUNCIATION GUIDES

PLAYER PRONUNCIATION GUIDE

David AmersonAM-urh-sunSteve BeauharnaisBo-HAR-ness

Stephen Bowen BO-en

Bashaud Breeland BUSH-aud Greg Ducre doo-CRAY

Kai Forbath (rhymes with eye)

Pierre Garçon Gar-SOAN

Kedric Golston KEH-drick GOAL-stun

Roy Helu, Jr. Heh-lu

Duke Ihenacho EE-ah-NAH-cho

Frank Kearse KEERse
Shawn Lauvao Lah-VOW
Josh LeRibeus Luh-REE-bus

Kory Lichtensteiger LICK-ten-STY-grr

Chris Neild KNEELed
Brian Orakpo uh-RACK-po
Aldrick Robinson ALL-drick
Tevita Stevens TA-vee-ta
Darrel Young DUH-rell

COACHING STAFF PRONUNCIATION GUIDE

Chris Foerster FUR-ster

Ben Kotwica Cot-WEE-kuh

$\frac{\textbf{2014 WASHINGTON REDSKINS TRANSACTIONS}}{\textbf{(BY DATE)}}$

DATE	DOG	NAME	TDANSACTION
DATE January 7	POS		TRANSACTION Signed Receive Entrance Contract
January 7	WR	David Gettis	Signed Reserve/Futures Contract
January 8	OL	Kevin Kowalski	Signed Reserve/Futures Contract
January 9	HC	Jay Gruden	Named Head Coach
January 15	OC OX P	Sean McVay	Promoted to Offensive Coordinator
January 15	OLB	Brian Baker	Named Outside Linebackers Coach
January 15	ST	Ben Kotwica	Named Special Teams Coordinator
January 16	LB	Kirk Olivadotti	Named Inside Linebackers Coach
January 17	TE	Wes Phillips	Named Tight Ends Coach
January 20	WR	Ike Hilliard	Named Wide Receivers Coach
January 26	RB	Randy Jordan	Named Running Backs Coach
February 3	WR	Aldrick Robinson	Signed as Exclusive Rights Free Agent
February 4	ST	Bradford Banta	Named Assistant Special Teams Coach
February 4	QC	Shane Day	Named Assistnt Offensive Line/Offensive Quality Control Coach
February 4	QC	Jake Peetz	Named Offensive Quality Control Coach
February 6	DE	Doug Worthington	Signed as Exclusive Rights Free Agent
February 19	CB	DeAngelo Hall	Re-signed
February 27	DE	Chris Baker	Re-signed
March 3	LB	Brian Orakpo	Placed Franchise Tag
March 4	DE	Adam Carriker	Released
March 4	RB	Jawan Jamison	Waived
March 4	RB	Davin Meggett	Waived
March 4	TE	Richard Quinn	Released
March 4	P	Sav Rocca	Released
March 11	LB	Perry Riley	Re-signed
March 12	LB	Adam Hayward	Signed as Unrestricted Free Agent
March 12	G	Shawn Lauvao	Signed as Unrestricted Free Agent
March 12	WR	Andre Roberts	Signed as Unrestricted Free Agent
March 13	DE	Clifton Geathers	Signed as Unrestricted Free Agent
March 13	WR	Santana Moss	Re-signed
March 14	DE	Jason Hatcher	Signed as Unrestricted Free Agent
March 14	K	Jake Rogers	Signed as Free Agent
March 14	LB	Darryl Sharpton	Signed as Unrestricted Free Agent
March 14	C	Will Montgomery	Released
March 15	CB	Tracy Porter	Signed as Unrestricted Free Agent
March 18	S	Brandon Meriweather	Re-signed
March 19	LB	Akeem Jordan	Signed as Unrestricted Free Agent
March 24	DE	Brandon Moore	Claimed Off Waivers
March 27	CB	E.J. Biggers	Re-signed
March 27	LB	Brian Orakpo	Signed Franchise Tender
March 28	G/C	Mike McGlynn	Signed as Unrestricted Free Agent
April 2	S	Ryan Clark	Signed as Unrestricted Free Agent
April 2	WR	DeSean Jackson	Signed as Free Agent
April 3	QB	Colt McCoy	Signed as Unrestricted Free Agent
April 4	LB	Rob Jackson	Re-signed

$\frac{\textbf{2014 WASHINGTON REDSKINS TRANSACTIONS}}{\textbf{(BY DATE)}}$

DATE	POS	NAME	TRANSACTION
April 5	WR	Josh Bellamy	Waived
April 5	LB	Josh Hull	Released
April 5	CB	Ryan Mouton	Released
April 8	P	Blake Clingan	Signed as Free Agent
April 10	S	Akeem Davis	Signed as Free Agent
April 29	DE	Brandon Moore	Waived
May 6	S	Tanard Jackson	Reinstated from Suspension
May 6	S	Tanard Jackson	Released
May 7	S	Tanard Jackson	Signed as Free Agent
May 9	LB	Trent Murphy	Draft Choice (Round 2, No. 47 Overall)
May 9	T	Morgan Moses	Draft Choice (Round 3, No. 66 Overall)
May 9	G	Spencer Long	Draft Choice (Round 3, No. 78 Overall)
May 10	CB	Bashaud Breeland	Draft Choice (Round 4, No. 102 Overall)
May 10	WR	Ryan Grant	Draft Choice (Round 5, No. 142 Overall)
May 10	RB	Lache Seastrunk	Draft Choice (Round 6, No. 186 Overall)
May 10	TE	Ted Bolser	Draft Choice (Round 7, No. 217 Overall)
May 10	K	Zach Hocker	Draft Choice (Round 7, No. 228 Overall)
May 12	WR	David Gettis	Released
May 12	K	Jake Rogers	Waived
May 14	DL	Chris Davenport	Signed as College Free Agent
May 14	WR	Lee Doss	Signed as College Free Agent
May 14	WR	Cody Hoffman	Signed as College Free Agent
May 14	WR	Kofi Hughes	Signed as College Free Agent
May 14	WR	Rashad Lawrence	Signed as College Free Agent
May 14	TE	Kevin Perry	Signed as College Free Agent
May 14	RB	Silas Redd, Jr.	Signed as College Free Agent
May 14	DB	Bryan Shepherd	Signed as College Free Agent
May 14	DL	Robert Thomas	Signed as College Free Agent
May 15	QB	Tommy Rees	Signed as College Free Agent
May 16	G	Spencer Long	Signed Contract
May 16	CB	Bashaud Breeland	Signed Contract
May 16	WR	Ryan Grant	Signed Contract
May 16	RB	Lache Seastrunk	Signed Contract
May 16	TE	Ted Bolser	Signed Contract
May 16	K	Zach Hocker	Signed Contract
May 17	DE	Frank Kearse	Signed as Free Agent
May 17	CB	Courtney Bridget, Jr.	Signed as College Free Agent
May 17	S	Ross Madison	Signed as College Free Agent
May 17	CB	Blake Sailors	Signed as College Free Agent
May 17	DL	Chris Davenport	Released
May 17	S	Jose Gumbs	Released
May 17	TE	Kevin Perry	Released
May 17	QB	Tommy Rees	Released
May 23	LB	Trent Murphy	Signed Contract

DATE	POS	NAME	TRANSACTION
May 23	WR	Rashad Ross	Signed as Free Agent
May 23	WR	Kofi Hughes	Waived
June 26	WR	Jerry Rice, Jr.	Signed as College Free Agent
June 26	CB	Blake Sailors	Waived
July 9	S	Tanard Jackson	Suspended by Commissioner
July 15	FB	Stephen Campbell	Signed as Free Agent
July 21	TE	Mike Caussin	Signed as Free Agent
July 21	LS	Kyle Nelson	Waived
July 23	DE	Stephen Bowen	Designated Active/Physically Unable to Perform
July 23	WR	Leonard Hankerson	Designated Active/Physically Unable to Perform
July 23	DE	Jason Hatcher	Designated Active/Physically Unable to Perform
July 23	OL	Maurice Hurt	Designated Active/Non-Football Injury
July 27	LB	Brandon Jenkins	Waived
July 27	OL	Maurice Hurt	Passed Physical; Removed from Active/Non-Football Injury List
July 28	LB	Everette Brown	Signed as Free Agent
July 30	DE	Jake McDonough	Signed as Free Agent
July 30	CB	Courtney Bridget, Jr.	Waived/Injured
August 3	WR	Jerry Rice, Jr.	Waived/Injured
August 4	DL	Jeremy Towns	Signed as Free Agent
August 9	S	Da'Mon Cromartie-Smith	Signed as Free Agent
August 9	CB	Peyton Thompson	Waived
August 9	DE	Jason Hatcher	Passed Physical; Removed from Active/Non-Football Injury List
August 14	TE	Matt Veldman	Signed as Free Agent
August 14	DE	Doug Worthington	Waived
August 20	P	Tress Way	Claimed Off Waivers
August 20	P	Blake Clingan	Waived
August 21	TE	Mike Caussin	Placed on Reserve/Injured list
August 24	FB	Stephen Campbell	Waived
August 24	WR	Cody Hoffman	Waived
August 24	LB	Rob Jackson	Released
August 24	LB	Jeremy Kimbrough	Waived
August 24	WR	Rashad Lawrence	Waived
August 24	S	Ross Madison	Waived
August 24	DE	Jake McDonough	Waived
August 24	LB	Adrian Robinson	Waived
August 24	DL	Jeremy Towns	Waived
August 25	G	Adam Gettis	Waived
August 25	CB	Bryan Shepherd	Waived
August 26	G/C	Mike McGlynn	Released
August 26	WR	Rashad Ross	Waived
August 26	TE	Matt Veldman	Waived
August 29	TE	Ted Bolser	Waived
August 29	CB	Richard Crawford	Waived
August 29	S	Da'Mon Cromartie-Smith	Waived

$\frac{\textbf{2014 WASHINGTON REDSKINS TRANSACTIONS}}{\textbf{(BY DATE)}}$

DATE	POS	NAME	TRANSACTION
August 29	WR	Lee Doss	Waived
August 29	OL	Kevin Kowalski	Waived
August 29	P	Robert Malone	Waived
August 29	OL	Tevita Stevens	Waived
August 29	NT	Robert Thomas	Waived
August 30	K	Zach Hocker	Waived
August 30	OL	Maurice Hurt	Waived
August 30	CB	Chase Minnifield	Waived
August 30	RB	Evan Royster	Waived
August 30	RB	Lache Seastrunk	Waived
August 30	S	Phillip Thomas	Waived
August 30	RB	Chris Thompson	Waived
August 30	WR	Nick Williams	Waived
August 30	LB	Everette Brown	Released
August 30	NT	Chris Neild	Placed on Reserve/Injured list
August 30	LB	Darryl Sharpton	Placed on Reserve/Injured list
August 30	DE	Stephen Bowen	Placed on Reserve/Physically Unable to Perform list
August 30	WR	Leonard Hankerson	Placed on Reserve/Physically Unable to Perform list
August 31	S	Duke Ihenacho	Claimed Off Waivers
August 31	S	Akeem Davis	Waived
August 31	TE	Ted Bolser	Signed to Practice Squad
August 31	CB	Richard Crawford	Signed to Practice Squad
August 31	CB	Chase Minnifield	Signed to Practice Squad
August 31	OL	Tevita Stevens	Signed to Practice Squad
August 31	S	Phillip Thomas	Signed to Practice Squad
August 31	NT	Robert Thomas	Signed to Practice Squad
August 31	RB	Chris Thompson	Signed to Practice Squad
August 31	WR	Nick Williams	Signed to Practice Squad
September 1	S	Brandon Meriweather	Suspended by Commissioner
September 1	S	Akeem Davis	Signed to Practice Squad
September 1	LB	Chaz Sutton	Signed to Practice Squad
September 2	OL	Braxston Cave	Signed to Practice Squad
September 2	LB	Jackson Jeffcoat	Signed to Practice Squad
September 2	OL	Tevita Stevens	Released from Practice Squad
September 2	LB	Chaz Sutton	Released from Practice Squad
September 3	TE	Mike Caussin	Released from Reserve/Injured list (Injury Settlement)
September 9	S	Akeem Davis	Signed to Active Roster from Practice Squad
September 9	NT	Barry Cofield, Jr.	Placed on Reserve/Injured list (Designated for Return)
September 9	TE	Je'Ron Hamm	Signed to Practice Squad
September 9	DL	Derrick Hopkins	Signed to Practice Squad
September 9	WR	Marvin McNutt	Signed to Practice Squad
September 9	CB	Richard Crawford	Released from Practice Squad
September 9	WR	Nick Williams	Released from Practice Squad
September 15	S	Brandon Meriweather	Reinstated from Suspension

DATE	POS	NAME	TRANSACTION
September 16	S	Bacarri Rambo	Waived
September 16	DL	Hebron Fangupo	Signed to Practice Squad
September 16	DL	Derrick Hopkins	Released from Practice Squad
September 22	CB	DeAngelo Hall	Placed on Reserve/Injured list
September 22	S	Duke Ihenacho	Placed on Reserve/Injured list
September 22	CB	Chase Minnifield	Signed to Active Roster from Practice Squad
September 22	LB	Darryl Sharpton	Released from Reserve/Injured list
September 23	OL	Tevita Stevens	Signed to Practice Squad
September 23	OL	Braxston Cave	Released from Practice Squad
September 25	NT	Robert Thomas	Signed to Active Roster from Practice Squad
September 27	LB	Gabe Miller	Waived
September 27	NT	Robert Thomas	Waived
September 29	CB	Richard Crawford	Signed as Free Agent
September 29	S	Jamarca Sanford	Signed as Free Agent
September 29	T	Terren Jones	Signed to Practice Squad
September 30	LB	Gabe Miller	Signed to Practice Squad
September 30	NT	Robert Thomas	Signed to Practice Squad
September 30	DL	Hebron Fangupo	Released from Practice Squad
October 7	LB	Jackson Jeffcoat	Signed to Active Roster from Practice Squad
October 7	CB	Richard Crawford	Waived
October 7	TE	Ted Bolser	Released from Practice Squad
October 7	S	Akeem Davis	Waived
October 8	CB	Greg Ducre	Signed from San Diego's Practice Squad
October 8	LB	Steve Beauharnais	Signed to Practice Squad
October 9	S	Akeem Davis	Signed to Practice Squad
October 14	WR	Rashad Ross	Signed to Practice Squad
October 14	WR	Marvin McNutt	Released from Practice Squad
October 18	DE	Stephen Bowen	Activated from Physically Unable to Perform list
October 18	LB	Akeem Jordan	Placed on Reserve/Injured list
October 21	LB	Everette Brown	Signed as Free Agent
October 21	LB	Brian Orakpo	Placed on Reserve/Injured list
October 27	S	Akeem Davis	Signed to Active Roster from Practice Squad
October 27	S	Jamarca Sanford	Released
November 1	S	Phillip Thomas	Signed to Active Roster from Practice Squad
November 1	DE	Clifton Geathers	Waived
November 4	WR	Leonard Hankerson	Activated from Physically Unable to Perform list
November 4	CB	Chase Minnifield	Waived
November 4	T	Terren Jones	Released from Practice Squad
November 6	CB	Chase Minnifield	Signed to Practice Squad
November 10	TE	Chase Dixon	Signed to Practice Squad
November 11	NT	Barry Cofield, Jr.	Activated from Reserve/Injured list (Designated for Return)
November 11	LB	Jackson Jeffcoat	Waived
November 12	LB	Jackson Jeffcoat	Signed to Practice Squad
November 17	T	Michael Huey	Signed to Practice Squad

DATE	POS	NAME	TRANSACTION
November 17	WR	Rashad Ross	Released from Practice Squad

NAME	POS	TRANSACTION	DATE
Baker, Brian	OLB	Named Outside Linebackers Coach	January 15
Baker, Chris	DE	Re-signed	February 27
Banta, Bradford	ST	Named Assistant Special Teams Coach	February 4
Beauharnais, Steve	LB	Signed to Practice Squad	October 8
Bellamy, Josh	WR	Waived	April 5
Biggers, E.J.	CB	Re-signed	March 27
Bolser, Ted	TE	Draft Choice (Round 7, No. 217 Overall)	May 10
Bolser, Ted	TE	Signed Contract	May 16
Bolser, Ted	TE	Waived	August 29
Bolser, Ted	TE	Signed to Practice Squad	August 31
Bolser, Ted	TE	Released from Practice Squad	October 7
Bowen, Stephen	DE	Designated Active/Physically Unable to Perform	July 23
Bowen, Stephen	DE	Placed on Reserve/Physically Unable to Perform list	August 30
Bowen, Stephen	DE	Activated from Physically Unable to Perform list	October 18
Breeland, Bashaud	CB	Draft Choice (Round 4, No. 102 Overall)	May 10
Breeland, Bashaud	CB	Signed Contract	May 16
Bridget, Jr., Courtney	CB	Signed as College Free Agent	May 17
Bridget, Jr., Courtney	CB	Waived/Injured	July 30
Brown, Everette	LB	Signed as Free Agent	July 28
Brown, Everette	LB	Released	August 30
Brown, Everette	LB	Signed as Free Agent	October 21
Campbell, Stephen	FB	Signed as Free Agent	July 15
Campbell, Stephen	FB	Waived	August 24
Carriker, Adam	DE	Released	March 4
Caussin, Mike	TE	Signed as Free Agent	July 21
Caussin, Mike	TE	Placed on Reserve/Injured list	August 21
Caussin, Mike	TE	Released from Reserve/Injured list (Injury Settlement)	September 3
Cave, Braxston	OL	Signed to Practice Squad	September 2
Cave, Braxston	OL	Released from Practice Squad	September 23
Clark, Ryan	S	Signed as Unrestricted Free Agent	April 2
Clingan, Blake	P	Signed as Free Agent	April 8
Clingan, Blake	P	Waived	August 20
Cofield, Jr., Barry	NT	Placed on Reserve/Injured list (Designated for Return)	September 9
Cofield, Jr., Barry	NT	Activated from Reserve/Injured list (Designated for Return)	November 11
Crawford, Richard	CB	Waived	August 29
Crawford, Richard	CB	Signed to Practice Squad	August 31
Crawford, Richard	CB	Released from Practice Squad	September 9
Crawford, Richard	CB	Signed as Free Agent	September 29
Crawford, Richard	CB	Waived	October 7
Cromartie-Smith, Da'Mon	S	Signed as Free Agent	August 9
Cromartie-Smith, Da'Mon	S	Waived	August 29
Davenport, Chris	DL	Signed as College Free Agent	May 14
Davenport, Chris	DL	Released	May 17

NAME	POS	TRANSACTION	DATE
Davis, Akeem	S	Signed as Free Agent	April 10
Davis, Akeem	S	Waived	August 31
Davis, Akeem	S	Signed to Practice Squad	September 1
Davis, Akeem	S	Signed to Active Roster from Practice Squad	September 9
Davis, Akeem	S	Waived	October 7
Davis, Akeem	S	Signed to Practice Squad	October 9
Davis, Akeem	S	Signed to Active Roster from Practice Squad	October 27
Day, Shane	QC	Named Assistnt Offensive Line/Offensive Quality Control Coach	February 4
Dixon, Chase	TE	Signed to Practice Squad	November 10
Doss, Lee	WR	Signed as College Free Agent	May 14
Doss, Lee	WR	Waived	August 29
Ducre, Greg	CB	Signed from San Diego's Practice Squad	October 8
Fangupo, Hebron	DL	Signed to Practice Squad	September 16
Fangupo, Hebron	DL	Released from Practice Squad	September 30
Geathers, Clifton	DE	Signed as Unrestricted Free Agent	March 13
Geathers, Clifton	DE	Waived	November 1
Gettis, Adam	G	Waived	August 25
Gettis, David	WR	Signed Reserve/Futures Contract	January 7
Gettis, David	WR	Released	May 12
Grant, Ryan	WR	Draft Choice (Round 5, No. 142 Overall)	May 10
Grant, Ryan	WR	Signed Contract	May 16
Gruden, Jay	HC	Named Head Coach	January 9
Gumbs, Jose	S	Released	May 17
Hall, DeAngelo	CB	Re-signed	February 19
Hall, DeAngelo	CB	Placed on Reserve/Injured list	September 22
Hamm, Je'Ron	TE	Signed to Practice Squad	September 9
Hankerson, Leonard	WR	Designated Active/Physically Unable to Perform	July 23
Hankerson, Leonard	WR	Placed on Reserve/Physically Unable to Perform list	August 30
Hankerson, Leonard	WR	Activated from Physically Unable to Perform list	November 4
Hatcher, Jason	DE	Signed as Unrestricted Free Agent	March 14
Hatcher, Jason	DE	Designated Active/Physically Unable to Perform	July 23
Hatcher, Jason	DE	Passed Physical; Removed from Active/Non-Football Injury List	August 9
Hayward, Adam	LB	Signed as Unrestricted Free Agent	March 12
Hilliard, Ike	WR	Named Wide Receivers Coach	January 20
Hocker, Zach	K	Draft Choice (Round 7, No. 228 Overall)	May 10
Hocker, Zach	K	Signed Contract	May 16
Hocker, Zach	K	Waived	August 30
Hoffman, Cody	WR	Signed as College Free Agent	May 14
Hoffman, Cody	WR	Waived	August 24
Hopkins, Derrick	DL	Signed to Practice Squad	September 9
Hopkins, Derrick	DL	Released from Practice Squad	September 16
Huey, Michael	T	Signed to Practice Squad	November 17
Hughes, Kofi	WR	Signed as College Free Agent	May 14

NAME	POS	TRANSACTION	DATE
Hughes, Kofi	WR	Waived	May 23
Hull, Josh	LB	Released	April 5
Hurt, Maurice	OL	Designated Active/Non-Football Injury	July 23
Hurt, Maurice	OL	Passed Physical; Removed from Active/Non-Football Injury List	July 27
Hurt, Maurice	OL	Waived	August 30
Ihenacho, Duke	S	Claimed Off Waivers	August 31
Ihenacho, Duke	S	Placed on Reserve/Injured list	September 22
Jackson, DeSean	WR	Signed as Free Agent	April 2
Jackson, Rob	LB	Re-signed	April 4
Jackson, Rob	LB	Released	August 24
Jackson, Tanard	S	Reinstated from Suspension	May 6
Jackson, Tanard	S	Released	May 6
Jackson, Tanard	S	Signed as Free Agent	May 7
Jackson, Tanard	S	Suspended by Commissioner	July 9
Jamison, Jawan	RB	Waived	March 4
Jeffcoat, Jackson	LB	Signed to Practice Squad	September 2
Jeffcoat, Jackson	LB	Signed to Active Roster from Practice Squad	October 7
Jeffcoat, Jackson	LB	Waived	November 11
Jeffcoat, Jackson	LB	Signed to Practice Squad	November 12
Jenkins, Brandon	LB	Waived	July 27
Jones, Terren	T	Signed to Practice Squad	September 29
Jones, Terren	T	Released from Practice Squad	November 4
Jordan, Akeem	LB	Signed as Unrestricted Free Agent	March 19
Jordan, Akeem	LB	Placed on Reserve/Injured list	October 18
Jordan, Randy	RB	Named Running Backs Coach	January 26
Kearse, Frank	DE	Signed as Free Agent	May 17
Kimbrough, Jeremy	LB	Waived	August 24
Kotwica, Ben	ST	Named Special Teams Coordinator	January 15
Kowalski, Kevin	OL	Signed Reserve/Futures Contract	January 8
Kowalski, Kevin	OL	Waived	August 29
Lauvao, Shawn	G	Signed as Unrestricted Free Agent	March 12
Lawrence, Rashad	WR	Signed as College Free Agent	May 14
Lawrence, Rashad	WR	Waived	August 24
Long, Spencer	G	Draft Choice (Round 3, No. 78 Overall)	May 9
Long, Spencer	G	Signed Contract	May 16
Madison, Ross	S	Signed as College Free Agent	May 17
Madison, Ross	S	Waived	August 24
Malone, Robert	P	Waived	August 29
McCoy, Colt	QB	Signed as Unrestricted Free Agent	April 3
McDonough, Jake	DE	Signed as Free Agent	July 30
McDonough, Jake	DE	Waived	August 24
McGlynn, Mike	G/C	Signed as Unrestricted Free Agent	March 28
McGlynn, Mike	G/C	Released	August 26

NAME	POS	TRANSACTION	DATE
McNutt, Marvin	WR	Signed to Practice Squad	September 9
McNutt, Marvin	WR	Released from Practice Squad	October 14
McVay, Sean	OC	Promoted to Offensive Coordinator	January 15
Meggett, Davin	RB	Waived	March 4
Meriweather, Brandon	S	Re-signed	March 18
Meriweather, Brandon	S	Suspended by Commissioner	September 1
Meriweather, Brandon	S	Reinstated from Suspension	September 15
Miller, Gabe	LB	Waived	September 27
Miller, Gabe	LB	Signed to Practice Squad	September 30
Minnifield, Chase	CB	Waived	August 30
Minnifield, Chase	CB	Signed to Practice Squad	August 31
Minnifield, Chase	CB	Signed to Active Roster from Practice Squad	September 22
Minnifield, Chase	CB	Waived	November 4
Minnifield, Chase	CB	Signed to Practice Squad	November 6
Montgomery, Will	C	Released	March 14
Moore, Brandon	DE	Claimed Off Waivers	March 24
Moore, Brandon	DE	Waived	April 29
Moses, Morgan	T	Draft Choice (Round 3, No. 66 Overall)	May 9
Moss, Santana	WR	Re-signed	March 13
Mouton, Ryan	CB	Released	April 5
Murphy, Trent	LB	Draft Choice (Round 2, No. 47 Overall)	May 9
Murphy, Trent	LB	Signed Contract	May 23
Neild, Chris	NT	Placed on Reserve/Injured list	August 30
Nelson, Kyle	LS	Waived	July 21
Olivadotti, Kirk	LB	Named Inside Linebackers Coach	January 16
Orakpo, Brian	LB	Placed Franchise Tag	March 3
Orakpo, Brian	LB	Signed Franchise Tender	March 27
Orakpo, Brian	LB	Placed on Reserve/Injured list	October 21
Peetz, Jake	QC	Named Offensive Quality Control Coach	February 4
Perry, Kevin	TE	Signed as College Free Agent	May 14
Perry, Kevin	TE	Released	May 17
Phillips, Wes	TE	Named Tight Ends Coach	January 17
Porter, Tracy	CB	Signed as Unrestricted Free Agent	March 15
Quinn, Richard	TE	Released	March 4
Rambo, Bacarri	S	Waived	September 16
Redd, Jr., Silas	RB	Signed as College Free Agent	May 14
Rees, Tommy	QB	Signed as College Free Agent	May 15
Rees, Tommy	QB	Released	May 17
Rice, Jr., Jerry	WR	Signed as College Free Agent	June 26
Rice, Jr., Jerry	WR	Waived/Injured	August 3
Riley, Perry	LB	Re-signed	March 11
Roberts, Andre	WR	Signed as Unrestricted Free Agent	March 12
Robinson, Adrian	LB	Waived	August 24

NAME	POS	TRANSACTION	DATE
Robinson, Aldrick	WR	Signed as Exclusive Rights Free Agent	February 3
Rocca, Sav	P	Released	March 4
Rogers, Jake	K	Signed as Free Agent	March 14
Rogers, Jake	K	Waived	May 12
Ross, Rashad	WR	Signed as Free Agent	May 23
Ross, Rashad	WR	Waived	August 26
Ross, Rashad	WR	Signed to Practice Squad	October 14
Ross, Rashad	WR	Released from Practice Squad	November 17
Royster, Evan	RB	Waived	August 30
Sailors, Blake	CB	Signed as College Free Agent	May 17
Sailors, Blake	CB	Waived	June 26
Sanford, Jamarca	S	Signed as Free Agent	September 29
Sanford, Jamarca	S	Released	October 27
Seastrunk, Lache	RB	Draft Choice (Round 6, No. 186 Overall)	May 10
Seastrunk, Lache	RB	Signed Contract	May 16
Seastrunk, Lache	RB	Waived	August 30
Sharpton, Darryl	LB	Signed as Unrestricted Free Agent	March 14
Sharpton, Darryl	LB	Placed on Reserve/Injured list	August 30
Sharpton, Darryl	LB	Released from Reserve/Injured list	September 22
Shepherd, Bryan	DB	Signed as College Free Agent	May 14
Shepherd, Bryan	CB	Waived	August 25
Stevens, Tevita	OL	Waived	August 29
Stevens, Tevita	OL	Signed to Practice Squad	August 31
Stevens, Tevita	OL	Released from Practice Squad	September 2
Stevens, Tevita	OL	Signed to Practice Squad	September 23
Sutton, Chaz	LB	Signed to Practice Squad	September 1
Sutton, Chaz	LB	Released from Practice Squad	September 2
Thomas, Phillip	S	Waived	August 30
Thomas, Phillip	S	Signed to Practice Squad	August 31
Thomas, Phillip	S	Signed to Active Roster from Practice Squad	November 1
Thomas, Robert	DL	Signed as College Free Agent	May 14
Thomas, Robert	NT	Waived	August 29
Thomas, Robert	NT	Signed to Practice Squad	August 31
Thomas, Robert	NT	Signed to Active Roster from Practice Squad	September 25
Thomas, Robert	NT	Waived	September 27
Thomas, Robert	NT	Signed to Practice Squad	September 30
Thompson, Chris	RB	Waived	August 30
Thompson, Chris	RB	Signed to Practice Squad	August 31
Thompson, Peyton	CB	Waived	August 9
Towns, Jeremy	DL	Signed as Free Agent	August 4
Towns, Jeremy	DL	Waived	August 24
Veldman, Matt	TE	Signed as Free Agent	August 14
Veldman, Matt	TE	Waived	August 26

NAME	POS	TRANSACTION	DATE
Way, Tress	P	Claimed Off Waivers	August 20
Williams, Nick	WR	Waived	August 30
Williams, Nick	WR	Signed to Practice Squad	August 31
Williams, Nick	WR	Released from Practice Squad	September 9
Worthington, Doug	DE	Signed as Exclusive Rights Free Agent	February 6
Worthington, Doug	DE	Waived	August 14

NAME	POS	TRANSACTION	DATE
		QUARTERBACKS	
McCoy, Colt	QB	Signed as Unrestricted Free Agent	April 3
Rees, Tommy	QB	Signed as College Free Agent	May 15
Rees, Tommy	QB	Released	May 17
		RUNNING BACKS/FULLBACKS	
Campbell, Stephen	FB	Signed as Free Agent	July 15
Campbell, Stephen	FB	Waived	August 24
Jamison, Jawan	RB	Waived	March 4
Meggett, Davin	RB	Waived	March 4
Redd, Jr., Silas	RB	Signed as College Free Agent	May 14
Royster, Evan	RB	Waived	August 30
Seastrunk, Lache	RB	Draft Choice (Round 6, No. 186 Overall)	May 10
Seastrunk, Lache	RB	Signed Contract	May 16
Seastrunk, Lache	RB	Waived	August 30
Thompson, Chris	RB	Waived	August 30
Thompson, Chris	RB	Signed to Practice Squad	August 31
		WIDE RECEIVERS	
Bellamy, Josh	WR	Waived	April 5
Doss, Lee	WR	Signed as College Free Agent	May 14
Doss, Lee	WR	Waived	August 29
Gettis, David	WR	Signed Reserve/Futures Contract	January 7
Gettis, David	WR	Released	May 12
Grant, Ryan	WR	Draft Choice (Round 5, No. 142 Overall)	May 10
Grant, Ryan	WR	Signed Contract	May 16
Hankerson, Leonard	WR	Designated Active/Physically Unable to Perform	July 23
Hankerson, Leonard	WR	Placed on Reserve/Physically Unable to Perform list	August 30
Hankerson, Leonard	WR	Activated from Physically Unable to Perform list	November 4
Hoffman, Cody	WR	Signed as College Free Agent	May 14
Hoffman, Cody	WR	Waived	August 24
Hughes, Kofi	WR	Signed as College Free Agent	May 14
Hughes, Kofi	WR	Waived	May 23
Jackson, DeSean	WR	Signed as Free Agent	April 2
Lawrence, Rashad	WR	Signed as College Free Agent	May 14
Lawrence, Rashad	WR	Waived	August 24
McNutt, Marvin	WR	Signed to Practice Squad	September 9
McNutt, Marvin	WR	Released from Practice Squad	October 14
Moss, Santana	WR	Re-signed	March 13
Rice, Jr., Jerry	WR	Signed as College Free Agent	June 26
Rice, Jr., Jerry	WR	Waived/Injured	August 3
Roberts, Andre	WR	Signed as Unrestricted Free Agent	March 12
Robinson, Aldrick	WR	Signed as Exclusive Rights Free Agent	February 3
Ross, Rashad	WR	Signed as Free Agent	May 23
Ross, Rashad	WR	Waived	August 26

Ross, Rashad WR Signed to Practice Squad October 14 Ross, Rashad WR Released from Practice Squad November 17 Williams, Nick WR Wised August 30 Williams, Nick WR Signed to Practice Squad August 31 Williams, Nick WR Released from Practice Squad August 31 Bolser, Ted TE Draft Choice (Round 7, No. 217 Overall) May 10 Bolser, Ted TE Signed Contract August 29 Bolser, Ted TE Signed to Practice Squad August 29 Bolser, Ted TE Signed to Practice Squad August 21 Caussin, Mike TE Signed to Practice Squad October 7 Caussin, Mike TE Placed on Reserve/Injured list (Injury Settlement) September 3 Dixon, Chuse TE Signed to Practice Squad Soprember 9 Perry, Kevin TE Signed to Practice Squad Soprember 9 Perry, Kevin TE Signed as Free Agent May 14 Veldman, Matt TE Released	NAME	POS	TRANSACTION	DATE
Williams, Nick WR Saigned to Practice Squad August 31 Williams, Nick WR Signed to Practice Squad August 31 Williams, Nick WR Released from Practice Squad September 9 Bolser, Ted TE Draft Choice (Round 7, No. 217 Overall) May 16 Bolser, Ted TE Signed Contract August 29 Bolser, Ted TE Signed to Practice Squad August 31 Bolser, Ted TE Released from Practice Squad August 31 Bolser, Ted TE Released from Practice Squad August 31 Caussin, Mike TE Placed on Reserve/Injured list August 21 Caussin, Mike TE Signed on Practice Squad November 10 Dixon, Chase TE Signed of Practice Squad November 10 Hamm, Je Ron TE Signed to Practice Squad May 17 Verly, Kevin TE Signed to Practice Squad May 14 Perry, Kevin TE Sleased May 14 Veldman, Matt TE Signed a Prec Agent <t< td=""><td>Ross, Rashad</td><td>WR</td><td>Signed to Practice Squad</td><td>October 14</td></t<>	Ross, Rashad	WR	Signed to Practice Squad	October 14
Williams, Nick WR Released from Practice Squad August 31 Williams, Nick WR Released from Practice Squad September 9 Bolser, Ted TE Draft Choice (Round 7, No. 217 Overall) May 10 Bolser, Ted TE Waived August 29 Bolser, Ted TE Waived August 29 Bolser, Ted TE Released from Practice Squad Cotober 7 Caussin, Mike TE Signed to Practice Squad August 21 Caussin, Mike TE Placed on Reserve/Injured list August 21 Caussin, Mike TE Placed on Reserve/Injured list (Injury Settlement) September 3 Dixon, Chase TE Signed to Practice Squad November 10 Hamm, Je'Ron TE Signed to Practice Squad Morth 4 Petry, Kevin TE Released March 4 Veldman, Matt TE Released March 4 Veldman, Matt TE Signed as Free Agent August 20 Cave, Braxston OL Released from Practice Squad Sept	Ross, Rashad	WR	Released from Practice Squad	November 17
Williams, Nick WR Released from Practice Squad September 9 Bolser, Ted TE Signed Contract May 16 Bolser, Ted TE Signed Contract May 16 Bolser, Ted TE Signed Contract August 29 Bolser, Ted TE Signed to Practice Squad August 31 Bolser, Ted TE Signed on Practice Squad October 7 Caussin, Mike TE Slened on Reserve/Injured list July 21 Caussin, Mike TE Released from Reserve/Injured list (Injury Settlement) September 3 Dixon, Chase TE Signed on Reserve/Injured list (Injury Settlement) September 3 Dixon, Chase TE Signed on Reserve/Injured list (Injury Settlement) September 3 Dixon, Chase TE Signed on Reserve/Injured list (Injury Settlement) September 3 Dixon, Chase TE Signed on Reserve/Injured list (Injury Settlement) September 3 Dixon, Chase TE Signed to Practice Squad August 24 Perry, Kevin TE Signed to Practice Squad August 25	Williams, Nick	WR	Waived	August 30
Page	Williams, Nick	WR	Signed to Practice Squad	August 31
Bolser, Ted TE Draft Choice (Round 7, No. 217 Overall) May 16 Bolser, Ted TE Signed Contract May 16 Bolser, Ted TE Waived August 29 Bolser, Ted TE Signed to Practice Squad Quest 31 Bolser, Ted TE Signed to Practice Squad October 7 Caussin, Mike TE Signed as Free Agent July 21 Caussin, Mike TE Placed on Reserve/Injured list (Injury Settlement) September 3 Dixon, Chase TE Signed to Practice Squad November 10 Hamm, Je'Ron TE Signed to Practice Squad September 3 Perry, Kevin TE Signed as College Free Agent May 14 Perry, Kevin TE Released May 14 Veldman, Matt TE Released May 14 Veldman, Matt TE Signed to Practice Squad September 2 Cave, Braxston OL Released from Practice Squad September 2 Cave, Braxston OL Released from Practice Squad September 3 <td>Williams, Nick</td> <td>WR</td> <td>Released from Practice Squad</td> <td>September 9</td>	Williams, Nick	WR	Released from Practice Squad	September 9
Bolser, Ted TE Signed Contract May 16 Bolser, Ted TE Waived August 29 Bolser, Ted TE Signed to Practice Squad August 31 Bolser, Ted TE Signed to Practice Squad October 7 Caussin, Mike TE Placed on Reserve/Injured list August 21 Caussin, Mike TE Placed on Reserve/Injured list (Injury Settlement) September 3 Dixon, Chase TE Signed to Practice Squad November 10 Hamm, JeRon TE Signed to Practice Squad September 9 Perry, Kevin TE Signed as College Free Agent May 14 Perry, Kevin TE Released May 17 Quinn, Richard TE Released August 26 Veldman, Matt TE Signed as Free Agent August 26 Veldman, Matt TE Signed to Practice Squad September 20 Cave, Braxston OL Released from Practice Squad November 10 Huer, Maurice OL Released from Practice Squad November 14<			TIGHT ENDS	
Bolser, Ted TE Waived August 29 Bolser, Ted TE Signed to Practice Squad August 31 Bolser, Ted TE Released from Practice Squad October 7 Caussin, Mike TE Signed as Free Agent July 21 Caussin, Mike TE Placed on Reserve/Injured list August 21 Caussin, Mike TE Placed on Reserve/Injured list (Injury Settlement) September 3 Dixon, Chase TE Signed to Practice Squad November 10 Hamm, JcRon TE Signed to Practice Squad May 14 Perry, Kevin TE Released May 14 Perry, Kevin TE Released May 14 Veldman, Matt TE Signed as Free Agent August 14 Veldman, Matt TE Signed to Practice Squad September 2 Cave, Braxston OL Signed to Practice Squad September 2 Cave, Braxston OL Released from Practice Squad September 2 Gettis, Adam G Waived August 25 <tr< td=""><td>Bolser, Ted</td><td>TE</td><td>Draft Choice (Round 7, No. 217 Overall)</td><td>May 10</td></tr<>	Bolser, Ted	TE	Draft Choice (Round 7, No. 217 Overall)	May 10
Bolser, Ted TE Signed to Practice Squad August 31 Bolser, Ted TE Released from Practice Squad October 7 Caussin, Mike TE Signed as Free Agent July 21 Caussin, Mike TE Placed on Reserve/Injured list August 21 Caussin, Mike TE Released from Reserve/Injured list (Injury Settlement) September 3 Dixon, Chase TE Signed to Practice Squad November 10 Hamm, Je'Ron TE Signed as College Free Agent May 14 Perry, Kevin TE Signed as College Free Agent May 17 Quinn, Richard TE Released March 4 Veldman, Matt TE Signed as Free Agent August 14 Veldman, Matt TE Signed to Practice Squad September 2 Cave, Braxston OL Signed to Practice Squad September 2 Cave, Braxston OL Released from Practice Squad November 17 Hurt, Maurice OL Designated Active/Non-Football Injury July 23 Hurt, Maurice OL	Bolser, Ted	TE	Signed Contract	May 16
Bolser, Ted TE Released from Practice Squad October 7 Caussin, Mike TE Signed as Free Agent July 21 Caussin, Mike TE Placed on Reserve/Injured list August 21 Caussin, Mike TE Released from Reserve/Injured list (Injury Settlement) September 3 Dixon, Chase TE Signed to Practice Squad November 10 Hamm, Je'Ron TE Signed as College Free Agent May 14 Perry, Kevin TE Signed as College Free Agent May 17 Quinn, Richard TE Released May 17 Veldman, Matt TE Signed as Free Agent August 26 *** University Eline** Cave, Braxston OL Signed to Practice Squad September 2 Cave, Braxston OL Released from Practice Squad September 2 Gettis, Adam G Waived August 25 Huey, Michael T Signed to Practice Squad November 17 Hurt, Maurice OL Designated Active/Non-Football Injury July 27	Bolser, Ted	TE	Waived	August 29
Caussin, Mike TE Signed as Free Agent July 21 Caussin, Mike TE Placed on Reserve/Injured list August 21 Caussin, Mike TE Released from Reserve/Injured list (Injury Settlement) September 3 Dixon, Chase TE Signed to Practice Squad November 10 Hamm, JcRon TE Signed to Practice Squad September 9 Perry, Kevin TE Signed as College Free Agent May 14 Perry, Kevin TE Released May 17 Quinn, Richard TE Released March 4 Veldman, Matt TE Signed as Free Agent August 14 Veldman, Matt TE Signed as Free Agent August 26 OFFENSIVE LINE Cave, Braxston OL Signed to Practice Squad September 2 Cave, Braxston OL Released from Practice Squad September 2 Guetis, Adam G Waived August 25 Huer, Maurice OL Designet of Practice Squad November 17 Hurt, Maurice O	Bolser, Ted	TE	Signed to Practice Squad	August 31
Caussin, MikeTEPlaced on Reserve/Injured listAugust 21Caussin, MikeTEReleased from Reserve/Injured list (Injury Settlement)September 3Dixon, ChaseTESigned to Practice SquadNovember 10Hamm, Je'RonTESigned to Practice SquadSeptember 9Perry, KevinTESigned as College Free AgentMay 14Perry, KevinTEReleasedMay 17Quinn, RichardTEReleasedMarch 4Veldman, MattTESigned as Free AgentAugust 14Veldman, MattTESigned as Free AgentAugust 26OFFENSIVE LINECave, BraxstonOLSigned to Practice SquadSeptember 2Cave, BraxstonOLReleased from Practice SquadSeptember 23Gettis, AdamGWaivedAugust 25Huer, MichaelTSigned to Practice SquadNovember 17Hurt, MauriceOLPassed Physical; Removed from Active/Non-Football Injury ListJuly 27Hurt, MauriceOLPassed Physical; Removed from Active/Non-Football Injury ListJuly 27Hurt, MauriceOLWaivedAugust 30Jones, TerrenTSigned to Practice SquadSeptember 29Jones, TerrenTReleased from Practice SquadNovember 4Kowalski, KevinOLSigned Reserve/Futures ContractJanuary 8Kowalski, KevinOLSigned as Unrestricted Free AgentMarch 12Long, SpencerGSigned ContractMay 16	Bolser, Ted	TE	Released from Practice Squad	October 7
Caussin, MikeTEReleased from Reserve/Injured list (Injury Settlement)September 3Dixon, ChaseTESigned to Practice SquadNovember 10Hamm, Je'RonTESigned to Practice SquadSeptember 9Perry, KevinTESigned as College Free AgentMay 14Perry, KevinTEReleasedMay 17Quinn, RichardTEReleasedAugust 14Veldman, MattTESigned as Free AgentAugust 14Veldman, MattTESigned to Practice SquadSeptember 2Cave, BraxstonOLSigned to Practice SquadSeptember 2Cave, BraxstonOLReleased from Practice SquadSeptember 2Gettis, AdamGWaivedNovember 17Huey, MichaelTSigned to Practice SquadNovember 17Hurt, MauriceOLDesignated Active/Non-Football InjuryJuly 23Hurt, MauriceOLPassed Physical; Removed from Active/Non-Football Injury ListJuly 27Hurt, MauriceOLWaivedAugust 30Jones, TerrenTSigned to Practice SquadSeptember 29Jones, TerrenTReleased from Practice SquadNovember 14Kowalski, KevinOLSigned Reserve/Futures ContractJanuary 8Kowalski, KevinOLWaivedAugust 29Lauvao, ShawnGSigned Reserve/Futures ContractMarch 12Long, SpencerGSigned ContractMarch 12Long, SpencerGSigned ContractMarch 28<	Caussin, Mike	TE	Signed as Free Agent	July 21
Dixon, ChaseTESigned to Practice SquadNovember 10Hamm, Je'RonTESigned to Practice SquadSeptember 9Perry, KevinTESigned as College Free AgentMay 14Perry, KevinTEReleasedMay 17Quinn, RichardTEReleasedAugust 14Veldman, MattTESigned as Free AgentAugust 26OFFENSIVE LINECave, BraxstonOLSigned to Practice SquadSeptember 2Cave, BraxstonOLReleased from Practice SquadSeptember 2Gettis, AdamGWaivedAugust 25Huey, MichaelTSigned to Practice SquadNovember 17Hurt, MauriceOLDesignated Active/Non-Football InjuryJuly 23Hurt, MauriceOLPassed Physical; Removed from Active/Non-Football Injury ListJuly 27Hurt, MauriceOLWaivedAugust 30Jones, TerrenTSigned to Practice SquadSeptember 29Jones, TerrenTReleased from Practice SquadNovember 4Kowalski, KevinOLWaivedAugust 30Lauvao, ShawnGSigned Reserve/Futures ContractJanuary 8Kowalski, KevinOLWaivedAugust 29Lauvao, SpencerGDraft Choice (Round 3, No. 78 Overall)May 9Long, SpencerGSigned As Unrestricted Free AgentMarch 12McGlynn, MikeG/CReleasedAugust 26McGlynn, MikeG/CReleasedAugust 26 <td>Caussin, Mike</td> <td>TE</td> <td>Placed on Reserve/Injured list</td> <td>August 21</td>	Caussin, Mike	TE	Placed on Reserve/Injured list	August 21
Hamm, Je'RonTESigned to Practice SquadSeptember 9Perry, KevinTESigned as College Free AgentMay 14Perry, KevinTEReleasedMay 17Quinn, RichardTEReleasedAugust 14Veldman, MattTESigned as Free AgentAugust 14Veldman, MattTESigned as Free AgentAugust 26OFFENSIVE LINECave, BraxstonOLSigned to Practice SquadSeptember 2Cave, BraxstonOLReleased from Practice SquadSeptember 2Gettis, AdamGWaivedAugust 25Huey, MichaelTSigned to Practice SquadNovember 17Hurt, MauriceOLDesignated Active/Non-Football InjuryJuly 23Hurt, MauriceOLPassed Physical; Removed from Active/Non-Football Injury ListJuly 27Hurt, MauriceOLWaivedAugust 30Jones, TerrenTSigned to Practice SquadNovember 4Kowalski, KevinOLSigned Reserve/Futures ContractJanuary 8Kowalski, KevinOLSigned Reserve/Futures ContractAugust 29Lauvao, ShawnGSigned as Unrestricted Free AgentMarch 12Long, SpencerGSigned ContractMay 16McGlynn, MikeG/CSigned as Unrestricted Free AgentMarch 28McGlynn, MikeG/CReleasedAugust 26Montgomery, WillCReleasedMarch 14Moses, MorganTDraft Choice (Round 3, No. 66 Ove	Caussin, Mike	TE	Released from Reserve/Injured list (Injury Settlement)	September 3
Perry, Kevin TE Signed as College Free Agent May 14 Perry, Kevin TE Released May 17 Quinn, Richard TE Released March 4 Veldman, Matt TE Signed as Free Agent August 14 Veldman, Matt TE Waived August 26 OFFENSIVE LINE Cave, Braxston OL Signed to Practice Squad September 2 Cave, Braxston OL Released from Practice Squad August 25 Gettis, Adam G Waived August 25 Huey, Michael T Signed to Practice Squad November 17 Hurt, Maurice OL Designated Active/Non-Football Injury July 27 Hurt, Maurice OL Passed Physical; Removed from Active/Non-Football Injury List July 27 Hurt, Maurice OL Waived August 30 Jones, Terren T Signed to Practice Squad November 4 Kowalski, Kevin D Signed Reserve/Futures Contract August 29 Lauvao, Shawn G <t< td=""><td>Dixon, Chase</td><td>TE</td><td>Signed to Practice Squad</td><td>November 10</td></t<>	Dixon, Chase	TE	Signed to Practice Squad	November 10
Perry, KevinTEReleasedMay 17Quinn, RichardTEReleasedAugust 14Veldman, MattTESigned as Free AgentAugust 14Veldman, MattTEWaivedAugust 26OFFENSIVE LINECave, BraxstonOLSigned to Practice SquadSeptember 2Cave, BraxstonOLReleased from Practice SquadSeptember 23Gettis, AdamGWaivedAugust 25Huey, MichaelTSigned to Practice SquadNovember 17Hurt, MauriceOLDesignated Active/Non-Football InjuryJuly 23Hurt, MauriceOLPassed Physical; Removed from Active/Non-Football Injury ListJuly 27Hurt, MauriceOLWaivedAugust 30Jones, TerrenTSigned to Practice SquadSeptember 29Jones, TerrenTReleased from Practice SquadNovember 4Kowalski, KevinOLSigned Reserve/Futures ContractJanuary 8Kowalski, KevinOLSigned Reserve/Futures ContractAugust 29Lauvao, ShawnGSigned as Unrestricted Free AgentMarch 12Long, SpencerGSigned ContractMay 9Long, SpencerGSigned ContractMay 16McGlynn, MikeG/CSigned Sulrestricted Free AgentMarch 28McGlynn, MikeG/CSigned ContractMay 9McGlynn, MikeG/CReleasedMarch 14Moses, MorganTDraft Choice (Round 3, No. 66 Overall)May 9 <td>Hamm, Je'Ron</td> <td>TE</td> <td>Signed to Practice Squad</td> <td>September 9</td>	Hamm, Je'Ron	TE	Signed to Practice Squad	September 9
Quinn, RichardTEReleasedMarch 4Veldman, MattTESigned as Free AgentAugust 14Veldman, MattTEWaivedAugust 26OFFENSIVE LINECave, BraxstonOLSigned to Practice SquadSeptember 2Cave, BraxstonOLReleased from Practice SquadSeptember 23Gettis, AdamGWaivedAugust 25Huey, MichaelTSigned to Practice SquadNovember 17Hurt, MauriceOLDesignated Active/Non-Football InjuryJuly 23Hurt, MauriceOLPassed Physical; Removed from Active/Non-Football Injury ListJuly 27Hurt, MauriceOLWaivedAugust 30Jones, TerrenTSigned to Practice SquadSeptember 29Jones, TerrenTReleased from Practice SquadNovember 4Kowalski, KevinOLSigned Reserve/Futures ContractJanuary 8Kowalski, KevinOLWaivedAugust 29Lauvao, ShawnGSigned as Unrestricted Free AgentMarch 12Long, SpencerGDraft Choice (Round 3, No. 78 Overall)May 9Long, SpencerGSigned as Unrestricted Free AgentMarch 28McGlynn, MikeG/CSigned as Unrestricted Free AgentMarch 28McGlynn, MikeG/CSigned as Unrestricted Free AgentMarch 28McGlynn, MikeG/CReleasedAugust 26Montgomery, WillCReleasedMarch 14Moses, MorganTDraft Choi	Perry, Kevin	TE	Signed as College Free Agent	May 14
Veldman, MattTESigned as Free AgentAugust 14Veldman, MattTEWaivedAugust 26OFFENSIVE LINECave, BraxstonOLSigned to Practice SquadSeptember 2Cave, BraxstonOLReleased from Practice SquadSeptember 23Gettis, AdamGWaivedAugust 25Huey, MichaelTSigned to Practice SquadNovember 17Hurt, MauriceOLDesignated Active/Non-Football InjuryJuly 23Hurt, MauriceOLPassed Physical; Removed from Active/Non-Football Injury ListJuly 27Hurt, MauriceOLWaivedAugust 30Jones, TerrenTSelpased from Practice SquadNovember 29Jones, TerrenTReleased from Practice SquadNovember 4Kowalski, KevinOLSigned Reserve/Futures ContractJanuary 8Kowalski, KevinOLWaivedAugust 29Lauvao, ShawnGSigned as Unrestricted Free AgentMarch 12Long, SpencerGDraft Choice (Round 3, No. 78 Overall)May 9Long, SpencerGSigned ContractMay 16McGlynn, MikeG/CSigned as Unrestricted Free AgentMarch 28McGlynn, MikeG/CReleasedMarch 14Moses, MorganTDraft Choice (Round 3, No. 66 Overall)May 9Stevens, TevitaOLWaivedAugust 29Stevens, TevitaOLWaivedAugust 29Stevens, TevitaOLWaivedAugust 31<	Perry, Kevin	TE	Released	May 17
Veldman, MattTEWaivedAugust 26OFFENSIVE LINECave, BraxstonOLSigned to Practice SquadSeptember 2Cave, BraxstonOLReleased from Practice SquadSeptember 23Gettis, AdamGWaivedAugust 25Huey, MichaelTSigned to Practice SquadNovember 17Hurt, MauriceOLDesignated Active/Non-Football InjuryJuly 23Hurt, MauriceOLPassed Physical; Removed from Active/Non-Football Injury ListJuly 27Hurt, MauriceOLWaivedAugust 30Jones, TerrenTSigned to Practice SquadSeptember 29Jones, TerrenTReleased from Practice SquadNovember 4Kowalski, KevinOLSigned Reserve/Futures ContractJanuary 8Kowalski, KevinOLWaivedAugust 29Lauvao, ShawnGSigned as Unrestricted Free AgentMarch 12Long, SpencerGDraft Choice (Round 3, No. 78 Overall)May 9Long, SpencerGSigned ContractMay 16McGlynn, MikeG/CSigned as Unrestricted Free AgentMarch 28McGlynn, MikeG/CReleasedAugust 26Montgomery, WillCReleasedMarch 14Moses, MorganTDraft Choice (Round 3, No. 66 Overall)May 9Stevens, TevitaOLWaivedAugust 29Stevens, TevitaOLSigned to Practice SquadAugust 31	Quinn, Richard	TE	Released	March 4
OFFENSIVE LINECave, BraxstonOLSigned to Practice SquadSeptember 2Cave, BraxstonOLReleased from Practice SquadSeptember 23Gettis, AdamGWaivedAugust 25Huey, MichaelTSigned to Practice SquadNovember 17Hurt, MauriceOLDesignated Active/Non-Football InjuryJuly 23Hurt, MauriceOLPassed Physical; Removed from Active/Non-Football Injury ListJuly 27Hurt, MauriceOLWaivedAugust 30Jones, TerrenTSigned to Practice SquadSeptember 29Jones, TerrenTReleased from Practice SquadNovember 4Kowalski, KevinOLSigned Reserve/Futures ContractJanuary 8Kowalski, KevinOLWaivedAugust 29Lauvao, ShawnGSigned as Unrestricted Free AgentMarch 12Long, SpencerGDraft Choice (Round 3, No. 78 Overall)May 9Long, SpencerGSigned ContractMay 16McGlynn, MikeG/CSigned as Unrestricted Free AgentMarch 28McGlynn, MikeG/CReleasedAugust 26Montgomery, WillCReleasedMarch 14Moses, MorganTDraft Choice (Round 3, No. 66 Overall)May 9Stevens, TevitaOLWaivedAugust 29Stevens, TevitaOLSigned to Practice SquadAugust 31	Veldman, Matt	TE	Signed as Free Agent	August 14
Cave, BraxstonOLSigned to Practice SquadSeptember 2Cave, BraxstonOLReleased from Practice SquadSeptember 23Gettis, AdamGWaivedAugust 25Huey, MichaelTSigned to Practice SquadNovember 17Hurt, MauriceOLDesignated Active/Non-Football InjuryJuly 23Hurt, MauriceOLPassed Physical; Removed from Active/Non-Football Injury ListJuly 27Hurt, MauriceOLWaivedAugust 30Jones, TerrenTSigned to Practice SquadSeptember 29Jones, TerrenTReleased from Practice SquadNovember 4Kowalski, KevinOLSigned Reserve/Futures ContractJanuary 8Kowalski, KevinOLWaivedAugust 29Lauvao, ShawnGSigned as Unrestricted Free AgentMarch 12Long, SpencerGDraft Choice (Round 3, No. 78 Overall)May 9Long, SpencerGSigned ContractMay 16McGlynn, MikeG/CSigned as Unrestricted Free AgentMarch 28McGlynn, MikeG/CReleasedAugust 26Montgomery, WillCReleasedMarch 14Moses, MorganTDraft Choice (Round 3, No. 66 Overall)May 9Stevens, TevitaOLWaivedAugust 29Stevens, TevitaOLSigned to Practice SquadAugust 31	Veldman, Matt	TE		August 26
Cave, BraxstonOLReleased from Practice SquadSeptember 23Gettis, AdamGWaivedAugust 25Huey, MichaelTSigned to Practice SquadNovember 17Hurt, MauriceOLDesignated Active/Non-Football InjuryJuly 23Hurt, MauriceOLPassed Physical; Removed from Active/Non-Football Injury ListJuly 27Hurt, MauriceOLWaivedAugust 30Jones, TerrenTSigned to Practice SquadSeptember 29Jones, TerrenTReleased from Practice SquadNovember 4Kowalski, KevinOLSigned Reserve/Futures ContractJanuary 8Kowalski, KevinOLWaivedAugust 29Lauvao, ShawnGSigned as Unrestricted Free AgentMarch 12Long, SpencerGDraft Choice (Round 3, No. 78 Overall)May 9Long, SpencerGSigned ContractMay 16McGlynn, MikeG/CSigned as Unrestricted Free AgentMarch 28McGlynn, MikeG/CReleasedAugust 26Montgomery, WillCReleasedMarch 14Moses, MorganTDraft Choice (Round 3, No. 66 Overall)May 9Stevens, TevitaOLWaivedAugust 29Stevens, TevitaOLSigned to Practice SquadAugust 31				
Gettis, AdamGWaivedAugust 25Huey, MichaelTSigned to Practice SquadNovember 17Hurt, MauriceOLDesignated Active/Non-Football InjuryJuly 23Hurt, MauriceOLPassed Physical; Removed from Active/Non-Football Injury ListJuly 27Hurt, MauriceOLWaivedAugust 30Jones, TerrenTSigned to Practice SquadSeptember 29Jones, TerrenTReleased from Practice SquadNovember 4Kowalski, KevinOLSigned Reserve/Futures ContractJanuary 8Kowalski, KevinOLWaivedAugust 29Lauvao, ShawnGSigned as Unrestricted Free AgentMarch 12Long, SpencerGDraft Choice (Round 3, No. 78 Overall)May 9Long, SpencerGSigned ContractMay 16McGlynn, MikeG/CSigned as Unrestricted Free AgentMarch 28McGlynn, MikeG/CReleasedAugust 26Montgomery, WillCReleasedMarch 14Moses, MorganTDraft Choice (Round 3, No. 66 Overall)May 9Stevens, TevitaOLWaivedAugust 29Stevens, TevitaOLSigned to Practice SquadAugust 31	Cave, Braxston	OL		•
Huey, MichaelTSigned to Practice SquadNovember 17Hurt, MauriceOLDesignated Active/Non-Football InjuryJuly 23Hurt, MauriceOLPassed Physical; Removed from Active/Non-Football Injury ListJuly 27Hurt, MauriceOLWaivedAugust 30Jones, TerrenTSigned to Practice SquadSeptember 29Jones, TerrenTReleased from Practice SquadNovember 4Kowalski, KevinOLSigned Reserve/Futures ContractJanuary 8Kowalski, KevinOLWaivedAugust 29Lauvao, ShawnGSigned as Unrestricted Free AgentMarch 12Long, SpencerGDraft Choice (Round 3, No. 78 Overall)May 9Long, SpencerGSigned ContractMay 16McGlynn, MikeG/CSigned as Unrestricted Free AgentMarch 28McGlynn, MikeG/CReleasedAugust 26Montgomery, WillCReleasedMarch 14Moses, MorganTDraft Choice (Round 3, No. 66 Overall)May 9Stevens, TevitaOLWaivedAugust 29Stevens, TevitaOLSigned to Practice SquadAugust 31			_	-
Hurt, MauriceOLDesignated Active/Non-Football InjuryJuly 23Hurt, MauriceOLPassed Physical; Removed from Active/Non-Football Injury ListJuly 27Hurt, MauriceOLWaivedAugust 30Jones, TerrenTSigned to Practice SquadSeptember 29Jones, TerrenTReleased from Practice SquadNovember 4Kowalski, KevinOLSigned Reserve/Futures ContractJanuary 8Kowalski, KevinOLWaivedAugust 29Lauvao, ShawnGSigned as Unrestricted Free AgentMarch 12Long, SpencerGDraft Choice (Round 3, No. 78 Overall)May 9Long, SpencerGSigned ContractMay 16McGlynn, MikeG/CSigned as Unrestricted Free AgentMarch 28McGlynn, MikeG/CReleasedAugust 26Montgomery, WillCReleasedMarch 14Moses, MorganTDraft Choice (Round 3, No. 66 Overall)May 9Stevens, TevitaOLWaivedAugust 29Stevens, TevitaOLSigned to Practice SquadAugust 31				_
Hurt, MauriceOLPassed Physical; Removed from Active/Non-Football Injury ListJuly 27Hurt, MauriceOLWaivedAugust 30Jones, TerrenTSigned to Practice SquadSeptember 29Jones, TerrenTReleased from Practice SquadNovember 4Kowalski, KevinOLSigned Reserve/Futures ContractJanuary 8Kowalski, KevinOLWaivedAugust 29Lauvao, ShawnGSigned as Unrestricted Free AgentMarch 12Long, SpencerGDraft Choice (Round 3, No. 78 Overall)May 9Long, SpencerGSigned ContractMay 16McGlynn, MikeG/CSigned as Unrestricted Free AgentMarch 28McGlynn, MikeG/CReleasedAugust 26Montgomery, WillCReleasedMarch 14Moses, MorganTDraft Choice (Round 3, No. 66 Overall)May 9Stevens, TevitaOLWaivedAugust 29Stevens, TevitaOLSigned to Practice SquadAugust 31	•			
Hurt, MauriceOLWaivedAugust 30Jones, TerrenTSigned to Practice SquadSeptember 29Jones, TerrenTReleased from Practice SquadNovember 4Kowalski, KevinOLSigned Reserve/Futures ContractJanuary 8Kowalski, KevinOLWaivedAugust 29Lauvao, ShawnGSigned as Unrestricted Free AgentMarch 12Long, SpencerGDraft Choice (Round 3, No. 78 Overall)May 9Long, SpencerGSigned ContractMay 16McGlynn, MikeG/CSigned as Unrestricted Free AgentMarch 28McGlynn, MikeG/CReleasedAugust 26Montgomery, WillCReleasedMarch 14Moses, MorganTDraft Choice (Round 3, No. 66 Overall)May 9Stevens, TevitaOLWaivedAugust 29Stevens, TevitaOLSigned to Practice SquadAugust 31				•
Jones, Terren T Signed to Practice Squad September 29 Jones, Terren T Released from Practice Squad November 4 Kowalski, Kevin OL Signed Reserve/Futures Contract January 8 Kowalski, Kevin OL Waived August 29 Lauvao, Shawn G Signed as Unrestricted Free Agent March 12 Long, Spencer G Draft Choice (Round 3, No. 78 Overall) May 9 Long, Spencer G Signed Contract May 16 McGlynn, Mike G/C Signed as Unrestricted Free Agent March 28 McGlynn, Mike G/C Released August 26 Montgomery, Will C Released March 14 Moses, Morgan T Draft Choice (Round 3, No. 66 Overall) May 9 Stevens, Tevita OL Waived August 29 Stevens, Tevita OL Signed to Practice Squad August 31			•	-
Jones, Terren T Released from Practice Squad November 4 Kowalski, Kevin OL Signed Reserve/Futures Contract January 8 Kowalski, Kevin OL Waived August 29 Lauvao, Shawn G Signed as Unrestricted Free Agent March 12 Long, Spencer G Draft Choice (Round 3, No. 78 Overall) May 9 Long, Spencer G Signed Contract May 16 McGlynn, Mike G/C Signed as Unrestricted Free Agent March 28 McGlynn, Mike G/C Released August 26 Montgomery, Will C Released March 14 Moses, Morgan T Draft Choice (Round 3, No. 66 Overall) May 9 Stevens, Tevita OL Waived August 29 Stevens, Tevita OL Signed to Practice Squad August 31				_
Kowalski, KevinOLSigned Reserve/Futures ContractJanuary 8Kowalski, KevinOLWaivedAugust 29Lauvao, ShawnGSigned as Unrestricted Free AgentMarch 12Long, SpencerGDraft Choice (Round 3, No. 78 Overall)May 9Long, SpencerGSigned ContractMay 16McGlynn, MikeG/CSigned as Unrestricted Free AgentMarch 28McGlynn, MikeG/CReleasedAugust 26Montgomery, WillCReleasedMarch 14Moses, MorganTDraft Choice (Round 3, No. 66 Overall)May 9Stevens, TevitaOLWaivedAugust 29Stevens, TevitaOLSigned to Practice SquadAugust 31				=
Kowalski, KevinOLWaivedAugust 29Lauvao, ShawnGSigned as Unrestricted Free AgentMarch 12Long, SpencerGDraft Choice (Round 3, No. 78 Overall)May 9Long, SpencerGSigned ContractMay 16McGlynn, MikeG/CSigned as Unrestricted Free AgentMarch 28McGlynn, MikeG/CReleasedAugust 26Montgomery, WillCReleasedMarch 14Moses, MorganTDraft Choice (Round 3, No. 66 Overall)May 9Stevens, TevitaOLWaivedAugust 29Stevens, TevitaOLSigned to Practice SquadAugust 31			•	
Lauvao, Shawn G Signed as Unrestricted Free Agent March 12 Long, Spencer G Draft Choice (Round 3, No. 78 Overall) May 9 Long, Spencer G Signed Contract May 16 McGlynn, Mike G/C Signed as Unrestricted Free Agent McGlynn, Mike G/C Released August 26 Montgomery, Will C Released March 14 Moses, Morgan T Draft Choice (Round 3, No. 66 Overall) May 9 Stevens, Tevita OL Waived August 29 Stevens, Tevita OL Signed to Practice Squad March 12 May 9 May 16 May 16 May 16 March 28 March 12 May 16 May 16 May 16 May 16 May 16 May 16 August 26 March 14 Moses, Morgan August 29 Stevens, Tevita OL Signed to Practice Squad August 31			-	
Long, SpencerGDraft Choice (Round 3, No. 78 Overall)May 9Long, SpencerGSigned ContractMay 16McGlynn, MikeG/CSigned as Unrestricted Free AgentMarch 28McGlynn, MikeG/CReleasedAugust 26Montgomery, WillCReleasedMarch 14Moses, MorganTDraft Choice (Round 3, No. 66 Overall)May 9Stevens, TevitaOLWaivedAugust 29Stevens, TevitaOLSigned to Practice SquadAugust 31				_
Long, SpencerGSigned ContractMay 16McGlynn, MikeG/CSigned as Unrestricted Free AgentMarch 28McGlynn, MikeG/CReleasedAugust 26Montgomery, WillCReleasedMarch 14Moses, MorganTDraft Choice (Round 3, No. 66 Overall)May 9Stevens, TevitaOLWaivedAugust 29Stevens, TevitaOLSigned to Practice SquadAugust 31				
McGlynn, MikeG/CSigned as Unrestricted Free AgentMarch 28McGlynn, MikeG/CReleasedAugust 26Montgomery, WillCReleasedMarch 14Moses, MorganTDraft Choice (Round 3, No. 66 Overall)May 9Stevens, TevitaOLWaivedAugust 29Stevens, TevitaOLSigned to Practice SquadAugust 31	• •			•
McGlynn, MikeG/CReleasedAugust 26Montgomery, WillCReleasedMarch 14Moses, MorganTDraft Choice (Round 3, No. 66 Overall)May 9Stevens, TevitaOLWaivedAugust 29Stevens, TevitaOLSigned to Practice SquadAugust 31		G		-
Montgomery, WillCReleasedMarch 14Moses, MorganTDraft Choice (Round 3, No. 66 Overall)May 9Stevens, TevitaOLWaivedAugust 29Stevens, TevitaOLSigned to Practice SquadAugust 31	•			
Moses, MorganTDraft Choice (Round 3, No. 66 Overall)May 9Stevens, TevitaOLWaivedAugust 29Stevens, TevitaOLSigned to Practice SquadAugust 31	•			•
Stevens, Tevita OL Waived August 29 Stevens, Tevita OL Signed to Practice Squad August 31				
Stevens, Tevita OL Signed to Practice Squad August 31	_			-
				=
Stevens, Tevita OL Released from Practice Squad September 2				_
	Stevens, Tevita	OL	Released from Practice Squad	September 2

NAME	POS	TRANSACTION	DATE
Stevens, Tevita	OL	Signed to Practice Squad	September 23
		DEFENSIVE LINE	
Baker, Chris	DE	Re-signed	February 27
Bowen, Stephen	DE	Designated Active/Physically Unable to Perform	July 23
Bowen, Stephen	DE	Placed on Reserve/Physically Unable to Perform list	August 30
Bowen, Stephen	DE	Activated from Physically Unable to Perform list	October 18
Carriker, Adam	DE	Released	March 4
Cofield, Jr., Barry	NT	Placed on Reserve/Injured list (Designated for Return)	September 9
Cofield, Jr., Barry	NT	Activated from Reserve/Injured list (Designated for Return)	November 11
Davenport, Chris	DL	Signed as College Free Agent	May 14
Davenport, Chris	DL	Released	May 17
Fangupo, Hebron	DL	Signed to Practice Squad	September 16
Fangupo, Hebron	DL	Released from Practice Squad	September 30
Geathers, Clifton	DE	Signed as Unrestricted Free Agent	March 13
Geathers, Clifton	DE	Waived	November 1
Hatcher, Jason	DE	Signed as Unrestricted Free Agent	March 14
Hatcher, Jason	DE	Designated Active/Physically Unable to Perform	July 23
Hatcher, Jason	DE	Passed Physical; Removed from Active/Non-Football Injury List	August 9
Hopkins, Derrick	DL	Signed to Practice Squad	September 9
Hopkins, Derrick	DL	Released from Practice Squad	September 16
Kearse, Frank	DE	Signed as Free Agent	May 17
McDonough, Jake	DE	Signed as Free Agent	July 30
McDonough, Jake	DE	Waived	August 24
Moore, Brandon	DE	Claimed Off Waivers	March 24
Moore, Brandon	DE	Waived	April 29
Neild, Chris	NT	Placed on Reserve/Injured list	August 30
Thomas, Robert	DL	Signed as College Free Agent	May 14
Thomas, Robert	NT	Waived	August 29
Thomas, Robert	NT	Signed to Practice Squad	August 31
Thomas, Robert	NT	Signed to Active Roster from Practice Squad	September 25
Thomas, Robert	NT	Waived	September 27
Thomas, Robert	NT	Signed to Practice Squad	September 30
Towns, Jeremy	DL	Signed as Free Agent	August 4
Towns, Jeremy	DL	Waived	August 24
Worthington, Doug	DE	Signed as Exclusive Rights Free Agent	February 6
Worthington, Doug	DE	Waived	August 14
		LINEBACKERS	
Beauharnais, Steve	LB	Signed to Practice Squad	October 8
Brown, Everette	LB	Signed as Free Agent	July 28
Brown, Everette	LB	Released	August 30
Brown, Everette	LB	Signed as Free Agent	October 21
Hayward, Adam	LB	Signed as Unrestricted Free Agent	March 12
Hull, Josh	LB	Released	April 5

NAME	POS	TRANSACTION	DATE
Jackson, Rob	LB	Re-signed	April 4
Jackson, Rob	LB	Released	August 24
Jeffcoat, Jackson	LB	Signed to Practice Squad	September 2
Jeffcoat, Jackson	LB	Signed to Active Roster from Practice Squad	October 7
Jeffcoat, Jackson	LB	Waived	November 11
Jeffcoat, Jackson	LB	Signed to Practice Squad	November 12
Jenkins, Brandon	LB	Waived	July 27
Jordan, Akeem	LB	Signed as Unrestricted Free Agent	March 19
Jordan, Akeem	LB	Placed on Reserve/Injured list	October 18
Kimbrough, Jeremy	LB	Waived	August 24
Miller, Gabe	LB	Waived	September 27
Miller, Gabe	LB	Signed to Practice Squad	September 30
Murphy, Trent	LB	Draft Choice (Round 2, No. 47 Overall)	May 9
Murphy, Trent	LB	Signed Contract	May 23
Orakpo, Brian	LB	Placed Franchise Tag	March 3
Orakpo, Brian	LB	Signed Franchise Tender	March 27
Orakpo, Brian	LB	Placed on Reserve/Injured list	October 21
Riley, Perry	LB	Re-signed	March 11
Robinson, Adrian	LB	Waived	August 24
Sharpton, Darryl	LB	Signed as Unrestricted Free Agent	March 14
Sharpton, Darryl	LB	Placed on Reserve/Injured list	August 30
Sharpton, Darryl	LB	Released from Reserve/Injured list	September 22
Sutton, Chaz	LB	Signed to Practice Squad	September 1
Sutton, Chaz	LB	Released from Practice Squad	September 2
		DEFENSIVE BACKS	
Biggers, E.J.	CB	Re-signed	March 27
Breeland, Bashaud	CB	Draft Choice (Round 4, No. 102 Overall)	May 10
Breeland, Bashaud	CB	Signed Contract	May 16
Bridget, Jr., Courtney	CB	Signed as College Free Agent	May 17
Bridget, Jr., Courtney	CB	Waived/Injured	July 30
Crawford, Richard	CB	Waived	August 29
Crawford, Richard	CB	Signed to Practice Squad	August 31
Crawford, Richard	CB	Released from Practice Squad	September 9
Crawford, Richard	CB	Signed as Free Agent	September 29
Crawford, Richard	CB	Waived	October 7
Clark, Ryan	S	Signed as Unrestricted Free Agent	April 2
Cromartie-Smith, Da'Mon	S	Signed as Free Agent	August 9
Cromartie-Smith, Da'Mon	S	Waived	August 29
Davis, Akeem	S	Signed as Free Agent	April 10
Davis, Akeem	S	Waived	August 31
Davis, Akeem	S	Signed to Practice Squad	September 1
Davis, Akeem	S	Signed to Active Roster from Practice Squad	September 9
Davis, Akeem	S	Waived	October 7

NAME	POS	TRANSACTION	DATE
Davis, Akeem	S	Signed to Practice Squad	October 9
Davis, Akeem	S	Signed to Active Roster from Practice Squad	October 27
Ducre, Greg	CB	Signed from San Diego's Practice Squad	October 8
Gumbs, Jose	S	Released	May 17
Hall, DeAngelo	CB	Re-signed	February 19
Hall, DeAngelo	CB	Placed on Reserve/Injured list	September 22
Ihenacho, Duke	S	Claimed Off Waivers	August 31
Ihenacho, Duke	S	Placed on Reserve/Injured list	September 22
Jackson, Tanard	S	Reinstated from Suspension	May 6
Jackson, Tanard	S	Released	May 6
Jackson, Tanard	S	Signed as Free Agent	May 7
Jackson, Tanard	S	Suspended by Commissioner	July 9
Madison, Ross	S	Signed as College Free Agent	May 17
Madison, Ross	S	Waived	August 24
Meriweather, Brandon	S	Re-signed	March 18
Meriweather, Brandon	S	Suspended by Commissioner	September 1
Meriweather, Brandon	S	Reinstated from Suspension	September 15
Minnifield, Chase	CB	Waived	August 30
Minnifield, Chase	CB	Signed to Practice Squad	August 31
Minnifield, Chase	CB	Signed to Active Roster from Practice Squad	September 22
Minnifield, Chase	CB	Waived	November 4
Minnifield, Chase	CB	Signed to Practice Squad	November 6
Mouton, Ryan	CB	Released	April 5
Porter, Tracy	CB	Signed as Unrestricted Free Agent	March 15
Rambo, Bacarri	S	Waived	September 16
Sailors, Blake	CB	Signed as College Free Agent	May 17
Sailors, Blake	CB	Waived	June 26
Sanford, Jamarca	S	Signed as Free Agent	September 29
Sanford, Jamarca	S	Released	October 27
Shepherd, Bryan	DB	Signed as College Free Agent	May 14
Shepherd, Bryan	CB	Waived	August 25
Thomas, Phillip	S	Waived	August 30
Thomas, Phillip	S	Signed to Practice Squad	August 31
Thomas, Phillip	S	Signed to Active Roster from Practice Squad	November 1
Thompson, Peyton	CB	Waived	August 9
		SPECIALISTS	
Clingan, Blake	P	Signed as Free Agent	April 8
Clingan, Blake	P	Waived	August 20
Hocker, Zach	K	Draft Choice (Round 7, No. 228 Overall)	May 10
Hocker, Zach	K	Signed Contract	May 16
Hocker, Zach	K	Waived	August 30
Malone, Robert	P	Waived	August 29
Nelson, Kyle	LS	Waived	July 21

NAME	POS	TRANSACTION	DATE	
Rocca, Sav	P	Released	March 4	
Rogers, Jake	K	Signed as Free Agent	March 14	
Rogers, Jake	K	Waived	May 12	
Way, Tress	P	Claimed Off Waivers	August 20	
		COACHES		
Baker, Brian	OLB	Named Outside Linebackers Coach	January 15	
Banta, Bradford	ST	Named Assistant Special Teams Coach	February 4	
Day, Shane	QC	Named Assistnt Offensive Line/Offensive Quality Control Coach	February 4	
Gruden, Jay	HC	Named Head Coach	January 9	
Kotwica, Ben	ST	Named Special Teams Coordinator	January 15	
McVay, Sean	OC	Promoted to Offensive Coordinator	January 15	
Hilliard, Ike	WR	Named Wide Receivers Coach	January 20	
Jordan, Randy	RB	Named Running Backs Coach	January 26	
Olivadotti, Kirk	LB	Named Inside Linebackers Coach	January 16	
Peetz, Jake	QC	Named Offensive Quality Control Coach	February 4	
Phillips, Wes	TE	Named Tight Ends Coach	January 17	





2014 REGULAR SEASON STATISTICS

WON 3, LOST 7	*Indica	ates S	ello	ut			* RUSHING	No	. Yds	Avg	Long '
09/07 L 6-17	at Hous	ston			*71	,770	Morris	172	701	4.1	29
09/14 W 41-10	Jacksor	nville			*80	,037	Helu	33	169	5.1	18
09/21 L 34-37	at Phil	ladelp	hia		*69	,596	Griffin III	18	89	4.9	14
09/25 L 14-45	New Yor	rk Gia	nts		*80	,573	Redd	13	62	4.8	14t
10/06 L 17-27	Seattle	€			*79	,522	Roberts	2	21	10.5	19
10/12 L 20-30	at Ariz	zona			*61	,139	Cousins	7	20	2.9	12
10/19 W 19-17	Tenness	see			*75	,227	McCoy	9	19	2.1	7t
10/27 W 20-17 OT	at Dall	las			*87	,055	Young	4	17	4.3	14
11/02 L 26-29	at Minr	nesota			*52	,252	D. Jackson	3	-2	7	5
11/16 L 7-27	Tampa E	Зау			*77	,442	TEAM	261	1096	4.2	29 1
11/23	at San	Franc	isco				OPPONENTS	261	1042	4.0	51
11/30	at Indi	ianapo	lis				* RECEIVING	No.	. Yds	Avg	Long !
12/07	St. Lou	ıis					Garcon	43	464	10.8	70t
12/14	at New	York	Giant	ts			D. Jackson	40	819	20.5	81t
12/20	Philade	elphia					Paul	33	446	13.5	50
12/28	Dallas						Helu	32	366	11.4	55
		WAS			OPP		Roberts	27	287	10.6	31
TOTAL FIRST DOWN	S	207			186		Reed	24	229	9.5	22
Rushing		56			50		Morris	10	104	10.4	26
Passing		124			114		Paulsen	9	46	5.1	13
Penalty		27			22		Young	8	67	8.4	20t
3rd Down: Made	/Att 4	12/122		56/	133		Grant	5	57	11.4	21
3rd Down Pct.		34			42		Redd	2	9	4.5	5
4th Down: Made	/Att	4/8			2/5		A. Robinson	1	6	6.0	6
4th Down Pct.		50	.0		40	.0	TEAM	234	2900	12.4	81t 1
POSSESSION AVG.		30:34		29	:26		OPPONENTS	208	2469	11.9	76t 2
TOTAL NET YARDS		3804		3	329		* INTERCEPTIONS	No.	Yds	Avg	Long !
Avg. Per Game		380	. 4		332	. 9	T. Robinson	1	14	14.0	14
Total Plays		635			609		Breeland	1	0	0.0	0
Avg. Per Play		6	.0		5	. 5	K. Robinson	1	0	0.0	0
NET YARDS RUSHIN	i G	1096		1	042		TEAM	3	14	4.7	14
Avg. Per Game		109	.6		104	.2	OPPONENTS	13	184	14.2	39
Total Rushes		261			261		* PUNTING	No. Yds 1	Avg 1	Net TB	In Lg
NET YARDS PASSIN	IG .	2708			287		Way	44 2152 48	3.9 40	0.9 6	12 77
Avg. Per Game		270	.8		228	. 7	TEAM	45 2152 47			
O = = l = = 1 / \(\tau = = 1 = \)	00t	00/100		0 F /			OPPONENTS	FF 0400 41	2 7 2 6	2 2	24 60
Sacked/Yards L	iost 2	28/192		25/	182		OPPONENTS	55 2403 43	3./ 35	9.3 4	24 60
Gross Yards		2900			182 469		* PUNT RETURNS	SS 2403 43 Ret F(Long !
Gross Yards Att./Completio	ns 34	2900 46/234			469 208		* PUNT RETURNS Roberts	Ret F (Yds	Avg	Long :
Gross Yards Att./Completio Completion Pct	ns 34	2900 46/234 67	.6	2	469 208 64	. 4	* PUNT RETURNS Roberts TEAM	Ret F0 19 19 19 19	Yds 9 161 9 161	8.5 1 8.5 1 8.5	Long 5 37 5 37
Gross Yards Att./Completio Completion Pct Had Intercepte	ns 34	2900 46/234 67 13	.6	2 323/	469 208 64 3	. 4	* PUNT RETURNS Roberts TEAM OPPONENTS	Ret F0 19 19 19 19 23 5	Yds 9 161 9 161 5 192	8 Avg L 8.5 L 8.5 2 8.5	Long 5 37 5 37 21
Gross Yards Att./Completio Completion Pct Had Intercepte PUNTS/AVERAGE	ns 34 •	2900 46/234 67 13 45/47	.6	2 323/ 55	469 208 64 3 /43	.4	* PUNT RETURNS Roberts TEAM OPPONENTS * KICKOFF RETURNS	Ret F0 19 19 19 19 23 5 No.	C Yds 9 161 9 161 5 192 Yds	Avg 2 Avg Avg 2	Long ! 5 37 5 37 3 21 Long !
Gross Yards Att./Completio Completion Pct Had Intercepte PUNTS/AVERAGE NET PUNTING AVG.	ns 34 •	2900 46/234 67 13 45/47 45/40	.6	2 323/ 55 55	469 208 64 3 /43 /39	.4	* PUNT RETURNS Roberts TEAM OPPONENTS * KICKOFF RETURNS Roberts	Ret F(19 19 19 19 23 5 No. 16	C Yds 9 161 9 161 5 192 Yds 375	Avg 1 8.5 2 8.5 Avg 2 8.5 2 23.4	Long 5 37 5 37 21 Long 5 45
Gross Yards Att./Completio Completion Pct Had Intercepte PUNTS/AVERAGE NET PUNTING AVG. PENALTIES/YARDS	ns 34 ·	2900 46/234 67 13 45/47 45/40 76/697	.6	2 323/ 55 55 89/	469 208 64 3 /43 /39 715	.4	* PUNT RETURNS Roberts TEAM OPPONENTS * KICKOFF RETURNS Roberts Ross LG	Ret F(19 19 19 19 23 5 No. 16 5	Yds 9 161 9 161 5 192 Yds 375 106	Avg 1 8.5 1 8.5 2 8.5 Avg 2 23.4 21.2	Long 5 37 5 37 3 21 Long 5 45 24
Gross Yards Att./Completio Completion Pct Had Intercepte PUNTS/AVERAGE NET PUNTING AVG. PENALTIES/YARDS FUMBLES/BALL LOS	ns 34 ·	2900 46/234 67 13 45/47 45/40 76/697 15/7	.6	2 323/ 55 55 89/	469 208 64 3 /43 /39 715 5/6	.4	* PUNT RETURNS Roberts TEAM OPPONENTS * KICKOFF RETURNS Roberts Ross LG Jordan	Ret F(19 19 19 19 23 5 No. 16 5 1	Yds 9 161 9 161 5 192 Yds 375 106 5	Avg 1 8.5 Avg 2 8.5 Avg 2 8.5 Avg 2 23.4 21.2 5.0	Long : 5 37 5 37 3 21 Long : 45 24 5
Gross Yards Att./Completio Completion Pct Had Intercepte PUNTS/AVERAGE NET PUNTING AVG. PENALTIES/YARDS FUMBLES/BALL LOS TOUCHDOWNS	ns 34 ·	2900 46/234 67 13 45/47 45/40 76/697 15/7 23	.6	2 323/ 55 55 89/	469 208 64 3 /43 /39 715 5/6 30	.4	* PUNT RETURNS Roberts TEAM OPPONENTS * KICKOFF RETURNS Roberts Ross LG Jordan Young	Ret F(19 19 19 19 23 5 No. 16 5 1	7 Yds 9 161 9 161 5 192 Yds 375 106 5	Avg 1 8.5 Avg 2 8.5 Avg 2 8.5 Avg 2 23.4 21.2 5.0 10.0	Long : 5 37 5 37 21 Long : 45 24 5 10
Gross Yards Att./Completio Completion Pct Had Intercepte PUNTS/AVERAGE NET PUNTING AVG. PENALTIES/YARDS FUMBLES/BALL LOS TOUCHDOWNS Rushing	ns 34 ·	2900 46/234 67 13 45/47 45/40 76/697 15/7 23	.6	2 323/ 55 55 89/	469 208 64 3 /43 /39 715 5/6 30 6	.4	FUNT RETURNS Roberts TEAM OPPONENTS KICKOFF RETURNS Roberts LG Jordan Young TEAM	Ret FC 19 19 19 19 23 5 No. 16 5 1 18	7 Yds 9 161 9 161 5 192 Yds 375 106 5 10 390	Avg 1 8.5 2 8.5 Avg 23.4 21.2 5.0 10.0 21.7	Long 5 37 3 21 Long 5 24 5 10 45
Gross Yards Att./Completio Completion Pct Had Intercepte PUNTS/AVERAGE NET PUNTING AVG. PENALTIES/YARDS TOUCHDOWNS Rushing Passing	ns 34 ·	2900 46/234 67 13 45/47 45/40 76/697 15/7 23 10	.6	2 323/ 55 55 89/	469 208 64 3 /43 /39 715 5/6 30 6 20	.4	* PUNT RETURNS Roberts TEAM OPPONENTS * KICKOFF RETURNS Roberts Ross LG Jordan Young TEAM OPPONENTS	Ret FC 19 19 19 19 23 5 No. 16 5 1 1 18 25	2 Yds 9 161 9 161 5 192 Yds 375 106 5 10 390 627	Avg 1 8.5 2	Long 5 5 37 5 37 3 21 Long 5 45 24 5 10 45 102t
Gross Yards Att./Completio Completion Pct Had Intercepte PUNTS/AVERAGE NET PUNTING AVG. PENALTIES/YARDS FUMBLES/BALL LOS TOUCHDOWNS Rushing Passing Returns	ns 34 d	2900 46/234 67 13 45/47 45/40 76/697 15/7 23 10 13	.6	2 323/ 55 55 89/ 1	469 208 64 3 /43 715 5/6 30 6 20 4	.4	* PUNT RETURNS Roberts TEAM OPPONENTS * KICKOFF RETURNS Roberts Ross LG Jordan Young TEAM OPPONENTS * FIELD GOALS	Ret FC 19 19 19 19 23 5 No. 16 5 1 18 25 1-19 20-	Yds 375 106 510 390 627 -29 30	Avg 1 8.9 2 8.0 Avg 23.4 21.2 5.0 10.0 21.7 25.1 0-39 4	Long 5 5 37 5 37 6 21 Long 6 45 24 5 10 45 102t 0-49 56
Gross Yards Att./Completio Completion Pct Had Intercepte PUNTS/AVERAGE NET PUNTING AVG. PENALTIES/YARDS FUMBLES/BALL LOS TOUCHDOWNS Rushing Passing Returns * SCORE BY PERIO	ns 34 d	2900 46/234 67 13 45/47 45/40 76/697 15/7 23 10 13 0	.6 .8 .9	2 323/ 55 55 89/ 1	469 208 64 3 /43 /39 715 5/6 30 6 20 4	.4 .7 .3	* PUNT RETURNS Roberts TEAM OPPONENTS * KICKOFF RETURNS Roberts Ross LG Jordan Young TEAM OPPONENTS * FIELD GOALS Forbath	Ret FC 19 19 19 19 23 5 No. 16 5 1 1 18 25 1-19 20- 0/ 0 5,	Yds 7 161 7 162 7 162 7 163 7 106 7 10 7	8 Avg 1 8.3 2 8.3 2 8.3 2 1.2 5.0 10.0 21.7 25.1 0-39 44/5	Long ! 5 37 5 37 3 21 Long ! 45 24 5 10 45 102t 0-49 566/ 7 0.
Gross Yards Att./Completion Completion Pct Had Intercepte PUNTS/AVERAGE NET PUNTING AVG. PENALTIES/YARDS FUMBLES/BALL LOS TOUCHDOWNS Rushing Passing Returns * SCORE BY PERIO	ns 34 . d	2900 46/234 67 13 45/47 45/40 76/697 15/7 23 10 13 0 1 Q2	.6 .8 .9	2 323/ 55 55 89/ 1	469 208 64 3 /43 /39 715 5/6 30 6 20 4	.4 .7 .3	* PUNT RETURNS Roberts TEAM OPPONENTS * KICKOFF RETURNS Roberts Ross LG Jordan Young TEAM OPPONENTS * FIELD GOALS Forbath TEAM	Ret FC 19 19 19 19 23 5 No. 16 5 1 18 25 1-19 20- 0/ 0 5, 0/ 0 5, 0/ 0 5,	Yds 161 162 163	8 Avg 1 8.3 2 8.3 2 8.3 2 1.2 5.0 10.0 21.7 25.1 0-39 44/5 4/5	Long: 5 37 5 37 7 3 21 Long: 45 24 5 10 45 102t 0-49 56 6/ 7 0,6 6/ 7 0,6
Gross Yards Att./Completio Completion Pct Had Intercepte PUNTS/AVERAGE NET PUNTING AVG. PENALTIES/YARDS FUMBLES/BALL LOS TOUCHDOWNS Rushing Passing Returns * SCORE BY PERIO TEAM OPPONENTS	ns 34 . d . T	2900 46/234 67 13 45/47 45/40 76/697 15/7 23 10 13 0 1 Q2 0 70 1 93	.6 .8 .9	2 323/ 55 55 89/ 1 Q4 57 89	469 208 64 3 /43 715 5/6 30 6 20 4 OTT	.4 .7 .3	* PUNT RETURNS Roberts TEAM OPPONENTS * KICKOFF RETURNS Roberts Ross LG Jordan Young TEAM OPPONENTS * FIELD GOALS Forbath TEAM OPPONENTS	Ret FC 19 19 19 19 23 5 No. 16 5 1 18 25 1-19 20- 0/ 0 5, 0/ 0 5, 0/ 0 2,	2 Yds 9 161 9 161 5 192 Yds 375 106 5 10 390 627 -29 30 / 5 4 / 2 8	S Avg 1 8.1 2 8.2 8.2 8.2 5.0 10.0 21.7 25.1 00-39 44 5 44 5 83 8 8 8	Long: 5 37 5 37 5 37 3 21 Long: 45 24 5 10 45 102t 0-49 56 6/ 7 0 6/ 7 0 4/ 4 1
Gross Yards Att./Completion Completion Pct Had Intercepte PUNTS/AVERAGE NET PUNTING AVG. PENALTIES/YARDS FUMBLES/BALL LOS TOUCHDOWNS Rushing Passing Returns * SCORE BY PERIO TEAM OPPONENTS * SCORING T	ns 34 . d T DDS QI 30 41 D-Ru-Pa-	2900 46/234 67 13 45/47 45/40 76/697 15/7 23 10 13 0 1 Q2 0 70 1 93 -Rt K-	.6 .8 .9	2323/ 55 55 89/ 1 Q4 57 89 F	469 208 64 3 /43 /39 715 5/6 30 6 20 4 OT	.4 .7 .3	* PUNT RETURNS Roberts TEAM OPPONENTS * KICKOFF RETURNS Roberts Ross LG Jordan Young TEAM OPPONENTS * FIELD GOALS Forbath TEAM OPPONENTS Forbath: () (36G, 42	Ret FC 19 19 19 19 23 5 No. 16 5 1 1 18 25 1-19 20- 0/ 0 5, 0/ 0 5, 0/ 0 2, 2G) (49G,44G)	C Yds 9 161 9 161 5 192 Yds 375 106 5 10 390 627 -29 30 / 5 4 / 2 8 , 33N)	S Avg 1 8.1 2 8.2 8.2 8.2 5.0 10.0 10.0 10.7 25.1 10.0 38.4 44.5 44.5 88.6 () (276	Long : 5 37 5 37 3 21 Long : 45 24 5 10 45 102t 0-49 56 6/ 7 0 6/ 7 0 4/ 4 1) (28G,
Gross Yards Att./Completion Completion Pct Had Intercepte PUNTS/AVERAGE NET PUNTING AVG. PENALTIES/YARDS FUMBLES/BALL LOS TOUCHDOWNS Rushing Passing Returns * SCORE BY PERIO TEAM OPPONENTS * SCORING Forbath	ns 34 . d TT DDS Q1 30 41 D-Ru-Pa- 0 0 0	2900 46/234 67 13 45/47 45/40 76/697 15/7 23 10 13 0 1	.6 .8 .9	2323/ 55 55 89/ 1 Q4 57 89 F	469 208 644 3 /439 7155/6 30 620 4 OT 3 0 0 8 8 0	.4 .7 .3 PTS 204 256 PTS 66	* PUNT RETURNS Roberts TEAM OPPONENTS * KICKOFF RETURNS Roberts Ross LG Jordan Young TEAM OPPONENTS * FIELD GOALS Forbath TEAM OPPONENTS Forbath: () (36G, 42 43G) (31G, 31G, 27G, 2	Ret FC 19 19 19 19 23 5 No. 16 5 1 18 25 1-19 20 0/ 0 5, 0/ 0 5, 0/ 0 0 2, 2G) (44G,44G,22G) (44G,44G)	C Yds 9 161 9 161 5 192 Yds 375 106 5 10 390 627 -29 30 / 5 4 / 2 8 , 33N) G) (360	S Avg 1 8.1 2 8.2 8.3 4 21.2 5.0 10.0 21.7 25.1 0-39 44 5 83 8 6 () (276 6, 266)	Long ! 5 37 5 37 3 21 Long ! 45 24 5 10 45 102t 0-49 56 6/ 7 0 6/ 7 0 4/ 4 1) (28G, (47N,50
Gross Yards Att./Completion Completion Pct Had Intercepte PUNTS/AVERAGE NET PUNTING AVG. PENALTIES/YARDS FUMBLES/BALL LOS TOUCHDOWNS Rushing Passing Returns * SCORE BY PERIO TEAM OPPONENTS * SCORING Forbath Morris	ns 34 d DDS Q1 30 41 D-Ru-Pa- 0 0 0 0 6 6 0	2900 46/234 67 13 45/47 45/40 76/697 15/7 23 10 13 0 1 Q2 0 70 1 93 -Rt K- 0 21	.6 .8 .9	2323/ 55 55 89/ 1 Q4 57 89 F	469 208 644 3 /439 715 5/66 30 620 4 OT 3 0 0 G 8 0 0	PTS 204 256 PTS 66 36	FUNT RETURNS Roberts TEAM	Ret FC 19 19 19 19 23 5 No. 16 5 1 1 18 25 1-19 20 0/ 0 5, 0/ 0 0 2, 26) (49G,44G,400 36,33G,51G)	7 Yds	S Avg 1 8.1 2 8.2 8.3 4 21.2 5.0 10.0 21.7 25.1 0-39 44 5 83 8 6 () (276 6, 266)	Long ! 5 37 5 37 3 21 Long ! 45 24 5 10 45 102t 0-49 56 6/ 7 0 6/ 7 0 4/ 4 1) (28G, (47N,50
Gross Yards Att./Completion Completion Pct Had Intercepte PUNTS/AVERAGE NET PUNTING AVG. PENALTIES/YARDS FUMBLES/BALL LOS TOUCHDOWNS Rushing Passing Returns * SCORE BY PERIO TEAM OPPONENTS * SCORING T Forbath Morris D. Jackson	ns 34 d DDS Q1 30 41 D-Ru-Pa 0 0 0 0 6 6 0 4 0 4	2900 46/234 67 13 45/47 45/40 76/697 15/7 23 10 13 0 1 Q2 0 70 1 93	.6 .8 .9	2323/ 55 55 89/ 1 Q4 57 89 F	469 208 64 3 715 5/6 30 6 20 4 OT 3 0 0	.4 .7 .3 204 256 PTS 66 36 24	* PUNT RETURNS Roberts TEAM OPPONENTS * KICKOFF RETURNS Roberts Ross LG Jordan Young TEAM OPPONENTS * FIELD GOALS Forbath TEAM OPPONENTS Forbath: () (36G, 42 43G) (31G, 31G, 27G, 2	Ret FC 19 19 19 19 23 5 No. 16 5 1 1 18 25 1-19 20 0/ 0 5, 0/ 0 0 2, 26) (49G,44G,400 36,33G,51G)	7 Yds	S Avg 1 8.1 2 8.2 8.3 4 21.2 5.0 10.0 21.7 25.1 0-39 44 5 83 8 6 () (276 6, 266)	Long ! 5 37 5 37 3 21 Long ! 45 24 5 10 45 102t 0-49 56 6/ 7 0 6/ 7 0 4/ 4 1) (28G, (47N,50
Gross Yards Att./Completion Completion Pct Had Intercepte PUNTS/AVERAGE NET PUNTING AVG. PENALTIES/YARDS FUMBLES/BALL LOS TOUCHDOWNS Rushing Passing Returns * SCORE BY PERIO TEAM OPPONENTS * SCORING T Forbath Morris D. Jackson Garcon	ns 34 d TT DDS Q1 30 41 D-Ru-Pa- 0 0 0 6 6 0 4 0 4 3 0 3	2900 46/234 67 13 45/47 45/40 76/697 15/7 23 10 13 0 1 Q2 0 70 1 93 -Rt K- 0 21 0 0	.6 .8 .9	2323/ 55 55 89/ 1 Q4 57 89 F	469 208 64 3 715 55 66 20 4 OT 3 0 0 0 0	.4 .7 .3 .3	FUNT RETURNS Roberts TEAM	Ret FC 19 19 19 19 23 5 No. 16 5 1 1 18 25 1-19 20 0/ 0 5, 0/ 0 0 2, 26) (49G,44G,400 36,33G,51G)	7 Yds	S Avg 1 8.1 2 8.2 8.3 4 21.2 5.0 10.0 21.7 25.1 0-39 44 5 83 8 6 () (276 6, 266)	Long ! 5 37 5 37 3 21 Long ! 45 24 5 10 45 102t 0-49 56 6/ 7 0 6/ 7 0 4/ 4 1) (28G, (47N,50
Gross Yards Att./Completion Completion Pct Had Intercepte PUNTS/AVERAGE NET PUNTING AVG. PENALTIES/YARDS FUMBLES/BALL LOS TOUCHDOWNS Rushing Passing Returns * SCORE BY PERIO TEAM OPPONENTS * SCORING Forbath Morris D. Jackson Garcon Young	ns 34 d TT DDS Q1 30 41 D-Ru-Pa- 0 0 0 6 6 0 4 0 4 3 0 3 3 1 2	2900 46/234 67 13 45/47 45/40 76/697 15/7 23 10 13 0 1 Q2 0 70 1 93 -Rt K- 0 21 0 0 0	.6 .8 .9	2323/ 55 55 89/ 1 Q4 57 89 F	469 208 64 3 3 / 43 9 7 1 5 5 / 6 6 2 0 0 0 0 0 0 0 0	PTS 204 2565 PTS 66 36 36 44 18 18	FUNT RETURNS Roberts TEAM	Ret FC 19 19 19 19 23 5 No. 16 5 1 1 18 25 1-19 20 0/ 0 5, 0/ 0 0 2, 26) (49G,44G,400 36,33G,51G)	7 Yds	S Avg 1 8.1 2 8.2 8.3 4 21.2 5.0 10.0 21.7 25.1 0-39 44 5 83 8 6 () (276 6, 266)	Long ! 5 37 5 37 3 21 Long ! 45 24 5 10 45 102t 0-49 56 6/ 7 0 6/ 7 0 4/ 4 1) (28G, (47N,50
Gross Yards Att./Completion Completion Pct Had Intercepte PUNTS/AVERAGE NET PUNTING AVG. PENALTIES/YARDS FUMBLES/BALL LOS TOUCHDOWNS Rushing Passing Returns * SCORE BY PERIO TEAM OPPONENTS * SCORING T Forbath Morris D. Jackson Garcon Young Helu	ns 34 d DES Q3 30 41 D-Ru-Pa- 0 0 0 0 6 6 0 4 3 0 3 3 1 2 2 1 1	2900 46/234 67 13 45/47 45/40 76/697 15/7 23 10 13 0 1 Q2 0 70 L 93 -Rt K- 0 21 0 0 0 0	.6 .8 .9	2323/ 55 55 89/ 1 Q4 57 89 F	469 208 64 3 3 / 433 9 7 1 5 5 / 6 6 20 4 0 T 3 0 0 0 0 0 0 0 0 0 0 0 0 0 0 0 0 0	.4 .7 .3 .3 .3 .3 .3 .204 .256 .244 .256 .366 .364 .248 .188 .188 .188	FUNT RETURNS Roberts TEAM	Ret FC 19 19 19 19 23 5 No. 16 5 1 1 18 25 1-19 20 0/ 0 5, 0/ 0 0 2, 26) (49G,44G,400 36,33G,51G)	7 Yds	S Avg 1 8.1 2 8.2 8.3 4 21.2 5.0 10.0 21.7 25.1 0-39 44 5 83 8 6 () (276 6, 266)	Long ! 5 37 5 37 3 21 Long ! 45 24 5 10 45 102t 0-49 56 6/ 7 0 6/ 7 0 4/ 4 1) (28G, (47N,50
Gross Yards Att./Completion Completion Pct Had Intercepte PUNTS/AVERAGE NET PUNTING AVG. PENALTIES/YARDS FUMBLES/BALL LOS TOUCHDOWNS Rushing Passing Returns * SCORE BY PERIO TEAM OPPONENTS * SCORING T Forbath Morris D. Jackson Garcon Young Helu Roberts	ns 34 d TT DDS Q1 30 41 D-Ru-Pa- 0 0 0 0 6 6 0 0 4 0 0 4 3 0 3 3 1 2 2 1 1 2 0 2	2900 46/234 67 13 45/47 45/40 76/697 15/7 23 10 13 0 1 Q2 0 70 1 93 -Rt K- 0 21 0 0 0 0 0	.6 .8 .9	2323/ 55 55 89/ 1 Q4 57 89 F	469 208 64 33 /439 715 5/6 30 62 20 4 OT 30 0 0 0 0 0	.4 .7 .3 .3 .3 .3 .3 .204 .256 PTS .66 .36 .24 .18 .18 .12 .12	FUNT RETURNS Roberts TEAM	Ret FC 19 19 19 19 23 5 No. 16 5 1 1 18 25 1-19 20 0/ 0 5, 0/ 0 0 2, 26) (49G,44G,400 36,33G,51G)	7 Yds	S Avg 1 8.1 2 8.2 8.3 4 21.2 5.0 10.0 21.7 25.1 0-39 44 5 83 8 6 () (276 6, 266)	Long ! 5 37 5 37 3 21 Long ! 45 24 5 10 45 102t 0-49 56 6/ 7 0 6/ 7 0 4/ 4 1) (28G, (47N,50
Gross Yards Att./Completion Completion Pct Had Intercepte PUNTS/AVERAGE NET PUNTING AVG. PENALTIES/YARDS FUMBLES/BALL LOS TOUCHDOWNS Rushing Passing Returns * SCORE BY PERIO TEAM OPPONENTS * SCORING Forbath Morris D. Jackson Garcon Young Helu Roberts McCoy	ns 34 d DS Q3 20 21 1 0 0 0 0 0 0 0 0 0 0 0 0 0 0 0	2900 46/234 67 13 45/47 45/40 76/697 15/7 23 10 13 0 1 Q2 0 70 1 93 -Rt K- 0 21 0 0 0 0 0 0	.6 .8 .9	2323/ 55 55 89/ 1 Q4 57 89 F	4699208864433/3997155/630662006000000000000000000000000000000	.4 .7 .3 .3 .9 PTS .204 .256 .24 .18 .12 .12 .6	FUNT RETURNS Roberts TEAM	Ret FC 19 19 19 19 23 5 No. 16 5 1 1 18 25 1-19 20 0/ 0 5, 0/ 0 0 2, 26) (49G,44G,400 36,33G,51G)	7 Yds	S Avg 1 8.1 2 8.2 8.3 4 21.2 5.0 10.0 21.7 25.1 0-39 44 5 8 8 6 () (27G G, 26G)	Long ! 5 37 5 37 3 21 Long ! 45 24 5 10 45 102t 0-49 56 6/ 7 0 6/ 7 0 4/ 4 1) (28G, (47N,50
Gross Yards Att./Completion Completion Pct Had Intercepte PUNTS/AVERAGE NET PUNTING AVG. PENALTIES/YARDS FUMBLES/BALL LOS TOUCHDOWNS Rushing Passing Returns * SCORE BY PERIO TEAM OPPONENTS * SCORING T Forbath Morris D. Jackson Garcon Young Helu Roberts McCoy Paul	ns 34 d DDS QT 30 41 DDS QT 30 41 D-Ru-Pa- 0 0 0 0 6 6 0 4 0 4 3 0 3 3 1 2 2 1 1 2 0 2 1 1 0 1 0 1	2900 46/234 67 13 45/47 45/40 76/697 15/7 23 10 13 0 1	.6 .8 .9	2323/ 55 55 89/ 1 Q4 57 89 F	4692086643715566300662000000000000000000000000000000	.4 .7 .3 .3 .3 .3 .3 .204 .256 .24 .18 .18 .12 .12 .6 .6 .6	FUNT RETURNS Roberts TEAM	Ret FC 19 19 19 19 23 5 No. 16 5 1 1 18 25 1-19 20 0/ 0 5, 0/ 0 0 2, 26) (49G,44G,400 36,33G,51G)	7 Yds	S Avg 1 8.1 2 8.2 8.3 4 21.2 5.0 10.0 21.7 25.1 0-39 44 5 8 8 6 () (27G G, 26G)	Long ! 5 37 5 37 3 21 Long ! 45 24 5 10 45 102t 0-49 56 6/ 7 0 6/ 7 0 4/ 4 1) (28G, (47N,50
Gross Yards Att./Completion Completion Pct Had Intercepte PUNTS/AVERAGE NET PUNTING AVG. PENALTIES/YARDS FUMBLES/BALL LOS TOUCHDOWNS Rushing Passing Returns * SCORE BY PERIO TEAM OPPONENTS * SCORING T Forbath Morris D. Jackson Garcon Young Helu Roberts McCoy Paul Redd	ns 34 d DDS Q1 30 41 D-Ru-Pa 0 0 0 6 6 0 4 0 4 3 0 3 3 1 2 2 1 1 2 0 2 1 1 0 1 0 1 1 0 1	2900 46/234 67 13 45/47 45/40 76/697 15/7 23 10 13 0 1	Q3 44 33 PAT //22 :	2323/ 555 5589/ 1 24 57 89 F15/1	46992086433/4397155/630066200000000000000000000000000000000	.4 .7 .3 204 256 66 24 18 18 12 12 66 66	* PUNT RETURNS Roberts TEAM OPPONENTS * KICKOFF RETURNS Roberts Ross LG Jordan Young TEAM OPPONENTS * FIELD GOALS Forbath TEAM OPPONENTS Forbath: () (36G, 42 43G) (31G, 31G, 27G, 2 OPP: (42G) (36G) (38 49G, 37G) (36G) (21G)	Ret FC 19 19 19 19 23 5 No. 16 5 1 18 25 1-19 20 0/ 0 5, 0/ 0 2, 0/ 0 0 2, 0/ 0 3,	C Yds 9 161 9 161 5 192 Yds 375 106 5 10 390 627 -29 30 7 5 7 7 5 7 7 2 8 7 33N) (390) (29G)	S Avg 1 8.1 2 8.2 8.2 8.2 8.2 1.2 5.0 10.0 21.7 25.1 0-39 4 4 / 5 4 / 5 () (27G G, 26G) (40G, 41)	Long ! 5 37 5 37 5 37 6 37 7 3 21 Long ! 45 24 5 10 45 102t 0-49 50 6/ 7 0 6/ 7 0 4/ 4 1) (286, (47N,50 36) (330
Gross Yards Att./Completion Completion Pct Had Intercepte PUNTS/AVERAGE NET PUNTING AVG. PENALTIES/YARDS FUMBLES/BALL LOS TOUCHDOWNS Rushing Passing Returns * SCORE BY PERIO TEAM OPPONENTS * SCORING T Forbath Morris D. Jackson Garcon Young Helu Roberts McCoy Paul Redd TEAM TEAM 2	ns 34 d TT DDS Q1 30 41 D-Ru-Pa- 0 0 0 6 6 6 0 4 0 4 3 0 3 3 1 2 2 1 1 2 0 2 1 1 0 1 0 1 1 1 0 3 10 13	2900 46/234 67 13 45/47 45/40 76/6977 15/7 23 10 13 0 1	Q3 44 33 PAT //22 :	2323/ 555 5589/ 1 5789 FF15/1	469208 64433/4397155/6300 64000000000000000000000000000000000	.4 .7 .3 .3 .3 .3 .204 .256 .66 .36 .24 .18 .12 .12 .66 .66 .66 .66 .204	* PUNT RETURNS Roberts TEAM OPPONENTS * KICKOFF RETURNS Roberts Ross LG Jordan Young TEAM OPPONENTS * FIELD GOALS Forbath TEAM OPPONENTS Forbath: () (36G, 42 43G) (31G, 31G, 27G, 2 OPP: (42G) (36G) (38 49G, 37G) (36G) (21G)	Ret FC 19 19 19 19 23 5 No. 16 5 1 18 25 1-19 20- 0/ 0 5, 0/ 0 2, 0/ 0 2, 0/ 0 3, 0/	C Yds	S Avg 1 8.1 2 8.2 2 8.3 4 21.2 5.0 10.0 21.7 25.1 0-39 4 4 / 5 4 / 5 () (27G G, 26G) (40G, 41)	Long : 5 37 5 37 5 37 8 21 Long : 45 24 5 10 45 102t 0-49 56 6/ 7 0, 6/ 7 0, 6/ 4/ 4 1, 0) (28G, (47N, 53G) (33G)
Gross Yards Att./Completion Completion Pct Had Intercepte PUNTS/AVERAGE NET PUNTING AVG. PENALTIES/YARDS FUMBLES/BALL LOS TOUCHDOWNS Rushing Passing Returns * SCORE BY PERIO TEAM OPPONENTS * SCORING T Forbath Morris D. Jackson Garcon Young Helu Roberts McCoy Paul Redd TEAM 2 OPPONENTS 3	ns 34 d TT DES Q1 30 41 D-Ru-Pa 0 0 0 6 6 0 0 4 0 4 3 0 3 3 1 2 2 1 1 2 0 2 1 1 0 1 1 0 1 1 0 3 10 13 0 6 20	2900 46/234 67 13 45/47 45/40 76/697 15/7 23 10 13 0 1 Q2 0 70 1 93 -Rt K- 0 21 0 0 0 0 0 0 0 0 0 0 0 0 0 0 0 1 4#29	Q3 44 33 PAT //22 :	2323/ 555 5589/ 1 5789 FF15/1	469208 64433/4397155/6300 64000000000000000000000000000000000	.4 .7 .3 .3 .3 .3 .204 .256 .66 .36 .24 .18 .12 .12 .66 .66 .66 .66 .204	* PUNT RETURNS Roberts TEAM OPPONENTS * KICKOFF RETURNS Roberts Ross LG Jordan Young TEAM OPPONENTS * FIELD GOALS Forbath TEAM OPPONENTS Forbath: () (36G, 42 43G) (31G, 31G, 27G, 2 OPP: (42G) (36G) (38 49G, 37G) (36G) (21G) # A. Blue 5-YD C. Polk 102-Y	Ret FC 19 19 19 19 23 5 No. 16 5 1 18 25 1-19 20 0/ 0 5, 0/ 0 5, 0/ 0 0 2, 2G) (49G, 44G, 40G, 33G, 51G) (1) (32G, 38G) Punt Block CD Kickoff I	T Vds 9 161 9 161 5 192 Yds 375 100 390 627 -29 30 / 5 2 / 2 8 , 33N) G) (360 (29G)	S Avg 1 8.1 2 8.2	Long: 5 37 5 37 5 37 8 21 Long: 45 24 5 10 45 102t 0-49 56 6/ 7 0 6/ 7 0 4/ 4 1) (286, (47N, 533G) (33G) (9/7) 9/21)
Gross Yards Att./Completion Completion Pct Had Intercepte PUNTS/AVERAGE NET PUNTING AVG. PENALTIES/YARDS FUMBLES/BALL LOS TOUCHDOWNS Rushing Passing Returns * SCORE BY PERIO TEAM OPPONENTS * SCORING T Forbath Morris D. Jackson Garcon Young Helu Roberts McCoy Paul Redd TEAM 2 OPPONENTS 3 2-Pt Conv: TM 0-	ns 34 d DS Q1 30 41 D-Ru-Pa- 0 0 0 0 6 0 4 0 4 3 0 3 3 1 2 2 1 1 2 0 2 1 1 0 1 1 1 0 0 3 10 13 0 6 20 1, OPP 1	2900 46/234 67 13 45/47 45/40 76/697 15/7 23 10 13 0 1 Q2 0 70 1 93 -Rt K- 0 21 0 0 0 0 0 0 0 0 0 1 4#29	Q3 44 33 PAT /22 : : //22 : : //22 : : //22 : : //22 : : //22 : : //23 : //23 : //24 :	2323/ 555 5589/ 1 5789 F 15/1	469 208 64 37 715 5/6 20 4 OT 30 0 0 0 0 0 0 0 0 5 0 5	.4 .7 .3 204 256 PTS 66 36 24 18 12 12 66 66 204 256	* PUNT RETURNS Roberts TEAM OPPONENTS * KICKOFF RETURNS Roberts Ross LG Jordan Young TEAM OPPONENTS * FIELD GOALS Forbath TEAM OPPONENTS Forbath: () (36G, 42 43G) (31G, 31G, 27G, 2 OPP: (42G) (36G) (38 49G, 37G) (36G) (21G) # A. Blue 5-YD C. Polk 102-N R. Johnson 28	Ret FC 19 19 19 19 23 5 No. 16 5 1 18 25 1-19 20 0/ 0 5, 0/ 0 5, 0/ 0 2, 2G) (49G, 44G, 40G, 33G, 33G, 51G) () (32G, 38G) Punt Block CD Kickoff IS-YD INT RT	T Yds 9 161 9 163 5 192 Yds 375 106 5 10 390 627 -29 30 / 5 4 / 5 4 / 5 4 / 5 4 / 5 4 RT at at Al	S Avg 1 8.1 2 8.2 2 8.3 4 21.2 5.0 10.0 21.7 25.1 0-39 4 4 / 5 8 / 8 / 8 / 8 / 8 / 8 / 8 / 8 / 8 /	Long: 5 37 5 37 5 37 7 3 21 Long: 45 24 5 10 45 102t 0-49 56 6/ 7 0, 6/ 7 0, 4/ 4 1,) (28G, (47N, 50) 3G) (33G) (9/7) 9/21) /12)
Gross Yards Att./Completion Completion Pct Had Intercepte PUNTS/AVERAGE NET PUNTING AVG. PENALTIES/YARDS FUMBLES/BALL LOS TOUCHDOWNS Rushing Passing Returns * SCORE BY PERIO TEAM OPPONENTS * SCORING T Forbath Morris D. Jackson Garcon Young Helu Roberts McCoy Paul Redd TEAM 2 OPPONENTS 3 2-Pt Conv: TM 0- SACKS: Kerrigan	ns 34 d TT DDS Q1 30 41 D-Ru-Pa- 0 0 0 0 6 6 0 4 3 0 3 3 1 2 2 1 1 2 0 2 1 1 0 1 0 1 1 1 0 3 10 1 3 0 6 20 1, OPP 1 7.5, Hat	2900 46/234 67 13 45/47 45/40 76/697 15/7 23 10 13 0 1	Q3 44 33 PAT /22 : //22 : //29	2323/ 555 5589/ 1 5789 F 15/1	469 208 64 37 715 5/6 20 4 OT 30 0 0 0 0 0 0 0 0 5 0 5	.4 .7 .3 204 256 PTS 66 36 24 18 12 12 66 66 204 256	* PUNT RETURNS Roberts TEAM OPPONENTS * KICKOFF RETURNS Roberts Ross LG Jordan Young TEAM OPPONENTS * FIELD GOALS Forbath TEAM OPPONENTS Forbath: () (36G, 42 43G) (31G, 31G, 27G, 2 OPP: (42G) (36G) (38 49G, 37G) (36G) (21G) # A. Blue 5-YD C. Polk 102-Y	Ret FC 19 19 19 19 23 5 No. 16 5 1 18 25 1-19 20 0/ 0 5, 0/ 0 5, 0/ 0 2, 2G) (49G, 44G, 40G, 33G, 33G, 51G) () (32G, 38G) Punt Block CD Kickoff IS-YD INT RT	T Yds 9 161 9 163 5 192 Yds 375 106 5 10 390 627 -29 30 / 5 4 / 5 4 / 5 4 / 5 4 / 5 4 RT at at Al	S Avg 1 8.1 2 8.2 2 8.3 4 21.2 5.0 10.0 21.7 25.1 0-39 4 4 / 5 8 / 8 / 8 / 8 / 8 / 8 / 8 / 8 / 8 /	Long: 5 37 5 37 5 37 7 3 21 Long: 45 24 5 10 45 102t 0-49 56 6/ 7 0, 6/ 7 0, 4/ 4 1,) (28G, (47N, 50) 3G) (33G) (9/7) 9/21) /12)
Gross Yards Att./Completion Completion Pct Had Intercepte PUNTS/AVERAGE NET PUNTING AVG. PENALTIES/YARDS FUMBLES/BALL LOS TOUCHDOWNS Rushing Passing Returns * SCORE BY PERIO TEAM OPPONENTS * SCORING T Forbath Morris D. Jackson Garcon Young Helu Roberts McCoy Paul Redd TEAM OPPONENTS 3 2-Pt Conv: TM 0- SACKS: Kerrigan Meriweather 3, M	ns 34 d DDS Q1 30 41 D-Ru-Pa- 0 0 0 0 6 6 0 0 4 0 4 3 0 3 3 1 2 2 1 1 2 0 2 1 1 0 1 1 1 0 0 1 1 1 0 0 1 1 1 0 0 1 1 0 0 0 1, OPP 1 7.5, Hat	2900 46/234 67 13 45/47 45/40 76/697 15/7 23 10 13 0 1 Q2 0 70 0 70 0 21 0 0 0 0 0 21 4#29 1-1 ccher Rile	Q3 44 33 PAT /22: : //22: : 4, Ke	2323/ 555 89/ 1 24 57 89 F15/1	469 208 64 3 7 15 5 66 30 6 20 0 0 0 0 0 0 0 0 0 0 0 5 5 0 0 0 0 0	.4 .7 .3 204 256 PTS 66 36 24 18 12 12 66 66 204 256	* PUNT RETURNS Roberts TEAM OPPONENTS * KICKOFF RETURNS Roberts Ross LG Jordan Young TEAM OPPONENTS * FIELD GOALS Forbath TEAM OPPONENTS Forbath: () (36G, 42 43G) (31G, 31G, 27G, 2 OPP: (42G) (36G) (38 49G, 37G) (36G) (21G) # A. Blue 5-YD C. Polk 102-N R. Johnson 28	Ret FC 19 19 19 19 23 5 No. 16 5 1 18 25 1-19 20 0/ 0 5, 0/ 0 5, 0/ 0 2, 2G) (49G, 44G, 40G, 33G, 33G, 51G) () (32G, 38G) Punt Block CD Kickoff IS-YD INT RT	T Yds 9 161 9 163 5 192 Yds 375 106 5 10 390 627 -29 30 / 5 4 / 5 4 / 5 4 / 5 4 / 5 4 RT at at Al	S Avg 1 8.1 2 8.2 2 8.3 4 21.2 5.0 10.0 21.7 25.1 0-39 4 4 / 5 8 / 8 / 8 / 8 / 8 / 8 / 8 / 8 / 8 /	Long: 5 37 5 37 5 37 7 3 21 Long: 45 24 5 10 45 102t 0-49 56 6/ 7 0, 6/ 7 0, 4/ 4 1,) (28G, (47N, 50) 3G) (33G) (9/7) 9/21) /12)
Gross Yards Att./Completion Completion Pct Had Intercepte PUNTS/AVERAGE NET PUNTING AVG. PENALTIES/YARDS FUMBLES/BALL LOS TOUCHDOWNS Rushing Passing Returns * SCORE BY PERIO TEAM OPPONENTS * SCORING T Forbath Morris D. Jackson Garcon Young Helu Roberts McCoy Paul Redd TEAM 2 OPPONENTS 3 2-Pt Conv: TM 0- SACKS: Kerrigan Meriweather 3, M K. Robinson 1.5,	DS QI 30 41 DP-Ru-Pa- 0 0 0 0 6 6 0 4 0 4 3 0 3 3 1 2 2 1 1 2 0 2 1 1 0 1 1 0 1 1 1 0 3 10 13 0 6 20 1 0 1 1 0 0 1 0	2900 46/234 67 13 45/47 45/40 76/697 15/7 23 10 13 0 1 Q2 0 70 0 21 0 0 0 0 0 0 0 0 0 0 0 0 0 21 4#29 1-1 tcher Riled 1, C	Q3 44 33 PAT /22: : //22: : 4, Ke	2323/ 555 89/ 1 24 57 89 F15/1	469 208 64 3 7 15 5 66 30 6 20 0 0 0 0 0 0 0 0 0 0 0 5 5 0 0 0 0 0	.4 .7 .3 204 256 PTS 66 36 24 18 12 12 66 66 204 256	* PUNT RETURNS Roberts TEAM OPPONENTS * KICKOFF RETURNS Roberts Ross LG Jordan Young TEAM OPPONENTS * FIELD GOALS Forbath TEAM OPPONENTS Forbath: () (36G, 42 43G) (31G, 31G, 27G, 2 OPP: (42G) (36G) (38 49G, 37G) (36G) (21G) # A. Blue 5-YD C. Polk 102-N R. Johnson 28	Ret FC 19 19 19 19 23 5 No. 16 5 1 18 25 1-19 20 0/ 0 5, 0/ 0 5, 0/ 0 2, 2G) (49G, 44G, 40G, 33G, 33G, 51G) () (32G, 38G) Punt Block CD Kickoff IS-YD INT RT	T Yds 9 161 9 163 5 192 Yds 375 106 5 10 390 627 -29 30 / 5 4 / 5 4 / 5 4 / 5 4 / 5 4 RT at at Al	S Avg 1 8.1 2 8.2 2 8.3 4 21.2 5.0 10.0 21.7 25.1 0-39 4 4 / 5 8 / 8 / 8 / 8 / 8 / 8 / 8 / 8 / 8 /	Long: 5 37 5 37 5 37 7 3 21 Long: 45 24 5 10 45 102t 0-49 56 6/ 7 0, 6/ 7 0, 4/ 4 1,) (28G, (47N, 50) 3G) (33G) (9/7) 9/21) /12)
Gross Yards Att./Completion Completion Pct Had Intercepte PUNTS/AVERAGE NET PUNTING AVG. PENALTIES/YARDS FUMBLES/BALL LOS TOUCHDOWNS Rushing Passing Returns * SCORE BY PERIO TEAM OPPONENTS * SCORING T Forbath Morris D. Jackson Garcon Young Helu Roberts McCoy Paul Redd TEAM OPPONENTS 3 2-Pt Conv: TM 0- SACKS: Kerrigan Meriweather 3, M	DS Q1 DP-Ru-Pa- 0 0 0 0 4 0 4 3 0 3 3 1 2 2 1 1 2 0 2 1 1 0 1 1 1 0 3 10 13 0 6 20 0 1, OPP 1 1 7.5, Hatturphy 2, Cofield 5, OPP 2	2900 46/234 67 13 45/47 45/40 76/697 15/7 23 10 13 0 1	Q3 44 33 PAT /22: /29: /29: 1ark	2323/ 555 555 89/ 1 24 57 89 F 15/1 15/1 15/1 0.5	469 208 64 3 /439 75/56 20 4 OT 30 00 00 00 00 00 00 00 00 00 00 00 00	.4 .7 .3 204 256 PTS 66 36 24 18 12 12 66 66 204 256	* PUNT RETURNS Roberts TEAM OPPONENTS * KICKOFF RETURNS Roberts Ross LG Jordan Young TEAM OPPONENTS * FIELD GOALS Forbath TEAM OPPONENTS Forbath: () (36G, 42 43G) (31G, 31G, 27G, 2 OPP: (42G) (36G) (38 49G, 37G) (36G) (21G) # A. Blue 5-YD C. Polk 102-N R. Johnson 28	Ret FC 19 19 19 19 23 5 No. 16 5 1 18 25 1-19 20 0/ 0 5, 0/ 0 5, 0/ 0 2, 2G) (49G, 44G, 40G, 33G, 33G, 51G) () (32G, 38G) Punt Block CD Kickoff IS-YD INT RT	T Yds 9 161 9 163 5 192 Yds 375 106 5 10 390 627 -29 30 / 5 4 / 5 4 / 5 4 / 5 4 / 5 4 RT at at Al	S Avg 1 8.1 2 8.2 2 8.3 4 21.2 5.0 10.0 21.7 25.1 0-39 4 4 / 5 8 / 8 / 8 / 8 / 8 / 8 / 8 / 8 / 8 /	Long: 5 37 5 37 5 37 7 3 21 Long: 45 24 5 10 45 102t 0-49 56 6/ 7 0, 6/ 7 0, 4/ 4 1,) (28G, (47N, 50) 3G) (33G) (9/7) 9/21) /12)
Gross Yards Att./Completion Completion Pct Had Intercepte PUNTS/AVERAGE NET PUNTING AVG. PENALTIES/YARDS FUMBLES/BALL LOS TOUCHDOWNS Rushing Passing Returns * SCORE BY PERIO TEAM OPPONENTS * SCORING T Forbath Morris D. Jackson Garcon Young Helu Roberts McCoy Paul Redd TEAM 2 OPPONENTS 3 -Pt Conv: TM 0- SACKS: Kerrigan Meriweather 3, M K. Robinson 1.5, Orakpo 0.5, TM 2	ns 34 d DS Q1 30 41 D-Ru-Pa- 0 0 0 6 6 0 4 0 4 3 0 3 3 1 2 2 1 1 2 0 2 1 1 0 1 0 1 1 1 0 3 10 13 0 6 20 1, OPP 1 7.5, Hatt urphy 2, Cofield 5, OPP 2 n III 3/	2900 46/234 67 13 45/47 45/40 76/697 15/7 23 10 13 0 1	Q3 44 33 PAT //22: //29:	2323/ 555 557 89/ 1 24 57 89 F15/11 15/11 0.5 3 3/	469 208 64 3 /439 75/56 20 4 OT 30 00 00 00 00 00 00 00 00 00 00 00 00	.4 .7 .3 204 256 PTS 66 36 24 18 12 12 66 66 204 256	* PUNT RETURNS Roberts TEAM OPPONENTS * KICKOFF RETURNS Roberts Ross LG Jordan Young TEAM OPPONENTS * FIELD GOALS Forbath TEAM OPPONENTS Forbath: () (36G, 42 43G) (31G, 31G, 27G, 2 OPP: (42G) (36G) (38 49G, 37G) (36G) (21G) # A. Blue 5-YD C. Polk 102-N R. Johnson 28	Ret FC 19 19 19 19 23 5 No. 16 5 1 18 25 1-19 20 0/ 0 5, 0/ 0 5, 0/ 0 2, 2G) (49G, 44G, 40G, 33G, 33G, 51G) () (32G, 38G) Punt Block CD Kickoff IS-YD INT RT	T Yds 9 161 9 163 5 192 Yds 375 106 5 10 390 627 -29 30 / 5 4 / 5 4 / 5 4 / 5 4 / 5 4 RT at at Al	S Avg 1 8.1 2 8.2 2 8.3 4 21.2 5.0 10.0 21.7 25.1 0-39 4 4 / 5 8 / 8 / 8 / 8 / 8 / 8 / 8 / 8 / 8 /	Long: 5 37 5 37 5 37 7 3 21 Long: 45 24 5 10 45 102t 0-49 56 6/ 7 0, 6/ 7 0, 4/ 4 1,) (28G, (47N, 50) 3G) (33G) (9/7) 9/21) /12)
Gross Yards Att./Completion Completion Pct Had Intercepte PUNTS/AVERAGE NET PUNTING AVG. PENALTIES/YARDS FUMBLES/BALL LOS TOUCHDOWNS Rushing Passing Returns * SCORE BY PERIO TEAM OPPONENTS * SCORING T Forbath Morris D. Jackson Garcon Young Helu Roberts McCoy Paul Redd TEAM OPPONENTS 3 2-Pt Conv: TM O- SACKS: Kerrigan Meriweather 3, M K. Robinson 1.5, Orakpo 0.5, TM 2 FUM/LOST: Griffi	ns 34 d TT DES Q1 30 41 D-Ru-Pa 0 0 0 6 6 0 0 4 0 4 3 0 3 3 1 2 2 1 1 2 0 2 1 1 0 1 0 1 1 1 0 3 10 13 0 6 20 1, OPP 1 7.5, Hat furphy 2, Cofielo Cofielo Cofielo Topp 1 1 1 3 1 2 2/1, N	2900 46/234 67 13 45/47 45/40 76/697 15/7 23 10 13 0 1 Q2 0 70 1 93 -Rt K- 0 21 0 0 0 0 0 0 0 0 0 1 4#29 1-1 tcher Riled 1, C 28 /1, Ro Morris	Q3 44 33 PAT /22: /29: /29: /29: /29: /29: /29: /29:	2323/ 555 557 89/ 1 24 57 89 F15/11 15/11 0.5 3 3/	469 208 64 3 /439 75/56 20 4 OT 30 00 00 00 00 00 00 00 00 00 00 00 00	.4 .7 .3 204 256 PTS 66 36 24 18 12 12 66 66 204 256	* PUNT RETURNS Roberts TEAM OPPONENTS * KICKOFF RETURNS Roberts Ross LG Jordan Young TEAM OPPONENTS * FIELD GOALS Forbath TEAM OPPONENTS Forbath: () (36G, 42 43G) (31G, 31G, 27G, 2 OPP: (42G) (36G) (38 49G, 37G) (36G) (21G) # A. Blue 5-YD C. Polk 102-N R. Johnson 28	Ret FC 19 19 19 19 23 5 No. 16 5 1 18 25 1-19 20 0/ 0 5, 0/ 0 5, 0/ 0 2, 2G) (49G, 44G, 40G, 33G, 33G, 51G) () (32G, 38G) Punt Block CD Kickoff IS-YD INT RT	T Yds 9 161 9 163 5 192 Yds 375 106 5 10 390 627 -29 30 / 5 4 / 5 4 / 5 4 / 5 4 / 5 4 RT at at Al	S Avg 1 8.1 2 8.2 2 8.3 4 21.2 5.0 10.0 21.7 25.1 0-39 4 4 / 5 8 / 8 / 8 / 8 / 8 / 8 / 8 / 8 / 8 /	Long: 5 37 5 37 5 37 7 3 21 Long: 45 24 5 10 45 102t 0-49 56 6/ 7 0, 6/ 7 0, 4/ 4 1,) (28G, (47N, 50) 3G) (33G) (9/7) 9/21) /12)

* PASSING	Att C	mp	Yds	Cmp%	Yds/Att	TD	TD%	Int	Int%	Long	Sack/Lost	Rating
Cousins	204	126	1710	61.8	8.38	10	4.9	9	4.4	81t	8/ 70	86.4
Griffin III	100	72	763	72.0	7.63	2	2.0	3	3.0	56	15/ 101	88.0
McCoy	42	36	427	85.7	10.17	1	2.4	1	2.4	70t	5/ 21	107.0
TEAM	346	234	2900	67.6	8.38	13	3.8	13	3.8	81t	28/ 192	90.2
OPPONENTS	323	208	2469	64.4	7.64	20	6.2	3	0.9	76t	25/ 182	104.4

			REGUL	AR SEAS	SON DEFENSIV	E STATISTIC	S					
Player	Total	Solo	Asst.	TFL	Sacks/Yds	QBP/H	Ints/Yds	PD	FF	FR	Safety	TDs
Keenan Robinson	102	64	38	5	1.5/16.0	8	1/0	2	0	1	0	0
Ryan Clark	90	49	41	2	0.5/4.0	2	0	3	1	0	0	0
Perry Riley	60	41	19	5	2.0/20.0	7	0	3	1	0	0	0
Brandon Meriweather	59	42	17	6	3.0/27.0	5	0	4	2	1	0	0
David Amerson	51	47	4	1	0	0	0	5	0	0	0	0
Ryan Kerrigan	48	37	11	10	7.5/50.5	21	0	0	1	0	0	0
Bashaud Breeland	39	34	5	2	0	1	1/0	10	2	0	0	0
Jarvis Jenkins	38	24	14	1	0	4	0	0	0	0	0	0
Jason Hatcher	35	20	15	3	4.0/28.0	20	0	1	0	0	0	0
Chris Baker	34	23	11	2	0	8	0	0	0	0	0	0
Brain Orakpo	28	18	10	1	0.5/5.5	9	0	1	0	0	0	0
Trent Murphy	26	12	14	3	2.0/14.0	12	0	1	1	1	0	0
E.J. Biggers	22	14	8	1	0	1	0	4	0	0	0	0
DeAngelo Hall	19	13	6	0	0	0	0	0	1	1	0	0
Will Compton	19	11	8	1	0	2	0	0	0	0	0	0
Frank Kearse	18	13	5	3	3.0/16.0	11	0	0	0	0	0	0
Trenton Robinson	13	7	6	0	0	0	1/14	1	0	0	0	0
Clifton Geathers	12	7	5	1	0	0	0	0	0	0	0	0
Kedric Golston	6	3	3	0	0	2	0	0	0	0	0	0
Tracy Porter	6	3	3	0	0	0	0	1	0	0	0	0
Bacarri Rambo	5	2	3	0	0	1	0	0	0	0	0	0
Stephen Bowen	5	2	3	0	0	0	0	0	0	0	0	0
Adam Hayward	3	0	3	0	0	1	0	0	0	0	0	0
Everette Brown	2	2	0	0	0	0	0	0	0	0	0	0
Gabe Miller	2	1	1	0	0	0	0	0	0	0	0	0
Barry Cofield	2	1	1	1	1.0/2.0	1	0	0	0	0	0	0
Chase Minnifield	1	1	0	0	0	0	0	0	0	0	0	0
Akeem Davis	1	0	1	0	0	0	0	0	0	0	0	0
Duke Ihenacho	1	0	1	0	0	0	0	0	0	0	0	0
TOTALS	747	491	256	48	24.0/159.0	116	3/14	36	9	4	0	0

		RE(SULAR S	EASO	N SPE	CIAL TEAM	S STATISTIC	CS			
Player	Total	Solo	Asst.	FF	FR	PATs Blk	FG Blk	Punts Blk	Down Inside 20	Safety	TDs
Will Compton	13	7	6	0	0	0	0	0	0	0	0
Trenton Robinson	12	11	1	0	0	0	0	0	0	0	0
Adam Hayward	12	9	3	0	0	0	0	0	0	0	0
Akeem Davis	6	4	2	0	0	0	0	0	0	0	0
Silas Redd, Jr.	5	4	1	0	0	0	0	0	0	0	0
EJ Biggers	4	3	1	0	0	0	0	0	0	0	0
Keenan Robinson	2	2	0	0	0	0	0	0	0	0	0
Jamarca Sanford	2	2	0	0	0	0	0	0	0	0	0
Darrel Young	2	1	1	0	0	0	0	0	0	0	0
Niles Paul	2	1	1	0	1	0	0	0	0	0	0
Trent Murphy	2	0	2	0	0	0	0	0	0	0	0
Brandon Meriweather	2	0	2	0	0	0	0	0	0	0	0
Roy Helu, Jr.	1	1	0	0	0	0	0	0	0	0	0
Bashaud Breeland	1	1	0	0	0	0	0	0	0	0	0
Tress Way	1	1	0	0	0	0	0	0	0	0	0
Everette Brown	1	1	0	0	0	0	0	0	0	0	0
Akeem Jordan	1	0	1	0	0	0	0	0	0	0	0
Aldrick Robinson	1	0	1	0	0	0	0	0	0	0	0
TOTAL	70	48	22	0	1	0	0	0	0	0	0

		RECORD WHEN			
	W-L		W-L		W-L
Redskins Overall	3-7	Redskins score first	3-3	Redskins win time of possession	2-3
Redskins at FedExField	2-3	Opponent scores first	0-4	Redskins lose time of possession	1-4
Redskins on the road	1-4	Redskins score on first possession	2-2	Time of possession is even	0-0
Redskins on Sunday Night	0-0	Redskins lead after 1st quarter	2-2	Redskins win turnover battle	2-0
Redskins on Monday Night	1-1	Redskins trail after 1st quarter	0-4	Redskins lose turnover battle	0-5
Redskins on grass	2-6	Score tied after 1st quarter	1-1	Turnover battle is even	1-2
Redskins on artificial turf	1-1	Redskins lead at halftime	1-1	Redskins wear Burgundy pants	0-0
Redskins in a dome	1-1	Redskins trail at halftime	2-6	Redskins wear Gold pants	2-7
Redskins in September	1-3	Score tied at halftime	0-0	Redskins wear White pants	0-0
Redskins in October	2-3	Redskins lead after 3rd quarter	2-1	Redskins wear Throwback pants	1-0
Redskins in November	0-1	Redskins trail after 3rd quarter	0-5	Redskins wear Burgundy jerseys	2-6
Redskins in December	0-0	Score tied after 3rd quarter	1-1	Redskins wear White jerseys	0-1
Redskins in January	0-0	Redskins score under two-minute warning	2-0	Redskins wear Throwback jerseys	1-0
Redskins win coin toss	1-4	Opponent scores under two-minute warning	0-2	Redskins score 17 points or less	0-4
Redskins lose coin toss	2-3	Game goes to overtime	1-0	Opponent scores 17 points or less	3-1
				Redskins score 18 points or more	3-3
Redskins total 0-199 net yards	0-0	vs. NFC East	1-2	Opponent scores 18 points or more	0-6
Redskins total 200-299 net yards	0-0	vs. NFC East at home	0-1		
Redskins total 300-399 net yards	1-5	vs. NFC East on road	1-1		
Redskins total 400+ net yards	2-2	vs. NFC West	0-2		
Redskins total 0-99 rushing yards	0-4	vs. NFC North	0-1		
Redskins total 100-149 rushing yards	2-2	vs. NFC South	0-1		
Redskins total 150+ rushing yards	1-1	vs. NFC	1-6		
Redskins have (a) 100-yard rusher(s)	0-0				
Redskins total 0-149 passing yards	0-0	vs. AFC East	0-0		
Redskins total 150-199 passing yards	0-1	vs. AFC West	0-0		
Redskins total 200-299 passing yards	3-4	vs. AFC North	0-0		
Redskins total 300+ passing yards	0-2	vs. AFC South	2-1		
Redskins have a 300-yard passer	0-2	vs. AFC	2-1		

Amerson, David RC Baker, Chris LD Beauharnais, Steve NW Biggers, E.J. SU Biggers, E.J. SU Bolser, Ted PS Bowen, Stephen PU Breeland, Bashaud CB Bridget, Jr., Courtney IR Brown, Everette NW Cave, Braxston PS Coffeld, Jr., Barry NI Compton, Tom SU Compton, Tom SU Compton, Tom SU Compton, Tom SU Compton, Richard PS Davis, Akeem PS Dixon, Chase NW Ducre, Greg NW Fangupo, Hebron NW Forbath, Kai SU Garyon, Pierre WF Geathers, Clifton SU Golston, Kedric SU Golston, Kedric SU Grant, Ryan SU Griffin III, Robert QI Hall, DeAngelo LC Hamm, Je'Ron NW Hankerson, Leonard PU Hatcher, Jason RD Hayward, Adam SU Helu, Jr., Roy SU Hopkins, Derrick NW Illackson, DeSean WF Jackson, Tanard SU Jackson, Tanard SU Jackson, Tanard SU Jeffcoat, Jackson PS Jenkins, Jarvis SU		JAX															
Amerson, David RC Baker, Chris LD Beauharnais, Steve NW Biggers, E.J. SU Biggers, E.J. SU Bolser, Ted PS Bowen, Stephen PU Breeland, Bashaud CB Bridget, Jr., Courtney IR Brown, Everette NW Cave, Braxston PS Cave, Braxston PS Cofield, Jr., Barry NI Compton, Tom SU Compton, Tom SU Compton, Tom SU Compton, Tom SU Compton, Kirk DN Crawford, Richard PS Davis, Akeem PS Dixon, Chase NW Ducre, Greg NW Forbath, Kai SU Garçon, Pierre WF Geathers, Clifton SU Golston, Kedric SU Gorant, Ryan SU Griffin III, Robert QI Hall, DeAngelo LC Hamm, Je'Ron NW Hankerson, Leonard PU Hatcher, Jason RD Hayward, Adam SU Helu, Jr., Roy SU Hopkins, Derrick NW Illackson, DeSean WF Jackson, Tanard SU Jackson, Tanard SU Jackson, Tanard SU Jeffcoat, Jackson PS Jenkins, Jarvis SU	CB DE		@PHI	NYG	SEA	@ARI	TEN	@DAL	PATION @MIN	TB	@SF	@IND	STL	@NYG	PHI	DAL	GP-GS-DNP-INA
Baker, Chris Beatharnais, Steve Biggers, E.J. Bolser, Ted Bosen, Stephen Breeland, Bashaud Bridget, Jr., Courtney Brown, Everette NW Cave, Braxston Chester, Chris RC Clark, Ryan Compton, Tom SU Compton, Tom SU Compton, Will Cousins, Kirk DN Crawford, Richard Davis, Akeem PS Dixon, Chase NW Ducre, Greg NW Fangupo, Hebron Nordard, Richard Garkens, Clifton SU Garkens, Clifton Golston, Kedric SU Garyon, Pierre WF Geathers, Clifton Golston, Kedric SU Grant, Ryan SU Grant, Ryan SU Hall, DeAngelo LC Hamm, Je'Ron Hankerson, Leonard Hall, DeAngelo Hatcher, Jason RD Hayward, Adam SU Helu, Jr., Roy SU Hopkins, Derrick NW Hopkins, Derrick NW Henacho, Duke SU Jackson, DeSean Jeffcoat, Jackson PS Jenkins, Jarvis SU Jericas, Jarvis SU Jericas, Jarvis SU Jericas, Jarvis SU Jericast, Jackson PS Jenkins, Jarvis	DE	RCB	RCB	RCB	RCB	RCB	RCB	RCB	RCB	RCB	@BI	@IND	SIL	@1 11 G	1111	DAL	10-10-0-0
Biggers, E.J. SU Bolser, Ted PS Bowen, Stephen PU Breeland, Bashaud CB Bridget, Jr., Courtney IR Brown, Everette NW Cave, Braxston PS Chester, Chris RC Clark, Ryan FS Cofield, Jr., Barry NT Compton, Tom SU Compton, Will SU Cousins, Kirk DN Crawford, Richard PS Dixon, Chase NW Fangupo, Hebron NW Forbath, Kai SU Garçon, Pierre WF Geathers, Clifton SU Grant, Ryan SU Griffin III, Robert QI Hall, DeAngelo LC Hamm, JeRon NW Hankerson, Leonard PU Hatcher, Jason RD Hayward, Adam SU Helu, Jr., Roy SU Hopkins, Derrick NW Ibenacho, Duke SU Jackson, DeSean WF Jackson, Tanard SU Jeffcoat, Jackson PS Jeffcoat, Jackson PS Jenkins, Jarvis SU Jefficat, Jackson PS Jenkins, Jarvis SU Jeffcoat, Jackson PS Jenkins, Jarvis SU Jeffcoat, Jackson PS Jenkins, Jarvis SU Jeffcoat, Jackson PS Jenkins, Jarvis	WT	NT	NT	SUB	NT	NT	SUB	NT	NT	NT							10-8-0-0
Bolser, Ted PS Bowen, Stephen PU Breeland, Bashaud CB Bridget, Jr., Courtney IR Brown, Everette NW Cave, Braxston PS Chester, Chris RC Clark, Ryan FS Coffield, Jr., Barry NI Compton, Tom SU Compton, Will SU Cousins, Kirk DN Crawford, Richard PS Dixon, Chase NW Dixon, Chase NW Forbath, Kai SU Garçon, Pierre WF Geathers, Clifton SU Golston, Kedric SU Griffin III, Robert QI Hall, DeAngelo LC Hamm, Je'Ron NW Hankerson, Leonard PU Hatcher, Jason RD Hayward, Adam SU Helu, Jr., Roy SU Hopkins, Derrick NW Ilenacho, Duke SU Jackson, DeSean WF Jackson, Tanard SU Jeffcoat, Jackson PS Jeffcoat, Jackson PS Jenkins, Jarvis SU		NWT	NWT	NWT	NWT	PS	PS	PS	PS	PS							0-0-0-0
Bowen, Stephen PU Breeland, Bashaud CB Bridget, Jr., Courtney IR Brown, Everette NW Cave, Braxston PS Chester, Chris RC Clark, Ryan FS Coffield, Jr., Barry NI Compton, Torm SU Compton, Will SU Cousins, Kirk DN Crawford, Richard PS Davis, Akeem PS Dixon, Chase NW Ducre, Greg NW Fangupo, Hebron NW Forbath, Kai SU Garçon, Pierre WF Geathers, Clifton SU Griffin III, Robert QI Hall, DeAngelo LC Hamm, Je'Ron NW Hankerson, Leonard PU Hatcher, Jason RD Helu, Jr., Roy SU Hopkins, Derrick NW Ihenacho, Duke SU Jackson, DeSean WF Jackson, Tanard SU Jafcson, Tanard SU Jafcson, Tanard SU Jeffcoat, Jackson PS Jenkins, Jarvis SU	UB	SUB	SUB	CB3	SUB	SUB	CB3	SUB	SUB	SUB							10-2-0-0
Breeland, Bashaud Bridget, Jr., Courtney Brown, Everette NW Cave, Braxston PS Chester, Chris RR Clark, Ryan FS Cofield, Jr., Barry Compton, Tom SU Compton, Tom SU Compton, Will SU Cousins, Kirk DN Crawford, Richard PS Davis, Akeem PS Dixon, Chase NW Ducre, Greg NW Fangupo, Hebron Forbath, Kai SU Garçon, Pierre WF Geathers, Clifton SU Grant, Ryan SU Hall, DeAngelo LC Hamm, Je'Ron Hakerson, Leonard Huyward, Adam SU Helu, Jr., Roy SU Helu, Jr., Roy SU Helu, Jr., Roy SU Helacho, Duke SU Jackson, DeSean Jeffcoat, Jackson PS Jeffcoat, Jackson	PS	PS	PS	PS	PS	NWT	NWT	NWT	NWT	NWT							0-0-0-0
Bridget, Jr., Courtney Brown, Everette NW Cave, Braxston PS Chester, Chris Clark, Ryan Fr Coffield, Jr., Barry NI Compton, Tom SU Compton, Will SU Cousins, Kirk DN Crawford, Richard PS Davis, Akeem PS Dixon, Chase NW Fangupo, Hebron NW Fangupo, Hebron SU Garçon, Pierre WF Geathers, Clifton Golston, Kedric SU Grant, Ryan SU Hall, DeAngelo LC Hamm, Je'Ron Hakerson, Leonard Helu, Jr., Roy Helu, Jr., Roy SU Hopkins, Derrick NW Henscho, Duke SU Hackson, DeSean WF Henscho, Jackson Jeffcoat, Jackson PS Jenkins, Jarvis SU		PUP	PUP	PUP	PUP	PUP	SUB	SUB	SUB	INA							3-0-0-1
Brown, Everette NW Cave, Braxston PS Chester, Chris RC Clark, Ryan F8 Cofield, Jr., Barry N7 Compton, Tom SU Compton, Will SU Cousins, Kirk DN Crawford, Richard PS Davis, Akeem PS Dixon, Chase NW Ducre, Greg NW Fangupo, Hebron NW Forbath, Kai SU Garçon, Pierre WF Geathers, Clifton SU Grant, Ryan SU Griffin III, Robert QI Hall, DeAngelo LC Hamm, Je'Ron NW Hankerson, Leonard PU Hatcher, Jason RD Hayward, Adam SU Helu, Jr., Roy SU Hopkins, Derrick NW Ineacho, Duke SU Jackson, DeSean WF Jackson, Tanard SU Jeffcoat, Jackson PS Jenkins, Jarvis SU Jeffcoat, Jackson PS Jenkins, Jarvis	_	CB3 IR	SUB IR	IR	IR	IR	IR	IR	IR	IR							10-9-0-0 0-0-0-0
Cave, Braxston PS Chester, Chris RC Clark, Ryan PS Cofield, Jr., Barry NT Compton, Tom SU Compton, Will SU Cousins, Kirk DN Crawford, Richard PS Davis, Akeem PS Dixon, Chase NW Ducre, Greg NW Fangupo, Hebron NW Forbath, Kai SU Garçon, Pierre WF Geathers, Clifton SU Grant, Ryan SU Griffin III, Robert QI Hall, DeAngelo LC Hamm, Je'Ron NW Hankerson, Leonard PU Hatcher, Jason RD Helu, Jr., Roy SU Hopkins, Derrick NW Ihenacho, Duke SU Jackson, DeSean WF Jackson, Tanard SU Jeffcoat, Jackson PS Jeffical, Jackson PS Jenkins, Jarvis SU Jeffcoat, Jackson PS Jenkins, Jarvis SU		NWT	NWT	NWT	NWT	NWT	NWT	SUB	SUB	SUB							3-0-0-0
Chester, Chris Clark, Ryan Clark, Ryan FS Cofield, Jr., Barry NI Compton, Torm SU Compton, Will SU Cousins, Kirk DN Crawford, Richard PS Davis, Akeem PS Dixon, Chase NW Ducre, Greg NW Feragupo, Hebron Fangupo, Hebron SU Garçon, Pierre WF Geathers, Clifton SU Golston, Kedric Grant, Ryan SU Griffin III, Robert Hall, DeAngelo Hankerson, Leonard PU Hatcher, Jason RU Helu, Jr., Roy SU Hopkins, Derrick NW Ihenacho, Duke SU Jackson, DeSean WF Jackson, Tanard Jeffcoat, Jackson PS Jeffcoat, Jacks	PS	PS	PS	NWT	NWT	NWT	NWT	NWT	NWT	NWT							0-0-0-0
Cofield, Jr., Barry NT Compton, Tom SU Compton, Will SU Cousins, Kirk DN Crawford, Richard PS Davis, Akeem PS Dixon, Chase NW Ducre, Greg NW Fangupo, Hebron NW Fangupo, Hebron SU Garçon, Pierre WF Geathers, Clifton SU Golston, Kedric SU Grant, Ryan SU Hall, DeAngelo LC Hall, DeAngelo LC Hamm, Je'Ron NW Hankerson, Leonard PU Hatcher, Jason RD Hatcher, Jason RD Hayward, Adam SU Helu, Jr., Roy SU Hopkins, Derrick NW Iheacho, Duke SU Jackson, PeSean WF Jackson, Tanard SUS Jackson, Tanard SU Jeffcoat, Jackson PS Jenkins, Jarvis SU	RG	RG	RG	RG	RG	RG	RG	RG	RG	RG							10-10-0-0
Compton, Tom SU Compton, Will SU Cousins, Kirk DN Crawford, Richard PS Davis, Akeem PS Dixon, Chase NW Ducre, Greg NW Fangupo, Hebron NW Forbath, Kai SU Garçon, Pierre WF Geathers, Clifton SU Grant, Ryan SU Griffin III, Robert QI Hall, DeAngelo LC Hamm, Je'Ron NW Hankerson, Leonard PU Hatcher, Jason RD Hayward, Adam SU Helu, Jr., Roy SU Hopkins, Derrick NW Ihenacho, Duke SU Jackson, DeSean WF Jackson, Tanard SU Jeffcoat, Jackson PS Jenkins, Jarvis SU	FS	FS	FS	FS	FS	SUB	FS	FS	FS	FS							10-9-0-0
Compton, Will SU Cousins, Kirk DN Crawford, Richard PS Davis, Akeem PS Dixon, Chase NW Ducre, Greg NW Fangupo, Hebron NW Forbath, Kai SU Garçon, Pierre WF Geathers, Clifton SU Grant, Ryan SU Griffin III, Robert QI Hall, DeAngelo LC Hamm, Je'Ron NW Hankerson, Leonard PU Hatcher, Jason RD Hayward, Adam SU Helu, Jr., Roy SU Hopkins, Derrick NW Ihenacho, Duke SU Jackson, DeSean WF Jackson, Tanard SU Jeffcoat, Jackson PS Jeffcoat, Jackson PS Jenkins, Jarvis SU Jeffcoat, Jackson PS Jenkins, Jarvis		IR	IR	IR	IR	IR	IR	IR	IR	SUB							2-1-0-0
Cousins, Kirk DN Crawford, Richard PS Davis, Akeem PS Dixon, Chase NW Ducre, Greg NW Fangupo, Hebron NW Forbath, Kai SU Garçon, Pierre WF Geathers, Clifton SU Golston, Kedric SU Griffin III, Robert QI Hall, DeAngelo LC Hamm, Je'Ron NW Hankerson, Leonard PU Hatcher, Jason RD Hatyard, Adam SU Helu, Jr., Roy SU Hopkins, Derrick NW Ihenacho, Duke SU Jackson, DeSean WF Jackson, Tanard SU Jeffcoat, Jackson PS Jeffcoat, Jackson PS Jenkins, Jarvis SU Jeffcoat, Jackson PS Jenkins, Jarvis		SUB	SUB	SUB	SUB	SUB	SUB	RT	RT	RT							10-3-0-0
Crawford, Richard PS Davis, Akeem PS Davis, Akeem PS Dixon, Chase NW Ducre, Greg NW Fangupo, Hebron NW Forbath, Kai SU Garçon, Pierre WF Geathers, Clifton SU Golston, Kedric SU Golston, Kedric SU Griffin III, Robert QI Hall, DeAngelo LC Hamm, JeRon NW Hankerson, Leonard PU Hatcher, Jason RD Hayward, Adam SU Helu, Jr., Roy SU Hopkins, Derrick NW Ihenacho, Duke SU Jackson, DeSean WF Jackson, Tanard SU Jackson, Tanard SU Jeffcoat, Jackson PS Jeffcoat, Jackson PS Jenkins, Jarvis SU Jenkins, Jarvis SU	_	SUB	SUB	SUB	SUB	JLB	JLB	SUB	SUB	SUB							10-2-0-0
Davis, Akeem PS Dixon, Chase NW Ducre, Greg NW Fangupo, Hebron NW Fangupo, Hebron NW Forbath, Kai SU Garçon, Pierre WF Geathers, Clifton SU Golston, Kedric SU Grant, Ryan SU Hall, DeAngelo LC Hamm, Je'Ron NW Hankerson, Leonard PU Hatcher, Jason RD Hatcher, Jason RD Helu, Jr., Roy SU Hopkins, Derrick NW Ihenacho, Duke SU Jackson, DeSean WF Jackson, Tanard SU Jeffcoat, Jackson PS Jeffcoat, Jackson PS Jenkins, Jarvis SU		NWT	QB NWT	QB NWT	QB INA	QB NWT	QB NWT	NWT	INA NWT	INA NWT							6-5-2-2 0-0-0-1
Dixon, Chase NW Ducre, Greg NW Fangupo, Hebron NW Forbath, Kai SU Garçon, Pierre WF Geathers, Clifton SU Garton, Kedric SU Grant, Ryan SU Griffin III, Robert QI Hall, DeAngelo LC Hamm, Je'Ron NW Hankerson, Leonard PU Hatcher, Jason RD Hayward, Adam SU Helu, Jr., Roy SU Hopkins, Derrick NW Ihenacho, Duke SU Jackson, DeSean WF Jackson, Tanard SU Jeffcoat, Jackson PS Jenkins, Jarvis SU Jenkins, Jarvis		SUB	SUB	SUB	SUB	PS	PS	SUB	SUB	SUB							7-0-0-0
Fangupo, Hebron NW Forbath, Kai SU Garçon, Pierre WF Geathers, Clifton SU Golston, Kedric SU Grant, Ryan SU Griffin III, Robert QI Hall, DeAngelo LC Hamm, Je'Ron NW Hankerson, Leonard PU Hatcher, Jason RD Hayward, Adam SU Helu, Jr., Roy SU Hopkins, Derrick NW Ihenacho, Duke SU Jackson, DeSean WF Jackson, Tanard SU Jeffcoat, Jackson PS Jenkins, Jarvis SU Jenkins, Jarvis SU Jenkins, Jarvis		NWT	NWT	NWT	NWT	NWT	NWT	NWT	NWT	PS							0-0-0-0
Forbath, Kai SU Garçon, Pierre WF Geathers, Clifton SU Golston, Kedric SU Golston, Kedric SU Grant, Ryan SU Griffin III, Robert QI Hall, DeAngelo LC Hamm, JeRon NW Hankerson, Leonard PU Hatcher, Jason RD Hayward, Adam SU Helu, Jr., Roy SU Hopkins, Derrick NW Ihenacho, Duke SU Jackson, DeSean WF Jackson, Tanard SU Jeffcoat, Jackson PS Jeffcoat, Jackson PS Jenkins, Jarvis SU	WT	NWT	NWT	NWT	NWT	SUB	SUB	INA	INA	INA							2-0-0-3
Garçon, Pierre WF Geathers, Clifton SU Golston, Kedric SU Grant, Ryan SU Grant, Ryan SU Griffin III, Robert QI Hall, DeAngelo LC Hamm, Je'Ron NW Hankerson, Leonard PU Hatcher, Jason RD Hayward, Adam SU Helu, Jr., Roy SU Hopkins, Derrick NW Ihenacho, Duke SU Jackson, DeSean WF Jackson, Tanard SUS Jeffcoat, Jackson PS Jeffcoat, Jackson PS Jeffcoat, Jackson PS Jenkins, Jarvis SU	WT	NWT	NWT	PS	NWT	NWT	NWT	NWT	NWT	NWT							0-0-0-0
Geathers, Clifton SU Golston, Kedric SU Golston, Kedric SU Grant, Ryan SU Griffin III, Robert QI Hall, DeAngelo LC Hamm, Je'Ron NW Hankerson, Leonard PU Hatcher, Jason RD Hayward, Adam SU Helu, Jr., Roy SU Hopkins, Derrick NW Ihenacho, Duke SU Jackson, DeSean WF Jackson, Tanard SU Jeffcoat, Jackson PS Jenkins, Jarvis SU		SUB	SUB	SUB	SUB	SUB	SUB	SUB	SUB	SUB							10-0-0-0
Golston, Kedric SU Grant, Ryan SU Griffin III, Robert QI Hall, DeAngelo LC Hamm, Je'Ron NW Hankerson, Leonard PU Hatcher, Jason RD Hayward, Adam SU Helu, Jr., Roy SU Hopkins, Derrick NW Ihenacho, Duke SU Jackson, DeSean WF Jackson, Tanard SU Jeffcoat, Jackson PS Jenkins, Jarvis SU		WR1	WR1	SUB	WR1	WR1	WR1	SUB	WR1	WR1							10-8-0-0
Grant, Ryan SU Griffin III, Robert QI Hall, DeAngelo LC Hamm, Je'Ron NW Hankerson, Leonard PU Hatcher, Jason RD Hayward, Adam SU Helu, Jr., Roy SU Hopkins, Derrick NW Ihenacho, Duke SU Jackson, DeSean WF Jackson, Tanard SU Jeffcoat, Jackson PS Jenkins, Jarvis SU		SUB	SUB	SUB	SUB	SUB	INA	INA	NWT	NWT							6-0-0-2
Griffin III, Robert QI Hall, DeAngelo LC Hamm, JeRon NW Hankerson, Leonard PU Hatcher, Jason RD Hatyward, Adam SU Helu, Jr., Roy SU Hopkins, Derrick NW Ihenacho, Duke SU Jackson, DeSean WF Jackson, Tanard SU Jeffcoat, Jackson PS Jenkins, Jarvis SU		INA SUB	INA SUB	INA SUB	SUB SUB	SUB	SUB	SUB	SUB	SUB							7-0-0-3
Hall, DeAngelo LC Hamm, JeRon NW Hankerson, Leonard PU Hatcher, Jason RD Hayward, Adam SU Helu, Jr., Roy SU Hopkins, Derrick NW Ihenacho, Duke SU Jackson, DeSean WF Jackson, Tanard SUS Jeffcoat, Jackson PS Jeffcoat, Jackson PS Jenkins, Jarvis SU		QB	INA	INA	INA	INA	INA	WR1 INA	QB	QB							10-1-0-0 4-4-0-6
Hamm, JeRon NW Hankerson, Leonard PU Hatcher, Jason RD Hayward, Adam SU Helu, Jr., Roy SU Hopkins, Derrick NW Ihenacho, Duke SU Jackson, DeSean WE Jackson, Tanard SU Jeffcoat, Jackson PS Jenkins, Jarvis SU	CB	LCB	LCB	INA IR	IR	IR	IR	INA	IR	IR							3-3-0-0
Hankerson, Leonard PU Hatcher, Jason RD Hayward, Adam SU Helu, Jr., Roy SU Hopkins, Derrick NW Ihenacho, Duke SU Jackson, DeSean WF Jackson, Tanard SU Jeffcoat, Jackson PS Jenkins, Jarvis SU		PS	PS	PS	PS	PS	PS	PS	PS	PS							0-0-0-0
Hayward, Adam SU Helu, Jr., Roy SU Hopkins, Derrick NW Ihenacho, Duke SU Jackson, DeSean WF Jackson, Tanard SU Jeffcoat, Jackson PS Jenkins, Jarvis SU		PUP	PUP	PUP	PUP	PUP	PUP	PUP	PUP	SUB							1-0-0-0
Helu, Jr., Roy SU Hopkins, Derrick NW Ihenacho, Duke SU Jackson, DeSean WF Jackson, Tanard SUS Jeffcoat, Jackson P Jenkins, Jarvis SU	RDE	RDE	RDE	RDE	RDE	RDE	RDE	RDE	RDE	RDE							10-10-0-0
Hopkins, Derrick NW Ihenacho, Duke SU Jackson, DeSean WF Jackson, Tanard SUS Jeffcoat, Jackson PS Jenkins, Jarvis SU		SUB	SUB	SUB	SUB	SUB	SUB	SUB	SUB	SUB							10-0-0-0
Ihenacho, Duke SU Jackson, DeSean WF Jackson, Tanard SUS Jeffcoat, Jackson PS Jenkins, Jarvis SU		SUB	SUB	SUB	SUB	SUB	SUB	SUB	SUB	SUB							10-0-0-0
Jackson, DeSean WF Jackson, Tanard SUS Jeffcoat, Jackson PS Jenkins, Jarvis SU	_	PS	NWT	NWT	NWT	NWT	NWT	NWT	NWT	NWT							0-0-0-0
Jackson, Tanard SUS Jeffcoat, Jackson PS Jenkins, Jarvis SU		SUB	SUB	IR	IR	IR	IR	IR	IR	IR							3-0-0-0
Jeffcoat, Jackson PS Jenkins, Jarvis SU	_	WR2 SUSP	WR2 SUSP	SUSP	WR2 SUSP	WR2 SUSP	WR2 SUSP	SUSP	WR2 SUSP	WR2 SUSP							10-8-0-0 0-0-0-0
Jenkins, Jarvis SU		PS	PS	PS	PS	INA	SUB	INA	INA	PS							1-0-0-3
	_	LDE	LDE	LDE	LDE	LDE	LDE	LDE	LDE	LDE							10-9-0-0
Jones, Terren NW	WT	NWT	NWT	NWT	PS	PS	PS	PS	PS	NWT							0-0-0-0
Jordan, Akeem IN.	NA	INA	INA	INA	SUB	SUB	IR	IR	IR	PS							2-0-0-4
Kearse, Frank IN.	NA	SUB	SUB	SUB	SUB	SUB	SUB	SUB	SUB	SUB							9-0-0-1
	OLB	LOLB	LOLB	LOLB	LOLB	LOLB	LOLB	LOLB	LOLB	LOLB							10-10-0-0
	LG	LG	LG	INA	LG	LG	LG	LG	LG	LG							9-9-0-1
LeRibeus, Josh SU Lichtensteiger, Kory C	С	SUB C	SUB C	LG C	DNP C	DNP C	DNP C	DNP C	DNP C	SUB C							5-1-5-0 10-10-0-0
	NA	INA	SUB	SUB	INA	INA	INA	INA	INA	INA							2-0-0-8
McCoy, Colt INA		INA	DNP	DNP	DNP	DNP	SUB	OB	DNP	DNP							2-1-6-2
McNutt, Marvin NW	_	PS	PS	PS	PS	PS	NWT	NWT	NWT	NWT							0-0-0-0
Meriweather, Brandon SUS	USP	SUSP	SS	SS	SS	SS	SS	SS	SS	SS							8-8-0-0
Miller, Gabe SU		SUB	SUB	SUB	PS	PS	PS	PS	PS	PS							4-0-0-0
	PS	PS	PS	SUB	SUB	SUB	SUB	SUB	SUB	PS							6-0-0-0
	RB	RB	RB	RB	RB	RB	RB	RB	RB	RB							10-10-0-0 6-0-0-4
	NA NA	SUB INA	INA INA	SUB INA	SUB INA	INA SUB	INA SUB	SUB	SUB	SUB INA							4-0-0-6
	UB	SUB	SUB	SUB	SUB	SUB	SUB	ROLB	ROLB	ROLB							10-3-0-0
_ 1 - 2 -	IR	IR	IR	IR	IR	IR	IR	IR	IR	IR							0-0-0-0
	_	ROLB	ROLB	ROLB	ROLB	ROLB	ROLB	IR	IR	IR							7-7-0-0
Paul, Niles SU	UB	SUB	SUB	TE1	TE1	TE1	SUB	TE2	SUB	TE2							10-5-0-0
	TE1	TE1	TE1	TE2	TE2	SUB	TE1	TE1	TE1	SUB							10-8-0-0
Polumbus, Tyler R7		RT	RT	RT	RT	RT	RT	INA	INA	INA							7-7-0-3
	NA	INA	INA	SUB	INA	INA	INA	DNP	DNP	SUB							2-0-2-6
Rambo, Bacarri SU Redd, Jr., Silas SU	UB	SUB	NWT SUB	NWT SUB	NWT SUB	NWT SUB	NWT SUB	NWT SUB	NWT INA	NWT SUB							2-0-0-0 9-0-0-1
	UB	INA	INA	INA	INA	SUB	SUB	SUB	SUB	TE1							6-1-0-4
	IR	IR	IR	IR	IR	IR	IR	IR	IR	IR							0-0-0-0
•	LB	JLB	JLB	JLB	JLB	INA	INA	JLB	JLB	JLB							8-8-0-2
	UB	SUB	SUB	WR1	SUB	WR3	SUB	SUB	SUB	SUB							10-2-0-0
Robinson, Aldrick SU	UB	SUB	SUB	SUB	SUB	INA	INA	INA	INA	INA							5-0-0-5
	ILB	MLB	MLB	MLB	MLB	MLB	MLB	MLB	MLB	MLB							10-10-0-0
Robinson, Trenton SU	_	SUB	SUB	SUB	INA	FS	SUB	SUB	SUB	SUB							9-1-0-1
Ross, Rashad NW	_	NWT	NWT	NWT	NWT	NWT	PS	PS	PS	PS							0-0-0-0
Sanford, Jamarca NW	_	NWT	NWT	NWT	SUB	SUB	SUB	NWT	NWT	NWT							3-0-0-0 0-0-0-0
Sharpton, Darryl IR Stevens, Tevita NW	IR WT	IR NWT	IR NWT	IR PS	NWT PS	NWT PS	NWT PS	NWT PS	NWT PS	NWT PS							0-0-0-0
Sundberg, Nick SU		SUB	SUB	SUB	SUB	SUB	SUB	SUB	SUB	SUB							10-0-0-0
		PS	PS	PS	PS	PS	PS	PS	SUB	SUB							2-0-0-0
	PS		PS	INA	PS	PS	PS	PS	PS	PS							0-0-0-1
		PS															
	PS	PS PS	PS	PS	PS	PS	PS	PS	PS	PS							0-0-0-0
	PS PS	PS SUB	PS SUB	SUB	SUB	SUB	SUB	SUB	SUB	SUB							10-0-0-0
	PS PS PS UB PS	PS SUB NWT	PS SUB NWT	SUB NWT	SUB NWT	SUB NWT	SUB NWT	SUB SUB	SUB NWT	SUB NWT							10-0-0-0 0-0-0-0
Young, Darrel FI Key: POS - starter SUB - played Di	PS PS PS UB PS LT	PS SUB	PS SUB	SUB	SUB	SUB	SUB	SUB	SUB	SUB							10-0-0-0

Key: POS - starter | SUB - played | DNP - did not play | INA - inactive | 3Q - third quarterback | IR - reserve/injured | PS - practice squad | NWT - not with team | SUSP - suspended | PUP - reserve/physically unable to perform | RLS reserve/left squad

					STAR	STARTING LINEUPS OFFENSE					
	WR	LT	PT	C	RG	RT	TE	WR	ÓB	RB	FB/OTHER
OH@ L/6	P. Garçon	T. Williams	S. Lauvao	K. Lichtensteiger	C. Chester	T. Polumbus	L. Paulsen	D. Jackson	R. Griffin	A. Morris	D. Young
9/14 JAX	P. Garçon	T. Williams	S. Lauvao	K. Lichtensteiger	C. Chester	T. Polumbus	L. Paulsen	D. Jackson	R. Griffin	A. Morris	D. Young
9/21 @PHI	P. Garçon	T. Williams	S. Lauvao	K. Lichtensteiger	C. Chester	T. Polumbus	L. Paulsen	D. Jackson	K. Cousins	A. Morris	D. Young
9/25 NYG	A. Roberts	T. Williams	J. LeRibeus	K. Lichtensteiger	C. Chester	T. Polumbus	N. Paul	L. Paulsen (TE2)	K. Cousins	A. Morris	D. Young
10/6 SEA	P. Garçon	T. Williams	S. Lauvao	K. Lichtensteiger	C. Chester	T. Polumbus	N. Paul	D. Jackson	K. Cousins	A. Morris	L. Paulsen (TE2)
10/12 @ARI	P. Garçon	T. Williams	S. Lauvao	K. Lichtensteiger	C. Chester	T. Polumbus	N. Paul	D. Jackson	K. Cousins	A. Morris	A. Roberts (WR3)
10/19 TEN	P. Garçon	T. Williams	S. Lauvao	K. Lichtensteiger	C. Chester	T. Polumbus	L. Paulsen	D. Jackson	K. Cousins	A. Morris	D. Young
10/27 @DAL	R. Grant	T. Williams	S. Lauvao	K. Lichtensteiger	C. Chester	T. Compton	L. Paulsen	N. Paul (TE2)	C. McCoy	A. Morris	D. Young
11/2 @MIN	P. Garçon	T. Williams	S. Lauvao	K. Lichtensteiger	C. Chester	T. Compton	L. Paulsen	D. Jackson	R. Griffin	A. Morris	D. Young
11/16 TB	P. Garçon	T. Williams	S. Lauvao	K. Lichtensteiger	C. Chester	T. Compton	J. Reed	D. Jackson	R. Griffin	A. Morris	N. Paul (TE2)
11/23 @SF											
11/30 @IND											
12/7 STL											
12/14 @NYG											
12/20 PHI											
12/28 DAL											

j																	
	FS	R. Clark	R. Clark	R. Clark	R. Clark	R. Clark	T. Robinson	R. Clark	R. Clark	R. Clark	R. Clark						
	SS	B. Breeland (CB3)	B. Breeland (CB3)	B. Meriweather	B. Meriweather	B. Meriweather	B. Meriweather	B. Meriweather	B. Meriweather	B. Meriweather	B. Meriweather						
	RCB	D. Amerson	D. Amerson	D. Amerson	D. Amerson	D. Amerson	D. Amerson	D. Amerson	D. Amerson	D. Amerson	D. Amerson						
	TCB	D. Hall	D. Hall	D. Hall	B. Breeland	B. Breeland	B. Breeland	B. Breeland	B. Breeland	B. Breeland	B. Breeland						
	ROLB	B. Orakpo	B. Orakpo	B. Orakpo	B. Orakpo	B. Orakpo	B. Orakpo	B. Orakpo	T. Murphy	T. Murphy	T. Murphy						
DEFENSE	JLB	P. Riley	P. Riley	P. Riley	P. Riley	P. Riley	W. Compton	W. Compton	P. Riley	P. Riley	P. Riley						
]	MLB	K. Robinson	K. Robinson	K. Robinson	K. Robinson	K. Robinson	K. Robinson	K. Robinson	K. Robinson	K. Robinson	K. Robinson						
	LOLB	R. Kerrigan	R. Kerrigan	R. Kerrigan	R. Kerrigan	R. Kerrigan	R. Kerrigan	R. Kerrigan	R. Kerrigan	R. Kerrigan	R. Kerrigan						
	RDE	J. Hatcher	J. Hatcher	J. Hatcher	J. Hatcher	J. Hatcher	J. Hatcher	J. Hatcher	J. Hatcher	J. Hatcher	J. Hatcher						
	IN	B. Cofield	C. Baker	C. Baker	E. Biggers (CB3)	C. Baker	C. Baker	E. Biggers (CB3)	C. Baker	C. Baker	C. Baker						
	LDE	C. Baker	J. Jenkins	J. Jenkins	J. Jenkins	J. Jenkins	J. Jenkins	J. Jenkins	J. Jenkins	J. Jenkins	J. Jenkins						
		OH@ L/6	9/14 JAX	9/21 @PHI	9/25 NYG	10/6 SEA	10/12 @ARI	10/19 TEN	10/27 @DAL	11/2 @MIN	11/16 TB	11/23 @SF	11/30 @IND	12/7 STL	12/14 @NYG	12/20 PHI	12/28 DAL

2	
	SNIZISUZ
2	FDCE
5	PF

		Poss.	30:54	39:01	34:48	22:43	25:04	25:41	29:04	38:12	29:34	34:11							30:34
		FG	0	2	2	0	_	2	4	2	2	0							15
		2-pt.	0	0	0	0	0	0	0	0	0	0							0
	Č,	PAT 2	0	2	4	2	2	2	_	2	2	_							21
	SCORING	Ret. F	0	0	0	0	0	0	0	0	0	0							0
		Pass I	0	2	ж	_	2	2	1	0	1	1							13
		Rush	1	3	_	_	0	0	0	2	2	0							10
		TD R	1	5	4	2	2	2	_	2	3	-							23
ŀ	M		G	<u> </u>	<u> </u>	G G	6	<u> </u>		<u> </u>	6	<u> </u>							H
	FUM	No. (L)	3(2)	0)0	1(0)	2(2)	1 (0)	1(1)	1(1)	1 (0)	1 (0)	4(1)							15 (7)
	PEN.	No. (Yds.)	7 (71)	11 (98)	10 (131)	11 (88)	3 (30)	6 (62)	7 (50)	6 (45)	6 (55)	6 (67)							(269) 92
		TD	0	0	0	0	0	0	0	0	0	0							0
	LURNS	Avg.	28.0	0.0	15.3	16.5	5.0	23.0	23.0	0	32.0	23.4							21.7
	KO RETURNS	Yds.	99	0	46	33	S	23	46	0	2	1117							390
		No.	2	0	33	2	-	1	2	0	2	5							18
Ī	•	TD	0	0	0	0	0	0	0	0	0	0							0
	PUNT RETURNS	Avg.	18.0	8.4	0.9	0.0	0.0	0.0	1.0	19.5	0.3	3.5							8.5
	UNT RE	Y ds.	36	59	9	0	0	12	-	39	-	7							161
	PI	No.	2	7	-	0	0	1	-	2	3	2							19
İ	PUNTS	NoAvg.	6-41.0	4-49.8	3-56.7	4-58.3	8-49.9	5-47.4	3-41.3	5-46.2	3-45.3	4-44.3							45-47.8
REDSKINS	PI	TD NC	9 0	0 4	0 3	0 4	0 8	0 5	0 3	0 5	0 3	0 4							0 45
RED	KINS	Long	0	14 (0	0	0	0	0	0	0	0							14 (
	INT BY REDSKINS		0	14 1	0	0	0	0	0	0	0	0							14 1
	INTB	No. Yds.	0	_	0	_	0	0	_	0	0	0							3 1
ŀ		0		··		··													
		Sk. (Yds.	3 (26)	3 (30)	0 (0)	2 (14)	1 (8)	2 (19)	3 (16)	3 (13)	5 (26)	6 (40)							28 (192)
		. Int.	0	0	-	4	0	8	-	-	-	2							13
		Comp.	56	24	30	19	21	24	21	25	18	23							234
	NSE	Att.	37	36	84	33	36	38	28	30	28	32							346
	TOTAL OFFENSE	Pass	241	258	427	243	275	335	251	286	225	167							2708
	TOTAI	Avg.	2.7	4.5	3.0	5.1	1.9	4.2	3.8	4.0	4.2	5.0							4.2
		Att.	23	42	78	17	17	17	26	31	29	31							261
		Rush	131	191	25	98	32	72	100	123	122	155							1096
		Plays	63	81	9/	52	54	57	57	\$	62	69							635
		Yds.	372	449	511	329	307	407	351	409	347	322							3804
Ī		Pen.	2	4	ю	2	-	5	2	0	S	ж							27
	OWNS	Pass	11	16	18	Ξ	12	15	6	14	10	∞							124
	FIRST DOWNS	Rush	7	12	9	4	-	1	5	5	9	6							99
		Tot.	20	32	27	17	14	21	16	19	21	20							202
			OH@ L/6	9/14 JAX	9/21 @PHI	9/25 NYG	10/6 SEA	10/12 @ARI	10/19 TEN	10/27 @DAL	11/2 @MIN	11/16 TB	11/23 @SF	11/30 @IND	12/7 STL	12/14 @NYG	12/20 PHI	12/28 DAL	TOTALS

		SS.	90	59	12	17	26	19	99	27	26	49							90
		J Poss.	29:06	20:59	25:12	37:17	34:56	34:19	30:56	28:27	30:26	25:49							90.60
		it. FG	1	_		_	2		_	_	0	2							15
	9	AT 2-pt.	2 0	0	4 0	0 9	3 0	3 0	2 0	2 0	3	3 0							1 00
	SCORING	et. PAT	7	0	7	0	0	-	0	0	0	-							7
	S	Pass Ret.	1	_	3	4	2 (2	2 (2 (_	2							7 00
		Rush Pa	0	0	0	2		0	0	0		0							<i>ι</i> 9
		TD R	2 (_	4	9	3	3	2	2	4	3							08
	M	Н		- · ·															H
	FUM	.) No. (L)	2(1)	0 (0)	2(1)	0)0	2 (0)	2 (0)	1(1)	4(2)	0 (0)	2(1)							15 (6)
	PEN.	No. (Yds.)	6 (45)	6 (44)	9 (70)	7 (66)	13 (90)	14 (108)	11 (96)	3 (35)	(09) 6	11 (101)							(212)
		TD	0	0	-	0	0	0	0	0	0	0							1
	FURNS	Avg.	27.0	27.4	51.0	34.0	12.3	21.0	20.7	22.5	21.0	13.5							25.1
	KO RETURNS	Yds.	27	137	153	34	37	21	62	45	25	27							269
		No.	1	5	33	1	3	-	3	2	4	2							50
	S	TD	0	0	0	0	0	0	0	0	0	0							U
	ETURN	Avg.	7.0	4.5	13.5	5.5	10.8	12.3	0.0	0.6	8.0	0.0							83
	PUNT RETURNS	Yds.	28	6	27	11	54	37	0	18	8	0							102
	I	No.	4	2	2	2	5	3	1	2	1	1							2.6
TS	PUNTS	NoAvg.	6-51.0	8-47.9	4-37.3	5-45.0	6-43.3	7-38.6	5-39.2	4-51.5	6-40.5	4-41.3							55.43.7
OPPONENTS	SL	TD	0	0	0	0	0	-	0	0	0	-							3
Ю	PONEN	Long	0	0	9	39	0	30	13	0	-	19							30
	INT BY OPPONENTS	Yds.	0	0	9	81	0	64	13	0	1	19							184
	LNI	No.	0	0	1	4	0	ж	1	1	1	2							13
		Int. Sk. (Yds.)	0 (0)	10 (70)	0 (0)	1 (5)	3 (23)	1 (7)	1 (0)	5 (54)	2 (16)	2 (7)							25 (182)
			0	1	0	1	0	0	1	0	0	0							Ł
		Att. Comp.	14	14	27	28	18	28	17	21	26	15							806
	SE	Att.	22	28	41	39	24	4	56	34	42	23							222
	TOTAL OFFENSE	Pass	206	123	325	295	178	243	160	224	252	281							1367
	TOTAL	Avg.	3.4	2.5	2.2	4.1	6.3	3.2	3.5	8.9	3.7	2							4.0
		Att.	34	10	25	38	36	23	22	25	27	21							196
		Rush	511	25	54	154	225	74	9/	171	100	48							1042
		Plays	99	48	99	78	63	89	46	\$	71	46							609
		Yds.	321	148	379	449	403	317	236	395	352	329							3330
	,	Pen.	3	2	5	3	2	1	3	1	1	1							cc
	DOWNS	Pass	8	4	14	19	8	15	9	15	17	∞							114
	FIRST DOWNS	Rush	2	2	3	6	10	ж	5	4	9	ж							20
		Tot.	91	∞	22	31	20	19	14	20	24	12							186
			NOH@ L/6	9/14 JAX	9/21 @PHI	9/25 NYG	10/6 SEA	10/12 @ARI	10/19 TEN	10/27 @DAL	11/2 @MIN	11/16 TB	11/23 @SF	11/30 @IND	12/7 STL	12/14 @NYG	12/20 PHI	12/28 DAL	STATOT
			6	5	6	6	_	_	1	_	1	-	1	_	_	_	_	-	L

					PASSING	PASSING				
					8 Kirk Cousins					
	ATT	COM	XDS	PERC	YDS/ATT	TD	INT	\mathbf{r}	SK (YDS)	RATE
OH@ L/6					N piq	Did Not Play				
9/14 JAX	33	22	250	%2.99	7.6	2	0	31	2 (21)	109.4
9/21 @PHI	48	30	427	62.5%	8.9	3	1	81t	0 (0)	103.4
9/25 NYG	33	19	257	27.6%	7.8	1	4	36	2 (14)	53.0
10/6 SEA	36	21	283	58.3%	7.9	2	0	60t	1 (8)	102.0
10/12 @ARI	38	24	354	63.2%	9.3	2	3	64t	2 (19)	78.2
10/19 TEN	16	10	139	62.5%	8.7		1	50	1 (8)	64.3
10/27 @DAL					Did N	Did Not Play				
11/2 @MIN					Inac	Inactive				
11/16 TB					Inac	Inactive				
11/23 @SF										
11/30 @IND										
12/7 STL										
12/14 @NYG										
12/20 PHI										
12/28 DAL										
TOTALS	204	126	1710	61.8%	8.4	10	6	81t	8 (70)	86.4
				1	10 Robert Griffin III	I				
	ATT	COM	YDS	PERC	YDS/ATT	TD	INI	Γ C	SK (YDS)	RATE
10H@ L/6	37	29	267	78.4%	7.2	0	0	48	3 (26)	2.96
9/14 JAX	3	2	38	%2'99	12.7	0	0	19	1 (9)	109.7
9/21 @PHI					Inac	Inactive				
9/25 NYG					Inac	Inactive				
10/6 SEA					Inac	Inactive				
10/12 @ ARI					Inac	Inactive				
10/19 TEN					Inac	Inactive				
10/27 @DAL					Inac	Inactive				
11/2 @MIN	28	18	251	64.3%	0.6	1	1	56	5 (26)	0.06
11/16 TB	32	23	207	71.9%	6.5	1	2	30	6 (40)	73.3
11/23 @SF										
11/30 @IND										
12/7 STL										
12/14 @NYG										
12/20 PHI										
12/28 DAL										
TOTALS	100	72	763	72.0%	7.6	2	3	56	15 (101)	88.0

					PASSING					
					16 Colt McCoy					
	\mathbf{ATT}	COM	VDS	PERC	YDS/ATT	TD	INI	ΓG	SK (YDS)	RATE
OH@ L/6					Inactive	ive				
9/14 JAX					Inactive	ive				
9/21 @PHI					Did Not Play	t Play				
9/25 NYG					Did Not Play	t Play				
10/6 SEA					Did Not Play	t Play				
10/12 @ARI					Did Not Play	t Play				
10/19 TEN	12	11	128	91.7%	10.7	1	0	70	2 (8)	138.9
10/27 @DAL	30	25	299	83.3%	10.0	0	1	49	3 (13)	7.601
11/2 @MIN					Did Not Play	t Play				
11/16 TB					Did Not Play	t Play				
11/23 @SF										
11/30 @IND										
12/7 STL										
12/14 @NYG										
12/20 PHI										
12/28 DAL										
TOTALS	42	36	427	85.7%	10.2	1	1	70t	5 (21)	107.0

			20	14 WASH	INGTON	REDSKINS ST	FATISTIC	S			
					RU	SHING					
		1	8 Kirk Cousin	S				10	Robert Griffii	ı III	
	ATT	YDS	AVG.	LG	TD		ATT	YDS	AVG.	LG	TD
9/7 @HOU		_	Did Not Play		_	9/7 @HOU	3	2	0.7	1	0
9/14 JAX	1	-1	-1.0	-1	0	9/14 JAX	2	22	11.0	12	0
9/21 @PHI	3	5	1.7	3	0	9/21 @PHI			Inactive		
9/25 NYG	1	12	12.0	12	0	9/25 NYG			Inactive		
10/6 SEA	2	4	2.0	4	0	10/6 SEA			Inactive		
10/12 @ARI	-	-	-	-	-	10/12 @ARI			Inactive		
10/19 TEN	-	-	-	-	-	10/19 TEN			Inactive		
10/27 @DAL			Did Not Play			10/27 @DAL		_	Inactive		
11/2 @MIN			Inactive			11/2 @MIN	7	24	3.4	14	0
11/16 TB			Inactive			11/16 TB	6	41	6.8	10	0
11/23 @SF						11/23 @SF					
11/30 @IND						11/30 @IND					
12/7 STL						12/7 STL					
12/14 @NYG						12/14 @NYG					
12/20 PHI						12/20 PHI					
12/28 DAL						12/28 DAL					
TOTALS	7	20	2.9	12	0	TOTALS	18	89	4.9	14	0
		2	9 Roy Helu, J	r.				11	DeSean Jack	son	
	ATT	YDS	AVG.	LG	TD	7	ATT	YDS	AVG.	LG	TD
9/7 @HOU	4	46	11.5	16	0	9/7 @HOU	1	-9	-9.0	-9	0
9/14 JAX	8	25	3.1	9	0	9/14 JAX	-	-	-	-	-
9/21 @PHI	1	1	1.0	1	1	9/21 @PHI	-	-	-	-	-
9/25 NYG	2	8	4.0	6	0	9/25 NYG	-	-	-	-	-
10/6 SEA	2	-1	-0.5	4	0	10/6 SEA	-	-	-	-	-

	ATT	YDS	AVG.	LG	TD		ATT	YDS	AVG.	LG	TD
9/7 @HOU	4	46	11.5	16	0	9/7 @HOU	1	-9	-9.0	-9	0
9/14 JAX	8	25	3.1	9	0	9/14 JAX	-	-	-	-	-
9/21 @PHI	1	1	1.0	1	1	9/21 @PHI	-	-	-	-	-
9/25 NYG	2	8	4.0	6	0	9/25 NYG	-	-	-	-	-
10/6 SEA	2	-1	-0.5	4	0	10/6 SEA	-	-	-	-	-
10/12 @ARI	3	26	8.7	16	0	10/12 @ARI	1	5	5.0	5	0
10/19 TEN	5	29	5.8	15	0	10/19 TEN	-	-	-	-	-
10/27 @DAL	5	29	5.8	18	0	10/27 @DAL	-	-	-	-	-
11/2 @MIN	3	6	2.0	5	0	11/2 @MIN	-	-	-	-	-
11/16 TB	-	-	-	-	-	11/16 TB	1	2	2.0	2	0
11/23 @SF						11/23 @SF					
11/30 @IND						11/30 @IND					
12/7 STL						12/7 STL					
12/14 @NYG						12/14 @NYG					
12/20 PHI						12/20 PHI					
12/28 DAL						12/28 DAL					
TOTALS	33	169	5.1	18	1	TOTALS	3	-2	-0.7	5	0

		į	16 Colt McCo	y				4	6 Alfred Mor	ris	
	ATT	YDS	AVG.	LG	TD		ATT	YDS	AVG.	LG	TD
9/7 @HOU			Inactive			9/7 @HOU	14	91	6.5	21	0
9/14 JAX			Inactive			9/14 JAX	22	85	3.9	23	2
9/21 @PHI			Did Not Play			9/21 @PHI	23	77	3.3	12	0
9/25 NYG			Did Not Play			9/25 NYG	12	63	5.3	20	1
10/6 SEA			Did Not Play			10/6 SEA	13	29	2.2	11	0
10/12 @ARI			Did Not Play			10/12 @ARI	13	41	3.2	9	0
10/19 TEN	2	3	1.5	4	0	10/19 TEN	18	54	3.0	14	0
10/27 @DAL	7	16	2.3	7t	1	10/27 @DAL	18	73	4.1	29	1
11/2 @MIN			Did Not Play			11/2 @MIN	19	92	4.8	14t	2
11/16 TB			Did Not Play			11/16 TB	20	96	4.8	19	0
11/23 @SF						11/23 @SF					
11/30 @IND						11/30 @IND					
12/7 STL						12/7 STL					
12/14 @NYG						12/14 @NYG					
12/20 PHI						12/20 PHI					
12/28 DAL						12/28 DAL					
TOTALS	9	19	2.1	7t	1	TOTALS	172	701	4.1	29	6

					RU	SHING					
		32	2 Silas Redd J	Ir.		_		12	2 Andre Robe	rts	
	ATT	YDS	AVG.	LG	TD		ATT	YDS	AVG.	LG	TD
9/7 @HOU			Did Not Play			9/7 @HOU	0	0	0.0	0	0
9/14 JAX	8	41	5.1	14t	1	9/14 JAX	1	19	19.0	19	0
9/21 @PHI	-	-	-	-	-	9/21 @PHI	-	-	-	-	-
9/25 NYG	-	-	-	-	-	9/25 NYG	1	2	2.0	2	0
10/6 SEA	-	-	-	-	-	10/6 SEA	-	-	-	-	-
10/12 @ARI	-	-	-	-	-	10/12 @ARI	-	-	-	-	-
10/19 TEN	-	-	-	-	-	10/19 TEN	-	-	-	-	-
10/27 @DAL	1	5	5.0	5	0	10/27 @DAL	-	-	-	-	-
11/2 @MIN			Inactive			11/2 @MIN	-	-	-	-	-
11/16 TB	4	16	4.0	14	0	11/16 TB	-	-	-	-	-
11/23 @SF						11/23 @SF					
11/30 @IND						11/30 @IND					
12/7 STL						12/7 STL					
12/14 @NYG						12/14 @NYG					
12/20 PHI						12/20 PHI					
12/28 DAL						12/28 DAL					
TOTALS	13	62	4.8	14t	1	TOTALS	2	21	10.5	19	0

36 Darrel Young

	ATT	YDS	AVG.	LG	TD
9/7 @HOU	1	1	1.0	1	1
9/14 JAX	-	-	-	-	-
9/21 @PHI	1	1	1.0	1	0
9/25 NYG	1	1	1.0	1	0
10/6 SEA	-	-	-	-	-
10/12 @ARI	-	-	-	-	-
10/19 TEN	1	14	14.0	14	0
10/27 @DAL	-	-	-	-	-
11/2 @MIN	-	-	-	-	-
11/16 TB	-	-	-	-	-
11/23 @SF					
11/30 @IND					
12/7 STL					
12/14 @NYG					
12/20 PHI					
12/28 DAL					
TOTALS	4	17	4.3	14	1

					REC	EIVING					
		88	Pierre Garç	on					14 Ryan Gran	t	
	REC	YDS	AVG.	LG	TD	1	REC	YDS	AVG.	LG	TD
9/7 @HOU	10	77	7.7	15	0	9/7 @HOU	0	0	0.0	0	0
9/14 JAX	1	12	12.0	12	0	9/14 JAX	5	57	11.4	21	0
9/21 @PHI	11	138	12.5	43	1	9/21 @PHI	-	-	-	-	-
9/25 NYG	2	28	14.0	17	0	9/25 NYG	-	-	-	-	-
10/6 SEA	2	23	11.5	18	0	10/6 SEA	-	-	-	-	-
10/12 @ARI	4	31	7.8	15	1	10/12 @ARI	-	-	-	-	-
10/19 TEN	5	87	17.4	70t	1	10/19 TEN	-	-	-	-	-
10/27 @DAL	4	47	11.8	23	0	10/27 @DAL	-	-	-	-	-
11/2 @MIN	3	15	5.0	11	0	11/2 @MIN	-	-	-	-	-
11/16 TB	1	6	6.0	6	0	11/16 TB	-	-	-	-	-
11/23 @SF						11/23 @SF					
11/30 @IND						11/30 @IND					
12/7 STL						12/7 STL					
12/14 @NYG						12/14 @NYG					
12/20 PHI						12/20 PHI					
12/28 DAL						12/28 DAL					
TOTALS	43	464	10.8	70t	3	TOTALS	5	57	11.4	21	0

		2	9 Roy Helu, J	r.				11	DeSean Jack	son	
	REC	YDS	AVG.	LG	TD		REC	YDS	AVG.	LG	TD
9/7 @HOU	2	15	7.5	9	0	9/7 @HOU	8	62	7.8	17	0
9/14 JAX	2	11	5.5	6	0	9/14 JAX	1	19	19.0	19	0
9/21 @PHI	1	55	55.0	55	0	9/21 @PHI	5	117	23.4	81t	1
9/25 NYG	5	78	15.6	36	0	9/25 NYG	1	9	9.0	9	0
10/6 SEA	5	59	11.8	22	0	10/6 SEA	5	157	31.4	60t	1
10/12 @ARI	2	40	20.0	33	0	10/12 @ARI	3	115	38.3	64t	1
10/19 TEN	3	-9	-3.0	1	0	10/19 TEN	3	49	16.3	37	0
10/27 @DAL	2	14	7.0	7	0	10/27 @DAL	6	136	22.7	49	0
11/2 @MIN	4	46	11.5	24	0	11/2 @MIN	4	120	30.0	56	1
11/16 TB	6	57	9.5	30t	1	11/16 TB	4	35	8.8	15	0
11/23 @SF						11/23 @SF					
11/30 @IND						11/30 @IND					
12/7 STL						12/7 STL					
12/14 @NYG						12/14 @NYG					
12/20 PHI						12/20 PHI					
12/28 DAL						12/28 DAL					
TOTALS	32	366	11.4	55	1	TOTALS	40	819	20.5	81t	4

		40	Alfred Mor	ris					84 Niles Paul	l	
	REC	YDS	AVG.	LG	TD]	REC	YDS	AVG.	LG	TD
9/7 @HOU	-	-	-	-	-	9/7 @HOU	4	86	21.5	48	0
9/14 JAX	-	-	-	-	-	9/14 JAX	8	99	12.4	26	1
9/21 @PHI	-	-	-	-	-	9/21 @PHI	6	68	11.3	37	0
9/25 NYG	3	27	9.0	26	0	9/25 NYG	3	60	20.0	28	0
10/6 SEA	1	-2	-2.0	-2	0	10/6 SEA	1	6	6.0	6	0
10/12 @ARI	1	14	14.0	14	0	10/12 @ARI	1	7	7.0	7	0
10/19 TEN	-	-	-	-	-	10/19 TEN	2	58	29.0	50	0
10/27 @DAL	1	12	12.0	12	0	10/27 @DAL	3	27	9.0	20	0
11/2 @MIN	2	17	8.5	15	0	11/2 @MIN	2	18	9.0	14	0
11/16 TB	2	36	18.0	24	0	11/16 TB	3	17	5.7	8	0
11/23 @SF						11/23 @SF					
11/30 @IND						11/30 @IND					
12/7 STL						12/7 STL					
12/14 @NYG						12/14 @NYG					
12/20 PHI						12/20 PHI					
12/28 DAL						12/28 DAL					
TOTALS	10	104	10.4	26	0	TOTALS	33	446	13.5	50	1

St Logan Paulser St St St St St St St S						REC	EIVING					
REC YDS AVG. LG TD REC YDS AVG. LG TD			82	2 Logan Pauls	en	TLE C			3	2 Silas Redd.	Jr.	
9/14 JAX	ſ	REC				TD	7	REC			LG	TD
9/14 JAX	@HOU	2	0	0.0	3	0	9/7 @HOU			Did Not Play		
9/25 NYG 3 28 9.3 13 0 9/25 NYG	JAX	-	-	-	-	-	9/14 JAX	-	-	-	-	-
10/6 SEA 2	@PHI	2	7	3.5	4	0	9/21 @PHI	-	-	-	-	-
10/12 @ARI	NYG	3	28	9.3	13	0	9/25 NYG	-	-	-	-	-
10/19 TEN	SEA	2	11	5.5	7	0	10/6 SEA	-	-	-	-	-
10/27 @DAL - - - - 10/27 @DAL - - - - - -	2 @ARI	-	-	-	-	-	10/12 @ARI	-	-	-	-	-
11/2 @MIN	9 TEN	-	-	-	-	-	10/19 TEN	-	-	-	-	-
11/16 TB	.7 @DAL	-	-	-	-	-	10/27 @DAL	-	-	-	-	-
11/23 @SF 11/30 @IND 11/23 @SF 11/30 @IND 12/7 STL 12/14 @NYG 12/20 PHI 12/28 DAL 12	@MIN	-	-	-	-	-	11/2 @MIN			Inactive		1
11/30 @IND 12/7 STL 12/14 @NYG 12/20 PHI 12/28 DAL 12/	6 TB	-	-	-	-	-	11/16 TB	2	9	4.5	5	0
12/7 STL 12/14 @NYG 12/20 PHI 12/28 DAL 12/2	3 @SF						11/23 @SF					
12/14 @NYG 12/20 PHI 12/28 DAL 12/	0 @IND						11/30 @IND					
12/20 PHI 12/28 DAL 12/2	STL						12/7 STL					
12/28 DAL 12/2	4 @NYG						12/14 @NYG					
TOTALS 9 46 5.1 13 0 TOTALS 2 9 4.5 5	O PHI						12/20 PHI					
REC YDS AVG. LG TD REC YDS AVG. LG 9/7 @HOU 1 22 22.0 22 22.0 22 22.0 22 22	8 DAL						12/28 DAL					
REC YDS AVG. LG TD 9/7 @HOU 1 4 4.0 4 0 9/7 @HOU 1 22 22.0 22 9/14 JAX Inactive 9/14 JAX 4 57 14.3 31 9/21 @PHI Inactive 9/21 @PHI 4 38 9.5 13 9/25 NYG Inactive 9/25 NYG 1 18 18.0 18 10/6 SEA Inactive 10/6 SEA 5 29 5.8 7 10/12 @ARI 8 92 11.5 20 0 10/12 @ARI 5 55 11.0 22 10/19 TEN 5 54 10.8 22 0 10/19 TEN 2 18 9.0 10 10/27 @DAL 7 40 5.7 16 0 10/27 @DAL 1 11 11.0 11	ΓALS	9	46	5.1	13	0	TOTALS	2	9	4.5	5	0
REC YDS AVG. LG TD 9/7 @HOU 1 4 4.0 4 0 9/7 @HOU 1 22 22.0 22 9/14 JAX Inactive 9/14 JAX 4 57 14.3 31 9/21 @PHI Inactive 9/21 @PHI 4 38 9.5 13 9/25 NYG Inactive 9/25 NYG 1 18 18.0 18 10/6 SEA Inactive 10/6 SEA 5 29 5.8 7 10/12 @ARI 8 92 11.5 20 0 10/12 @ARI 5 55 11.0 22 10/19 TEN 5 54 10.8 22 0 10/19 TEN 2 18 9.0 10 10/27 @DAL 7 40 5.7 16 0 10/27 @DAL 1 11 11.0 11												
9/7 @HOU 1 4 4.0 4 0 9/7 @HOU 1 22 22.0 22 9/14 JAX			8	86 Jordan Ree	ed		_		1.	2 Andre Robe	rts	
9/14 JAX Inactive 9/14 JAX 4 57 14.3 31 9/21 @PHI Inactive 9/21 @PHI 4 38 9.5 13 9/25 NYG Inactive 9/25 NYG 1 18 18.0 18 10/6 SEA Inactive 10/6 SEA 5 29 5.8 7 10/12 @ARI 8 92 11.5 20 0 10/12 @ARI 5 55 11.0 22 10/19 TEN 5 54 10.8 22 0 10/19 TEN 2 18 9.0 10 10/27 @DAL 7 40 5.7 16 0 10/27 @DAL 1 11 11.0 11		REC	YDS	AVG.	LG	TD		REC	YDS	AVG.	LG	TD
9/21 @PHI	@HOU	1	4	4.0	4	0	9/7 @HOU	1	22	22.0	22	0
10/6 SEA 10/6 SEA 10/12 @ARI 8 92 11.5 20 0 10/12 @ARI 5 55 11.0 22 10/19 TEN 5 54 10.8 22 0 10/19 TEN 2 18 9.0 10 10/27 @DAL 7 40 5.7 16 0 10/27 @DAL 1 11 11.0 11	JAX			Inactive			9/14 JAX	4	57	14.3	31	0
10/6 SEA Inactive 10/6 SEA 5 29 5.8 7 10/12 @ARI 8 92 11.5 20 0 10/12 @ARI 5 55 11.0 22 10/19 TEN 5 54 10.8 22 0 10/19 TEN 2 18 9.0 10 10/27 @DAL 7 40 5.7 16 0 10/27 @DAL 1 11 11.0 11	@PHI			Inactive			9/21 @PHI	4	38	9.5	13	0
10/12 @ARI 8 92 11.5 20 0 10/12 @ARI 5 55 11.0 22 10/19 TEN 5 54 10.8 22 0 10/19 TEN 2 18 9.0 10 10/27 @DAL 7 40 5.7 16 0 10/27 @DAL 1 11 11.0 11	NYG			Inactive			9/25 NYG	1	18	18.0	18	1
10/19 TEN 5 54 10.8 22 0 10/19 TEN 2 18 9.0 10 10/27 @DAL 7 40 5.7 16 0 10/27 @DAL 1 11 11.0 11	SEA		_	Inactive		_	10/6 SEA	5	29	5.8	7	1
10/27 @DAL 7 40 5.7 16 0 10/27 @DAL 1 11 11.0 11	2 @ARI	8	92	11.5	20	0	10/12 @ARI	5	55	11.0	22	0
	9 TEN	5	54	10.8	22	0	10/19 TEN	2	18	9.0	10	0
11/2 @MIN 1 17 17 0 17 0 11/2 @MIN 2 19 00 0	7 @DAL	7	40	5.7	16	0	10/27 @DAL	1	11	11.0	11	0
11/2 @MIN 1 17 17.0 17 0 11/2 @MIN 2 18 9.0 9	@MIN	1	17	17.0	17	0	11/2 @MIN	2	18	9.0	9	0
11/16 TB 2 22 11.0 12 0 11/16 TB 2 21 10.5 13	6 TB	2	22	11.0	12	0	11/16 TB	2	21	10.5	13	0
11/23 @SF 11/23 @SF	3 @SF						11/23 @SF					
11/30 @IND	0 @IND						11/30 @IND					

TOTALS	24	229	9.5	22	0	TOTALS	27	287	10.6	31	2
12/28 DAL						12/28 DAL					
12/20 PHI						12/20 PHI					
12/14 @NYG						12/14 @NYG					
12/7 STL						12/7 STL					
11/30 @IND						11/30 @IND					
11/23 @SF						11/23 @SF					
11/16 TB	2	22	11.0	12	0	11/16 TB	2	21	10.5	13	0
11/2 @MIN	1	17	17.0	17	0	11/2 @MIN	2	18	9.0	9	0
10/27 @DAL	7	40	5.7	16	0	10/27 @DAL	1	11	11.0	11	0
10/19 TEN	5	54	10.8	22	0	10/19 TEN	2	18	9.0	10	0
10/12 @ARI	8	92	11.5	20	0	10/12 @ARI	5	55	11.0	22	0
10/6 SEA			Inactive			10/6 SEA	5	29	5.8	7	1
9/25 NYG			Inactive			9/25 NYG	1	18	18.0	18	1
9/21 @PHI			Inactive			9/21 @PHI	4	38	9.5	13	0
9/14 JAX			Inactive			9/14 JAX	4	57	14.3	31	0
9// @HOU	1	4	4.0	4	0	9// @HOU	1	22	22.0	22	0

		15 .	Aldrick Robin	son				3	6 Darrel You	ng	
	REC	YDS	AVG.	LG	TD		REC	YDS	AVG.	LG	TD
9/7 @HOU	0	0	0.0	0	0	9/7 @HOU	1	1	1.0	1	0
9/14 JAX	1	6	6.0	6	0	9/14 JAX	2	27	13.5	20t	1
9/21 @PHI	-	-	-	-	-	9/21 @PHI	1	4	4.0	4	1
9/25 NYG	-	-	-	-	-	9/25 NYG	1	9	9.0	9	0
10/6 SEA	-	-	-	-	-	10/6 SEA	-	-	-	-	-
10/12 @ARI			Inactive		•	10/12 @ARI	-	-	-	-	-
10/19 TEN			Inactive			10/19 TEN	1	10	10.0	10	0
10/27 @DAL			Inactive			10/27 @DAL	1	12	12.0	12	0
11/2 @MIN			Inactive			11/2 @MIN	-	-	-	-	-
11/16 TB			Inactive			11/16 TB	1	4	4.0	4	0
11/23 @SF						11/23 @SF					
11/30 @IND						11/30 @IND					
12/7 STL						12/7 STL					
12/14 @NYG						12/14 @NYG					
12/20 PHI						12/20 PHI					
12/28 DAL						12/28 DAL					
TOTALS	1	6	6.0	6	0	TOTALS	8	67	8.4	20t	2

							DER	ENS	IVE LINE								
			92	Chris Baker								72 S	tephen Bowen				
	TOT	SOLO	ASST.	SACKS/YDS	PD	INT.	FR	FF		TOT	SOLO	ASST.	SACKS/YDS	PD	INT.	FR	$\mathbf{F}\mathbf{F}$
9/7 @HOU	6	6	0	0	0	0	0	0	9/7 @HOU		P	hysically U	Jnable to Perform	List			
9/14 JAX	5	3	2	0	0	0	0	0	9/14 JAX		P	hysically U	Jnable to Perform	List			
9/21 @PHI	2	2	0	0	0	0	0	0	9/21 @PHI				Jnable to Perform				
9/25 NYG	7	2	5	0	0	0	0	0	9/25 NYG				Jnable to Perform				
10/6 SEA	5	2	3	0	0	0	0	0	10/6 SEA				Jnable to Perform				
10/12 @ARI	3	3	0	0	0	0	0	0	10/12 @ ARI				Jnable to Perform				
10/19 TEN	1	1	0	0	0	0	0	0	10/19 TEN	2	1	1	0	0	0	0	0
10/27 @DAL	2	2	0	0	0	0	0	0	10/27 @DAL	1	1	0	0	0	0	0	0
11/2 @MIN	2	2	1	0	0	0	0	0	11/2 @MIN	1	0	2	0	0	0	0	0
	2	2	1	U		U				1	1 0			U	U	U	U
11/16 TB	-	-	-	-	-	-	-	-	11/16 TB		ı	ı	Inactive	ı	ı	. ,	
11/23 @SF									11/23 @SF								
11/30 @IND									11/30 @IND								
12/7 STL									12/7 STL								
12/14 @NYG									12/14 @NYG								
12/20 PHI									12/20 PHI								
12/28 DAL									12/28 DAL								
TOTALS	34	23	11	0	0	0	0	0	TOTALS	5	2	3	0	0	0	0	0
				Barry Cofield						94 Clifton Geathers							
	TOT	SOLO	ASST.	SACKS/YDS	PD	INT.	FR	FF		TOT	SOLO	ASST.	SACKS/YDS	PD	INT.	FR	FF
9/7 @HOU	-	-	-	-	-	-	-	-	9/7 @HOU	-	-	-	-	-	-	-	-
9/14 JAX		Reserv	e/Injured I	List (Designated for	or Ret	urn)			9/14 JAX	2	1	1	0	0	0	0	0
9/21 @PHI	Reserve/Injured List (Designated for Return)								9/21 @PHI	3	1	2	0	0	0	0	0
9/25 NYG		Reserv	e/Injured I	List (Designated for	or Ret	urn)			9/25 NYG	7	5	2	0	0	0	0	0
10/6 SEA		Reserv	e/Injured I	ist (Designated fo	or Ret	urn)			10/6 SEA	-	-	-	-	-	-	-	-
10/12 @ARI				ist (Designated fo					10/12 @ARI	-	-	-	-	-	-	_	_
10/19 TEN			-	List (Designated for					10/19 TEN				Inactive				
10/27 @DAL				List (Designated for					10/27 @DAL				Inactive				
11/2 @MIN			-	List (Designated for					11/2 @MIN	Not With Team							
11/16 TB	2	1	1	1.0/2.0	0	0	0	0	11/16 TB	Not With Team Not With Team							
11/23 @SF	2	1	•	1.0/2.0	U	U	U	U	11/23 @SF		ı	1		ı	I		
11/23 @SI [*] 11/30 @IND									11/23 @SI [*] 11/30 @IND								
12/7 STL									12/7 STL								
12/14 @NYG									12/14 @NYG								
12/20 PHI									12/20 PHI								
12/28 DAL	2	1	1	1.0/2.0	0	•	•	•	12/28 DAL	10		-	0	0	•		
TOTALS	2	1	1	1.0/2.0	0	0	0	0	TOTALS	12	7	5	0	0	0	0	0
			61 T	Cedric Golston								07.1	ason Hatcher				
	TOT	SOLO	ASST.	SACKS/YDS	PD	INT.	FD	FF		TOT	SOLO	ASST.	SACKS/YDS	PD	INT.	FD	FF
9/7 @HOU	2	1	1	0	0	0	0	0	9/7 @HOU	6	3	3	0	1	0	0	0
9/14 JAX	2	1	1	Inactive	U	U	U	U	9/14 JAX	4	2	2	2.5/17.5	0			0
															0	0	-
9/21 @PHI				Inactive					9/21 @PHI	4	3	1	0	0	0	0	0
9/25 NYG		ı		Inactive	1				9/25 NYG	2	0	2	0	0	0	0	0
10/6 SEA	-	-	-	-	-	-	-	-	10/6 SEA	5	4	1	0	0	0	0	0
10/12 @ ARI	1	0	1	0	0	0	0	0	10/12 @ARI	3	1	2	0.5/3.5	0	0	0	0
10/19 TEN	-	-	-	-	-	-	-	-	10/19 TEN	6	4	2	0	0	0	0	0
10/27 @DAL	2	2	0	0	0	0	0	0	10/27 @DAL	-	-	-	-	-	-	-	-
11/2 @MIN	1	0	1	0	0	0	0	0	11/2 @MIN	1	1	0	1.0/7.0	0	0	0	0
11/16 TB	-	-	-	-	-	-	-	-	11/16 TB	4	2	2	0	0	0	0	0
11/22 @CE									11/22 @CE								

11/23 @SF

12/7 STL

12/20 PHI

12/28 DAL

TOTALS

0 0 0 0

11/30 @IND

12/14 @NYG

35

20

15

4.0/28.0

1 0 0 0

11/23 @SF

12/7 STL

12/20 PHI

12/28 DAL

TOTALS

6

3

3

0

11/30 @IND

12/14 @NYG

99 Jarvis Jenkins

73 Frank Kearse

				ai vis Jenkins									Talik Kearse				
	TOT	SOLO	ASST.	SACKS/YDS	PD	INT.	FR	FF		TOT	SOLO	ASST.	SACKS/YDS	PD	INT.	FR	FF
9/7 @HOU	6	4	2	0	0	0	0	0	9/7 @HOU				Inactive		_		
9/14 JAX	-	-	-	-	-	-	-	-	9/14 JAX	1	1	0	1.0/8.0	0	0	0	0
9/21 @PHI	2	1	1	0	0	0	0	0	9/21 @PHI	3	2	1	0	0	0	0	0
9/25 NYG	3	1	2	0	0	0	0	0	9/25 NYG	3	2	1	0	0	0	0	0
10/6 SEA	8	5	3	0	0	0	0	0	10/6 SEA	7	5	2	1.0/8.0	0	0	0	0
10/12 @ARI	2	1	1	0	0	0	0	0	10/12 @ARI	-	-	-	-	-	-	-	-
10/19 TEN	6	2	4	0	0	0	0	0	10/19 TEN	1	1	0	1.0/0	0	0	0	0
10/27 @DAL	3	3	0	0	0	0	0	0	10/27 @DAL	-	-	-	-	-	-	-	-
11/2 @MIN	4	4	0	0	0	0	0	0	11/2 @MIN	-	-	-	-	-	-	-	-
11/16 TB	4	3	1	0	0	0	0	0	11/16 TB	3	2	1	0	0	0	0	0
11/23 @SF									11/23 @SF								
11/30 @IND									11/30 @IND								
12/7 STL									12/7 STL								
12/14 @NYG									12/14 @NYG								
12/20 PHI									12/20 PHI								
12/28 DAL									12/28 DAL								
TOTALS	38	24	14	0	0	0	0	0	TOTALS	18	13	5	3.0/16.0	0	0	0	0

2014 WASHINGTON REDSKINS STATISTICS LINEBACKERS

			90 E	verette Brown					_			51 V	Vill Comptom				
	TOT	SOLO	ASST.	SACKS/YDS	PD	INT.	FR	FF		TOT	SOLO	ASST.	SACKS/YDS	PD	INT.	FR	FF
9/7 @HOU			No	ot With Team					9/7 @HOU	-	-	-	-	-	-	-	_ '
9/14 JAX			No	ot With Team					9/14 JAX	-	-	-	-	-	-	-	-
9/21 @PHI			No	ot With Team					9/21 @PHI	1	1	0	0	0	0	0	0
9/25 NYG			No	ot With Team					9/25 NYG	4	1	3	0	0	0	0	0
10/6 SEA			No	ot With Team					10/6 SEA	2	2	0	0	0	0	0	0
10/12 @ARI			No	ot With Team					10/12 @ARI	3	2	1	0	0	0	0	0
10/19 TEN				ot With Team					10/19 TEN	8	5	3	0	0	0	0	0
10/27 @DAL	2	2	0	0	0	0	0	0	10/27 @DAL	1	0	1	0	0	0	0	0
11/2 @MIN	_	_	-	-	-	U	-	-	11/2 @MIN	_	-	-	-	U	U	U	
11/16 TB	_	_	_	_	_	_	_	_	11/16 TB	_	_	_	-		_	_	
	-	-	-	-	-	-	-	-	11/10 TB 11/23 @SF	-	-	-	-	-	-	-	- 1
11/23 @SF																	
11/30 @IND									11/30 @IND								
12/7 STL									12/7 STL								
12/14 @NYG									12/14 @NYG								
12/20 PHI									12/20 PHI								ш
12/28 DAL									12/28 DAL								
TOTALS	2	2	0	0	0	0	0	0	TOTALS	19	11	8	0	0	0	0	0
	TOT	SOLO		dam Hayward	DD	INT	ED	EE	I	TOT	SOLO	ASST.	kyan Kerrigan	PD	INT	FR	EE
9/7 @HOU			ASST.	SACKS/YDS	PD	INT.	rk -	FF	9/7 @HOU				SACKS/YDS 0	0 0			
	-	-	-	-	-	_		-		4	2	2	-		0	0	1
9/14 JAX	-	-	-	-	-	-	-	-	9/14 JAX	4	4	0	4.0/23.0	0	0	0	0
9/21 @PHI	-	-	-	-	-	-	-	-	9/21 @PHI	2	1	1	0	0	0	0	0
9/25 NYG	-	-	-	-	-	-	-	-	9/25 NYG	3	3	0	1.0/5.0	0	0	0	0
10/6 SEA	-	-	-	-	-	-	-	-	10/6 SEA	8	6	2	1.0/7.0	0	0	0	0
10/12 @ARI	1	0	1	0	0	0	0	0	10/12 @ARI	9	7	2	0.5/3.5	0	0	0	0
10/19 TEN	1	0	1	0	0	0	0	0	10/19 TEN	7	6	1	0	0	0	0	0
10/27 @DAL	-	-	-	-	-	-	-	-	10/27 @DAL	4	4	0	1.0/12.0	0	0	0	0
11/2 @MIN	1	0	1	0	0	0	0	0	11/2 @MIN	5	3	2	0	0	0	0	0
11/16 TB	-	-	-	-	-	-	-	-	11/16 TB	2	1	1	0	0	0	0	0
11/23 @SF									11/23 @SF								
11/30 @IND									11/30 @IND								
12/7 STL									12/7 STL								
12/14 @NYG									12/14 @NYG								
12/20 PHI									12/20 PHI								
12/28 DAL									12/28 DAL								
TOTALS	3	0	3	0	0	0	Λ	Λ	TOTALS	48	37	11	7.5/50.5	0	0	Λ	
TOTALS	3	U	3	V	U	U	U	U	TOTALS	40	31	11	7.5/50.5	U	U	U	1
			50	Gabe Miller								93 T	Trent Murphy				
	TOT	SOLO	ASST.	SACKS/YDS	PD	INT.	FR	FF		TOT	SOLO	ASST.	SACKS/YDS	PD	INT.	FR	FF
9/7 @HOU	-	-	-	-	-	-	-	-	9/7 @HOU	2	0	2	0	0	0	0	0
9/14 JAX	-	-	-	-	-	-	-	-	9/14 JAX	3	0	3	0	0	0	0	0
9/21 @PHI	-	-	-	-	-	-	-	-	9/21 @PHI	1	1	0	0	0	0	0	0
9/25 NYG	2	1	1	0	0	0	0	0	9/25 NYG	5	3	2	0	0	0	0	0
10/6 SEA		•	Pr	actice Squad	•		•		10/6 SEA	-	-	-	-	-	-	-	_ '
10/12 @ARI				actice Squad					10/12 @ARI	1	0	1	0	0	0	0	0
10/19 TEN				actice Squad					10/19 TEN	2	2	0	0	0	0	0	0
10/19 TEN 10/27 @DAL				actice Squad					10/19 TEN 10/27 @DAL	3	1	2	0	1	0	1	0
10/27 @DAL 11/2 @MIN				•					10/27 @DAL 11/2 @MIN	5			1.0/9.0	0		0	
				actice Squad							3	2			0	-	0
11/16 TB		I	Pr I	actice Squad			ı		11/16 TB	4	2	2	1.0/5.0	0	0	0	1
									11/23 @SF								
11/23 @SF									11/30 @IND								
11/23 @SF 11/30 @IND			ı	Ī	I		l		12/7 STL	Ī							L_'
11/23 @SF 11/30 @IND 12/7 STL																	
11/23 @SF 11/30 @IND									12/14 @NYG								
11/23 @SF 11/30 @IND 12/7 STL									12/14 @NYG 12/20 PHI								
11/23 @SF 11/30 @IND 12/7 STL 12/14 @NYG																	

							LI	NEB	ACKERS								
			98 1	Brian Orakpo								56 P	erry Riley, Jr.				
	TOT	SOLO	ASST.	SACKS/YDS	PD	INT.	FR	FF	1	TOT	SOLO	ASST.	SACKS/YDS	PD	INT.	FR	FF
9/7 @HOU	6	1	5	0	0	0	0	0	9/7 @HOU	8	5	3	0	1	0	0	0
9/14 JAX	4	2	2	0.5/5.5	0	0	0	0	9/14 JAX	8	4	4	1.0/8.0	0	0	0	0
9/21 @PHI	3	3	0	0	0	0	0	0	9/21 @PHI	4	3	1	0	0	0	0	0
9/25 NYG	2	2	0	0	0	0	0	0	9/25 NYG	7	4	3	0	0	0	0	0
10/6 SEA	7	5	2	0	0	0	0	0	10/6 SEA	10	7	3	0	0	0	0	0
10/12 @ARI	4	3	1	0	1	0	0	0	10/12 @ARI		•	,	Inactive				
10/19 TEN	2	2	0	0	0	0	0	0	10/19 TEN				Inactive				
10/27 @DAL		-	Rese	rve/Injured List	•	•			10/27 @DAL	4	4	0	1.0/11.0	1	0	0	0
11/2 @MIN			Rese	rve/Injured List					11/2 @MIN	12	9	3	0	0	0	0	0
11/16 TB			Rese	rve/Injured List					11/16 TB	7	5	2	0	1	0	0	0
11/23 @SF									11/23 @SF								
11/30 @IND									11/30 @IND								l
12/7 STL									12/7 STL								1
12/14 @NYG									12/14 @NYG								
12/20 PHI									12/20 PHI								
12/28 DAL									12/28 DAL								
TOTALS	28	18	10	0.5/5.5	1	0	0	0	TOTALS	60	41	19	2.0/19.0	3	0	0	0

52 Keenan Robinson

	TOT	SOLO	ASST.	SACKS/YDS	PD	INT.	FR	FF
9/7 @HOU	12	6	6	0	0	0	1	0
9/14 JAX	10	5	5	0.5/4.0	0	0	0	0
9/21 @PHI	6	4	2	0	1	0	0	0
9/25 NYG	13	8	5	0	1	1	0	0
10/6 SEA	8	4	4	0	0	0	0	0
10/12 @ARI	9	7	2	0	0	0	0	0
10/19 TEN	16	12	4	0	0	0	0	0
10/27 @DAL	10	6	4	1.0/12.0	0	0	0	0
11/2 @MIN	11	7	4	0	0	0	0	0
11/16 TB	7	5	2	0	0	0	0	0
11/23 @SF								
11/30 @IND								
12/7 STL								
12/14 @NYG								
12/20 PHI								
12/28 DAL								
TOTALS	102	64	38	1.5/16.0	2	1	1	0

						l	DERI	ENSI	VE BACKS								
			39 D	avid Amerson								30	E.J. Biggers				
	TOT	SOLO	ASST.	SACKS/YDS	PD	INT.	FR	FF		TOT	SOLO	ASST.	SACKS/YDS	PD	INT.	FR	FF
9/7 @HOU	5	5	0	0	0	0	0	0	9/7 @HOU	-	-	-	-	-	-	-	-
9/14 JAX	4	4	0	0	2	0	0	0	9/14 JAX	0	0	0	0	2	0	0	0
9/21 @PHI	8	8	0	0	1	0	0	0	9/21 @PHI	3	2	1	0	0	0	0	0
9/25 NYG	10	9	1	0	0	0	0	0	9/25 NYG	4	3	1	0	0	0	0	0
10/6 SEA	3	3	0	0	0	0	0	0	10/6 SEA	5	2	3	0	0	0	0	0
10/12 @ARI	2	2	0	0	0	0	0	0	10/12 @ARI	6	4	2	0	1	0	0	0
10/19 TEN	4	3	1	0	0	0	0	0	10/19 TEN	0	0	0	0	1	0	0	0
10/27 @DAL	7	6	1	0	1	0	0	0	10/27 @DAL	4	3	1	0	0	0	0	0
11/2 @MIN	5	5	0	0	2	0	0	0	11/2 @MIN	-	-	-	-	-	-	-	-
11/16 TB	3	2	1	0	0	0	0	0	11/16 TB	-	-	-	-	-	-	-	-
11/23 @SF									11/23 @SF								
11/30 @IND									11/30 @IND								
12/7 STL									12/7 STL								l
12/14 @NYG									12/14 @NYG								j
12/20 PHI									12/20 PHI								
12/28 DAL									12/28 DAL								
TOTALS	51	47	4	0	6	0	0	0	TOTALS	22	14	8	0	4	0	0	0
			26 Ba	shaud Breeland								25	Ryan Clark				
	TOT	SOLO	ASST.	SACKS/YDS	PD	INT.	FR	FF		TOT	SOLO	ASST.	SACKS/YDS	PD	INT.	FR	FF
0/7 @HOU	1	1	0	0	Λ	Ο	Λ	Λ	0/7 @HOU	10	6	1	0	2	Ο	Λ	Λ

			26 Ba	shaud Breeland								25	Ryan Clark				
	TOT	SOLO	ASST.	SACKS/YDS	PD	INT.	FR	FF		TOT	SOLO	ASST.	SACKS/YDS	PD	INT.	FR	FF
9/7 @HOU	1	1	0	0	0	0	0	0	9/7 @HOU	10	6	4	0	2	0	0	0
9/14 JAX	1	0	1	0	2	0	0	0	9/14 JAX	5	0	5	0.5/4.0	0	0	0	0
9/21 @PHI	4	4	0	0	1	0	0	1	9/21 @PHI	9	6	3	0	0	0	0	0
9/25 NYG	5	4	1	0	0	0	0	0	9/25 NYG	19	11	8	0	0	0	0	0
10/6 SEA	5	5	0	0	0	0	0	0	10/6 SEA	9	2	7	0	0	0	0	0
10/12 @ARI	5	4	1	0	0	0	0	0	10/12 @ARI	10	7	3	0	0	0	0	1
10/19 TEN	4	4	0	0	1	1	0	0	10/19 TEN	8	2	6	0	0	0	0	0
10/27 @DAL	6	5	1	0	4	0	0	1	10/27 @DAL	8	5	3	0	1	0	0	0
11/2 @MIN	5	4	1	0	2	0	0	0	11/2 @MIN	7	6	1	0	0	0	0	0
11/16 TB	3	3	0	0	1	0	0	0	11/16 TB	5	4	1	0	0	0	0	0
11/23 @SF									11/23 @SF								
11/30 @IND									11/30 @IND								
12/7 STL									12/7 STL								
12/14 @NYG									12/14 @NYG								
12/20 PHI									12/20 PHI								
12/28 DAL									12/28 DAL								
TOTALS	39	34	5	0	11	1	0	2	TOTALS	90	49	41	0.5/4.0	3	0	0	1

TOTALS	39	34	3	U	11	1	U	4	TOTALS	90	49	41	0.5/4.0	3	U	Ľ	1
			47 .	Akeem Davis								23 Г	DeAngelo Hall				
	TOT	SOLO	ASST.	SACKS/YDS	PD	INT.	FR	FF		TOT	SOLO	ASST.	SACKS/YDS	PD	INT.	FR	FF
9/7 @HOU			Pr	actice Squad					9/7 @HOU	12	8	4	0	0	0	0	0
9/14 JAX	-	-	-	-	-	-	-	-	9/14 JAX	2	1	1	0	0	0	0	0
9/21 @PHI	-	-	-	-	-	-	-	-	9/21 @PHI	5	4	1	0	0	0	1	1
9/25 NYG	1	0	1	0	0	0	0	0	9/25 NYG		•	Rese	rve/Injured List	•	•		
10/6 SEA	-	-	-	-	-	-	-	-	10/6 SEA			Rese	rve/Injured List				
10/12 @ ARI		•	Pr	actice Squad					10/12 @ARI			Rese	rve/Injured List				
10/19 TEN			Pr	actice Squad					10/19 TEN			Rese	rve/Injured List				
10/27 @DAL	-	-	-	-	-	-	-	-	10/27 @DAL			Rese	rve/Injured List				
11/2 @MIN	-	-	-	-	-	-	-	-	11/2 @MIN			Rese	rve/Injured List				
11/16 TB	-	-	-	-	-	-	-	-	11/16 TB			Rese	rve/Injured List				
11/23 @SF									11/23 @SF								
11/30 @IND									11/30 @IND								
12/7 STL									12/7 STL								
12/14 @NYG									12/14 @NYG								
12/20 PHI									12/20 PHI								
12/28 DAL									12/28 DAL								
TOTALS	1	0	1	0	0	0	0	0	TOTALS	19	13	6	0	0	0	1	1

						I	DEFE	ENSI	VE BACKS								
			35 D	Ouke Ihenacho								31 Bran	don Meriweathe	r			
	TOT	SOLO	ASST.	SACKS/YDS	PD	INT.	FR	FF		TOT	SOLO	ASST.	SACKS/YDS	PD	INT.	FR	. F]
9/7 @HOU	-	-	-	-	-	-	-	-	9/7 @HOU		Re	eserve/Susp	pended by League	e List			
9/14 JAX	1	0	1	0	0	0	0	0	9/14 JAX		Re	eserve/Susp	pended by League	e List			
9/21 @PHI	-	-	-	-	-	-	-	-	9/21 @PHI	8	7	1	0	1	0	0	0
9/25 NYG		•	Rese	rve/Injured List	-	•			9/25 NYG	18	9	9	0	0	0	0	0
10/6 SEA			Rese	rve/Injured List					10/6 SEA	5	5	0	1.0/8.0	0	0	0	0
10/12 @ARI			Rese	rve/Injured List					10/12 @ARI	4	3	1	0	0	0	0	0
10/19 TEN			Rese	rve/Injured List					10/19 TEN	7	1	6	0	1	0	0	0
10/27 @DAL			Rese	rve/Injured List					10/27 @DAL	11	9	2	2.0/19.0	0	0	1	2
11/2 @MIN			Rese	rve/Injured List					11/2 @MIN	4	4	0	0	1	0	0	0
11/16 TB			Rese	rve/Injured List					11/16 TB	2	2	0	0	1	0	0	0
11/23 @SF									11/23 @SF								П
11/30 @IND									11/30 @IND								
12/7 STL									12/7 STL								П
12/14 @NYG									12/14 @NYG								
12/20 PHI									12/20 PHI								П
12/28 DAL									12/28 DAL								
TOTALS	1	0	1	0	0	0	0	0	TOTALS	59	40	19	3.0/27.0	4	0	1	2

			20 Cł	ase Minnifield								22	Tracy Porter				
	TOT	SOLO	ASST.	SACKS/YDS	PD	INT.	FR	FF		TOT	SOLO	ASST.	SACKS/YDS	PD	INT.	FR	FF
9/7 @HOU			Pr	actice Squad					9/7 @HOU				Inactive				
9/14 JAX			Pr	actice Squad					9/14 JAX				Inactive				
9/21 @PHI			Pr	actice Squad					9/21 @PHI				Inactive				
9/25 NYG	-	-	-	-	-	-	-	-	9/25 NYG	4	1	3	0	0	0	0	0
10/6 SEA	-	-	-	-	-	-	-	-	10/6 SEA				Inactive	•	-	-	
10/12 @ARI	1	1	0	0	0	0	0	0	10/12 @ ARI				Inactive				
10/19 TEN	-	-	-	-	-	-	-	-	10/19 TEN				Inactive				
10/27 @DAL	-	-	-	-	-	-	-	-	10/27 @DAL			D	oid Not Play				
11/2 @MIN	-	-	-	-	-	-	-	-	11/2 @MIN			D	oid Not Play				
11/16 TB		-	Pr	actice Squad		-		_	11/16 TB	2	2	0	0	1	0	0	0
11/23 @SF									11/23 @SF								
11/30 @IND									11/30 @IND								
12/7 STL									12/7 STL								
12/14 @NYG									12/14 @NYG								
12/20 PHI									12/20 PHI								
12/28 DAL									12/28 DAL								
TOTALS	1	1	0	0	0	0	0	0	TOTALS	6	3	3	0	1	0	0	0

			24 B	acarri Rambo								34 Tr	enton Robinson				
	TOT	SOLO	ASST.	SACKS/YDS	PD	INT.	FR	FF		TOT	SOLO	ASST.	SACKS/YDS	PD	INT.	FR	FF
9/7 @HOU	4	2	2	0	0	0	0	0	9/7 @HOU	-	-	-	-	-	-	-	_
9/14 JAX	1	0	1	0	0	0	0	0	9/14 JAX	4	3	1	0	1	1	0	0
9/21 @PHI			No	ot With Team					9/21 @PHI	-	-	-	-	-	-	-	_ !
9/25 NYG			No	ot With Team					9/25 NYG	2	0	2	0	0	0	0	0
10/6 SEA			No	ot With Team					10/6 SEA		-		Inactive	-	-	-	
10/12 @ARI			No	ot With Team					10/12 @ARI	7	4	3	0	0	0	0	0
10/19 TEN			No	ot With Team					10/19 TEN	-	-	-	-	-	-	-	_ !
10/27 @DAL			No	ot With Team					10/27 @DAL	-	-	-	-	-	-	-	-
11/2 @MIN			No	ot With Team					11/2 @MIN	-	-	-	-	-	-	-	_ !
11/16 TB			No	ot With Team					11/16 TB	-	-	-	-	-	-	-	-
11/23 @SF									11/23 @SF								
11/30 @IND									11/30 @IND								
12/7 STL									12/7 STL								
12/14 @NYG									12/14 @NYG								
12/20 PHI									12/20 PHI								
12/28 DAL									12/28 DAL								
TOTALS	5	2	3	0	0	0	0	0	TOTALS	13	7	6	0	1	1	0	0

						KICKOFI	F RETURNS						
			54 Akeer	n Jordan			_			12 Andr	e Roberts		
	NO.	YDS	AVG.	FC	LG	TD		NO.	YDS	AVG.	FC	LG	TD
9/7 @HOU	-	-	-	-	-	-	9/7 @HOU	2	56	28.0	0	28	0
9/14 JAX	-	-	-	-	-	-	9/14 JAX	-	-	-	-	-	-
9/21 @PHI	-	-	-	-	-	-	9/21 @PHI	2	36	18.0	0	23	0
9/25 NYG	-	-	-	-	-	-	9/25 NYG	2	33	16.5	0	20	0
10/6 SEA	1	5	5.0	0	5	0	10/6 SEA	-	-	-	-	-	-
10/12 @ARI	-	-	-	-	-	-	10/12 @ARI	1	23	23.0	0	23	0
10/19 TEN	-	-	-	-	-	-	10/19 TEN	2	46	23.0	0	26	0
10/27 @DAL	-	-	-	-	-	-	10/27 @DAL	-	-	-	-	-	-
11/2 @MIN	-	-	-	-	-	-	11/2 @MIN	2	64	32.0	0	45	0
11/16 TB	-	-	-	-	-	-	11/16 TB	5	117	23.4	0	30	0
11/23 @SF							11/23 @SF						
11/30 @IND							11/30 @IND						
12/7 STL							12/7 STL						
12/14 @NYG							12/14 @NYG						
12/20 PHI							12/20 PHI						
12/28 DAL							12/28 DAL						
TOTALS	1	5	5.0	0	5	0	TOTALS	16	375	23.4	0	45	0

36 Darrel Young

	NO.	YDS	AVG.	FC	LG	TD
9/7 @HOU	-	-	-	-	-	-
9/14 JAX	-	-	-	-	-	-
9/21 @PHI	1	10	10.0	0	10	0
9/25 NYG	-	-	-	-	-	-
10/6 SEA	-	-	-	-	-	-
10/12 @ARI	-	-	-	-	-	-
10/19 TEN	-	-	-	-	-	-
10/27 @DAL	-	-	-	-	-	-
11/2 @MIN	-	-	-	-	-	-
11/16 TB	-	-	-	-	-	-
11/23 @SF						
11/30 @IND						
12/7 STL						
12/14 @NYG						
12/20 PHI						
12/28 DAL						
TOTALS	1	10	10.0	0	10	0

PUNT RETURNS

			12 Andre	e Roberts		
	NO.	YDS	AVG.	FC	LG	TD
9/7 @HOU	2	36	18.0	1	25	0
9/14 JAX	7	59	8.4	0	37	0
9/21 @PHI	1	6	6.0	2	6	0
9/25 NYG	0	0	0.0	1	0	0
10/6 SEA	0	0	0.0	4	0	0
10/12 @ ARI	1	12	12.0	5	12	0
10/19 TEN	1	1	1.0	3	1	0
10/27 @DAL	2	39	19.5	1	37	0
11/2 @MIN	3	1	0.3	2	1	0
11/16 TB	2	7	3.5	0	6	0
11/23 @SF						
11/30 @IND						
12/7 STL						
12/14 @NYG						
12/20 PHI						
12/28 DAL						
TOTALS	19	161	8.5	19	37	0

KICKING 2 Kai Forbath Under 20 20-29 Yds 30-39 Yds 40-49 Yds OPPONENTS KICKOFF RETURNS 50+ Yds Total XP XPA - FGA - FGA - FGA FG - FGA FG - FGA FG - FGA **YDS** AVG. TD 9/7 @HOU 27.0 9/14 JAX 9/21 @PHI --9/25 NYG -10/6 SEA 12.3 10/12 @ARI -21.0 10/19 TEN 20.7 -_ -_ -_ 10/27 @DAL 22.5 11/2 @MIN -_ -21.0 _ -11/16 TB 13.5 -11/23 @SF 11/30 @IND 12/7 STL 12/14 @NYG 12/20 PHI _ 12/28 DAL TOTALS 1 15 18.9

5 Tress V	Vay
-----------	-----

85.7%

0.0%

83.3%

80.0%

95.5%

0.0%

100.0%

				Ur	ıder	20	20	-29	Yds	30-	-39	Yds	40	-49	Yds	5()+ \	/ds	,	Tota	ıl	OPPO	NENTS	KICKOF	F RET	URNS
	ХP	-	XPA			FGA			FGA			FGA			FGA						FGA		YDS	AVG.	TB	TD
9/7 @HOU	0	-	0	0	-	0	0	-	0	0	-	0	0	-	0	0	-	0	0	-	0	0	0	0.0	0	0
9/14 JAX	0	-	0	0	-	0	0	-	0	0	-	0	0	-	0	0	-	0	0	-	0	5	137	27.4	3	0
9/21 @PHI	0	-	0	0	-	0	0	-	0	0	-	0	0	-	0	0	-	0	0	-	0	3	153	51.0	4	1
9/25 NYG	0	-	0	0	-	0	0	-	0	0	-	0	0	-	0	0	-	0	0	-	0	1	34	34.0	2	0
10/6 SEA	0	-	0	0	-	0	0	-	0	0	-	0	0	-	0	0	-	0	0	-	0	-	-	-	-	-
10/12 @ARI	0	-	0	0	-	0	0	-	0	0	-	0	0	-	0	0	-	0	0	-	0	-	-	-	-	-
10/19 TEN	0	-	0	0	-	0	0	-	0	0	-	0	0	-	0	0	-	0	0	-	0	-	-	-	-	-
10/27 @DAL	0	-	0	0	-	0	0	-	0	0	-	0	0	-	0	0	-	0	0	-	0	-	-	-	-	-
11/2 @MIN	0	-	0	0	-	0	0	-	0	0	-	0	0	-	0	0	-	0	0	-	0	-	-	-	-	-
11/16 TB	0	-	0	0	-	0	0	-	0	0	-	0	0	-	0	0	-	0	0	-	0	-	-	-	-	-
11/23 @SF		-			-			-			-			-			-			-						
11/30 @IND		-			-			-			-			-			-			-						
12/7 STL		-			-			-			-			-			-			-						
12/14 @NYG		-			-			-			-			-			-			-						
12/20 PHI		-			-			-			-			-			-			-						
12/28 DAL		-			-			-			-			-			-			-						
TOTALS	0	-	0	0	-	0	0	-	0	0	-	0	0	-	0	0	-	0	0	-	0	9	324	36.0	9	1
	(0.0%	6	(0.0%	ó	0	.0%)	(0.09	6	(0.09	6	(0.0%	6	(0.0%	ó					

	P	UN	5	IN	\mathbf{G}
--	---	----	---	----	--------------

5	Tress	Way
---	-------	-----

						5 Tress	way						
				GROSS	NET INSIDE					OPPONE	NTS PUNT I	RETURNS	
	NO.	YDS	LG	AVG.	AVG.	TB	20	BLK	NO.	YDS	AVG.	FC	TD
9/7 @HOU	6	246	61	41.0	36.3	0	2	1	4	28	7.0	1	0
9/14 JAX	4	199	61	49.8	42.5	1	1	0	2	9	4.5	0	0
9/21 @PHI	3	170	65	56.7	41.0	1	0	0	2	27	13.5	0	0
9/25 NYG	4	233	77	58.3	55.5	0	1	0	2	11	5.5	0	0
10/6 SEA	8	399	59	49.9	40.6	1	1	0	5	54	10.8	0	0
10/12 @ARI	5	237	58	47.4	40.0	0	2	0	3	37	12.3	1	0
10/19 TEN	3	124	52	41.3	41.3	0	1	0	1	0	0.0	0	0
10/27 @DAL	5	231	54	46.2	38.6	1	3	0	2	18	9.0	1	0
11/2 @MIN	3	136	51	45.3	42.7	0	0	0	1	8	8.0	2	0
11/16 TB	4	177	55	44.3	34.3	2	1	0	1	0	0.0	0	0
11/23 @SF													
11/30 @IND													
12/7 STL													
12/14 @NYG													
12/20 PHI													
12/28 DAL													
TOTALS	45	2152	77	47.8	40.9	6	12	1	23	192	8.3	5	0

TAKEAWAYS

REDSKINS

			REDSKINS			
	TAKEAWAY	FORCED BY	REC'D BY/INTERCEPTOR	DOWN-DIST-YD LINE-QT	RT YDS	PTS OFF
9/7 @HOU	Fumble	Ryan Kerrigan	Keenan Robinson	1-10-WAS 11-4	0	0
9/14 JAX	Interception		Trenton Robinson	1-10-JAX 28-4	14	3
9/21 @PHI	Fumble	Bashaud Breeland	DeAngelo Hall	2-8-WAS 32-2	17	3
9/25 NYG	Interception		Keenan Robinson	2-6-WAS 6-3	0	0
10/19 TEN	Interception		Bashaud Breeland	2-20-TEN 31-2	0	0
10/19 TEN	Muffed Punt		Niles Paul	4-15-50-3	0	3
10/27 @DAL	Fumble	Brandon Meriweather	Trent Murphy	2-20-DAL 9-1	0	0
10/27 @DAL	Fumble	Bashaud Breeland	Brandon Meriweather	1-10-WAS 44-2	0	0
11/16 TB	Muffed Punt		Darrel Young	4-10-TB 45-2	0	0

OPPONENTS

	_		OPPONENTS			
	TAKEAWAY	FORCED BY (REDSKIN)	REC'D BY/INTERCEPTOR	DOWN-DIST-YD LINE-QT	RT YDS	PTS OFF
9/7 @HOU	Fumble	Aborted (Robert Griffin III)	J.J. Watt	1-7-HST 7-3	0	0
9/7 @HOU	Fumble	D.J. Swearinger (Niles Paul)	Kendrick Lewis	3-7-WAS 43-3	0	0
9/21 @PHI	Interception	(Kirk Cousins)	Malcolm Jenkins	1-10-WAS 20-4	6	3
9/25 NYG	Fumble	Mathias Kiwanuka (Kirk Cousins)	Cullen Jenkins	3-9-WAS 32-1	0	7
9/25 NYG	Fumble	Trumaine McBride (Logan Paulsen)	Trumaine McBride	2-7-NYG 23-2	0	3
9/25 NYG	Interception	(Kirk Cousins)	Prince Amukamara	3-3-NYG 49-3	28	0
9/25 NYG	Interception	(Kirk Cousins)	Quintin Demps	2-9-WAS 2-3	3	7
9/25 NYG	Interception	(Kirk Cousins)	Trumaine McBride	2-11-WAS 24-3	11	7
9/25 NYG	Interception	(Kirk Cousins)	Antrel Rolle	3-11-WAS 49-4	55	7
10/12 @ARI	Fumble	Jerraud Powers (Andre Roberts)	Tyrann Mathieu	1-10-WAS 20-4	9	3
10/12 @ARI	Interception	(Kirk Cousins)	Rashad Johnson	1-10-ARZ 47-4	30	0
10/12 @ARI	Interception	(Kirk Cousins)	Jerraud Powers	3-3-ARZ 42-4	6	0
10/12 @ARI	Interception	(Kirk Cousins)	Rashad Johnson	1-10-WAS 14-4	30	7
10/19 TEN	Fumble	Derrick Morgan (Kirk Cousins)	Avery Williamson	3-10-WAS 25-1	2	3
10/19 TEN	Interception	(Kirk Cousins)	Wesley Woodyard	1-10-WAS 42-2	13	7
10/28 @DAL	Interception	(Colt McCoy)	J.J. Wilcox	2-12-DAL 27-1	0	0
10/31 @MIN	Interception	(Robert Griffin III)	Captain Munnerlyn	1-10-WAS 39-2	1	7
11/16 TB	Interception	(Robert Griffin III)	Danny Lansanah	1-10-WAS 20-1	0	3
11/16 TB	Interception	(Robert Griffin III)	Jonathan Banks	3-6-WAS 8-1	19	7
11/16 TB	Fumble	Jacquies Smith (Roy Helu, Jr.)	Akeem Smith	2-6-TB 47-2	0	0

SCORING DRIVES

REDSKINS

	OBTAINED	SCORING PLAY	PLAYS	YDS	DRIVE TIME	WAS-OPP	QT	REMAINING
9/7 @HOU	Punt	D. Young 1 yd. run (kick blocked)	4	46	1:37	6-0	2	6:06
9/14 JAX	Punt	D. Young 20 yd. pass from K. Cousins (K. Forbath kick)	7	76	3:35	7-0	1	8:12
9/14 JAX	Punt	A. Morris 1 yd. run (K. Forbath kick)	7	66	3:31	14-0	2	14:18
9/14 JAX	Punt	A. Morris 1 yd. run (K. Forbath kick)	10	92	5:10	21-0	2	7:28
9/14 JAX	Punt	K. Forbath 36 yd. Field Goal	10	13	4:21	24-7	3	8:30
9/14 JAX	Punt	N. Paul 2 yd. pass from K. Cousins (K. Forbath kick)	11	65	4:40	31-7	4	14:12
9/14 JAX	Interception	K. Forbath 42 yd. Field Goal	6	5	2:32	34-7	4	10:40
9/14 JAX	Kickoff	S. Redd, Jr. 14 yd. run (K. Forbath kick)	8	41	4:58	41-10	4	1:52
9/21 @PHI	Kickoff	D.Young 4 yd. pass from K.Cousins (K.Forbath kick)	11	82	6:18	7-0	1	8:42
9/21 @PHI	Kickoff	P.Garçon 4 yd. pass from K.Cousins (K.Forbath kick)	12	87	6:20	14-7	1	2:09
9/21 @PHI	Fumble	K.Forbath 49 yd. Field Goal	12	41	5:34	17-7	2	8:49
9/21 @PHI	Kickoff	5 K.Forbath 44 yd. Field Goal	11	54	4:33	20-14	2	1:15
9/21 @PHI	Punt	D.Jackson 81 yd. pass from K.Cousins (K.Forbath kick)	1	81	:09	27-27	3	2:04
9/21 @PHI	Kickoff	R.Helu, Jr. 1 yd. run (K.Forbath kick)	5	80	1:39	34-37	4	4:16
9/25 NYG	Kickoff	A.Roberts 18 yd. pass from K.Cousins (K.Forbath kick)	10	80	5:24	7-14	2	8:50
9/25 NYG	Kickoff	A.Morris 20 yd. run (K.Forbath kick)	5	83	2:03	14-24	3	12:57
10/6 SEA	Kickoff	D. Jackson 60 yd. pass from K. Cousins (K. Forbath kick)	4	80	2:05	7-17	2	2:32
10/6 SEA	Kickoff	K. Forbath 27 yd. Field Goal	7	71	4:19	10-17	3	10:41
10/6 SEA	Kickoff	A. Roberts 6 yd. pass from K. Cousins (K. Forbath kick)	11	80	2:56	17-24	4	3:35
10/12 @ARI	Kickoff	D.Jackson 64 yd. pass from K.Cousins (K.Forbath kick)	7	82	4:05	7-7	2	14:03
10/12 @ARI	Punt	K.Forbath 28 yd. Field Goal	10	60	4:09	10-7	2	8:20
10/12 @ARI	Kickoff	K.Forbath 43 yd. Field Goal	4	55	:29	13-14	2	:02
10/12 @ARI	Punt	P.Garçon 5 yd. pass from K.Cousins (K.Forbath kick)	4	64	1:26	20-23	4	2:17
10/19 TEN	Kickoff	K.Forbath 31 yd. Field Goal	9	67	4:52	3-0	1	10:08
10/19 TEN	Punt	K.Forbath 31 yd. Field Goal	10	68	5:18	6-3	2	7:34
10/19 TEN	Punt	P.Garçon 70 yd. pass from C.McCoy (K.Forbath kick)	2	71	:48	13-10	3	12:27
10/19 TEN	Muffed Punt	K.Forbath 27 yd. Field Goal	5	15	1:55	16-10	4	13:27
10/19 TEN	Punt	K.Forbath 22 yd. Field Goal	10	76	3:14	19-17	4	:00
10/27 @DAL	Punt	K. Forbath 44 yd. Field Goal	6	22	2:39	3-0	1	9:48
10/27 @DAL	Kickoff	A. Morris 5 yd. run (K. Forbath kick)	8	80	5:09	10-7	3	9:51
10/27 @DAL	Kickoff	C. McCoy 7 yd. run (K. Forbath kick)	9	80	5:25	17-10	4	13:38
10/27 @DAL	Kickoff	K. Forbath 40 yd. Field Goal	9	58	5:17	20-17	OT	9:43
10/31 @MIN	Punt	K. Forbath 36 yd. Field Goal	13	62	7:49	3-0	1	6:16
10/31 @MIN	Punt	A. Morris 14 yd. run (K. Forbath kick)	6	91	2:22	10-0	2	14:46
10/31 @MIN	Kickoff	D. Jackson 13 yd. pass from R. Griffin (K. Forbath kick)	7	56	3:21	17-14	3	7:23
10/31 @MIN	Punt	K. Forbath 26 yd. Field Goal	9	43	3:26	20-14	3	1:57
10/31 @MIN	Kickoff	A. Morris 2 yd. run (run failed)	8	80	3:59	26-21	4	9:01
11/16 TB	Punt	R.Helu 30 yd. pass from R.Griffin (K.Forbath kick)	5	79	0:55	7-13	2	:11

SCORING DRIVES

OPPONENTS

	OBTAINED	SCORING PLAY	PLAYS	YDS	DRIVE TIME	WAS-OPP	QT	REMAINING
9/7 @HOU	Kickoff	D. Hopkins 76 yd. pass from R. Fitzpatrick (R. Bullock kick)	4	90	1:51	6-7	2	4:15
9/7 @HOU	Punt	R. Bullock 42 yd. field goal	13	68	6:32	6-17	4	1:55
9/14 JAX	Punt	J. Scobee 36 yd. Field Goal	5	71	1:35	21-7	2	1:40
9/14 JAX	Kickoff	M. Lewis 63 yd. pass from C. Henne (J. Scobee kick)	9	63	3:50	34-10	4	6:50
9/21 @PHI	Kickoff	J.Matthews 11 yd. pass from N.Foles (C.Parkey kick)	8	80	3:01	17-14	2	5:48
9/21 @PHI	Kickoff	J.Matthews 11 yd. pass from N.Foles (C.Parkey kick)	8	64	1:06	20-21	2	:09
9/21 @PHI	Kickoff	C.Parkey 38 yd. Field Goal	7	60	2:57	20-24	3	12:03
9/21 @PHI	Punt	C.Parkey 33 yd. Field Goal	8	48	3:05	20-27	3	8:04
9/21 @PHI	Missed FG	J.Maclin 27 yd. pass from N.Foles (C.Parkey kick)	7	76	2:33	27-34	4	7:34
9/21 @PHI	Interception	C.Parkey 51 yd. Field Goal	4	2	1:32	27-37	4	5:55
9/25 NYG	Fumble	L.Donnell 5 yd. pass from E.Manning (J.Brown kick)	6	24	3:07	0-7	1	7:35
9/25 NYG	Punt	L.Donnell 6 yd. pass from E.Manning (J.Brown kick)	6	75	2:45	0-14	2	14:14
9/25 NYG	Kickoff	L.Donnell 6 yd. pass from E.Manning (J.Brown kick)	12	67	6:34	7-21	2	2:16
9/25 NYG	Fumble	J.Brown 29 yd. Field Goal	8	71	1:16	14-24	2	0:00
9/25 NYG	Interception	D.Fells 2 yd. pass from E.Manning (J.Brown kick)	4	35	1:19	14-31	3	4:19
9/25 NYG	Interception	E.Manning 1 yd. run (J.Brown kick)	5	22	1:22	14-38	4	14:07
9/25 NYG	Interception	A.Williams 1 yd. run (J.Brown kick)	9	46	5:25	14-45	4	6:05
10/6 SEA	Kickoff	J. Kearse 15 yd. pass from R. Wilson (S. Hauschka kick)	6	65	2:16	0-7	1	12:44
10/6 SEA	Punt	S. Hauschka 40 yd. Field Goal	8	31	4:49	0-10	2	9:04
10/6 SEA	Punt	R. Wilson 9 yd. run (S. Hauschka kick)	5	70	2:44	0-17	2	4:37
10/6 SEA	Punt	M. Lynch 9 yd. pass from R. Wilson (S. Hauschka kick)	12	53	7:33	10-24	4	6:31
10/6 SEA	Kickoff	S. Hauschka 43 yd. Field Goal	8	55	3:14	17-27	4	:21
10/12 @ARI	Punt	M.Floyd 20 yd. pass from C.Palmer (C.Catanzaro kick)	5	41	2:13	0-7	1	3:08
10/12 @ARI	Punt	L.Fitzgerald 24 yd. pass from C.Palmer (C.Catanzaro kick)	8	85	2:18	10-14	2	:31
10/12 @ARI	Punt	C.Catanzaro 33 yd. Field Goal	14	69	7:23	13-17	3	4:13
10/12 @ARI	Punt	C.Catanzaro 49 yd. Field Goal	8	39	4:50	13-20	4	12:54
10/12 @ARI	Fumble	C.Catanzaro 37 yd. Field Goal	6	8	2:13	13-23	4	10:27
10/19 TEN	Fumble	R.Succop 36 yd. Field Goal	4	-3	1:31	3-3	1	3:41
10/19 TEN	Interception	K.Wright 14 yd. pass from C.Whitehurst (R.Succop kick)	5	37	2:09	6-10	2	1:04
10/19 TEN	Kickoff	D.Hagan 38 yd. pass from C.Whitehurst (R.Succop kick)	8	80	5:46	16-17	4	7:41
10/27 @DAL	Punt	D. Bryant 5 yd, pass from T. Romo (D. Bailey kick)	8	80	4:18	3-7	2	4:45
10/27 @DAL	Punt	D. Bailey 21 yd. Field Goal	5	45	1:40	10-10	3	4:03
10/27 @DAL	Kickoff	J. Witten 25 yd. pass from B. Weeden (D. Bailey kick)	8	80	4:11	17-17	4	9:27
10/31 @MIN	Interception	C. Ford 20 yd. pass from T. Bridgewater (B. Walsh kick)	4	46	:23	10-7	2	:36
10/31 @MIN	Punt	M. Asiata 1 yd. run (B. Walsh kick)	6	56	2:15	10-14	3	10:44
10/31 @MIN	Kickoff	M. Asiata 7 yd. run (B. Walsh kick)	10	76	3:57	20-21	4	13:00
10/31 @MIN	Kickoff	M. Asiata 1 yd. run (M. Asiata run)	12	73	5:34	26-29	4	3:27
11/16 TB	Interception	P.Murray 32 yd. Field Goal	7	15	3:41	0-3	1	11:10
11/16 TB	Missed FG	P.Murray 38 yd. Field Goal	6	43	2:35	0-13	2	7:39
11/16 TB	Missed FG	M.Evans 36 yd. pass from J.McCown (P.Murray kick)	4	60	2:15	7-20	3	4:36
11/16 TB	Punt	M.Evans 56 yd. pass from J.McCown (P.Murray kick)	5	80	2:48	7-27	4	14:07

DRIVE RESULTS REDSKINS FIELD GOAL **PUNTS** LOST DRIVE DRIVE ENDS Total TD FG Missed Blk Downs Fumble Int. Safety Half/Game Pts. Scoring % 1st Drive 9/7 @HOU 1/0 9.1% Punt 9/14 JAX 0/1 53.8% Punt 9/21 @PHI 1/0 46.2% Touchdown 9/25 NYG 0/1 15.4% Fumble 10/6 SEA 0/1 25.0% Punt 10/12 @ARI 0/1 28.6% Punt 10/19 TEN 1/0 45.5% Field Goal 10/27 @DAL 1/0 36.4% Field Goal 11/2 @MIN 1/1 41.7% Field Goal 11/16 TB 0/1 9.1% Interception 11/23 @SF 11/30 @IND 12/7 STL 12/14 @NYG 12/20 PHI 12/28 DAL

OPPONENTS

4/4

31.4%

TOTALS

								OFFO	NEW 19						
				FIELD	GOAL	PU	NTS	I	OST DRIVE	E		DRIVE ENDS			
	Total	TD	FG	Missed	Blk	No.	Blk	Downs	Fumble	Int.	Safety	Half/Game	Pts.	Scoring %	1st Drive
9/7 @HOU	10	1	1	0	0	6	0	0	1	0	0	0/1	17	20.0%	Punt
9/14 JAX	12	1	1	0	0	8	0	1	0	1	0	0/0	10	16.7%	Punt
9/21 @PHI	13	4	3	0	0	4	0	0	1	0	0	0/1	37	53.8%	Touchdown
9/25 NYG	13	6	1	0	0	5	0	0	0	1	0	0/0	45	53.8%	Punt
10/6 SEA	12	3	2	0	0	6	0	0	0	0	0	1/0	27	41.7%	Touchdown
10/12 @ ARI	13	2	3	0	0	7	0	0	0	0	0	1/0	30	38.5%	Punt
10/19 TEN	9	2	1	0	0	5	0	0	0	1	0	0/0	17	33.3%	Punt
10/27 @DAL	11	2	1	0	0	4	0	1	2	0	0	0/1	17	27.3%	Punt
11/2 @MIN	11	4	0	0	0	6	0	1	0	0	0	0/0	29	36.4%	Punt
11/16 TB	9	2	2	0	0	4	0	0	0	0	0	1/0	27	44.4%	Field Goal
11/23 @SF															
11/30 @IND															
12/7 STL															
12/14 @NYG															
12/20 PHI															
12/28 DAL															
TOTALS	113	27	15	0	0	55	0	3	4	3	0	2/3	256	37.2%	

				OPENIN	G DRIVES						
		REDS	KINS		_	OPPONENTS					
	PLAYS	YDS	TIME	RESULTS]	PLAYS	YDS	TIME	RESULTS		
9/7 @HOU	3	8	2:15	Punt	9/7 @HOU	6	28	2:36	Punt		
9/14 JAX	4	4	2:10	Punt	9/14 JAX	3	-11	1:03	Punt		
9/21 @PHI	11	82	6:18	Touchdown	9/21 @PHI	0	0	:13	Touchdown		
9/25 NYG	6	22	2:40	Fumble	9/25 NYG	4	30	1:38	Punt		
10/6 SEA	9	25	4:35	Punt	10/6 SEA	6	65	2:16	Touchdown		
10/12 @ARI	4	22	2:09	Punt	10/12 @ARI	4	13	1:25	Punt		
10/19 TEN	9	67	4:52	Field Goal	10/19 TEN	5	5	3:39	Punt		
10/27 @DAL	6	22	2:39	Field Goal	10/27 @DAL	5	9	2:33	Punt		
11/2 @MIN	13	62	7:49	Field Goal	11/2 @MIN	3	-1	:55	Punt		
11/16 TB	1	0	:09	Interception	11/16 TB	7	15	3:41	Field Goal		
11/23 @SF					11/23 @SF						
11/30 @IND					11/30 @IND						
12/7 STL					12/7 STL						
12/14 @NYG					12/14 @NYG						
12/20 PHI					12/20 PHI						
12/28 DAL					12/28 DAL						

	IN THE RED ZONE												
	REDSKINS POSS TD FG MISS/BLK FG INT FUM DOWNS HALF/GAME AVG. POINTS												
	POSS	TD	FG	MISS/BLK FG	INT	FUM	DOWNS	HALF/GAME	AVG. POINTS				
9/7 @HOU	2	1	0	0/0	0	1	0	0/0	3				
9/14 JAX	6	4	2	0/0	0	0	0	0/0	5.0				
9/21 @PHI	4	3	0	1/0	0	0	0	0/0	4.5				
9/25 NYG	1	1	0	0/0	0	0	0	0/0	6.0				
10/6 SEA	2	1	1	0/0	0	0	0	0/0	4.5				
10/12 @ARI	2	1	1	0/0	0	0	0	0/0	4.5				
10/19 TEN	4	0	4	0/0	0	0	0	0/0	3.0				
10/27 @DAL	2	2	0	0/0	0	0	0	0/0	6.0				
11/2 @MIN	5	3	2	0/0	0	0	0	0/0	4.8				
11/16 TB	1	0	0	1/0	0	0	0	0/0	0.0				
11/23 @SF													
11/30 @IND													
12/7 STL													
12/14 @NYG													
12/20 PHI													
12/28 DAL													
TOTALS	29	16	10	1/0	0	1	0	0/0	4.3				

	OPPONENTS POSS TD FG MISS/BLK FG INT FUM DOWNS HALF/GAME AVG. POINTS													
	POSS	TD	FG	MISS/BLK FG	INT	FUM	DOWNS	HALF/GAME	AVG. POINTS					
9/7 @HOU	2	0	1	0/0	0	1	0	0/0	1.5					
9/14 JAX	1	0	1	0/0	0	0	0	0/0	3.0					
9/21 @PHI	4	2	2	0/0	0	0	0	0/0	4.5					
9/25 NYG	8	6	1	0/0	1	0	0	0/0	4.9					
10/6 SEA	5	3	2	0/0	0	0	0	0/0	4.8					
10/12 @ARI	2	0	2	0/0	0	0	0	0/0	3.0					
10/19 TEN	2	1	1	0/0	0	0	0	0/0	4.5					
10/27 @DAL	2	1	1	0/0	0	0	0	0/0	4.5					
11/2 @MIN	3	3	0	0/0	0	0	0	0/0	6.0					
11/16 TB	1	0	1	0/0	0	0	0	0/0	3.0					
11/23 @SF														
11/30 @IND														
12/7 STL														
12/14 @NYG														
12/20 PHI														
12/28 DAL														
TOTALS	30	16	12	0/0	1	1	0	0/0	4.4					

	3RD DOWN EFFICIENCY																																	
															R	RED	SKI	NS																
	3	&	1	3	&	2	3	&	3	3	&	4	3	&	5	3	&	6	3	&	7	3	&	8	3	&	9	3	&	10+	CC	NV/	ATT	%
9/7 @HOU	1	-	2	0	-	0	0	-	1	0	-	0	2	-	2	0	-	0	0	-	1	0	-	1	0	-	0	0	-	5	3	-	12	25.0%
9/14 JAX	1	-	2	1	-	1	0	-	0	2	-	3	1	-	1	0	-	0	0	-	0	0	-	2	0	-	1	1	-	4	6	-	14	42.9%
9/21 @PHI	4	-	4	0	-	2	3	-	4	0	-	0	0	-	0	1	-	1	0	-	0	0	-	0	0	-	1	0	-	3	8	-	15	53.3%
9/25 NYG	0	-	0	0	-	0	0	-	1	0	-	0	0	-	1	0	-	0	0	-	0	1	-	2	0	-	1	0	-	3	1	-	8	12.5%
10/6 SEA	0	-	2	0	-	0	1	-	2	0	-	0	2	-	2	0	-	2	0	-	0	0	-	0	0	-	0	0	-	4	3	-	12	25.0%
10/12 @ARI	1	-	2	0	-	0	0	-	2	0	-	1	0	-	0	1	-	2	0	-	0	0	-	0	0	-	0	0	-	3	2	-	10	20.0%
10/19 TEN	1	-	1	0	-	1	0	-	0	0	-	0	1	-	3	0	-	0	0	-	0	1	-	1	0	-	2	0	-	3	3	-	11	27.3%
10/27 @DAL	0	-	0	2	-	3	1	-	2	0	-	0	0	-	1	1	-	1	1	-	1	1	-	1	0	-	1	0	-	4	6	-	14	42.9%
11/2 @MIN	1	-	3	1	-	1	0	-	1	2	-	2	1	-	1	0	-	0	1	-	1	0	-	1	0	-	1	0	-	2	6	-	13	46.2%
11/16 TB	1	-	1	0	-	2	1	-	1	0	-	1	2	-	2	0	-	1	0	-	0	0	-	0	0	-	0	0	-	5	4	-	13	30.8%
11/23 @SF		-			-			-			-			-			-			-			-			-			-			-		
11/30 @IND		-			-			-			-			-			-			-			-			-			-			-		
12/7 STL		-			-			-			-			-			-			-			-			-			-			-		
12/14 @NYG		-			-			-			-			-			-			-			-			-			-			-		
12/20 PHI		-			-			-			-			-			-			-			-			-			-			-		
12/28 DAL		-			-			-			-			-			-			-			-			-			-			-		
TOTALS	10	-	17	4	-	10	6	-	14	4	-	7	9	-	13	3	-	7	2	-	3	3	-	8	0	-	7	1	-	36	42	-	122	34.4%
	4	58.89	6	4	40.0	%	4	12.99	%		57.19	6	6	59.29	%	4	12.99	%	(66.7%	ó	3	37.5%	ó	(0.0%			2.89	%				
				3R	D &	1-3							3RI	D &	4-6								3	RD	& 7	+								
		20	-	41		4	8.8%	ó			16	-	27		5	9.39	6				6	-	54			1	1.19	%						

O	P	PC	N	\mathbf{E}	N	T۶

	3	&	1	3	&	2	3	&	3	3	&	4	3	&	5	3	&	6	3	&	7	3	&	8	3	&	9	3	&	10+	CO	ONV	//AT	Г	%
9/7 @HOU	3	-	5	1	-	1	1	-	1	0	-	1	0	-	0	1	-	2	0	-	0	1	-	1	0	-	1	0	-	2	7	-	14	ļ	50.0%
9/14 JAX	0	-	0	0	-	1	0	-	1	0	-	1	0	-	0	0	-	0	1	-	2	0	-	0	1	-	2	1	-	6	3	-	13	3	23.1%
9/21 @PHI	0	-	0	0	-	0	0	-	1	0	-	0	0	-	0	1	-	2	0	-	2	2	-	3	0	-	0	1	-	3	4	-	1		36.4%
9/25 NYG	1	-	1	3	-	3	0	-	0	4	-	4	0	-	1	0	-	0	1	-	2	0	-	1	1	-	3	1	-	1	11	-	16	5	68.8%
10/6 SEA	2	-	3	0	-	0	0	-	2	1	-	1	1	-	3	0	-	0	0	-	1	0	-	0	1	-	2	0	-	2	5	-	14	ļ.	35.7%
10/12 @ARI	1	-	3	2	-	3	1	-	1	0	-	0	0	-	1	0	-	0	1	-	1	0	-	1	0	-	0	2	-	7	7	-	17	7	41.2%
10/19 TEN	1	-	1	0	-	0	0	-	0	0	-	0	0	-	0	0	-	3	0	-	0	1	-	1	0	-	0	1	-	6	3	-	1		27.3%
10/27 @DAL	1	-	2	0	-	0	0	-	3	1	-	1	1	-	2	1	-	1	0	-	0	1	-	2	0	-	0	0	-	1	5	-	12	2	41.7%
11/2 @MIN	2	-	3	0	-	0	0	-	0	1	-	3	1	-	1	1	-	1	0	-	0	1	-	1	0	-	0	2	-	6	8	-	1.5	5	53.3%
11/16 TB	1	-	1	0	-	0	0	-	0	0	-	1	0	-	2	0	-	0	0	-	0	0	-	1	0	-	0	2	-	5	3	-	10)	30.0%
11/23 @SF		-			-			-			-			-			-			-			-			-			-			-			
11/30 @IND		-			-			-			-			-			-			-			-			-			-			-			
12/7 STL		-			-			-			-			-			-			-			-			-			-			-			
12/14 @NYG		-			-			-			-			-			-			-			-			-			-			-			
12/20 PHI		-			-			-			-			-			-			-			-			-			-			-			
12/28 DAL		-			-			-			-			-			-			-			-			-			-			-			
TOTALS	12	-	19	6	-	8	2	-	9	7	-	12	3	-	10	4	-	9	3	-	8	6	•	11	3	-	8	10	-	39	56	-	13	3	42.1%
•	(53.29	%		75.0	%		22.29	%	4	58.39	%		0.09	6	4	4.49	6	3	37.59	ó	5	4.5%	Ò	3	7.59	%		25.6	5%					
		-		3R	RD &	1-3	-						3RI	D &	4-6	-							3	RD	& 7	+		-							
		20	-	36		- 5	5.69	6			14	-	31			45%					22	-	66			3	3.3	%							

GAME-BY-GAME INDIVIDUAL H	IGHS
---------------------------	------

				REDSKINS				
		PASSING		RUS	HING	RECE	IVING	TACKLES
	Yards	Attempts	Completions	Yards	Attempts	Yards	Receptions	Total
9/7 @HOU	R. Griffin III (267)	R. Griffin III (37)	R. Griffin (29)	A. Morris (91)	A. Morris (14)	N. Paul (86)	P. Garçon (10)	D. Hall (8)
9/14 JAX	K. Cousins (250)	K. Cousins (33)	K. Cousins (22)	A. Morris (85)	A. Morris (22)	N. Paul (99)	N. Paul (8)	Multiple (6)
9/21 @PHI	K. Cousins (427)	K. Cousins (48)	K. Cousins (30)	A. Morris (77)	A. Morris (23)	P. Garçon (138)	P.Garçon (11)	B. Meriweather (6)
9/25 NYG	K. Cousins (257)	K. Cousins (33)	K. Cousins (19)	A. Morris (63)	A. Morris (12)	R. Helu (78)	R. Helu (5)	R. Clark (14)
10/6 SEA	K. Cousins (283)	K. Cousins (36)	K. Cousins (21)	A. Morris (29)	A. Morris (13)	D. Jackson (157)	Multiple (5)	P. Riley (10)
10/12 @ARI	K. Cousins (354)	K. Cousins (38)	K. Cousins (24)	A. Morris (41)	A. Morris (13)	D. Jackson (115)	J. Reed (8)	R. Kerrigan (9)
10/19 TEN	K. Cousins (139)	K. Cousins (16)	C. McCoy (11)	A. Morris (54)	A. Morris (18)	P. Garçon (87)	Multiple (5)	K. Robinson (14)
10/27 @DAL	C. McCoy (299)	C. McCoy (30)	C. McCoy (25)	A. Morris (73)	A. Morris (18)	D. Jackson (136)	J. Reed (7)	K. Robinson (10)
11/2 @MIN	R. Griffin III (251)	R. Griffin III (28)	R. Griffin (18)	A. Morris (92)	A. Morris (19)	D. Jackson (120)	Multiple (4)	P. Riley (9)
11/16 TB	R. Griffin III (207)	R. Griffin III (32)	R. Griffin (23)	A. Morris (96)	A. Morris (20)	R. Helu (57)	R. Helu (6)	K. Robinson (7)
11/23 @SF								
11/30 @IND								
12/7 STL								
12/14 @NYG								
12/20 PHI								
12/28 DAL								

OPPONENTS

		PASSING		RUS	HING	RECE	IVING	TACKLES
	Yards	Attempts	Completions	Yards	Attempts	Yards	Receptions	Total
9/7 @HOU	R. Fitzpartick (206)	R. Fitzpartick (22)	R. Fitzpartick (14)	A. Foster (103)	A. Foster (27)	A. Johnson (93)	A. Johnson (6)	J. Joseph (11)
9/14 JAX	C. Henne (193)	C. Henne (28)	C. Henne (14)	C. Henne (17)	T. Gerhart (7)	A. Robinson (75)	A. Robinson (4)	J. Evans (14)
9/21 @PHI	N. Foles (325)	N. Foles (41)	N. Foles (27)	L. McCoy (22)	L. McCoy (19)	J. Maclin (154)	Multiple (8)	B. Fletcher (9)
9/25 NYG	E. Manning (300)	E. Manning (39)	E. Manning (28)	A. Williams (66)	A. Williams (15)	V. Cruz (108)	R. Randle (8)	J. Williams (9)
10/6 SEA	R. Wilson (201)	R. Wilson (24)	R. Wilson (18)	R. Wilson (122)	M. Lynch (17)	D. Baldwin (50)	M. Lynch (5)	B. Wagner (8)
10/12 @ARI	C. Palmer (250)	C. Palmer (44)	C. Palmer (28)	A. Ellington (67)	A. Ellington (19)	L. Fitzgerald (98)	Multiple (6)	R. Johnson (7)
10/19 TEN	C. Whitehurst (160)	C. Whitehurst (26)	C. Whitehurst (17)	B. Sankey (56)	B. Sankey (16)	K. Wright (68)	K. Wright (6)	M. Griffin (9)
10/27 @DAL	T. Romo (209)	T. Romo (28)	T. Romo (17)	D. Murray (141)	D. Murray (19)	D. Murray (80)	T. Williams (6)	J. Durant (10)
11/2 @MIN	T. Bridgewater (268)	T. Bridgewater (42)	T. Bridgewater (26)	J. McKinnon (54)	J. McKinnon (14)	G. Jennings (76)	G. Jennings (6)	H. Smith (10)
11/16 TB	J. McCown (288)	J. McCown (23)	J. McCown (15)	C. Sims (36)	C. Sims (13)	M. Evans (209)	M. Evans (7)	L. David (12)
11/23 @SF								
11/30 @IND								
12/7 STL								
12/14 @NYG								
12/20 PHI								
12/28 DAL								

OVERALL

				OTERCIE				
		PASSING		RUS	HING	RECE	IVING	TACKLES
	Yards	Attempts	Completions	Yards	Attempts	Yards	Receptions	Total
9/7 @HOU	R. Griffin III (267)	R. Griffin III (37)	R. Griffin III (29)	A. Foster (103)	A. Foster (27)	A. Johnson (93)	P. Garçon (10)	J. Joseph (11)
9/14 JAX	K. Cousins (250)	K. Cousins (33)	K. Cousins (22)	A. Morris (85)	A. Morris (22)	N. Paul (99)	N. Paul (8)	J. Evans (14)
9/21 @PHI	K. Cousins (427)	K. Cousins (48)	K. Cousins (30)	A. Morris (77)	A. Morris (23)	J. Maclin (154)	P. Garçon (11)	B. Fletcher (9)
9/25 NYG	E. Manning (300)	E. Manning (39)	E. Manning (28)	A. Williams (66)	A. Williams (15)	V. Cruz (108)	R. Randle (8)	R. Clark (14)
10/6 SEA	K. Cousins (283)	K. Cousins (36)	K. Cousins (21)	R. Wilson (122)	M. Lynch (17)	D. Jackson (157)	Multiple (5)	P. Riley (10)
10/12 @ARI	K. Cousins (354)	K. Cousins (38)	C. Palmer (28)	A. Ellington (67)	A. Ellington (19)	D. Jackson (115)	J. Reed (8)	R. Kerrigan (9)
10/19 TEN	C. Whitehurst (160)	C. Whitehurst (26)	C. Whitehurst (17)	B. Sankey (56)	A. Morris (18)	P. Garçon (87)	K. Wright (6)	K. Robinson (14)
10/27 @DAL	C. McCoy (299)	C. McCoy (30)	C. McCoy (25)	D. Murray (141)	D. Murray (19)	D. Jackson (136)	J. Reed (7)	Multiple (10)
11/2 @MIN	T. Bridgewater (268)	T. Bridgewater (42)	T. Bridgewater (26)	A. Morris (92)	A. Morris (19)	D. Jackson (120)	G. Jennings (6)	H. Smith (10)
11/16 TB	J. McCown (288)	R. Griffin III (32)	R. Griffin (23)	A. Morris (96)	A. Morris (20)	M. Evans (209)	M. Evans (7)	L. David (12)
11/23 @SF								
11/30 @IND								
12/7 STL								
12/14 @NYG								
12/20 PHI								
12/28 DAL								

		REGULAR SEASON HIGHS / L	OWS	
	RI	EDSKINS	OPP	PONENTS
	HIGH	LOW	HIGH	LOW
Points	41 vs. JAX	6 @ HOU	45 vs. NYG	10 vs. JAX
First Downs	32 vs. JAX	14 vs. SEA	31 vs. NYG	8 vs. JAX
Total Offense	511 @ PHI	307 vs. SEA	449 vs. NYG	148 vs. JAX
Net Yards Rushing	191 vs. JAX	32 vs. SEA	225 vs. SEA	25 vs. JAX
Net Yards Passing	427 @ PHI	167 vs. TB	325 @ PHI	123 vs. JAX
Offensive Plays	81 vs. JAX	52 vs. NYG	78 vs. NYG	46 vs. TB
Rushing Attempts	42 vs. JAX	17, last @ ARI	38 vs. NYG	10 vs. JAX
Pass Attempts	48 @ PHI	28, last @ MIN	44 @ ARI	22 @ HOU
Pass Completions	30 @ PHI	18, last @ MIN	28, last vs. ARI	14 @ HOU
Passes Had Intercepted	4 vs. NYG	0 vs. SEA	1, last vs. TEN	0, last vs. TB
Sacks Allowed	6 vs. TB	0 @ PHI	10 vs. JAX	0 @ PHI
Fumbles	4 vs. TB	0, last @ DAL	4 @ DAL	0, last @ MIN
Fumbles Lost	2, last vs. NYG	0, last @ MIN	2 @ DAL	0, last @ MIN
Total Turnovers	6 vs. NYG	0, last @ DAL	2, last @ DAL	0, last @ MIN
Penalties	11, last vs. NYG	3 vs. SEA	14 @ ARI	3 @ DAL
Yards Penalized	131 @ PHI	30 vs. SEA	108 @ ARI	35 @ DAL
Time of Possession	39:01 vs. JAX	22:43 vs. NYG	37:17 vs. NYG	20:59 vs. JAX
Defensive Interceptions	1, last vs. TEN	0, last vs. TB	4 vs. NYG	0, last @ MIN
Total Takeaways	2, last @ DAL	0, last vs. TB	6 vs. NYG	0, last @ MIN
Drive (plays)	13, last @ DAL	1, last vs. TB	14 @ ARI	0 @ ARI
Drive (yards)	92 vs. JAX	-13 @ MIN	90 @ HOU	-3 vs. TEN
Third Down Conversions	8/15 @ PHI (53%)	1/8 vs. NYG (13%)	11/16 vs. NYG (69%)	3/13 vs. JAX (23%)

REGULAR SEASON INDIVIDUAL HIGHS

	REDSKINS	OPPONENTS
Yards Rushing	96 by Alfred Morris vs. TB	141 by DeMarco Murray @ DAL
Rushing Attempts	23 by Alfred Morris @ PHI	27 by Arian Foster @ HOU
Rushing TDs	2, last by Alfred Morris @ MIN	3 by Matt Asiata @ MIN
Receptions	11 by Pierre Garçon @ PHI	8, last by Rueben Randle vs. NYG
Yards Receiving	157 by DeSean Jackson vs. SEA	209 by Mike Evans vs. TB
Receiving TDs	1, last by Roy Helu, Jr. vs. TB	3 by Larry Donnell vs. NYG
Combined Yards (rush/rec)	157 by DeSean Jackson vs. SEA	209 by Mike Evans vs. TB
All-Purpose Yards (rush/rec/ret)	157 by DeSean Jackson vs. SEA	209 by Mike Evans vs. TB
Yards Passing	427 by Kirk Cousins @ PHI	325 by Nick Foles @ PHI
Pass Attempts	48 by Kirk Cousins @ PHI	44 by Carson Palmer @ ARI
Pass Completions	30 by Kirk Cousins @ PHI	28, last by Carson Palmer @ ARI
TD Passes	3 by Kirk Cousins @ PHI	3 by Nick Foles @ PHI
Interceptions Thrown	4 by Kirk Cousins vs. NYG	1, last by Charlie Whitehurst vs. TEN
Longest Run	29 by Alfred Morris @ DAL	51 by DeMarco Murray @ DAL
Longest Pass Completion	81 by Kirk Cousins @ PHI	76 by Ryan Fitzpatrick @ HOU
Longest Kickoff Return	45 by Andre Roberts @ MIN	102 by Chris Polk @ PHI
Longest Punt Return	37 by Andre Roberts @ DAL	21 by Bryan Walters vs. SEA
Longest Interception Return	14 by Trenton Robinson vs. JAX	39 by Antrel Rolle vs. NYG
Longest Punt	77 by Tress Way vs. NYG	60 by Shane Lechler @ HOU
Longest Field Goal	49 by Kai Forbath @ PHI	51 by Cody Parkey @ PHI
Touchdowns Scored	2, last by Alfred Morris @ MIN	3, last by Matt Asiata @ MIN
Points Scored	13 by Kai Forbath vs. TEN	20 by Matt Asiata @ MIN

20-YARD PLAYS FROM SCRIMMAGE

		REDSKINS			OPPONENTS
	YDS	PLAY		YDS	PLAY
9/7 @HOU	22	Robert Griffin III pass to Andre Roberts	9/7 @HOU	76	Ryan Fitzpatrick pass to DeAndre Hopkins
9/7 @HOU	21	Alfred Morris run	9/7 @HOU	33	Ryan Fitzpatrick pass to Andre Johnson
9/14 JAX	31	Kirk Cousins pass to Andre Roberts	9/7 @HOU	20	Ryan Fitzpatrick pass to Andre Johnson
9/14 JAX	26	Kirk Cousins pass to Niles Paul	9/14 JAX	63	Chad Henne pass to Marcedes Lewis
9/14 JAX	23	Kirk Cousins pass to Niles Paul	9/14 JAX	54	Chad Henne pass to Allen Robinson
9/14 JAX	21	Kirk Cousins pass to Ryan Grant	9/21 @PHI	40	Nick Foles pass to Jeremy Maclin
9/14 JAX	20	Kirk Cousins pass to Darrel Young	9/21 @PHI	27	Nick Foles pass to Jeremy Maclin
9/21 @PHI	81	Kirk Cousins pass to DeSean Jackson	9/21 @PHI	26	Nick Foles pass to Jeremy Maclin
9/21 @PHI	55	Kirk Cousins pass to Roy Helu, Jr.	9/21 @PHI	22	Nick Foles pass to Darren Sproles
9/21 @PHI	43	Kirk Cousins pass to Pierre Garçon	9/21 @PHI	21	Nick Foles pass to Riley Cooper
9/21 @PHI	37	Kirk Cousins pass to Niles Paul	9/25 NYG	36	Eli Manning pass to Victor Cruz
9/21 @PHI	28	Kirk Cousins pass to DeSean Jackson (13) + penalty (15)	9/25 NYG	29	Eli Manning pass to Victor Cruz
9/21 @PHI	23	Kirk Cousins pass to Pierre Garçon	9/25 NYG	27	Eli Manning pass to Rueben Randle
9/25 NYG	43	Kirk Cousins pass to Niles Paul (28) + penalty (15)	9/25 NYG	25	Eli Manning pass to Rueben Randle (10) + penalty (15)
9/25 NYG	36	Kirk Cousins pass to Roy Helu, Jr.	9/25 NYG	23	Andre Williams run
9/25 NYG	27	Kirk Cousins pass to Roy Helu, Jr.	9/25 NYG	21	Eli Manning pass to Rueben Randle
9/25 NYG	26	Kirk Cousins pass to Alfred Morris	9/25 NYG	20	Eli Manning pass to Victor Cruz
9/25 NYG	20	Alfred Morris run	10/6 SEA	36	Russell Wilson pass to Cooper Helfet
10/6 SEA	60	Kirk Cousins pass to DeSean Jackson	10/6 SEA	30	Russell Wilson pass to Marshawn Lynch
10/6 SEA	57	Kirk Cousins pass to DeSean Jackson	10/6 SEA	29	Russell Wilson run
10/6 SEA	22	Kirk Cousins pass to DeSean Jackson	10/6 SEA	24	Marshawn Lynch run (9) + penalty (15)
10/6 SEA	22	Kirk Cousins pass to Roy Helu, Jr.	10/6 SEA	22	Russell Wilson run
10/6 SEA	20	Kirk Cousins pass to Roy Helu, Jr.	10/6 SEA	20	Russell Wilson pass to Doug Baldwin
10/12 @ARI	64	Kirk Cousins pass to DeSean Jackson	10/12 @ARI	24	Carson Palmer pass to Larry Fitzgerald
10/12 @ARI	42	Kirk Cousins pass to DeSean Jackson	10/12 @ARI	22	Carson Palmer pass to Larry Fitzgerald
10/12 @ARI	33	Kirk Cousins pass to Roy Helu, Jr.	10/12 @ARI	20	Carson Palmer pass to Michael Floyd
10/12 @ARI	22	Kirk Cousins pass to Andre Roberts	10/19 TEN	38	Charlie Whitehurst pass to D. Hagan
10/12 @ARI	20	Kirk Cousins pass to Jordan Reed	10/27 @DAL	51	DeMarco Murray run
10/19 TEN	70	Colt McCoy pass to Pierre Garçon	10/27 @DAL	25	Brandon Weeden pass to Jason Witten
10/19 TEN	50	Kirk Cousins pass to DeSean Jackson	10/27 @DAL	24	Tony Romo pass to DeMaro Murray
10/19 TEN	37	Kirk Cousins pass to Roy Helu, Jr.	10/27 @DAL	23	Brandon Weeden pass to DeMarco Murray
10/19 TEN	22	Kirk Cousins pass to Jordan Reed	10/27 @DAL	20	Tony Romo pass to Dez Bryant
10/27 @DAL	49	Colt McCoy pass to DeSean Jackson	10/31 @MIN	30	Teddy Bridgewater pass to Jerick McKinnon
10/27 @DAL	45	Colt McCoy pass to DeSean Jackson	10/31 @MIN	22	Teddy Bridgewater pass to Greg Jennings
10/27 @DAL	29	Alfred Morris run	10/31 @MIN	21	Teddy Bridgewater pass to Jarius Wright
10/27 @DAL	23	Colt McCoy pass to Pierre Garçon	10/31 @MIN	21	Teddy Bridgewater pass to Chase Ford
10/27 @DAL	20	Colt McCoy pass to Niles Paul	10/31 @MIN	20	Teddy Bridgewater pass to Chase Ford
10/31 @MIN	56	Robert Griffin III pass to DeSean Jackson	11/16 TB	56	Josh McCown pass to Mike Evans
10/31 @MIN	45	Robert Griffin III pass to DeSean Jackson	11/16 TB	51	Josh McCown pass to Mike Evans
10/31 @MIN	24	Robert Griffin III pass to Roy Helu, Jr.	11/16 TB	36	Josh McCown pass to Mike Evans
11/16 TB	30	Robert Griffin III pass to Roy Helu, Jr.	11/16 TB	34	Josh McCown pass to Mike Evans
11/16 TB	24	Robert Griffin III pass to Alfred Morris	11/16 TB	21	Josh McCown pass to Brandon Myers
11/10 10		1.0001. Crimi in pubb to rained month	11/10 11	21	Tool 1.12 Comi pass to Diandon 111you

9/7 @HOU

9/14 JAX

9/21 @PHI

9/25 NYG

10/6 SEA

10/12 @ARI

10/27 @DAL

10/31 @MIN

11/16 TB

10/19 TEN

3:21

13:56

7:39

13:16

12:10

2:18

10

1

4

2

INSTANT REPLAYS CHALLENGE BY REDSKINS RULING ON THE FIELD QT TIME DOWN YDS PLAY REVIEW RESULT 3 Robert Griffin III pass incomplete to Andre Roberts Incomplete Upheld 2 9 Robert Griffin III pass incomplete to DeSean Jackson Upheld Incomplete 11 Nick Foles pass to Riley Cooper Complete Upheld 10 Kirk Cousins pass incomplete to DeSean Jackson Incomplete Upheld 20 2 Russell Wilson pass to L. Willson Complete Upheld None

Incomplete

Upheld

CHALLENGE BY OPPONENTS

None

None

Teddy Bridgewater pass incomplete to Cordarrelle Patterson

None

	QT	TIME	DOWN	YDS	PLAY	RULING ON THE FIELD	REVIEW RESULT
9/7 @HOU	2	6:41	2	2	Alfred Morris run	Runner down by contact	Upheld
9/14 JAX					None		
9/21 @PHI	3	6:15	2	10	Kirk Cousins pass to Niles Paul	Complete	Reversed
9/21 @PHI	4	10:07	1	10	Nick Foles pass intercepted by Bashaud Breeland	Interception	Reversed
9/25 NYG					None		
10/6 SEA					None		
10/12 @ARI	2	11:45	3	10	Kirk Cousins pass to Jordan Reed	Complete (First Down)	Reversed
10/19 TEN	1	12:54	2	13	Alfred Morris run	Runner down by contact	Upheld
10/27 @DAL	2	4:45	1	10	Silas Redd, Jr. run	Runner down by contact	Upheld
11/16 TB					None		

CHALLENGE BY REVIEW ASSISTANT

					CHALLENGE BT REVIEW ASSISTANT		
	QT	TIME	DOWN	YDS	PLAY	RULING ON THE FIELD	REVIEW RESULT
9/7 @HOU					None		
9/14 JAX					None		
9/21 @PHI	4	8:30	3	8	Nick Foles incomplete pass to Jeremy Maclin	Incomplete	Reversed
9/25 NYG	2	1:56	2	10	Kirk Cousins pass incomplete to Niles Paul	Incomplete	Reversed
9/25 NYG	3	6:34	2	6	Eli Manning pass intercepted by Keenan Robinson	Interception	Upheld
10/6 SEA					None		
10/12 @ARI	2	1:18	1	10	Carson Palmer pass to John Brown	Complete	Upheld
10/12 @ARI	4	12:54	1	10	Kirk Cousins pass to Andre Roberts and fumble	Fumble	Upheld
10/19 TEN	1	11:01	2	9	Kirk Cousins pass to Logan Paulsen and fumble	Fumble	Reversed
10/27 @DAL	1	1:31	2	12	Colt McCoy pass intercepted by J.J. Wilcox	Interception	Upheld
10/27 @DAL	2	13:08	1	10	DeMarco Murray run	Fumble	Upheld
10/27 @DAL	2	4:52	1	5	Tony Romo pass to Dez Bryant	Touchdown	Upheld
10/27 @DAL	4	1:25	2	1	Tony Romo fumble	Recovered by Dallas	Upheld
10/31 @MIN	2	1:04	1	10	Robert Griffin III pass to Andre Roberts	Interception	Upheld
10/31 @MIN	3	7:28	1	10	Robert Griffin III pass to DeSean Jackson	Touchdown	Upheld
11/16 TB	2	3:27	2	6	Robert Griffin III pass to Roy Helu, Jr. and fumble	Fumble	Upheld

TEAM TOTALS

Won in Overtime

By Redskins: 10/27/14 at Dallas Cowboys, 20-17 OT (last score at 9:43 by Kai Forbath 40-yard field goal)
By Opponent: 11/20/11 vs. Dallas Cowboys, 27-24 OT (last score at 5:47 by Dan Bailey 39-yard field goal)

Won by Scoring in the Last Two Minutes of Regulation

By Redskins: 10/19/14 vs. Tennessee Titans, 19-17 (last score at 0:00 by Kai Forbath 22-yard field goal)

By Opponent: 12/22/13 vs. Dallas Cowboys, 24-23 (last score at 1:08 by Tony Romo 10-yard pass to DeMarco Murray)

Tied Game by Scoring in the Last Two Minutes of Regulation

By Redskins: 12/9/12 win vs. Baltimore Ravens, 31-28 OT (tied game at 28 with 0:29 by Pierre Garçon 11-yard pass from Kirk Cousins and two-point conversion)

By Opponent: 11/3/13 win vs. San Diego Chargers, 30-24 OT (tied game at 24 with 0:03 by Nick Novak 19-yard field goal)

Shutout

By Redskins: 9/30/91 vs. Philadelphia Eagles, 23-0 By Opponent: 10/30/11 at Buffalo Bills, 23-0

Held Opponent without a Touchdown

By Redskins: 11/18/12 win vs. Philadelphia Eagles, 31-6 By Opponent: 12/29/13 loss at New York Giants, 20-6

Game Finished in a Tie

Redskins Home: 11/23/97 vs. New York Giants, 7-7 Redskins Away: 10/5/69 at San Francisco 49ers, 17-17

Scoreless First Half

Redskins Home: 10/19/08 win vs. Cleveland Browns, 14-11

Redskins Away: None since 1970

Won by 20 or More Points

By Redskins: 9/14/14 vs. Jacksonville Jaguars, 41-10 By Opponent: 11/16/14 vs. Tampa Bay Buccaneers, 27-7

Won After Trailing by 20 or More Points

By Redskins: 10/2/99 vs. Carolina Panthers, 38-36 (trailed 0-21 in 2nd quarter)
By Opponent: 9/12/99 vs. Dallas Cowboys, 41-35 OT (trailed 14-35 in 4th quarter)

Held a 28 or More Point Lead

By Redskins: 9/14/14 win vs. Jacksonville Jaguars, 41-10 (31)
By Opponent: 9/25/14 loss vs. New York Giants, 45-14 (31)

Held a 21 or More Point Lead

By Redskins: 9/14/14 win vs. Jacksonville Jaguars, 41-10 (31) By Opponent: 9/25/14 loss vs. New York Giants, 45-14 (31)

Scored 20 or More Points in a Quarter

By Redskins: 10/20/13 win vs. Chicago Bears, 45-41 (21 points in 2nd quarter)
By Opponent: 12/8/13 loss vs. Kansas City Chiefs, 45-10 (21 points in 2nd quarter)

Scored 20 or More Points in a Half

By Redskins: 9/21/14 loss at Philadelphia Eagles, 37-34 (20 points in 1st half)
By Opponent: 11/2/14 loss at Minnesota Vikings, 29-26 (22 points in 2nd half)

Touchdowns Scored by Offense and Defense

By Redskins: 10/27/13 loss at Denver Broncos, 45-21 (2 offense, 1 defense)
By Opponent: 11/16/14 loss vs. Tampa Bay Buccaneers, 27-7 (2 offense, 1 defense)

Touchdowns Scored by Offense, Defense and Special Teams

By Redskins: 12/7/97 win vs. Arizona Cardinals, 38-28 (3 offense, 1 defense, 1 special teams)
By Opponent: 9/5/88 loss at New York Giants, 27-20 (1 offense, 1 defense, 1 special teams)

Safety Scored

By Redskins: 12/23/07 Kedric Golston vs. Minnesota Vikings (Stopped RB Tony Richardson in end zone)
By Opponent: 9/9/13 Trent Cole vs. Philadelphia Eagles (Stopped RB Alfred Morris in end zone)

Two-Point Conversion

By Redskins: 11/17/13 Robert Griffin III pass to Nick Williams & Griffin III run at Philadelphia Eagles

By Opponent: 11/2/14 Matt Asiata run at Minnesota Vikings

TEAM TOTALS

No Penalties in Game

By Redskins: 11/16/03 loss at Carolina Panthers, 20-17 By Opponent: 11/5/89 loss vs. Dallas Cowboys, 13-3

50 or More Points Scored in a Game

By Redskins: 9/19/99 win at New York Giants, 50-21 By Opponent: 11/15/10 loss vs. Philadelphia Eagles, 59-28

40 or More Points Scored in a Game

By Redskins: 9/14/14 win vs. Jacksonville Jaguars, 41-10 By Opponent: 9/25/14 loss vs. New York Giants, 45-14

OFFENSIVE TOTALS

500 or More Total Net Yards of Offense

By Redskins: 9/21/14 loss at Philadelphia Eagles, 37-34 (511; 84 rushing, 427 passing) By Opponent: 9/15/13 loss at Green Bay Packers, 38-20 (580; 139 rushing, 441 passing)

400 or More Total Net Yards of Offense

By Redskins: 10/27/14 win at Dallas Cowboys, 20-17 OT (409; 123 rushing, 286 passing)
By Opponent: 10/6/14 loss vs. Seattle Washington, 27-17 (403; 225 rushing, 178 passing)

300 or More Net Yards Rushing by Team

By Redskins: 11/3/85 win at Atlanta Falcons, 44-10 (307) By Opponent: 11/29/59 loss at New York Giants, 45-14 (351)

200 or More Net Yards Rushing by Team

By Redskins: 11/3/13 win vs. San Diego Chargers, 30-24 OT (209) By Opponent: 10/6/14 loss vs. Seattle Seahawks, 27-17 (225)

Individual 200-Yard Rushing Game

By Redskins: 12/30/12 Alfred Morris (33-200-3 TDs) vs. Dallas Cowboys By Opponent: 12/30/06 Tiki Barber (23-234-3 TDs) vs. New York Giants

Individual 150-Yard Rushing Game

By Redskins: 12/30/12 Alfred Morris (33-200-3 TDs) vs. Dallas Cowboys By Opponent: 12/8/13 Jamaal Charles (19-151-1 TD) vs. Kansas City Chiefs

Individual 100-Yard Rushing Game

By Redskins: 11/7/13 Alfred Morris (26-139) at Minnesota Vikings By Opponent: 10/27/14 DeMarco Murray (19-141) at Dallas Cowboys

Two 100-Yard Rushers in the Same Game

By Redskins: 12/4/05 Clinton Portis (27-136-2 TDs) & Rock Cartwright (9-118) at St. Louis Rams
By Opponent: 11/3/96 Darick Holmes (22-122-3 TDs) & Thurman Thomas (23-107-1 TD) at Buffalo Bills

Consecutive 100-Yard Rushing Games (Same Season)

By Redskins: $\frac{11/3/13}{11/7/13}$ Alfred Morris (25-121-1 TD) vs. San Diego Chargers; Morris (26-139) at Minnesota Vikings

9/9/13 -

By Opponent: LeSean McCoy (31-184-1 TD) vs. Philadelphia Eagles; James Starks (20-132-1 TD) at Green Bay Packers

Combined 200-Yard Rushing by Two Players

By Redskins: 12/30/12 263 by Alfred Morris (33-200-3 TDs) & Robert Griffin III (6-63-1 TD) vs. Dallas Cowboys

By Opponent: 9/9/13 238/212 by LeSean McCoy (31-184-1 TD) & Michael Vick (9-54-1 TD)/Bryce Brown (9-28) vs. Philadelphia Eagles

Individual with 30 or More Carries

By Redskins: 12/30/12 Alfred Morris (33-200-3 TDs) vs. Dallas Cowboys
By Opponent: 9/9/13 LeSean McCoy (31-2184-1 TD) vs. Philadelphia Eagles

Individual with 25 or More Carries

By Redskins: 11/7/13 Alfred Morris (26-139) at Minnesota Vikings By Opponent: 9/7/14 Arian Foster (27-103) at Houston Texans

Rushing Play of 60 or More Yards

By Redskins: 10/14/12 76t by Robert Griffin III vs. Minnesota Vikings By Opponent: 12/24/11 67 by Toby Gerhart vs. Minnesota Vikings

OFFENSIVE TOTALS

Rushing Play of 40 or More Yards				
By Redskins:	10/13/13	45t by Alfred Morris at Dallas Cowboys		
By Opponent:	10/27/14	51 by DeMarco Murray at Dallas Cowboys		

Individual with Two or More Rushing Touchdowns

11/2/14 Alfred Morris (19-92-2 TDs) at Minnesota Vikings By Redskins: 11/2/14 By Opponent: Matt Asiata (10-26-3 TDs) at Minnesota Vikings

400 Net Yards Passing by Team

By Redskins: 9/21/14 loss at Philadelphia Eagles, 37-34 (427) By Opponent: 9/15/13 loss at Green Bay Packers, 38-20 (441)

300 Net Yards Passing by Team

By Redskins: 10/12/14 loss at Arizona Cardinals, 30-20 (335) 9/21/14 By Opponent: loss at Philadelphia Eagles, 37-34 (325)

Individual with 50 or More Pass Attempts

By Redskins: 9/22/13 Robert Griffin III (50-32-326-1 INT-0 TDs) vs. Detroit Lions By Opponent: 11/22/12 Tony Romo (62-37-441-2 INTs-3TDs) at Dallas Cowboys

Individual with 40 or More Pass Attempts

By Redskins: 9/21/14 Kirk Cousins (48-30-427-3 TDs-1 INT) at Philadelphia Eagles By Opponent: 11/2/14 Teddy Bridgewater (42-26-268-1 TD) at Minnesota Vikings

Individual with 30 or More Pass Completions

By Redskins: 9/21/14 Kirk Cousins (48-30-427-3 TDs-1 INT) at Philadelphia Eagles By Opponent: 10/27/13 Peyton Manning (44-30-354-3 INTs-4 TDs) at Denver Broncos

Individual with 25 or More Pass Completions

By Redskins: 10/27/14 Colt McCoy (30-25-299-1 INT) at Dallas Cowboys 11/2/14 By Opponent: Teddy Bridgewater (42-26-268-1 TD) at Minnesota Vikings

No Sacks Allowed

By Redskins: 9/21/14 loss at Philadelphia Eagles (48 attempts by Kirk Cousins) 9/21/14 loss at Philadelphia Eagles (41 attempts by Nick Foles) By Opponent:

Individual 400-Yard Passing Game

By Redskins: 9/21/14 Kirk Cousins (48-30-427-3 TDs-1 INT) at Philadelphia Eagles By Opponent: 9/15/13 Aaron Rodgers (42-34-480-0 INTs-4 TDs) at Green Bay Packers

Individual 300-Yard Passing Game

By Redskins: Kirk Cousins (38-24-354-2 TDs-3 INTs) at Arizona Cardinals 10/12/14 9/25/14 Eli Manning (39-28-300-4 TDs-1 INT) vs. New York Giants By Opponent:

Consecutive 300-Yard Passing Games (Same Season)

9/9/13 -Robert Griffin III (49-30-329-2 INTs-2 TDs) vs. Philadelphia Eagles; Griffin III (40-26-320-1 INT-3 TDs) at Green Bay Packers; By Redskins:

9/15/13 -Griffin III (50-32-326-1 INT-0 TDs) vs. Detroit Lions

9/22/13

9/21/14 -Nick Foles (41-27-325-3 TDs) at Philadelphia Eagles; Eli Manning (39-28-300-4 TDs-1 INT) vs. New York Giants By Opponent: 9/25/14

Individual with Four or More Touchdown Passes

Robert Griffin III (28-20-311-1 INT-4 TDs) at Dallas Cowboys By Redskins: 11/22/12 By Opponent: 9/25/14 Eli Manning (39-28-300-4 TDs-1 INT) vs. New York Giants

Individual with Five or More Touchdown Passes

By Redskins: 11/10/91 Mark Rypien (31-16-442-0 INTs-6 TDs) vs. Atlanta Falcons By Opponent: 9/12/99 Troy Aikman (49-28-362-3 INTs-5 TDs) vs. Dallas Cowboys

Individual with 10 or More Receptions

By Redskins: 9/21/14 Pierre Garçon (11-138-1 TD) at Philadelphia Eagles By Opponent: 9/15/13 James Jones (11-178) at Green Bay Packers

Individual 200-Yard Receiving Game

By Redskins: 10/21/01 Rod Gardner (6-208-1 TD) vs. Carolina Panthers By Opponent: 11/16/14 Mike Evans (7-209-2 TDs) vs. Tampa Bay Buccaneers

OFFENSIVE TOTALS

Individual 150-Yard Receiving Game

By Redskins: 10/6/14 DeSean Jackson (5-157-1 TD) vs. Seattle Seahawks
By Opponent: 11/16/14 Mike Evans (7-209-2 TDs) vs. Tampa Bay Buccaneers

Individual 100-Yard Receiving Game

By Redskins: 11/2/14 DeSean Jackson (4-120-1 TD) at Minnesota Vikings By Opponent: 11/16/14 Mike Evans (7-209-2 TDs) vs. Tampa Bay Buccaneers

Two 100-Yard Receivers in the Same Game

By Redskins: 9/21/14 Pierre Garçon (11-138-1 TD) & DeSean Jackson 5-117-1 TD) at Philadelphia Eagles

By Opponent: 9/22/13 Calvin Johnson (7-115-1 TD) & Nate Burleson (6-116) vs. Detroit Lions

Consecutive 100-Yard Receiving Games (Same Season)

By Redskins: $\frac{10/27/14}{11/2/14}$ DeSean Jackson (6-136) at Dallas Cowboys; Jackson (4-120-1 TD) at Minnesota Vikings

9/21/14 -

By Opponent: 9/21/14 - Jeremy Maclin (8-154-1 TD) at Philadelphia Eagles; Victor Cruz (6-108) vs. New York Giants

Pass Play of 80 or More Yards

By Redskins: 9/21/14 81t by Kirk Cousins to DeSean Jackson at Philadelphia Eagles

By Opponent: 11/22/12 85t by Tony Romo to Dez Bryant at Dallas Cowboys

Pass Play of 60 or More Yards

By Redskins: 10/19/14 70t by Colt McCoy to Pierre Garçon vs. Tennessee Titans
By Opponent: 9/7/14 76t by Ryan Fitzpatrick to DeAndre Hopkins at Houston Texans

Pass Play of 40 or More Yards

By Redskins: 11/2/14 56 by Robert Griffin III to DeSean Jackson at Minnesota Vikings By Opponent: 11/16/14 56t by Josh McCown to Mike Evans vs. Tampa Bay Buccaneers

Individual with Four or More Touchdown Receptions

By Redskins: Never

By Opponent: 11/18/07 Terrell Owens (8-173-4 TDs) at Dallas Cowboys

Individual with Three or More Touchdown Receptions

By Redskins: 10/1/06 Santana Moss (4-138-3 TDs) vs. Jacksonville Jaguars By Opponent: 9/25/14 Larry Donnell (7-54-3 TDs) vs. New York Giants

Led Team in Both Rushing and Receiving Yards in the Same Game

By Redskins: 1/1/12 Evan Royster (20-113 rushing, 5-52 receiving) at Philadelphia Eagles
By Opponent: 10/27/14 DeMarco Murray (19-141 rushing, 4-80 receiving) at Dallas Cowboys

100-Yard Rusher & 100-Yard Receiver in the Same Game

By Redskins: 11/7/13 Alfred Morris (26-139) & Pierre Garçon (7-119-1 TD) at Minnesota Vikings

By Opponent: 9/15/13 James Starks (20-132-1 TD) & James Jones (11-178), Randall Cobb (9-128-1 TD) at Green Bay Packers

100-Yard Rusher, 100-Yard Receiver & 300-Yard Passer in the Same Game

By Redskins: 9/15/13 Alfred Morris (13-107), Pierre Garçon (8-143-1 TD) & Robert Griffin III (40-26-320-1 INT-3 TDs) at Green Bay Packers

By Opponent: 9/15/13 James Starks (20-132-1 TD), James Jones (11-178), Randall Cobb (9-128-1 TD) & Aaron Rodgers (42-34-480-0 INTs-4 TDs) at

Green Bay Packers

Individual with at Least One Rushing Touchdown and One Receiving Touchdown in the Same Game

By Redskins: 11/15/10 Keiland Williams (16-89-2 TDs rushing, 4-50-1 TD receiving) vs. Philadelphia Eagles

By Opponent: 12/29/13 Jerrel Jernigan (2-57-1 TD rushing, 6-90-1 TD receiving) at New York Giants

Individual with at Least One Rushing Touchdown and One Touchdown Pass in the Same Game

By Redskins: 10/14/12 Robert Griffin III (22-17-182-1 INT-1 TD passing, 13-138-2 TDs rushing) vs. Minnesota Vikings

By Opponent: 10/6/14 Russell Wilson (24-18-201-2 TDs passing, 11-122-1 TD rushing) vs. Seattle Seahawks

No Turnovers

By Redskins: 10/6/14 loss vs. Seattle Seahawks, 27-17 By Opponent: 11/2/14 loss at Minnesota Vikings, 29-26

Touchdown Scored on First Drive

By Redskins: 9/21/14 loss at Philadelphia Eagles, 37-34 By Opponent: 10/6/14 loss vs. Seattle Seahawks, 27-17

DEFENSIVE TOTALS

Held Opponent Under 200 Net Yards of Total Offense

By Redskins: 9/14/14 win vs. Jacksonville Jaguars, 41-10 (148; 25 rushing, 123 passing) By Opponent: 11/25/13 loss vs. San Francisco 49ers, 27-6 (190; 100 rushing, 90 passing)

Held Opponent Under 300 Net Yards of Total Offense

By Redskins: 10/19/14 win vs. Tennessee Titans, 19-17 (236; 76 rushing, 160 passing)
By Opponent: 12/29/13 loss at New York Giants, 20-6 (251; 91 rushing, 160 passing)

Held Opponent Under 50 Yards Rushing

By Redskins: 11/16/14 loss vs. Tampa Bay Buccaneers, 27-7 (48) By Opponent: 10/6/14 loss vs. Seattle Seahawks, 27-17 (32)

Held Opponent Under 75 Yards Rushing

By Redskins: 11/16/14 loss vs. Tampa Bay Buccaneers, 27-7 (48) By Opponent: 10/12/14 loss at Arizona Cardinals, 30-20 (74)

Held Opponent Under 100 Yards Rushing

By Redskins: 11/16/14 loss vs. Tampa Bay Buccaneers, 27-7 (48) By Opponent: 10/12/14 loss at Arizona Cardinals, 30-20 (74)

Held Opponent Under 100 Net Yards Passing

By Redskins: 11/23/08 win at Seattle Seahawks, 20-17 (89) By Opponent: 11/25/13 loss vs. San Francisco 49ers, 27-6 (76)

Held Opponent Under 150 Net Yards Passing

By Redskins: 9/14/14 win vs. Jacksonville Jaguars, 41-10 123)
By Opponent: 11/25/13 loss vs. San Francisco 49ers, 27-6 (76)

Interception Return for a Touchdown

By Redskins: 10/27/13 DeAngelo Hall at Denver Broncos (26 yards)

By Opponent: 11/16/14 Johnthan Banks vs. Tampa Bay Buccaneers (19 yards)

Individual with Three or More Interceptions

By Redskins: 10/24/10 DeAngelo Hall at Chicago Bears (4)
By Opponent: 10/16/11 Kurt Coleman vs. Philadelphia Eagles (3)

Individual with Two or More Interceptions

By Redskins: 11/3/13 DeAngelo Hall at Denver Broncos (2) By Opponent: 10/12/14 Rashad Johnson at Arizona Cardinals (2)

Seven or More Sacks by Team

By Redskins: 9/14/14 win vs. Jacksonville Jaguars, 41-10 (10)

By Opponent: 10/30/11 loss at Buffalo Bills, 23-0 (10)

Six or More Sacks by Team

By Redskins: 9/14/14 win vs. Jacksonville Jaguars, 41-10 (10) By Opponent: 11/16/14 loss vs. Tampa Bay Buccaneers, 27-7 (6)

Five or More Sacks by Team

By Redskins: 10/27/14 win at Dallas Cowboys, 20-17 OT (5) By Opponent: 11/16/14 loss vs. Tampa Bay Buccaneers, 27-7 (6)

Individual with Four or More Sacks

By Redskins: 9/14/14 Ryan Kerrigan vs. Jacksonville Jaguars (4) By Opponent: 12/1/13 Justin Tuck vs. New York Giants (4)

Individual with Three or More Sacks

By Redskins: 9/14/14 Ryan Kerrigan vs. Jacksonville Jaguars (4) By Opponent: 12/1/13 Justin Tuck vs. New York Giants (4)

Individual with Two or More Sacks

By Redskins: 10/27/14 Brandon Meriweather at Dallas Cowboys (2) By Opponent: 11/16/14 Jacquies Smith vs. Tampa Buccaneers (2)

Fumble Returned for Touchdown

By Redskins: 9/9/13 DeAngelo Hall vs. Philadelphia Eagles (75 yards)

By Opponent: 12/11/11 Vince Wilfork vs. New England Patriots (Recovered in end zone)

SPECIAL TEAMS TOTALS

Kickoff Return for a TouchdownBy Redskins: 10/31/10 Brandon Banks at Detroit Lions (96 yards)

By Opponent: 9/21/14 Chris Polk at Philadelphia Eagles (102 yards)

Punt Return for a Touchdown

By Redskins: 10/26/08 Santana Moss at Detroit Lions (80 yards)

By Opponent: 12/8/13 Dexter McCluster vs. Kansas City Chiefs (74 yards)

Blocked Punt

By Redskins: 12/24/06 Vernon Fox at St. Louis Rams By Opponent: 9/7/14 Alfred Blue at Houston Texans

Missed Extra Point Attempt

By Redskins: 9/7/14 Kai Forbath at Houston Texans (blocked) By Opponent: 12/24/11 Ryan Longwell vs. Minnesota Vikings

Blocked Field Goal Attempt

By Redskins: 11/4/12 DeAngelo Hall vs. Carolina Panthers

By Opponent: 11/3/13 Lawrence Guy (1) & Corey Liuget (1) vs. San Diego Chargers

Blocked Field Goal returned for a TD

By Redskins: 9/24/72 Mike Bass vs. St. Louis Cardinals (32 yards) By Opponent: 1/8/00 Ron Rice vs. Detroit Lions (94 yards)

Individual with Five or More Field Goals

By Redskins: 11/4/07 Shaun Suisham at New York Jets (5) By Opponent: 9/26/11 Dan Bailey at Dallas Cowboys (6)

Individual with Four or More Field Goals

By Redskins: 10/19/14 Kai Forbath vs. Tennessee Titans (4)
By Opponent: 10/14/12 Blair Walsh vs. Minnesota Vikings (4)

Individual with Three or More Field Goals

By Redskins: 10/19/14 Kai Forbath vs. Tennessee Titans (4)
By Opponent: 10/12/14 Chandler Catanzaro at Arizona Cardinals (3)

Individual with 70-yard or More Punt

By Redskins: 9/25/14 Tress Way vs. New York Giants (77 yards)
By Opponent: 11/17/13 Donnie Jones at Philadelphia Eagles (70 yards)

Individual with 60-yard or More Punt

By Redskins: 9/25/14 Tress Way vs. New York Giants (77 yards)
By Opponent: 9/7/14 Shane Lechler at Houston Texans (60 yards)

Individual with 50-yard or More Field Goal

By Redskins: 12/8/13 Kai Forbath vs. Kansas City Chiefs (50 yards) By Opponent: 9/21/14 Cody Parkey at Philadelphia Eagles (51 yards)

Back to Back Kickoff Returns for Touchdowns

By Redskins: 9/23/73 Herb Mul-Key at St. Louis Cardinals (97 yards)
By Opponent: 9/23/73 Don Shy at St. Louis Cardinals (97 yards)

Blocked Punt, Returned for Touchdown

By Redskins: 11/7/04 Walt Harris at Detroit Lions (13 yards) By Opponent: 9/7/14 Alfred Blue at Houston Texans (5 yards)

No Punts

By Redskins: 11/5/00 loss at Arizona Cardinals, 16-15 By Opponent: 9/30/62 win vs. St. Louis Cardinals, 24-14





2014 Redskins Bios



JAY GRUDEN HEAD COACH

11th NFL Season // 1st with Redskins

Jay Gruden was named the 29th head coach of the Washington Redskins on January 9, 2014.

Excluding interim coaches, Gruden, 46, became the team's youngest head coaching hire since hiring eventual Pro Football Hall of Famer Joe Gibbs at 40 years of age in 1981. He became the first Redskins coach hired directly from an offensive coordinator role on another team since Norv Turner in 1994.

Before joining the Redskins, Gruden spent his previous three seasons as offensive coordinator for the Cincinnati Bengals. In his tenure in Cincinnati, the Bengals averaged 10 wins a season, making three consecutive playoff appearances and earning an AFC North championship in 2013. Members of the Bengals' offense accounted for seven Pro Bowl selections in his three seasons in Cincinnati.

Gruden was tasked with the development of quarterback Andy Dalton, a 2011 second-round pick. In three seasons together, Gruden helped Dalton to a 30-18 regular season record as a starter (.625), as Dalton's 30 wins in that time frame ranked tied for fifth-most among NFL quarterbacks. Dalton's 80 passing touchdowns rank third-most in NFL history for a quarterback in his first three seasons, trailing only Dan Marino (98) and Peyton Manning (85).

Prior to joining the Bengals, Gruden served two years with the Florida Tuskers of the United Football League from 2009-10. In 2009, Gruden served as offensive coordinator under current Redskins defensive coordinator Jim Haslett as the Tuskers compiled a 6-0 regular season record and earned a UFL championship game berth. In 2010, he assumed the roles of head coach and general manager and led the Tuskers to their second consecutive championship game appearance.

Gruden coached for seven seasons (2002-08) with the Tampa Bay Buccaneers, earning a Super Bowl championship ring as an offensive assistant in 2002. There he worked under his brother, Jon, then the Bucs' head coach, and current Redskins Executive Vice President/General Manager Bruce Allen, the Bucs' general manager from 2004-08. Gruden helped guide the Buccaneers to the team's first league championship, a 48-21 victory in Super Bowl XXXVII.

Gruden also ranks among the most outstanding players and coaches in the history of the Arena Football League, having won six combined league championships – four as a quarterback and two as a head coach. Gruden played quarterback (2002-03) and served as head coach (2004-08) of the AFL's Orlando Predators, all while simultaneously working as an offensive assistant with the Buccaneers. In all, Gruden served as head coach of the Predators for nine seasons (1998-2001 and 2004-08), leading the Predators to four championship game appearances and two league titles as a coach. During a two-year hiatus from coaching the Predators in 2002-03, he returned to the playing field as Orlando's quarterback, leading the Predators to playoff appearances in both seasons.

In his eight seasons as a player in the AFL, Gruden completed 1,673-of-2,775 passes (60.3 percent) for 21,578 yards with 398 touchdowns and 99 interceptions. In addition to his time with Orlando, he spent six seasons (1991-96) at quarterback for the Tampa Bay Storm, winning four AFL titles and being named MVP of ArenaBowl VII in 1993. He was also named the 1992 AFL Most Valuable Player and was honored with induction into the AFL Hall of Fame in 1999.

Gruden played quarterback for four seasons for former Redskins draft pick Howard Schnellenberger at the University of Louisville (1985-88) and was a two-time team MVP.

Gruden was born March 4, 1967 in Tiffin, Ohio. He and his wife, Sherry, have three sons — J.J., Joey and Jack.

GRUDEN FOOTBALL HISTORY

1985-88	Quarterback	University of Louisville
1989	Student Assistant	University of Louisville
1990	Quarterback	Barcelona Dragons (WLAF)
1990	Quarterback	Sacramento Surge (WLAF)
1990-91	Graduate Assistant	University of Louisville
1991-96	Quarterback	Tampa Bay Storm (AFL)
1997	Offensive Coordinator	Nashville Kats (AFL)
1998-2001	Head Coach	Orlando Predators (AFL)
2002-08*	Offensive Assistant	Tampa Bay Buccaneers
2002-03*	Quarterback	Orlando Predators
2004-08*	Head Coach	Orlando Predators
2009	Offensive Coordinator	Florida Tuskers (UFL)
2010	Head Coach	Florida Tuskers
2011-13	Offensive Coordinator	Cincinnati Bengals
2014-Present	Head Coach	Washington Redskins

^{*}Held jobs concurrently

REDSKINS COACHING HISTORY

The Washington Redskins have had 28 different head coaches preside over 29 head coaching tenures in team history.

1.	Lud Wray	1932
2.	Lone Star Dietz	1933-34
3.	Eddie Casey	1935
4.	Ray Flaherty	1936-42
5.	Arthur "Dutch" Bergman	1943
6.	Dudley DeGroot	1944-45
<i>7</i> .	A.G. "Turk" Edwards	1946-48
8.	John Whelchel	1949
9.	Herman Ball	1949-51
10.	Dick Todd	1951 (Interim)
11.	Earl "Curly" Lambeau	1952-53
12.	Joe Kuharich	1954-58
13.	Mike Nixon	1959-60
14.	Bill McPeak	1961-65
15.	Otto Graham	1966-68
	T7: T 1 1:	1070
16.	Vince Lombardi	1969
16. 17.	Bill Austin	1969 1970
17.	Bill Austin	1970
17. 18.	Bill Austin George Allen	1970 1971-77
17. 18. 19.	Bill Austin George Allen Jack Pardee	1970 1971-77 1978-80
17. 18. 19. 20.	Bill Austin George Allen Jack Pardee Joe Gibbs**	1970 1971-77 1978-80 1981-92
17. 18. 19. 20. 21.	Bill Austin George Allen Jack Pardee Joe Gibbs** Richie Petitbon	1970 1971-77 1978-80 1981-92 1993
17. 18. 19. 20. 21. 22.	Bill Austin George Allen Jack Pardee Joe Gibbs** Richie Petitbon Norv Turner	1970 1971-77 1978-80 1981-92 1993 1994-2000
17. 18. 19. 20. 21. 22. 23.	Bill Austin George Allen Jack Pardee Joe Gibbs** Richie Petitbon Norv Turner Terry Robiskie Marty Schottenheimer	1970 1971-77 1978-80 1981-92 1993 1994-2000 2000 (Interim)
17. 18. 19. 20. 21. 22. 23. 24.	Bill Austin George Allen Jack Pardee Joe Gibbs** Richie Petitbon Norv Turner Terry Robiskie	1970 1971-77 1978-80 1981-92 1993 1994-2000 2000 (Interim) 2001
17. 18. 19. 20. 21. 22. 23. 24. 25.	Bill Austin George Allen Jack Pardee Joe Gibbs** Richie Petitbon Norv Turner Terry Robiskie Marty Schottenheimer Steve Spurrier	1970 1971-77 1978-80 1981-92 1993 1994-2000 2000 (Interim) 2001 2002-03
17. 18. 19. 20. 21. 22. 23. 24. 25.	Bill Austin George Allen Jack Pardee Joe Gibbs** Richie Petitbon Norv Turner Terry Robiskie Marty Schottenheimer Steve Spurrier Joe Gibbs**	1970 1971-77 1978-80 1981-92 1993 1994-2000 2000 (Interim) 2001 2002-03 2004-07
17. 18. 19. 20. 21. 22. 23. 24. 25. 26. 27.	Bill Austin George Allen Jack Pardee Joe Gibbs** Richie Petitbon Norv Turner Terry Robiskie Marty Schottenheimer Steve Spurrier Joe Gibbs** Jim Zorn	1970 1971-77 1978-80 1981-92 1993 1994-2000 2000 (Interim) 2001 2002-03 2004-07 2008-09

Pro Football Hall of Famers bolded and italicized.

^{**} Considered both the 20th and 26th head coach in franchise history

THE GRUDEN FILE

GRUDEN BY THE NUMBERS

21,578

Career passing yards in the AFL

4,778

Career postseason passing yards in the AFL, third-most all-time

4,136

Passing yards by the 2013 Bengals, a team record

1999

Year of induction into the AFL Hall of Fame

430

Points scored by the 2013 Bengals, third-most in Cincinnati history

398

Career AFL passing touchdowns

84.0

Percentage of goal-to-go drives culminating in TDs for the 2013 Bengals, tops in the NFL

<u>80</u>

Andy Dalton passing TDs under Gruden, third-most in an NFL player's first three years

13

Combined years as a quarterback in the NCAA, WLAF and AFL

10

NFL seasons coaching with the Buccaneers (2002-08) and Bengals (2011-13)

<u>6</u>

Arena Bowl championships (four as a player, two as a coach)

5

NFL teams, including Gruden's Bengals, to make three playoff appearances from 2011-13

4

Ranking by the AFL on its 2012 list of the league's 25 Greatest Players





AFL HALL OF FAMER - CAREER STATS												
				PA	ASSING				R	USHING	j	
Year	Team	Comp	Att	Pct	Yds	Rating	TD	Int	Att	Yds	TD	
1991	Tampa Bay Storm	127	199	63.8	1504	96.4	26	11	17	55	2	
1992	Tampa Bay Storm	188	305	61.6	2568	107.6	50	15	13	37	0	
1993	Tampa Bay Storm	187	312	59.9	2526	99.9	41	14	15	15	1	
1994	Tampa Bay Storm	206	368	56.0	2622	98.1	49	12	9	32	2	
1995	Tampa Bay Storm	198	352	56.3	2787	100.2	45	11	20	7	0	
1996	Tampa Bay Storm	274	443	61.9	3616	114.0	70	14	8	-14	0	
2002	Orlando Predators	310	501	61.9	3621	101.1	68	20	7	-4	0	
2003	Orlando Predators	183	295	62.0	2334	123.5	49	2	3	2	0	
TOTAL		1673	2775	60.3	21578	105.7	398	99	92	130	5	

HONORS: Most Valuable Player (1992), First-Team All-Arena (1992), All-Star Game (1993), First-Team All-Arena (1995), 10th Anniversary Team (1996), AFL Hall of Fame Inductee (1999), All-ArenaBowl Team (1999), Second-Team 15th Anniversary Team (2001), 20 Greatest Players - No. 4 (2006), 25 Greatest Players - No. 4 (2012)

ARENABOWL APPEARANCES: ArenaBowl V Champion (Quarterback, Tampa Bay Storm, 1991), ArenaBowl VII Champion* (Quarterback, Tampa Bay Storm, 1993), ArenaBowl XI Champion (Quarterback, Tampa Bay Storm, 1996), ArenaBowl XII Champion (Head Coach, Orlando Predators, 1998), ArenaBowl XIII Runner-up (Head Coach, Orlando Predators, 1999), ArenaBowl XIV Champion (Head Coach, Orlando Predators, 2000), ArenaBowl XX Runner-up (Head Coach, Orlando Predators, 2006)

* Named ArenaBowl VII Most Valuable Player

AFL COACHING RECORD: 93-61 (.604)



SEAN MCVAYOFFENSIVE COORDINATOR

6TH NFL SEASON // 5TH WITH REDSKINS

Sean McVay was named the Redskins' offensive coordinator on January 15, 2014. McVay enters the 2014 season in his new role after three seasons as the team's tight ends coach (2011-13) and one as an offensive assistant (2010).

In 2013, McVay was instrumental in the development of rookie tight end Jordan Reed, who compiled 45 receptions for 499 yards – both Redskins' single-season rookie tight end records – despite Reed playing in only nine games. Under McVay's tutelage, Reed joined Chris Cooley (2004) as the only Redskins tight ends named to the PFWA All-Rookie Team. In addition, McVay helped tight end Logan Paulsen from an undrafted free agent into a 30-game starter from 2010-13, with Paulsen increasing his reception totals each season.

During Washington's NFC East championship season in 2012, McVay's unit produced despite losing starting tight end Fred Davis to a torn Achilles tendon in Week 7. Davis had led the team in both receptions (24) and receiving yards (325) through seven games before being placed on the Reserve/Injured list. McVay guided a unit that provided reliable receiving options on top of contributing significantly as blockers to the Redskins' league-leading 2,709 rushing yards.

In 2011, McVay played an integral role in Davis' emergence, as the thenfourth-year tight end surpassed his previous career highs despite playing in only 12 games. Davis caught 59 passes for 796 yards, the second-highest total on the team in both categories. Before missing the final four games of the season, Davis was on pace to set a franchise record in receiving yards by a tight end and was on pace to post the first 1,000-yard receiving season by a tight end in Redskins history.

McVay served as an offensive assistant to the Redskins in 2010, in addition to working with the tight ends during the final four weeks of the season following coach Jon Embree's departure. The Redskins offense ranked eighth in the NFL in passing yards per game (244.6) and tight end Chris Cooley ranked second among NFL tight ends in receptions (77) and third in receiving yards (849). The offensive unit also set a franchise record for completions in a season (349), and registered a touchdown pass in 15 consecutive games for the first time in team history. The Redskins' offense led the NFL with nine completions of at least 50 yards, including one in four consecutive games for the first time since 1987.

McVay joined the Redskins prior to the 2010 season after an undefeated regular season with the Florida Tuskers of the United Football League (UFL), where current Redskins Defensive Coordinator Jim Haslett served as the head coach. The Tuskers finished a perfect 6-0 before losing in the UFL's inaugural championship game. McVay served as the Tuskers tight ends coach in addition to working closely with the team's running backs. McVay originally entered the National Football League as an offensive assistant with the Tampa Bay Buccaneers in 2008.

During his time in Tampa Bay, McVay worked closely with wide receiver Antonio Bryant, who recorded career highs in receptions (83), receiving yards (1,248), and touchdowns (seven), en route to winning The Sporting News Comeback Player of the Year Award.

McVay graduated from Miami University (Ohio) where he played wide receiver from 2004-07, earning Miami's Scholar-Athlete Award in 2007. His grandfather, John, served in various roles – including vice president/director of football operations from 1983-94 – for the San Francisco 49ers from 1979-95, overseeing five Super Bowl championship squads and earning induction into the 49ers Hall of Fame in 2013.

MCVAY FOOTBALL HISTORY

2004-07Wide Receiver2008Coaching Assistant2009Tight Ends Coach2010Offensive Assistant2011-13Tight Ends Coach2014-PresentOffensive Coordinator

Miami University Tampa Bay Buccaneers Florida Tuskers (UFL) Washington Redskins Washington Redskins Washington Redskins



JIM HASLETT

Defensive Coordinator

30TH NFL SEASON // 5TH WITH REDSKINS

Jim Haslett, who has experienced success in all facets of the National Football League, including as a player, coordinator and head coach, enters his fourth season as the Redskins' defensive coordinator in 2014 after having joined the team on January 15, 2010. He is the only person to be recognized as a College Football Hall of Famer (2001), AP NFL Coach of the Year (2000) and AP Defensive Rookie of the Year (1979).

Haslett is a veteran of 29 NFL seasons, including nine as a player, 13 as an assistant coach and seven as a head coach. Upon joining the Redskins as the team's defensive coordinator prior to the 2010 season, he immediately began emphasizing the importance of turnovers after assuming control of a unit that had produced only 71 takeaways in a four-year span from 2006-09, the Redskins' lowest in a four-year timeframe since the 1970 merger. In Haslett's four years from 2010-13, the Redskins accumulated 105 takeaways, the team's highest four-year total since recording 110 across the 2002-05 seasons.

In 2012, Haslett and his staff sent three linebackers to the Pro Bowl, including second-team All Pro London Fletcher, who won the NFC Defensive Player of the Month award for December. Haslett's unit was in the top five in the NFL in takeaways, rushing yards allowed and passes defensed in 2012 despite losing two starters for the season in Week 2. The Redskins finished fourth in the NFC and tied for fifth in the NFL with 31 takeaways. The Redskins' 31 takeaways were the team's most since registering 34 in 2001. The Redskins had seven games in which they registered two or more interceptions for the first time since 1999, coincidentally the last time they were crowned NFC East division champs until 2012. The Redskins finished the season as one of seven teams in the league to allow fewer than 100 rushing yards per game (95.8), ranking third in the NFC, fifth in the NFL and 11th-best in team history.

In 2011, Haslett's defense vastly improved in its second year in a 3-4 scheme, finishing as the 13th-ranked defense in the league after ranking 31st in 2010. His defensive secondary also improved to 12th in the NFL in passing yards allowed per game (222.1) after ranking 31st (261.7) in 2010. His unit produced 41 sacks in 2011, the most for the Redskins since 2000 (45).

Haslett was instrumental in helping transition veteran defensive lineman Barry Cofield from a 4-3 defensive tackle to the nose tackle position as well as help transition rookie linebacker Ryan Kerrigan to a two-point stance after playing defensive end throughout college at Purdue. His tutelage of Kerrigan paid dividends instantly, as the rookie caused a turnover in three of his first four career NFL games (one interception vs. NYG, and a forced fumble in games at DAL and at STL) and was named the NFL's Defensive Rookie of the Month for September. With Haslett's revamped defensive line of Cofield, free agent acquisition Stephen Bowen and a careerbest season from Adam Carriker, linebacker London Fletcher amassed an NFL-high and career-high 166 tackles in 2011. Fletcher was also named to

the Associated Press 2011 NFL All-Pro Team.

In 2010, Haslett transitioned the Redskins into a 3-4 scheme, a move that helped the team increase its takeaways. The Redskins' 27 takeaways and 14 interceptions were both the team's highest total since 2005. His unit produced three Pro Bowlers, Fletcher, linebacker Brian Orakpo and cornerback DeAngelo Hall, with Hall being named the game's Most Valuable Player. Hall tied a career high with six interceptions in 2010, including an NFL record-tying four-interception performance at Chicago in Week 7. Haslett's scheme helped Orakpo become one of the league's predominant edge rushers, as Orakpo became the first Redskins player ever selected to Pro Bowls in each of his first two seasons.

Haslett served as the head coach for the New Orleans Saints from 2000-05 and was the interim head coach for the St. Louis Rams for a portion of the 2008 season. Haslett previously served as defensive coordinator of the New Orleans Saints in 1996, the Pittsburgh Steelers from 1997-99 and the St. Louis Rams in 2006, 2007, and for the first four games of 2008 before being elevated to head coach. Haslett spent the 2009 season coaching the UFL's Florida Tuskers, which he led to a perfect 6-0 regular season record and a championship game appearance and earning UFL Coach of the Year honors

During Haslett's first head coaching stint, the Saints were 42-38 during his first five seasons, including one NFC West Championship, with just one losing season (7-9 in 2001). He was a unanimous selection as Associated Press NFL Coach of the Year in 2000, when he led the Saints to their first playoff victory in franchise history. He was also honored as NFL Coach of the Year by The Sporting News and Pro Football Weekly.

Prior to becoming the Saints' head coach, Haslett made his mark as defensive coordinator in Pittsburgh, where he helped the Steelers win the AFC Central division in 1997. In his three years there, Haslett guided his defense to NFL rankings of sixth, 12th, and 11th, respectively. The units were particularly stout against the run, leading the league twice, and finishing third once, in rushing yards allowed per attempt. Linebacker Chad Brown, linebacker Levon Kirkland (twice), safety Carnell Lake (twice), defensive tackle Joel Steed and cornerback Rod Woodson all earned Pro Bowl selections under Haslett's watch.

Haslett began his NFL coaching career as the Los Angeles Raiders' line-backers coach in 1993. After two seasons there, he took the same role in New Orleans in 1996, before being promoted to defensive coordinator in 1997. Haslett also served as defensive coordinator for the World League of American Football's Sacramento Surge (1991-92) and the University at Buffalo (1989-90), where he joined the coaching profession in 1988 as line-backers coach.

Haslett originally entered the NFL as a second-round draft choice of the Buffalo Bills in 1979. As an inside linebacker, he would go on to win Associated Press Defensive Rookie of the Year that season and followed it up with an All-Pro selection in 1980. He played seven seasons for the Bills (1979-85) and was later named to the franchise's Silver Anniversary Team. Haslett finished his playing career with the New York Jets in 1987.

Haslett was born December 9, 1955, in Pittsburgh, where he attended Avalon High School. He played collegiately at Indiana University of Pennsylvania, where he was a four-time Little All-America selection, playing defensive end and linebacker. He was inducted into the College Football Hall of Fame in 2001.

Haslett is married to his wife, Beth, with whom he has three children. His oldest daughter, Kelsey, is a Clemson graduate. His son, Chase, is a quarterback at Indiana University of Pennsylvania, and his youngest daughter, Libby, is entering her freshman year of college. The family currently resides in Ashburn, Va.

HASLETT FOOTBALL HISTORY

1979-86	Linebacker	Buffalo Bills
1987	Linebacker	New York Jets
1988	Linebackers Coach	University at Buffalo
1989-90	Defensive Coordinator	University at Buffalo
1991-92	Defensive Coordinator	Sacramento Surge (WLAF)
1993-94	Linebackers Coach	Los Angeles Raiders
1995	Linebackers Coach	New Orleans Saints
1996	Defensive Coordinator	New Orleans Saints
1997-99	Defensive Coordinator	Pittsburgh Steelers
2000-05	Head Coach	New Orleans Saints
2006-08	Defensive Coordinator	St. Louis Rams
2008	Head Coach	St. Louis Rams
2009	Head Coach	Florida Tuskers (UFL)
2010-Present	Defensive Coordinator	Washington Redskins



BEN KOTWICA

Special Teams
Coordinator

8TH NFL SEASON // 1ST WITH REDSKINS

Ben Kotwica was named as the Redskins' special teams coordinator on January 15, 2014.

Kotwica is entering his eighth NFL season after spending the first seven years of his NFL career in various coaching capacities with the New York Jets. Before assuming the role of coordinator in 2013, Kotwica assisted with the Jets' special teams in multiple roles across the 2007-12 seasons.

The Jets accounted for 10 combined kick and punt return touchdowns during his time as an assistant, tied for most in the AFC and tied for second-most in the NFL. The Jets averaged a league-best 24.6 yards per kick return in those six seasons and had a kick returner finish in the Top 5 in the NFL in kick return four times (Joe McKnight, 2012; Joe McKnight, 2011; Brad Smith, 2010; and Leon Washington, 2007). Kotwica helped Leon Washington earn his first career Pro Bowl berth as a kick returner following the 2008 season.

In addition to his football career, Kotwica's background includes his time as a decorated officer who spent eight years in the United States Army after graduating from the United States Military Academy at West Point. His military career included operations in Bosnia-Herzegovina, Korea and Iraq.

Kotwica was commissioned as a 2nd Lieutenant in the Aviation Branch of the Army and was selected to fly the AH-64 Apache Longbow, the world's best attack helicopter. He was an Attack Helicopter Platoon Leader in support of the 82nd Airborne Division from 1998-2001, where he was responsible for the health and welfare of 20 soldiers.

In 2000, Kotwica deployed to Bosnia-Herzegovina for eight months before returning to the states to attend the Aviation Captain Career course. He completed the course in the top 10 percent of his class. Two years later, he returned overseas to Camp Page, Korea where he served as a Military Intelligence Officer for six months. In early 2003, he was selected to serve as the Battalion Executive Officer for a unit comprised of more than 300 soldiers, 24 attack helicopters and more than \$400 million worth of equipment.

In January 2004, he briefly returned to Fort Hood, Texas to serve as the Training Officer for the 1st Calvary Division. Two months later, he deployed in support of Operation Iraqi Freedom II, serving as a Combat Attack Helicopter Commander and flying more than 1,000 combat hours in support of five maneuver Brigades within the 1st Calvary Division. His missions included convoy security operations; VIP escorts for former President George W. Bush, former Secretary of Defense Donald Rumsfeld and

former Secretary of State Condoleezza Rice; and search and destroy missions to suppress insurgent activities.

During his service, Kotwica was awarded with the Army Achievement Medal, the Army Commendation Medal, the Meritorious Service Medal and the Bronze Star.

Kotwica played at Army from 1993-96 and was a three-year starter at linebacker. He was the captain of the only 10-win team in Army history, leading the Black Knights to a 10-2 record and the program's most recent Commander-in-Chief's Trophy in 1996.

Kotwica and his wife, Christina, have four children: daughters, Analyssa and Arianna, and sons, Christian and Brayden.

KOTWICA FOOTBALL HISTORY

2007-08 Quality Control – Defense/Special Teams New York Jet	.5



BRIAN BAKER

OUTSIDE LINEBACKERS

19TH NFL Season // 1st with Redskins

Brian Baker was named the Redskins' outside linebackers coach on January 15, 2014.

Baker joined the Redskins with 30 years of coaching experience to his credit, the last 18 at the NFL level. Prior to coming to Washington, he served as the Cleveland Browns' outside linebackers coach, helping the Browns finish third in the AFC and ninth in the NFL in total defense (332.4 yards per game).

Baker spent the 2011-12 seasons as the defensive line coach with the Dallas Cowboys. Under Baker, nose tackle Jay Ratliff earned a Pro Bowl selection in 2012, and Baker also contributed to the Pro Bowl selections of linebackers DeMarcus Ware and Anthony Spencer as part of his responsibilities overseeing the pass rush.

Prior to his time in Dallas, Baker spent two seasons as the Carolina Panthers' defensive line coach from 2009-10. In 2010, defensive end Charles Johnson led the Panthers with 11.5 sacks, tied for the fourth-most in the NFL. In 2009, defensive end Julius Peppers led the team with 10.5 sacks en route to a Pro Bowl selection.

Baker spent three seasons coaching the St. Louis Rams' defensive line alongside current Redskins Defensive Coordinator Jim Haslett in 2006-08. In 2008, his unit notched 20 of the team's 30 sacks. In 2006, defensive end Leonard Little tied for fifth in the league with 13.0 sacks, while defensive tackle La'Roi Glover finished sixth among NFC defensive tackles with 5.5 sacks.

From 2001-05, Baker worked in various capacities for the Minnesota Vikings, serving as defensive line coach in 2001 and 2004-05 and as line-backers coach from 2002-03. He helped defensive tackle Kevin Williams earn his first of six Pro Bowl selections following the 2004 season. That season, Williams recorded a career-best 11.5 sacks and was selected to the AP All-Pro team. Along with Williams, defensive end Lance Johnstone totaled 11 sacks in 2004 to give the Vikings the third-most prolific sack duo in the league that year with 22.5.

Baker was the Detroit Lions' defensive line coach from 1997-2000, helping defensive linemen Robert Porcher (1997 and 1999) and Luther Elliss (1999 and 2000) earn Pro Bowl selections. In 1999, Porcher registered 15

sacks, the most by any Lion in a single-season since sacks became official in 1982.

Baker made his NFL coaching debut as the defensive line coach with the San Diego Chargers in 1996 after spending 12 years on the collegiate level. He had stints at Georgia Tech (1987-95), Army (1986) and Maryland (1984-85). While with Georgia Tech, the Yellow Jackets claimed the 1990 National Championship as the nation's only unbeaten team with an 11-0-1 record.

A native of Baltimore, Baker played outside linebacker at the University of Maryland from 1980-83 and helped the Terps win the Atlantic Coast Conference in 1983. After his playing career, he helped coach outside linebackers as a student coach and graduate assistant from 1984-85 and earned a degree in marketing in 1985. Baker and his wife, Nevada, have three daughters, Nicole, Jade and Jasmine.

BAKER FOOTBALL HISTORY

1984	Student Coach	Maryland
1985	Graduate Assistant	Maryland
1986	Fullbacks Coach	Ármy
1987-94	Linebackers Coach	Georgia Tech
1995	Defensive Coordinator/Lineba	ckers Coach Georgia Tech
1996	Defensive Line Coach	San Diego Chargers
1997-2000	Defensive Line Coach	Detroit Lions
2001	Defensive Line Coach	Minnesota Vikings
2002-03	Linebackers Coach	Minnesota Vikings
2004-05	Defensive Line Coach	Minnesota Vikings
2006-08	Defensive Line Coach	St. Louis Rams
2009-10	Defensive Line Coach	Carolina Panthers
2011-12	Defensive Line Coach	Dallas Cowboys
2013	Outside Linebackers Coach	Cleveland Browns
2014-Present	Outside Linebackers Coach	Washington Redskins



BRADFORD BANTA

Assistant Special Teams

18TH NFL Season // 1st with Redskins

Bradford Banta was named the Redskins' assistant special teams coach on February 4, 2014.

Prior to joining the Redskins, Banta spent six seasons with the Detroit Lions in various coaching capacities. From 2012-13, Banta served as the Lions' assistant linebackers coach. Under his guidance in 2012, the Lions linebacker corps of Stephen Tulloch, Justin Durant and DeAndre Levy led the Lions in total tackles, finishing with 112, 103 and 81, respectively. In 2013, he contributed to a breakout season for Levy, who led all NFL linebackers with six interceptions.

Banta served as the Lions' assistant special teams coach for four seasons from 2008-11. Banta helped John Wendling tie for first in the NFL in special teams tackles over the 2010-12 seasons (51). Under Banta in 2011, kicker Jason Hanson finished with 126 points, the fourth-best single-season total in Lions history, and Hanson's five 50-yard field goals made him the first player in NFL history to kick 50 50-yard field goals in his career.

In 2010, the Lions' kick return unit was the third-most improved unit in the NFL in kickoff return average with 3.5 more yards per return than in 2009. Detroit also had the NFL's 10th-most significant improvement in punt return average in 2010 (8.8 avg. in 2009, 12.1 avg. in 2010). Detroit had the fourth-most improved kickoff coverage unit, allowing an average of 2.7 less yards per each kick return in 2010.

Before joining the Lions as a coach in 2008, Banta spent the 2007 season as a tight ends coach for the University of Tennessee-Chattanooga.

After being drafted by the Indianapolis Colts in the fourth round of the 1994 NFL Draft, Banta spent six seasons with the Colts and established himself as one of the league's best long snappers. He joined the New York Jets for the 2000 season before playing three seasons with the Detroit Lions from 2001-03. He finished his 11-year playing career with Buffalo in 2004.

Upon his retirement from the NFL, Banta worked with George Wright Construction, as a supervisor, for a year and in Chase's Home Financial Division for nearly two years in Chattanooga, Tenn.

Banta was a two-year starter at tight end at the University of Southern California (1989-93) as well as a four-time letter-winner. He earned Honorable Mention All-Pac 10 Conference honors as a junior and senior and received his bachelor's degree in communications with a minor in sociology in 1993.

A native of Baton Rouge, La., Banta was a Parade All-American as a senior at University High School and helped them to the state champion-ship (1988) while playing tight end and linebacker. He and his wife, Amy, have three children.

BANTA FOOTBALL HISTORY

1989-93	Tight End	University of Southern California
1994-99	Tight End/Long Snapp	er Indianapolis Colts
2000	Tight End/Long Snapp	er New York Jets
2001-03	Tight End/Long Snapp	er Detroit Lions
2004	Tight End/Long Snapp	
2007		University of Tennessee-Chattanooga
2008-11	Assistant Special Teams	s Coach Detroit Lions
2012-13	Assistant Linebackers C	Coach Detroit Lions
2014-Present	Assistant Special Team	s Coach Washington Redskins



MALCOLM BLACKEN

DIRECTOR OF
PLAYER DEVELOPMENT

17th NFL Season // 8th with Redskins

Malcolm Blacken enters his second season as the Redskins' Director of Player Development in 2014 after being named to the position on March 13, 2013.

Blacken's hiring served to start his third stint with Washington, having previously served as a strength and conditioning coach for the Redskins on two previous occasions (1996-2000 and 2010). In his last season in Washington in 2010, Blacken was responsible for assisting Ray Wright in all aspects of the Redskins' strength and conditioning program.

From 2011-12, Blacken served as the Director of Speed, Strength & Conditioning for the University of Colorado. He worked directly with the football program on a day-to-day basis while overseeing the speed, strength and conditioning needs of all 16 of Colorado's varsity programs.

In between his first two stops in Washington, Blacken spent nine years as Detroit Lions' strength and conditioning coach from 2001-09. Blacken was an assistant strength coach for the University of Virginia's football program in 1995 and worked with all other sports in the Cavaliers' athletic department as well. For three years (1992-94), Blacken served as the head strength and conditioning coach for George Mason University, where he oversaw the program for all of the university's varsity sports.

Blacken began his coaching career at the University of South Carolina in 1990-91 as the football program's assistant strength and conditioning coach.

Blacken graduated from Virginia Tech in 1989 with bachelor's degrees in art and physical education. He was a Hokies running back from 1984-88 and was a four-time letter winner. While at Virginia Tech, Blacken was a two-time winner of the Super Iron Hokie Award (1987-88), which is given yearly to the football program's strongest player at each position.

Off the field, Blacken is an accomplished artist whose paintings have been displayed across the country. Recently, he participated in the 2014 NFLPA Smocks & Jocks Jazz Brunch and Art Auction during Super Bowl Week in New York City. More about Blacken's art can be be accessed by visiting ArtByMalcolm.com.



JACOB BURNEY

DEFENSIVE LINE

20th NFL Season // 5th with Redskins

Jacob Burney enters his fifth season with the Washington Redskins in 2014 after being named the Redskins' defensive line coach on January 21, 2010.

In 2013, despite shuffling through defensive ends because of injuries and a suspension, Burney oversaw a group that helped the Redskins rank as the fourth-best in the NFL on third downs (34.0 percent). His unit was particularly disruptive in the run game, tying for second in the NFL in negative rushing plays forced (72).

In 2012, Burney's line helped the defense hold opponents to 95.8 rushing yards per game, which ranked fifth in the NFL and was the 11th-best figure in team history. Nose tackle Barry Cofield had a team-best 35 quarterback pressures/hits as credited by the coaching staff. Cofield and defensive end Stephen Bowen were both voted as defensive captains at midseason, after which point the team concluded with a seven-game winning streak and its first NFC East title since 1999.

In 2011, Burney's defensive line surpassed their full-season sack output from 2010 (9.0) by Week 7, finishing with 18.0 sacks on the year. The line accounted for 44 percent of the team's 41 sacks that season compared to 31 percent of the team's 29 sacks from 2010. The defensive line helped make the Redskins' pass rush one of the most multi-faceted threats in the NFL in 2011. With defensive ends Stephen Bowen (6.0) and Carriker's (5.5) sack totals combined with linebackers Ryan Kerrigan (7.5) and Brian Orakpo (9.0), the Redskins were one of only three NFL teams to have four players with at least 5.5 sacks on the season.

Burney's unit helped the overall defense improve to the 13th-ranked defense in the league from 31st a year before. Carriker's 5.5 sacks in 2011 surpassed his combined total of 3.5 sacks during his first four seasons in the NFL. Cofield, playing at nose tackle for the first time in his career, led all interior linemen with eight pass deflections, while helping free up line-backer London Fletcher to lead the league in tackles with a career-high 166.

In 2010, Burney's defensive line occupied offensive linemen to help free Orakpo and Fletcher to make plays en route to Pro Bowl appearances. His unit helped hold eventual Super Bowl champion Green Bay to 13 points in a Week 5 overtime win, Green Bay's lowest output of the season.

Prior to coming to Washington, Burney spent seven seasons in Denver (2002-08), following stints with Carolina (1999-2001) and Cleveland/Baltimore (1994-98).

Over the course of Burney's seven years in Denver, the Broncos allowed the 10th-fewest yards and 12th-fewest rushing yards in the NFL. They ranked in the top five in rush defense three times during that span.

In 2007, Burney's group recorded nine takeaways (seven fumble recoveries and two interceptions), which led the AFC and ranked second in the NFL among defensive lines. He was instrumental in the development of 2006 fourth-round draft pick Elvis Dumervil, who recorded 26 sacks over his first three seasons, including 12.5 in 2007, his first year as a starter. That

total was sixth in the league and Dumervil's four takeaways tied for the most among NFL defensive linemen.

Burney coached defensive ends in 2006 when Denver was one of just three NFL clubs to have a trio of defensive ends register at least six sacks. In 2005, Denver finished 13-3 en route to an AFC West division title, thanks in large part to a run defense that surrendered just 85.2 yards per game, the second-best mark in the NFL. Twice that season the Broncos held opponents to less than 20 yards rushing in a game.

Burney's 2004 defensive line helped the Denver defense rank fourth overall and fourth against the run. Defensive end Reggie Hayward racked up a career-high 10.5 sacks, a figure that ranked third in the AFC that season. The year prior, in 2003, Denver also ranked fourth in the league in overall defense, while defensive end Bertrand Berry racked up a career-high 11.5 sacks and fellow defensive ends Hayward and Trevor Pryce had 8.5 apiece. Pryce was a Pro Bowl selection in 2002 in leading a defense that finished sixth overall in the league and fourth against the run.

In Burney's final two seasons in Carolina (2000-01), the Panthers registered 74 takeaways, which was the fourth-highest total in the league over that period. In 2001, defensive end Mike Rucker registered a career-high and team-leading nine sacks.

Before joining Carolina, Burney spent five seasons with Cleveland/Baltimore as defensive line coach. In his first year with the Browns in 1994, he oversaw a defensive line that helped their defense surrender only 204 points (12.75 per game), nine rushing touchdowns and 3.6 yards per rush attempt. In his final season with the franchise, in Baltimore in 1998, Burney helped develop defensive end Michael McCrary into a Pro Bowl starter, while the defense ranked sixth in the league.

Before entering the professional coaching ranks, Burney spent 11 years coaching on the college level, including stops at New Mexico (1983-86), Tulsa (1987), Mississippi State (1988), Wisconsin (1989), UCLA (1990-92) and Tennessee (1993). He coached the defensive line at each stop, except for Mississippi State where he tutored the inside linebackers.

Burney was a three-time All-Southern Conference selection at Tennes-see-Chattanooga, where he earned a bachelor's degree in 1981. A native of Chattanooga, Burney was born Jan. 24, 1959. He and his wife, Madrinna Patton, have two sons: Jacob, who was a four-year letter winner at Bucknell (2002-05) and Benjamin, who was an honorable mention All-Big 12 cornerback as a senior at Colorado in 2009.

BURNEY FOOTBALL HISTORY

1978-80	Defensive Lineman	Tennessee-Chattanooga
1983-86	Defensive Line Coach	New Mexico
1987	Defensive Line Coach	Tulsa
1988	Inside Linebackers Coa	ch Mississippi State
1989	Defensive Line Coach	Wisconsin
1990-92	Defensive Line Coach	UCLA
1993	Defensive Line Coach	University of Tennessee
1994-98	Defensive Line Coach	Cleveland Browns/Baltimore Ravens
1999-2001	Defensive Line Coach	Carolina Panthers
2002-04	Defensive Line Coach	Denver Broncos
2005-06	Defensive Line/Ends C	oach Denver Broncos
2007-08	Defensive Line Coach	Denver Broncos
2010-Present	Defensive Line Coach	Washington Redskins



SHANE DAY

Assistant Offensive Line

6TH NFL SEASON // 1ST WITH REDSKINS

Shane Day joined the Redskins as an assistant offensive line coach on February 4, 2014.

Day joins the Redskins with 13 years of coaching experience across the high school, collegiate and professional levels. He spent the 2012-13 seasons as the quarterbacks coach for the University of Connecticut. In 2013, Day helped the Huskies reverse an 0-9 start to the season, helping the team throw for seven touchdowns to only one interception in a three-game winning streak to close the season after adding play-calling duties.

Day is a veteran of five NFL seasons, having assisted the San Francisco 49ers in a quality control role from 2007-09 and coaching quarterbacks for the Chicago Bears from 2010-11. As a member of the Bears' staff, Day helped the Bears to an 11-5 record in 2010, securing an NFC North championship and an NFC Championship Game appearance. He worked along-side offensive coordinator and former NFL head coach Mike Martz during his time in Chicago.

Prior to his time with the Bears, Day spent three seasons with the San Francisco 49ers, helping the team's quarterbacks in 2007, running backs in 2008 and offensive line in 2009. During Day's time in San Francisco, running back Frank Gore gained 3,258 rushing yards, fifth-most in the NFL in that three-year span.

Day was an offensive quality control coach at Michigan in 2005-06. Among his duties in Ann Arbor were the evaluation of quarterback recruits and the development of the quarterbacks already in the program. Day helped the Wolverines earn a berth in the 2007 Rose Bowl against USC.

Day began his coaching career at Auburn (Wash.) Riverside H.S., where he spent one season coaching the wide receivers (2001) and three overseeing the quarterbacks (2002-04), adding the duties of offensive coordinator during his final two years.

Day played collegiate football as a wide receiver at Rhodes College in Memphis, Tenn., where he also lettered in baseball. A native of Manhattan, Kan., he graduated from Kansas State in 1999 with a degree in English.

Day and his wife Christie are the parents of a daughter, Vivienne.

DAY FOOTBALL HISTORY

ı			
	2001	Wide Receivers Coach	Auburn (Wash.) Riverside H.S.
	2002	Quarterbacks Coach	Auburn (Wash.) Riverside H.S.
	2003-04	Quarterbacks Coach/O.C.	Auburn (Wash.) Riverside H.S.
	2005-06	Offensive Quality Control	Michigan
	2007-09	Offensive Quality Control	San Francisco 49ers
	2010-11	Quarterbacks Coach	Chicago Bears
	2012-13	Quarterbacks Coach	UConn
	2014-Present	Assistant Offensive Line Cod	ach Washington Redskins



CHAD ENGLEHART

Assistant Strength and Conditioning

5TH NFL SEASON // 5TH WITH REDSKINS

Chad Englehart is entering his fifth season with the Redskins as the team's assistant strength and conditioning coach.

Prior to joining the Redskins, Englehart served as the head strength and conditioning coach with the Florida Tuskers of the United Football League in 2009. He was a member of Redskins Defensive Coordinator Jim Haslett's staff, who at the time was the Tuskers' head coach. The Tuskers finished with a perfect 6-0 regular season record before losing in the UFL's inaugural championship game.

In 2008, Englehart served as director of strength and conditioning at X-Cel Sports Performance in Louisiana. Before that, he was head strength and conditioning coach at HS2 Athletic Performance in Mandeville, La. (2007) and at the University of New Orleans (2006).

Englehart holds an M.S. in human movement with a concentration in corrective exercise from A.T. Still University. He also holds a B.S. in kinesiology with a concentration in exercise science from Southeastern Louisiana University. He is a certified strength and conditioning specialist with the National Strength and Condition Association and is a Performance Enhancement Specialist and Corrective Exercise Specialist with the National Academy of Sports Medicine (NASM). Englehart also holds certifications with USA Weightlifting and USA Track and Field in addition to a Functional Movement Screen and TRX Suspension Training certifications as well as a Fitness Nutrition Specialist certification from the NASM.

Englehart and his wife, Lyndsey, have two daughters, Blair and Elise.



CHRIS FOERSTER

OFFENSIVE LINE

22st NFL Season // 5th with Redskins

Chris Foerster is entering his 22nd season of developing some of the game's top offensive linemen in 2014 in his fifth season as Offensive Line Coach of the Washington Redskins.

Foerster presided over the offensive line partially responsible for the NFL's top rushing attack across the 2012-13 seasons, helping the Redskins amass a league-leading 4,873 in that two-season span. Washington (5.01) was one of only two NFL teams to average at least 5.0 yards per carry across those two years. In 2013, Foerster's unit powered the Redskins to the fifthmost rushing yards in the league (2,164) and helped the Redskins rush for 2,000 yards in consecutive seasons for the first time since 2005-06. He oversaw the continued development of tackle Trent Williams, who earned his second consecutive Pro Bowl berth for his play in 2013.

Foerster led a unit in 2012 that was maligned by many before the start of the season but proved to be one of the league's most productive and most consistent groups. Behind Foerster's unit, Washington rushed for a team-record 2,709 yards, marking the franchise's first team rushing crown since 1933, the team's second year of existence. The line was an integral part of Washington's first NFC East championship since 1999, blocking for the team's young backfield in 2012 that featured rookie quarterback Robert Griffin III (who set the NFL rookie record for passer rating - 102.4), rookie

quarterback Kirk Cousins (who threw for a team-season-high 329 yards in his only start) and rookie running back Alfred Morris (who became the team record holder for rushing yards in a season - 1,613).

In 2011, Foerster played an integral role in developing an offensive line that featured 10 different starting combinations in 16 games. Foerster helped groom two rookies as starters, as undrafted rookie tackle Willie Smith and seventh-round rookie guard Maurice Hurt started a combined 11 games for the Redskins in Weeks 9-16. The line helped pave the way for three different rushers to compile a total of six 100-yard single-game rushing performances, including three by rookie running back Roy Helu, two by rookie running back Evan Royster, and one by running back Ryan Torain

During the 2010 season, Foerster molded an offensive line featuring four new starters into a unit that helped Washington feature one of the league's most explosive downfield passing attacks. The protection of Foerster's line played an integral role in allowing the Redskins to lead the league in 50-plus-yard receptions in 2010 (nine). He continues to help develop left tackle Trent Williams, the team's 2010 first-round pick (fourth overall), who started 14 games as a rookie.

Prior to joining the Redskins in 2010, Foerster spent two years as the offensive line coach of the San Francisco 49ers. In 2009, Foerster's line helped running back Frank Gore rush for 1,120 yards, the second-highest total of his career and his fourth consecutive 1,000-yard season. Gore also set a career high with 10 rushing touchdowns and earned his second Pro Bowl selection.

Foerster was originally hired as the 49ers Co-Offensive Line Coach on February 15, 2008 before assuming the title of Offensive Line Coach in Week 8 of the 2008 season.

Foerster's 2008 line helped pave the way for running back Frank Gore's third consecutive 1,000-yard rushing season, while also blocking for an offensive unit that ranked fifth in the NFL in plays of 20-or-more yards (64). In the final eight games of the season, the offensive line limited opponents to two sacks per game after allowing four sacks per contest during the first half of the year.

During his 21-year NFL coaching career, Foerster's teams have combined for 11 playoff appearances and two championship games. During that time, he has coached at least one Pro Bowl player in 13 of those seasons.

Prior to joining the 49ers, Foerster spent three years (2005-07) as the offensive line coach and assistant head coach for the Baltimore Ravens. Under Foerster, 2013 Pro Football Hall of Fame inductee Jonathan Ogden made the Pro Bowl in all three seasons. In 2007, the offensive line cleared the way for running back Willis McGahee to rush for 1,207 yards, the second-highest total of his career, and earn a trip to the Pro Bowl. The 2006 Ravens offense set team records for fewest sacks allowed (17) and most wins in a season (13).

Before joining the Ravens, Foerster served as the offensive coordinator for the Miami Dolphins (2004), tight ends coach for the Indianapolis Colts (2002-03) and offensive line coach for the Tampa Bay Buccaneers (1996-2001). While in Tampa Bay, Foerster helped three players make a combined five Pro Bowl appearances - Tony Mayberry (1997-99), Jeff Christy (2000) and Randall McDaniel (2000). As the assistant offensive line/tight ends coach for the Minnesota Vikings (1993-95), Foerster helped tutor Hall of Fame guard Randall McDaniel, who earned Pro Bowl appearances in all three seasons and was inducted into the Pro Football Hall of Fame in 2009.

Now entering his fourth decade in coaching, Foerster has also previously made an impact in the collegiate ranks, serving as the offensive line coach for the University of Minnesota (1992), assistant offensive line/special teams coach for Stanford (1988-91) and offensive line coach for Colorado State (1983-87). He began his coaching career in 1982 as a graduate assistant at Colorado State after a successful career with the Rams as a center from 1979-82. Foerster originally joined the Rams football team as a walk-on before earning a scholarship as a sophomore.

FOERSTER FOOTBALL HISTORY

1979-82	Center	Colorado State
1982	Graduate Assistant	Colorado State
1983-8	Asst. Offensive Line Coach	Colorado State
1988-91	Asst. Offensive Line/Special Teams (Coach Stanford
1992	Offensive Line Coach	Minnesota
1993-95	Asst. Offensive Line/Tight Ends Coa	ach Minnesota Vikings
1996-2001	Offensive Line Coach	Tampa Bay Buccaneers
2002-03	Tight Ends Coach	Indianapolis Colts
2004	Offensive Coordinator	Miami Dolphins
2005-07	Offensive Line/Asst. Head Coach	Baltimore Ravens
2008-09	Offensive Line Coach	San Francisco 49ers
2010-Present	Offensive Line Coach	Washington Redskins



IKE HILLIARD

WIDE RECEIVERS

16TH NFL SEASON // 2ND WITH REDSKINS

Ike Hilliard returned for his second stint as the Redskins' wide receivers coach on January 20, 2014.

Hilliard served in the same capacity with the Buffalo Bills in 2013, helping mold a young group that included rookie second-round pick Robert Woods (40 receptions for 587 yards with three touchdowns) and rookie third-round pick Marquise Goodwin (17 receptions for 283 yards with three touchdowns).

In his first stint with the Redskins in 2012, Hilliard guided the team's receivers to the franchise's first division title since 1999. He integrated free agents Pierre Garçon and Joshua Morgan into the offense, helping Garçon lead the team in receiving yards (633 in only 10 games) and helping Morgan lead the Redskins in receptions (48). Hilliard also oversaw the resurgence of veteran slot receiver Santana Moss, who caught 41 passes for 573 yards and eight touchdowns, his most since recording nine receiving touchdowns in his first season in Washington in 2005. The group's toughness on the perimeter also helped the offense rush for a league-best 2,709 yards, a franchise record.

In 2011, Hilliard served as the assistant wide receivers coach for the Miami Dolphins. He helped in the development of wide receiver Brandon Marshall, who was selected for his third Pro Bowl and first as a member of the Dolphins. Additionally, Marshall finished third in the AFC in receiving yards with 1,214 and recorded his fifth-consecutive 1,000-plus yard season.

Prior to joining the Dolphins, Hilliard spent two seasons coaching for the Florida Tuskers of the United Football League. Hilliard worked as a volunteer coach with the Tuskers in 2009 under current Redskins Defensive Coordinator Jim Haslett, who served as the team's head coach. Hilliard was elevated to the position of Receivers Coach for 2010 under current Redskins Head Coach Jay Gruden.

As a player, Hilliard was a first-round selection in the 1997 NFL Draft (No. 7 overall). He played 12 seasons, eight with the New York Giants (1997-2004) and four with the Tampa Bay Buccaneers (2005-08). In 161 career games (106 starts), Hilliard caught 546 passes for 6,397 yards and 35 touchdowns.

Hilliard played collegiately at the University of Florida from 1994-96, catching 126 passes for 2,214 yards and 26 touchdowns. He earned first-team All-SEC and All-America honors as a junior and, in the final game of the season, finished with seven catches for 150 yards and three touchdowns in leading the Gators to a 52-20 Sugar Bowl win to secure the school's first national championship.

Hilliard is a native of Patterson, La.

HILLIARD FOOTBALL HISTORY

1994-96	Wide Receiver	Florida
1997-2004	Wide Receiver	New York Giants
2005-08	Wide Receiver	Tampa Bay Buccaneers
2009	Volunteer Coach	Florida Tuskers (UFL)
2010	Wide Receivers Coach	Florida Tuskers
2011	Assistant Wide Receivers Coach	Miami Dolphins
2012	Wide Receivers Coach	Washington Redskins
2013	Wide Receivers Coach	Buffalo Bills
2014-Present	Wide Receivers Coach	Washington Redskins



RANDY JORDAN

RUNNING BACKS

11th NFL Season // 1st with Redskins

Randy Jordan was named the Redskins' running back coach on January 26, 2014.

Jordan is a veteran of nine NFL seasons as a player from 1993-2002, appearing in 122 career games with the Raiders and Jaguars. He was the recipient of the NFL Unsung Hero Award and the Ed Block Courage Award in 2001 and served as special teams captain for the Raiders' AFC Championship team in 2002.

Before joining the Redskins, Jordan spent two years as the running backs coach at the University of North Carolina. In his first season with UNC in 2012, Jordan's Tar Heels averaged 193.8 rushing yards per game, third-most in the Atlantic Coast Conference and the program's highest average since 1994. That season, he tutored tailback Giovani Bernard – who played for current Redskins Head Coach Jay Gruden in Cincinnati in 2013 – to one of the best seasons in UNC history, helping Bernard average 122.8 rushing yards per game, most in the ACC and 11th in the nation.

Jordan was part of an offensive staff that helped Carolina set more than 35 school records, including total points, points per game and total offense.

Jordan coached running backs at Texas A&M for four seasons from 2008-11. In 2011, the Aggies averaged 199.1 rushing yards per game, fourth-most in the Big 12 Conference, and had two different backs – Cyrus Gray and Christine Michael – finish among the top five in the conference in rushing yards per game. Under Jordan's tutelage, Gray was a three-time All-Big 12 performer and exiting ranking third in conference history in all-purpose yards.

Jordan came to Aggieland from the University of Nebraska where he served as the running backs coach for the Cornhuskers from 2004-07. Jordan helped shape the I-back position, coaching two 1,000-yard rushers in Cody Ross in 2004 and Marlon Lucky in 2007. He oversaw a committee of backs in 2006 that produced nearly 2,400 rushing yards and 26 rushing touchdowns, as an improved effort on the ground helped NU move from 107th in 2005 to 23rd nationally in rushing offense in 2006.

Jordan began his coaching career with the Oakland Raiders as a special teams assistant midway through the 2003 season. He played nine years in the NFL as a running back, playing in 122 career games from 1993 through 2002. He began his career with the Los Angeles Raiders before joining the expansion Jacksonville Jaguars in 1995 and playing three seasons. Jordan holds the distinction of scoring the very first touchdown for the Jacksonville club, a 71-yard reception against Cincinnati in 1995.

After the 1997 season, Jordan rejoined the Raiders' organization where he played five more seasons. In 1998, Jordan rushed for 159 yards for the Raiders. He had a career-high 213 yards rushing and three touchdowns in helping the Raiders reach the AFC Championship Game in 2000. He also

caught 27 passes for 299 yards and a touchdown that same season.

Jordan finished his career with 574 yards rushing and seven touchdowns, while making 58 catches for 596 yards and two touchdowns. Jordan was also a standout special teams player. He finished his career with 801 yards on 38 career kick returns, including a season best of 553 yards on 26 returns for Jacksonville in 1996. He also recorded 64 career tackles on special teams.

Jordan played for the University of North Carolina and head coach Mack Brown from 1989-92. He earned three letters for the Tar Heels rushing for 1,134 yards and nine touchdowns in his career, including 618 yards and seven touchdowns in 1991.

Jordan earned his degree in speech communication from North Carolina in 1993. He was born in Manson, N.C. Jordan and his wife, Romonda, have a daughter, Raven, and two sons, Jalen and Justin.

IORDAN FOOTBALL HISTORY

JOHEN TOOLEN THOU			
Running Back	North Carolina		
Running Back	Los Angeles Raiders		
Running Back	Jacksonville Jaguars		
Running Back	Oakland Raiders		
Special Teams Assistant	Oakland Raiders		
Running Backs Coach	Nebraska		
Running Backs Coach	Texas A&M		
Running Backs Coach	North Carolina		
Running Backs Coach	Washington Redskins		
	Running Back Running Back Running Back Special Teams Assistant Running Backs Coach Running Backs Coach Running Backs Coach		



PAUL KELLY

DIRECTOR OF FOOTBALL OPERATIONS

16TH NFL SEASON // 5TH WITH REDSKINS

Entering his 16th NFL season in 2014, Paul Kelly begins his fifth as the Redskins' Director of Football Operations. Kelly, who was named to the post on February 16, 2010, will work directly with Head Coach Jay Gruden and is responsible for coordinating the team's daily operations, including all travel and accommodations for home and away games, managing all football department budgets, coordination of training camp logistics and managing the year-round football schedule.

Additionally, Kelly serves as the coaching staff's liaison on all matters relating to the athletic training, equipment, video and the public relations departments, serving as the point of communication in administering every Redskins practice and team function, including all mini-camps, OTA days and training camp.

The 2012 season represented the third season in which Kelly had overseen football operations for the Redskins, ending the season as NFC East champions

Kelly previously spent five seasons with the Tampa Bay Buccaneers (2004-08) and six seasons with the Oakland Raiders (1998-2003). He spent the 2009 season assisting the broadcast team of ESPN's Monday Night Football.

In his five seasons with the Buccaneers, Kelly worked directly with Head Coach Jon Gruden in organizing football operations for the club and directed many of the day-to-day operations of the team. During Kelly's five seasons as a member of the Buccaneers' staff, the Buccaneers captured NFC South titles in 2005 and 2007.

Kelly spent six seasons (1998-2003) as an assistant on the Oakland Raiders coaching staff, which included three consecutive Division Championships (2000, 2001 & 2002). In 2002, he helped Head Coach Bill Callahan guide Oakland to its first Super Bowl appearance in 19 years as the Raiders

represented the AFC in Super Bowl XXXVII.

Kelly graduated with a degree in business administration with an emphasis in new ventures and small business management from California State University Hayward in 1990. Prior to joining the Raiders, he owned and managed his own San Francisco Bay Area-based businesses.

Kelly and his wife, Catherine, have three children. His oldest, Colin, is a student at William & Mary. His daughter Lauren and son, Hunter, are high school students.



RAHEEM MORRIS

DEFENSIVE BACKS

12TH NFL SEASON // 3RD WITH REDSKINS

Raheem Morris is entering his third season with the Washington Redskins after having been hired as the team's defensive backs coach on January 23, 2012.

In 2012, Morris' unit helped the defense finish fourth in the NFC and tied for fifth in the NFL with 31 takeaways, surpassing their total of 21 from 2011. The Redskins defense scored four defensive touchdowns for the first time since 1999, including two from the secondary. Morris oversaw a unit that tied a league-high in passes defensed (94) and ranked fifth in the NFC in interception rate (3.3 percent).

From 2009-11, Morris was the head coach of the Tampa Bay Buccaneers after having been hired as the league's youngest head coach in 2009. In 2010, his team finished with a 10-6 record one season removed from finishing 3-13, marking the best single-season turnaround in the NFL in 2010 and the largest turnaround in Buccaneers' history.

Prior to his tenure as head coach, Morris served in multiple capacities with the Buccaneers during two different stints with the team. He spent two seasons as the team's defensive backs coach from 2007-08, during which time the Buccaneers allowed only 170.5 passing yards per game, the lowest total in the NFC and the second-lowest total in the league. In those two seasons, the Buccaneers totaled 22 interceptions, tied for the most in the NFC.

Morris spent one year as the defensive coordinator at Kansas State University in 2006. Morris helped garner conference recognition for seven players on his defensive unit, including two first-team All-Big 12 honorees and one second-team selection.

Morris' NFL coaching debut came in 2002, when he served as the defensive quality control coach for the Buccaneers en route to the team's first championship in Super Bowl XXXVII. That season, the Buccaneers' defense allowed a league-low 12.3 points per game, the third-lowest average allowed by an NFL team since 2000. He served as a defensive assistant in 2003 and as an assistant defensive backs coach from 2004-05.

During his 10 seasons with the Buccaneers, Tampa Bay finished ranked in the Top 5 in the NFL in total defense five times, including No. 1 rankings in 2002 and 2005. Additionally, the defense finished as the top-ranked pass defense on three occasions (2002, 2004 and 2007) and seventh or better in seven of 10 seasons with Morris on the staff.

Morris began his collegiate coaching career as an undergraduate assistant coach at Hofstra in 1998, where he was responsible for coaching the offensive scout team, developing scouting reports and handling video breakdown and computer input and analysis. He then landed at Cornell University as defensive backs coach and special teams assistant for the 1999 season. Morris joined Tampa Bay after spending 2000-01 seasons as defensive backs coach at Hofstra University. He also spent time in the fall of 2001 with the New York Jets, serving a defensive minority internship.

Morris played collegiately as a safety at Hofstra from 1994-97, and received his Bachelor of Science degree in physical education. Morris, an Irvington, N.J. native, was presented the Key to the City in his hometown during "Raheem Morris Day" on June 5, 2009.

MORRIS FOOTBALL HISTORY

1994-97	Safety	Hofstra
1998	Undergraduate Assistant	Hofstra
1999	Defensive Backs/Special Teams Assi	stant Cornell
2000-01	Defensive Backs Coach	Hofstra
2001	Defensive Minority Internship	New York Jets
2002	Defensive Quality Control	Tampa Bay Buccaneers
2003	Defensive Assistant	Tampa Bay Buccaneers
2004-05	Assistant Defensive Backs Coach	Tampa Bay Buccaneers
2006	Defensive Coordinator	Kansas State
2007-08	Defensive Backs Coach	Tampa Bay Buccaneers
2009-11	Head Coach	Tampa Bay Buccaneers
2012-Present	Defensive Backs Coach	Washington Redskins



KIRK OLIVADOTTI

INSIDE LINEBACKERS

12TH NFL SEASON // 12TH WITH REDSKINS

Kirk Olivadotti was named the Redskins' inside linebackers coach on January 16, 2014.

Olivadotti returned to the Redskins – with whom he spent 11 NFL seasons in various capacities from 2000-10 – after three years coaching inside linebackers at the University of Georgia from 2011-13. Olivadotti is one of 11 members of the Redskins' assistant coach honor roll, which recognizes coaches with at least 10 seasons of service as an assistant in Washington.

At Georgia, Olivadotti coached a linebacker corps that produced NFL draft picks Jarvis Jones and Alec Ogletree. The Bulldogs averaged 10 wins a season in Olivadotti's three years, including ending the 2012 season with a 12-2 record and a No. 5 national ranking.

During Olivadotti's initial 11-season stint with the Redskins, Washington finished in the top 10 in the NFL in overall defense on eight occasions. The Redskins allowed an average of 313.1 yards per game in Olivadotti's 11 years on staff, fourth-fewest in the NFC and seventh-fewest in the NFL in that time frame.

In 2009, he tutored a pair of linebackers to their first Pro Bowl in London Fletcher, who earned his initial trip in his 12th season, and Brian Orakpo, who was one of four NFL rookies selected. Fletcher led the Redskins in tackles with 172 and added two sacks, one interception and 10 passes defensed. He eclipsed the 100-tackle mark for the 11th consecutive season.

Orakpo became the first Redskins defensive rookie to make the Pro Bowl since the 1970 merger. He is only the second Redskins rookie to be chosen, joining kick returner Tony Green (1978). Orakpo finished with 60 tackles, including three for loss, 11 sacks for 76 yards lost, one forced fumble and two passes defensed. He led all rookies in sacks and tied for most among NFC linebackers with Dallas' DeMarcus Ware. Orakpo's 11 sacks finished tied for seventh in the NFL and fourth in the NFC, and set the franchise rookie record, surpassing the previous mark of six by Dean Hamel (1985) and Andre Collins (1990).

In 2008, Olivadotti's linebackers played a pivotal role in Washington ranking fourth overall in yards allowed per game (288.8), sixth in points allowed per game (18.5) and eighth in rushing yards allowed per game (95.4 yards).

The previous year, in Olivadotti's first season as linebackers coach, Washington finished eighth in the NFL in overall defense (305.3 yards per game) and fourth in the league in rush defense (91.3 yards per game). The tandem of Fletcher (156 tackles) and Rocky McIntosh (105 tackles) finished as the team's top tacklers.

Throughout his NFL coaching career, Olivadotti has worked with some of the best defensive minds in the NFL, including Ray Rhodes, Marvin Lewis, Gregg Williams, Greg Blache and Jim Haslett. Olivadotti began his NFL coaching career with the Redskins in 2000 as a defensive quality control coach. He served in that role for four seasons and also helped coach the defensive backs.

He continued as quality control coach in 2004, but also took on a role assisting the Redskins' special teams units. In 2006, Olivadotti's role expanded to working with the Redskins' defensive line.

Olivadotti began his coaching career on the college level, working with wide receivers and tight ends at Maine Maritime for one season (1997). He moved to Indiana State as an assistant coach for two years (1998-99) before making the transition to Washington and the NFL.

Olivadotti was a four-year letter winner as a wide receiver at Purdue from 1993-96. He earned his bachelor's degree in education and his master's degree in education administration, both from Purdue. He is the son of Tom Olivadotti, a long-time defensive coach in the NFL with Cleveland, Miami, Minnesota, the New York Giants and Houston. Kirk and his wife, Keely, have a daughter, Kasyn, and a son, Kruz.

OLIVADOTTI FOOTBALL HISTORY

1993-96	Wide Receiver	Purdue
1997	Wide Receivers/Tight Ends Coach	Maine Maritime
1998-99	Assistant Coach	Indiana State
2000-03	Def. Quality Control/DB Assistant	Washington Redskins
2004-05	Def. Quality Control/ST Assistant	Washington Redskins
2006	Def. Line Assistant/ST Assistant	Washington Redskins
2007-09	Linebackers Coach	Washington Redskins
2010	Defensive Assistant	Washington Redskins
2011-13	Inside Linebackers Coach	Georgia
2014-Present	Inside Linebackers Coach	Washington Redskins



JAKE PEETZ

Offensive Quality

Control

6TH NFL SEASON // 1ST WITH REDSKINS

Jake Peetz joined the Redskins as an offensive quality control coach on February 4, 2014.

Peetz spent the 2013 season as an offensive analyst for the football program at the University of Alabama, assisting the quarterbacks and helping the Crimson Tide to an 11-2 record. Alabama spent the first 13 weeks of the season as the nation's top-ranked team and boasted the nation's consensus top recruiting class for 2014, according to Rivals.com, ESPN.com, Scout. com and 247sports.com.

Peetz spent five seasons with the Jacksonville Jaguars from 2008-12. He initially joined the Jaguars as a scouting assistant in May 2008 and later was named the team's BLESTO scout in June 2010. In 2012, the team named Peetz as an offensive assistant, where he assisted quarterbacks coach Greg Olson with the quarterbacks in addition to handling quality control duties.

Peetz began his college coaching career in 2006 at Santa Barbara City College, where he served as the safeties coach and strength & conditioning coordinator. He served as a defensive quality control coach at UCLA in 2007 and moved to offensive quality control in 2008, assisting offensive coordinator Norm Chow with the quarterbacks before joining the Jaguars in May 2008.

Peetz earned his bachelor's degree in Exercise Science in December of 2005 while playing football at the University of Nebraska. A walk-on, Peetz served in a reserve role on in the Husker secondary and on special teams.

STAFF BIOS

Peetz was also one of the most active student-athletes off the field, twice being named to the Brook Berringer Citizenship Team for his extensive community outreach work. He was also a football representative for the University of Nebraska's Student-Athlete Advisory Committee, and volunteered his time with the Special Olympics and Dads of Kids with Disabilities in addition to devoting time visiting hospitals and schools in the area.

A native of O'Neill, Neb., Peetz graduated from O'Neill (Neb.) St. Mary's

PEETZ	FOOTBALL	HISTORY

2002	Student Assistant, Strength & Cor	nditioning Nebraska
2003-05	Defensive Back	Nebraska
2006	Safeties/Strength & Conditioning	Santa Barbara City College
2007	Defensive Quality Control	UCLA
2008-09	Scouting Assistant	Jacksonville Jaguars
2010-11	BLESTO Scout	Jacksonville Jaguars
2012	Offensive Assistant	Jacksonville Jaguars
2013	Offensive Analyst	Alabama
2014-Present	Offensive Quality Control	Washington Redskins



WES PHILLIPS

TIGHT ENDS

8TH NFL SEASON // 1ST WITH REDSKINS

Wes Phillips was named the Redskins' tight ends coach on January 17, 2014.

Prior to joining the Redskins, Phillips spent seven season in various capacities with the Dallas Cowboys. He joined Dallas in 2007 as the club's quality control/offensive assistant coach before relinquishing his role as a quality control coach in 2011 to become the club's assistant offensive line coach in addition to continuing to assist special teams. In 2013, Phillips was named the tight ends coach, helping Jason Witten post the second-most touchdowns in a season in his career (eight).

In 2012, Phillips assisted with an offensive line that helped the Cowboys finish with 5,994 net yards, the third-most in a season in franchise history, and set a single- season club record with 4,729 passing yards despite having Phil Costa, the team's starting center, for only three games. In 2011, the unit integrated new starters at four of the five positions, helping Tony Romo post his third career 4,000- yard season while rookie running back DeMarco Murray established a single-game team rushing record with a 253-yard performance against St. Louis (10/23).

In Phillips' four seasons as Dallas' quality control/offensive assistant coach from 2007-10, the Cowboys' offense posted total yardage numbers ranking in the Top 10 in team history three times, including setting single-season club records in 2010 that included 6,390 yards of total offense – marking the first time a Cowboys team topped 6,000 yards in a season in team history – and 4,287 passing yards. The offense as a whole finished second in the league in total offense, averaging 399.4 yards per game.

Before landing in Dallas, Phillips coached quarterbacks at Baylor in 2006. His work with quarterback Shawn Bell paid dividends as Bell established school single-season records despite missing the final three games with a knee injury.

Prior to his one-year stint at Baylor, Phillips spent two seasons as the quarterbacks coach at West Texas A&M University. The Buffaloes celebrated their most successful season in almost 55 years in 2005, finishing 10-2 to post their first winning season since 1998 and the program's first 10- win season since 1950. WTAMU won the Lone Star Conference with an 8-1 record, its first league title since 1986 and advanced to the quarterfinals of

the NCAA D-II Playoffs for the first time in school history.

Phillips was an assistant coach at WTAMU and helped the school lead the 2005 Division II ranks in passing offense, racking up 363.8 yards-pergame. He tutored quarterback Dalton Bell, a finalist for the Harlon Hill Trophy, which goes to the top Division II player.

Prior to joining the WTAMU staff, Phillips spent one season as a student assistant coach at his alma mater, UTEP, and played two seasons at quarterback for the San Diego Riptide of the af2.

A three-year letterwinner at UTEP (1999-2001), Phillips was a member of the 2000 Miners team that shared the WAC title, posted the school's highest win total in more than a decade and played in the Humanitarian Bowl. Phillips left the collegiate ranks among the school's single-season leaders in both pass efficiency (ninth – 120.0 in 2001) and completion percentage (eighth – 55.6 in 2001).

Phillips received his degree in philosophy from UTEP in 2001. Phillips and his wife, Anna, were married in 2009 and have one daughter, Ivy, and a son, Mac.

PHILLIPS FOOTBALL HISTORY

1997-2001	Quarterback	UTEP
2002-03	Quarterback	San Diego Riptide (AF2)
2003	Student Assistant	UTEP
2004-05	Quarterbacks Coach	West Texas A&M
2006	Quarterbacks Coach	Baylor
2007-10	Quality Control/Offensive Assistant	Dallas Cowboys
2011-12	Assistant Offensive Line Coach	Dallas Cowboys
2013	Tight Ends Coach	Dallas Cowboys
2014-Present	Tight Ends Coach	Washington Redskins



AUBREY PLEASANT

DEFENSIVE ASSISTANT

2ND NFL SEASON // 2ND WITH REDSKINS

Aubrey Pleasant is entering his second season with the Redskins and his first as a defensive quality control coach in 2014. He served as an offensive assistant in his first season in Washington in 2013.

Following the 2012 NFL season, Pleasant was an offensive staff/head coach intern for the Cleveland Browns before joining the Redskins. Prior his time in Cleveland, he spent two years with the University of Michigan as a defensive graduate assistant, helping the team appear in back-to-back bowl games. Working specifically with the defensive backs in 2011, Michigan allowed 190.5 yards passing per game and 17.4 points per game, ranking No. 16 and sixth in the nation, respectively. Michigan's total defense improved to No.17 in the nation (322.2 ypg.) after ranking No. 110 (450.8 ypg.) in the year prior to Pleasant's arrival. Michigan's defense allowed only 12 touchdown passes, led the Big Ten with 29 takeaways and tied for first in Football Bowl Subdivision (FBS) with 20 fumble recoveries.

In 2012, Pleasant was promoted to Assistant Defensive Backs Coach, helping Michigan's total defense (320.0 ypg.) and passing yards allowed (169.5 ypg.) improve to No. 13 and No. 5 in the country, respectively. Following Michigan's 2012 season, Pleasant was one of 30 coaches nationwide invited to the NCAA Future Football Coaches Academy in San Antonio.

Pleasant coached defensive backs at Grand Blanc (Mich.) H.S. in 2010 and was a behavioral specialist/special needs teacher in the Flint (Mich.) Community School District. His duties included working directly with cognitively-impaired and academically-neglected adult students to help educate them within the Flint school district.

Pleasant was a three-year letterman at Wisconsin from 2005-08, ap-

STAFF BIOS

pearing in 41 career games with 14 starts at safety. He finished his collegiate career with 80 tackles, 4.5 tackles for loss, two sacks, one forced fumble and appeared in four consecutive bowl games: Capitol One (2005 and 2006), Outback (2007) and Champs Sports (2008). Pleasant received a master's degree in education while coaching at Michigan and earned his bachelor's degree in sociology from Wisconsin in 2009.

Pleasant is a native of Flint, Mich., where he graduated from the city's Montrose H.S., receiving Class B all-state honorable mention honor at safety his senior year. He attended Flint Northern H.S. and earned all-city running back honors as a sophomore.

PLEASANT FOOTBALL HISTORY

2005-08	Safety	Wisconsin
2010	Defensive Backs	Grand Blanc H.S. (Mich.)
2011-12	Defensive Assistant	Michigan
2013	Offensive Assistant	Washington Redskins
2014-Present	Defensive Assistant	Washington Redskins



RAY WRIGHT

STRENGTH AND CONDITIONING

15TH NFL SEASON // 7TH WITH REDSKINS

Ray Wright is entering his fifth season of his second stint with the Redskins after being named the head strength and conditioning coach on February 12, 2010.

Wright joined the Redskins after spending eight seasons with the Houston Texans. He was named the Texans' head strength and conditioning coach in 2009 after serving the previous seven seasons as the team's assistant strength and conditioning coach.

Wright oversees all aspects of the Redskins' workout program, getting the team in peak condition for training camp and throughout the season. He is certified by both the National Strength and Conditioning Association and the American College of Sports Medicine.

Before going to Houston, Wright spent one season as the assistant strength and conditioning coach at the University of Maryland in 2001, helping the Terrapins' football team capture the Atlantic Coast Conference title and a berth in the Orange Bowl.

Prior to his stint in College Park, Wright spent six months with the Chicago Bears as a college and pro personnel assistant. He spent the 2000 season as the recruiting coordinator at Cornell University.

This marks Wright's second stint with the Redskins as he originally entered the NFL in 1997 as a scouting intern with Washington. He was promoted to college/pro scouting administrator in 1998, then to the club's director of player programs in 1999.

Wright played football at Duke from 1990-95 before working as a personal trainer for one year in Durham, N.C.

A native of Fort Worth, Texas, Wright is a certified strength and conditioning specialist by the American College of Sports Medicine. He is married to his wife, Angela.



BRET MUNSEY

SPECIAL PROJECTS

2ND NFL SEASON // 1ST WITH REDSKINS

Bret Munsey was hired to oversee Special Projects as part of the team's coaching staff during the 2014 offseason.

Prior to joining the Redskins, Munsey served as a National Football Scout for the Philadelphia Eagles during the 2013 season. He spent the 2011-12 season as the head coach of the Orlando Predators of the Arena Football League. Prior to his stint in Orlando, he served two seasons as the director of player personnel for the Florida Tuskers of the UFL (2009-10), working with current Redskins head coach Jay Gruden and defensive coordinator Jim Haslett.

From 2006-08, Munsey served as head coach of the AFL's Philadelphia Soul, Munsey finished with a 35-20 overall record, including a 13-3 record and Arena Bowl title in 2008. In his first season with the Soul, Munsey led the team to their first postseason appearance in franchise history in his first season, finishing with a 9-7 record.

During his first stint with the Predators in 2003 he served as the team's secondary coach and director of player personnel.

In 2002, Munsey was the head coach of the Tennessee Valley Vipers in the AF2 league where he was named the league's coach of the year. He spent one season with the Carolina Cobras of the AFL in 2001, after beginning his coaching career in 2000 as the defensive coordinator of the Augusta Stallions of the AF2 league.

A native of Winter Park, Fla., Munsey was a three-sport star at Winter Park H.S. He played collegiately at Concord University (W.Va.) and played professionally for the Predators from 1991-95.



PLAYER BIOS



ACTIVE ROSTER





DAYID AMERSON

CORNERBACK 6-1 | 205 DOB: 12/8/91



2nd NFL Season North Carolina State Dudley H.S. (Greensboro, N.C.)

MILESTONES

NFL debut: 9/9/13 (vs. PHI)... **First INT:** 9/29/13 (at OAK, Matt Flynn)... **First INT TD:** 9/29/13 (at OAK, Matt Flynn, 45 yards)

TRANSACTIONS

Selected by the Washington Redskins in the second round (51st overall) of the 2013 NFL Draft.

PRO

Was the Redskins' top selection in the 2013 NFL Draft... Made his NFL debut in the 2013 season opener at only 21 years of age... Played in all 16 games as a rookie, starting eight times and contributing frequently in the slot.

YEAR-BY-YEAR

2014 (REDSKINS)

Started at HOU (9/7), tying for third on the team with five tackles (all solo)... Started vs. JAX (9/14), registering four solo tackles and two passes defensed... Recorded four tackles (all solo) in a start at PHI (9/21)... Started and accrued eight tackles (six solo) vs. NYG (9/25)... Made three solo tackles in a start vs. SEA (10/6)... Made two solo tackles (one for loss) in a start at ARI (10/12) before exiting with a concussion... Started and recorded two solo tackles in a win vs. TEN (10/19)... Started in an overtime win at DAL (10/27), making four solo tackles... Started and contributed five solo tackles and a pass defensed at MIN (11/2)... Started and accrued five tackles (three solo) vs. TB (11/16).

2013 (REDSKINS)

Appeared in all 16 games during his rookie season, earning eight starts... Made 47 tackles (39 solo) and recorded two interceptions, including his first, which he returned 45 yards for a touchdown... Started at cornerback in his NFL debut vs. PHI (9/9), registering four tackles (two solo) and a pass defensed... Had six tackles (five solo) at GB (9/15)... Started as the team's third cornerback vs. DET (9/22) and posted three tackles (two solo) with two passes defensed... Recorded his first career interception at OAK (9/29), returning it 45 yards for a touchdown. The 45-yard interception return for touchdown by Amerson was the longest by a Redskins' rookie since cornerback Champ Bailey scored on a 59-yard interception return at Arizona on Oct. 17, 1999... Posted a solo tackle at DAL (10/13)... Tied for second on the team with five tackles (three solo) and added a pass defensed vs. CHI (10/20)... Started at DEN (10/27), contributing three solo tackles and a pass defensed... Started and recorded six tackles (five solo) and the second interception of his career vs. SD (11/3)... Saw action in a reserve role at MIN (11/7)... Started and posted five solo tackles at PHI (11/17)... Contributed a solo tackle vs. SF (11/25)... Recorded three tackles (two solo), a forced fumble and a pass defensed vs. NYG (12/1)... Started and finished with two solo tackles vs. KC (12/8)... Started and recorded three solo tackles at ATL (12/15)... Started and made two solo tackles vs. DAL (12/22)... Posted two tackles and two passes defensed at NYG (12/29).

COLLEGE

Started the final 35 of his 39 games at North Carolina State... Recorded 18 interceptions for 293 yards in returns (16.3 avg.) and three touchdowns... His 18 interceptions tied John Talley of Duke (2003-06) for third on the ACC's all-time list... His three interception returns for touchdowns are the most in school history and one shy of the ACC career-record of four... Recorded 169 tackles (131 solos) and two stops for loss in his career... Recovered one fumble, deflected 18 passes and gained 42 yards on a pair of kickoff returns...Won 12 of the 14 games in which he had at least one interception... As a junior in 2012, was named to the All-ACC second team, recording five interceptions and a career-high 60 tackles (48 solos) in 13 games started... As a sophomore in 2011, earned All-American and All-ACC honors as he set school and league season records with 13 interceptions with 205 return yards, including two touchdowns. His 13 picks led the nation... Recipient of the Jack Tatum Award after the season, given annually to the nation's top defensive back... Named the College Football Performance Awards Defensive Back of the Year... The 13 interceptions tied George Shaw of Oregon (1951) for the second-most interceptions in major college history, one shy of Washington's Al Worley (14 in 1968)... Became just the third player in conference history to intercept at least 10 passes, (North Carolina's Dre Bly - 11 in 1996, and Maryland's Bob Sullivan - 10 in 1965)... In 2010, was one of just five true freshmen to start a game for the Wolfpack, playing in 13 games with nine starts... Finished with 50 tackles (39 solos) and one pass deflection on defense.

PERSONAL

Attended Dudley H.S. in Greensboro, N.C... Starred as a safety and running back... Received a four-star rating and was ranked as the nation's 16th-best safety and sixth-best overall prospect in the state of North Carolina by Rivals.com... Was also named to the 2009 NCPreps.com 4A all-state football team... As a junior, he recorded 60 tackles and nine interceptions... In his senior campaign, produced 55 tackles and six picks... Also averaged 14 yards per punt return that season and excelled in the classroom, graduating with a 3.5 grade-point average... Was a sociology major... Is the son of Tawanna Taylor... Born Dec. 8, 1991 in Honolulu, Hawaii.

YEAR-BY-YEAR STATS

DEFE	NSE							
Year	Team	G	GS	Tack	Solo	Sack	INT	PD
2013	Was	16	8	47	39	0	2	10
2014	Was	10	10	42	38	0	0	3
Caree	r	26	18	89	77	0	2	13
	Year 2013 2014	Year Team 2013 Was	Year Team G 2013 Was 16 2014 Was 10	Year Team G GS 2013 Was 16 8 2014 Was 10 10	Year Team G GS Tack 2013 Was 16 8 47 2014 Was 10 10 42	Year Team G GS Tack Solo 2013 Was 16 8 47 39 2014 Was 10 10 42 38	2013 Was 16 8 47 39 0 2014 Was 10 10 42 38 0	Year Team G GS Tack Solo Sack INT 2013 Was 16 8 47 39 0 2 2014 Was 10 10 42 38 0 0

*Tackle stats according to STATS, LLC

ADDITIONAL

INT Touchdowns: 1 in 2013



CHRIS BAKER

Nose Tackle 6-2 | 325 DOB: 10/8/87



3rd NFL Season Hampton Windsor H.S. (Windsor, Conn.)

MILESTONES

NFL debut: 11/9/09 (vs. PIT)... First NFL start: 12/15/13 (at ATL)... Redskins debut: 9/23/12 (vs. CIN)... First sack: 10/20/13 (vs. CHI, Jay Cutler)

TRANSACTIONS

Signed as a college free agent by the Denver Broncos on April 27, 2009... Waived by the Broncos on Sept. 3, 2010... Signed by the Miami Dolphins to the practice squad on Oct. 7, 2010... Signed to the Dolphins active roster on Nov. 26, 2010... Waived by the Dolphins on July 31, 2011... Signed by the Washington Redskins to the practice squad on Sept. 5, 2011... Signed to Redskins active roster on Dec. 6, 2011.

PRO

Appeared in one game each for Denver (2009) and Miami (2010) before playing in 14 games with Washington in 2012... Played a career-high 15 games with the Redskins in 2013 and notched his first career sack... Enters 2014 credited by STATS, LLC with 43 tackles (23 solo), a sack and two passes defensed in 31 career games played with three starts.

YEAR-BY-YEAR

2014 (REDSKINS)

Started at left defensive end at HOU (9/7), contributing three tackles (two solo)... Started at nose tackle vs. JAX (9/14), making three solo tackles... Started at nose tackle and recorded two tackles (one solo) at PHI (9/21)... Made three tackles (one solo) vs. NYG (9/25)... Started at nose tackle and contributed three tackles (one solo) vs. SEA (10/6)... Added three solo tackles in a start at nose tackle at ARI (10/12)... Recorded a solo tackle vs. TEN (10/19)... Started in an overtime win at DAL (10/27), making two tackles (one solo)... Started and recorded three tackles (one solo) at MIN (11/2)... Started on defense vs. TB (10/16).

2013 (REDSKINS)

Played in a career-high 15 games and made three starts... Had an assisted tackle in reserve action vs. PHI (9/9)... Saw action as a reserve at GB (9/15)... Inactive vs. DET (9/22)... Had three assisted tackles in reserve at OAK (9/29)... Had a solo tackle in reserve at DAL (10/13)... Registered three tackles (two solo), including his first career sack vs. CHI (10/20)... Had a solo tackle in reserve at DEN (10/27)... Contributed on defense and special teams vs. SD (11/3)... Had an assisted tackle at MIN (11/7)... Posted two tackles at PHI (11/17)... Had a career-high three solo tackles vs. SF (11/25)... Saw action in reserve vs. NYG (12/1)... Had an assisted tackle vs. KC (12/8)... Made his first NFL start at ATL (12/15), collecting four tackles (three solo) and a pass defensed... Started and made an assisted tackle vs. DAL (12/22)... Started at NYG (12/29), recording a career-high seven tackles (six solo), including three for loss.

2012 (REDSKINS)

Appeared in 14 regular season games, registering 26 tackles (14 solo), four quarterback pressures and a pass defensed, all as credited by the coaching staff... Was inactive for the team's season-opening win at NO (9/9) and at STL (9/16)... Made his Redskins debut vs. CIN (9/23), making one solo tackle... Saw action on the defensive line in win at TB (9/30) and vs. ATL

(10/7)... Had one solo tackle vs. MIN (10/14)... Had two tackles in reserve at NYG (10/21)... Had a solo tackle in reserve at PIT (10/28)... Had two tackles in reserve vs. CAR (11/4)... Had a pass defensed in a win vs. PHI (11/18)... Saw action in reserve in a Thanksgiving Day win at DAL (11/22)... In a win vs. NYG (12/3) on Monday Night Football, registered three tackles (one solo) in reserve action... Had three tackles (one solo) in a win vs. BAL (12/9)... Had a solo tackle in a win at CLE (12/16)... Saw action on defense and special teams in a win at PHI (12/23)... Had an assisted tackle in a division-clinching win vs. DAL (12/30)... Had an assisted tackle in the NFC Wild Card Round vs. SEA (1/6).

2011 (REDSKINS)

Added to the Redskins' practice squad on Sept. 5... Promoted to the active roster on Dec. 6, but was placed on the Reserve/Injured list a week later with a quadriceps injury.

2010 (BRONCOS/DOLPHINS)

Joined the Dolphins' practice squad on Oct. 7... Saw action at OAK (11/28).

2009 (BRONCOS/DOLPHINS)

Entered the NFL as a college free agent with the Broncos... Appeared in one game vs. PIT (11/9).

COLLEGE

Posted 69 tackles (32 solo), 8.5 sacks (60 yds.) and one blocked kick in 11 games, with eight starts in one season at Hampton University in 2008 after transferring... In 2006-07, played for Penn State University and registered 43 tackles (21 solo) and 4.5 sacks (37 yds.) in 20 games (8 starts) in two seasons... Helped the Nittany Lions rank seventh in the nation against the run (87.9 ypg) in 2007... Led the defensive line with 37 tackles while posting 4.5 sacks in 2007... Saw action in eight games for Penn State as a redshirt freshman in 2006.

PERSONAL

Played two seasons of football at Windsor H.S. in Windsor, Conn... Voted senior class president in high school... In 2013, helped the Washington Redskins Charitable Foundation and Macy's send 200 children back to school in style at the Macy's Back to School Shopping Spree. Also made a Play 60 Super School visit to Glebe Elementary School... In 2012, frequently participated in the team's 80th Anniversary Thank You Tour throughout Virginia, Maryland and Washington, D.C... Volunteered at the annual Redskins All-Star Survivors Celebration, an event that provides an afternoon of pampering for area women battling breast cancer... Was a featured panelist at the WRCF and Coca-Cola "4th & Life" program, an event for high school athletes that focuses on being successful on the field and in the classroom... Spoke to students about the importance of living a healthy lifestyle and led fitness stations at the WRCF and NFL's Play 60 Super School visit... Led exercise station at the WRCF Play 60 Mini-Combine... Christopher Isaiah Baker was born on Oct. 8, 1987, in Windsor, Conn... Nicknamed "Swaggy."

POSTSEASON

2012 (WAS): 1 G, 1 assisted tackle

YEAR-BY-YEAR STATS										
DEFENSE										
Year	Team	G	GS	Tack	Solo	Sack	PD	FF	FR	
2009	Den	1	0	0	0	0	0	0	0	
2010	Mia	1	0	0	0	0	0	0	0	
2012	Was	14	0	15	8	0	1	0	0	
2013	Was	15	3	28	16	1	1	0	0	
2014	Was	10	8	23	14	0	0	0	0	
Caree	r	41	11	65	38	1	2	0	0	
*Tackl	le stats ac	cording	to ST.	ATS, LI	CC					

CAREER HIGHS

SINGLE-GAME Total Tackles: Solo Tackles:

Sacks:

7, at New York Giants (12/29/13) 6, at New York Giants (12/29/13) 1, vs. Chicago (10/20/13)



E.J. BIGGERS

CORNERBACK 6-0 | 185 DOB: 6/13/87



6TH NFL SEASON Western Michigan North Miami Beach (Fla.) H.S.

MILESTONES

NFL debut: 9/12/10 (vs. CLE)... Redskins debut: 9/9/13 (vs. PHI)... First start: 9/12/10 (vs. CLE)... First INT: 9/12/09 (vs. CLE, Jake Delhomme)... First FF: 11/4/12 (at OAK, Marcel Reese)... First sack: 11/25/12 (vs. ATL, Matt Ryan)

TRANSACTIONS

Originally selected by the Tampa Bay Buccaneers in the seventh round (No. 217) of the 2009 NFL Draft... Signed with the Washington Redskins as an unrestricted free agent on March 20, 2013... Re-signed with the Redskins on March 27, 2014.

PRO

Re-signed with the Redskins in 2014 having previously appeared in 61 career games with 29 career starts... Credited by STATS, LLC with 186 career tackles (154 solo), 30 passes defensed, four interceptions, two forced fumbles and a sack.

YEAR-BY-YEAR

2014 (REDSKINS)

Contributed on defense and special teams at HOU (9/7)... Recorded two passes defensed vs. JAX (9/14)... Made one solo tackle at PHI (9/21)... Contributed two assisted tackles vs. NYG (9/25)... Registered four tackles (three solo) vs. SEA (10/6)... Contributed six solo tackles and a pass defensed at ARI (10/12)... Started as a third cornerback and recorded a pass defensed vs. TEN (10/19)... Contributed three solo tackles in an overtime win at DAL (10/27)... Played on defense and special teams at MIN (11/2)... Contributed on special teams vs. TB (11/16).

2013 (REDSKINS)

Appeared in all 16 games, making five starts... Started at cornerback in his Redskins debut vs. PHI (9/9), compiling seven tackles (five solo) and a pass defensed... Saw action in reserve at GB (9/15) and vs. DET (9/22)... Had three tackles (two solo) in a win at OAK (9/29)... Contributed on defense and special teams at DAL (10/13)... Played in a reserve role vs. CHI (10/20)... Started at safety and had four tackles (three solo) at DEN (10/27)... Started vs. SD (11/3), adding three tackles and recording his first interception as a Redskin by picking off Philip Rivers... Contributed two tackles (one solo) at MIN (11/7)... Posted a solo tackle at PHI (11/17), vs. SF (11/25) and vs. NYG (12/1)... Had two solo tackles vs. KC (12/8)... Started in a four-corner set at ATL (12/15), recording five tackles (one solo)... Started and made two solo tackles vs. DAL (12/22)... Recorded a solo tackle at NYG (12/29).

2012 (BUCCANEERS)

Played in 13 games, starting 12... Credited by STATS, LLC with 49 tackles (39 solo), seven passes defensed, two forced fumbles, one sack and one interception... Missed the first three games of the season with a foot injury and returned in a reserve role in a Week 4 loss to the Redskins... After Tampa's bye in Week 5, made his return to the starting lineup in Week 6 vs. KC (10/14) and had a pass defensed... Had his first interception of the season in Week 7, picking off Carson Palmer at OAK (11/4/12). Earlier in the game, he forced the first fumble of his career, separating Marcel Reese

from the ball... Registered his first career sack vs. ATL (11/25), registering a sack-fumble against Matt Ryan... Started the final 12 games of the season.

2011 (BUCCANEERS)

Played in all 16 games, starting six... Totaled 55 tackles (according to STATS, LLC), one interception and 10 passes defensed... Tied for second on club with seven special teams tackles... Started season opener vs. DET (9/11) and recorded two tackles... Tied a career high with seven tackles and two passes defensed. Added career-high three tackles on special teams... Started Week 4 game vs. IND (10/3) and recorded three tackles... Recorded a career-high four passes defensed, one interception and four tackles in Week 6 win vs. NO (10/16)... Started as an extra defensive back at GB (11/20) and notched two tackles... Posted five tackles and two passes defensed at TEN (11/27)... Recorded five tackles and one pass defensed vs. CAR (12/4)... Notched four tackles in start at ATL (1/1).

2010 (BUCCANEERS)

Played in all 16 games, starting six... Had 50 tackles (44 solo), according to STATS, LLC, 11 passes defensed and one interception... Made his NFL debut in a starting role vs. CLE (9/12), earning his first career interception in the game with a pick off of Browns QB Jake Delhomme.

2009 (BUCCANEERS)

Spent his entire rookie season on the Reserve/Injured list with a shoulder injury suffered in practice.

COLLEGE

Started 40 of the 46 games he played from 2005-08... Finished his career with seven interceptions, including four as a sophomore in 2006... Started all 13 games as a senior in 2008, garnering second-team All-MAC honors... Had interceptions in three straight games (Temple, Ohio, Northern Illinois) in 2006... Majored in family studies.

PERSONAL

Attended North Miami Beach (Fla.) H.S., playing defensive back and quarterback... Named Dade County Player of the Year, given annually to the best player in Miami... Rated as the 38th-best cornerback prospect by Rivals. com and the No. 67 prospect in the state of Florida coming out of high school... Picked off 16 passes during his prep career... Was active in Play 60 events in the Tampa/Fort Lauderdale community during his time with the Buccaneers... Is the son of Sandra Biggers... Was born Edjuan Biggers on June 13, 1987, in Miami.

	YEAR-BY-YEAR STATS							
DEFE	NSE							
Year	Team	G	GS	Tack	Solo	Sack	INT	PD
2009	TB			Injure	d Reser	ve		
2010	TB	16	6	50	44	0	1	11
2011	TB	16	6	55	50	0	1	10
2012	TB	13	12	49	39	1	1	7
2013	Was	16	5	32	21	0	1	2
2014	Was	10	2	16	13	0	0	4
Caree	r	71	31	202	167	1	4	34

*Tackle stats according to STATS, LLC

ADDITIONAL

Fumbles Forced-Recovered: 2-0 in 2012

	\mathbf{D}	PI PI D	ш	GH!
CA	\mathbf{n}		ш	GIL

SINGLE-GAME	
Total Tackles:	7, multiple times, last vs. Philadelphia (09/09/13)
Solo Tackles:	7, three tackles, last vs. Carolina (12/04/11)
Sacks:	1, vs. Atlanta (11/22/12)
Interceptions:	1, four times, last time vs. San Diego (11/03/13)
Passes Defensed:	4, vs. New Orleans (10/16/11)
Forced Fumbles:	1, twice, last time vs. Atlanta (11/25/12)



EPHEN B

DEFENSIVE END 6-5 | 300 DOB: 3/28/84



HONOR ROLL

Defensive Captain (2012) Redskins Ed Block Courage Award (2011)

MILESTONES

NFL debut: 12/31/06 (vs. DET)... Redskins debut: 9/11/11 (vs. NYG)... First sack: 12/31/06 (vs. DET, Jon Kitna)... First multi-sack game: 10/2/11 (at STL, 1/5)... First FF: 11/15/09 (at GB, Aaron Rodgers)... First FR: 11/13/11 (at MIA, Matt Moore)

TRANSACTIONS

Originally signed as a college free agent by the Dallas Cowboys on May 1, 2006... Signed by the Washington Redskins as an unrestricted free agent on July 29, 2011.

PRO

Unrestricted free agent signing from the 2011 offseason who has grown into a team leader along the defensive line... Enters 2014 having played in 101 career games with 53 starts... Starts the 2014 season having been credited by STATS, LLC with 156 career tackles (89 solo), 12.5 sacks, eight passes defensed, one forced fumble and one fumble recovery in his career... Named the Redskins 2011 Ed Block Courage Award Winner after posting career numbers despite enduring family hardship throughout the season.

YEAR-BY-YEAR

2014 (REDSKINS)

Activated from Reserve/Physically Unable to Perform list on Oct. 18... Recorded one solo tackle in his season debut vs. TEN (10/19)... Made a solo tackle in an overtime win at DAL (10/27)... Contributed a solo tackle at MIN (11/2)... Inactive vs. TB (11/16).

2013 (REDSKINS)

Started at defensive end and had two tackles (one solo) vs. PHI (9/9)... Started and registered a solo tackle at GB (9/15)... Started vs. DET (9/22) and added three tackles... Started in a win at OAK (9/29) and posted four tackles (one solo)... Started and added three solo tackles at DAL (10/13)... Started and posted two tackles (one solo) vs. CHI (10/20)... Started and had three solo tackles at DEN (10/27)... Started and knocked down a pass vs. SD (11/3)... Started and registered a solo tackle at MIN (11/7)... Started at PHI (11/17) before exiting the game with a knee injury... Inactive vs. SF (11/25)... Placed on the Reserve/Injured list on Nov. 26.

2012 (REDSKINS)

Started all 17 regular season and postseason games for Washington and was voted as one of the team's defensive captains at midseason... Had 51 tackles (31 solo) as credited by coaches with 32 quarterback pressures, three passes defensed and a sack. Started and posted a single-game career high two passes defensed in a season-opening win at NO (9/9)... Started and had a sack and a pass defensed at STL (9/16)... Started and helped hold the Bengals to 3.3 yards per carry vs. CIN (9/23)... Started at defensive end at TB (9/30)... Started and had two tackles and a quarterback hit vs. ATL (10/7)... Started and had four tackles (three solo), three tackles for loss, a quarterback hit and half a sack vs. MIN (10/14)... Started and had two tackles at NYG (10/21)... Started and had two tackles at PIT (10/28)... Started and had five tackles at CAR (11/4)... Named as a team captain prior to the team's Week 11 vs. PHI (11/18)... Had two tackles (both solo) and registered his first full sack of the season while starting in a Thanksgiving Day win at DAL (11/22)... Started at defensive end in a win vs. NYG (12/3) on Monday Night Football and registered four tackles (one solo)... Started in wins vs. BAL (12/9) and at CLE (12/16)... Started in a win vs. PHI (12/23) and pressured Eagles QB Nick Foles into an intentional grounding penalty on the final play of the game to secure the win via 10-second run-off... Started and had two tackles in a division-clinching win vs. DAL (12/30)... Had three assisted tackles and a half-sack in the NFC Wild Card Round vs. SEA (1/6).

Hofstra

2011 (REDSKINS)

Started in all 16 games... Amassed career highs in tackles (58) and sacks (six), which also led all Redskins defensive linemen... Recipient of the team's Ed Block Courage Award... Started at right defensive end vs. NYG (9/11) in his first game as a Redskin and recorded two tackles (two solo), one sack and two quarterback pressures... Started at right defensive end vs. ARI (9/18) and finished with one tackle... Started at right defensive end at DAL (9/26) and recorded three tackles (three solo), including one tackle for a loss... Started at right defensive end at STL (10/2) and recorded four tackles (four solo) and a career-high 1.5 sacks... Started at right defensive end vs. PHI (10/16) and recorded four tackles (three solo)... Started at right defensive end at CAR (10/23) and recorded two tackles (one solo)... Started at right defensive end at BUF (10/30) and recorded five tackles (four solo) and one sack... Started at right defensive end vs. SF (11/6) and recorded six tackles (three solo)... Started at right defensive end at MIA (11/13) and recorded two tackles and one fumble recovery... Started at right defensive end vs. DAL (11/20) and recorded three tackles (two solo) and one sack... Started at right defensive end at SEA (11/27) and recorded nine tackles (four solo)... Started at right defensive end vs. NYJ (12/4) and recorded two tackles (one solo)... Started at right defensive end vs. NE (12/11) and recorded four tackles (two solo), .5 sacks and one pass defensed... Started at right defensive end at NYG (12/18) and recorded five tackles (three solo), one sack and one pass defensed... Started at right defensive end vs. MIN (12/24) and recorded four tackles (three solo)... Started at right defensive end at PHI (1/1/12) and recorded two solo tackles.

2010 (COWBOYS)

Played in 16 games with nine starts... Totaled 16 tackles (10 solo), 1.5 sacks and one pass defensed... Played defensive end vs. JAX (10/31) and recorded two tackles and .5 sacks... Started at defensive end at GB (11/7) and tallied a season-high six tackles... Started at defensive end vs. DET (11/21) and notched one tackle and a sack.

2009 (COWBOYS)

Played in all 16 regular season games with six starts... Career-high 33 quarterback pressures... Opened the season at TB (9/13) with four tackles and two pressures before tacking on two more tackles in the Cowboys Stadium opener vs. NYG (9/20)... Notched his first sack of the season - second of his career - with a seven-yard takedown of Kyle Orton to go along with a pressure at DEN (10/4)... Had three tackles, one for a loss, and a then career-best four pressures in the overtime win at KC (10/11)... Made a season-high four tackles with one pressure and his first career deflection in

the win against SEA (11/1)... Earned his first career start as the club opened the game in its nickel package, finishing with two tackles and three pressures at PHI (11/8)... Tied his season-best with four tackles along with his first career forced fumble on a sack at GB (11/15)... Notched three tackles, two pressures and a breakup against WAS (11/22) before tacking on his third sack of the season with three tackles and two pressures against SD (12/13)... Tied his then season and career-best with four pressures with one pass breakup at the previously undefeated NO (12/19)... Upped his singlegame career-high with five quarterback pressures as the club shutout PHI (1/3/10) to claim the NFC East title... Had two tackles and two pressures as the club did not yield a rushing first down for the first time in team playoff history in the Wild Card Playoff win over PHI (1/9/10)... Finished with five tackles in the Divisional Playoff loss at MIN (1/17/10).

2008 (COWBOYS)

Played in 13 regular season games with 12 starts... Posted a then career-best 28 tackles along with nine quarterback hurries... Opened the season with three tackles and a quarterback hurry at CLE (9/7)... At NYG (11/2) registered a season-high five tackles along with two quarterback hurries... Posted his first career tackle for a loss at SF (11/23) along with three tackles... Had four tackles and a tackle for loss against BAL (12/20) in the final game at Texas Stadium.

2007 (COWBOYS)

Played in 15 regular season games and one postseason contest; inactive against DET (10/7)... In his first full NFL season, tied for fourth on the team with nine quarterback pressures (tied for second among defensive linemen)... Worked into the defensive line rotation as a backup to Chris Canty at right end... His 23 tackles were good for fifth on the team among defensive linemen... Recorded his first tackle of the year in the win at CHI (9/23). Also tied his season-high total for quarterback pressures against the Bears with two... In the win at GB (11/29), his quarterback pressure led to an interception by Ken Hamlin... Recorded a season-high four tackles – tied for fourth on the team – while tying his season-high with two quarterback pressures in the loss vs. PHI (12/16).

2006 (COWBOYS)

Earned a spot on the Cowboys practice squad after training camp and was elevated to the team's active roster after eight games on Nov. 7... Was inactive for his first seven games on the active roster, but made his NFL debut in the season-ending loss to DET (12/31)... Recorded his first career sack, dropping Jon Kitna for a six-yard loss, to go along with one other tackle in the loss to the Lions... Was inactive for the playoff loss at SEA (1/6/07).

 _	 	~~
		GHS

SINGLE-GAME	
Total Tackles:	6, at Green Bay (11/07/10)
Solo Tackles:	4, twice, last time at St. Louis (10/02/11)
Sacks:	1.5, at St. Louis (10/02/11)
Passes Defensed:	2, at New Orleans (09/09/12)
Forced Fumbles:	1, at Green Bay (11/15/09)
Fumble Recoveries:	1, at Miami (11/13/11)
SINGLE-SEASON	
Total Tackles:	41 (2011)
Solo Tackles:	21 (2011)
Sacks:	6 (2011)
Passes Defensed:	2 (2009)
Forced Fumbles:	1 (2009)
Fumble Recoveries:	1 (2011)

COLLEGE

A three-year starter at Hofstra, finished his career with 168 tackles, 14.5 sacks and one interception – which he returned for a touchdown... As a senior, had 11 tackles for a loss and two passes defensed... As a junior, had a career-high nine tackles at New Hampshire and had eight stops in two other games... Finished his junior year with a career-high 68 tackles... Played in all 12 games as a sophomore, recording 49 stops, three sacks and one fumble recovery.


PERSONAL

Named the Redskins 2011 Ed Block Courage Award recipient after playing at a high level despite a number of personal hardships that included the passing of his infant son and his motherin-law... Launched the "Skyler's Gift Foundation" in honor of his late son to support families that have lost premature children and to help fund re-



search to prevent premature loss... In 2013, volunteered at the annual All-Star Survivors Celebration, an event that offers an afternoon of pampering to area women battling breast cancer... Participated in Coca-Cola's Get the Ball Rolling Flag Football Experience... Supported the Muscular Dystrophy Association Gala... During the 2012 season, participated in the team's 80th Anniversary Thank You Tour throughout Virginia, Maryland and Washington, D.C... Coached students at the WRCF and Coca-Cola "Play 60 Flag Football Clinic" as part of the Live Positively: Get the Ball Rolling initiative... In 2011, participated in the Pros vs. GI Joes video game competition between Redskins players and troops stationed in Kandahar, Afghanistan... Attended Half Hollow Hills West H.S. in Dix, N.Y... Was a standout performer in both football and basketball... As a senior, recorded 235 rushing yards and four touchdowns to go along with 330 receiving yards and five touchdowns. Also had 97 tackles on defense... Full name is Stephen Alexander Bowen... He and his wife, Tiffany, have a girl, Trinity, and two sons, Stephen III and the late Skyler.

YEAR-BY-YEAR STATS									
DEFE		0	00	m 1	0.1	0 1	DD.	EE	ED
Year	Team	G	GS			Sack	PD	FF	FR
2006	Dal	1	0	1	1	1	0	0	0
2007	Dal	16	0	13	9	0	0	0	0
2008	Dal	14	0	17	6	0	0	0	0
2009	Dal	16	2	18	12	3	2	1	0
2010	Dal	16	9	22	16	1.5	1	0	0
2011	Was	16	16	41	21	6	1	0	1
2012	Was	16	16	25	13	1	3	0	0
2013	Was	10	10	19	11	0	1	0	0
2014	Was	3	0	3	3	0	0	0	0
Caree	r	108	53	159	92	12.5	8	1	1
	le stats acc	1	to ST.						
Year	Team	G	GS	Tack	Solo	Sack	PD	FF	FR
2007	Dal	1	0	0	0	0	0	0	0
	Dal	2	0	5	3	0	0	0	0
2009				2	0	0.5	0	0	0
2009 2012	Was	1	1	3	0	0.5	0	0	0



BASHAUD BREELAND

CORNERBACK 5-11 | 197 DOB: 1/30/92



MILESTONES

NFL debut: 9/7/14 (at HOU)... First NFL start: 9/7/14 (at HOU)... First INT: 10/19/14 (vs. TEN, Charlie Whitehurst)

TRANSACTIONS

Selected by the Washington Redskins in the fourth round (102nd overall) of the 2014 NFL Draft.

YEAR-BY-YEAR

2014 (REDSKINS)

Made his NFL debut at HOU (9/7), starting as a third cornerback and registering a solo tackle... Started as a third cornerback vs. JAX (9/14)... Recorded three solo tackles and the first forced fumble of his career at PHI (9/21)... Started and made three solo tackles vs. NYG (9/25)... Registered three tackles (one solo) in a start vs. SEA (10/6)... Started and made five solo tackles at ARI (10/12)... Started and recorded his first career interception and a then-career-high five solo tackles vs. TEN (10/19)... Started and had a career day in an overtime win at DAL (10/27), recording career highs in tackles (six, all solo), passes defensed (four) and matching a career high in forced fumbles (one). Had two red zone passes defensed against Dez Bryant and secured the win by knocking down a Tony Romo pass on the final play of overtime... Started and notched five tackles (four solo) and two passes defensed at MIN (11/2)... Started and made three tackles (two solo) vs. TB (11/16).

COLLEGE

Played at Clemson from 2010-13, compiling 159 tackles (8.5 for loss), three sacks, six interceptions, 20 pass breakups and two forced fumbles across in 37 career games with 24 starts... Earned second-team All-ACC honors from the media as a junior in 2013, playing 13 games (with 12 starts) and adding 74 tackles, four picks, two sacks, a team-high 13 pass breakups 13 games (12 starts). Tied for fifth in the ACC in interceptions... Appeared in 10 games with five starts as a sophomore in 2012, finishing the year with 32 tackles, a sack and three pass breakups... Had 53 tackles, two interceptions (returned for 93 yards) and four pass breakups during a redshirt freshman campaign that saw him start seven of the 14 games in which he appeared in 2011. Recorded first career interception at Maryland, a one-handed pick with Clemson down 35-17 that sparked the Tigers' rally to a 56-45 victory... Redshirted in 2009.

PERSONAL

Attended Allendale-Fairfax H.S. in Allendale, S.C., where he led his team to a 10-2 record as a senior. Rushed for 1,270 yards and 15 touchdowns that season and was an all-state selection by The State... Ranked as the No. 55 athlete in the nation and the No. 15 player in South Carolina by Rivals. com... Was also a starter on the basketball team and was one of the top track performers in South Carolina. Won a state title in the 400m hurdles as a sophomore and junior and helped his team to the state title in track as a junior... Majored in community recreation, sport, & camp management... Has a daughter, Jaelle Nicole Breeland... Born Jan. 30, 1992.

YEAR-BY-YEAR STATS

DEFENSE

Year	Team	G	GS	Tack	Solo	Sack	INT	PD
2014	Was	10	9	33	29	0	1	7
Caree	r	10	9	33	29	0	1	7

*Tackle stats according to STATS, LLC

ADDITIONAL

Fumbles Forced-Recovered: 2-0 in 2014



EVERETTE BROWN

LINEBACKER 6-1 | 263 DOB: 8/7/87



5th NFL Season Florida State Beddingfield H.S. (Wilson, N.C.)

MILESTONES

NFL debut: 9/13/09 (vs. PHI)... First NFL start: 11/19/09 (vs. MIA)... Redskins debut: 10/27/14 (at DAL)... First sack: 10/11/09 (vs. WAS, Jason Campbell)... First FF: 10/11/09 (vs. WAS, Jason Campbell)... First INT: 10/10/10 (vs. CHI, Todd Collins)

TRANSACTIONS

Originally selected by the Carolina Panthers in the second round (43rd overall) of the 2009 NFL Draft... Released by the Panthers on September 4, 2011... Signed by the San Diego Chargers on November 1, 2011... Released by the Chargers on March 13, 2012... Signed with the Detroit Lions on March 22, 2012... Released by the Lions on August 31, 2012... Signed by the Philadelphia Eagles on January 2, 2013... Released by the Eagles on August 30, 2013... Signed with the Dallas Cowboys on October 29, 2013... Released by the Cowboys on February 28, 2014... Signed with the Washington Redskins on July 28, 2014... Released on August 30, 2014... Signed with the Redskins on October 21, 2014.

PRO

Initially joined the Redskins during training camp in 2014 before being released during final cuts... Re-joined the Redskins during the 2014 season following an injury to Brian Orakpo... Enters the 2014 season having appeared in 38 career games with three starts... Joined the Redskins having previously compiled 59 tackles (42 solo) with seven sacks, four forced fumbles, three passes defensed and an interception.

YEAR-BY-YEAR

2014 (REDSKINS)

Spent the preseason with the Redskins before being released during final cuts... Signed with the Redskins in Week 8... Made Redskins debut and recorded two tackles (one solo) at DAL (10/27)... Played defense and special teams at MIN (11/2) and vs. TB (11/16).

2013 (EAGLES/COWBOYS)

Signed with the Eagles on Jan. 2 and spent the offseason with the team before being cut on Aug. 30... Later signed with the Cowboys on Oct. 29... Appeared in seven games with Dallas, contributing 10 tackles (five solo), a sack and a forced fumble... Earned his first sack as a Cowboy in his first game with the team, dropping Christian Ponder vs. MIN (11/3).

2011 (PANTHERS/CHARGERS)

Spent the offseason with the Panthers before being released on Aug. 31... Signed with the Chargers on Nov. 1... Appeared in three games from Weeks 10-12 vs. OAK, at CHI and vs. DEN.

2010 (PANTHERS)

Played in 13 games with two starts for Carolina before being placed on IR with a dislocated left wrist (12/14)... Tied for second on the team with 3.5 sacks and registered 34 tackles, one forced fumble and one interception... Started vs. TB (9/19) and at NO (10/3)... Grabbed a deflected Todd Collins

pass out of the air for his first career interception vs. CHI (10/10)... Sacked Josh Freeman for a six-yard loss at TB (11/14)... Forced Joe Flacco sackfumble vs. BAL (11/21)... Sacked Matt Ryan on consecutive fourth quarter plays vs. ATL (12/12).

2009 (PANTHERS)

Played in 15 games with one start... Inactive at DAL (9/28) with an injured ankle... Posted 25 tackles, 2.5 sacks, two forced fumbles and two passes defensed and ranked second on the team with 16 quarterback pressures... Earned first career sack vs. WAS (10/11), forcing a fumble on the play... Caused a Josh Johnson fumble at TB (10/18)... Made first career start vs. MIA (11/19)... Had a half-sack at NYJ (11/29) and a full sack vs. MIN (12/20).

COLLEGE

Played in 41 games with 25 starts at Florida State from 2005-08... Finished career ranked fifth in Seminoles history with 23 sacks and second with 46.5 tackles for losses. Totaled 100 tackles, five forced fumbles, one fumble recovery and five passes defensed... As a redshirt junior in 2008, named firstteam All-ACC and was the runner-up for both ACC Player of the Year and ACC Defensive Player of the Year... Was a second-team All-American and a finalist for the Ted Hendricks Award, given to the nation's best defensive player... Started 13 games and finished third in the nation with 13.5 sacks and fourth with 21.5 tackles for losses, the third-highest single-season totals in school annals. Produced 36 tackles, caused a team-high four fumbles, recovered one fumble and deflected two passes... As a sophomore in 2007, played in 13 games with nine starts, making eight starts at left defensive end and one at right defensive end... Led the team with 6.5 sacks and recorded 37 tackles, 11.5 tackles for losses, one forced fumble and three passes defensed... Was a Freshman All-American and All-ACC Freshman team selection by The Sporting News after playing in 13 games with three starts as a redshirt freshman in 2006. Tied for third on the team with three sacks... Played in two games before being redshirted in 2005.

PERSONAL

Attended Beddingfield H.S. in Wilson, N.C., where he developed into a four-star recruit and the top defensive lineman in the state according to Rivals.com... Recorded 120 tackles with 16 sacks as a senior abd also caught 40 passes for 770 yards and 10 touchdowns as a tight end... Earned a four-star Rivals ranking. Rated No. 78 overall player in the country and the No. 3 weakside defensive end in the nation... Rated the No. 5 player in North Carolina and the state's No. 1 defensive lineman by Rivals... After college, became a franchisee of Tropical Smoothie Cafe, launching Charlotte's first franchise... Founded the Everette Brown Bag Foundation, a registered non-profit organization designed to fight childhood obesity and promote health and fitness among children and families... Son of Odell and Jenai Brown... Born Aug. 7, 1987.

CA	AREER HIGHS
SINGLE-GAME	
Total Tackles:	4, vs. Baltimore (11/21/10)
Solo Tackles:	4, vs. Baltimore (11/21/10)
Sacks:	1.5, vs. Atlanta (12/12/10)
Interceptions:	1, vs. Chicago (10/10/10)
Forced Fumbles:	1, four times, last vs. MIN (11/03/13)
SINGLE-SEASON	
Total Tackles:	25 (2010)
Solo Tackles:	20 (2010)
Sacks:	3.5 (2010)
Passes Defensed:	2 (2009)
Forced Fumbles:	2 (2009)

Team	G	GS	Tack	Solo	Sack	INT	PD
	_						2
						-	1
SD			2	2	0	0	0
Dal	7	0	10	5	1	0	0
Was	3	0	2	1	0	0	0
r	41	3	61	1	0	0	0
	Car Car SD Dal Was	Car 15 Car 13 SD 3 Dal 7 Was 3	Car 15 1 Car 13 2 SD 3 0 Dal 7 0 Was 3 0	Car 15 1 22 Car 13 2 25 SD 3 0 2 Dal 7 0 10 Was 3 0 2	Car 15 1 22 15 Car 13 2 25 20 SD 3 0 2 2 Dal 7 0 10 5 Was 3 0 2 1	Car 15 1 22 15 2.5 Car 13 2 25 20 3.5 SD 3 0 2 2 0 Dal 7 0 10 5 1 Was 3 0 2 1 0	Car 15 1 22 15 2.5 0 Car 13 2 25 20 3.5 1 SD 3 0 2 2 0 0 Dal 7 0 10 5 1 0 Was 3 0 2 1 0 0



CHRIS CHESTER

GUARD 6-3 | 303 DOB: 1/12/83



9TH NFL SEASON OKLAHOMA TUSTIN H.S. (TUSTIN, CALIF.)

MILESTONES

NFL debut: 10/9/06 (at DEN)... **First NFL start:** 11/19/06 (vs. ATL)... **100th NFL game:** 11/22/12 (at DAL)

TRANSACTIONS

Originally selected by the Baltimore Ravens in the second round (56th overall) of the 2006 NFL Draft... Signed with the Washington Redskins as an unrestricted free agent on July 30, 2011.

PRO

Enters 2014 having played in 121 career games with 95 starts... Has started at both guard and tight end in his career... Was the only Redskin offensive lineman to start all 16 games at the same position in 2011, and followed that up by starting all 16 games at right guard again in 2012 and 2013... In 2012, was an integral part of a line that blocked for Washington's first team rushing title since 1933... In 2009, helped Baltimore offense tie a franchise record in points (391), set record for most touchdowns (47) and rushing touchdowns (22)... In 2006, Baltimore allowed a franchise-low 17 sacks.

YEAR-BY-YEAR

2014 (REDSKINS)

Started at right guard at HOU (9/7)... Started at right guard vs. JAX (9/14), helping the Redskins to 41 points and 449 net yards... Started at right guard and blocked for Kirk Cousins' 427-yard passing day at PHI (9/21)... Started at right guard vs. NYG (9/25), vs. SEA (10/6) and at ARI (10/12)... Started at right guard in a comeback win vs. TEN (10/19)... Started at right guard in an overtime win at DAL (10/27), helping Colt McCoy and the Redskins to 409 total yards... Started at right guard at MIN (11/2) and vs. TB (11/16).

2013 (REDSKINS)

Started all 16 games at right guard for the third consecutive season... Started and helped quarterback Robert Griffin III pass for 329 yards vs. PHI (9/9)... Started and helped the Redskins produce a 300-yard passer and 100-yard rusher at GB (9/15)... Started vs. DET (9/22) and helped Griffin III throw for 300 yards for a third consecutive week... Started at OAK (9/29) and helped the team to its first win of the season... Started at DAL (10/13), helping Washington post more than 200 yards both rushing and passing... Started vs. CHI (10/20), helping the Redskins post 499 yards and 45 points... Started at DEN (10/27)... Started vs. SD (11/3) as the Redskins posted 500 yards of offense... Started and helped the Redskins to 191 rushing yards at MIN (11/7)... Started in another 400-yard offensive performance at PHI (11/17)... Started vs. SF (11/25), vs. NYG (12/1) and vs. KC (12/8)... Started at ATL (12/15) and helped Kirk Cousins throw for 381 yards... Started vs. DAL (12/22) and at NYG (12/29).

2012 (REDSKINS)

Started all 16 regular season games at right guard for the Redskins for the second consecutive season... Started and helped allow Robert Griffin III to pass for 320 yards in a season-opening win at NO (9/9)... Started and helped the Redskins rush for 176 rushing yards at STL (9/16)... Started vs. CIN (9/23) and at TB (9/30)... Started and helped Alfred Morris to a second consecutive 100-yard rushing day vs. ATL (10/7)... Started and helped the

Redskins rush for 183 yards in a win vs. MIN (10/14)... Started at left guard at NYG (10/21), contributing to the team's 248 rushing yards and 480 yards of total offense... Started at PIT (10/28) and vs. CAR (11/4)... Started vs. PHI and helped Griffin III post a perfect passer rating (11/18)... Played in his 100th career regular season game in a Thanksgiving Day win at DAL (11/22), starting and helping Griffin III become the first quarterback in team history with consecutive four-touchdown passing games... Started and helped Morris run for a career-high 124 yards and a team total of 207 rushing yards in a win vs. NYG (12/3)... Started and helped Washington run for 172 yards in a win vs. BAL (12/9)... Started and blocked for Kirk Cousins' 329-yard debut as a starter in a win at CLE (12/16)... Started in a win at PHI (12/23)... Started and helped Morris break the single-season team rushing record with a 200-yard effort in a division-clinching win vs. DAL (12/30)... Started in the NFC Wild Card Round vs. Seattle.

2011 (REDSKINS)

Started all 16 games at right guard and was the only Redskins offensive lineman to start all 16 games at the same position... Started vs. NYG (9/11) in his first game as a Redskin and helped running back Tim Hightower rush a career-high 25 times in a season-opening win... Started vs. ARI (9/18) and helped pave the way for a running attack that totaled 35 carries for 172 yards (4.9 avg.)... Started at DAL (9/26) and helped protect quarterback Rex Grossman who passed for 250 yards... Started at STL (10/2) and blocked for a rushing attack that totaled a season-high 196 yards... Started vs. PHI (10/16) and helped protect quarterbacks Rex Grossman and John Beck to combine to pass for 260 yards... Started at CAR (10/23) for an offense that totaled 353 yards... Started at BUF (10/30)... Started vs. SF (11/6) and blocked for Beck, who completed 30 passes for 254 yards... Started at MIA (11/13)... Started vs. DAL (11/20) and protected quarterback Rex Grossman, who passed for 292 yards and two touchdowns for a quarterback rating of 95.5... Started in Washington's comeback win at SEA (11/27), helping Grossman pass for a season-high 314 yards and running back Roy Helu rush for 108 yards and a touchdown... Started vs. NYJ (12/4) and helped running back Roy Helu post his second consecutive 100-yard rushing game... Started vs. NE (12/11) for an offense that amassed a season-high 463 yards, including 170 on the ground... Started at NYG (12/18), helping the Redskins to their first sweep of the Giants since 1999... Started vs. MIN (12/24) and blocked for running back Evan Royster, who rushed for 132 yards... Started at PHI (1/1/12) and blocked for Royster's second consecutive 100-yard rushing game.

2010 (RAVENS)

Played in 14 games, starting all 14 at right guard... Helped pave way for running back Ray Rice who had 1,220 yards rushing on the year... Ravens totaled 1,831 yards on the ground and scored 11 touchdowns... Protected quarterback Joe Flacco who recorded a career-high in passing yards (3,622) and touchdowns (25)... Started at right guard in two playoff games at KC (1/9) and at PIT (1/15).

2009 (RAVENS)

Played in 16 games, with 13 starts. Helped the Ravens post 5,619 total yards, which was the second-highest total in franchise history... Was part of Ravens top three single-game yardage totals in team history (548 in game 13 vs. DET – 12/13, 501 in game 1 vs. KC – 9/13 and 479 in game 3 vs. CLE – 9/27)... Team rushed for 2,200 yards, including 1,339 yards by running back Ray Rice (third-highest total in franchise history)... In playoff game at NE

(1/10), saw extensive action from scrimmage in which the Ravens rushed for a postseason-franchise-record 234 yards and four touchdowns.

2008 (RAVENS)

Saw action in 16 games, while starting 11... Was switched back from TE after a season-ending knee injury to right guard Marshal Yanda in game 5... Ravens rushed for 2,376 yards and then-franchise-record 20 touchdowns... Was a part of an offensive line that allowed the second fewest sacks in franchise history (33)... Started in three playoff games, including at MIA (1/4), at TEN (1/10) and at PIT (1/18).

2007 (RAVENS)

Appeared in 16 games with five starts... Helped protect Ravens QBs, allowing them time to complete a franchise-record 341 passes (61.2%) for 3,308 yards and helped open holes, allowing the Ravens to rush for 1,797 yards and 11 TDs.

2006 (RAVENS)

Saw action in 11 games with four starts... Helped protect Ravens QBs, allowing a franchise-low 17 sacks, the second fewest in the NFL in 2006... Ravens rushed for 1,637 yards and 11 touchdowns... Started his first-career game at right guard and helped Jamal Lewis rush a career-high-tying three touchdowns vs. ATL.

COLLEGE

Found a home on the O-line as a senior after joining the Sooners' program as a 220-pound TE, adding over 60 pounds during college... Appeared in 22 career games, starting nine... Collected 25 knockdown blocks for a Sooners' offense that averaged 355.1 ypg in 2005... Played three positions on offense (TE, RG and C)... Used mostly on special teams as a junior... Redshirted as a freshman in 2001... Political science major.

PERSONAL

Two-time first-team Golden West All-League and All-Orange County selection by the Los Angeles Times at Tustin (Calif.) HS... Chester was rated the eighth-best TE in the nation by Rivals.com during his senior year... Gained 815 yards with 11 TDs receiving as a senior and rushed for 450 yards and five scores... Earned the League Defensive Player of the Year honors as a small forward on the basketball team as a junior...Was an accomplished basketball player and discus thrower... Was one of 32 players to attend The Wharton School of the University of Pennsylvania (Feb. 24-27 and March 25-27, 2009)... Chris and his wife, Kirbie, have three children, Sean, Sylas and Sloane... Full name: Christopher Sean Chester.

COMMUNITY

In 2013, participated in the Tyler's Kids Outreach (TKO) Football Camp at Redskins Park... Volunteered with the Washington Redskins Charitable Foundation in the annual Skin's Santa Shoppe event, which provides toys to children in need during the holiday season... That offseason, worked with the Northern Virginia Community Foundation to support philanthropic efforts in the area... Began working with ReSET, which focuses on improving STEM (Science, Technology, Engineering and Mathematics) development in high school curriculums... Donated \$5,000 to the athletic department at Broken Bow (Okla.) High School, his wife's alma mater. The year before, he donated funds for new equipment for the football team and funds for new jerseys for the basketball team at Tustin (Calif.) H.S., his alma mater... In 2011, worked with the Washington Redskins Charitable Foundation and the U.S. Marine Corps to provide 1,100 youth in need with a toy during the holiday season at the annual Skins Santa Shoppe... During the 2009 season, visited the Ronald McDonald House to pack and donate shoe boxes to send to needy children across the globe.

YEAR-BY-YEAR STATS							
GAMES/	STARTS						
Year	Team	GP	GS				
2006	Bal	11	4				
2007	Bal	16	5				
2008	Bal	16	11				
2009	Bal	16	13				
2010	Bal	14	14				
2011	Was	16	16				
2012	Was	16	16				
2013	Was	16	16				
2014	Was	10	10				
Career		131	105				
DO OFFICE	4.0037						
POSTSE		C.D.	00				
Year	Team	GP	GS				
2006	Bal	1	0				
2008	Bal	3	3				
2009	Bal	2	1				
2010	Bal	2	2				
2012	Was	1	1				
Totals		9	7				



RYAN CLARK

SAFETY 5-11 | 205 DOB: 10/12/79



13th NFL Season LSU Archbishop Shaw H.S. (Marrero, La.)

HONOR ROLL

Pro Bowl selection (2011 season) Steelers Walter Payton Man of the Year (2012) Steelers Ed Block Courage Award (2008) The Chief Award (Steelers Media Good Guy, 2008) USA Today All-Joe Team (2008)

MILESTONES

NFL debut: 9/5/02 (vs. SF)... First NFL start: 10/19/03 (vs. PHI)... 100th NFL game: 9/19/10 (at TEN)... 100th NFL start: 11/13/11 (at CIN)... First INT: 10/30/05 (at NYG, Eli Manning)... First FF: 12/18/05 (vs. DAL, Julius Jones)... First FR: 11/12/06 (vs. NO, Reggie Bush)... First multi-FR game: 11/12/06 (vs. NO, 2)... First sack: 12/28/03 (vs. CAR, Jake Delhomme)... First postseason FF: 1/18/09 (AFC Championship vs. BAL, Willis McGahee)... First postseason INT: 1/15/11 (AFC Divisional Round vs. BAL, Joe Flacco)

TRANSACTIONS

Originally entered the NFL with the New York Giants as a college free agent on April 22, 2002... Released by the Giants on October 21, 2002... Added to the Giants' practice squad on October 23, 2002... Released by the Giants on May 27, 2004... Signed with the Washington Redskins on July 31, 2004... Signed with the Pittsburgh Steelers as an unrestricted free agent on March 14, 2006... Re-signed with the Steelers on March 8, 2010... Signed with the Washington Redskins as an unrestricted free agent on April 2, 2014.

PRO

Veteran safety and vocal leader who signed on for his second stint with Washington during the 2014 offseason... Credited by coaches with at least 100 tackles in each of his last six seasons from 2008-13, including a careerhigh 122 in 2010... Enters 2014 having appeared in 161 career regular season games with 137 starts, amassing 807 tackles (562 solo) according to STATS, LLC, as well as 52 passes defensed, 15 interceptions, six fumbles recovered, five fumbles forced and 3.5 sacks... Part of two AFC title-winning teams in 2008 and 2010, including the 2008 squad that earned a 27-23 victory in Super Bowl XLIII... In Pittsburgh, wore No. 21 in practice in honor of the late Sean Taylor, his teammate in Washington from 2004-05.

YEAR-BY-YEAR

2014 (REDSKINS)

Named a permanent defensive captain following an injury to cornerback DeAngelo Hall in September... Started at HOU (9/7), contributing five tackles (four solo) and a pass defensed. Marked his first game as a member of the Redskins since an NFC Wild Card game against Seattle on Jan. 14, 2006, a span of 3,159 days... Started and registered a half-sack vs. JAX (9/14)... Started and made five tackles (two solo) at PHI (9/21)... Started vs. NYG (9/25), posting a team-high and career-high 14 tackles (seven solo)... Started and registered four tackles (two solo) vs. SEA (10/6)... Finished second on the team with seven tackles (five solo) in a start at ARI (10/12)... Started vs. TEN (10/19) and made two tackles (one solo)... Started and made five tackles (four solo) in an overtime win at DAL (10/27)... Started and added

seven solo tackles at MIN (11/2)... Started and notched four tackles (three solo) vs. TB (11/16).

2013 (STEELERS)

Started at free safety in all 16 games... Recorded at least 10 tackles in four games... Recorded a career-high 15 tackles vs. TEN (9/8)... Totaled a teamhigh 11 tackles at CIN (9/16)... Recorded his 14th career interception and 11th as a Steeler and tied for the lead in tackles (seven) for defensive backs at N.Y. Jets (10/13)... Started his 100th career game as a Steeler and led the defensive backs in tackles (11) at OAK (10/27)... Returned an interception 37 yards to the Buffalo 13-yard line in the fourth quarter vs. BUF (11/10)... Recovered a fumble on the Lions' fake field goal attempt in the fourth quarter vs. DET (11/17)... Tied for the team lead with 10 tackles at GB (12/22).

2012 (STEELERS)

Started all 15 games in which he appeared... Named Steelers' Walter Payton Man of the Year... Led or tied for the team lead in tackles seven times (Weeks 2, 6, 8-12 and 15)... Finished third on team with 106 tackles... Registered at least 100 tackles for a fifth straight season... Tied for second on the team in interceptions (two), forced fumbles (two) and fumble recoveries (one)... Part of a secondary that finished first in the NFL in pass defense... Inactive at DEN (9/9)... Started at free safety for the sixth-consecutive home opener vs. NYI (9/16) and tied for the team lead with eight tackles... Started at free safety at OAK (9/23) and picked off QB Carson Palmer on the Raiders' first offensive play and returned it a career-long 26 yards to the OAK 36-yard line... Forced a fumble by QB Michael Vick on the Steelers' one-yard line that was recovered in the endzone for a touchback vs. PHI (10/7)... Led team with nine tackles at TEN (10/11)... Led the team with six tackles vs. WAS (10/28) despite leaving game in the second quarter with a concussion... Was part of a secondary that held QB Eli Manning to 125 passing yards at NYG (11/4)... Led team with 10 tackles vs. KC (11/12)... Left the game late in the fourth quarter with a possible concussion and did not return... Registered his second forced fumble of the season vs. BAL (11/18) and was part of a secondary that held the Ravens to 153 net passing yards... Had a season-high 13 tackles and helped hold QB Brandon Weeden to 158 passing yards at CLE (11/25)... Intercepted QB Joe Flacco at BAL (12/2)... Had a team-high 11 tackles at DAL (12/16)... Recovered an A.J. Green fumble vs. CIN (12/23), his first fumble recovery since 9/26/10 at TB.

2011 (STEELERS)

Started all 16 regular-season games at free safety and earned to his first Pro Bowl selection... Posted 100 tackles, becoming the first safety to lead the Steelers in tackles dating back to the 1970s... Had one interception, four pass breakups and one forced fumble... Helped hold the Seahawks to 159 yards passing vs. SEA (9/18)... Part of a defense that held the Colts to 153 yards passing at IND (9/25)... Helped hold the Jaguars to 109 yards passing vs. JAX (10/16)... Recorded his first interception of the season at ARI (10/23)... Had a team-high eight tackles vs. NE (10/30)... Made his 100th career start at FS at CIN (11/13)... Played in his 125th career game at KC (11/27)... Helped hold the Browns to three points vs. CLE (12/8)... Recorded first sack of the season and first since 9/9/07 at CLE, sacking QB Seneca Wallace for a seven-yard loss at CLE (1/1)... Inactive with sickle-cell trait for AFC Wild Card Game at DEN (1/8).

2010 (STEELERS)

Started all 16 regular-season games and all three postseason games at free

safety... Finished third on the team with 122 tackles, a career high... Posted two interceptions, seven pass breakups and one fumble recovery... Finished postseason tied for team lead with 21 tackles. Added one interception (his first career postseason interception), one forced fumble and two pass breakups... Helped hold the Falcons to 58 yards rushing vs. ATL (9/12)... Played in his 100th career game at TEN (9/19) and helped the unit force six turnovers... Made his 50th career start for the Steelers at TB (9/26) and recovered a fumble... Finished with 13 tackles and one pass breakup vs. BAL (10/3)... Posted his first interception of the season vs. CLE (10/17) on the Browns' first drive of the game and returned it 11 yards... Recorded 12 tackles vs. NE (11/14)... Had 12 tackles and one pass breakup vs. CAR (12/23) and was part of a defense that held the Panthers to a season-low 72 yards passing... Posted second interception of the season and returned it 23 yards at CLE (1/2)... Had eight tackles in AFC Divisional Game vs. BAL (1/15), forcing his second career postseason fumble and recording his first career postseason interception... Had five tackles and one pass breakup in AFC Championship vs. NYJ (1/23)... Posted a team-high eight tackles in Super Bowl XLV vs. GB (2/6).

2009 (STEELERS)

Started at free safety in all 15 games in which he appeared... Finished second on the team with 110 tackles and tied for the team lead with three interceptions... Recorded seven solo tackles and an interception at DET (10/11)... Recorded three solo tackles and an interception vs. CLE (10/18)... Totaled 10 solo tackles and two pass breakups at KC (11/22)... Recorded 11 solo tackles at CLE (12/10)... Made his 75th career start at FS and recorded eight solo tackles, one pass breakup and an interception at MIA (1/3).

2008 (STEELERS)

Started 14 regular season games... Selected winner of "The Chief Award" for his cooperation with the media, an award voted annually by the Pittsburgh chapter of the Pro Football Writers of America... Received the team's Ed Block Courage award... Named to the USA Today All-Joe team... Finished second on the team with 113 tackles (55 solo) and contributed one interception and eight passes defensed... Started three postseason games and finished with 14 postseason tackles (11 solo)... Tied for the team lead with two passes defensed at CLE (9/14)... Finished second on the team with nine tackles (five solo) at PHI (9/21)... Made his 50th career start vs. BAL (9/29) and recorded eight tackles (three solo) and had one pass defensed... Played in his 75th career game at CIN (10/19) and finished with eight tackles (four solo)... Finished second on the team with nine tackles (seven solo, a team high) vs. NYG (10/26)... Inactive at WAS (11/3) with a shoulder injury... Returned from a shoulder injury to start vs. IND (11/9)... Finished with 12 tackles (six solo) vs. CIN (11/20), the most in his first three years with the Steelers... Recorded eight tackles (five solo), one QB pressure and two passes defensed at NE (11/30)... Registered seven tackles (two solo) at BAL (12/14), surpassing 100 tackles in a season for the first time in his career. Also recorded his first interception of the season in the first quarter... Led team with 12 tackles (seven solo) and had one pass defensed at TEN (12/21)... Inactive vs. CLE (12/28) with a shoulder injury... Finished with one solo tackle in AFC Divisional Game vs. SD (1/11)... Finished second on the team with eight solo tackles and forced his first postseason fumble in AFC Championship Game vs. BAL (1/18)... Finished with five tackles (two solo) in a Super Bowl XLIII victory vs. ARI (2/1).

2007 (STEELERS)

Played in six games, starting all five at free safety and one at strong safety... Missed three consecutive games in Weeks 8-10 with a spleen injury... Placed on the Reserve/ Injured List on Nov. 14... Finished season with 24 tackles, one sack, two passes defensed and a forced fumble... Made three solo tackles, including a sack for a loss of 12 yards at CLE (9/9). Also broke up one pass and registered the third forced fumble of his career... Racked up five solo tackles and one quarterback hit at ARI (9/30)... Made his fifth consecutive start vs. SEA (10/7), but his first at SS because of an injury to Troy Polamalu. Part of a unit that allowed only 144 total yards (38 rushing, 106

passing)... Returned to his starting role at FS at DEN (10/21) and helped limit Denver running backs to only 54 rushing yards.

2006 (STEELERS)

In his first season with the Steelers, played in 13 games, starting 12 and finishing with 75 tackles... Notched one interception and three fumble recoveries... Started his first game as a Steeler at free safety vs. MIA (9/7), registering six solo tackles... Started at FS and recorded eight tackles (six solo) vs. CIN (9/24). Hit Bengals WR Chris Henry over the middle, causing the ball to be intercepted by Ike Taylor... Recorded his first interception as a Steeler at SD (10/8) and tied a game high with eight tackles (seven solo)... Helped hold the Raiders to 17 yards passing at OAK (10/29)... Recorded five tackles (four solo) and recovered two fumbles, the first fumble recoveries of his career vs. NO (11/12)... Recorded six tackles (five solo) and one pass defensed at CLE (11/19). Also recovered a fumble, his third recovery in the last two games... Recorded four solo tackles before leaving the game with a groin injury that forced him to miss the next game vs. TB (12/3)... Saw action but didn't start at CAR (12/17) and recorded one tackle before re-aggravating his groin injury... Missed the final two games with a hamstring injury.

2005 (REDSKINS)

Finished the season with 72 tackles (48 solo), three interceptions, two forced fumbles and a half sack, starting all 13 games he played in... Missed first two games of the season due to injury... Recorded eight tackles (four solo) at DEN (10/9)... Inactive with an injury at KC (10/16)... Recorded career highs with 14 tackles and 11 solo tackles at NYG (10/30). Also tallied his first career interception by picking off Eli Manning... Recorded five tackles (three solo) vs. PHI (11/6) and made a game-saving play intercepting Eagles quarterback Donovan McNabb on fourth down on the Redskins' 7-yard line with 1:32 remaining in the fourth quarter... Registered six tackles (four solo), a halfsack for 4.5 yards vs. SD (11/27)... Recorded six tackles (three solo) and one forced fumble vs. DAL (12/18)... Recorded five tackles (three solo), one interception for four yards and one forced fumble in a playoff-berth-clinching win at PHI (1/1)... Started both postseason games, finishing fifth on the team with 12 tackles (11 solo)... Notched seven tackles (six solo) in NFC Wild Card Round at TB (1/7)... Recorded five tackles (all solo) in NFC Divisional Round at Seattle (1/14).

2004 (REDSKINS)

Stepped in for the secondary when Matt Bowen and Andre Lott went down due to injuries... Played in 15 games and made 11 starts... Led all Washington defensive backs with 91 tackles (65 solo), finishing fourth on the team... Added 10 special teams tackles... Set a then-career high with 12 tackles (10 solo) vs. BAL (10/10)... Recorded nine tackles (six solo) at CHI (10/17)... Recorded nine tackles (six solo) vs. GB (10/31)... Recorded 11 tackles (eight solo) at DET (11/7)... Matched a then-career high with 12 tackles and 10 solo vs. CIN (11/14).

2003 (GIANTS)

Had a breakout season with the Giants, playing all 16 games while starting four... Recorded 23 tackles (17 solo) one sack, two passes defensed and five special teams stops... Started at various positions in Weeks 7, 11, 12 and 16... Notched four tackles with one solo and a pass defensed vs. PHI (10/19)... Recorded six tackles (three solo) and a pass defensed vs. ATL (11/9)... Recorded three solo tackles and his first career sack for a loss of seven yards vs. CAR (12/28).

2002 (GIANTS)

Played in the first six games of the season on special teams... Signed to the Giants' practice squad on Oct. 23 for the remainder of the season... Recorded his only tackle of the season at STL (9/15).

COLLEGE

Started 36 consecutive games at free safety for LSU from 1998-2001... Ranked third on the Tigers with 88 tackles (63 solo) and recorded three interceptions as a senior in 2001... As a junior in 2000, was named second team All-SEC by both the Sporting News and SEC coaches after finishing third on the squad with 99 tackles (57 solo) in 12 starts. Tied for team lead with two regular season interceptions... Started all 11 games as a sophomore in 1999. Led the Tigers in tackles (110), interceptions (three), pass breakups (10) and forced fumbles (three)... Named LSU's Special Teams Player of the Year as a redshirt freshman in 1998.

PERSONAL

Attended Archbishop Shaw H.S. in Marrero, La., where he was a Class 5A All-State selection and District 10-5A defensive MVP... Recorded 86 tackles and six interceptions his senior year... As a punt returner, averaged 16 yards per return, including one for a touchdown... Recorded 16 interceptions in his prep career, including four his senior year... In 2012, started Ryan Clark's Cure League to raise money for sickle cell disease research, clinical care, and increased awareness about the disease (www.cureleague.org)... Married to wife, Yonka, and has three children, Jordan, Jaden and Loghan, and has a dog, Harley... Son of Michael and Sheilia Clark... Full name: Ryan Terry Clark... Born October 12, 1979 in New Orleans.

CAREER HIGHS

SINGLE-GAME	
Total Tackles:	14, vs. NY Giants (09/25/14)
Solo Tackles:	11, at NY Giants (10/30/05)
Interceptions:	1, 15 times, last vs. Buffalo (11/10/13)
Passes Defensed:	2, five times, last at NY Jets (10/13/13)
Forced Fumbles:	1, five times, last vs. Baltimore (11/18/12)
Fumble Recoveries:	2, vs. New Orleans (11/12/06)

SINGLE-SEASON

CII (CLL CLIICOI)	
Total Tackles:	104 (2013)
Solo Tackles:	74 (2012)
Interceptions:	3 (2005 and 2009)
Passes Defensed:	8 (2009)
Forced Fumbles:	2 (2005 and 2012)
Fumble Recoveries:	3 (2006)

YEAR-BY-YEAR STATS

DEFE	NSE							
Year	Team	G	GS	Tack	Solo	Sack	INT	PD
2002	NYG	6	0	1	0	0	0	0
2003	NYG	16	4	17	17	1	0	2
2004	Was	15	11	75	61	0	0	1
2005	Was	13	13	57	42	0.5	3	5
2006	Pit	13	12	69	45	0	1	4
2007	Pit	6	6	20	16	1	0	3
2008	Pit	14	14	83	50	0	1	6
2009	Pit	15	15	89	68	0	3	8
2010	Pit	16	15	90	57	0	2	7
2011	Pit	16	16	100	71	1	1	5
2012	Pit	15	15	102	74	0	2	7
2013	Pit	16	16	104	61	0	2	4
2014	Was	10	9	56	36	0.5	0	1
Caree	r	171	146	863	598	4	15	53

^{*}Tackle stats according to STATS, LLC

ADDITIONAL

Fumbles Forced-Recovered: 2-0 in 2005, 0-3 in 2006, 1-0 in 2007, 0-1 in 2010, 2-1 in 2012, 0-1 in 2013

POSTSEASON

Year	Team	G	GS	Tack	Solo	Sack	INT	PD
2005	Was	2	2	12	11	0	0	1
2008	Pit	3	2	15	12	0	0	0
2010	Pit	3	3	16	12	0	1	2
Career	r	8	7	43	35	0.0	1	3

ADDITIONAL POSTSEASON

Fumbles Forced-Recovered: 1-0 in 2008, 1-0 in 2010



BARRY COFIELD, JR.

Nose Tackle 6-4 | 303 DOB: 3/19/84



9TH NFL SEASON Northwestern

CLEVELAND HEIGHTS H.S. (CLEVELAND HEIGHTS, OHIO)

HONOR ROLL

Defensive Captain (2012-13)

MILESTONES

NFL debut: 9/10/06 (vs. IND)... Redskins debut: 9/11/11 (vs. NYG)... 100th NFL game: 10/7/12 (vs. ATL)... 100th NFL start: 10/14/12 (vs. MIN)... First sack: 10/15/06 (at ATL, Michael Vick)... First multi-sack game: 10/15/06 (at ATL, 1.5)... First FF: 11/30/08 (at WAS, Jason Campbell)... First FR: 11/21/10 (at PHI, Michael Vick)... First postseason FF: 1/6/13 (vs. SEA, Marshawn Lynch)

TRANSACTIONS

Originally selected by the New York Giants in the fourth round (124th overall) of the 2006 NFL Draft... Signed with the Redskins as a free agent on July 30, 2011.

PRO

Was one of the key signings of Washington's 2011 free agent class and started at nose tackle in all 54 regular season games and one postseason game played by the team from 2011-13 since his signing... Voted by his teammates as a defensive captain at midseason in 2012 and was elected again in 2013... Enters 2014 having played in 127 career games with 126 starts... Credited by STATS, LLC with 304 career tackles (203 solo), 18.5 sacks, 26 passes defensed, three forced fumbles and three fumbles recovered through the end of the 2013 season... Had 14 passes defensed from 2011-12, second-most by any NFC defensive lineman.

YEAR-BY-YEAR

2014 (REDSKINS)

Started at nose tackle at HOU (9/7) and made one solo tackle before exiting the game with an injury... Placed on Reserve/Injured (Designated for Return) on Sept. 9... Was activated from IR on Nov. 11... Made his return in a reserve role vs. TB (11/16), notching two tackles (one solo) and a sack.

2013 (REDSKINS)

Named as a defensive captain prior to the season... Started all 16 games at nose tackle for the third consecutive season... Started vs. PHI (9/9) and had three tackles (two solo), including one for loss... Started at GB (9/15) and had a solo tackle... Started and posted three tackles vs. DET (9/22)... Started at OAK (9/29) and posted a career-high two sacks and recovered a fourth-quarter fumble... Started at DAL (10/13)... Started and amassed three solo tackles, including a game-clinching sack on the final play vs. CHI (10/20)... Started at DEN (10/27)... Started vs. SD (11/3), pressuring Philip Rivers twice... Started at MIN (11/7) and at PHI (11/17)... Started vs. SF (11/25), posting three tackles (two solo)... Started and recorded five tackles (three solo) vs. NYG (12/1)... Started and contributed three assisted tackles vs. KC (12/8)... Started and made three tackles (one solo) at ATL (12/15)... Started and had one assisted tackle vs. DAL (12/22)... Started and recorded five tackles (three solo) and a pass defensed at NYG (12/29).

2012 (REDSKINS)

Started all 16 regular season games at nose tackle for the second consecutive year... Voted by his teammates as a defensive captain at midseason... Credited by coaches with 54 tackles (27 solo) and 35 quarterback pressures in addition to 2.5 sacks, five passes defensed and one forced fumble... Started and had a quarterback pressure in a season-opening win at NO (9/9)... Started at STL (9/16), vs. CIN (9/23) and at TB (9/30)... Started vs. ATL (10/7), registering five tackles, a pass defensed and his first sack of the season in his 100th career game... Made his 100th career start vs. MIN (10/14) and made four tackles... Started and had five tackles, 0.5 sacks, and a pass defensed at NYG (10/21)... Started and had four tackles (two solo) at PIT (10/28)... Started and had two tackles vs. CAR (11/4)... Was named a team captain prior to the team's Week 11 win vs. PHI (11/18), in which he started and had three tackles and his first forced fumble as a Redskin... Had two tackles (one solo) and three quarterback pressures in a Thanksgiving Day win at DAL (11/22)... Started in a win vs. NYG (12/3) on Monday Night Football and had three tackles (one solo)... Started and had four tackles and a pass defensed in a win vs. BAL (12/9)... In his return to his hometown, started and had two tackles and a sack in a win at CLE (12/16)... Started at PHI (12/23), registering one tackle and a career-high three passes defensed on top of being a disruptive force up the middle... Started and had a tackle in a division-clinching win vs. DAL (12/30)... Had one tackle and forced a goal line fumble of Marshawn Lynch in the NFC Wild Card Round vs. SEA (1/6).

2011 (REDSKINS)

Transitioned to nose tackle, starting in all 16 games... Posted 25 tackles (10 solo), three sacks, a fumble recovery and a career-high eight passes defensed... Helped linebacker London Fletcher lead the NFL in tackles with 166... Started vs. NYG (9/11) in his first game as a Redskin and recorded six tackles (two solo), including one for a loss... Started vs. ARI (9/18) and finished with two tackles (one solo) and one pass defensed... Started at DAL (9/26) and recorded one tackle and one pass defensed... Started at STL (10/2) and recorded two tackles (two solo), two passes defensed and one fumble recovery... Started vs. PHI (10/17) and recorded two tackles (two solo), one sack and one pass defensed... Started at CAR (10/23) and recorded six tackles (three solo) and one sack... Started at BUF (10/30) and recorded eight tackles (two solo)... Started vs. SF (11/6) and recorded three tackles (one solo)... Started at MIA (11/13) and recorded eight tackles (five solo) and one pass defensed... Started vs. DAL (11/20) and recorded five tackles (five solo)... Started at SEA (11/27) and recorded five tackles (none solo)... Started vs. NYJ (12/4) and recorded two tackles (one solo) and two passes defensed... Started vs. NE (12/11) and recorded seven tackles (three solo), .5 sacks, one pass defensed... Started at NYG (12/18) and recorded two tackles (two solo)... Started at MIN (12/24) and recorded two tackles and .5 sacks... Started at PHI (1/1/12) and recorded two tackles (one solo).

2010 (GIANTS)

Played in 16 games with 16 starts... Totaled 54 tackles (40 solo), a career high... Set a career high with four sacks and a then-career-high four passes defensed... Recorded his first career fumble recovery... Started at left defensive tackle vs. CHI (10/03). Totaled four tackles (three solo) and 1.5 sacks... Started at left defensive tackle at DAL (10/25). Totaled two tackles (two solo). Added one sack, a forced fumble and a pass defensed... Started at left defensive tackle at PHI (11/21). Totaled two tackles (two solo) and had a fumble recovery... Started at left defensive tackle vs. WAS (12/05). Totaled

seven tackles (all solo) with one pass defensed... Started at left defensive tackle at MIN (12/13). Totaled three tackles (two solo) and recorded one sack.

2009 (GIANTS)

Played in all 16 regular season games with 16 starts... Recorded 35 tackles (23 solo)... Recorded season-high five tackles (three solo) vs. ATL (11/22)... Recorded only sack of the season at WAS (12/21), sacking quarterback Jason Campbell for a nine-yard loss.

2008 (GIANTS)

Played in 15 regular season games with 15 starts and one postseason game with one start... Posted four tackles, one quarterback hurry and one quarterback hit in the NFC Divisional Playoff Game vs. PHI (1/11)... Was inactive for one contest, his only career missed game. Missed game due to a knee injury... Recorded his first multi-sack season, finishing the season with three... Forced his first career fumble.

2007 (GIANTS)

Played in 16 regular season games with 15 starts and four postseason games with four starts... Started in Super Bowl at NE (2/3). Recorded one tackle (one solo)... Started in four postseason games, totaling three tackles (two solo) in the four contests... Played in only career game where he did not start vs. NYJ (10/7). Recorded two tackles (two solo) with one tackle for a loss... Recorded only sack of the season at PHI (12/9).

2006 (GIANTS)

Played in all 16 regular season games as a rookie with 16 starts... Became the first Giants rookie since 1981 to start all 16 games... Recorded his first sack at Atlanta (10/15) and finished the game with one and a half sacks and half of a tackle for a loss... Played in first career postseason game at PHI (1/7). Recorded five tackles (all solo) with half of a tackle for a loss.

COLLEGE

Played collegiately at Northwestern... Saw action in 49 games with 36 starts, starting 36 of his last 37 games... Earned All-Big Ten Second-Team honors in 2005 as a senior... Finished with 197 tackles (88 solo), six and a half sacks for minus 22 yards and 15.5 stops for losses of 38 yards... Registered 18 quarterback pressures with eight pass deflections and a 16-yard interception return... Recovered three fumbles and forced four others... Posted five and a half of his six and a half sacks and 11.5 of his 15.5 stops behind the line of scrimmage in his last two years... Played in every game as a true freshman in 2002 and registered 36 tackles (14 solo) with two stops for losses while causing and recovering a fumble in 12 contests... Earned a starting job at left defensive end as a sophomore and had 46 tackles (19 solo) in 13 contests. He added one sack, two stops for losses, six quarterback pressures, a forced fumble and a fumble recovery... Adapted to playing right defensive tackle in 2004, when he started 11 games, collected 52 tackles with three and a half sacks and five stops behind the line of scrimmage. He added five pressures and batted away three passes.

PERSONAL

Attended Cleveland Heights (Ohio) H.S., where he was a Super Prep All-Midwest Region and 2nd-team All-State defensive end in 2001... Earned 1st-team All-Lake Erie League and All-District honors. Registered 84 tackles, 19 stops behind the line of scrimmage, 12 sacks and six pass deflections his senior season... All-League and honorable mention All-District basketball player (11 ppg, 8 rpg, 5 apg)... Lettered in baseball and track, boasting an 11.75 clocking in the 100-meter dash... Was a Communication Studies/ Sociology major... Volunteered at the 2013 All-Star Survivors Celebration at Redskins Park... Donated tickets in 2012 to Washington, D.C. metropolitan area elementary schools... Participated in NFL Network's Keep Gym in School campaign to increase physical activity and to teach children skills for a healthy life... Recently started the Barry and Kendra Cofield Youth Foundation, which uses athletics as a way to help kids become productive citizens and leaders in their communities... Is the son of Cathy Cofield... Born Barry Joseph Cofield Jr. on March 19, 1984... Married to wife, Kendra, with two sons, Barry III and Bradley.

YEAR-BY-YEAR STATS									
DEFE	NSE								
Year	Team	G	GS	Tack	Solo	Sack	PD	FF	FR
2006	NYG	16	16	44	32	1.5	3	0	0
2007	NYG	16	15	34	29	1	1	0	0
2008	NYG	15	15	44	32	3	1	1	0
2009	NYG	16	16	35	23	1	2	0	0
2010	NYG	16	16	54	40	4	4	1	1
2011	Was	16	16	25	15	3	8	0	1
2012	Was	16	16	36	15	2.5	6	1	0
2013	Was	16	16	32	17	2.5	1	0	1
2014	Was	2	1	3	2	1	0	0	0
Caree	r	129	127	307	205	19.5	26	3	3
	e stats acco	ording	to STA	ATS, LI	LC				
Year	Team	G	GS	Tack	Solo	Sack	PD	FF	FR
2006	NYG	1	1	5	5	0	0	0	0
2007	NYG	4	4	3	2	0	0	0	0
2008	NYG	1	1	5	2	0	0	0	0
2012	Was	1	1	1	1	0	0	1	0
Caree	r	7	7	14	10	0	0	1	0

CAREER HIGHS

SINGLE-GAME					
Total Tackles:	7, twice, last time vs. Washington (12/05/10)				
Solo Tackles:	7, vs. Washington (12/05/10)				
Sacks:	2, at Oakland (09/29/13)				
Passes Defensed:	3, at Philadelphia (12/23/12)				
Forced Fumbles:	1, twice, last time at Dallas (10/25/10)				
Fumble Recoveries:	1, three times, last at Oakland (09/29/13)				
SINGLE-SEASON					
Total Tackles:	54 (2010)				
Solo Tackles:	40 (2010)				
Sacks:	4 (2010)				
Passes Defensed:	8 (2011)				

1 (2008, 2010, 2012)

1 (2010, 2011, 2013)

SINGLE CAME

Forced Fumbles:

Fumble Recoveries:



TOM COMPTON

TACKLE
6-5 | 308
DOB: 5/10/89



2nd NFL Season South Dakota Rosemount H.S. (Rosemount, Minn.)

MILESTONES

NFL debut: 9/9/13 (vs. PHI)... First NFL start: 10/27/14 (at DAL)

TRANSACTIONS

Selected by the Washington Redskins in the sixth round (193rd overall) of the 2012 NFL Draft... Waived by the Redskins on August 31, 2012... Signed to the Redskins' practice squad on September 2, 2012... Promoted to the Redskins' active roster on December 5, 2012.

PRO

Young tackle who contributed primarily on special teams in 2013... Spent the majority of the 2012 season on the Redskins' practice squad... Enters 2014 having appeared in 15 career games.

YEAR-BY-YEAR

2014 (REDSKINS)

Played on offense and special teams at HOU (9/7) and vs. JAX (9/14)... Contributed on special teams and as a tackle and eligible tight end at PHI (9/21), vs. NYG (9/25) and vs. SEA (10/6)... Played on offense and special teams at ARI (10/12)... Played 24 snaps at right tackle in addition to contributing on special teams vs. TEN (10/19)... Made first career NFL start at right tackle, helping Colt McCoy and the Redskins to 409 total yards in an overtime win vs. DAL (10/27)... Started at right tackle at MIN (11/2) and vs. TB (11/16).

2013 (REDSKINS)

Played in 15 games... Made his NFL debut on special teams vs. PHI (9/9)... Played on special teams at GB (9/15), vs. DET (9/22), at OAK (9/29), at DAL (10/13), vs. CHI (10/20) and at DEN (10/27)... Played four plays on offense as an extra blocker vs. SD (11/3), including all three of fullback Darrel Young's touchdown runs... Contributed on offense and special teams at MIN (11/7)... Active but did not play at PHI (11/17)... Played on special teams vs. SF (11/25)... Contributed on offense and special teams vs. NYG (12/1)... Saw action on special teams vs. KC (12/8)... Played on offense and special teams at ATL (12/15)... Played on special teams vs. DAL (12/22) and at NYG (12/29).

2012 (REDSKINS)

Signed to the active roster from the practice squad in Week 13... Inactive vs. BAL (12/9) and at CLE (12/16)... Active but did not play at PHI (12/23)... Inactive vs. DAL (12/30)... Inactive in NFC Wild Card Round vs. SEA (1/6).

COLLEGE

After redshirting in 2007, started all 43 games played by South Dakota during his time with the Coyotes from 2008-11... As a senior in 2011, started all 11 games, including helping the Coyotes to a 30-17 upset of top-ranked defending champion Eastern Washington... In 2010, was named an All-Great West Conference first-team selection... Started all 11 games at left tackle... Received USD's Most Valuable Lineman Award, helping the Coyotes average 150.9 rushing yards, 207.1 passing yards and 23.4 points per game... As a sophomore in 2009, was named All-Great West Conference

honorable mention, starting all 10 games at right tackle for the Coyotes... Was an integral part of a USD offense that averaged 460 yards per game (fourth in the nation), 202 rushing yards per game (11th in the nation) and 258 passing yards per game (16th in the nation)... Was part of an offensive line that allowed just 10 sacks (10th in the nation)... In 2008, started all 11 games at right tackle on offensive line that helped the Coyotes rank in the top 10 nationally in scoring offense, total offense and rushing offense.

PERSONAI

Attended Rosemount (Minn.) H.S., where he was a two-year starter on the offensive line... Led his high school team to section championship and a state semifinal berth... Helped pave way for a 1,000-yard rusher... Son of John and Karen Compton... Born on May 10, 1989... Majored in Political Science at USD.

YEAR-BY-YEAR STATS								
GAMES/	STARTS							
Year	Team	GP	GS					
2013	Was	15	0					
2014	Was	10	3					
Career		25	3					



WILL COMPTON

Linebacker 6-1 | 230 DOB: 9/19/89



1st NFL season Nebraska North County H.S. (Bonne Terre, Mo.)

MILESTONES

NFL debut: 12/29/13 (at NYG)... First NFL start: 10/12/12 (at ARI)

TRANSACTIONS

Originally entered the NFL with the Washington Redskins as a college free agent on May 2, 2013... Waived on August 31, 2013... Signed to the Redskins' practice squad on September 1, 2013... Signed to the Redskins' active roster on December 24, 2013.

YEAR-BY-YEAR

2014 (REDSKINS)

Played on special teams at HOU (9/7)... Recorded a solo tackle vs. JAX (9/14)... Made a key special teams tackle at PHI (9/21)... Contributed two tackles (one solo) vs. NYG (9/25)... Made two solo tackles vs. SEA (10/6)... Made first career start at ARI (10/12), recording two tackles (both solo)... Started vs. TEN (10/19) and registered six tackles (four solo)... Contributed on defense and special teams in an overtime win at DAL (10/27), adding an assisted tackle... Played on defense and special teams at MIN (11/2)... Contributed an assisted tackle vs. TB (11/16).

2013 (REDSKINS)

Spent the first 16 weeks of the season on the team's practice squad... Signed to the team's active roster in Week 17... Made NFL debut on special teams at NYG (12/29).

COLLEGE

Appeared in 50 games with 37 starts as a linebacker at Nebraska... Finished career with 247 tackles, ranking 12th at Nebraska all-time in that category... Two-time All-Big Ten selection... Finished career with four fumble recoveries, one interception returned for a touchdown, 5.0 sacks and 14.5 tackles for a loss... In 2012, named to the All-Big Ten team after recording a teamhigh three fumble recoveries and 110 tackles as a senior... Returned an interception 24 yards for a touchdown and had 3.0 sacks... In 2011, recorded 82 tackles and seven tackles for a loss, earning an All-Big Ten selection... In 2010, had 15 tackles and one sack in nine games... As a redshirt freshman in 2009, won the starting linebacker job and earned freshman All-Big 12 honors... Helped Nebraska lead the nation in scoring defense with 40 tackles and half a sack... Redshirted in 2008.

PERSONAL


Attended North County H.S. in Bonne Terre, Mo... Was a four-star recruit and ranked the No. 3 player in the state of Missouri by Rivals.com... Ranked the No. 13 middle linebacker in the nation by Scout.com... As a senior, registered 107 tackles, 4.0 sacks, two interceptions, one forced fumble and one recovered fumble... On offense, had 500 rushing yards, 1,000 all-purpose yard and 14 touchdowns... Received first-team all-state honors from Missouri Sportswriters and Broadcasters Association... As a junior, recorded 71 tackles and an interception, earning all-district and all-conference honors... Finishing with 455 rushing yards and 855 receiving yards, earning first-team all-state honors as a receiver... Was a business administration major... Born Sept. 19, 1989.

YEAR-BY-YEAR STATS

DEFENSE

Year	Team	G	GS	Tack	Solo	Sack	INT	PD
2013	Was	1	0	0	0	0	0	0
2014	Was	10	2	15	10	0	0	0
Career	r	11	2	15	10	0	0	0

*Tackle stats according to STATS, LLC



KIRK COUSINS

QUARTERBACK 6-3 | 202 DOB: 8/19/88



3rd NFL Season Michigan State Holland Christian H.S. (Holland, Mich.)

MILESTONES

NFL debut: 10/7/12 (vs. ATL)... First start: 12/16/12 (at CLE)... First win as starter: 12/16/12: (at CLE, 38-21)... First fourth-quarter comeback win: 12/9/12 (vs. BAL, 31-28 in OT)... First completion: 10/7/12 (vs. ATL, 4 yards to Joshua Morgan)... First passing TD: 10/7/12 (vs. ATL, 77 yards to Santana Moss)... First multi-passing TD game: 12/16/12 (at CLE, 2)... First 300-yard passing game: 12/16/12 (at CLE, 329 yards)... First 400-yard passing game: 9/21/14 (at PHI, 427 yards).

TRANSACTIONS

Selected by the Washington Redskins in the fourth round (102nd overall) of the 2012 NFL Draft.

PRO

Enters 2014 having appeared in eight regular season games and one post-season game with four regular season starts... Completed 33-of-48 passes (68.8 percent) for 466 yards with four touchdowns, three interceptions and a passer rating of 101.6 in his rookie season in 2012... With Robert Griffin III, was part of quarterback duo in 2012 that made the Redskins the first team since the 1970 AFL-NFL merger to have two different rookie quarterbacks lead fourth-quarter comeback wins in the same season and the first team in history with two rookie quarterbacks with 300-yard passing games in a single season.

YEAR-BY-YEAR

2014 (REDSKINS)

Active but did not play at HOU (9/7)... Entered in relief vs. JAX (9/14) and completed 22-of-33 passes of 250 yards with two touchdowns and a 109.4 passer rating en route to a 41-10 win. Completed his first 12 passes, the longest consecutive completion streak of his career, exceeding his 10 consecutive completions vs. DAL in 2013... Started at PHI (9/21) and completed 30-of-48 passes for 427 yards with three touchdowns and a passer rating of 103.4. Recorded career highs in completions (30), passing yards (427) and passing touchdowns (three). Was the first 400-yard passing day of his career and the first by a Redskins quarterback since Donovan McNabb vs. Houston on Sept. 19, 2010 (426). Earned FedEx Air Player of the Week honors for his performance... Completed 19-of-33 passes for 257 yards with one touchdown and four interceptions in a start vs. NYG (9/25)... Started vs. SEA (10/6) and completed 21-of-36 passes for 283 yards with two touchdowns and no interceptions with a passer rating of 102.0... Started and completed 24-of-38 passes for 354 yards with two touchdowns at ARI (10/12)... Started vs. TEN (10/19) and completed 10-of-16 passes for 139 yards in one half of action... Active but did not play at DAL (10/27)... Inactive at MIN (11/2) and vs. TB (11/16).

2013 (REDSKINS)

Appeared in five games, starting the final three of the season... Active but did not play vs. PHI (9/9), at GB (9/15), vs. DET (9/22), at OAK (9/29), at DAL (10/13) and vs. CHI (10/20)... Completed 5-of-9 passes for 48 yards with two interceptions in reserve at DEN (10/27)... Active but did not play vs. SD (11/3), at MIN (11/7), at PHI (11/17), vs. SF (11/25) and vs. NYG (12/1)... Completed 7-of-16 passes for 59 yards in reserve vs. KC (12/8)...

Started at ATL (12/15), completing 29-of-45 passes for 381 yards and three touchdowns, all career highs. Became the first Redskins quarterback in the Super Bowl era to throw for 300 yards in each of his first two career starts, according to the Elias Sports Bureau. Threw for 248 yards in the first half, the most in a first half by a Redskins quarterback since Mark Rypien threw for 259 yards in the first two quarters vs. Atlanta on Nov. 10, 1991... Started and completed 21-of-36 passes for 197 yards with one touchdown and one interception vs. DAL (12/22). Also posted two rushing attempts for 10 yards... Started and completed 19-of-49 passes for 169 yards at NYG (12/29).

2012 (REDSKINS)

Played in three regular season games with one start and saw his first postseason action... Was active but did not play as the second quarterback in a season-opening win at NO (9/9), at STL (9/16), vs. CIN (9/23) and at TB (9/30)... Saw his first action vs. ATL (10/7), entering in relief of the injured Robert Griffin III in the third quarter and completing 5-of-9 passes for 111 yards with a touchdown and two interceptions. His first career pass attempt was a four-yard completion to wide receiver Joshua Morgan. In the fourth quarter, he threw the first touchdown pass of his career, finding Santana Moss for a 77-yard touchdown. With the pass, the Redskins became the first team since the 1941 Chicago Cardinals to have two rookie quarterbacks each throw a touchdown pass of 75+ yards in the same season... Active but did not play vs. MIN (10/14), at NYG (10/21), at PIT (10/28), vs. CAR (11/4), vs. PHI (11/18), at DAL (11/22) and vs. NYG (12/3)... Led the first fourth-quarter comeback of his career, replacing Griffin III in the final two minutes of a win vs. BAL (12/9). Led an eight-point fourth-quarter comeback, making the Redskins the first team since the 1970 AFL-NFL merger to have two different rookie quarterbacks lead fourth-quarter comeback wins in the same season. Hit Pierre Garçon for an 11-yard touchdown and then converted the game-tying two-point conversion on a quarterback draw, marking the first time in team history that the Redskins had scored a two-point conversion to send a game to overtime. The comeback was named the NFL GMC Never Say Never Moment of the Week... Made his first career start in a win at CLE (12/16), completing 26-of-37 passes for 329 yards with two touchdowns, all career highs. He and Griffin III became the first duo to each have started a game for the Redskins as rookies in the same season since Heath Shuler and Gus Frerotte in 1994. With Cousins' victory in Week 15 and Griffin III's win in Week 1, the Redskins became the first team in a non-strike season to have two different rookie quarterbacks win their first career starts in the same season since rookies John Elway and Gary Kubiak won their starting debuts with the Denver Broncos in 1983.

CAREER HIGHS

SINGLE-GAME **Pass Attempts:** 49, at New York Giants (12/29/13) 30, at Philadelphia (09/21/14) **Pass Completions:** 427, at Philadelphia (09/21/14) **Yards Passing:** 81t, at Philadelphia (09/21/14) Long (Passing): **Passing Touchdowns:** 3, twice, last at Philadelphia (09/21/14) Passer Rating: 158.3 (2 att.), vs. Baltimore (12/09/12) Carries: 3, twice, last at Philadelphia (09/21/14) Rushing Yards: 22, at Cleveland (12/16/12) Long (Rushing): 17, at Cleveland (12/16/12)


The game was Cousins' first 300-yard passing performance, as the Redskins became the first team in NFL history to have two different rookie quarter-backs post 300-yard passing games in the same season. Won Pepsi NFL Rookie of the Week and GMC Never Say Never Moment of the Week for his efforts... Active but did not play at PHI (12/23) and vs. DAL (12/30)... Completed three-of-10 passes for 31 yards in relief of an injured Griffin III in the NFC Wild Card Round vs. SEA (1/6).

COLLEGE

Appeared in 45 games, starting 39 of his last 40 contests, completing 723of-1,128 passes (64.10%) for 9,131 yards, 66 touchdowns and 30 interceptions... Gained 9,004 yards on 1,239 plays, an average of 7.33 yards per snap and 200.08 yards per game... Holds the school career-record with 66 touchdown passes, topping the previous mark of 61 by Jeff Smoker (2000-03) ... Exited Michigan State ranking tenth on the Big Ten Conference all-time touchdown passes list (66)... His 25 touchdown passes in 2011 broke the old school season record of 22 by Drew Stanton in 2005... Threw for at least two touchdowns in 19 starts... Set school record for career pass completions (723)... His 34 completions vs. Notre Dame in 2011 were one shy of Smoker's school single-game record (35 vs. Ohio State in 2003)... One of seven players in school history to complete at least 60 percent of his passes for MSU, as his pass completion percentage of 64.1 is second in school history and tied for seventh in Big Ten Conference history... Established a Michigan State career-record with a 146.08 pass efficiency rating, topping the old mark of 142.3 by Gene Glick (1946-49)... Holds the school record with 9,004 yards in total offense for his career... Was only the second player in Spartan history to be named team captain as a sophomore and the first since 1949... Holds the school career record with 26 games throwing for at least 200 yards... One of only sixteen players in the history of the university to earn Academic All-Big Ten Conference honors all four seasons.

PERSONAL

In the 2013 offseason, published his first book, "Game Changer: Faith, Football, & Finding Your Way," in which he uses a letter written to his 15-year-old self to serve as guidance for young athletes... During the 2013 season, volunteered at the Tyler's Kids Outreach Football Camp at Redskins Park. Also participated in Ryan Kerrigan's first Blitz for the Better Foundation fundraising event, acting as a celebrity waiter at a special dinner event.... Attended Holland (Mich.) Christian H.S., where he lettered in football, baseball and basketball... Earned All-Ottawa-Kent Conference honors as a quarterback for the football team, as a pitcher for the baseball squad and as a shooting guard



for basketball... Was a three-star prospect by Rivals.com, which rated him Michigan's 27th-best overall prospect...Closed out his career by completing 198-of-366 passes (.541) for 3,204 yards, 40 touchdowns and 18 interceptions in sixteen games, as he had at least three touchdown passes in nine of those contests... In 2006, Cousins was an All-State and Academic All-State honorable mention choice by the Michigan High School Football Coaches Association, as he went on to set 35 school game-, season- and career-records en route to garnering Area Player of the Year accolades... That season, he completed 130-of-231 throws (.563) for 2,088 yards, 28 touchdowns and 10 interceptions as a senior, leading the Maroons to a program-best 7-3 record while qualifying for the playoffs for the first time in school history... Graduated from Michigan State in December 2011 with a 3.68 grade point average, majoring in Kinesiology... Participated in the Spartan Buddies program, volunteering in the pediatric ward at Sparrow Hospital in Lansing and in the Athletes in Action sports ministry... In the spring of 2013, served as the color analyst on the Big Ten Network broadcast of Michigan State's Green-White Spring Game... Son of MaryAnn and Don Cousins... Father is a minister... Brother, Kyle, lettered four times as a pitcher at Calvin College (Grand Rapids, Mich.)... Married his wife, Julie, in the 2014 offseason... Born Aug. 19, 1988.

YEAR-BY-YEAR STATS													
PASSI	NG												
Year	Team	G	GS	Att	Comp	Pct	Yds	Yd/A	TD	Int	Lg	Rate	
2012	Was	3	1	48	33	68.8	466	9.7	4	3	77t	101.6	
2013	Was	5	3	155	81	52.3	854	5.5	4	7	32	58.4	
2014	Was	6	5	204	126	61.8	1710	8.4	10	9	81t	86.4	
Caree	r	14	9	407	240	59	3030	7.4	18	19	81t	77.5	

RUSH	IING					
Year	Team	Att	Yds	Avg	Lg	TD
2012	Was	3	22	7.3	17	0
2013	Was	4	14	3.5	6	0
2014	Was	7	20	2.9	12	0
Caree	r	14	56	4	17	0

ADDITIONAL

Record as Starter: 2-7 (0.222) career; 2-7 (0.222) with Redskins


Fumbles-Lost: 1-0 in 2012, 3-2 in 2013, 2-2 in 2014 Fourth Quarter Comeback Wins: 1 (12/9/12 vs. BAL)

Overtime Wins: 1 (12/9/12 vs. BAL)

300-Yard Passing Games: 4 (1 in 2012, 1 in 2013, 2 in 2014)

POSTSEASON

2012 (WAS): 1 G, 3-of-10 (30.0%), 31 yds, 40.0 rating; 1 rush for 0 yards



AKEEM DAYIS

SAFETY 6-1 | 200 DOB: 12/25/89



ROOKIE MEMPHIS LAUREL (MISS.) H.S.

MILESTONES

NFL debut: 9/14/14 (vs. JAX)

TRANSACTIONS

Signed with the Washington Redskins as a free agent on April 9, 2014... Waived by the Redskins on August 31, 2014... Signed to the Redskins' practice squad on September 1, 2014... Signed to the Redskins' active roster on September 9, 2014... Waived on October 7, 2014... Signed to the Redskins' practice squad on October 8, 2014... Signed to the Redskins' active roster on October 26, 2014.

YEAR-BY-YEAR

2014 (REDSKINS)

Made the Redskins' initial 53-man roster but was waived a day later and added to the team's practice squad... Promoted to the team's active roster in Week 2... Made NFL debut vs. JAX (9/14)... Contributed on special teams at PHI (9/21)... Recorded an assisted tackle vs. NYG (9/25)... Played on special teams vs. SEA (10/6)... Re-signed to the Redskins' active roster in advance of a Week 8 game at DAL (10/27), helping the team on special teams in an overtime win... Played on special teams at MIN (11/2) and vs. TB (11/16).

COLLEGE

Played at Memphis from 2008-12, after spending his freshman season in 2007 at Jones County Junior College in Ellisville, Miss... At Memphis, he played in 34 career games with 27 starts and twice being named a team captain. Recorded 162 career tackles (13 for loss), three interceptions, 2.5 sacks, five forced fumbles and seven fumble recoveries... As a senior in 2012, started all 12 games as a senior, finishing with 68 total tackles including 37 solo stops and 31 assists and helping Memphis lead Conference USA in total defense (331.6 yards per game)... Started all 12 games as a junior in 2011 and ranked second on the team with 78 total tackles, including 57 solo stops... Saw action in eight games and made one start as a sophomore in 2010... Started the first two games at free safety before suffering a season-ending ACL injury against Middle Tennessee in 2009... Played in eight games, starting five at safety, as a freshman at Jones County Junior College in 2008.

PERSONAL

Attended Laurel (Miss.) H.S., where he started at cornerback as a sophomore and started at quarterback as a junior and senior... Led Laurel to the Mississippi state 4A championship in 2007. Threw for over 2,600 yards and rushed for 926 yards that year, tossing 32 touchdown passes and scoring 12 rushing touchdowns... Son of Robert Davis and the late Karen Davis... Graduated Cum Laude in December 2011 with a Bachelor's degree in Business Administration... Married to his wife, Sierra, and has a daughter, Carsyn... Born on Dec. 25, 1989.

YEAR-BY-YEAR STATS

DEFENSE

Year	Team	G	GS	Tack	Solo	Sack	INT	PD
2014	Was	7	0	1	0	0	0	0
Caree	r	7	0	1	0	0	0	0

*Tackle stats according to STATS, LLC



GREG DUCRE

CORNERBACK 5-10 | 183 DOB: 1/22/92



Rookie Washington Crenshaw H.S. (Los Angeles, Calif.)

MILESTONES

NFL debut: 10/12/14 (at ARI)

TRANSACTIONS

Originally entered the NFL with the San Diego Chargers as a college free agent on May 10, 2014... Waived by the Chargers on August 30, 2014... Signed to the Chargers' practice squad on August 31, 2014... Signed to the Washington Redskins' active roster from the Chargers' practice squad on October 8, 2014.

YEAR-BY-YEAR

2014 (CHARGERS/REDSKINS)

Spent the first five weeks of the season on the Chargers' practice squad... Signed to the Redskins' active roster from San Diego's practice squad on Oct. 8 and made his NFL debut with Washington at ARI (10/12)... Played on special teams vs. TEN (10/19)... Inactive at DAL (10/27), at MIN (11/2) and vs. TB (11/16).

COLLEGE

Played collegiately at Washington from 2013-13, appearing in 51 career games and totaling 106 tackles (5.5 for loss), 19 passes defensed, four interceptions, one sack and two forced fumbles... Started all 13 games a senior, making 44 tackles (33 solo) with seven passes defensed and two interceptions... Also ran track, finishing second in Pac-12 in 60-meter dash in 2013 with time of 6.81 seconds... Was MVP of 2014 College All-Star Bowl in Greenville, S.C. after returning interception 31 yards for touchdown to lead National team to 12-6 victory.

PERSONAL

Attended Crenshaw H.S. in Los Angeles, where he helped lead his team to Coliseum League and CIF Los Angeles City Section titles... Finished senior season with 60 tackles and four interceptions while also playing wide receiver on offense. Helped team advance to 2009 CIF Open Bowl, California's state championship game... Also lettered in track... Was rated the No. 64 cornerback in the nation by Rivals.com... Born Jan. 22, 1992.

YEAR-BY-YEAR STATS

DEFENSE

Year	Team	G	GS	Tack	Solo	Sack	INT	PD
2014	Was	2	0	0	0	0	0	0
Caree	r	2	0	0	0	0	0	0

*Tackle stats according to STATS, LLC



KAI FORBATH

KICKER 5-11 | 197 DOB: 9/2/87



3rd NFL Season UCLA Notre Dame H.S. (Sherman Oaks, Calif.)

MILESTONES

NFL debut: 10/14/12 (vs. MIN)... **First made FG:** 10/14/12 (vs. MIN, 50 yards)... **First made PAT:** 10/14/12 (vs. MIN)

TRANSACTIONS

Originally signed with the Dallas Cowboys as a college free agent on August 2, 2011... Placed on the Reserve/Non-Football Injury list on August 30, 2011... Released by the Cowboys on April 16, 2012... Acquired by the Tampa Bay Buccaneers on waivers on April 17, 2012... Released by the Buccaneers on August 31, 2012... Signed by the Washington Redskins on October 9, 2012.

PRO

NFL record holder for most consecutive field goals made to start a career (17)... Enters 2014 having kicked in 24 regular season games and one post-season game... Converted 35-of-40 field goal attempts across the 2012-13 seasons, as his 87.5 percent field goal percentage entering 2014 is the best in team history among players with at least 40 attempts... Joined the Redskins in Week 6 of the 2012 season... Spent the entire 2011 season on Dallas' reserve non-football injury list.

YEAR-BY-YEAR

2014 (REDSKINS)

Kicked off twice with one touchback at HOU (9/7)... Pushed his streak of consecutive field goals to 16 with two field goals vs. JAX (9/14)... Converted his first two of three field goal attempts at PHI (9/21) to push his consecutive field goals streak to 18, the longest of his career and the second-longest in team history... Went 2-for-2 on PATs vs. NYG (9/25)... Converted 2-of-2 PATs and a 27-yard field goal attempt vs. SEA (10/6)... Was successful on field goal attempts of 28 and 43 yards at ARI (10/12)... Made a career-high four field goals including a game-winning 22-yarder with no time remaining vs. TEN (10/19). The game-winner with no time remaining in regulation was the Redskins' first since Nick Novak (47-yard vs. Dallas) on 11/5/06... Was two-for-two on field goals including a game-winning 40-yarder in an overtime win at DAL (10/27)... Converted two field goal attempts at MIN (11/2)... Made a PAT vs. TB (11/16).

2013 (REDSKINS)

Vs. PHI (9/9), was 3-for-3 on PATs but pushed a 40-yard field goal attempt wide right... Inactive with a groin injury at GB (9/15), vs. DET (9/22) and at OAK (9/29)... Returned at DAL (10/13) and matched his career-high with three made field goals (3-for-4)... Hit a 38-yard field goal and had a career-high six PATs vs. CHI (10/20)... Was 3-for-3 on PATs at DEN (10/27)... Had two kicks blocked but had a key 47-yard fourth quarter field goal and was 3-for-3 on PATs vs. SD (11/3)... Converted two field goal attempts and three PATs at MIN (11/7)... Handled kickoffs at PHI (11/17)... Hit field goals of 36 and 35 yards, including one with time expiring in the first half, vs. SF (11/25)... Hit a 33-yard field goal vs. NYG (12/1)... Matched a career long with a 50-yard field goal in icy conditions vs. KC (12/8)... Converted field goal opportunities of 33 and 37 yards at ATL (12/15)... Matched a career high with three made field goals vs. DAL (12/22)... Hit field goals of 31 and 49 yards at NYG (12/29).

2012 (REDSKINS)

Joined the Redskins in Week 6 and had a record-setting year, hitting 17of-18 field goals and 33-of-34 PATs in 11 games with Washington... Set the NFL record for consecutive field goals made to begin a career (17)... Made his NFL debut vs. MIN (10/14), converting 5-of-5 PATs and hitting a 50yard field goal on his first NFL attempt. Became the first rookie kicker in team history since Scott Blanton (1996) to have his first made field goal as a professional come from a distance of 50 or more yards... Went 3-for-3 on FGs at NYG (10/21), a career high in both field goals made and attempted, converting from 20, 43 and 45 yards... At PIT (10/28), hit a 48-yarder in the third quarter and a 45-yarder in the fourth quarter to improve to 6-for-6 on FGs for his career but also had a PAT blocked... Was 2-of-2 on field goal attempts vs. CAR (11/4) to push him to 8-for-8 for his career. Has converted a kick from 45 yards or longer in each of his first four NFL games... Hit a 25-yard field goal on his only attempt and was 4-of-4 on PATs in a win vs. PHI (11/18). The field goal was his ninth consecutive made field goal to open his career, making him the first Redskin since at least 1960 to open a career with nine consecutive made field goals. Former kicker Graham Gano previously held the mark since 1960 by making the first eight field goals of his career across the 2009-10 seasons... Was 5-for-5 on PATs and hit his only field goal attempt - a 48-yarder in the final four minutes - in a Thanksgiving Day win at DAL (11/22). Improved to 10-for-10 to open his career with the made field goal... Hit his only field goal attempt and two PATs in a onepoint win vs. NYG on Monday Night Football (12/3)... Was 3-for-3 on field goal attempts including a 34-yard game-winner in overtime vs. BAL (12/9), pushing him to 14-for-14 in his career... Was 5-for-5 on PATs in a win at CLE (12/16) and hit his only field goal attempt (a 44-yarder) to improve to 15-for-15 in his career... Hit 3-of-3 PATs and made his only two field goal attempts in a win at PHI (12/23). In the process, he set an NFL record for most consecutive field goals made to start a career (17), surpassing New Orleans' Garrett Hartley's former record of 16... In a division-clinching win vs. DAL (12/30), had his NFL record streak of 17 made field goals to open his career snapped when a 37-yard attempt bounced off the right upright... Converted two extra point attempts in the NFC Wild Card round vs. SEA (1/6).

2011 (COWBOYS)

Spent the season on the Reserve/Non-Football Injury list and never appeared in a game with Dallas.

COLLEGE

Was a four year starter at UCLA... His 84.2 career percentage is second in school history among players with at least 20 career field goals... Tied for first on UCLA career list with 85 field goals... Finished second in career scoring at UCLA... Holds the NCAA record for most career games with two or more field goals (31) and is tied for the record of most career games of at least three field goals (13)... Won the Lou Groza Award (Top Kicker) in 2009 and was a semifinalist for the award in 2010... In 2009, was a consensus All-American and earned first team All-American honors (AFCA, Walter Camp Football Foundation, *The Sporting News*, Football Writers Association of America, Phil Steele and Rivals.com) and second team All Pac-10 (AP)... Named by coaches to first team All-Pac 10 in 2009 and second-team All-Pac 10 in 2008 and 2010... As a sophomore, was named third-team All-American (AP) and fourth-team All-American (Phil Steele)... Made second

team Freshman All-America ($Sporting\ News$) and earned honorable mention Pac-10 as a freshman.

PERSONAL

Attended Notre Dame H.S. in Sherman Oaks, Calif... Helped his team win three CIF championships and post an overall record of 35-1... Had a long field goal of 57 yards... Was a *USA Today* first-team All-American and was rated as the No. 1 kicker nationally by ESPN.com... In 2013, participated in the annual Mickey Steele Celebrity Golf Tournament... Helped with the Recess at Guilford Elementary School event... Volunteered at the All-Star Survivors Celebration... Born Kai August Forbath on Sept. 2, 1987, in Santa Monica, Calif.... Son of Thomas and Susy Forbath.

		YEA	AR-B	Y-YE	AR S	STAT	S	
KICK	ING							
Year	Team	G	FG	Pct.	Lg	PAT	Pct.	Pts.
2012	Was	11	17/18	94.4	50	33/34	97.1	84
2013	Was	13	18/22	81.8	50	26/26	100	80
2014	Was	10	15/18	83.3	49	21/22	95.5	66
Caree	r	34	50/58	86.2	50	80/82	97.6	230
KICK	OFFS							
Year	Team	KO	TB	Pct	Yds	Avg		
2012	Was	61	15	24.6	3902	64.0		
2013	Was	55	14	25.5	3404	61.9		
2014	Was	28	12	42.9	1688	60.3		
Caree	r	144	41	28.5	8994	62.5		
(12/9/	-Winnin 12 vs. BA r-Best St	L, 10/1	9/14 vs.		0/27/14	vs. DAI	L)	
	SEASON (WAS): 1		-2 on PA	ιΤs				



PIERRE GARÇON

WIDE RECEIVER 6-0 | 216 DOB: 8/8/86



7th NFL Season Mount Union John I. Leonard H.S. (Greenacres, Fla.)

HONOR ROLL

USA Today All-Joe Team (2013)

MILESTONES

NFL debut: 9/14/08 (at MIN)... Redskins debut: 9/9/12 (at NO)... First reception: 11/9/08 (at PIT, 2 yards from Peyton Manning)... First receiving TD: 9/21/09 (at MIA, 48 yards from Peyton Manning)... First multi-TD game: 12/9/10 (at TEN, 2)... First 100-yard receiving game: 11/22/09 (at BAL, 108 yards)... First 150-yard receiving game: 12/4/11 (at NE, 150 yards)... First Super Bowl TD: 2/7/10 (SB XLIV, vs. NO, 19 yards from Peyton Manning)... First 150-yard receiving postseason game: 1/24/10 (vs. NYJ, 151 yards)... First FR TD: 09/30/12 (at TB)

TRANSACTIONS

Selected by the Indianapolis Colts in the sixth round (No. 205 overall) of the 2008 NFL Draft... Signed with the Washington Redskins as an unrestricted free agent on March 13, 2012.

PRA

Tenacious blocker and explosive receiving threat who was one of Washington's premier signings in its 2012 free agency class... In 2013, caught 113 passes to break Art Monk's team record for receptions in a season... Became one of the offense's key components in 2012, leading Washington with 633 receiving yards in only 10 games and going 9-1 in games in which he played... Enters 2014 having played in 84 regular season games with 69 starts... Amassed 345 career receptions for 4,498 yards and 25 touchdowns through the conclusion of the 2013 season... Has appeared in five postseason games, starting all five... Has 30 career postseason receptions for 413 yards with three touchdowns.

YEAR-BY-YEAR

2014 (REDSKINS)

Started at HOU (9/7) and posted 77 receiving yards while leading the team in receptions (10). Tied Alvin Garrett (9/5/83 vs. Dallas) and Joe Washington (9/6/81) for the most by a member of the Redskins in a season opener in records dating back to 1960... Started and caught one pass for 12 yards vs. JAX (9/14), concluding a franchise-record streak of 17 consecutive games with 5+ receptions... Started at PHI (9/21) and caught 11 passes for 138 yards and a touchdown to record the 14th 100-yard game of his career and his eighth with the Redskins. Matched career-high with 11 receptions. Combined with DeSean Jackson to become the first two Redskins receivers to accumulate 100 receiving yards in the same game for the first time since Laveranues Coles (180) and Rod Gardner (118) accomplished the feat at Atlanta on Sept. 13, 2003... Caught two passes for 28 yards vs. NYG (9/25)... Started and caught two passes for 23 yards vs. SEA (10/6)... Gained 31 yards on four receptions with a touchdown in a start at ARI (10/12)... Started vs. TEN (10/19) and recorded five receptions for 87 yards including a 70yard touchdown from Colt McCoy. The 70-yard reception was his longest since an 88-yard touchdown reception in Week 1 of the 2012 season (at NO)... Caught four passes for 47 yards (11.8 avg.) in an overtime win at DAL (10/27)... Caught three passes for 15 yards in a start at MIN (11/2)... Started vs. TB (11/16), catching one pass for six yards.

2013 (REDSKINS)

Started at wide receiver vs. PHI (9/9) and caught a team-high seven passes for 64 yards (9.1 avg.)... Started and posted his ninth career 100-yard receiving game at GB (9/15), catching eight passes for 143 yards (17.9) and a touchdown... Started vs. DET (9/22) and caught a team-high eight passes for 73 yards (9.1 avg.) and also added a 10-yard rush in the first quarter... Started and posted a team-high six receptions for 59 yards (9.8 avg.) and a touchdown at OAK (9/29)... Started at DAL (10/13) and had game highs in receptions (six) and receiving yards (69)... Started and caught five passes for 58 yards (11.6 avg.) vs. CHI (10/20)... Started and registered seven receptions for 46 yards (6.6 avg.) at DEN (10/27)... Started vs. SD (11/3), recording a career-high 172 yards on seven receptions... Started at MIN (11/7) and recorded seven receptions for 119 yards and a touchdown. Surpassed 100 receiving yards in consecutive games for the first time since Weeks 4-5 of the 2011 season as a member of the Indianapolis Colts... Started and caught six passes for 68 yards at PHI (11/17)... Started and caught a game-high eight passes for 48 yards (6.0 avg.) vs. SF (11/25)... Started and tied his career high with nine receptions vs. NYG (12/1), gaining 61 yards and setting a new career high for receiving yards in a season... Started and gained 37 yards on five receptions (7.4 avg.) vs. KC (12/8)... Started vs. ATL (12/15), catching seven passes for 129 yards including a 53-yard touchdown from Kirk Cousins... Started and caught a career-high 11 receptions, recording 144 receiving yards and a receiving touchdown vs. DAL (12/22). Broke Pro Football Hall of Famer Art Monk's team record for receptions in a single season (106 in 1984) and joined Monk as the only players in team history to record triple-digit catches in a season... Started and caught six passes for 56 yards (9.3 avg.) at NYG (12/29), becoming the third player in NFL history to record at least five receptions in every game of a season since the adoption of the 16-game schedule in 1978 (Jimmy Smith in 2001, Antonio Brown in 2013).

2012 (REDSKINS)

Fought through injury the entire season, starting all 10 regular season games in which he played and leading the Redskins with 633 receiving yards... Finished the year with 44 receptions (14.4 avg.) and four receiving touchdowns... Made his Redskins debut at NO (9/9), and caught four passes for 109 yards (the seventh 100-yard game of his career) and a touchdown before leaving the game in the first half with an foot injury. Caught the first pass attempt (for no gain) and first touchdown (88 yards) in the career of Robert Griffin III. His 88-yard reception was the longest pass play by the Redskins since Ed Rubbert's 88-yard touchdown pass to Anthony Allen in a strike game vs. the St. Louis Cardinals on Oct. 4, 1987, a span of 397 regular season games... Inactive (foot) at STL (9/16) and vs. CIN (9/23)... Returned to action at TB (9/30), starting at wide receiver, catching one pass for 20 yards, and recovering a Robert Griffin III fumble in the end zone for a touchdown... Started and caught three passes for 24 yards (8.0 avg.) vs. ATL (10/7)... Inactive (foot) vs. MIN (10/14), at NYG (10/21), at PIT (10/28) and vs. CAR (11/4)... Returned to action as a starter in a win vs. PHI (11/18), catching three passes for five yards (1.7 avg.)... Started in a Thanksgiving Day win at DAL (11/22), catching four passes for 86 yards (21.5 avg.) and scoring on a 59-yard catch and run in the second quarter. He was originally credited with five catches before a scoring change credited him with one run for seven yards... Started in a win vs. NYG on Monday Night Football (12/3), finishing with a season-high eight receptions for 106 receiving yards

with one touchdown. Marked the first time he had receiving touchdowns in consecutive games for the first time since Weeks 4-5 of the 2011 season as a member of the Colts... Started in a win vs. BAL (12/9) and had five receptions for 87 yards (17.4 avg.) including an 11-yard touchdown from Kirk Cousins in the final minute to help force overtime. The touchdown reception was the 20th of his career... Started and had a team-high six receptions for 65 yards (10.8 avg.) in a win at CLE (12/16)... Started and posted team highs in receptions (seven) and receiving yards (87) in a win at PHI (12/23)... Started and had team highs in receptions (three) and receiving yards (46) for a 15.3 average in a division-clinching win vs. DAL (12/30)... Started and led the Redskins in receptions (four) and receiving yards (50) in the NFC Wild Card Round vs. SEA (1/6).

2011 (COLTS)

Played in 16 games, starting all 16... Caught a career-high 70 passes for a career-best 947 yards and tied a career high in touchdowns with six... Had three games of 100+ receiving yards (at TB, vs. KC and at NE). In each of those games, he also had two touchdown receptions... Caught a career-long 87-yard touchdown pass at TB.

2010 (COLTS)

Started 14 games at wide receiver... Was inactive at DEN (9/26) and at JAX (10/3)... Set career-highs with 60 receptions for 784 years and six TDs receiving... Caught four passes for 103 yards and one TD (57t) at WAS (10/17). Was third career 100+ yard game and the touchdown reception was a season-long... Was 7-78 vs. HOU (11/1)... Was 5-62 at NE (11/21) and 5-72 vs. SD (11/28)... Was 8-56, 1 TD and 1-11 rushing vs. DAL (12/5)... Reception total was career-high... Was 6-93, 2 TDs at TEN (12/9) for first career multiple-TD game... Was 5-44 vs. JAX (12/19) and 3-35, 1 TD at OAK (12/26)...Was 7-78, 1 TD vs. TEN (1/2)... Started at wide receiver in Wild Card Playoffs vs. NYJ (1/8) and was 5-112, 1 TD (57t).

2009 (COLTS)

Opened 13 of 14 games at wide receiver... Started games 2-14... Was inactive vs. NYJ 12/27 and was active but did not play at BUF (1/3)... Was 47-765, 4 TDs receiving and 2-10 rushing... Was 3-24 in reserve role vs. JAX (9/13)... Was 1-48, 1 TD at MIA (9/21)...48t reception with 3:18 left was game-winner in first career start... Was 3-64, 1 TD (53t) and 1-17 rushing at ARI 9/27... Was 3-50, 1 TD vs. NE (11/15)... Was 6-108 at BAL (11/22)... 66-yard reception was career-long... Was first career 100+-yard game... Was 5-63, 1 TD at HOU (11/29) and 6-136 vs. TEN (12/6)...136 receiving yards marked career-high and second career 100+-yard game. POSTSEASON: Started three games at wide receiver... Was 21-251, 2 TDs... Was 5-34 vs. BAL (1/16) in Divisional Playoffs... Also had one FF after chasing down defender on int. return... Was 11-151, 1 TD vs. NYJ (1/24) in AFC Championship Game... Recorded fourth 10-plus-reception game in franchise history (12, Raymond Berry; 10, Joseph Addai; 10, Reggie Wayne)... Had 3rd-most receiving yards in Colts post-season history (221, Wayne; 178, Berry)... Marked 4th time in franchise postseason history that team had two 100+ receivers in same game (123, Austin Collie)... Was 5-66, 1 TD (19t) vs. NO (2/7) in Super Bowl XLIV.

2008 (COLTS)

Appeared in 14 games...was inactive vs. CHI (9/7) and vs. DET (12/14)... Was 4-23 receiving, 22-21.6 KOR avg. and 1-5 PR... Also ranked third on team with 15 special teams tackles, 12 solo... Had season-high three special teams tackles in first NFL appearance at MIN (9/14)... Was 6-25.0 KOR and 1-5.0 PR at TEN (10/27)... Was 5-17.0 KOR and recorded his first career reception for two yards at PIT (11/9)... Recorded two special teams tackles and was 1-32 KOR at JAX (12/18)... Was 3-21 receiving, 1-22 KOR and had one special teams tackle vs. TEN (12/28)... Was inactive in Wild Card Playoffs at SD (1/3).

COLLEGE

Four-year player who saw action in 51 games at Norwich (Vt.) and Mount Union... Played one year at Norwich before transferring to Mount Union as sophomore... Was combined 246-4,380, 60 TDs receiving and 19-176, 4 TDs rushing... Also was 20-24.6, 1 TD KOR and 10-10.0 PR... 60 TD receptions rank 2nd in NCAA Division III history... Also became sixth player in Division III history to surpass 4,000+ yards receiving... Started 39 of 41 games in three seasons with Mount Union and led team to two national titles... Set school records with 202 receptions and 47 TD receptions... Ranked 2nd in school history with 3,363 receiving yards... Saw action in 14 games as senior... Was 67-955, 14 TDs receiving and 19-176, 4 TDs rushing... Was First-Team All-Ohio Athletic Conference choice and Ed Sherman Award winner as league's most outstanding receiver for second consecutive year... Was 7-119, 1 TD vs. Marietta and had two three-touchdown games... Appeared in 15 games as junior... was 67-1,212, 17 TDs receiving and 7-106, 2 TDs rushing... Also had 18-yard touchdown pass... Saw action in 12 games

	,,,,,,,,,,,,,,,,,,,,,,,,,,,,,,,,,,,,,,	/			1			8
	YEA	AR-l	BY-Y	YEA	R ST	TATS		
RECE	IVING							
Year	Team	GP	GS	No	Yds	Avg	Lg	TD
2008	Ind	14	0	4	23	5.8	12	0
2009	Ind	14	13	47	765	16.3	66	4
	Ind	14	14	67	784	11.7		6
	Ind	16	16	70	947		87t	6
2012	Was	10	10	44	633	14.4	88t	4
2013	Was	16	16	113		11.9		5
2014	Was	10	8	43		10.8		3
Caree		94	77	388		12.8	88t	28
RUSH		CD	00	A	371			TTD.
Year	Team	GP	GS	Att	Yds	Avg		TD
2008	Ind	14	0	0	0	-	-	0
2009	Ind	14	13	2	10	5	17	0
2010	Ind	14	14	2	6	3	11	0
	Ind	16	16	4	28	7	18	0
	Was	10	10	2	9	4.5	7	0
2013	Was	16	16	2	19	9.5	10	0
2014	Was	10	8	0	0	0	0	0
Caree	r	94	77	12	72	6	18	0
KICK	RETURN							
Year	Team	KR	Yds	Avg	Lg	TD		
2008	Ind	22	475	21.6		0		
2011	Ind	0	0	-	-	0		
Caree	r	22	475	21.6	39	0		
PIINT	RETURN							
Year	Team	PR	Yds	Avg	Lg	TD		
2008	Ind	1	5	5	5	0		
2011		16	44	2.8	20	0		
Caree		17	49	2.9	20	0		
	TIONAL							
	les-Lost: 1-0 in 2 uchdowns: 1 in				ГВ)			
DOST	SEASON							
Year		GP	GS	No	Yds	Avg	Iα	TD
2009	Ind	3	3	21	251	12.0		2
2010	Ind	1	1	5	112	22.4		1
2010	Was	1	1	4		12.5	30	0
Caree		5	5	30	413	13.8	57t	3
Carco		3	3	30	113	13.0	371	5

as sophomore... was 68-1,196, 16 TDs receiving and 10-24.1, 1 TD KOR... Was Second-Team All-OAC choice... Appeared in 10 games and was 44-1,017, 13 TDs as freshman at Norwich... Holds degree in communications.

PERSONAL

Full name is Pierre Andre Garçon... Born in Carmel, N.Y... Attended John I. Leonard (Greenacres, Fla.) H.S.... Earned two letters in football, while also competing in track and soccer... Is the son of two Haitian emigrants and identifies himself as Haitian-American.

COMMUNITY

Founded the Pierre Garçon Helping Hands Foundation to provide resources for Haitians affected by the January 2010 earthquake. Flew to Haiti on mission trips and worked with three other charitable organizations to assist the region... From Port-au-Prince, Haiti... Hosted a charity event that raised more than \$30,000 for the Boys & Girls Clubs of Greater Washington during the 2013 offseason and raised more than \$100,000 in the event's second year in 2014... Helped with the Smashing Walnuts Foundation fundraiser honoring the memory of Gabriella Miller... Helped Russell Athletic donate new football jerseys to Theodore Roosevelt H.S. in Washington, D.C., Thomas Jefferson H.S. in Virginia and Springbrook H.S. in Maryland.

CAREER HIGHS

SINGLE-GAME
Receptions:
Receiving Yards:
Long (Receiving):
Receiving Touchdowns:
Carries:
Rushing Yards:
11, twice, last at Philadelphia (09/21/14)
172, vs. San Diego (11/03/13)
88t, at New Orleans (09/09/12)
2, four times, last at TEN (12/09/10)
2, vs. Carolina (11/27/11)
Rushing Yards:
18, at Jacksonville (11/13/11)
Long (Rushing):
18, at Jacksonville (11/13/11)

SINGLE-SEASON

Receptions: 113 (2013)
Receiving Yards: 1,346 (2013)
Receiving Touchdowns: 6 (twice, 2010 and 2011)
Receiving Average: 16.3 (2009)



KEDRIC GOLSTON

DEFENSIVE LINE 6-4 | 318 DOB: 5/30/83



9th NFL Season Georgia Sandy Creek H.S. (Tyrone, Ga.)

MILESTONES

NFL debut: 9/11/06 (vs. MIN)... First sack: 10/15/06 (vs. TEN, Vince Young)... First FF: 10/11/09 (at CAR, DeAngelo Williams)... First FR: 9/24/06 (at HOU, David Carr)

TRANSACTIONS

Originally selected by the Washington Redskins in the sixth round (196th overall) of the 2006 NFL Draft... Re-signed by the Redskins on August 4, 2011... Re-signed by the Redskins as an unrestricted free agent on March 13, 2013.

PRO

Enters 2014 having played in 114 career games with 51 starts...Credited by STATS, LLC with 204 career tackles (127 solo), 7.0 sacks, two forced fumbles and two fumble recoveries through the 2013 season... Blocked an extra point against Arizona on Oct. 21, 2007, the last extra point blocked by the Redskins and the first since Wilber Marshall against San Francisco on Nov. 20, 1988... Blocked a field goal against Chicago on Dec. 6, 2007, the first by a Redskin since Troy Vincent against Dallas on Nov. 5, 2006.

YEAR-BY-YEAR

2014 (REDSKINS)

Added one solo tackle at HOU (9/7)... Inactive vs. JAX (9/14), at PHI (9/21) and vs. NYG (9/25)... Played on defense and special teams vs. SEA (10/6), at ARI (10/12) and vs. TEN (10/19)... Contributed a solo tackle in an overtime win at DAL (10/27)... Played on defense and special teams at MIN (11/2) and vs. TB (11/16).

2013 (REDSKINS)

Had two tackles (one solo) vs. PHI (9/9)... Started at defensive end at GB (9/15) and had two tackles (one solo)... Started vs. DET (9/22) and made two tackles... Started and added four tackles (three solo) at OAK (9/29)... Started and added two tackles (one solo) at DAL (10/13)... Started in Washington's win vs. CHI (10/20)... Had two tackles (one solo) at DEN (10/27)... Added an assisted tackle vs. SD (11/3)... Played on defense and special teams at MIN (11/7) and at PHI (11/17)... Started and recorded an assisted tackle vs. SF (11/25)... Started vs. NYG (12/1)... Started and had an assisted tackle vs. KC (12/8)... Contributed a solo tackle at ATL (12/15)... Made two tackles (one solo) vs. DAL (12/22)... Added a solo tackle at NYG (12/29).

2012 (REDSKINS)

Veteran played in all 16 regular season games and supplemented his special teams play with 27 tackles (15 solo) as credited by coaches... Saw action at defensive end and on special teams in the team's season-opening win at NO (9/9)... Played at defensive end and on special teams at STL (9/16)... Played at defensive end and on special teams vs. CIN (9/23) and at TB (9/30)... Had one tackle in reserve duty vs. ATL (10/7)... Had a quarterback pressure vs. MIN (10/14)... Had one tackle as a reserve at NYG (10/21)... Saw action on defense and special teams at PIT (10/28)... Had one tackle in reserve action vs. CAR (11/4)... Had four tackles (three solo) in a win vs. PHI (11/18)... Saw action on defense and special teams in a Thanksgiving Day win at DAL (11/22)... In a win vs. NYG (12/3) on Monday Night Football,

had four tackles (two solo) in reserve duty... Had two tackles (one solo) in a win vs. BAL (12/9)... Saw action on defense and special teams in wins at CLE (12/16) and at PHI (12/23)... Had two assisted tackles in a division-clinching win vs. DAL (12/30)... Added two assisted tackles in the NFC Wild Card Round vs. SEA (1/6).

2011 (REDSKINS)

Played in nine games, recording 16 tackles (eight solo), 1.5 sacks and a forced fumble... Saw action at defensive end and recorded two tackles (one solo) vs. NYG (9/11)... Saw action at defensive end vs. ARI (9/18)... Saw action at defensive end at DAL (9/26) and recorded six tackles (four solo) and a forced fumble... Saw action at defensive end at STL (10/2) and recorded one tackle (solo)... Saw action at defensive end vs. PHI (10/16) and recorded three tackles (one solo) and .5 sacks... Saw action at defensive end at CAR (10/23) and recorded five tackles (two solo)... Saw action at defensive end at BUF (10/30) and recorded four tackles (one solo)... Saw action at defensive end vs. SF (11/6) and recorded one tackle (one solo)... Saw action at defensive end at MIA (11/13) and recorded two tackles (one solo)... Placed on Reserve/Injured List on Nov. 15.

2010 (REDSKINS)

Played in 13 games with 13 starts and was inactive at DAL (12/19)... Totaled 57 tackles (32 solo), before finishing the season on Injured Reserve... Started at defensive end vs. DAL (9/12) and had four tackles (four solo). Helped control the defensive line and allow linebackers London Fletcher and Rocky McIntosh to combine for 25 tackles. Contributed to a rush defense which held both Marion Barber and Felix Jones under 40 yards rushing. Helped limit the Dallas offense to seven points... Started at defensive end vs. HOU (9/19). Totaled four tackles (three solo)... Started at defensive end at STL (9/26). Registered seven tackles (four solo) and had one hit on quarterback Sam Bradford... Opened the game at defensive end at PHI (10/3) and had seven tackles (three solo) and a pass defensed. Helped limit running back LeSean McCoy to 64 rushing yards. Controlled the line of scrimmage allowing linebackers London Fletcher and Rocky McIntosh combine for 32 tackles... Started at defensive end vs. GB (10/10) and totaled six tackles (two solo). Controlled the line of scrimmage, allowing linebackers Lorenzo Alexander, London Fletcher and Brian Orakpo to combine for four sacks. Helped prevent the Packers from scoring on their final seven possessions of the game. The Packers 13 points were the fewest they scored in 38 regular season games... Opened the game at defensive end and had two tackles vs. IND (10/17)... Started at defensive end at CHI (10/24). Had two tackles (one solo) and two quarterback pressures. Helped limit the Bears to just 66 rushing yards... Had two tackles (two solo) at DET (10/31)... Started at defensive end vs. PHI (11/15) and had four tackles (three solo)... Had three tackles (one solo) at TEN (11/21)... Started at defensive end vs. MIN (11/28). Had seven tackles (two solo). Part of a defense which held the Vikings to 299 total yards... Had five tackles (two solo) and one hit on the quarterback at NYG (12/5)... Started at defensive end vs. TB (12/12) and led all defensive linemen with four tackles (three solo)... Declared inactive at DAL (12/19) with groin and elbow injuries... Placed on Injured Reserve on December 25 with an injured groin.

2009 (REDSKINS)

Played in all 16 regular season games with six starts... Recorded 50 tackles (25 solo), tied his career high with two sacks, and also added his first career forced fumble... Finished second on the team behind Andre Carter with six

tackles for loss... Notched four tackles (two solo), including one for a loss, and his first sack of the season at ATL (11/8)... Totaled two tackles (solo), including one for a loss, and his second sack of the season at SD (1/4).

2008 (REDSKINS)

Played in 13 regular season games with 12 starts... Was inactive (with bone spurs in his ankle) in three contests (at NYG, 11/30; at BAL, 12/7 and vs. PHI, 12/21)... Totaled 37 tackles and a career-high two sacks... Tied his season-high with six tackles and a sack of quarterback Ben Roethlisberger vs. PIT (11/3).

2007 (REDSKINS)

Played in 15 regular season games and one postseason contest; inactive against DET (10/7)... Totaled 18 tackles and one sack for the season; his sack on quarterback Eli Manning vs. NYG (9/23) was the first of his career... Blocked an extra point against ARI (10/21), the first extra point blocked by the Redskins since Wilber Marshall against San Francisco on November 20, 1988... Blocked a field goal against CHI (12/6), the first field goal blocked by the Redskins since Troy Vincent against Dallas on November 5, 2006.

2006 (REDSKINS)

Played in all 16 regular season games as a rookie with 13 starts... Recorded a career-best 59 tackles... Made his first professional start at right defensive tackle at HOU (9/24) and recorded three tackles (one solo) and his first career fumble recovery.

COLLEGE

Played in 10 games as a senior at Georgia, with nine starts after being hampered by an elbow injury... Recorded 21 tackles (13 solo), 1.5 sacks and 28 quarterback pressures, which ranked second on the team... Helped lead the defense that held LSU to 74 yards rushing in the SEC Championship Game... Winner of the 2005 Leon Farmer Strength and Conditioning Award... Recipient of the Coaches Leadership Award for defense as a junior... Suffered a broken shoulder blade during practice, which limited him to eight games during his sophomore season... A member of the Bulldogs team that won Georgia's first SEC Championship in 20 years, defeated FSU for the Nokia Sugar Bowl title and set a school record for most victories in a season (13)... Named Freshman All-America third-team and Freshman All-SEC first-team by The Sporting News... Majored in child and family development.

PERSONAL

Is an avid fan of NASCAR... Attended Sandy Creek H.S. and is a native of Tyrone, Ga... Honored as a Parade Magazine All-American and Georgia Sports Writers Association All-American... All-time sack leader (45) at Sandy Creek... Lettered in basketball and finished second in state in wrestling his junior year... Participated in the NFL's business management and entrepreneurial programs at the Harvard Business School and the Wharton School of the University of Pennsylvania, which prepares players for their post-playing careers... He and his wife, Christal, have four children: Tori, Kedric II, Kaden and Avery... Daughter, Tori, is a successful child model who has appeared in Macy's billboards in Times Square and in advertisements for Target, Toys "R" Us and Linens N Things.

COMMUNITY

Was active in the community throughout the 2013 season... Attended the Burgundy & Gold Youth For Tomorrow Banquet... Participated in Tyler Polumbus' Tyler's Kids Outreach Football Camp at Redskins Park... Participated in Ryan Kerrigan's first Blitz for the Better Foundation fundraising event... Contributed at the Adopt a Child Shopping Spree... Attended Darrell Green's annual Christmas With The Redskins party to benefit more than 150 underserved children during the holidays.... In 2010, participated in


the Ashburn Volunteer Fire Department Visit, A.C.E.S. Foundation Bowling Fundraiser, NASCAR Day at Old Dominion Speedway with Youth for Tomorrow, A.C.E.S. Foundation 'Big Play' Back-to-School Giveaway, PLAY 60 Guinness World Record Attempt and Renaldo Wynn's Adopt a Child for the Holidays. During the 2010 offseason, as awarded a grant by the NFL Youth Football Fund to help support his youth football camp... In July 2010, joined teammate Lorenzo Alexander in hosting "Ride to Provide," a charity bike event which helped raise money for the ACES Foundation and other children's charities... Along with Alexander and Jason Campbell, he joined the Tigerlily Foundation during the 2009 offseason to host its Annual Kickoff for Breast Cancer to raise awareness and funds to continue its mission of providing full-lifecycle assistance to young women affected by breast cancer... Joined teammates at Jason Taylor Foundation's "Cool Gear for the School Year" to assist deserving area children pick out new clothes from Old Navy in 2008... Attended the seventh annual "Dancing with the Stars" Sweetheart Ball on Valentine's Day of 2008 to help raise money for Joe Gibbs' Youth for Tomorrow Foundation.

VEAD_DV_VEAD CTATE

	I EAR-DI-TEAR STATS											
DEFE	NSE											
Year	Team	G	GS	Tack	Solo	Sack	PD	FF	FR			
2006	Was	16	13	44	34	0.5	3	0	1			
2007	Was	15	0	12	8	1	0	0	1			
2008	Was	13	12	28	19	2	1	0	0			
2009	Was	16	5	33	21	2	2	1	0			
2010	Was	13	13	34	19	0	1	0	0			
2011	Was	9	0	16	8	1.5	0	1	0			
2012	Was	16	0	16	8	0	0	0	0			
2013	Was	16	8	21	10	0	0	0	0			
2014	Was	7	0	2	2	0	0	0	0			
Caree	r	121	51	206	129	7	7	2	2			
	e stats acco	ording	to STA	ATS, LI	LC .							
	SEASON	C	CC	To als	Cala	C1-	DD	EE	ED			
Year	Team	G	GS		Solo		PD	FF	FR			
2007	Was	1	0	3	3	0	0	0	0			
2012	Was	1	0	2	0	0	0	0	0			
Caree	r	2	0	5	3	0	0	0	0			

CAREER HIGHS

	CHILLIN THOUS
SINGLE-GAME Total Tackles: Solo Tackles: Sacks: Passes Defensed: Forced Fumbles: Fumble Recoveries:	6, three times, last time at Dallas (9/26/11) 5, three times, last time vs. Cleveland (10/19/08) 1, six times, last time at Buffalo (10/30/11) 1, seven times, last time at Detroit (10/31/10) 1, twice, last time at Dallas (09/26/11) 1, twice, at Minnesota (12/23/07)
SINGLE-SEASON Total Tackles: Solo Tackles: Sacks: Passes Defensed: Forced Fumbles: Fumble Recoveries:	44 (2006) 34 (2006) 2 (2008 and 2009) 3 (2006) 1 (2009 and 2011)



RYAN GRANT

WIDE RECEIVER 6-0 | 193 DOB: 12/19/90



ROOKIE
TULANE
WEST BROOK H.S. (BEAUMONT, TEXAS)

MILESTONES

NFL debut: 9/7/14 (at HOU)... First NFL start: 10/27/14 (at DAL)... First reception: 9/14/14 (vs. JAX, 3 yards from Kirk Cousins)

TRANSACTIONS

Selected by the Washington Redskins in the fifth round (142nd overall) of the 2014 NFL Draft.

YEAR-BY-YEAR

2014 (REDSKINS)

Made NFL debut on offense and special teams at HOU (9/7)... Caught five passes for 57 yards vs. JAX (9/14)... Contributed on offense and special teams at PHI (9/21), vs. NYG (9/25), vs. SEA (10/6) and at ARI (10/12)... Saw action on offense vs. TEN (10/19)... Made first NFL start at DAL (10/27)... Played on offense and special teams at MIN (11/2) and vs. TB (11/16).

COLLEGE


Played at Tulane from 2009-13, starting 31 of the 47 games in which he appeared and finishing his career with 196 receptions for 2,769 yards and 21 touchdowns. His receptions and yardage figures finished fifth in school history... As a senior in 2013, led the Green Wave for the second consecutive year with 77 receptions for 1,039 yards and nine touchdowns in 13 games with 12 starts... Earned All-Conference USA honors from the league's coaches as a junior in 2012, starting all 12 games and recording 76 passes for 1,149 yards and six touchdowns. Led CUSA in receiving yards per game (95.8) that season... Redshirted in 2011 with a sports hernia... Started six of 12 games played in 2010, compiling 515 receiving yards with four touchdowns on 33 receptions... Played in nine games as a true freshman in 2009 and caught nine passes for 39 yards.

PERSONAL

Attended West Brook H.S. in Beaumont, Texas, where he lettered three times and helped the Bruins to a combined 27-8 record during his career... Won a District 21-5A title as a senior and advanced to the state playoffs all three seasons... Named first-team all-district as a senior after catching 42 passes for 717 yards and seven touchdowns... Named a two-star recruit by Rivals.com and Scout.com... Majored in business management and minored in marketing... Son of Greta Roberts and Reginald Grant... Full name: Ryan Joseph Grant... Born on Dec. 19, 1990 in Beaumont, Texas.

YEAR-BY-YEAR STATS

RECEIVING							
Year Team	GP	GS	No	Yds	Avg	Lg	TD
2014 Was	10	1	5	57	11.4	21	0
Year Team 2014 Was Career	10	1	5	57	11.4	21	0



ROBERT GRIFFIN III

QUARTERBACK 6-2 | 222 DOB: 2/12/90



3rd NFL Season Baylor Copperas Cove H.S. (Copperas Cove, Texas)

HONOR ROLL

Offensive Captain (2012-13) Pro Bowl Selection (2012 season) AP Offensive Rookie of the Year (2012) PFW/PFWA Rookie of the Year; All-Rookie Team (2012) Sporting News Rookie of the Year (2012) Redskins Ed Block Courage Award (2013)

MILESTONES

NFL debut: 9/9/12 (at NO)... First win as starter: 9/9/12: (at NO)... First completion: 9/9/12 (at NO, no gain to Pierre Garçon)... First passing TD: 9/9/12 (at NO, 88 yards to Pierre Garçon)... First four-TD game passing: 11/18/12 (vs. PHI, 4)... First 300-yard passing game: 9/9/12 (at NO, 320 yards)... First rushing TD: 9/16/12 (at STL, 5 yards)... First multi-TD game rushing: 9/16/12 (at STL, 2)... First 100-yard rushing game: 10/14/12 (vs. MIN, 138 yards)... First postseason passing TD: 1/6/13 (vs. SEA, 4 yards to Evan Royster)

TRANSACTIONS

Selected by the Washington Redskins in the first round (second overall) of the 2012 NFL Draft.

PRO

One of the NFL's brightest young stars who enters 2014 having started 28 games plus a postseason game in his first two NFL seasons... Holds NFL rookie records for passer rating (102.4), percentage of passes had intercepted (1.27) and rushing yards by a quarterback (815)... Became the first Redskin quarterback to earn AP Rookie of the Year honors and joined running back Mike Thomas (1975) and Pro Football Hall of Famer Charley Taylor (1964) as the only three Redskins to win the award... Completed 258-of-393 passes (65.6 percent) for 3,200 yards with 20 touchdowns and a passer rating of 102.4 as a rookie in 2012... In 2013, joined Sonny Jurgensen (1966-67), Joe Theismann (1983-84), Mark Rypien (1991-92) and Jason Campbell (2008-09) as the only Redskins to post consecutive 3,000-yard passing seasons... Was the fifth quarterback in NFL history to post 3,000 passing yards in each of his first two NFL seasons, joining Peyton Manning (1998-99), Andy Dalton (2011-12), Cam Newton (2011-12) and Ryan Tannehill (2012-13).

YEAR-BY-YEAR

2014 (REDSKINS)

Started at HOU (9/7) and completed 29-of-37 passes for 267 yards with a passer rating of 96.7. Completion percentage of 78.4 was the second-highest of his career and his best since completing 93.3 percent of his passes vs. PHI in 2012... Started vs. JAX (9/14), completing 2-of-3 passes for 38 yards and adding 22 yards on two rushing attempts before exiting with an injury... Inactive with an ankle injury from Weeks 3-8... Made his return in Week 9 at MIN (11/2), starting and completing 18-of-28 passes for 251 yards and one touchdown and adding 24 rushing yards on seven carries... Started vs. TB (11/16) and completed 23-of-32 passes for 207 yards with one touchdown.

2013 (REDSKINS)

Voted by his teammates as an offensive captain prior to the season... Started the first 13 games of the season, completing 60.1 percent of his passes and throwing 16 touchdowns... Started vs. PHI (9/9) and posted then-career highs in completions (30) and pass attempts (49) and a career-high in passing yards (329). Threw two fourth-quarter touchdowns to Leonard Hankerson... Started at GB (9/15) and completed 26-of-40 passes for 320 yards with three passing touchdowns... Started vs. DET (9/22) and registered career highs in completions (32) and pass attempts (50), and reaching 326 passing yards to become the first Redskin in the Super Bowl era to post three consecutive 300-yard passing games. Also added 37 rushing yards on six carries (6.2 avg.)... Started at OAK (9/29) and completed 18-of-31 passes for 227 yards and one passing touchdown. Also added three rushing attempts for 10 yards... Started at DAL (10/13), completing 19-of-39 passes for 246 yards and adding nine rushing attempts for 77 yards, both season highs... Started and completed 18-of-29 passes for 298 yards and two touchdowns vs. CHI (10/20). Also posted season highs in rushing attempts (11) and rushing yards (84). Engineered a fourth quarter comeback, the third of his career in its entirety... Started at DEN (10/27) and completed 15-of-32 passes for 132 yards with one touchdown and two interceptions... Started vs. SD (11/3) and completed 23-of-32 passes for 291 yards and one interception. Directed a 10-play, 78-yard game-winning drive on the first possession of overtime... Started at MIN (11/7), completing 24-of-37 passes for 281 yards with a season-high-tying three touchdowns and a seasonhigh passer rating of 114.8... Started and completed 17-of-35 passes for 264 yards and two touchdowns at PHI (11/17). Also added 44 rushing yards on 10 carries... Started vs. SF (11/25), completing 16-of-26 passes for 118 yards with an interception. Added 27 rushing yards on four carries (6.8 avg.)... Started vs. NYG (12/1) and completed 24-of-32 passes for 207 yards and one touchdown. Added 88 yards on 12 rushing attempts. Connected on his first 12 passes of the game, matching his career best for consecutive completions (12 - at DAL, 2012)... Started and completed 12-of-26 passes for 164 yards with one touchdown and one interception vs. KC (12/8)... Inactive at ATL (12/15), vs. DAL (12/22) and at NYG (12/29).

2012 (REDSKINS)

Started 15 regular season games in helping lead Washington to a 10-6 record and its first division title since 1999... Selected by his teammates as an offensive captain at midseason... Earned his first career Pro Bowl selection, becoming the first Redskins offensive rookie to earn a selection since Larry Brown in 1969... Named PFW/PFWA Rookie of the Year and Offensive Rookie of the Year... Completed 258-of-393 passes (65.6 percent) for 3,200 yards with 20 touchdowns and a passer rating of 102.4... Set NFL rookie records for passer rating (102.4) and percentage of passes had intercepted (1.27) and fell just short of the league rookie record for completion percentage... Shattered virtually every Redskins rookie passing record and every team record for rushing by a quarterback... Made his NFL debut as the starting quarterback in a season-opening win at NO (9/9), becoming the first player born in the 1990s to start at quarterback in NFL history. Completed 19-of-26 passes for 320 yards and two touchdowns and finished with a passer rating of 139.9. Became the first player in NFL history to compile 300-plus passing yards, two or more passing touchdowns and no interceptions in an NFL debut. Threw his first career touchdown on an 88-yard pass to Pierre Garçon, the longest pass play by the Redskins since Ed Rubbert's 88-yard touchdown pass to Anthony Allen in a strike game vs. the St. Louis Cardinals on Oct. 4, 1987, a span of 397 regular season games... Started at

GRIFFIN III

STL (9/16) and completed 20-of-29 passes for 206 yards with one touchdown, one interception and a quarterback rating of 86.3. Added 11 carries for 82 yards and his first two career rushing touchdowns, with his 82 rushing yards being the most by a Redskins quarterback since the 1970 merger, surpassing Joe Theismann's 64 rushing yards at Chicago on 11/9/80. Became the first Redskins quarterback to rush for two TD since Mark Rypien vs. Indianapolis on Nov. 7, 1993, a span of 297 regular season games and was the first Redskins rookie QB to do so since Norm Snead at Dallas on 11/19/61... Started vs. CIN (9/23), completing 21-of-34 passes for 221 yards with one touchdown and a 90.4 passer rating. Also added 74 yards on 13 carries with one touchdown. The rushing touchdown was his third of the season, tying him with Al Dorow (1954) and Norm Snead (1961) for the team record for rushing touchdowns a Redskins rookie quarterback... Started at quarterback and registered his first fourth-quarter comeback win at TB (9/30). Finished the game 26-of-35 for 323 yards (all career highs) and added seven carries for 43 yards and a touchdown on the ground. Engineered a seven-play, 56-yard drive in 1:39 to set up Billy Cundiff for a 41-yard game-winning field goal with three seconds remaining. Scored his fourth rushing touchdown of the season on a five-yard run in the second quarter, tying Joe Theismann (1979) and Eddie LeBaron (1955) for the Redskins record of rushing touchdowns by a quarterback in a single season. Became the sixth NFL quarterback since the 1970 merger to register at least four rushing touchdowns in the first four games of a season, joining Cam Newton (2011), Kordell Stewart (1997), Bubby Brister (1988), Steve Grogan (1976) and Terry Bradshaw (1972). With 1,170 passing yards through four games, joined Cam Newton (2011) and Ryan Tannehill (2012) as the only players to reach 1,000 passing yards in their first four games of their rookie seasons. His 300-yard passing performance was the second of his career and the 100th by a Redskins quarterback in team history... Started vs. ATL (10/7) and completed 10-of-15 passes for 91 yards before exiting the game in the third quarter with a head injury. Rushed once for seven yards, giving him 241 on the season, breaking Sammy Baugh's team record for rushing yards by a rookie quarterback in a season (240 in 1937)... Started vs. MIN (10/14) and completed 17-of-22 passes for 182 yards and a touchdown. Also tied a career high in rushing attempts (13) and set a career high with 138 rushing yards with two rushing touchdowns. Set a franchise record for single-game rushing yardage by a quarterback with the first 100-yard rushing effort by a QB in team history. Broke the team record for rushing yards by a quarterback in a single season, surpassing Harry Gilmer, who had 365 rushing yards in 1952 and saw

action at both quarterback and left halfback in that season (the previous high by a Redskins player who played strictly quarterback was Joe Theismann, who rushed for 314 yards in 1984). Ended the evening with a 76yard touchdown run, the longest by a quarterback in team history and the longest by an NFL quarterback since Pittsburgh's Kordell Stewart rushed for an 80-yard touchdown against Carolina on Dec. 22, 1996. The run was the longest by any Redskin since Clinton Portis had a 78-yard run vs. the Kansas City Chiefs on Oct. 18, 2009. Became only the second individual quarterback in team history with at least one rushing touchdown and one passing touchdown in three games three times in a season since 1950 (Joe Theismann, 1980). Joined Michael Vick as the only NFL quarterbacks since 1970 to rush for at least 130 yards and two touchdowns in a game. His six rushing touchdowns are the most by a Redskins quarterback in a single season in team history. He was previously tied with Joe Theismann (1979) and Eddie LeBaron (1955)... Started at NYG (10/21) and completed 20-of-28 passes for 258 yards with two touchdowns, and added 89 rushing yards on nine carries (9.9 avg.). Had a 108.9 passer rating, marking the third time he had eclipsed 100.0 in a game... Started at PIT (10/28), completing 16-of-34 passes for 177 yards with one touchdown and no interceptions. Threw the eighth touchdown pass of his rookie season, finding wide receiver Santana Moss for a one-yard touchdown on fourth down in the second quarter... Started vs. CAR (11/4) and completed 23-of-39 passes for 215 yards. With 23 completions, he tied Norm Snead's team record for completions in a rookie season (172, set in 1961). Also rushed 13 times for 76 yards, making he and running back Alfred Morris the first rookie quarterback-running back tandem in NFL history to each amass 500 rushing yards in a season... Started in a win vs. PHI (11/18) and completed 14-of-15 passes (93.3 percent) for 200 yards with a career-high four touchdowns, finishing with a perfect 158.3 passer rating and also contributing 84 rushing yards on 12 carries. Became only the third NFL player (Randall Cunningham, Michael Vick) and first rookie ever with 200 pass yards, 75 rush yards and four passing TD in a single game. Was five attempts short of meeting the 20-attempt minimum needed to qualify for team records for completion percentage (Mark Brunell - 89.3 on Sept. 24, 2006 vs. Houston) and passer rating (Sonny Jurgensen – 149.3, Sept. 15, 1968 at Chicago). Became only the third rookie to surpass both 2,000 passing yards and 500 rushing yards in a season, joining Vince Young in 2006 (2,199 passing yards, 552 rushing yards) and Cam Newton in 2011 (4,051 passing yards, 706 rushing yards)... In a Thanksgiving Day win at DAL (11/22), completed 19-of-27 passes for 304 yards and four touchdowns. Became the first rookie in NFL history and

							VEAD	-BY-YEA	D CTAT	C C			
							IEAR	-D 1-1 EA	K SIAIS	•			
PASSI	NG												
Year	Team	G	GS	At	tt	Comp	Pct	Yds	Yd/A	TD	Int	Lg	Rate
2012	Was	15	15	39	93	258	65.6	3200	8.1	20	5	88t	102.4
2013	Was	13	13	45	66	274	60.1	3203	7.0	16	12	62t	82.2
2014	Was	4	4	10	00	72	72	763	7.6	2	3	274	82.2
Career	•	32	32	94	19	604	63.6	7166	7.6	38	20	88t	91.2
RUSH	ING												
Year	Team	I	Att	Yds	Avg	Lg	TD						
2012	Was	1	20	815	6.8	76t	7						
2013	Was		86	489	5.7	26	0						
2014	Was		18	89	4.9	14	0						
Career		2	224	1393	6.2	76t	7						

Record as Starter: 13-19 (.406) career; 13-19 (.406) with Redskins

Fumbles-Lost: 12-2 in 2012; 11-4 in 2013; 3-2 in 2014

Fourth Quarter Comeback Wins: 2 in 2012 (09/30/12 at TB, 12/3/12 vs. NYG), 1 in 2013 (10/20/13 at CHI)

Overtime Wins: 1 in 2013 (11/03/13 vs. SD) **300-Yard Passing Games:** 6 (3 in 2012, 3 in 2013)

POSTSEASON: 2012 (WAS): 1 G (1 GS), 10-for-19 (52.6%), 84 yds, 2 TD, 1 INT, 77.5 rating; 5 carries for 21 yds

GRIFFIN III

the first player in Redskins history to pass for four touchdowns in consecutive games. In the game, he broke single-season team records for passing yards by a rookie (Norm Snead's 2,337 in 1961) and passing touchdowns by a rookie (Eddie LeBaron's 14 in 1952). He became the first player in NFL history to have four 60-yard passing touchdowns and a 60-yard rushing touchdown in a season. His four passing touchdowns are the most in a single game by a Redskins quarterback on Thanksgiving Day, surpassing the three Thanksgiving Day touchdowns thrown by Jim Ninowski (Nov. 28, 1968) and Danny Wuerffel (Nov. 28, 2002). Griffin III's 304 yards are also the most by a Redskins quarterback on Thanksgiving Day, surpassing Ninowski's 280... Started in a win vs. NYG on Monday Night Football (12/3), completing 13-of-21 passes for 163 yards with one touchdown. Helped the Redskins overcome a six-point deficit entering the fourth quarter, becoming the first rookie quarterback for the Redskins to engineer a fourth-quarter comeback when trailing after three quarters since Harry Theofiledes on Dec. 15, 1968 vs. Detroit. Also rushed for 72 yards on five carries, surpassing Cam Newton's former NFL record for rushing yards in a season by a rookie quarterback (706 in 2011)... Started in a win vs. BAL (12/9), completing 15-of-26 passes for 246 yards and a touchdown. Threw his 18th touchdown pass of the season on a four-yard throw to Joshua Morgan in the first quarter... Inactive at CLE (12/16) with a sprained LCL... Started in a win at PHI (12/23) and completed 16-of-24 passes for 198 yards with two touchdowns. Surpassed 3,000 passing yards for the season, marking the 20th time in team history a Redskin has done so... Started and completed 9-of-18 passes for 100 yards. Finished the season with NFL rookie records for passer rating (102.4, surpassing Russell Wilson's 100.0 passer rating this season and Ben Roethlisberger's 98.1 from the 2004 season) and for percentage of passes intercepted (1.3 percent, breaking Charlie Batch's 1.98 percent). Concluded 2012 with team rookie records for completions (258), pass attempts (393), passing yards (3,200), passing touchdowns (20), completion percentage (65.6) and passer rating (102.4). He also holds team records for rushing attempts (120), rushing yards (815) and rushing touchdowns (seven) for a quarterback of any experience level. He became the fourth NFL quarterback to rush for 800 yards in a season, joining Randall Cunningham, Bobby Douglass and Michael Vick (twice)... Started in the NFC Wild Card Round vs. SEA (1/6), becoming the first quarterback born in the 1990s (Feb. 12, 1990) to start an NFL playoff game. Completed 10-of-19 passes for 84 yards with two touchdowns and an interception. He also added 21 yards rushing on five carries. Was the first rookie quarterback to start a playoff game for the Redskins since Pro Football Hall of Famer Sammy Baugh started the 1937 NFL Championship on Dec. 12, 1937.

COLLEGE

Played in 41 games at Baylor, starting 40, eventually being named the recipient of the 77th Heisman Memorial Trophy (the first in Baylor history) following the 2011 season... In addition, also won the Davey O'Brien Award, Walter Camp Award, Johnny Unitas Golden Arm Award and Chic Harley Award, as well as earning national Player of the Year recognition from Sporting News, Yahoo! Sports and Fox Sports in 2011... Is the only player in school history to complete over 600 passes (800), attempt over 1,000 throws (1,192), compile a pass completion percentage over .650 (.671), throw for over 6,000 yards (10,366), amass more than 40 touchdown passes (78), compete in more than 1,100 total plays (1,720) and gain over 8,000 yards in total offense (12,620)... Exited Baylor with the lowest percentage of passes intercepted in NCAA FBS history (1.43%), and his pass efficiency rating of 189.48 in 2011 ranks second in NCAA season annals... Holds school single-season records with 454 pass attempts in 2010, along with a pass completion percentage of 72.3 percent, 37 touchdown tosses, 4,293 yards passing, 4,992 yards in total offense and most yards gained per pass attempt (10.68) in 2011... Was also a Track & Field All-American after finishing third at NCAA Outdoor Championships in 400-meter hurdles (49.55)... Won Big 12 gold medal in 400-meter hurdles with third-fastest time (49.22) in school history.

PERSONAL

Graduated from Baylor in December 2010, with a degree in Political Science, three years after enrolling at the university... Selected to the Texas UIL All-Century Boys Track and Field prep team in May 2010... Added 2010 and 2011 Academic All-District VI and Academic All-Big 12 Conference honors... Was a nine-time member of the Big 12 Commissioner's Honor Roll and three-time Dean's List honoree... Was rated the third-best dual-threat quarterback in the country by Rivals.com while starring for the Copperas Cove (Texas) H.S. Bulldawgs... Received a four-star prospect rating from Rivals and was a member of the Texas Top 100 list... Posted a 25-4 record at Copperas Cove, earning first-team Waco Tribune-Herald Super Centex honors as a utility player and honorable mention Class 4A All-State recognition from the Associated Press in 2007... During the 2012 season, volunteered at the annual Redskins All-Star Survivors Celebration, an event that provides an afternoon of pampering and football to area women battling breast cancer... In 2013, worked with the Make-A-Wish Foundation and the Washington Redskins Charitable Foundation to host eight-yearold Lateef Brock for a day during an offseason practice at Redskins Park... Attended the Salute to Play 60 Military Challenge kickoff event at Joint Base Andrews...Volunteered at the annual All-Star Survivors Celebration at Redskins Park for women battling cancer... Participated in the Smashing Walnuts Foundation Fundraiser in honor of Gabriella Miller... Son of Jacqueline and Robert Griffin, Sr... In the 2013 offseason, married his college sweetheart, Rebecca... Hosted the "Friday Night Lights" football camp for 300 local kids at Anacostia H.S. in June 2014... Started a foundation called the "Family Of 3 Initiative," in which he assists three new families a year financially or through other means... Born Robert Lee Griffin III on Feb. 12, 1990 in Japan, where his parents were stationed in the military.

CAREER HIGHS

SINGLE-GAME **Pass Attempts:** 50, vs. Detroit (9/22/13) **Pass Completions:** 32, vs. Detroit (9/22/13) **Yards Passing:** 329, vs. Philadelphia (09/09/13) Long (Passing): 88t, at New Orleans (09/09/12) **Passing Touchdowns:** 4, twice, last at Dallas (11/22/12) **Passer Rating:** 158.3, vs. Philadelphia (11/18/12) Carries: 13, vs. Minnesota (10/14/12) **Rushing Yards:** 138, vs. Minnesota (10/14/12) Long (Rushing): 76t, vs. Minnesota (10/14/12) **Rushing Touchdowns:** 2, twice, last vs. Minnesota (10/14/12)

TOUCHDOWN PASS TRACKER

By Target: PLAYER	TD	By Distance: YARDS	TD
Santana Moss	8	1-10	18
Santana Moss	0	1-10	10
Pierre Garcon	6	11-20	5
Aldrick Robinson	5	21-30	6
Leonard Hankerson	4	31+	9
Logan Paulsen	4	By Location:	
Jordan Reed	3	LOCATION	TD
Darrel Young	3	Home	15
Joshua Morgan	2		
Roy Helu, Jr.	1	Away	23
DeSean Jackson	1		
Niles Paul	1		
	Regular	season games	



LEONARD HANKERSON

WIDE RECEIVER 6-2 | 211 DOB: 1/30/89



4TH NFL SEASON Miami (Fla.) St. Thomas Aquinas H.S. (Ft. Lauderdale, Fla.)

MILESTONES

NFL debut: 10/23/11 (at CAR)... First reception: 10/30/11 (at BUF, 23 yards from John Beck)... First receiving TD: 9/16/12 (at STL, 68 yards from Robert Griffin III)... First multi-TD game receiving: 12/16/12 (at CLE, 2)... First 100-yard receiving game: 11/13/11 (at MIA, 106 yards)

TRANSACTIONS

Selected by the Washington Redskins in the third round (79th overall) of the 2011 NFL Draft.

PRO

2011 third-round pick who appeared in 30 games with 14 starts in his first three NFL seasons (2011-13), two of which were truncated by injury... Entering 2014, has compiled 81 receptions for 1,081 yards (13.3 avg.) and six receiving touchdowns... Posted a 100-yard receiving game in one of his two starts in his rookie season in 2011... Tied a career-high with three touchdowns in 2013.

YEAR-BY-YEAR

2014 (REDSKINS)

Spent the preseason and first nine weeks of the regular season on the team's Reserve/Physically Unable to Perform list... Activated on Nov. 4... Returned in a reserve role vs. TB (11/16).

2013 (REDSKINS)

Played in 10 games, starting seven... Recorded 30 receptions for 375 yards and matched his career high with three receiving touchdowns... Caught five passes for 80 yards (16.0 avg.) and two touchdowns vs. PHI (9/9), the second multi-touchdown game of his career... Started at GB (9/15) and caught three passes for 35 yards (11.7 avg.)... Started and caught three passes for 21 yards (7.0 avg.) vs. DET (9/22)... Started at OAK (9/29) and caught four passes for 49 yards (12.3 avg.)... Started at DAL (10/13) and caught two passes for 36 yards (18.0 avg.)... Started and caught one pass for 26 yards vs. CHI (10/20)... Caught one pass for a seven-yard touchdown at DEN (10/27)... Gained 55 yards in matching his season-high in receptions (five) vs. SD (11/3)... Started at MIN (11/7), catching five passes for 61 yards including a season-long 29-yarder... Started and caught one pass for five yards at PHI (11/17)... Placed on Reserve/Injured list on Nov. 21.

2012 (REDSKINS)

Played in 16 games with five starts, posting career highs in receptions (38), receiving yards (543), receiving average (14.3) and receiving touchdowns (three)... Saw action at wide receiver in a season-opening win at NO (9/9)... Caught the first touchdown pass of his career at STL (9/16), catching two passes for 68 yards, including a 68-yard touchdown from Robert Griffin III... Started at wide receiver and caught four passes for 56 yards (14.0 avg.) vs. CIN (9/23)... Started at wide receiver, had a team-high seven receptions for 57 yards and was specifically praised by Mike Shanahan for his downfield blocking in a win at TB (9/30)... Had one catch for three yards and his first career rushing attempt for two yards vs. ATL (10/7)... Started vs. MIN (10/14), catching two passes for 23 yards (11.5 avg.)... Started and had a team-high six receptions for 70 yards (11.7 avg.) at NYG (10/21)... Started

and had one catch for 16 yards at PIT (10/28)... Caught three passes for 49 yards (16.3 avg.) vs. CAR (11/4)... Had two catches for 30 yards (15.0 avg.) in a win vs. PHI (11/18)... Had one catch for 12 yards in a Thanksgiving Day win at DAL (11/22)... Caught one pass for 14 yards in a win vs. NYG (12/3)... Caught four passes for 67 yards (16.8 avg.) in a win vs. BAL (12/9)... Had the first multi-touchdown game of his career in a win at CLE (12/16), catching two passes from Kirk Cousins for 56 yards (28.0 avg.) and two touchdowns... Had one catch for 10 yards in a win at PHI (12/23)... Had one catch for 12 yards in a division-clinching win vs. DAL (12/30)... Had two catches for 27 yards (13.5 avg.) in the NFC Wild Card Round vs. SEA (1/6).

2011 (REDSKINS)

Played in four games, starting two... Registered 13 receptions for 163 yards (12.5 avg.)... Was inactive in the first five games of the season, vs. NYG (9/11), vs. ARI (9/18), at DAL (9/26), at STL (10/2), and vs. PHI (10/16)... Saw his first NFL action at CAR (10/23)... At BUF (10/30), recorded his first career catch, a 23-yard pass from John Beck... Earned his first career start vs. SF (11/6), recording four catches for 34 yards (8.5 avg.)... Started at MIA (11/13) and recorded eight receptions for 106 yards (13.3 avg.) before exiting the game with a season-ending hip injury. He became the first Redskins rookie wide receiver to post 100 receiving yards in a game since Rod Gardner vs. Carolina on Oct. 21, 2001... Placed on the Reserve/Injured list on Nov. 15.

COLLEGE

In his career, played in 41 games (30 starts) and caught 134 passes for 2,160 yards (16.1 avg.) and 22 touchdowns... Ranks fifth in school history in receptions (134) and receiving yards (2,160)... Is one of five Hurricanes to catch at least 20 touchdown passes in his career... As a senior, played in all 13 games and set school records with 72 receptions, 1,114 receiving yards and 13 touchdown catches, earning All-ACC first-team honors... Named a team captain and was the recipient of the Jack Harding Award, given to the Hurricanes' Most Valuable Player... Was also the winner of the 2010 College Football Performance Awards Elite Wide Receiver Trophy... Finished 16th in the nation with an average of 88.9 receiving yards per game and gained at least 100 receiving yards in four contests... As a junior, played in 13 games and led the team with 45 receptions... Also gained 801 receiving yards, averaging 17.8 yards per catch and had six touchdown receptions... His 645 receiving yards vs. conference competition was the second-most of any ACC receiver... During his sophomore season, played in eight games and amassed 11 receptions for 140 yards (12.7 avg.) and two touchdowns... Played in seven games as a freshman, making two starts and totaling 63 yards and one touchdown on six receptions.

PERSONAL

Attended Saint Thomas Aquinas H.S. in Ft. Lauderdale, Fla., where his position coach was former Minnesota Vikings All-Pro receiver, Cris Carter... Selected by the Class 6A-4A Broward County Male Athlete of the Year by the Miami Herald as a senior... Added All-Broward County honors and was rated the 33rd-best prospect in the state by the St. Petersburg Times... A member of the 2006 Atlanta Journal-Constitution Super Southern 100 squad... Helped his school to three straight Class 5A title games, including hauling down an 85-yard touchdown pass in the 2006 contest... As a senior, caught 39 passes for 803 yards (20.6 avg.) and 14 touchdowns... Also lettered in basketball... Trained with former Miami Dolphins wide receiver Mark Duper in Miami before his first NFL season... Participated in the Macy's Back to School Shopping Spree in 2013... Teamed up with the WRCF and FedEx in 2012 to encourage reading among special needs students at the Redskins Read FedEx Special Delivery event... Helped the WRCF and the Rypien Foundation raise money for children's charities by participating in the Mickey Steele Golf Tournament... In 2011, helped the Washington Redskins Charitable Foundation collect new children's books for distribution to underprivileged children in the Washington D.C. area... Has three children, sons Leonard III and Lenaris and daughter Kienarria... Majored in criminology.

	YEA	AR-	BY-	YEA	R ST	TATS		
	IVING Team	GP	GS	Nia	VJ.	A	T ~	TD
Year 2011	Was			No	Yds 163	Avg	_	0
		4	2	13		12.5		~
	Was	16	5	38	543			3
	Was	10	7	30	375			3
	Was	1	0	0	0	0	0	0
Caree	r	31	14	81	1081	13.3	68t	6
RUSH	IING							
Year	Team	GP	GS	Att	Yds	Avg	Lg	TD
2011	Was	4	2	0	0	-	-	0
2012	Was	16	5	2	5	2.5	3	0
2013	Was	10	7	0	0	-	-	0
2014	Was	1	0	0	0	0	0	0
Caree	r	31	14	2	5	2.5	3	0
POST	SEASON							
Year	Team	GP	GS	No	Yds	Avg	Lg	TD
2012	Was	1	0	2	27	13.5	15	0
NFL t	otals	1	0	2	27	13.5	15	0

CAREER HIGHS

SINGLE-GAME	SING	GLE-	-GA	ME
-------------	------	------	-----	----

Receptions:8, at Miami (11/13/11)Receiving Yards:106, at Miami (11/13/11)Long (Receiving):68t, at St. Louis (09/16/12)Receiving Touchdowns:2, twice, last vs. Philadelphia (09/09/13)

SINGLE-SEASON

 Receptions:
 38 (2012)

 Receiving Yards:
 543 (2012)

 Receiving Touchdowns:
 3 (2012 and 2013)



JASON HATCHER

DEFENSIVE END 6-6 | 299 DOB: 7/13/82



9TH NFL SEASON GRAMBLING STATE JENA (LA.) H.S.

HONOR ROLL

Pro Bowl selection (2013 season)

MILESTONES

NFL debut: 9/10/06 (at JAX)... First NFL start: 9/26/10 (at HOU)... Redskins debut: 9/7/14 (at HOU)... First sack: 9/17/06 (vs. WAS, half sack of Mark Brunell)... First full sack: 11/23/06 (vs. TB, Bruce Gradkowski)... First multi-sack game: 9/18/11 (at SF, 2)... First INT: 11/6/11 (vs. SEA, Tarvaris Jackson)... First FF: 10/21/07 (vs. MIN, Adrian Peterson)... First FR: 10/14/07 (vs. NE, Tom Brady, returned 29 yards for touchdown)

TRANSACTIONS

Selected by the Dallas Cowboys in the third round (92nd overall) of the 2006 NFL Draft... Signed a contract extension with the Cowboys on August 3, 2011... Signed with the Washington Redskins as an unrestricted free agent on March 14, 2014.

PRO

Joined the Redskins in March 2014 as one of the Redskins' most high-profile acquisitions in free agency... Former rotational defensive lineman who turned into one of the NFC East's most disruptive men in the trenches... Signed in Washington following a Pro Bowl season in 2013 in which he led Dallas with a career-high 11 sacks, including eight against divisional opponents... Enters 2014 having previously appeared in 119 career regular season games with 42 starts... As a Cowboy from 2006-13, compiled 205 tackles (143 solo), 27.0 sacks, seven passes defensed, four forced fumbles, four fumbles recovered and one interception.

YEAR-BY-YEAR

2014 (REDSKINS)

Made his Redskins debut at HOU (9/7), starting and compiling five tackles (four solo) with a pass defensed... Started and notched 2.5 sacks among the Redskins' team-record-tying 10 sacks vs. JAX (9/14)... Started at PHI (9/21) and made two solo tackles... Contributed a solo tackle in a start vs. NYG (9/25)... Started and added four assisted tackles vs. SEA (10/6)... Recorded an assisted tackle (a half-sack) in a start at ARI (10/12)... Started vs. TEN (10/19) and notched two tackles (one solo)... Started and contributed defensively to an overtime win in his return to DAL (10/27)... Made two solo tackles and contributed his fourth sack of the season in a start at MIN (11/2)... Started and recorded a solo tackle vs. TB (11/16).

2013 (COWBOYS)

Started all 15 games in which he played at defensive tackle... Posted a career-high 11 sacks, smashing his previous career high of 4.5 set in 2011... Became the first Cowboy other than DeMarcus Ware to lead Dallas in sacks alone since Greg Ellis in 2004... Posted eight sacks in NFC East play, tied with St. Louis' Robert Quinn for the second-most sacks against divisional opponents in the NFL... Finished with three tackles, three pressures and one sack vs. NYG (9/8)... Tied for third on the team with six tackles at KC (9/15) while adding one sack, one tackle for loss, two pressures and one pass breakup... Posted two tackles, three pressures and one sack – his third

consecutive game with a sack, the longest streak of his career - vs. STL (9/22) as part of a defense that yielded the Rams only 18 total yards in the first half... Finished with five tackles, one tackle for loss, two pressures and two pass breakups at SD (9/29)... Had four tackles and one pressure vs. DEN (10/6)... Finished with four tackles, one tackle for loss, two pressures, two sacks and a forced fumble vs. WAS (10/13)... Had seven tackles, one sack and four pressures as the defense held LeSean McCoy to 55 yards on 18 carries at PHI (10/20)... Recorded three tackles, two pressures and the lone sack for the team at DET (10/27)... Posted three tackles and one tackle for loss vs. MIN (11/3) before suffering a neck stinger early in the fourth quarter... Inactive at NO (11/10) with a neck strain... Had two tackles, two pressures and two sacks at NYG (11/24)... Finished with one tackle, one tackle for loss, and two pressures vs. OAK (11/28)... Posted two tackles and one pressure at CHI (12/9)... Had two tackles and a hurry vs. GB (12/15)... Made two tackles at WAS (12/22)... Registered his third multi-sack game of the season, dropping Nick Foles twice among his four tackles vs. PHI (12/29). Forced a fumble on a third quarter sack of Foles.

2012 (COWBOYS)

Started all 16 games for the first time in his career and finished fifth on the squad with a career-high 77 tackles. Was third with 4.0 sacks and 25 pressures and fourth with a career-high tying three tackles for losses... Had four tackles, one sack and two pressures in the opening win at NYG (9/5)... Finished the game at SEA (9/16) with seven tackles... Added five tackles and a pair of pressures in the home-opening win over TB (9/23)... Had five tackles against CHI (10/1), three with two pressures and a half sack at CAR (10/21) and five with two pressures against NYG (10/28)... Posted three tackles, one for a loss and led the team with a season-best three pressures at ATL (11/4)... Was in on two tackles, had three pressures and recovered a fumble in the end zone for a touchdown in the win at PHI (11/11)... Had a careerbest eight tackles, one pressure and a half sack split with Ware against CLE (11/18)... Added a sack, one pressure and six tackles on Thanksgiving Day against WAS (11/22)... Posted four tackles, two pressures and a sack in the come-from-behind win at CIN (12/9)... Had five tackles, a pass breakup and a pressure in the overtime win against PIT (12/16) before adding seven tackles, two for losses, three pressures and a breakup against NO (12/23)... Tied his career-high with eight tackles with one pressure in the season finale at WAS (12/30).

2011 (COWBOYS)

Started 10 of the 13 games he played and notched 36 tackles with three for losses while setting a career best with 4.5 sacks and intercepting his first career pass... His 4.5 sacks were third on the team... Started in place of Marcus Spears in the season opener at NYJ (9/11) and recorded four tackles, one tackle for a loss and one pressure... Started once again in the overtime win at SF (9/18) and had four tackles, one pressure and a pair of sacks - his first multi-sack game... Had one tackle in the home-opening win over WAS (9/26) before a calf injury sidelined him in the second quarter... Returned to the field at PHI (10/30) and had four tackles... In the win over SEA (11/6), intercepted his first career pass while adding a tackle, one tackle for a loss and a pass breakup... In the win over WAS (11/20), had two tackles, a sack, a tackle for a loss and three pressures... Had four tackles, two pressures and a sack at ARI (12/4)... Closed out the season at NYG (1/1/12) with a season-high six tackles, one pressure and a sack he split with Ware.

2010 (COWBOYS)

Played in 13 games with one start, totaling 17 tackles, a sack and two quarterback pressures while missing three games due to injury (groin)... Logged a season-high four tackles at WAS (9/12) in the season opener... Made his first career start at HOU (9/26) as the team opened in its nickel package, but did not record any statistics... Suffered a groin injury against NYG (10/25) in the second quarter and did not return... Missed the next three games against JAX (10/31), at GB (11/7) and at NYG (11/14) due to the injury... Returned to action against DET (11/21) and tied his season-best with four tackles along with one pressure, a sack and a fumble recovery.

2009 (COWBOYS)

In 16 games played, totaled 29 tackles, one sack, a career-high 27 quarter-back pressures - fifth on the team - and a pass breakup... Opened the season at TB (9/13) with two tackles, one pass breakup and tied for the team lead with three quarterback pressures... Recorded two tackles and recovered a fumble against CAR (9/28)... Played in his 50th career game at DEN (10/4) and notched two tackles... Registered season-highs in tackles (four) and quarterback pressures (four) against OAK (11/26)... Notched his lone sack of the season against PHI (1/3).

2008 (COWBOYS)

Registered career-highs in tackles (36) along with 15 quarterback pressures, one sack, a tackle for loss and a pass breakup while playing in all 16 contests... Posted a season-high five tackles at STL (10/19)... Recorded his lone sack of the season at PIT (12/7) and notched a season-high tying five tackles.

2007 (COWBOYS)

Played in all 16 games in the defensive line rotation recording 35 tackles, 2.0 sacks, three tackles for a loss, nine quarterback pressures and one forced fumble... Recorded his first sack of the season at BUF (10/8) along with three tackles, two pressures and a tackle for loss... Had his first career fumble recovery which he returned 27 yards for a touchdown following a Greg Ellis sack and forced a fumble of Tom Brady against NE (10/14). Also added one tackle for loss... Forced a fumble that was recovered by Bradie James that led to a field goal against MIN (10/21). Also had two tackles... Recorded a season-high and career-best seven tackles and one sack at WAS (12/30).

2006 (COWBOYS)

Played in 14 games as a rookie, missing two with an ankle sprain, and recorded 13 tackles, 2.5 sacks, one tackle for a loss and seven quarterback pressures... In his NFL debut at JAX (9/10), played mainly on third downs on the defensive line... Recorded his first defensive statistic against WAS (9/17), splitting a sack with Ellis on the final play of the game and added two quarterback pressures... Suffered a sprained ankle in the first half against HOU (10/15) causing him to miss the next two games... Recorded two quarterback pressures against IND (11/19) and helped limit the Colts to a season low 14 points... Had his first solo sack - a 10-yard takedown of Bruce Gradkowski - and two tackles against TB (11/23)... Posted a second quarter sack of Michael Vick on third down and added two tackles at ATL (12/16)... Against PHI (12/25) had a season-high three tackles... In his post-season debut at SEA (1/6) recorded one quarterback pressure.

COLLEGE

Finished his career at Grambling with 111 tackles, 31.5 tackles for a loss, and 18.5 sacks... Also had three passes defensed, 14 quarterback pressures and three blocked kicks... Recorded 65 tackles, including a season-high eight stops in three different games during his senior year... Played his first full season at defensive end as a junior and finished the year with 33 tackles, 10 tackles for a loss and 5.0 sacks... Also blocked two kicks and broke up one pass... As a sophomore, started at tight end and caught one pass for 14 yards and a two-point conversion before moving to defensive end midway

through the year... Finished the season with 13 tackles, 3.0 sacks and one pass breakup... Granted a medical redshirt after rupturing his right anterior cruciate ligament in 2002... Was ineligible as a true freshman because of NCAA academic requirements.

PERSONAL

Attended Jena (La.) H.S., where he lettered in football and basketball... As a senior, helped his team go 10-3 and earned all-state honors after catching 28 passes for 1,028 yards as a tight end... Majored in physical education at Grambling and hopes to become a head football coach... He and his wife, Natasha, have two sons, DiCarlos and Jason, Jr., and a daughter, Tamia.

		YEA	AR-	BY-Y	EA	R STA	ATS		
DEFE	NSE								
Year	Team	G	GS	Tack	Solo	Sack	PD	FF	FR
2006	Dal	14	0	15	11	2.5	0	0	0
2007	Dal	16	0	27	22	2	0	1	1
2008	Dal	16	0	17	11	1	0	0	0
2009	Dal	16	0	13	9	1	1	0	1
2010	Dal	13	1	13	9	1	0	0	1
2011	Dal	13	10	28	20	4.5	2	1	0
2012	Dal	16	16	51	27	4	1	0	1
2013	Dal	15	15	41	34	11	3	2	0
2014	Was	10	10	21	12	4	1	0	0
Caree	r	129	52	226	155	31	8	4	4
*Tackl	e stats acc	ording	to ST	ATS, LI	CC				
POST	SEASON								

1 031	SLASON								
Year	Team	G	GS	Tack	Solo	Sack	PD	FF	FR
2006	Dal	1	0	0	0	0	0	0	0
2007	Dal	1	0	2	1	0	0	0	0
2009	Dal	2	0	0	0	0	0	0	0
Caree	r	4	0	2	1	0	0	0	0


ADDITIONAL

Interceptions: 1 in 2011

FR Touchdowns: 1 in 2007, 1 in 2012

CAREER HIGHS

SINGLE-GAME	
Total Tackles:	7, twice, last time vs. Washington (12/30/12)
Solo Tackles:	6, twice, last time vs. Kansas City (09/15/13)
Sacks:	2, four times, last vs. Philadelphia (12/29/13)
Passes Defensed:	2, at San Diego (09/29/13)
Interceptions:	1, vs. Seattle (11/06/11)
Forced Fumbles:	1, four times, last vs. Philadelphia (12/29/13)
Fumble Recoveries:	1, four times, last vs. Philadelphia (11/11/12)
SINGLE-SEASON	
Total Tackles:	51 (2012)
Solo Tackles:	34 (2013)
Sacks:	11 (2013)
Passes Defensed:	3 (2013)
Forced Fumbles:	2 (2013)
Fumble Recoveries:	1 (Four times)



ADAM HAYWARD

LINEBACKER 6-1 | 240 DOB: 6/23/84



8TH NFL SEASON
PORTLAND STATE
MARINA H.S. (WESTMINSTER, CALIF.)

HONOR ROLL

Redskins Special Teams Captain (2014) Buccaneers Special Teams Captain (2011-13) 2010 Buccaneers Walter Payton Man of the Year

MILESTONES

NFL debut: 9/9/07 (at SEA)... First NFL start: 12/13/09 (vs. NYJ)... Redskins debut: 9/7/14 (at HOU)... First sack: 11/21/10 (at SF, Troy Smith)... First FR: 11/21/10 (at SF, Joshua Morgan)... First TD: 11/11/12 (vs. SD, blocked punt return)

TRANSACTIONS

Selected by the Tampa Bay Buccaneers in the sixth round (182nd overall) of the 2007 NFL Draft... Re-signed with the Buccaneers on August 1, 2011... Signed with the Washington Redskins as an unrestricted free agent on March 12, 2014.

PRO

Veteran special teams standout who agreed to terms with the Redskins on the first day of free agency in 2014... Enters the 2014 season having previously appeared in 107 games with 13 starts with Tampa Bay from 2007-13... Served as the Buccaneers' special teams captain for three years from 2011-13... Led Buccaneers in special teams tackles in five of the last six seasons in Tampa Bay... Established a single-season career high in special teams tackles in each of his first four seasons.

YEAR-BY-YEAR

2014 (REDSKINS)

Named by his teammates as special teams captain prior to his first season in Washington... Contributed on special teams at HOU (9/7), vs. JAX (9/14), at PHI (9/21), vs. NYG (9/25) and vs. SEA (10/6)... Played on defense in addition to special teams at ARI (10/12) and vs. TEN (10/19), recording an assisted tackle in both games... Contributed on special teams and played one defensive snap in an overtime win at DAL (10/27)... Played on defense and special teams at MIN (11/2)... Contributed on special teams vs. TB (11/16).

2013 (BUCCANEERS)

Elected special teams captain for a third consecutive season... Played in all 16 games for the fourth straight season, including two starts, and finished with 15 tackles on defense, including one for loss... Credited with a teamleading 11 tackles on special teams... Recorded two tackles, including one for loss, vs. PHI (10/13)... Registered one tackle on defense and two on special teams at SEA (11/3)... Recorded one special teams tackle in his 100th career game, vs. MIA (11/11)... Posted four tackles on defense and one on special teams vs. ATL (11/17)... Recorded first start of the season at DET (11/24), recording three tackles and a pass defensed... Notched one tackle on defense and one on special teams at CAR (12/1)... Registered one tackle on defense and one on special teams vs. BUF (12/8)... Recorded one tackle on defense and two on special teams vs. SF (12/15)... Posted one tackle on defense and one tackle on special teams at STL (12/22)... Started and tallied one tackle on defense and one on special teams at NO (12/29).

2012 (BUCCANEERS)

Served as the Buccaneers' special teams captain for second straight season... Played in all 16 games, making five starts and recording 15 tackles and two passes defensed... Recovered a blocked punt and returned it 29 yards for a touchdown in win vs. SD (11/11). Added two tackles on defense and one on special teams... Started at linebacker, making two tackles on defense and two on special teams in win at CAR (11/18)... Started at linebacker and posted season-high five tackles, including one for loss vs. ATL (11/25)... Posted four tackles, including one for loss, at NO (12/16)... Started vs. STL (12/23) and recorded two tackles and a pass defensed... Started in win at STL (12/30) and notched one tackle on defense and three on special teams.

2011 (BUCCANEERS)

Named as the Buccaneers' special teams captain... Appeared in all 16 games, starting two... Made 24 tackles (21 solo) on defense... Made first start of the season at NO (11/6)... Started vs. HOU (11/13) and posted a career-high eight tackles (seven solo) on defense.

2010 (BUCCANEERS)

Played in all 16 games with three starts... Posted a career-high 20 special teams tackles... Compiled 18 defensive tackles (13 solo), two passes defensed and one sack... Started in Week 11 at SF (11/21) and made two solo tackles. Also recorded the first sack of his career by dropping Troy Smith for a three-yard loss and notched his first fumble recovery of his career on the team's first defensive possession... Recovered a fumble on the opening kick of the second half at WAS (12/12).

2009 (BUCCANEERS)

Appeared in 15 games and made his first NFL start in Week 14 vs. NYJ (12/13)... Ranked third on the team with 15 special teams tackles... Made 13 tackles (10 solo) on defense.

2008 (BUCCANEERS)

Played in all 16 games in his second NFL season... Tied for fourth on the team with 12 special teams tackles.

2007 (BUCCANEERS)

Appeared in 12 games as a rookie... Made his NFL debut at SEA (9/9).

COLLEGE

Played in 22 games with 11 starts for Portland State (2005-06), earning All-American and unanimous All-Big Sky Conference honors for his performance at strongside linebacker... Totaled 123 tackles, 11.0 sacks, 19.0 tackles for loss and seven passes defensed while forcing four fumbles and recovering another with the Vikings... As a senior, was named the league's Defensive Player of the Year... Spent three years at Colorado State (2002-04) before transferring to Portland State... Majored in business administration.

PERSONAL

Attended Marina H.S. in Westminster, Calif... Earned all-region honors from PrepStar and was a two-time all-league choice... Posted 90 tackles, including 10 stops for losses, 6.0 sacks, five forced fumbles, three fumble recoveries and two interceptions as a senior... Has traveled to Bahrain, Italy, South Korea, the Persian Gulf, and Spain to greet and visit with U.S. troops

stationed overseas... Married to the former Angela Rumore. The couple has one daughter, Jaslyn Faye... Born Adam Hayward on June 23, 1984 in Long Beach, Calif.

COMMUNITY

Was extremely active in the community in his seven years in Tampa... Named the Buccaneers' 2010 Man of the Year for his leadership on and off the field and efforts to make a difference in the community... Sponsored the "Hayward's Huddle for Hope" Front Row Fans section to provide a special gameday experience at Raymond James Stadium for local charities... In October 2012, served dinner to breast cancer patients and families staying at the American Cancer Society's Hope Lodge... Hosted pediatric cancer patients at the Buccaneers' "Wall of Hope" celebration in September 2012... In June 2012, visited the Highland Pines Cougars youth football program to lead children through football drills and help present thousands of dollars in new sporting equipment that vandals had stolen from the league... Presented a \$5,000 donation on behalf of the Buccaneers to My Hope Chest, nonprofit organization that assists uninsured women with reconstructive surgery post-mastectomy, in October 2011... Named the 2010 Ambassador for the Florida Suncoast Affiliate of Susan G. Komen for the Cure for filming public service announcements, serving as the Honorary Chair for Komen's Pink Tie Gala in May 2010 and serving as Honorary Chair for Komen's Race for the Cure in October 2010, which raised more than \$1 million for breast cancer research... Presented a \$5,000 donation on behalf of the Buccaneers to Faces of Courage, a nonprofit organization that provides life-enriching experiences to families touched by cancer, in October 2010... Participated in the Buccaneers' second, third, fourth and fifth annual Day of Giving events, surprising 30 needy families with gifts, tickets and a shopping spree in December 2008-11... Distributed 400 Thanksgiving meals to underprivileged families with former teammate Ryan Nece at University Area Community Center in November 2010... Served as a celebrity escort to young women fighting cancer in the Fashion Funds the Cure fashion show to benefit the Pediatric Cancer Foundation in March 2010 and February 2012... Has done mission work in Haiti.

		YE	AR-	BY-Y	EAF	R STA	ΓS					
DEFE	NSE											
Year	Team	G	GS	Tack	Solo	Sack	INT	PD				
2007	TB	12	0	6	3	0	0	0				
2008	TB	16	0	5	5	0	0	0				
2009	TB	15	1	13	10	0	0	0				
2010	TB	16	3	18	13	1	0	2				
2011	TB	16	2	24	21	0	0	0				
2012	TB	16	5	18	13	0	0	2				
2013	TB	16	2	15	10	0	0	1				
2014	Was	10	0	2	0	0	0	0				
Caree	r	117	13	101	75	1	0	5				
ADDI Fumb	*Tackle stats according to STATS, LLC ADDITIONAL Fumbles Forced-Recovered: 0-2 in 2010 Touchdowns: 1 in 2012 (blocked punt return)											
POST	SEASON											
Year 2007	Team TB	G 1	GS 0	Tack 0	Solo 0		PD FI	F FR 0				
Caree	r	1	0	0	0	0	0 0	0				

CABEED	TITATIO
CAREER	HIGHS

SINGLE-GAME	
Total Tackles:	8 , vs. Houston (11/13/11)
Solo Tackles:	7, vs. Houston (11/13/11)
Sacks:	1, at San Francisco (11/21/10)
Passes Defensed:	2, five times, last at Detroit (11/24/13)
Fumble Recoveries:	1, twice, last at Washington (12/12/10)
SINGLE-SEASON	
Total Tackles:	24 (2011)
Solo Tackles:	21 (2011)
	. ()



ROY HELU, JR.

RUNNING BACK 5-11 | 215 DOB: 12/7/88



4th NFL Season Nebraska San Ramon Valley H.S. (Ft. Danville, Calif.)

HONOR ROLL

PFW/PFWA All-Rookie Team (2011)

MILESTONES

NFL debut: 9/11/11 (vs. NYG)... First rushing TD: 11/27/11 (at SEA, 28 yards)... First 100-yard rushing game: 11/27/11 (at SEA, 108 yards)... First reception: 9/18/11 (vs. ARI, 33 yards from Rex Grossman)... First receiving TD: 1/1/12 (at PHI, 47 yards from Rex Grossman)

TRANSACTIONS

Selected by the Washington Redskins in the fourth round (105th overall) of the 2011 NFL Draft.

PRO

Enters 2014 having played in 34 games, starting five... Rushed 215 times for 916 yards (4.3 avg.) and caught 87 passes for 675 yards (7.8 avg.) in his first three seasons (2011-13)... Holds Redskins record for receptions in a single game (14, vs. SF in 2011)... Has three 100-yard rushing games and one 100-yard receiving game in his five career starts through 2013... Named to the 2011 Pro Football Weekly/Pro Football Writers Association All-Rookie Team.

YEAR-BY-YEAR

2014 (REDSKINS)

Gained 46 yards on four carries (11.5 avg.) and caught two passes for 15 yards (7.5 avg.) at HOU (9/7)... Carried eight times for 25 yards (3.1 avg.) and caught two passes for 11 yards (5.5 avg.) vs. JAX (9/14)... Rushed once for a one-yard touchdown and caught one pass for a career-long 55-yard reception at PHI (9/21)... VS. NYG (9/25), led the Redskins in receptions (five) and receiving yards (78), marking the first time a running back led the team in receiving yards since he did so in Week 17 of the 2011 season. Recorded a 36-yard reception, giving him receptions of 30-plus yards in consecutive games for the first time in his career. Also added two carries for eight yards... Caught five passes for 59 yards and had two rushes for -1 yard vs. SEA (10/6)... Rushed three times for 26 yards and caught two passes for 40 yards at ARI (10/12). Recorded a 33-yard reception to become the first Redskins running back in records available dating back to 1994 to record a reception of at least 30 yards in three games in a single season... Rushed five times for 29 yards (5.8 avg.) and caught three passes vs. TEN (10/19).... Gained 29 yards on five carries (5.8 avg.) and caught two passes for 14 yards (7.0 avg.) in an overtime win at DAL (10/27)... Recorded four receptions for 46 yards (11.5 avg.) and three carries for six yards at MIN (11/2)... Caught six passes for 57 yards including a 30-yard touchdown reception — his first since Week 17 of the 2011 season — vs. TB (11/16).

2013 (REDSKINS)

Played in all 16 games for Washington as a supplement to starter Alfred Morris... Rushed 62 times for 274 yards with four rushing touchdowns and caught 31 passes for 251 yards... Tied a team record with three rushing touchdowns against the Bears in Week 7... Had one carry for five yards and an 11-yard reception vs. PHI (9/9)... Caught one pass for two yards at

GB (9/15)... Caught three passes for 35 yards (11.7 avg.) vs. DET (9/22)... Rushed 13 times for 41 yards (3.2 avg.) and scored his first rushing touchdown of the season at OAK (9/29). Also added two receptions for 43 yards (21.5 avg.)... At DAL (10/13), rushed six times for 42 yards (7.0 avg.) and added four receptions for 35 yards (8.8 avg.)... Vs. CHI (10/20), carried 11 times for 41 yards and tied a Redskins record with three rushing touchdowns... Gained 11 yards on five carries (2.2 avg.) and caught a 14-yard pass at DEN (10/27)... Recorded two carries for 23 yards (11.5 avg.) and caught one pass for six yards vs. SD (11/3)... Rushed twice for eight yards (4.0 avg.) and caught three passes for 23 yards (7.7 avg.) at MIN (11/7)... Rushed three times for 39 yards (13.0 avg.) and caught three passes for 11 yards (3.7 avg.) at PHI (11/17)... Gained 26 yards on seven carries (3.7 avg.) and caught a pass for seven yards vs. SF (11/25)... Rushed four times for six yards (1.5 avg.) and caught four passes for 34 yards (8.5 avg.) vs. NYG (12/1)... Rushed once for five yards and caught one pass for two yards vs. KC (12/8)... Rushed three times for five yards and caught one pass for four yards at ATL (12/15)... Caught two passes for five yards and had one rush for -2 yards vs. DAL (12/22)... Rushed three times for 24 yards (8.0 avg.) and caught two passes for 14 yards (7.0 avg.) at NYG (12/29).

2012 (REDSKINS)

Played in three games before being placed on the Reserve/Injured list with an Achilles injury on Sept. 26... Saw action at running back, rushing twice for two yards (1.0 avg.) and caught three passes for 25 (8.3 avg.) in a season-opening win at NO (9/9)... Caught one pass for no yards in limited action at running back at STL (9/16)... Caught three passes for 28 yards as a reserve running back vs. CIN (9/23).

2011 (REDSKINS)

Appeared in 15 games with five starts as a rookie... Earned Pro Football Weekly/Pro Football Writers Association All-Rookie Team honors after a season in which he ran 151 times for 640 yards (4.2 avg.) and had 49 receptions for 379 yards (7.7 avg.)... Scored two touchdowns on the ground and one through the air... Had one carry for two yards (2.0 avg.) vs. NYG (9/11) in his first career game... Saw action at running back vs. ARI (9/18) and had 10 carries for 74 yards (7.4 avg.), while also catching three passes for 38 yards (12.7 avg.)... At STL (10/2), had eight carries for 35 yards (4.4 avg.)... Vs. PHI (10/16), had two carries for six yards (3.0 avg.), while also recording two receptions for 11 yards (5.5 avg.)... Saw action at running back at BUF (10/30) and recorded three receptions for 20 yards (6.7 avg.)... Earned first career start vs. SF (11/6) and had ten carries for 41 yards (4.1 avg.). Also recorded a franchise-record 14 receptions for 105 yards (7.5 avg.). The 14 receptions were the most by any NFL running back in a single game in 2011... At MIA (11/13), had six carries for 41 yards (6.8 avg.), including his then-longest rush of the season for 21 yards, while also recording three receptions for 13 yards (4.3 avg.)... Vs. DAL (11/20), had eight carries for 35 yards (4.4 avg.) and caught two passes for three yards (1.5 avg.)... Started at SEA (11/27) and carried the ball 23 times for 108 yards (4.7 avg.) and recorded seven receptions for 54 yards (7.7 avg.). Helped spur a comeback win with a 28-yard fourth quarter touchdown run in which he hurdled a defender near the line of scrimmage... Started vs. NYJ (12/4) and carried the ball 23 times for 100 yards (4.3 avg.) and a touchdown. He became the first Redskins rookie since Reggie Brooks in Weeks 10-11 in 1993 to rush for more than 100 yards in consecutive games. He also had four catches for 42 yards (10.5 avg.)... Started vs. NE (12/11) and carried the ball a careerhigh 27 times for a career-high 126 yards (4.7 avg.). He became the first rookie running back in franchise history to post three consecutive games of more than 100 yards rushing. He also had two catches for six yards (3.0 avg.)... Started at NYG (12/18) and carried the ball 23 times for 53 yards (2.3 avg.) and recorded three receptions for 16 yards (5.3 avg.)... Was inactive vs. MIN (12/24)... At PHI (1/1/12), carried the ball four times for five yards (1.3 avg.) and caught two passes for 48 yards (24.0 avg.) and a touchdown. The 47-yard touchdown reception was a career-long and the longest by a rookie running back in team history... Led all NFL rookie running backs with 49 receptions... Finished with 1,019 combined rushing and receiving yards, the first time a Redskins rookie running back had reached 1,000 combined yards since Reggie Brooks in 1993.

COLLEGE

Played in 48 career games, making 28 starts and totaled 578 rushes for 3,404 yards (5.89 avg.) and 28 touchdowns at Nebraska (2007-10)... His 3,404 rushing yards rank 11th in Big 12 Conference history... Became the sixth Husker to rush for over 3,000 yards in his career and finished fourth on the school all-time rushing list... Also caught 54 passes for 501 yards (9.28 avg.)... As a senior, played in 14 games (12 starts) and rushed 188 times for 1,245 yards (6.62 avg.) and 11 touchdowns... Caught five passes for 46 yards... Set a school record rushing for 307 yards vs. Missouri... Earned All-Big 12 Conference second-team honors from The NFL Draft Report, the league's coaches and Fort Worth Star-Telegram... Served as a team captain and was named the squad's Most Valuable Player for the second consecutive season... As a junior was named second-team All-Big 12 Conference by The NFL Draft Report, the league's coaches, the Kansas City Star, Dallas Morning News and Rivals.com... Named Nebraska's Offensive MVP and a member of the Doak Walker Award and Maxwell Award Watch Lists... Started 14 games and ranked fourth in the conference with 220 carries for 1,147 yards (6.58 avg.) and 10 touchdowns... Finished third on the team with 19 receptions for 149 yards (7.84 avg.) and ranked second among the Huskers with 1,296 all-purpose yards... As a sophomore, appeared in 13 games, making two starts and earning All-Big 12 Conference honorable mention... Carried the ball 125 times for 803 yards (6.42 avg.) and seven touchdowns, while also catching 25 passes for 266 yards (10.64 avg.)... Played in seven games as a freshman, totaling 209 yards on 45 carries (4.64 avg.)... Earned Academic All-Big 12 Conference and Big 12 Commissioner's Spring and Fall Academic Honor Roll recognition in 2010.

PERSONAL

Attended San Ramon Valley H.S., where he earned All-East Bay League honors in each of his final two seasons... Totaled 181 rushes for 1,085 yards (5.99 avg.), 11 touchdowns and 20 catches for 280 yards (14.0 avg.) and one touchdown, while guiding his team to a 10-2 record... As a junior, rushed for 1,526 yards and 19 touchdowns on 186 carries (8.2 avg.) and caught 30 passes for 500 yards and four touchdowns... Volunteered at the annual All-Star Survivors Celebration for women battling cancer in 2013 at Redskins Park... In 2011, worked with the Washington Redskins Charitable Foundation to speak to students about the importance of good health and lead kids in fitness activities as part of NFL's PLAY 60 campaign, helping kids get 60 minutes of exercise a day... Was a regular participant in Nebraska's community outreach activities working with numerous FCA activities, as well as volunteering at Elliot Elementary School as part of the Huskers' team hospital visits... Hobbies include playing tennis and bowling and enjoys field games such as bocce ball and board games such as Settlers of Catan... Is an avid soccer fan, particularly of Tottenham Hotspur of the English Premier League... Married his best friend, Danielle, in 2011.

	YEA	AR-	BY-	YEA	R ST	TATS		
RUSH	IING							
Year	Team	GP	GS	Att	Yds	Avg	Lg	TD
2011	Was	15	5	151	640	4.2	28t	2
2012	Was	3	0	2	2	1	1	0
2013	Was	16	0	62	274	4.4	24	4
2014	Was	10	0	33	169	5.1	18	1
Caree	r	44	5	248	1085	4.4	28t	7
RECE	IVING							
Year	Team	GP	GS	No	Yds	Avg	Lg	TD
2011	Was	15	5	49	379	7.7	47t	1
2012	Was	3	0	7	45	6.4	21	0
2013	Was	16	0	31	251	8.1	28	0
2014	Was	10	0	32	366	11.4	55	1
Caree	r	44	5	119	1041	8.7	55	2
	TIONAL les-Lost: 2-2 in	2011, 2	2-0 in	2013,	2-1 in 2	2014		

CAREER HIGHS

CINCLE CAME	
SINGLE-GAME	
Carries:	27, vs. New England (12/11/11)
Rushing Yards:	126, vs. New England (12/11/11)
Long (Rushing):	28t, at Seattle (11/27/11)
Rushing Touchdowns:	3, vs. Chicago (10/20/13)
Receptions:	14, vs. San Francisco (11/06/11)
Receiving Yards:	105, vs. San Francisco (11/06/11)
Long (Receiving):	55, at Philadelphia (09/21/14)
Receiving Touchdowns:	1, at Philadelphia (01/01/12)



DESEAN JACKSON

WIDE RECEIVER 5-10 | 178 DOB: 12/1/86



7th NFL Season California Long Beach (Calif.) Polytechnic H.S.

HONOR ROLL

Three-time Pro Bowler (2009, 2010, 2013 seasons) The Sporting News All-Pro First Team (2009) Associated Press All-Pro Second Team (2009)

MILESTONES

NFL debut: 9/7/08 (vs. STL)... First NFL start: 9/7/08 (vs. STL)... Redskins debut: 9/7/14 (at HOU)... First reception: 9/7/08 (vs. STL, 47 yards from Donovan McNabb)... First receiving TD: 9/28/08 (at CHI, 22 yards from Donovan McNabb)... First multi-receiving TD game: 10/13/13 (at TB, 2)... First 100-yard receiving game: 19/7/08 (vs. STL, 106 yards)... First 150-yard receiving game: 12/13/09 (at NYG, 178 yards)... First 200-yard receiving game: 12/12/10 (at DAL, 210 yards)... First rushing attempt: 9/21/08 (vs. PIT, one yard)... First rushing touchdown: 11/9/08 (vs. NYG, nine yards)... First punt return: 9/7/08 (eight yards)... First punt return touchdown: 10/5/08 (68 yards)... First kick return: 9/21/08 (vs. PIT, 12 yards)

TRANSACTIONS

Selected by the Philadelphia Eagles in the second round (49th overall) of the 2008 NFL Draft... Designated Eagles' franchise player on March 1, 2012... Re-signed with the Eagles on March 14, 2012... Released by the Eagles on March 28, 2014... Signed with the Washington Redskins on April 2, 2014.

PRO

Driven competitor who is one of the league's most explosive playmakers... Three-time Pro Bowler in 2009, 2010 and 2013 and became the first player in NFL history to earn a Pro Bowl berth at two positions in 2009... Joined the Redskins as a free agent in the 2014 offseason after having previously appeared in 87 regular season games with 86 starts... In his first six seasons with Philadephia, amassed 356 receptions for 6,117 yards (17.2 avg.) with 32 receiving touchdowns and 57 rushing attempts for 373 yards (6.5 avg.) and three rushing touchdowns. Also returned 131 punts for 1,294 yards (9.9 avg.) with four touchdowns and has added 29 yards on four kick returns in that span... Became one of only two players in NFL history to have recorded a rushing touchdown, receiving touchdown and punt return touchdown in each of his first three seasons, joining Dick Todd, who accomplished the feat with the Redskins from 1939-41... Scored 18 total touchdowns covering 50 yards or more, the most in the NFL, since entering the league in 2008.

YEAR-BY-YEAR

2014 (REDSKINS)

Started in his Redskins debut at HOU (9/7), catching eight passes for 62 yards (7.8 avg.)... Started and caught one pass for 19 yards vs. JAX (9/14) before exiting with an injury... Started in his return to PHI (9/21) and posted a then-season-high 117 receiving yards on four receptions including an 81-yard bomb for a touchdown. The 100-yard receiving game was the 21st of his career and his first with the Redskins. Combined with Pierre Garçpm to become the first two Redskins receivers to accumulate 100 receiving yards in the same game for the first time since Laveranues Coles (180) and Rod Gardner (118) accomplished the feat at Atlanta on Sept. 13, 2003... Caught

one pass for nine yards vs. NYG (9/25)... Posted a season-high 157 receiving yards on five receptions with a 60-yard touchdown vs. SEA (10/6)... Started and caught three passes for 115 yards including a 64-yard touchdown at ARI (10/12). Was his 20th career total touchdown of 50 yards or more, passing teammate Santana Moss for sole possession of the 10th-most total touchdowns of 50-plus yards in the NFL since the 1970 merger, joining Jerry Rice, Randy Moss, Terrell Owens, Steve Smith, Joey Galloway, Ken Burrough, Devin Hester, Mel Gray and Stanley Morgan as the only players to score 20 total touchdowns of 50 yards or more since the merger. Became the first member of the Redskins to record three 50-plus-yard total touchdowns in a season since Santana Moss in 2008... Started vs. TEN (10/19), catching three passes for 49 yards (16.3 avg.) and drawing a fourth quarter pass interference call to set up Kai Forbath's game-winning 22-yard field goal... Caught six passes for a game-high 136 yards in an overtime win vs. DAL (10/27)... Started and recorded a game-high 120 receiving yards on four receptions and caught one receiving touchdown at MIN (11/2). Became the first member of the Redskins to record five 100-yard receiving games in the first nine games of a season since Pro Football Hall of Famer Bobby Mitchell in 1962. Recorded four 100-yard games in a five-game span for the first time in his career... Started and caught four passes for 35 yards and added a two-yard rush vs. TB (11/16).

2013 (EAGLES)

Earned Pro Bowl honors for the third time in his career after logging career highs in receptions (82), yards (1,332), touchdowns (9) and 100-yard games (five). Played in all 16 games, starting all 16 for the first time in his career... Ranked ninth in the NFL in both yardage and yards per catch (16.2)... Marked his third 1,000-yard season... His 82 catches were fourth-most in team history... Grabbed seven passes for 104 yards, including a 25-yard TD pass from Vick at WAS (9/9)... Snagged nine passes vs. SD (9/15) for 193 yards and a touchdown, tying Tommy McDonald (five) for the most 150+ yard receiving games in team history... Earned NFC Offensive Player of the Week honors with a seven-catch, 132-yard and one-touchdown performance at NYG (10/6)... Posted a career-high two TD receptions at TB (10/13), both from Nick Foles... Led team with 150 yards on five catches at OAK (11/3), including a 46-yard touchdown from Foles and a 59-yard grab to set up another touchdown... Grabbed a 55-yard touchdown pass from Foles at GB (11/10) after the ball deflected off the hands of two Packers defensive backs... Recorded a 19-yard touchdown reception from Foles vs. DET (12/8)... Recorded a career-high 10 catches for 195 yards and a touchdown at MIN (12/15).

2012 (EAGLES)

Played in 11 games, starting all 11... Caught 45 passes for 700 yards with two touchdowns... Recorded seven receptions for 114 yards, including a 49-yarder vs. BAL (9/16)... Hauled in six passes for 99 yds. vs. NYG (9/30), including a 19-yard touchdown... Snared a 77-yard touchdown pass from Michael Vick at NO (11/5) as part of a 100-yard night.

2011 (EAGLES)

Played in 15 games, starting all 15... Led the Eagles with 961 receiving yards and teamed with Jeremy Maclin and Brent Celek to become the first trio of Eagles to each post 800+ yards in team history... Posted 102 receiving yards on six catches at STL (9/11), including a six-yard touchdown from Vick... Racked up a season-high 171 yards on six catches vs. SF (10/2), including grabs of 61 and 45 yards from Vick... At NYG (11/20), set up a FG with a

32-yard catch from Vince Young, set up a touchdown with a 51-yard punt return, and set up the game-winning touchdown with a 10-yard catch and run from Young on 3rd-and-4... Hauled in a 34-yard touchdown pass from Vick at MIA (12/11)... 62-yard touchdown from Michael Vick vs. WAS (1/1) was his longest of the season, as he totaled four catches for 86 yards in the game.

2010 (EAGLES)

Started all 14 games in which he appeared... Led the Eagles with 1,056 receiving yards and led the NFL with a 22.5 yards per catch average... Grabbed a 45-yard touchdown pass from Vick at DET (9/19) as part of a 135-yard receiving day. Also caught a 53-yard bomb from Vick to set up another touchdown... Racked up 153 receiving yards (five catches) at JAX (9/26), including a 61-yard catch and run for a touchdown from Vick... Scored on a 31-yard rush and a 34-yard reception in the first quarter vs. ATL (10/17). Became the first WR to post a rushing and receiving touchdown in each of his first three NFL seasons since Jerry Rice (1985-87)... Piled up 109 receiving yards (seven catches) vs. IND (11/7), including a nine-yard touchdown and a 58-yard grab from Vick... Snagged an 88-yard touchdown from Vick on first play at WAS (11/15), the longest opening play from scrimmage in team history... Broke a fourth quarter tie in consecutive games at DAL (12/12) and at NYG (12/19).

2009 (EAGLES)

Played in 15 games, starting all 15... Averaged 52.8 yards per score in 2009, the highest in NFL history among players with at least 10 touchdowns in a season, breaking a record set by Chicago's Harlon Hill (50.6 in 1956)... Led the NFL with a 15.2 punt return average, the fourth-highest single-season average in team history. Also returned two punts for touchdowns, tying Brian Westbrook for the most by an Eagle in a season... His 18.6 yards per catch average finished second in the NFL among players with 30+ receptions... Posted a then-career high in receiving yards (1,156), fourth-most in the NFC... His nine touchdowns and 1,156 receiving yards were the highest totals by an Eagle since Terrell Owens' 14 touchdowns and 1,200 yards in 2004... Garnered five NFC honors in the regular season: NFC Special Teams POW at CAR (9/13) and at NYG (12/13), NFC Offensive POW at WAS (10/26) and NFC Special Teams POM in September and December... Had five 100-yard games in 2009... Garnered NFC Special Teams POM honors in December with a 14.4-yard punt return average and a 72-yard punt return for a touchdown at NYG (12/13)... Notched NFC Special Teams POM honors in Sept. with a 22.2 punt return average and an 85-yard punt return for a touchdown vs. CAR (9/13)... Earned NFC Special Teams POW honors at NYG (12/13) when he had a 72-yard punt return for a touchdown, his second of the season and the third of his career to set a new team record. Also had a 60-yard touchdown reception and posted a career-high 178 yards... Earned NFC Offensive POW honors at WAS (10/26) with a careerlong 67-yard rushing touchdown on the game's opening drive. Also caught a 57-yard touchdown pass from Donovan McNabb, becoming the second player in team history to have a rushing and receiving touchdown of 50+ yards in the same game (Bosh Pritchard vs. WAS on 10/23/49)... Earned NFC Special Teams POW honors for his performance at CAR (9/13) when he broke an 85-yard punt return for a touchdown, the second of his career and the second-longest in team history (Vai Sikahema, 87 yards on 11/22/92 at NYG). His 106 punt return yards that day was the 3rd-highest total in franchise history behind Vai Sikahema (111) and Reno Mahe (108)

2008 (EAGLES)

Played in all 16 games, starting 15... Led the team and finished second among all NFL rookie receivers in receptions (62) and receiving yards (912) in 2008... Scored touchdowns via rushing, receiving and punt return in 2008, becoming the 12th player in Eagles history to achieve that feat and the first since RB Brian Westbrook in 2003... Started in his NFL debut vs. STL (9/7) and recorded six catches for 106 yards - the second-highest total in team history for a rookie... Eclipsed the 100-yard receiving mark in each of his first two games (9/7 vs. STL., 9/15 at DAL), making him only the sec-

ond player in NFL history to start a career with two consecutive 100-yard games (Eagles WR Don Looney, 1940)... Snagged his first-career touchdown, a 22-yarder from Donovan McNabb, to go along with five receptions for 71 yards at CHI (9/28)... Scored his first-career punt return touchdown on a 68-yard return in the first quarter vs. WAS (10/5)... Scored his first-career rushing touchdown on a nine-yard direct snap vs. NYG (11/9)... Recorded a 21.8-yard average on five punt returns, including returns of 62 and 30 yards in a playoff win in the NFC Wild Card Round at MIN (1/4). His 109 punt return yards were the most ever in an Eagles postseason game and his 62-yard return was the second-longest in Eagles postseason history... Scored his first-career postseason touchdown on a 62-yard pass from Donovan McNabb in the NFC Championship game at ARI (1/18).

COLLEGE

Played collegiately at California from 2005-07, appearing in 36 games with 34 starts... Recorded 162 career receptions for 2,423 yards (15.0 avg.) with 22 receiving touchdowns and added 24 rushing attempts for 199 yards (8.3 avg.) and one rushing touchdown. Also returned 38 career punts for 633 yards (16.7 avg.) with six touchdowns... As a junior in 2007, caught 65 passes for 762 yards (11.7 avg) and six touchdowns en route to first-team AFCA All-American honors. Added All-Pac-10 Conference second-team honors as a receiver and punt returner, gaining 132 yards and a TD on 11 carries (12.0 avg) and returning 12 punts for 129 yards (10.8 avg)... Captured the inaugural Randy Moss Award as the top return man in the nation and earned consensus All-American honors as a returner in 2006, leading the NCAA with an 18.2-yard average and school and league season-records with four touchdowns on 25 punt returns for a school-record 455 yards... Was named first-team All-Pac 10 Conference as a receiver and punt returner after starting all 13 games at receiver, hauling in 59 passes for a careerhigh 1,060 yards (18.0 avg) and nine touchdowns... As a true freshman in 2005, started 10 of 11 games at receiver, finishing with 38 catches for 601 yards (15.8 avg) and seven TDs.

PERSONAL

Attended Long Beach (Calif.) Polytechnic H.S, where he received the 2004 Glenn Davis Award from the Los Angeles Times as Southern California's Player of the Year... Registered 60 receptions for 1,075 yards and scored 15 total touchdowns as a senior in leading his team to a CIF Southern Section championship. Also played emergency defensive back in section title game against Los Alamitos H.S. and recorded two interceptions, including one he returned 68 yards for a touchdown... Earned U.S. Army All-American Bowl Most Valuable Player honors in San Antonio after he caught seven passes for 141 yards and passed for a 45-yard touchdown... Created The DeSean Jackson Foundation for Pancreatic Cancer in honor of his father, Bill, who passed away from pancreatic cancer in 2009. The foundation raises money and awareness and also works to improve the quality of life for patients and their immediate family members... In 2011, when then-13-year-old Nadin Khoury made a brave appearance on "The View" to tell his story of being beaten by six older students to a national TV audience, Jackson made it a point to visit him on set and lift his spirits. Jackson regularly speaks with Nadin and took him to the ESPYs as a special guest... Graced the cover of EA Sports NCAA Football 2009... In 2011, took part in a Nike and Foot Locker TV ad along with NBA stars Amar'e Stoudemire and Chris Bosh. Also appeared with Ray Lewis, Shawne Merriman and Tony Gonzalez on a Funny or Die web show entitled "Field of Dreams2: NFL Lockout with Taylor Lautner"... In 2010, was joined by Dwight Howard, Chris Johnson, Tyson Gay, Maurice Greene and Shaquille O'Neal in a relay race on an episode of ABC's "Shaq Vs."... Majored in social welfare... Is the founder and CEO of Jaccpot Records and has five artists in that record label company as of the 2014 offseason... Has four older brothers who all played football in college — Byron (San Jose St.), Derrick (Idaho St.), Travis (Utah St.) and Jay (Santa Monica Junior College). Also has an older sister, Adreea... Born on Dec. 1, 1986.

		3Y-Y		K DI			
RECEIVING	CD	CC	NIa	v.i.	A	T ~	TD
Year Team	GP		No	Yds	Avg	Lg	TD
2008 Phi	16		62	912	14.7	60	2
2009 Phi	15		62	1156	18.6	71t	9
2010 Phi	14		47	1056		91t	6
2011 Phi	15		58	961	16.6		4
2012 Phi 2013 Phi	11 16		45	700	15.6	77t	2 9
2013 Pili 2014 Was	10		82 40	1332 819	16.2 20.5	61t 81t	4
Career	97		396	6936		91t	36
Career	91	74	390	0930	17.3	911	30
RUSHING							
Year Team	Rush	Yds	Av	g L	g T	D	
2008 Phi	17	96	5.6				
2009 Phi	11	137					
2010 Phi	16	104					
2011 Phi	7	41	5.9				
2012 Phi	3	-7	-2.		0		
2013 Phi	3	2	0.7		0		
2014 Was	3	-2	-0.				
Career	60	371	6.2	2 67	7t 3		
KICK RETURN							
Year Team	KR	Yds	Av	g Lg	g T	D	
2008 Phi	1	12	12	12			
2009 Phi	1	0	0	0	0		
2010 Phi	0	0	-	-	0		
2011 Phi	1	7	7	7	0		
2012 Phi	0	0	-	-	0		
2013 Phi	1	10	10	10	0		
Career	4	29	7.3	3 12	2 0		
PUNT RETURN							
Year Team	PR	Yds	Av	g L	T	D	
2008 Phi	50	440		-	-		
2009 Phi	29	441	15.	.2 85	it 2		
2010 Phi	20	231					
2011 Phi	17	114			. 0		
2012 Phi	1	-3	-3	-3	0		
2013 Phi	14	71	5.1	. 32	0		
Career	131	129	4 9.9				
ADDITIONAL Fumbles-Lost: 4-2 in 2	1000 2	1 :- 2	000 4	1 : 2	010 1	1 : 1	0011 1

I	POSTSEAS	ON	YEA	R-E	SY-Y	YEAR	STA	ATS				
POST	POSTSEASON RECEIVING											
Year	Team	GP	GS	Rec	Yds	Avg	Lg	TD				
2008	Phi	3	3	11	207	18.8	62t	1				
2009	Phi	1			14	4.7	6	1				
2010	Phi	1	1	2	47	23.5	28	0				
2013	Phi	1	1	3	53	17.7	40	0				
Caree	r	6	6	19	321	16.9	62t	2				
POST	POSTSEASON PUNT RETURN											
Year	Team	PR	Yd	s A	vg l	Lg Tl	D					
2008	Phi	7	122	2 17	'.4 <i>6</i>	52 0						
2009		2	9	4.	5 8	3 0						
2010	Phi	1	14	14	.]	14 0						
2013		1	29	29) 2	29 0						
Caree	r	11	17	4 15	5.8	52 0						
ADDI	TIONAL POST	SEAS	ON									
Fumb	les-Lost: 1-1 in 2	2008										
2008:	1 rush, 2 yards (2.0 av	g.)									

2006: 1 1usii, 2 yaius (2.0	avg.)
C	AREER HIGHS
SINGLE-GAME	
Receptions:	10, at Minnesota (12/15/13)
Receiving Yards:	210, at Dallas (12/12/10)
Long (Receiving):	91t, at Dallas (12/12/10)
Receiving Touchdowns:	2, at Tampa Bay (10/13/13)
	3, three times, last vs. Indianapolis (11/07/10)
Rushing Yards:	67, at Washington (10/26/09)
Long (Rushing):	67t, at Washington (10/26/09)
Rushing Touchdowns: Punt Returns:	1, three times, last vs. Atlanta (10/17/10)
Punt Returns: Punt Return Yards:	8, vs. St. Louis (09/07/08)
Long (Punt Return):	106, at Carolina (09/13/09) 85t, at Carolina (09/13/09)
	ns: 1, four times, last at NY Giants (12/19/10)
runt Keturn Touchdown	1, 10df tillies, last at 1v1 Glafits (12/19/10)
SINGLE-SEASON	
Receptions:	82 (2013)
Receiving Yards:	1,332 (2013)
Receiving Touchdowns:	9 (2009 and 2013)
Receiving Average:	22.5 (2010)
Carries:	17 (2008)
Rushing Yards:	137 (2009)
Rushing Touchdowns:	1 (2008, 2009, 2010)
Rushing Average:	12.5 (2009)
Punt Returns:	50 (2008)
Punt Return Yards:	441 (2009)
Punt Return Average:	15.2 (2009)
Punt Return Touchdown	ns: 2 (2009)



JARVIS JENKINS

DEFENSIVE END 6-4 | 315 DOB: 4/24/88



4TH NFL SEASON CLEMSON D.W. DANIEL H.S. (CLEMSON, S.C.)

MILESTONES

NFL debut: 9/9/12 (at NO)... First start: 9/23/12 (vs. CIN)... First sack: 11/17/13 (at PHI, half-sack of Nick Foles)... First full sack: 11/25/13 (vs. SF, Colin Kaepernick)... First postseason FR: 1/6/13 (vs. SEA, Marshawn Lynch)

TRANSACTIONS

Selected by the Washington Redskins in the second round (41st overall) of the 2011 NFL Draft.

PRO

Former second-round pick who enters 2014 having previously appeared in 28 games with 19 starts... After missing rookie season with a knee injury sustained in the preseason in 2011, started in place of injured Adam Carriker beginning in Week 3 in 2012... Totaled 47 tackles (23 solo) with two sacks across the 2012-13 seasons.

YEAR-BY-YEAR

2014 (REDSKINS)

Made three solo tackles at HOU (9/7)... Started vs. JAX (9/14)... Started and contributed an assisted tackle in each game at PHI (9/21) and vs. NYG (9/25)... Registered four tackles (two solo) vs. SEA (10/6)... Started and contributed a solo tackle at ARI (10/12)... Started and recorded three tackles (one solo) vs. TEN (10/19)... Started in an overtime win at DAL (10/27), making three tackles (one solo)... Started and contributed two tackles (one solo) at MIN (11/2)... Started and made three solo tackles vs. TB (11/16).

2013 (REDSKINS)

Returned from a four-game suspension and appeared in his first game of the season in a reserve role at DAL (10/13)... Contributed on defense vs. CHI (10/20)... Had a solo tackle at DEN (10/27)... Recorded two tackles (one solo) vs. SD (11/3)... Started and registered two tackles (one solo) at MIN (11/7)... Started at PHI (11/17), adding four tackles (three solo) and the first half-sack of his career... Started vs. SF (11/25), recording two tackles including the first full sack of his career... Started and registered two assisted tackles vs. NYG (12/1)... Started and matched a career high with five tackles (four solo) vs. KC (12/8)... Had three assisted tackles and half a sack at ATL (12/15)... Made one solo tackle vs. DAL (12/22)... Started at NYG (12/29).

2012 (REDSKINS)

Played in all 16 regular season games and made 14 starts in place of the injured Adam Carriker... Credited by coaches with 42 tackles (24 solo) and 22 quarterback pressures... Made his NFL debut at NO (9/9) as part of the defensive end rotation in a season-opening win... Played at defensive end at STL (9/16)... Received the first start of his career vs. CIN (9/23)... Started at defensive end and had a tackle at TB (9/30)... Started and had a career-high four tackles vs. ATL (10/7)... Started and had one tackle and two quarterback hits vs. MIN (10/14)... Started and had three tackles at NYG (10/21)... Started at PIT (10/28) and vs. CAR (11/4)... Started in a win vs. PHI (11/18)... Started and had a quarterback pressure in a Thanksgiving Day win at DAL (11/22)... Started and registered three tackles (one solo) in

a win vs. NYG (12/3) on Monday Night Football... Started and had a careerhigh five tackles (three solo) in a win vs. BAL (12/9)... Started and had a tackle assist in a win at CLE (12/16)... Had one tackle — a crucial tackle for loss of RB LeSean McCoy — in a win at PHI (12/23)... Started and made three tackles in a division-clinching win vs. DAL (12/30)... Started his first career playoff game in the NFC Wild Card Round vs. SEA (1/6), registering five assisted tackles and a recovery of Marshawn Lynch's goal line fumble.

2011 (REDSKINS)

Spent the season on Injured Reserve after injuring his knee in the third week of the preseason.

COLLEGE

Played in 49 games, making 38 starts and totaling 166 tackles, 21 tackles for loss, five sacks, 31 quarterback pressures and a school-record four blocked kicks from 2007-10... Started in each of the last 35 games he played in... As a senior, named first-team All-ACC and played in the Senior Bowl... In 12 games (12 starts), totaled 53 tackles, nine tackles for loss, one sack, 16 quarterback pressures and two blocked kicks... Ranked third on the team in tackles for loss... As a junior, led Clemson's interior linemen with 69 tackles... Earned honorable mention All-ACC and Clemson's defensive player of the week in the game at Maryland... Totaled at least three tackles in 13 of the 14 games and finished second on the team with 11 tackles for a loss and one sack... As a sophomore, registered 36 tackles, including three for a loss and two sacks, while starting in 12 of 13 games... His 10 tackles for a loss led the team... As a freshman, appeared in 10 games, finished with eight tackles and registered a sack in his first career game (vs. Florida State).

PERSONAL

Rated as the No. 27 defensive tackle in the nation and member of the Rivals 250 by Rivals.com... Was named an All-American by PrepStar as a senior at D.W. Daniel H.S. (Clemson, S.C.) and the number 10 player in South Carolina by Rivals.com and #12 player by SuperPrep... Had 79 tackles and four blocked kicks as a senior... Was named South Carolina Coaches Association Upperstate AAA Lineman-of-the-Year, Daily Journal/Messenger Player-of-the-Year and AP All-State... A two-time all-region pick in basketball and all-region in the shot put and discus... Led an exercise station at a WRCF Play 60 mini-combine in 2012... Majored in sociology.

	YEAR-BY-YEAR STATS												
DEFE Year	NSE Team	G	GS	Tack	Solo	Sack	PD	FF	FR				
2011	Was			Inj	ured R	eserve							
2012	Was	16	14	25	11	0	0	0	0				
2013	Was	12	5	22	12	2	0	0	0				
2014	Was	10	9	21	12	0	0	0	0				
Caree	r	38	28	68	35	2	0	0	0				

*Tackle stats according to STATS, LLC

POSTSEASON

2012 (WAS): 1 G (GS), 5 tackles, 1 FR



FRANK KEARSE

DEFENSIVE END 6-5 | 310 DOB: 10/28/88



3rd NFL Season Alabama A&M Savannah (Ga.) H.S.

MILESTONES

NFL debut: 10/16/11 (at ATL)... **First NFL start:** 12/11/11 (vs. ATL)... **First sack:** 12/24/11 (vs. TB, half-sack of Josh Freeman)

TRANSACTIONS

Selected by the Miami Dolphins in the seventh round (231st overall) of the 2011 NFL Draft... Waived by the Miami Dolphins on September 4, 2011... Signed to the Dolphins' practice squad on September 6, 2011... Signed to the Carolina Panthers' active roster on September 21, 2011... Waived by the Panthers on October 26, 2012... Signed to the Panthers' practice squad on October 30, 2012... Signed to the Panthers' active roster on November 28, 2012... Waived by the Panthers on September 4, 2013... Signed to the Tennessee Titans' practice squad on November 26, 2013... Signed to the Dallas Cowboys' active roster on December 18, 2013... Waived by the Cowboys on May 12, 2014... Signed by the Washington Redskins on May 17, 2014.

PRO

Enters 2014 having previously appeared in 16 career games with eight starts... Joined Washington as a free agent in the 2014 offseason after having previously spent time with the Dolphins, Panthers, Titans and Cowboys.

YEAR-BY-YEAR

2014 (REDSKINS)

Inactive at HOU (9/7)... Made Redskins debut vs. JAX (9/14), recording an eight-yard sack as part of the Redskins' team-record-tying 10 sacks... Recorded two solo tackles at PHI (9/21)... Added an assisted tackle vs. NYG (9/25)... Posted a career high in both total tackles (five) and solo tackles (four) and added his then-career-high second sack of the season... Played on defense at ARI (10/12)... Added another sack vs. TEN (10/19)... Contributed on defense and special teams in an overtime win at DAL (10/27) and at MIN (11/2)... Made three tackles (two solo) vs. TB (11/16).

2013 (PANTHERS/TITANS/COWBOYS)

Spent the offseason with the Panthers before being released in early September... Signed to the Titans' practice squad on Nov. 26 and later signed to the Cowboys' active roster on Dec. 18... Appeared in the final two games of the season for Dallas, recording one tackle.

2012 (PANTHERS)

Played in eight games with four starts and was inactive for three games in two stints on Carolina's roster in addition to spending four games on the practice squad... Recorded eight tackles and one sack... Made opening day roster and played in three of the first six games before being waived (10/26) and signed to the Panthers' practice squad (10/30)... Promoted to the active roster on Nov. 28 and started the last four games at nose tackle following a season-ending injury to Ron Edwards... Collected first career solo sack vs. ATL (12/9), dropping quarterback Matt Ryan for an eight-yard loss.

2011 (DOLPHINS/PANTHERS)

Played in six games with four starts at nose tackle for Carolina... Inactive for eight games after being signed as a free agent from Miami's practice squad on Sept. 21... Notched 11 tackles, half a sack and one pass defensed... Started

the last four games following season-ending injuries to defensive tackles Sione Fua and Terrell McClain... Made first NFL start vs. ATL (12/11)... Teamed with defensive tackle Jason Shirley to sack Buccaneers quarterback Josh Freeman for a five-yard loss vs. TB (12/24).


COLLEGE

Played in 44 games with 40 starts at Alabama A&M... Finished career with 129 tackles, 32 tackles for loss, six sacks, six quarterback pressures, three forced fumbles, two fumble recoveries, two interceptions and four passes defensed... Started 11 games as a senior in 2010, earning second-team All-Southwestern Athletic Conference honors and ranking second on the Bull-dogs with 57 tackles... Played in the Texas vs. The Nation and HBCU Bowl, two postseason all-star games... Was a second-team All-SWAC selection in 2009 after starting 12 games and producing 33 tackles, 3.5 sacks, three quarterback pressures, one forced fumble and one fumble recovery... Started 11 games in 2008 and collected 30 tackles, one sack, one quarterback pressure, two interceptions and three passes defensed... Played in 10 games with six starts as a freshman in 2007, notching nine tackles, 2.5 tackles for loss, 0.5 sacks, one quarterback pressure and one fumble recovery.

PERSONAL

Attended Savannah (Ga.) H.S... Graduated with a degree in social work from Alabama A&M... Born Oct. 28, 1988.

YEAR-BY-YEAR STATS **DEFENSE** Tack Solo Sack PD Year Team G GS FF FR 2011 10 7 0.5 1 0 0 Car 6 4 2012 0 0 0 Car 8 13 8 1 4 2013 Dal 2 0 1 1 0 0 0 0 2014 Was 9 3 0 0 0 0 13 10 Career 25 37 26 0 0 *Tackle stats according to STATS, LLC



RYAN KERRIGAN

LINEBACKER 6-4 | 260 DOB: 8/16/88



4th NFL Season Purdue Muncie Central H.S. (Muncie, Ind.)

HONOR ROLL

Pro Bowl selection (2012 season) PFW/PFWA All-Rookie Team (2011) NFLPA Community MVP (Week 3, 2014)

MILESTONES

NFL debut: 9/11/11 (vs. NYG)... First sack: 9/18/11 (vs. ARI, Kevin Kolb)... First multi-sack game: 11/13/11 (at MIA, 2)... First INT: 9/11/11 (vs. NYG, Eli Manning)... First TD: 9/11/11 (vs. NYG, 9 yard INT return, Eli Manning)... First FF: 9/26/11 (at DAL, Laurent Robinson)... First FR: 11/18/12 (vs. PHI, LeSean McCoy)

TRANSACTIONS

Selected by the Washington Redskins in the first round (16th overall) of the 2011 NFL Draft.

PRO

Enters 2014 having started all 48 regular season games in which he has appeared... Credited by STATS, LLC with 184 tackles (131 solo), 24.5 sacks, two interceptions (both returned for touchdowns), 10 forced fumbles and one fumble recovered through the 2013 season... Named to the Pro Bowl following the 2012 season and to the 2011 PFW/PFWA All-Rookie Team... Was the only NFL player to accumulate 10 sacks and two interception return touchdowns from 2011-12... Scored a touchdown in his NFL debut, intercepting a pass from Eli Manning and returning it nine yards... Set a Redskins' rookie franchise record with four forced fumbles in 2011.

YEAR-BY-YEAR

2014 (REDSKINS)

Started at HOU (9/7), recording three tackles (two solo) and the 11th forced fumble of his career... Started vs. JAX (9/14), tying a team record with four sacks among the Redskins' team-record-tying 10 sacks on the day. Tied Phillip Daniels (12/18/05), Ken Harvey (11/23/97), Dexter Manley (10/2/88) and Brian Orakpo (12/13/2009). Pushed past Darryl Grant (27.0) for ninth on the Redskins' all-time sack list... Started and added a solo tackle at PHI (9/21)... Started and recorded a sack among his three solo tackles vs. NYG (9/25) to move past Bruce Smith (28.5) for eighth in sacks in franchise history... Started and registered five tackles (two solo) including a sack vs. SEA (10/6)... Recorded a career-high nine tackles (seven solo) with a half-sack and a forced fumble in a start at ARI (10/12)... Made four tackles (two solo) in a start vs. TEN (10/19)... Started and recorded six tackles (five solo) with a sack in an overtime win at DAL (10/27)... Started and made three solo tackles at MIN (11/2)... Started and made three tackles (two solo, two for loss) vs. TB (11/16).

2013 (REDSKINS)

Started at outside linebacker vs. PHI (9/9) and had a career-high eight tackles (seven solo), one sack and was credited with a forced fumble on a Michael Vick lateral that DeAngelo Hall returned 75 yards for a touchdown... Started at GB (9/15), collecting five tackles (all solo) and matching his career high with two sacks... Started vs. DET (9/22) and posted seven

tackles (three solo) and a pass defensed... Started at OAK (9/29), and added four tackles (two solo), including a career-high-matching two sacks and a forced fumble. The multi-sack game was the fourth of his career... Started and registered two solo tackles at DAL (10/13)... Started and posted two tackles (one solo) vs. CHI (10/20)... Started at DEN (10/27), registering two solo tackles, a sack and a forced fumble... Started and added three tackles (two solo) vs. SD (11/3)... Started and contributed four tackles (three solo) and a pass defensed at MIN (11/7)... Started and had two solo tackles at PHI (11/17)... Started and added three tackles (two solo) including two for loss vs. SF (11/25)... Started and recorded four solo tackles vs. NYG (12/1)... Started and had a team-high eight tackles (seven solo), including three for loss, vs. KC (12/8)... Started and registered four tackles (one solo) including a 10-yard sack of Matt Ryan at ATL (12/15)... Started and notched five tackles (two solo), including a sack that brought his season total to a careerhigh-tying 8.5 for the year... Started and made three tackles (one solo) vs. NYG (12/29).

2012 (REDSKINS)

Started all 16 regular season games for the second straight year... Credited by the coaching staff with 62 tackles (32 solo), 25 quarterback pressures and 11 passes defensed... Added a career-high 8.5 sacks and had his second career interception return touchdown... Started at outside linebacker and played every snap in the team's season-opening win at NO (9/9), registering two tackles (both solo), two quarterback hurries and a sack... Started at STL (9/16) and finished with two tackles... Started vs. CIN (9/23), registering a four tackles, three quarterback hits, two passes defensed and a half-sack. Also hit Bengals QB Andy Dalton on the pass interecpted by Rob Jackson for a touchdown... Started at TB (9/30) and registered three tackles, including two tackles for loss, a sack and a pass defensed... Started vs. ATL (10/7) and scored the second touchdown of his career, intercepting a Matt Ryan pass and returning it 28 yards for a touchdown in the second quarter. He became the first Redskin since the 1970 AFL-NFL merger to have an interception return for touchdown in each of his first two NFL seasons... Started and had two tackles vs. MIN (10/14)... Started and had one tackle at NYG (10/21)... Started and registered a sack, a pass defensed and four tackles (all solo) at PIT (10/28)... Started and had one tackle vs, CAR (11/4)... Started in a win vs. PHI (11/18) and had three tackles, one sack, one forced fumble and a fumble recovery. Had his consecutive snaps played streak dating back to his first NFL game end at 1,751 via coaches' decision in the fourth quarter... Started and had four tackles (all solo), one pass defensed and one sack in a Thanksgiving Day win at DAL (11/22)... In a win vs. NYG (12/3) on Monday Night Football, started at outside linebacker and registered four tackles (two solo)... Started and had four solo tackles in a win vs. BAL (12/9)... Started and had three solo tackles and two passes defensed in a win at CLE (12/16)... Started and had five solo tackles, two sacks and a forced fumble in a win at PHI (12/23)... Started and had six tackles (three solo) in a division-clinching win vs. DAL (12/30)... Started and had four tackles in the NFC Wild Card Round vs. SEA (1/6).

2011 (REDSKINS)

Started in all 16 games and played every defensive snap despite not having the luxury of a traditional offseason program... Finished with 70 tackles, nine tackles for loss, 7.5 sacks, and team-highs in forced fumbles (four) and quarterback pressures (42)... Four forced fumbles were a Redskins rookie record... Started at left outside linebacker vs. NYG (9/11) in his first career game and recorded six tackles (one solo) and returned his first career inter-

ception nine yards for a touchdown... Started at left outside linebacker vs. ARI (9/18) and finished with three tackles (two solo), his first career sack and two passes defensed... Started at left outside linebacker at DAL (9/26) and recorded four tackles (four solo), one sack and one forced fumble... Was named as the NFL Defensive Rookie of the Month for September... Started at left outside linebacker at STL (10/2) and recorded six tackles (five solo), one sack and a forced fumble... Started at left outside linebacker vs. PHI (10/16) and recorded six tackles (two solo), and one pass defensed... Started at left outside linebacker at CAR (10/23) and recorded three tackles (two solo)... Started at left outside linebacker at BUF (10/30) and recorded five solo tackles... Started at left outside linebacker vs. SF (11/6) and recorded six tackles (four solo) and one sack... Started at left outside linebacker at MIA (11/13) and recorded six tackles (five solo), two sacks and two forced fumbles... Started at left outside linebacker vs. DAL (11/20) and recorded four tackles (one solo), one sack and one pass defensed... Started at left outside linebacker at SEA (11/27) and recorded five tackles (two solo)... Started at left outside linebacker vs. NYJ (12/4) and recorded seven tackles (four solo) and one pass defensed... Started at left outside linebacker vs. NE (12/11) and recorded one solo tackle... Started at left outside linebacker at NYG (12/18) and recorded three tackles (two solo) and one sack... Started at left outside linebacker vs. MIN (12/24) and recorded three tackles (two solo)... Started at left outside linebacker at PHI (1/1/12) and recorded two solo tackles.

COLLEGE

Finished career tied for the all-time Football Bowl Subdivision record with 14 fumbles forced (Big Ten record), tied for second all-time at Purdue with 33.5 sacks and fifth in Purdue history in tackles for loss with 57.0... As a senior, was a team co-captain and received team's Most Valuable Player Award for defense... Was the first unanimous All-American at Purdue since 1980 and merely the seventh in school history... Named first team All-America by the American Football Coaches Association, The Walter Camp Football Foundation, the Football Writers Association of America, the Associated Press and The Sporting News... Also earned SI.com first team All-American, Rivals.com first team All-American, Collegefootballnews.com first team All-American, Big Ten Defensive Player of the Year (coaches and media votes), Big Ten Defensive Lineman of the Year (coaches), first team All-Big Ten (coaches and media), Academic All-Big Ten... Was runner up for the Ted Hendricks Award (nation's outstanding defensive end), semifinalist for Chuck Bednarik Award, Rotary Lombardi Award and Ronnie Lott IMPACT Trophy... Led the Football Bowl Subdivision in tackles for loss in the regular season (26.0), tied for second in fumbles forced (5), third in the FBS in sacks (12.5) and led the Big Ten in all three categories... Started all 12 games and totaled 70 tackles (50 solo), 26 tackles for a loss, 12.5 sacks, five forced fumbles and two fumble recoveries... As a junior, received team's Pit Bull Award - Defense (exemplified and sustained tenacity and intense play) for spring practice and was named to Ted Hendricks Award watch list (nation's outstanding defensive end)... Earned second team All-American by Rivals.com, honorable mention All-American by College Football Insiders and SI.com, first team All-Big Ten by media and second team by coaches, second team Academic All-American, Academic All-District V and Academic All-Big Ten... Received team's Most Valuable Player Award for defense... Started all 12 games and led nation with school-record-tying seven forced fumbles (also James Looney, 1979), which are second-most in Big Ten history (Jonal Saint-Dic of Michigan State had eight in 2007)... Topped Big Ten and ranked third nationally with 13.0 sacks... Ranked fourth in Big Ten with 18.5 tackles for loss, fourth on team with 66 tackles (41 solo, 25 assists), and had two pass breakups and one fumble recovery... As a sophomore, named honorable mention All-Big Ten by media, Academic All-Big Ten and Academic All-District V... Appeared in all 12 games, including 11 starts and ranked seventh in Big Ten in sacks (7.0) and 10th in tackles for loss (11.5)... Totaled 56 tackles (31 solo), four passes defensed, one interception and two forced fumbles... As a freshman, appeared in 12 games and totaled 18 tackles (12 solo) and one sack.

PERSONAL

Attended Muncie (Ind.) Central H.S. and lettered four times in football and baseball, starting in each of his last three seasons on the gridiron... Also lettered twice in basketball (freshman and junior years)... Received a threestar prospect rating and was rated the 88th-best player in the nation by Scout.com... Lined up at defensive end and tight end, earning Defensive Lineman of the Year in Mr. Football voting, adding All-State, All-Division 4A and All-North Central League honors in 2006... Recorded 90 tackles and led the state with 19.0 quarterback sacks as a senior... On offense, he pulled down 40 passes for 789 yards (19.73 avg.) and six touchdowns, as the team compiled a 7-6 record... On the basketball court, he was a reserve on the Muncie Central team that lost to future NBA draft picks Greg Oden and Mike Conley at Lawrence North in the 2006 Class 4A title game... Threw out a first pitch with former MLB player Javy Lopez at opening night of the AA Richmond Flying Squirrels of the Eastern League in 2013... Born Patrick Ryan Kerrigan... Father, Brendan, played football at Ball State... Brother, Kyle, was a member of the DePauw swim team.

COMMUNITY



In 2013, launched Ryan Kerrigan's Blitz for the Better Foundation, which provides opportunities, support and resources to children and families in need in the Greater Washington, D.C. area. Served as a waiter with several teammates at Ruth's Chris Steak House at the organization's launch fundraiser, raising \$108,000 for seriously ill, special needs and physically challenged children... Participated in the Smashing Walnuts

Foundation fundraiser in honor of Gabriella Miller... In 2012, participated in the team's 80th Anniversary Thank You Tour throughout Virginia, Maryland and Washington, D.C... Brought smiles to hospital patients by dressing up in costume and visiting with children at the WRCF Pediatric Halloween Party... In 2011, helped the Washington Redskins Charitable Foundation and the U.S. Marine Corps provide 1,100 youth in need with a toy during the holiday season at the annual Skins Santa Shoppe... Participated in the 4th & Life program, a program for high school athletes focusing on what it takes to be successful on the field, in the classroom, and in the workplace... Led kids in fitness activities as part of NFL's PLAY 60 campaign, helping kids get 60 minutes of exercise a day.

YEAR-BY-YEAR STATS **DEFENSE** Year Team G GS Tack Solo Sack INT PD 2011 Was 16 16 64 42 7.5 4 2012 Was 16 16 54 42 8.5 1 8 3 2013 Was 16 16 66 47 8.5 0 2014 Was 10 10 41 31 7.5 0 1 Career 58 58 225 162 32 16

*Tackle stats according to STATS, LLC

ADDITIONAL

Fumbles Forced-Recovered: 4-0 in 2011, 2-1 in 2012, 3-0 in 2013, 2-0 in 2014

INT Touchdowns: 1 in 2011, 1 in 2012

POSTSEASON

Year	Team	G	GS	Tack	Solo	Sack	INT	PD
2012	Was	1	1	4	2	0	0	0
Caree	r	1	1	4	2	0	0	0

CAREER HIGHS

SINGLE-GAME
Total Tackles: 9, at Arizona (10/12/14)
Solo Tackles 7, last at Arizona (10/12/14)
Interceptions: 1, twice, last time vs. Atlanta (10/07/12)
Sacks: 4, vs. Jacksonville (09/14/14)
Passes Defensed: 2, three times, last time at Cleveland (12/16/12)
Forced Fumbles: 2, at Miami (11/13/11)
Fumbles Recovered: 1, vs. Philadelphia (11/18/12)



SHAWN LAUVAO

GUARD 6-3 | 315 DOB: 10/26/87



5th NFL Season Arizona State Farrington H.S. (Honolulu, Hawaii)

MILESTONES

NFL debut: 10/24/10 (at NO)... **First NFL start:** 11/21/10 (at JAX)... **Redskins debut:** 9/7/14 (at HOU)

TRANSACTIONS

Selected by the Cleveland Browns in the third round (92nd overall) of the 2010 NFL Draft... Signed with the Washington Redskins as an unrestricted free agent on March 12, 2014.

PRO

Agreed to terms with the Redskins on the first day of free agency in 2014... Enters the 2014 season having previously appeared in 53 games with 44 starts with Cleveland from 2010-13.

YEAR-BY-YEAR

2014 (REDSKINS)

Made his Redskins debut at HOU (9/7), starting at left guard... Started at left guard vs. JAX (9/14)... Started at left guard and blocked for Kirk Cousins' 427-yard passing day at PHI (9/21)... Inactive with a knee injury vs. NYG (9/25)... Returned and started at left guard vs. SEA (10/6)... Started at left guard at ARI (10/12)... Started at left guard in a comeback win vs. TEN (10/19)... Started at left guard in an overtime win at DAL (10/27), helping Colt McCoy and the Redskins to 409 total yards... Started at left guard at MIN (11/2) and vs. TB (11/16).

2013 (BROWNS)

Started 11 games at right guard, logging 741 offensive snaps... Inactive first four games after sustaining ankle injury at practice Aug. 5 and inactive Week 17 with a thigh injury... Missed his first NFL games since Oct. 24, 2010, snapping streaks of 42 consecutive games played and 32 consecutive starts... Made season debut vs. BUF (10/3) in 37-24 prime time win.

2012 (BROWNS)

Started all 16 games at right guard and did not miss an offensive snap... Part of a line that helped pave the way for Trent Richardson to rush for 950 yards, 11 touchdowns and 1,317 total yards from scrimmage – all of which were Browns rookie records.

2011 (BROWNS)

Started all 16 games at right guard... Part of an offensive line that led the way for 100-yard rushing performances by Chris Ogbonnaya (115 yards vs. JAX 11/20) and Peyton Hillis (112 yards at BAL 12/24).

2010 (BROWNS)

Appeared in 10 games with one start at right guard... Inactive for the first six contests with an ankle injury... Made NFL debut playing in a reserve role on offense at NO (10/24)... Made first NFL start at JAX (11/21).

COLLEGE

Appeared in 42 games at Arizona State from 2006-09, finishing his career with 33 consecutive starts... Saw action at both guard and tackle with 17 starts at left guard, 12 at left tackle and four at right tackle... Started all 12 games at left tackle as a senior and earned second-team All-Pac-10 honors... Served as a team captain and helped the Sun Devils reduce their number of sacks allowed from 34 in 2008 to 27 in 2009... Started the first eight games at left guard and the last four at right tackle en route to an honorable mention All-Pac-10 selection in 2008... Played in all 13 games, with nine starts as a sophomore... Appeared in five games as a redshirt freshman... Graduated with a degree in interdisciplinary studies.

PERSONAL

Born Shawn Sisifo Lauvao (pronounced luh-VOW) in Honolulu, Hawaii... Attended Farrington H.S. in Honolulu, Hawaii, where he was a two-time Scholar-Athlete of the Year... As a senior, earned first-team all-state honors... Was a two-time team captain... Selected to play in the Hawaii Classic All-Star football game and served as captain of the East team... Cousin, Saute Sapolu, played defensive end at ASU from 1985-88... Placed second in the Hawaii Strong Man Competition when he was 16 (16-18-year-old age bracket) and won the 2005 Hawaii Strongest Teen competition.

	YEAR-BY-YEAR STATS									
GAMES/STARTS										
Year	Team	GP	GS							
2010	Cle	10	1							
2011	Cle	16	16							
2012	Cle	16	16							
2013	Cle	11	11							
2014	Was	9	9							
Career		62	53							



JOSH LERIBEUS

GUARD 6-2 | 315 DOB: 7/2/89



3rd NFL Season SMU Berkner H.S. (Richardson, Texas)

MILESTONES

NFL debut: 11/4/12 (vs. CAR)... First NFL start: 9/25/14 (vs. NYG)

TRANSACTIONS

Selected by the Washington Redskins in the third round (71st overall) of the 2012 NFL Draft.

PRO

Appeared in five games as a rookie in 2012.

YEAR-BY-YEAR

2014 (REDSKINS)

Contributed on special teams at HOU (9/7)... Appeared in reserve vs. JAX (9/14)... Contributed in place of his injured teammates at PHI (9/21)... Made first career start at left guard vs. NYG (9/25)... Active but did not play vs. SEA (10/6), at ARI (10/12), vs. TEN (10/19), at DAL (10/27) and at MIN (11/2)... Played on offense and special teams vs. TB (11/16).

2013 (REDSKINS)

Inactive for all 16 games.

2012 (REDSKINS)

Appeared in five regular season games in his rookie year... Was inactive for the Redskins' season-opening win at NO (9/9), at STL (9/16), and vs. CIN (9/23)... Active but did not play at TB (9/30)... Inactive vs. ATL (10/7), MIN (10/14), at NYG (10/21) and at PIT (10/28)... Made his NFL debut on special teams vs. CAR (11/4)... Played on special teams in a win vs. PHI (11/18) and at DAL (11/22)... Inactive vs. NYG (12/3), vs. BAL (12/9) and at CLE (12/16)... Played special teams in a win at PHI (12/23)... Saw significant action in place of Kory Lichtensteiger in a division-clinching win vs. DAL (12/30), helping Alfred Morris to a career-high 200 rushing yards... Played his first career postseason games in NFC Wild Card Round vs. SEA (1/6), replacing an injured Kory Lichtensteiger early in the contest.

COLLEGE

Played in 36 games with 28 starts in three seasons at Southern Methodist, where he blocked for 2011 Conference USA leading rusher Zach Line (1,224 rushing yards)... In 2011, started all 13 games at left guard and was a member of a Mustangs offense that averaged 274.8 passing yards per game (third in C-USA)... As a sophomore in 2009, started all 13 games at left guard and was named an honorable mention All-C-USA selection by the league's coaches... Blocked for an offense that set single-season school records in total offense (5,093), passing yards (3,666) and points (380)... Helped lead the Mustangs to their first bowl appearance since 1984, defeating Nevada, 45-10, in the 2009 Hawaii Bowl... In 2008, following a redshirt year, played in 10 games with two starts, blocking for an offense that passed for a school-record-tying 29 touchdowns.

PERSONAL

Attended Berkner H.S. in Richardson, Texas... Was named an All-Area selection by The Dallas Morning News following his senior season at Berkner... Was rated the 23rd-best guard prospect in America by ESPN. com... Was one of the top 25 offensive lineman in the state according to Dave Campbell's Texas Football and was labeled a "Player to Watch" by the same publication... Ranked No. 41 on the DMN's Area Top 100 list... Was a three-star Rivals.com and Scout.com prospect... Was ranked the No. 60 offensive guard in the nation by Scout.com and No. 63 by Rivals... Last name pronounced luh-REE-bus... In 2013, participated in Tyler Polumbus' Tyler's Kids Outreach Football Camp at Redskins Park... Born on July 2, 1989.

YEAR-BY-YEAR STATS										
GAMES/	STARTS									
Year	Team	GP	GS							
2012	Was	5	0							
2014	Was	5	1							
Career		10	1							
POSTSEA 2012 (WA										



KORY LICHTENSTEIGER

CENTER/GUARD 6-2 | 296 DOB: 3/22/85



6th NFL Season Bowling Green Crestview H.S. (Convoy, Ohio)

HONOR ROLL

Redskins Ed Block Courage Award (2012)

MILESTONES

NFL debut: 9/8/08 (at OAK)... First start: 9/26/10 (at STL)... Redskins debut: 9/12/10 (vs. DAL)

TRANSACTIONS

Originally selected by the Denver Broncos in the fourth round (108th overall) of the 2008 NFL Draft... Waived by the Broncos on September 4, 2009... Claimed off waivers by the Minnesota Vikings on September 6, 2009... Waived by the Vikings on September 29, 2009... Signed with the Washington Redskins as a free agent on January 11, 2010... Re-signed with the Redskins as a restricted free agent on March 20, 2012... Re-signed with the Redskins on March 11, 2013.

PRO

Versatile interior lineman who has seen action at both the guard and center positions during his career... Enters 2014 having played in 69 career regular season games with 51 starts... Named the team's Ed Block Courage Award recipient in 2012 after returning from a season-ending knee injury in 2011.

YEAR-BY-YEAR

2014 (REDSKINS)

Started at center at HOU (9/7)... Started at center vs. JAX (9/14), helping the Redskins to 41 points and 449 net yards... Started at center and blocked for Kirk Cousins' 427-yard passing day at PHI (9/21)... Started at center vs. NYG (9/25), vs. SEA (10/6) and at ARI (10/12)... Started at center in a comeback win vs. TEN (10/19)... Started at center in an overtime win at DAL (10/27), helping Colt McCoy and the Redskins to 409 total yards... Started at center at MIN (11/2) and vs. TB (11/16).

2013 (REDSKINS)

Started at left guard and helped quarterback Robert Griffin III pass for 329 yards vs. PHI (9/9)... Started at left guard and helped the Redskins produce a 300-yard passer and 100-yard rusher at GB (9/15)... Started at left guard vs. DET (9/22) and helped Griffin III throw for 300 yards for a third consecutive week... Started at left guard at OAK (9/29) and helped the team to its first win of the season... Started at left guard at DAL (10/13), helping Washington post more than 200 yards both rushing and passing... Started at left guard vs. CHI (10/20), helping the Redskins post 499 yards and 45 points... Started at left guard at DEN (10/27)... Started at left guard vs. SD (11/3) as the Redskins posted 500 yards of offense... Started at left guard and helped the Redskins to 191 rushing yards at MIN (11/7)... Started at left guard in another 400-yard offensive performance at PHI (11/17)... Started at left guard vs. SF (11/25), vs. NYG (12/1) and vs. KC (12/8)... Started at left guard at ATL (12/15) and helped Kirk Cousins throw for 381 yards... Started at left guard vs. DAL (12/22), his 50th career NFL start... Started at left guard at NYG (12/29).

2012 (REDSKINS)

One season after suffering a season-ending knee injury, returned to start all 16 regular season games at left guard... Named the recipient of the team's Ed Block Courage Award... Started at left guard in a season-opening win at NO (9/9), returning to action for the first time since his knee injury and helping Robert Griffin III pass for 320 yards... Started at left guard and helped the Redskins rush for 176 rushing yards at STL (9/16)... Started at left guard vs. CIN (9/23) and at TB (9/30)... Started and helped Alfred Morris to a second consecutive 100-yard rushing day vs. ATL (10/7)... Started and helped the Redskins rush for 183 yards vs. MIN (10/14)... Started at NYG (10/21), contributing to the team's 248 rushing yards and 480 yards of total offense... Started at PIT (10/28) and vs. CAR (11/4)... Started in a win vs. PHI (11/18) and helped Griffin III post a perfect passer rating... Started at left guard in a Thanksgiving Day win at DAL (11/22), helping Griffin III become the first player in team history to throw four touchdown passes in consecutive games... Started at left guard and helped the Redskins rush for 207 yards in a win vs. NYG (12/3) on Monday Night Football... Started at left guard and helped Washington rush for 172 yards in a win vs. BAL (12/9)... Started and blocked for Kirk Cousins' 329-yard starting debut in a win at CLE (12/16)... Started in a win at PHI (12/23)... Started and helped Morris break the single-season team record for rushing yardage with a 200-yard effort in a division-clinching win vs. DAL (12/30)... Started at left guard in the NFC Wild Card Round vs. SEA (1/6), his first career playoff game.

2011 (REDSKINS)

Started in all five games in which he played before suffering a knee injury... Started at left guard vs. NYG (9/11) in helping the Redskins to a season-opening win... Started at left guard vs. ARI (9/18) and helped pave the way for a running attack that totaled 35 carries for 172 yards (4.9 avg.)... Started at left guard at DAL (9/26) and helped protect quarterback Rex Grossman, who passed for 250 yards...Started at left guard at STL (10/2) and helped block for a rushing attack that totaled 196 yards, a season-high... Started at left guard vs. PHI (10/16) before suffering a first-half knee injury... Placed on Reserve/Injured List on Oct. 17.

2010 (REDSKINS)

Played in all 16 regular season games and made a career-high 14 starts... Saw action at left guard vs. DAL (9/12)... Rotated at left guard vs. HOU (9/19)... Made his first career start, opening the game at left guard at STL (9/26) and helped open holes for Washington's backs to gain 116 yards on the ground. Cleared the way for running backs Ryan Torain and Clinton Portis to average 6.6 and 6.3 yards per carry, respectively... Started at left guard at PHI (10/3) and opened holes for the team to rush for a seasonhigh 169 yards (4.8 avg.). Limited the Eagles to one sack... Opened the game at left guard vs. GB (10/10). Provided protection for Donovan McNabb to throw 357 yards and one touchdown... Started at left guard vs. IND (10/17) and opened holes for Ryan Torain to gain the first 100-yard rushing game of his career... Started at left guard at CHI (10/24). Cleared the way for Ryan Torain to rush for a career-high 125 yards and average six yards per carry... Opened the game at left guard at DET (10/31)... Started at left guard vs. PHI (11/15). Opened at left guard at TEN (11/21). Played both guard positions due to injuries on the offensive line. Provided protection for quarterback Donovan McNabb to complete 30-of-50 passing attempts for 376 yards and one touchdown... Started at left guard vs. MIN (11/28)... Opened the game at left guard at NYG (12/5). Provided protection for quarterback Donovan McNabb to complete 26-of-44 passing attempts for 296 yards and

LICHTENSTEIGER

one touchdown... Started at left guard vs. TB (12/12) and opened holes for running back Ryan Torain to set a career high with 172 yards on 24 carries (7.2 avg.), including 158 yards in the first half and 121 in the first quarter. Provided protection for Donovan McNabb to complete 22-of-35 passing attempts for 228 yards, two touchdowns and have a 100.7 passer rating... Started at left guard at DAL (12/19). Provided protection for quarterback Rex Grossman to complete 25-of-43 passing attempts for 322 yards and a career-high four touchdowns... Opened at left guard at JAX (12/26)... Started at left guard vs. NYG (1/2). Provided protection for quarterback Rex Grossman to complete 26-of-44 passing attempts for 336 yards and two touchdowns.

2009 (VIKINGS)

Claimed off waivers by the Vikings on September 6, 2009... Was inactive at CLE (9/13), at DET (9/20) and vs. SF (9/27)... Waived by the Vikings on September 29, 2009.

2008 (BRONCOS)

Played in all 16 regular season games... Primarily played on special teams and also saw action as an H-Back in goal-line situations.

COLLEGE

Received All-MAC honors during each of his four seasons at Bowling Green State (2003-07)... Named a finalist for the Rimington Trophy (nation's best center) as a senior... Earned first-team All-MAC honors at center in each of his final two seasons... Posted the highest blocking consistency (85.6 percent) of any center in the country during his time at Bowling Green State according to NFLDraftScout.com... Played guard his first two seasons at Bowling Green State.

PERSONAI

Has been active with the Washington Redskins Charitable Foundation, participating in Redskins Youth Fitness Zone at the Boys & Girls Clubs of Loudoun County, the Mickey Steele Memorial Golf Outing, DC101 Chili Cook-Off benefiting the National Kidney Foundation, Hometown Huddle and Harvest Feast... Participated in the team's 80th Anniversary Thank You Tour throughout Virginia, Maryland and Washington, D.C. in 2012... Volunteered his time to read "A Little Skins Football Story" to the Redskins Kids Club in April 2013... In 2013, participated in the Redskins' Kids Club Reading Combine, helped with the Adopt a Child Shopping Spree and participated in Cakes Against Cancer at INOVA hospital, which provides cakes to children undergoing treatment for cancer... Named All-Northwest Conference Lineman of the Year as well as an all-state selection during his junior and senior seasons at Crestview High School in Convoy, Ohio... First-team all-conference pick as an offensive and defensive lineman at Crestview... Had 125 tackles and eight sacks during his senior year after registering 100 tackles and six sacks his junior year... Earned four letters in basketball... Has one older brother, Kirk, and one younger brother, Luke... Earned a bachelor's degree in criminal justice... Married to his wife, Mandi, and has four sons: Ayden, Kale, Beau and Mack... Born on March 22, 1985, in Van Wert, Ohio.

	YEAR-BY-YEAR STATS									
GAMES/	STARTS									
Year	Team	G	GS							
2008	Den	16	0							
2010	Was	16	14							
2011	Was	5	5							
2012	Was	16	16							
2013	Was	16	16							
2014	Was	10	10							
Career		79	61							
POSTSEASON 2012 (WAS): 1 G (GS)										



SPENCER LONG

GUARD 6-5 | 311 DOB: 11/8/90



Rookie Nebraska Elkhorn (Neb.) H.S.

MILESTONES

NFL debut: 9/21/14 (at PHI)

TRANSACTIONS

Selected by the Washington Redskins in the third round (78th overall) of the 2014 NFL Draft.

YEAR-BY-YEAR

2014 (REDSKINS)

Inactive at HOU (9/7) and vs. JAX (9/14)... Made NFL debut on special teams at PHI (9/21)... Played on offense and special teams vs. NYG (9/25)... Inactive vs. SEA (10/6), at ARI (10/12), vs. TEN (10/19), at DAL (10/27), at MIN (11/2) and vs. TB (11/16).

COLLEGE

Played at Nebraska from 2009-13, blossoming from a walk-on into starting all 33 career games in which he played for the Huskers... As a senior in 2013, started the first six games at right guard before suffering a knee injury at Purdue... In 2012, was a consensus first-team All-Big Ten honoree after starting every game at right guard for a second straight season and helping the Nebraska offense lead the Big Ten in both rushing offense and total offense. Earned second-team All-American honors from the Associated Press and Walter Camp... Started every game in 2011, helping the Huskers top 200 rushing yards seven times, including a trio of 300-yard rushing games (Washington, Wyoming and a season-high 346 yards at Minnesota). Earned second-team All-Big Ten honors from the media... Redshirted as a walk-on in 2009 and did not appear in game action in 2010... One of 16 football student-athletes to earn prestigious National Football Foundation Scholar-Athlete Awards, which carries an \$18,000 postgraduate scholar-ship, which he intends to put toward medical school.

PERSONAL

Attended Elkhorn (Neb.) H.S., where he helped the Antlers to a 7-3 record in their first season of Class A participation in 2008... Was an honorable-mention all-area selection... Was also a member of the Antlers' 2008 state championship baseball team. Thrice named an Academic All-Big Ten selection and was a Capital One/CoSIDA First-Team Academic All-American in 2013... Son of Doug and Ann Long. Brother, Jake, was his teammate at Nebraska... Born Nov. 8, 1990.

YEAR-BY-YEAR STATS									
GAMES/S		C	GS						
Year	Team	G	GS						
2014	Was	2	0						
Career		2	0						



COLT MCCOY

QUARTERBACK 6-1 | 215 DOB: 9/5/86



5TH NFL SEASON TEXAS JIM NED H.S. (TUSCOLA, TEXAS)

MILESTONES

NFL debut: 10/17/10 (at PIT)... First NFL start: 10/17/10 (at PIT)... Redskins debut: 10/27/14 (at DAL)... First win as starter: 10/24/10 (at NO, 30-17)... First fourth-quarter comeback win: 9/25/11 (at MIA, 17-16)... First completion: 10/17/10 (at PIT, 8 yards to Brian Robiskie)... First passing TD: 10/17/10 (at PIT, 12 yards to Benjamin Watson)... First multi-passing TD game: 12/19/10 (at CIN, 2)... First 300 yard passing game: 10/2/11 (vs. TEN, 350)... First rushing touchdown: 11/7/10 (vs. NE, 16 yards)

TRANSACTIONS

Selected by the Cleveland Browns in the third round (85th overall) of the 2010 NFL Draft... Traded to the San Francisco 49ers on April 1, 2013... Signed with the Washington Redskins as an unrestricted free agent on April 3, 2014.

PRO

Enters 2014 having appeared in 28 regular season games with 21 starts, completing 410-of-703 passes (58.3 percent) for 4,401 yards with 21 touchdowns in four NFL seasons prior to joining Washington.

YEAR-BY-YEAR

2014 (REDSKINS)

Inactive at HOU (9/7), vs. JAX (9/14). Active but did not play at PHI (9/21), vs. NYG (9/25), vs. SEA (10/6) and at ARI (10/12)... Entered in relief vs. TEN (10/19) and completed 11-of-12 passes for 128 yards with one touchdown and a passer rating of 138.9. Engineered the second fourth-quarter comeback win of his career and his first since Sept. 25, 2011 vs. Miami as a member of the Cleveland Browns. With a 70-yard touchdown pass to Pierre Garçon on his first attempt, became the first Redskins player to throw a touchdown pass on his first pass attempt with the team since wide receiver Brandon Banks (Dec. 11, 2011 vs. NE)... Made his first start as a member of the Redskins in overtime win at DAL (10/27), his first NFL start since Dec. 8, 2011 as a member of the Cleveland Browns. Completed 25-of-30 passes for 299 yards and a passer rating of 94.3. Completion percentage of 83.3 was the highest of his career among games he has started and was the fourth-highest completion percentage by a Redskins quarterback with at least 20 attempts since the 1970 AFL-NFL merger. Scored on a seven-yard run in the third quarter, the second rushing touchdown of his career and his first since Nov. 7, 2010 as a member of the Browns. Earned GMC Never Say Never Moment of the Week for his performance... Active but did not play at MIN (11/2) and vs. TB (11/16).

2013 (49ERS)

Appeared in relief in four games, throwing one pass — a 13-yard completion to Bruce Miller at JAX (10/27).

2012 (BROWNS)

Saw action in three games... Completed 9-of-17 attempts for 79 yards and one touchdown in an appearance at DEN (12/23).

2011 (BROWNS)

Started all 13 games in which he appeared... Completed 265-of-463 passes for 2,733 yards with 14 touchdowns and 11 interceptions... Threw a touchdown pass in each of the Browns' first five games, the first Brown to do so since Derek Anderson in 2007... Completed 19-of-39 passes for 210 yards and two touchdowns vs. MIA (9/25), as he completed a 14-yard touchdown pass to WR Mohamed Massaquoi with :43 remaining in regulation to lift the Browns to a 17-16 victory. Connected on 9-of-13 passes for 75 yards on the game-winning drive... Set Browns single-game records with 40 completions and 61 attempts for a career-high 350 yards vs. TEN (10/2). His 350 yards passing were the most by a Brown since Derek Anderson threw for 364 yards in November 2007... Tied his career-high for touchdown passes in a game with two in four contests.

2010 (BROWNS)

Played in eight games, starting all eight... Completed 135-of-222 passes for 1,576 yards and six touchdowns, setting a Browns rookie record with a 60.8 completion percentage and 74.5 passer rating. Led all NFL rookies in completion percentage... Made NFL debut at PIT (10/17), completing 23-of-33 passes for 281 yards and one touchdown. Also added 22 yards rushing on four carries... Earned his first win as an NFL starter at NO (10/24), as he completed 9-of-16 passes for 74 yards in a 30-17 victory. Also caught his first career pass for a 13-yard gain from RB Peyton Hillis... Recorded a 101.6 QB rating vs. NE (11/7), completing 14-of-19 passes for 174 yards while adding his first career rushing touchdown, a 16-yard scamper, to help beat the Patriots... Threw for 241 yards on 17-of-28 passing with a touchdown and carried four times for a career-high 39 yards at JAX (11/21)... Completed 19-of-25 passes for 243 yards with two touchdowns, resulting in a career-high passer rating of 132.6 at CIN (12/19).

COLLEGE

Starred at Texas from 2006-09, earning 45 victories in 53 career starts to finish as the winningest quarterback in NCAA history at the time... Completed 1,157-of-1,645 passes for 13,253 yards with 112 touchdowns and 45 interceptions, while adding 447 rushes for 1,571 yards and 20 touchdowns... At the time, was the only quarterback in college annals to win at least 10 or more games in each of his four seasons... Finished his collegiate career owning 47 school records... Career pass completion percentage of 70.33 ranked second in NCAA history behind Colt Brennan (70.39)... His 13,253 passing yards ranked sixth in college football annals and his 112 passing touchdowns ranked seventh all-time in NCAA history... As a senior in 2009, received the Maxwell Award, Davey O'Brien Award and Johnny Unitas Golden Arm Award Also and was named the Big-12 Player of the Year... Completed 332-of-470 passes for 3,521 yards, 27 touchdowns and 12 interceptions in 2009... In 2008, completed a school-record 332 completions on 433 attempts, setting an NCAA season-record with his completion percentage of 76.67 and threw for a career-high 3,859 yards and 34 touchdowns... Completed 276-of-424 passes for 3,303 yards, 22 touchdowns and a passer rating of 139.16 in 2007... Named Big 12 Offensive Freshman of the Year and All Big-12 Second Team, completing 217-of-318 passes for 2,570 yards and 29 touchdowns in 2006.



PERSONAL

Attended Jim Ned H.S. in Tuscola, Texas, where his father, Brad, served as head coach of the football team. Was a two-time Associated Press 2A Offensive MVP and first-team all-state pick... Finished his prep career as the all-time leading passer in Texas 2A history and sixth overall across all size classifications in Texas history, completing 536-of-849 pass attempts for 9,344 yards. and 116 touchdowns... Was also a four-year starter in basketball and was an all-state selection as a junior... Was a three-time regional qualifier in track, including the mile relay and 110M hurdles. His wife, Rachel, was a middle-distance track and field athlete for Baylor University... Grandfather, Burl McCoy, is a member of the Abilene Christian University Sports Hall of Fame for his exploits both as an athlete and as the former women's basketball coach... Brother, Case, played quarterback at Texas as well... Graduated with a degree in sports management... Born Daniel Colt McCoy on Sept. 5, 1986 in Hobbs, N.M.

CAREER HIGHS

SINGLE-GAME Pass Attempts: 61, vs. Tennessee (10/02/11) Pass Completions: 40, vs. Tennessee (10/02/11) **Yards Passing:** 350, vs. Tennessee (10/02/11) Long (Passing): 56, vs. Cincinnati (09/11/11) **Passing Touchdowns:** 2, five times, last at Cincinnati (11/27/11) Passer Rating: 138.9, vs. Tennessee (12 att., 10/19/14) Carries: 9, vs. Seattle (10/23/11) **Rushing Yards:** 39, at Jacksonville (11/21/10) Long (Rushing): 20, at Cincinnati (11/27/11) **Rushing Touchdowns:** 1, twice, last at Dallas (10/27/14)

	YEAR-BY-YEAR STATS												
PASSING													
Year	Team	G	GS	Att	Comp	Pct	Yds	Yd/A	TD	Int	Lg	Rate	
2010	Cle	8	8	222	135	60.8	1576	7.1	6	9	47	74.5	
2011	Cle	13	13	463	265	57.2	2733	5.9	14	11	56	74.6	
2012	Cle	3	0	17	9	52.9	79	4.6	1	0	21	85.2	
2014	Was	2	1	42	36	85.7	427	10.2	1	1	70t	107.0	
Career	r	30	22	745	446	59.9	4828	6.5	22	21	70t	77.1	

RUSHING

Year	Team	Att	Yds	Avg	Lg	TD
2010	Cle	28	136	4.9	18	1
2011	Cle	61	212	3.5	20	0
2012	Cle	4	15	3.8	15	0
2013	SF	6	-6	-1	-1	0
2014	Was	9	19	2.1	7t	1
Caree	r	108	376	3.5	20	2

ADDITIONAL

Record as Starter: 7-15 (0.318) career; 1-0 with Redskins

Fumbles-Lost: 1-0 in 2010, 11-2 in 2011

Fourth Quarter Comeback Wins: 2 (9/25/11 vs. MIA, 10/19/14 vs. TEN)

300-Yard Passing Games: 1 (1 in 2011)



Brandon Meriweather

SAFETY 5-11 | 198 DOB: 1/14/84



7th NFL Season Miami (Fla.) Apopka H.S. (Apopka, Fla.)

HONOR ROLL

Two-time Pro Bowler (2009-10 seasons)

MILESTONES

NFL debut: 9/9/07... Redskins debut: 11/18/12... First INT: 9/14/08 (at NYJ, Brett Favre)... First multi-INT game: 10/25/09 (at TB, 2)... First TD: 10/25/09 (at TB, 39 yard INT return, Josh Johnson)... First sack: 12/7/08 (at SEA, Seneca Wallace)... First FF: 12/23/07 (vs. MIA, Ted Ginn, Jr.)... First FR: 11/07/10 (at CLE, Jermaine Cunningham)

TRANSACTIONS

Originally selected by the New England Patriots in the first round (No. 24 overall) of the 2007 NFL Draft... Released by the Patriots on Sept. 3, 2011... Signed by the Chicago Bears on Sept. 4, 2011... Signed with the Washington Redskins as an unrestricted free agent on March 15, 2012... Re-signed with the Redskins on March 18, 2014.

PRO

Two-time Pro Bowler enters 2014 having played in 89 career games with 58 starts... Credited by STATS, LLC for 349 tackles (243 solo), three sacks, 15 interceptions, 34 passes defensed, five forced fumbles and two fumbles recovered through the 2013 season... Made his first pro start in Super Bowl XLII, opening the game as the Patriots' nickelback.

YEAR-BY-YEAR

2014 (REDSKINS)

Returned from suspension in Week 3, starting at PHI (9/21) and leading the Redskins with six tackles (five solo)... Set a career-high with 13 tackles (six solo) and also added two passes defensed (including one that ricocheted to Keenan Robinson for an interception) vs. NYG (9/25)... Started vs. SEA (10/6) and registered seven tackles (three solo) including his first sack of the season... Started and recorded five tackles (four solo) at ARI (10/12)... Started and contributed three assisted tackles and a pass defensed vs. TEN (10/19)... In an overtime win vs. DAL (10/27), recorded career highs in sacks (two) and forced fumbles (two) in addition to posting seven tackles (all solo) and a fumble recovery. Became the first member of the Redskins in records available dating back to 1994 to record two sacks, two forced fumbles and a fumble recovery in the same game... Started and made four solo tackles at MIN (11/2)... Recorded two tackles (one solo) in a start vs. TB (11/16).

2013 (REDSKINS)

Inactive with a groin injury vs. PHI (9/9)... Started at strong safety and posted four tackles (two solo) at GB (9/15) before leaving the game with a concussion... Started vs. DET (9/22) and compiled nine tackles (seven solo)... Started at OAK (9/29) and added five solo tackles... Started at DAL (10/13) and notched two tackles (one solo)... Started and compiled four tackles (three solo) vs. CHI (10/20)... After a one-game suspension, started and registered six tackles (four solo) vs. SD (11/3)... Started at MIN (11/7), adding five tackles (three solo) and recording his first interception of the season... Started and registered a team-high seven tackles (all solo) at PHI

(11/17)... Started vs. SF (11/25), recording five tackles (four solo) and his first fumble recovery as a Redskin... Started and amassed four tackles (three solo) and an interception vs. NYG (12/1)... Inactive vs. KC (12/8)... Started and notched four tackles (one solo) at ATL (12/15)... Started and posted six tackles (five solo), including his first sack as a Redskin, vs. DAL (12/22)... Started and recorded a team-high eight tackles (all solo) at NYG (12/29) and added his first forced fumble as a Redskin.

2012 (REDSKINS)

Missed the first nine games of the season with a knee injury... Made his Redskins debut in a win vs. PHI (11/18), starting at safety and posting seven tackles (three solo), two passes defensed and his first interception as a Redskin... Placed on the Reserve/Injured list with a knee injury on Nov. 20.

2011 (BEARS)

Played in 11 games, starting four... Registered 19 tackles (six solo)... Had two passes defensed... Had season-high seven tackles in Week 4 win vs. Carolina in which he started at free safety.

2010 (PATRIOTS)

Played in 16 games with 13 starts... Named to the AFC Pro Bowl team after playing in 16 games with 13 starts and finishing the season with 66 tackles (48 solo) and three interceptions for 39 yards... Came up with a game-clinching interception of Ryan Fitzpatrick at the Patriots 43-yard line with 3:04 left in regulation vs. BUF (9/26) in a 38-30 win... Named AFC Defensive Player of the Week (Week 7) after intercepting two passes at TB (10/15) in London's Wembley Stadium and returning one 39 yards for his first career touchdown in a 35-7 Patriots win... Finished the season with a career-high five interceptions... Made a single-game career best 12 tackles at DEN (10/11)... Led the secondary with a career-high 83 tackles.

2009 (PATRIOTS)

Played in 16 games with 16 starts plus one postseason start... Earned his first Pro Bowl berth after starting all 16 games at strong safety and finishing third on the team with 83 total tackles and tying for the team lead with five interceptions. Also added nine passes defensed, two forced fumbles and five special teams tackles... Set up a New England touchdown with a pick and a 56-yard return vs. JAX (12/27) in the AFC East-clinching 35-7 victory....Started in the postseason game vs. BAL (1/10) and finished with three tackles and one special teams tackle.

2008 (PATRIOTS)

Played in every game and started the final 11 games of the season at safety after opening-day starter Rodney Harrison was placed on injured reserve and went on to lead the Patriots with four interceptions, tying the highest total by a Patriots safety since Lawyer Milloy had six interceptions in 1998... Ranked third on the team with 79 tackles (57 solo), a total that led all Patriots defensive backs, and finished second on the team with nine passes defensed... Collected his first NFL interception at the NYJ (9/14), picking off a Brett Favre pass... Played in reserve as the nickel back at SF (10/5) and pulled down his second interception of the season with an acrobatic catch on his back, grabbing a J.T. O'Sullivan pass intended for Delanie Walker... Collected his team-leading third interception of the season, picking off a Jay Cutler pass intended for Darrell Jackson vs. DEN (10/20)... Snared his fourth interception of the season, picking off a Chad Pennington pass intended for Anthony Fasano at MIA (11/23)... Ensured a Patriots' victory

with his first career sack, forcing a fumble on a 7-yard sack of Seneca Wallace at SEA (12/7), while tying for the team lead in tackles with nine... Blind-sided Matt Leinart on a 12-yard sack, forcing a fumble that was recovered by Jarvis Green, for his second strip-sack in three games vs. ARI (12/21).

2007 (PATRIOTS)

Played in 16 games plus three postseason contests... Played in all 16 regular-season games in his first pro season, making 16 tackles with three passes defensed and 13 special teams tackles... Appeared in his first NFL game in the Patriots' win over the NYJ (9/9), playing in a reserve role at safety and made his first tackle on Jets wide receiver Justin McCareins... Registered his first career pass defensed, batting down Kyle Boller's downfield attempt intended for Derrick Mason in the Patriots' comeback win at BAL (12/3)... Led the team with four special teams tackles while making three tackles in coverage as the Patriots completed the NFL's first 16-0 season at the NYG (12/29)... Played in all three of the Patriots' postseason games, including his first NFL start in Super Bowl XLII vs. the NYG (2/3), making three tackles and registering a pass defensed.

COLLEGE

Started 21 games at strong safety, six at free safety, three at cornerback and one at nickelback during his career... Holds the Miami career-record for tackles by a defensive back with 293 tackles... His 182 solo tackles broke the Miami all-time record for safeties that was held by Bennie Blades (155) and his 77 solo tackles in 2005 broke the old Miami season-record for safeties that was first set by Daryl Reeh (68)...Became the first defensive back to ever lead the Hurricanes in tackles in a season (115 in 2005).

PERSONAL

Attended Apopka (Fla.) H.S. and led his school to the Florida Class 6A state championship as a senior in 2001 and registered 115 tackles, six interceptions and four touchdowns. Played in the Florida-Georgia All-Star game and was named captain of the defense. Participated in the 2008 Salvation Army Holiday Party at Gillette Stadium with nearly 250 children from the Boston and Providence Salvation Army centers... Was a liberal arts major at Miami... Participated in the Wilson Reading Challenge Finale with his fellow defensive backs in 2013... Has a daughter, Morgan Meriweather, born in 2008... Born Jan. 14, 1984.

YEAR-BY-YEAR STATS

DEFE	ENSE							
Year	Team	G	GS	Tack	Solo	Sack	INT	PD
2007	NE	16	0	15	10	0	0	3
2008	NE	16	11	77	57	2	4	9
2009	NE	16	16	82	53	0	5	9
2010	NE	16	13	67	48	0	3	6
2011	Chi	11	4	32	19	0	0	2
2012	Was	1	1	7	3	0	1	2
2013	Was	13	13	69	53	1	2	3
2014	Was	8	8	47	30	3	0	3
Career		97	66	396	273	6	15	37

^{*}Tackle stats according to STATS, LLC

ADDITIONAL

Fumbles Forced-Recovered: 1-0 in 2007, 2-0 in 2008, 2-0 in 2009, 0-1

in 2010, 1-1 in 2013, 2-1 in 2014 **INT Touchdowns:** 1 in 2009

POSTSEASON

Year	Team	G	GS	Tack	Solo	Sack	INT	PD
2007	NE	3	1	8	5	0	0	1
2009	NE	1	1	3	2	0	0	0
2010	NE	1	1	4	3	0	0	1
Career	•	5	3	15	10	0	0	1



ALFRED MORRIS

RUNNING BACK 5-10 | 224 DOB: 12/12/88



3rd NFL Season Florida Atlantic Pine Forest H.S. (Pensacola, Fla.)

HONOR ROLL

Pro Bowl selection (2013 season) Redskins Walter Payton Man of the Year (2013) Second-team *Associated Press* All-Pro (2012) PFW/PFWA All-Rookie Team (2012)

MILESTONES

NFL debut: 9/9/12 (at NO)... First rushing TD: 9/9/12 (at NO, 1 yard)... First multi-TD game rushing: 9/9/12 (at NO, 2)... First 100-yard rushing game: 9/30/12 (at TB, 113 yards)... First 200-yard rushing game: 12/30/12 (vs. DAL, 200 yards)... First reception: 9/30/12 (at TB, -4 yards from Robert Griffin III)

TRANSACTIONS

Selected by the Washington Redskins in the sixth round (173rd overall) of the 2012 NFL Draft.

PRO

Started all 32 regular season games and one postseason game in his first two NFL seasons from 2012-13... His 2,888 rushing yards from 2012-13 were second in the NFL to only Adrian Peterson. His 2,888 yards in those years rank ninth-most in NFL history among players in their first two seasons.... In his debut season, set the Redskins single-season rushing record with 1,613 yards on 335 carries and 13 touchdowns, all team rookie records... His 1,613 rushing yards as a rookie were second-most in the NFL in 2012 behind only MVP Adrian Peterson and were the third-most by a rookie in NFL history, behind Eric Dickerson and George Rogers.

YEAR-BY-YEAR

2014 (REDSKINS)

Started at HOU (9/7), gaining 91 yards on 14 carries (6.5 avg.)... Started vs. JAX (9/14), gaining 85 yards on 22 carries (3.9 avg.) with two touchdowns. Eclipsed the 3,000-yard career rushing mark in his 34th career game, the fastest in team history. Scored his 22nd career rushing touchdown, tying Don Bosseler for ninth in team history... Gained 77 yards on 23 carries at PHI (9/21) and entered the Top 10 in career rushing yardage in Redskins history, surpassing Don Bosseler (3,112)... Recorded 12 carries for 63 yards with a touchdown vs. NYG (9/25), passing Ladell Betts (3,176) for ninth-most rushing yardage in franchise history and tying him with Cliff Battles (23) for eighth-most rushing touchdowns in franchise history. Also matched his previous career highs in receptions (three) and receiving yards (27)... Started and gained 29 yards on 13 carries vs. SEA (10/6)... Started and rushed for 41 yards on 13 carries and caught one pass for 14 yards at ARI (10/12)... Started and recorded 18 carries for 54 yards (3.0 avg.) vs. TEN (10/19)... Started and gained 73 yards on 18 rushing attempts at DAL (10/27), passing Mike Thomas (3,359) for No. 8 on the Redskins' all-time rushing yardage list in the process. Scored his fourth rushing touchdown of the year on a five-yard touchdown run, the 24th of Morris' career, pushing him past Cliff Battles (23) into sole possession of eighth place on the Redskins' all-time list. Extended his streak of consecutive games against Dallas with at least one rushing touchdown to five games, the longest in

team history. Recorded a season-long 29-yard carry in the third quarter... Started and gained a then-season-high 92 yards on 19 carries and matched season high with two rushing touchdowns at MIN (11/2). Passed Earnest Byner for sole possession of seventh in team history with his 26th career rushing touchdown. Recorded rushing touchdowns in consecutive games for the first time since Weeks 8-9 of the 2013 season... Started and recorded a season-best 96 rushing yards on 20 carries and posted a career-high 36 receiving yards on two receptions vs. TB (11/16). Passed Cliff Battles (3,511) for seventh-most career rushing yards in team history and passed Don Bosseler (775) and Ladell Betts (776) for ninth-most rushing attempts in team history.

2013 (REDSKINS)

Started all 16 games, rushing 276 times for 1,275 yards (4.6 avg.) with seven touchdowns... Started and rushed 12 times for 45 yards (3.8 avg.) with one touchdown vs. PHI (9/9)... Started and posted his eighth career 100-yard rushing game at GB (9/15), carrying 13 times for 107 yards with a careerhigh 8.2 avg. per carry... Started vs. DET (9/22) and recorded 73 yards on 15 carries (4.9 avg.) and scored the 15th rushing touchdown of his career on a 30-yard run in the second quarter... Started at OAK (9/29) and registered 71 yards on 16 carries (4.4 avg.)... Started at DAL (10/13) and rushed for 81 yards and matched his then-season high with 16 carries (5.1 avg.). Scored his third rushing touchdown of the season on a career-long 45-yard run in the third quarter... Had game highs in carries (19) and rushing yards (95) vs. CHI (10/20)... Started and rushed for 93 yards on 17 carries (5.5 avg.) and a touchdown at DEN (10/27)... Started and recorded his ninth career 100-yard rushing game vs. SD (11/3), carrying 25 times for 121 yards (4.8 avg.) and a touchdown... Started and posted season highs in rushing attempts (26) and rushing yards (139) at MIN (11/7). The 100-yard game was the 10th of Morris' career, tying him with Clinton Portis for eighthmost 100-yard rushing games in team history. He posted consecutive 100yard rushing games for the first time since posting three straight in Weeks 12-14 last season... Started and gained 93 yards on 22 carries (4.2 avg.) at PHI (11/17)... Started and gained 52 yards on 14 carries (3.7 avg.) vs. SF (11/25)... Started and rushed 11 times for 26 yards (2.4 avg.) and a touchdown vs. NYG (12/1). Also added career highs in receptions (three) and receiving yards (27)... Started and gained 31 yards on 12 carries (2.6 avg.) vs. KC (12/8)... Started and rushed 18 times for 98 yards (5.4 avg.) at ATL (12/15)... Started and gained 88 yards on 24 carries and added a rushing touchdown vs. DAL (12/22). Became the 13th player in team history to rush for 20 career touchdowns with the Redskins... Started and gained 62 rushing yards on 16 carries (3.9 avg.) at NYG (12/29). Also added two receptions for 21 yards (10.5 avg.).

2012 (REDSKINS)

Selected by the Redskins with the draft pick received from Minnesota in exchange for QB Donovan McNabb... Started all 17 games (including postseason) for Washington and rushed 335 times for 1,613 yards and 13 touchdowns, all team rookie records. His 1,613 rushing yards broke Clinton Portis' team record (1,516 in 2005) and were the third highest total by a rookie in NFL history... Named a Pro Bowl Alternate... Started at running back in his NFL debut in a season-opening win at NO (9/9), finishing the game with 28 carries for 96 yards and the first two touchdowns of his career. Became the third Redskins rookie since the merger to score a rushing touchdown in Week 1, joining Michael Westbrook (1995) and Kelvin Bryant (1986)... Started at running back at STL (9/16) and had 16 carries for a team-high

89 yards, in the process becoming the first Redskins running back to post 85-plus-yard games in Weeks 1-2 since Stephen Davis in 1999... Started at running back vs. CIN (9/23), registering 17 rushing attempts for 78 yards and one touchdown on the ground. His third touchdown in the first three weeks made him the first Redskins rookie to score three rushing touchdowns in the first three weeks since Ray McDonald (1967)... Started at running back at TB (9/30), notching his first 100-yard rushing day with 113 yards on 21 carries (5.4 avg.). He and Robert Griffin III beacme the first pair of rookie teammates in NFL history to each rush for four touchdowns over their team's first four games, according to the Elias Sports Bureau... Started vs. ATL (10/7), and had a then-career-high 115 yards on 18 carries. He joined Eric Dickerson as the only rookies in NFL history to rush for at least 75 yards in each of their team's first five games, according to the Elias Sports Bureau. He joined Larry Brown (1972), John Riggins (1983), George Rogers (1986), Earnest Byner (1991) and Terry Allen (1996) as the only backs in team history since the merger to open a season with at least 75 yards in the first five games of a season... Started and rushed 16 times for 47 yards (2.9 avg.) with a touchdown vs. MIN (10/14)... Started at NYG (10/21) and rushed 22 times for a career-high 120 yards (5.5 avg.), marking his third career 100-yard rushing performance. Also had a career-high two receptions for 10 yards (5.0 avg.). Earned Pepsi Rookie of the Week honors... Started at PIT (10/28) and rushed 13 times for 59 yards (4.5 avg.). Became the first Redskins rookie since at least 1970 to have seven 50-yard rushing games in the first eight games of a season... Started vs. CAR (11/4), and rushed for 76 yards on 13 carries (5.8 avg.). His 793 rushing yards through nine games, the most by a rookie through nine games since Adrian Peterson rushed for 1,081 yards through nine games as a rookie with Minnesota in 2007... Started in a win vs. PHI (11/18) and gained 76 rushing yards on 20 carries, giving him 869 rushing yards through 10 games, making him the 12th NFL rookie since the 1970 AFL-NFL merger to rush for 850 yards or more in the first 10 games of a season. Was the first Redskins rookie to accomplish the feat... Rushed for 113 yards on 24 carries (4.7 avg.) with one touchdown in a Thanksgiving Day win at DAL (11/22)... Started on Monday Night Football vs. NYG (12/3) and rushed for a career-high 124 yards on 22 carries, his fifth 100-yard rushing effort of the season. Morris' five 100-yard rushing games became the most by a Redskins rookie in a single season since the 1970 NFL-AFL merger. With a 19-yard run in the first quarter, he eclipsed 1,000 rushing yards for the season and became the first 1,000-yard rusher for the Redskins since Clinton Portis in 2008. It represents the 23rd 1,000-yard rushing season by a Redskins player in team history and only the second by a rookie. Morris broke the Redskins' record for rushing yards by a rookie with a 16-yard gain in the third quarter that pushed him past Reggie Brooks' former rookie record of 1,063 rushing yards for the Redskins during the 1993 season... Started in a win vs. BAL (12/9) and notched his third straight 100-yard rushing day, being credited with 23 carries for 122 yards and one touchdown. The league later amended his yardage total to 129, a career high. The 100-yard rushing game was his sixth of the season, marking the most 100-yard rushing games in a season by a Redskin since 2008 (Clinton Portis - six). Earned Pepsi Rookie of the Week honors for the performance, his second such award of the season... Started in a win at CLE (12/16) and finished the game with 26 carries for 87 rushing yards and two touchdowns. The two rushing touchdowns gave him nine on the season, surpassing Skip Hicks (eight in 1998) to set the Redskins' record for rushing touchdowns in a rookie season. The game was his' second multi-touchdown game of his career and his first since his NFL debut at New Orleans in Week 1... Started in a win at PHI (12/23) and gained 91 yards on 22 carries with one rushing touchdown. With the touchdown, he tied Pro Football Hall of Famer Charley Taylor for the Redskins' rookie record for total touchdowns in a season (10 in 1964). His 10 touchdowns this season mark the 12th double-digit rushing touchdown season in team history and the first since Clinton Portis in 2007 (11)... Started in a divisionclinching win vs. DAL (12/30) and rushed 33 times for 200 rushing yards with three touchdowns, all career highs. Finished the season with 1,613 yards, breaking Clinton Portis' team record for rushing yards in a season (1,516 in 2005). Finished second in the NFL in rushing yards (1,613) and

	YEAR-BY-YEAR STATS								
RUSH	IING								
Year	Team	GP	GS	Att	Yds	Avg	Lg	TD	
2012	Was	16	16	335	1613	4.8	39t	13	
2013	Was	16	16	276	1275	4.6	45t	7	
2014	Was	10	10	172	701	4.1	29	6	
Caree	r	42	42	783	3589	4.6	45t	26	
RECE	IVING								
Year	Team	GP	GS	No	Yds	Avg	Lg	TD	
2012	Was	16	16	11	77	7.0	20	0	
2013	Was	16	16	9	78	8.7	17	0	
2014	Was	10	10	10	104	10.4	26	0	
Caree	r	42	42	30	259	8.6	26	0	
ADDITIONAL Fumbles-Lost: 4-3 in 2012, 4-3 in 2013, 2-0 in 2014									
POST	SEASON								
Year	Team	GP	GS	Att	Yds	Avg	Lg	TD	
2012	Was	1	1	16	80	5.0	18	0	
NFL t	otals	1	1	16	80	5.0	18	0	

CAREER HIGHS

SINGLE-GAME

Reggie Brooks (1993)

 Carries:
 33, vs. Dallas (12/30/12)

 Rushing Yards:
 200, vs. Dallas (12/30/12)

 Long (Rushing):
 45t. at Dallas (10/13/13)

 Rushing Touchdowns:
 3, vs. Dallas (12/30/12)

 Receptions:
 3, twice, last vs. NY Giants (09/25/14)

 Receiving Yards:
 27, twice, last vs. NY Giants (09/25/14)

 Long (Receiving):
 26, vs. NY Giants (09/25/14)

REDSKINS HISTORY

Top rushing seasons by yardage in team history:

Player	Season	Att.	Yds	TD
1. ALFRED MORRIS	2012	335	1,613	13
2. Clinton Portis	2005	352	1,516	11
3. Clinton Portis	2008	342	1,487	9

REDSKINS ROOKIE RECORDS Player (Season) Rushing Yards ALFRED MORRIS (2012) 1,613

1,063

Player (Season)Rushing AttemptsALFRED MORRIS (2012)335

Mike Thomas (1975) 235

 Player (Season)
 Rushing TD

 ALFRED MORRIS (2012)
 13

 Skip Hicks (1998)
 8

 Player (Season)
 Total TD

 ALFRED MORRIS (2012)
 13

 Charley Taylor (1964)
 10

rushing touchdowns (13) this season behind Minnesota's Adrian Peterson and Houston's Arian Foster, respectively. His three rushing touchdowns vs. DAL tied a Redskins' team record, marking the 22nd time a Redskin has rushed for three touchdowns in a game. The 200-yard performance was a Redskins rookie record and the first by a Redskin of any experience level since Gerald Riggs' team-record 221 yards on Sept. 17, 1989, vs. Philadelphia. The game was his seventh 100-yard rushing performance of the season, the most by a Redskin since Portis in 2005 (nine).

COLLEGE

Left Florida Atlantic as the school's all-time leading rusher, finishing his career with 3,529 career rushing yards... His 733 career carries and 27 career rushing touchdowns are also school records... Also added 30 receptions for 300 yards and four receiving touchdowns in his career... Finished his career with 16 games of 100 rushing yards or more, including six of his final eight games with the program... Played in 47 games at Florida Atlantic, starting 35... Twice named the University and the Athletic Department's 2012 Male Student Athlete of the Year... Was the team's Co-MVP for his play in 2011... As a senior, finished second in the Sun Belt in rushing yards (1,186) and was named second-team All-Sun Belt... As a junior, was 72 yards shy of becoming the first player in FAU history to post consecutive 1,000-yard seasons... As a sophomore in 2009, secured the Sun Belt rushing title and the school record with 1,392 rushing yards... Played for legendary coach Howard Schnellenberger, a former Redskins draft pick.

PERSONAL

Played in two all-star games, including the East/West Shrine game... Attended Pine Forest (Fla.) H.S., where he saw action on both sides of the ball... Rushed for 1,049 yards as a senior and recorded 17 touchdowns for the Eagles... Defensively, he recorded 147 tackles and five interceptions... Was named Northwest Florida MVP and first-team All-State and was a game MVP... Participated in the PSA All-Star Game... Was an exercise science major at FAU... Was a consistent member of the FAU Athletic Department's 3.0 GPA list... Son of Yvonne and Ronald Morris... Born in Pensacola, Fla on Dec. 12, 1988... Famously drives a 1991 Mazda 626 — referred to as "The Bentley" — which he purchased from his pastor while in college.

COMMUNITY

Was named the Redskins' 2013 Walter Payton Man of the Year for his contributions both on the field and in the community. Was so instrumental to the Washington Redskins Charitable Foundation's impact on area children that he contributed at the Leadership Council Meeting to help the Foundation achieve its mission... Participated in a surprise school visit to Glen Forest Elementary School in Fairfax, Va... Helped Macy's send 200 children back to school in style at the Macy's Back to School Shopping Spree... Received the "Role Model of the Year" Award from the National Conference on Citizenship... Attended the Salute to Play 60 Military challenge kickoff event at Joint Base Andrews... Contributed to the High School Football Forum... Volunteered at the All-Star Survivors Celebration at Redskins Park to support women battling breast cancer... Participated in Hometown Huddle, which helps motivate children to be active and adopt healthy eating habits... Participated in the Georgetown Pediatric Halloween Party, dressing up as Captain America and visiting children at Georgetown Hospital... Participated in Coca-Cola's Get the Ball Rolling Flag Football Experience... Worked with his teammates for the Kaiser Thriving Schools Play 60 Mini-Combine... Made a Play 60 Super School visit to Glebe Elementary School... Attended and distributed food at the Redskins' annual Harvest Feast event... Worked as a celebrity waiter for Ryan Kerrigan's Blitz for the Better Foundation fundraising event at Ruth's Chris Steak House... Attended Darrell Green's annual Christmas With The Redskins party... Volunteered during the Smashing Walnuts Foundation fundraiser in honor of Gabriella Miller... Assisted the Washington Redskins Charitable Foundation with the annual Skins Santa Shoppe event to distribute more than 1,000 toys to underserved vouth.



ORGAN MOSES

TACKLE 6-6 | 318 DOB: 3/3/91



Rookie Virginia MEADOWBROOK H.S. (RICHMOND, VA.)

MILESTONES

NFL debut: 9/14/14 (at JAX)

TRANSACTIONS

Selected by the Washington Redskins in the third round (66th overall) of the 2014 NFL Draft.

YEAR-BY-YEAR

2014 (REDSKINS)

Inactive at HOU (9/7)... Made NFL debut vs. JAX (9/14)... Inactive at PHI (9/21)... Contributed on special teams vs. NYG (9/25)... Saw action on offense and special teams vs. SEA (10/6)... Inactive at ARI (10/12) and vs. TEN (10/19)... Played on special teams at DAL (10/27) and at MIN (11/2)... Saw significant action in relief of an injured Trent Williams vs. TB (11/16).

COLLEGE

Played at Virginia from 2010-13, starting 43 of the 48 career games in which he played - 30 at right tackle and 12 at left tackle... Received All-ACC third-team honors as a senior in 2013 while helping Kevin Parks become the Cavaliers' first 1,000-yard rusher in a season since 2004... Was a Coaches All-ACC honorable mention selection as a junior in 2012, starting 11 of 12 games and helping UVA amass more than 500 yards of total offense multiple times in a season for the first time since 2004... Was one of 13 players to start all 13 games for the Cavaliers in 2011... Appeared in 11 of Virginia's 12 games as a freshman, making his collegiate debut against Richmond. Made first collegiate start against UNC, becoming the seventh true freshman nationally to start at offensive tackle in 2010 when he started at right tackle against the Tar Heels.

PERSONAL

Attended Meadowbrook H.S. in Richmond, Va., and also played prep football at Fork Union Military Academy in 2009... Two-time all-state, all-region and all-district selection... Two-time Richmond Times-Dispatch firstteam All-Met selection... Was a Parade and SuperPrep All-American who was rated as a four-star prospect by Rivals.com and Scout.com... Listed as the No. 2 player in Virginia for the class of 2009 by Rivals.com... Son of Marion and Morris Moses... Born March 3, 1991.

YEAR-BY-YEAR STATS							
GAMES/S7	TARTS						
Year	Team	G	GS				
2014	Was	6	0				
Career		6	0				



SANTANA MOSS

WIDE RECEIVER 5-10 | 193 DOB: 6/1/79



14th NFL Season Miami (Fla.) Carol City H.S. (Miami Gardens, Fla.)

HONOR ROLL

Offensive Captain (2011) Pro Bowl selection (2005 season) Second team *Associated Press* All-Pro (2005) Media Good Guy Award (2013)

MILESTONES

NFL debut: 11/18/01 (at MIA)... Redskins debut: 9/11/05 (vs. CHI)... 100th NFL game: 10/5/08 (at PHI)... 100th career start: 11/29/09 (at PHI)... First reception: 12/02/01 (vs. NE, 33 yards from Vinny Testaverde)... First receiving TD: 10/06/02 (vs. KC, 27 yards from Chad Pennington)... First multi-TD game receiving: 11/02/03 (vs. NYG, 3)... First 100-yard receiving game: 10/20/02 (vs. MIN, 111 yards)... First 150-yard receiving game: 11/07/04 (at BUF, 157)... First PR TD: 10/27/02 (vs. CLE, 63 yards)... First postseason receiving TD: 1/4/03 (vs. IND, 4 yards from Chad Pennington)... First postseason 100-yard receiving game: 1/8/05 (at SD, 100 yards)... First postseason PR TD: 1/15/05 (at PIT, 75 yards)... 500th career receiving yard: 11/18/07 (at DAL, 14 yards from Jason Campbell)... 10,000th career receiving yard: 11/17/13 (at PHI, 28 yards from Robert Griffin III)... 50th career receiving touchdown: 12/12/10 (vs. TB, 6 yards from Donovan McNabb)

TRANSACTIONS

Originally selected by the New York Jets in the first round (16th overall) of the 2001 NFL Draft... Traded to the Washington Redskins in exchange for WR Laveranues Coles on March 10, 2005... Re-signed by the Redskins on July 27, 2011... Re-signed by the Redskins on March 13, 2014.

PRO

Enters 2014 having played in 187 career games with 135 starts... Owns 722 career receptions for 10,167 receiving yards (14.1 avg.) and 66 touchdowns through the 2013 season... Has played in nine postseason games with five starts and totaled 36 receptions for 446 yards (12.4 avg.) and four touchdowns... Played first four professional seasons (2001-04) with the New York Jets and his last nine NFL campaigns with the Redskins (2005-13)... Enters 2014 ranking third in Redskins history in career receptions (571), fourth all-time in receiving yards (7,751) and seventh in receiving touchdowns (47)... Owns the Washington record for receiving yards in a single season (1,483 yards in 2005)... Led the Redskins in receiving yards in each of his first six seasons with the team (2005-10)... Has 113 career punt returns for 1,274 yards (11.3 avg.) with three touchdowns... Has been named Player of the Week on five occasions (three for offense and two for special teams)... Enters 2014 as one of only six active players to reach 10,000 career receiving yards (Reggie Wayne, Andre Johnson, Steve Smith, Larry Fitzgerald and Anquan Boldin.

YEAR-BY-YEAR

2014 (REDSKINS)

Inactive for first five weeks. Made season debut at ARI (10/12) and saw action on offense vs. TEN (10/19), vs. DAL (10/27) and at MIN (11/2)...

Inactive vs. TB (11/16).

2013 (REDSKINS)

Played in all 16 games, making one start. Compiled 42 receptions for 452 yards (10.8 avg.) and two touchdowns on the season... Had five receptions for 54 yards (10.8 avg.) vs. PHI (9/9). Also added a nine-yard punt return... Caught three passes for 41 yards and a receiving touchdown at GB (9/15)... Posted 77 receiving yards on seven receptions (11.0 avg.) vs. DET (9/22)... Saw action as a reserve at OAK (9/29)... Caught two passes for 42 yards at DAL (20/13), surpassing the 7,500-yard mark with the Redskins, joining Art Monk, Charley Taylor and Gary Clark as the only players in team history to reach the milestone... Saw action in a reserve role vs. CHI (10/20)... Caught two passes for 20 yards (10.0 avg.) at DEN (10/27). .. Became the ninth active player to reach 700 receptions vs. SD (11/3), catching one pass for two yards. Also added one rush for 18 yards... At MIN (11/7), gained 13 yards on one reception, the 550th of his tenure in Washington, which passed Gary Clark (549) for third-most in team history... Caught two passes for 41 yards (20.5 avg.) at PHI (11/17), in the process becoming the seventh active player to reach 10,000 career receiving yards... Recorded three receptions for 27 yards (9.0 avg.) vs. SF (11/25). Also added a 13-yard punt return... Caught one pass for 15 yards and returned four punts for 35 yards (8.8 avg.) vs. NYG (12/1). Also added a 10-yard rushing attempt... Caught three passes for 30 yards (10.0 avg.) vs. KC (12/8)... Caught eight passes for 64 yards (8.0 avg.) and a late three-yard touchdown from Kirk Cousins at ATL (12/15). The touchdown was his 48th total touchdown as a Redskin, moving him into the Top 10 in team history... Caught two passes for 13 yards (6.5 avg.) vs. DAL (12/22). Returned three punts for 25 yards (11.7 avg.)... Started in a three-receiver set at NYG (12/29) and caught two passes for 13 yards (6.5 avg.). Also tied a career high with five punt returns, gaining 23 yards.

2012 (REDSKINS)

Played in all 16 regular season games with one start... Caught 41 passes for 573 yards (14.0 avg.) with a team-high eight receiving touchdowns, the third-best season touchdown total of his career... Started at wide receiver and caught three passes for 47 yards in a season-opening win at NO (9/9)... Caught three passes for 14 yards at STL (9/16)... Caught his first touchdown pass of the season on a three-yard out from Robert Griffin III vs. CIN (9/23), his only catch of the game... Had three catches for 33 yards at TB (9/30), including two crucial catches for 22 yards on the game-winning drive... Vs. ATL (10/7), caught two passes for a team-high 80 yards and one touchdown. His first reception was a 77-yard score in the fourth quarter to give the team a late lead on Kirk Cousins' first career touchdown pass. The catch was the 650th of his career. His second catch was the 500th reception of his tenure with the Redskins, making him the fourth player in team history to reach the milestone... Had a team-high four receptions for 46 yards vs. MIN (10/14)... Caught three passes for 67 yards (22.3 avg.) with two touchdowns at NYG (10/21). The first touchdown reception was his 40th as a Redskin; the second was the 60th in career (including his time with the Jets), making him the 70th player in NFL history with 60 receiving touchdowns. Was his eighth career game with two or more receiving touchdowns... Had four receptions for 21 yards (5.3 avg.) and caught a touchdown at PIT (10/28). His five receiving touchdowns through eight games matched the Redskins' individual season high from 2011 (Jabar Gaffney - five)... Had one catch for two yards vs. CAR (11/4)... Had one catch for a 61-yard touchdown in a win vs. PHI (11/18) and, in the process, became the ninth active receiver to



reach 9,500 career receiving yards... Caught four passes for 42 yards (10.5 avg.), including an acrobatic catch in the end zone for a six-yard touchdown reception in a Thanksgiving Day win at DAL (11/22)... Appeared at wide receiver in a win vs. NYG (12/3) on Monday Night Football... Caught three passes for 52 yards in a win vs. BAL (12/9)... Caught five passes for 57 yards (11.4 avg.) in a win at CLE (12/16)... Caught two passes for 26 yards (13.0 avg.) and caught his eighth touchdown of the season in a win at PHI (12/23). The touchdown was Moss' 45th as a member of the Redskins. Moss is one of only seven Redskins to catch 45 touchdowns with the organization... Had two catches for 22 yards (11.0 avg.) and one rush for two yards in a division-clinching win vs. DAL (12/30)... Had three catches for 19 yards (6.3 avg.) in NFC Wild Card Round vs. SEA (1/6).

2011 (REDSKINS)

Started at wide receiver vs. NYG (9/11), adding 76 yards on a team-high six receptions (12.7 avg)... Started at wide receiver vs. ARI (9/18) and caught five passes for 61 yards (12.2 avg.) and a touchdown, coming on the 600th reception of his career... Started at wide receiver at DAL (9/26) and caught five passes for a game-high 70 yards... Started at wide receiver at STL (10/2) and caught five passes for 39 yards (7.8 avg.) and one touchdown... Started at wide receiver vs. PHI (10/16) and caught two passes for 38 yards (19.0 avg.)... Started at wide receiver at CAR (10/23) and caught two passes for 17 yards (8.5 avg.) before getting injured in the first half... Was inactive at BUF (10/30), vs. SF (11/6), at MIA (11/13), and vs. DAL (11/20) with a hand injury... Started at wide receiver at SEA (11/27) and caught four passes for 29 yards (7.3 avg.)... Started at wide receiver vs. NYJ (12/4) and caught five passes for 42 yards (8.4 avg.). He became the fourth-leading receiver in Redskins history during the game... Started at wide receiver vs. NE (12/11) and caught three passes for 81 yards (27.0 avg.) and a touchdown. The touchdown reception was his 37th as a member of the Redskins, which tied him with Ricky Sanders for seventh-most in team history... Started at wide receiver at NYG (12/18) and caught two passes for 40 yards (20.0 avg.) and a touchdown. The touchdown moved him into sole possession of seventh-place in team history... Started at wide receiver vs. MIN (12/24) and caught four passes for 46 yards (11.5 avg.)... Started at wide receiver at PHI (1/1/12) and caught three passes for 45 yards (15.0 avg.).

2010 (REDSKINS)

Started all 16 regular season games... Finished the season with a team-leading 93 receptions for 1,115 yards and six touchdowns... Marked the sixth consecutive year he has led the team in receiving yards... Started at wide receiver and tied Chris Cooley for a team-high six receptions vs. DAL (9/12). Was second on the team with 77 receiving yards (12.8 avg.), including a 17-yard reception... Opened the game at wide receiver vs. HOU (9/19) and led the team in catches and yards with 10 for 89 (8.9 avg.). The 10 receptions were a season high... Led the team for the third consecutive game in receptions with six and amassed a season high 124 yards (20.7 avg.) at STL (9/26). Hauled in a 21-yard touchdown as well as a 56-yard pass in the game... Started at wide receiver at PHI (10/3), but was held to no catches and one rushing attempt for five yards... Tied Chris Cooley for a team-high seven receptions and led the team in receiving yards with 118 (16.9 avg.) vs. GB (10/10). Had a long catch of 52 yards, which was a game high... In backto-back weeks, led the team with eight receptions totaling 77 yards (9.6 avg.) vs. IND (10/17)... For the third consecutive week, hauled in a teamhigh 63 yards on five receptions (12.6 avg.) at CHI (10/24). Also added in a 24-yard touchdown pass in the first quarter... Caught a team-high six passes for 56 yards (9.3 avg.) at DET (10/31), including a long of 18 yards... Started at wide receiver and had three catches for 28 yards (9.3 avg.) vs. PHI (11/15)... Hauled in six receptions for a team-high 106 yards (17.7 avg.) at TEN (11/21). Caught a 5-yard touchdown pass in the first quarter and had a long reception of 48 yards... Tied Chris Cooley for a team-high five grabs while amassing 40 yards (8.0 avg.) vs. MIN (11/28)... Started at wide receiver at NYG (12/5) and made two receptions for 24 yards (12.0 avg.)... Had a game-high seven catches and led the team with 82 yards (11.7 avg.) vs. TB (12/12). Made a six-yard touchdown catch in the fourth quarter and had a long grab of 22 yards... Led the team with eight receptions on 72 receiving yards (9.0 avg.) at DAL (12/19). Hauled in two touchdown passes of 10 and five yards in the third and fourth quarter, respectively. This marked the first game that he had two or more touchdowns since 10/1/06 vs. JAX when he totaled three touchdown receptions... Tied Chris Cooley for a team-high five catches and led the team with 85 receiving yards (17.0 avg.) at JAX (12/26), including a long pass of 38 yards... Hauled in a game-high nine receptions for a team-leading 74 yards (8.2 avg.) vs. NYG (1/2).

2009 (REDSKINS)

Started all 16 regular season games... Finished the season with a team-leading 70 receptions for 902 yards and three touchdowns... Caught five passes for 47 yards at ATL (11/8), passing the 7,000 career receiving yard mark, one of only 15 active players (107 in NFL history) to accomplish the feat... Caught four passes for 28 yards and a touchdown at PHI (11/29), a game that marked his 100th career start... Caught six passes for 55 yards at SD (1/4), with his last reception marking his 500th career catch... Caught a season-high 10 passes for a career-high 178 yards and a touchdown at DET (9/27)... Caught two passes for 74 yards and a touchdown vs. TB (10/4), including a game-winning, season-long 59-yard touchdown catch in the third quarter, which marked the 18th catch of his career to cover at least 50 yards, 13 of which have gone for touchdowns... Prior to Moss, the last Redskins player to have touchdown catches of at least 50 yards in consecutive games was wide receiver Gary Clark on Dec. 6 and Dec. 13, 1987.

2008 (REDSKINS)

Started in all 16 regular season games... Finished second on the Redskins in receptions (79) and led the team in receiving yards (1,044) and touchdown receptions (6)... Tied for eighth in the NFC in receptions (79)... Was eighth in the NFC and 14th in the NFL receiving yards (1,044)... Had the third 1,000-yard receiving season of his career (second as a member of the Redskins)... Tied for 12th in the NFC in touchdown receptions (6)... Had three games with 100 or more yards receiving vs. New Orleans (9/14), at DAL (9/28) and at DET (10/26)... Totaled 16 plays of 20 or more yards from scrimmage (15 receptions and one rushing play in 2008)... Had a receiving touchdown in six consecutive games dating back to the 2007 regular season and postseason - vs. ARI (9/21/08); vs. NO (9/14/08); at NYG (9/4/08); at SEA (1/5/08); vs. DAL (12/30/07) and at MIN (12/23/07)... His sixth straight game with a receiving touchdown against ARI (9/21) tied a club record with WR Bobby Mitchell, who accomplished this feat in 1964... Marked the second-longest touchdown streak of Moss' career (had seven straight games with a receiving touchdown from October 12 - November 23, 2003)... Had a team-high seven receptions for 164 yards vs. New Orleans (9/14) – marking the second-highest single-game yardage total of his career... Hauled in the go-ahead 67-yard touchdown reception in the fourth quarter against the Saints... Posted seven receptions for 75 yards, including the go-ahead 17-yard touchdown reception against ARI (9/21)... Had a 50-yard touchdown catch among his season-high nine receptions for 140 yards at DET (10/26)... Returned just his second punt of the season for an 80-yard touchdown at DET (10/26) and was named NFC Special Teams Player of the Week (fifth overall career honor for Player of the Week, three for offense and two for special teams)... Marked his third career punt return for a touchdown (and first as a member of the Redskins) in the regular season and his first since November 3, 2002 at SD... Became the first Redskins player to return a punt for a touchdown since Antwaan Randle El vs. Indianapolis... Became the first player since Chicago's Devin Hester in 2007 to record an 80-yard punt return for a score and a 50-yard touchdown reception in the same game.

2007 (REDSKINS)

Started in 14 regular season games and one postseason contest at SEA (1/5)... Missed two games with a heel injury vs. DET (10/7) and vs. PHI (11/11)... Led all Redskins wide receivers in receptions (61), receiving yards (808) and touchdowns (3)... Recorded a season-high nine receptions for 121 yards at DAL (11/18)... Totaled eight catches for 115 yards and one



touchdown vs. DAL (12/30).

2006 (REDSKINS)

Had 55 receptions for 790 yards (14.4 avg.) and six touchdowns... Recorded his third career three-touchdown game against JAX (10/1), which included the overtime game-winning 68-yard touchdown reception... Named cowinner of the B.J. Blanchard Award (along with DE Phillip Daniels) – an honor given annually to a Redskins player who best helps the local media do their job.

2005 (REDSKINS)

Started all 16 regular season games... Earned his first trip to the Pro Bowl... Led the Redskins in receptions (84), receiving yards (1,483) and average yards per catch (17.7) and was second on the team with nine touchdowns... Had a career high in receptions (84) and receiving yards (1,483)... Established a new franchise record for the most receiving yards in a singleseason with 1,483 (previous mark of 1,436 was set by Bobby Mitchell in 1963)... Finished second in the NFL in receiving yards behind Carolina's Steve Smith and was sixth in the NFC and 10th in the NFL in receptions... Hauled in two touchdown receptions of 39 and 70 yards, respectively, from QB Mark Brunell in the final 3:46 of regulation to lead the Redskins to a thrilling 14-13 victory at DAL (9/19)... Is ranked fifth in club history in receptions in a single season (84)... Also tied for eighth in club history in receiving touchdowns in a single season (9)... Finished with five receptions for 159 yards (31.8 avg.) to lead Washington to its first win over Dallas at Texas Stadium since 1995... Earned NFC Offensive Player of the Week honors twice: at DAL (9/19) and against the NYG (12/24)... Tied his career high with 10 receptions for a career-high 173 yards and two touchdowns at KC (10/16)... Posted longest touchdown reception (78 yards) of his career at KC (10/16).

2004 (JETS)

Played in 15 regular season games and two playoff contests... Tied for second on the Jets (Jerald Sowell) with 45 receptions and led the team with 838 yards (18.6 avg.) and five touchdowns.

2003 (JETS)

Caught 74 passes for 1,105 yards (fifth in the AFC) and became just the sixth player in Jets history to catch 10 touchdowns in a season... Played in 16 regular season games with 12 starts... Crossed over the 1,000-yard receiving mark for the first time in his career as he caught five passes for 52 yards and returned one punt for eight yards against NE (12/20)... Caught three passes for 67 yards, including a 48-yard TD pass that set a new Jets record for the most consecutive games with a TD reception (six) at IND (11/16).

2002 (JETS)

Played in 15 games, with three starts... Led the AFC with a 16.5-yard average on 25 punt returns including two touchdowns... Had 30 receptions for 433 yards (14.4 avg.) and four touchdowns.

2001 (JETS)

Was inactive for 11 games due to torn cartilage in his left knee, an injury suffered in training camp... Returned after surgery to play in five games and finished the season with two receptions for 40 yards and six punt returns for 82 yards.

COLLEGE

Owns the University of Miami's all-time record with 2,546 receiving yards, topping the old mark of 2,423 yards set by Michael Irvin (1985-87)... Played in 41 games with 31 starts from 1997-2000. Was an All-Big East Conference first-team choice as a senior... Became the first player to earn Big East Offensive and Special Teams Player of the Year honors in the same season... Was a standout performer on Miami's track team and captured both the

Page Page		YEA	\ R-1	RY-Y	YFA	R ST	TATS		
Year Team GP GS No Yds Avg Lg TD	DECE		717 1			IV DI	MIS		
2001 NYJ			C.D.	00	N.T.	371			TTD.
2002 NY 15 3 30 433 14.4 47 4									
2003 NY									
2004 NY									
2005 Was		,							
2006 Was									
2007 Was									
2008 Was									
2009 Was									
2010 Was 16 16 93 1115 12 56 6									
2011 Was									
2012 Was									
2013 Was									
2014 Was 4									
RUSHING Year Team GP GS Att Yds Avg Lg TD				0	0				
Year Team GP GS Att Yds Avg Lg TD 2001 NYJ 5 0 1 -6 -6 -6 0 2002 NYJ 15 3 7 48 6.9 14 0 2004 NYJ 15 14 6 18 3 12 0 2005 Was 16 16 3 -3 -1 3 0 2006 Was 14 14 7 82 11.7 35 0 2007 Was 16 16 1 27 27 27 0 2008 Was 16 16 5 -6 -1.2 7 0 2010 Was 16 16 5 -6 -1.2 7 0 2011 Was 16 1 3 14 4.7 12 0 2014	Caree		191	135	722	10167	14.1	78t	66
Year Team GP GS Att Yds Avg Lg TD 2001 NYJ 5 0 1 -6 -6 -6 0 2002 NYJ 15 3 7 48 6.9 14 0 2004 NYJ 15 14 6 18 3 12 0 2005 Was 16 16 3 -3 -1 3 0 2006 Was 14 14 7 82 11.7 35 0 2007 Was 16 16 1 27 27 27 0 2008 Was 16 16 5 -6 -1.2 7 0 2010 Was 16 16 5 -6 -1.2 7 0 2011 Was 16 1 3 14 4.7 12 0 2014	DIICH	IINC							
2001 NYJ			GP	GS	Δtt	Vde	Ava	Ισ	TD
2002 NYj									
16									
2004 NYJ									
2005 Was									
2006 Was									
2007 Was		Was							
2008 Was 16 16 1 27 27 27 0 2009 Was 16 16 2 8 4 6 0 2010 Was 16 16 5 -6 -1.2 7 0 2011 Was 16 1 3 14 4.7 12 0 2013 Was 16 1 3 14 4.7 12 0 2013 Was 16 1 3 25 8.3 18 0 2014 Was 4 0 0 0 0 0 0 Career 191 135 51 287 5.6 35 0 KICK RETURN Year Team KR Yds Avg Lg TD 2001 NYJ 0 0 - - 0 2002 NYJ 0 0 - - 0 2007 Was 1 12 12.0	2007	Was	14	14		13	4.3	11	0
2010 Was 16 16 5 -6 -1.2 7 0		Was	16	16				27	0
2011 Was	2009	Was	16	16	2	8	4	6	0
2012 Was	2010	Was	16	16		-6	-1.2	7	0
2013 Was 16	2011	Was	12			0	-	-	0
2014 Was 4									
Career 191 135 51 287 5.6 35 0 KICK RETURN Year Team KR Yds Avg Lg TD 2001 NYJ 0 0 - - 0 2002 NYJ 0 0 - - 0 2003 NYJ 0 0 - - 0 2004 NYJ 0 0 - - 0 2005 Was 0 0 - - 0 2007 Was 1 12 12.0 12 0 2008 Was 1 26 26.0 26 0 2009 Was 0 0 - - 0 Career 3 53 17.7 26 0 PUNT RETURN Year Team PR Yds Avg Lg TD 2001 NYJ 25 413 16.5 63t 2 2002 NYJ									
KICK RETURN Year Team KR Yds Avg Lg TD 2001 NYJ 0 0 - - 0 2002 NYJ 0 0 - - 0 2003 NYJ 0 0 - - 0 2004 NYJ 0 0 - - 0 2005 Was 0 0 - - 0 2007 Was 1 12 12.0 12 0 2008 Was 1 26 26.0 26 0 2009 Was 0 - - 0 2013 Was 1 15 15.0 15 0 Career 3 53 17.7 26 0 PUNT RETURN Year Team PR Yds Avg Lg TD <									
Year Team KR Yds Avg Lg TD 2001 NYJ 0 0 - - 0 2002 NYJ 0 0 - - 0 2003 NYJ 0 0 - - 0 2004 NYJ 0 0 - - 0 2005 Was 0 0 - - 0 2007 Was 1 12 12.0 12 0 2008 Was 1 26 26.0 26 0 2009 Was 0 - - 0 0 2013 Was 1 15 15.0 15 0 Career 3 53 17.7 26 0 PUNT RETURN Year Team PR Yds Avg Lg TD 2001 NYJ 25	Caree	r	191	135	51	287	5.6	35	0
2001 NYJ 0 0 - - 0 2002 NYJ 0 0 - - 0 2003 NYJ 0 0 - - 0 2004 NYJ 0 0 - - 0 2005 Was 0 0 - - 0 2007 Was 1 12 12.0 12 0 2008 Was 1 26 26.0 26 0 2009 Was 0 0 - - 0 2013 Was 1 15 15.0 15 0 Career 3 53 17.7 26 0 PUNT RETURN Year Team PR Yds Avg Lg TD 2001 NYJ 25 413 16.5 63t 2 2003 NYJ 30 332 11.1 47 0 2004 NYJ 27	KICK	RETURN							
2002 NYJ 0 0 - - 0 2003 NYJ 0 0 - - 0 2004 NYJ 0 0 - - 0 2005 Was 0 0 - - 0 2007 Was 1 12 12.0 12 0 2008 Was 1 26 26.0 26 0 2009 Was 0 0 - - 0 2013 Was 1 15 15.0 15 0 Career 3 53 17.7 26 0 PUNT RETURN Year Team PR Yds Avg Lg TD 2001 NYJ 6 82 13.7 23 0 2002 NYJ 25 413 16.5 63t 2 2003 NYJ 30 332 11.1 47 0 2004 NYJ 27 <t< th=""><th>Year</th><th></th><th>KR</th><th>Yds</th><th>Avg</th><th>Lg</th><th>TD</th><th></th><th></th></t<>	Year		KR	Yds	Avg	Lg	TD		
2003 NYJ 0 0 - - 0 2004 NYJ 0 0 - - 0 2005 Was 0 0 - - 0 2007 Was 1 12 12.0 12 0 2008 Was 1 26 26.0 26 0 2009 Was 0 - - 0 2013 Was 1 15 15.0 15 0 Career 3 53 17.7 26 0 PUNT RETURN Year Team PR Yds Avg Lg TD 2001 NYJ 6 82 13.7 23 0 2002 NYJ 25 413 16.5 63t 2 2003 NYJ 30 332 11.1 47 0 2004 NYJ 27 225 8.3 46 0 2005 </th <th></th> <th></th> <th></th> <th></th> <th>-</th> <th>-</th> <th></th> <th></th> <th></th>					-	-			
2004 NYJ 0 0 - - 0 2005 Was 0 0 - - 0 2007 Was 1 12 12.0 12 0 2008 Was 1 26 26.0 26 0 2009 Was 0 0 - - 0 2013 Was 1 15 15.0 15 0 Career 3 53 17.7 26 0 PUNT RETURN Year Team PR Yds Avg Lg TD 2001 NYJ 6 82 13.7 23 0 2002 NYJ 25 413 16.5 63t 2 2003 NYJ 30 332 11.1 47 0 2004 NYJ 27 225 8.3 46 0 2005 Was 7 40 5.7 14 0 2007 Was 0					-	-			
2005 Was 0 0 - - 0 2007 Was 1 12 12.0 12 0 2008 Was 1 26 26.0 26 0 2009 Was 0 0 - - 0 2013 Was 1 15 15.0 15 0 Career 3 53 17.7 26 0 PUNT RETURN Year Team PR Yds Avg Lg TD 2001 NYJ 6 82 13.7 23 0 2002 NYJ 25 413 16.5 63t 2 2003 NYJ 30 332 11.1 47 0 2004 NYJ 27 225 8.3 46 0 2005 Was 7 40 5.7 14 0 2007 Was 0 - - 0 2008 Was 6 124 <th></th> <th></th> <th></th> <th></th> <th>-</th> <th>-</th> <th></th> <th></th> <th></th>					-	-			
2007 Was 1 12 12.0 12 0 2008 Was 1 26 26.0 26 0 2009 Was 0 0 - - 0 2013 Was 1 15 15.0 15 0 Career 3 53 17.7 26 0 PUNT RETURN Year Team PR Yds Avg Lg TD 2001 NYJ 6 82 13.7 23 0 2002 NYJ 25 413 16.5 63t 2 2003 NYJ 30 332 11.1 47 0 2004 NYJ 27 225 8.3 46 0 2005 Was 7 40 5.7 14 0 2007 Was 0 - - 0 2008 Was 6 124 20.7 80t 1 2009 Was 11 <t< th=""><th></th><th></th><th></th><th></th><th>-</th><th>-</th><th></th><th></th><th></th></t<>					-	-			
2008 Was 1 26 26.0 26 0 2009 Was 0 0 - - 0 2013 Was 1 15 15.0 15 0 Career 3 53 17.7 26 0 PUNT RETURN Year Team PR Yds Avg Lg TD 2001 NYJ 6 82 13.7 23 0 2002 NYJ 25 413 16.5 63t 2 2003 NYJ 30 332 11.1 47 0 2004 NYJ 27 225 8.3 46 0 2005 Was 7 40 5.7 14 0 2007 Was 0 - - 0 2008 Was 6 124 20.7 80t 1 2009 Was 11 52 4.7 11 0 2013 Was 18 <t< th=""><th></th><th></th><th></th><th></th><th></th><th></th><th></th><th></th><th></th></t<>									
2009 Was 0 0 - - 0 2013 Was 1 15 15.0 15 0 Career 3 53 17.7 26 0 PUNT RETURN Year Team PR Yds Avg Lg TD 2001 NYJ 6 82 13.7 23 0 2002 NYJ 25 413 16.5 63t 2 2003 NYJ 30 332 11.1 47 0 2004 NYJ 27 225 8.3 46 0 2005 Was 7 40 5.7 14 0 2007 Was 0 - - 0 2008 Was 6 124 20.7 80t 1 2009 Was 11 52 4.7 11 0 2013 Was 18 130 7.2 18 0									
2013 Was 1 15 15.0 15 0 Career 3 53 17.7 26 0 PUNT RETURN Year Team PR Yds Avg Lg TD 2001 NYJ 6 82 13.7 23 0 2002 NYJ 25 413 16.5 63t 2 2003 NYJ 30 332 11.1 47 0 2004 NYJ 27 225 8.3 46 0 2005 Was 7 40 5.7 14 0 2007 Was 0 - - 0 2008 Was 6 124 20.7 80t 1 2009 Was 11 52 4.7 11 0 2013 Was 18 130 7.2 18 0									
Career 3 53 17.7 26 0 PUNT RETURN Year Team PR Yds Avg Lg TD 2001 NYJ 6 82 13.7 23 0 2002 NYJ 25 413 16.5 63t 2 2003 NYJ 30 332 11.1 47 0 2004 NYJ 27 225 8.3 46 0 2005 Was 7 40 5.7 14 0 2007 Was 0 - - 0 2008 Was 6 124 20.7 80t 1 2009 Was 11 52 4.7 11 0 2013 Was 18 130 7.2 18 0									
PUNT RETURN Year Team PR Yds Avg Lg TD 2001 NYJ 6 82 13.7 23 0 2002 NYJ 25 413 16.5 63t 2 2003 NYJ 30 332 11.1 47 0 2004 NYJ 27 225 8.3 46 0 2005 Was 7 40 5.7 14 0 2007 Was 0 - - 0 2008 Was 6 124 20.7 80t 1 2009 Was 11 52 4.7 11 0 2013 Was 18 130 7.2 18 0									
Year Team PR Yds Avg Lg TD 2001 NYJ 6 82 13.7 23 0 2002 NYJ 25 413 16.5 63t 2 2003 NYJ 30 332 11.1 47 0 2004 NYJ 27 225 8.3 46 0 2005 Was 7 40 5.7 14 0 2007 Was 0 - - 0 2008 Was 6 124 20.7 80t 1 2009 Was 11 52 4.7 11 0 2013 Was 18 130 7.2 18 0									
2001 NYJ 6 82 13.7 23 0 2002 NYJ 25 413 16.5 63t 2 2003 NYJ 30 332 11.1 47 0 2004 NYJ 27 225 8.3 46 0 2005 Was 7 40 5.7 14 0 2007 Was 0 - - 0 2008 Was 6 124 20.7 80t 1 2009 Was 11 52 4.7 11 0 2013 Was 18 130 7.2 18 0			DD	Vdo	A 270	Lo	TD		
2002 NYJ 25 413 16.5 63t 2 2003 NYJ 30 332 11.1 47 0 2004 NYJ 27 225 8.3 46 0 2005 Was 7 40 5.7 14 0 2007 Was 0 - - 0 2008 Was 6 124 20.7 80t 1 2009 Was 11 52 4.7 11 0 2013 Was 18 130 7.2 18 0									
2003 NYJ 30 332 11.1 47 0 2004 NYJ 27 225 8.3 46 0 2005 Was 7 40 5.7 14 0 2007 Was 0 - - 0 2008 Was 6 124 20.7 80t 1 2009 Was 11 52 4.7 11 0 2013 Was 18 130 7.2 18 0									
2004 NYJ 27 225 8.3 46 0 2005 Was 7 40 5.7 14 0 2007 Was 0 - - 0 2008 Was 6 124 20.7 80t 1 2009 Was 11 52 4.7 11 0 2013 Was 18 130 7.2 18 0									
2005 Was 7 40 5.7 14 0 2007 Was 0 0 - - 0 2008 Was 6 124 20.7 80t 1 2009 Was 11 52 4.7 11 0 2013 Was 18 130 7.2 18 0									
2007 Was 0 0 - - 0 2008 Was 6 124 20.7 80t 1 2009 Was 11 52 4.7 11 0 2013 Was 18 130 7.2 18 0									
2008 Was 6 124 20.7 80t 1 2009 Was 11 52 4.7 11 0 2013 Was 18 130 7.2 18 0									
2009 Was 11 52 4.7 11 0 2013 Was 18 130 7.2 18 0			6		20.7	80t	1		
	2009						0		
Career 130 1398 10.8 80t 3									
	Caree	r	130	1398	10.8	80t	3		

Fumbles-Lost: 2-0 in 2002, 4-2 in 2003, 2-0 in 2004, 3-1 in 2005, 2-0 in 2006,

2-2 in 2007, 1-1 in 2008, 2-1 in 2009, 3-2 in 2010, 2-1 in 2012, 2-2 in 2013

ADDITIONAL



triple jump and the long jump at the 2000 Big East Conference Outdoor Track & Field Championships... Named the Most Outstanding Field Performer for the 2000 Big East Outdoor Track & Field championships and won the 1999 Big East Indoor 60-meter championship, while establishing a conference record (6.83)... Was a member of the 400-meter relay team that captured first place at the 1999 Big East Outdoor Track & Field Championships.

PERSONAL

Earned third team All-State honors following his senior season at Carol City (Fla.) H.S. after leading the team with 25 receptions for 600 yards and 12 touchdowns as a senior, and amassing 450 yards on 12 kickoff returns with one touchdown... Ran track and was a two-time state champion in the triple jump... Set a school record in the triple jump with a leap of 48'6" and won the state title in the long jump during his junior season... Majored in liberal arts at the University of Miami... In 2002, he and brother Sinorice started the Moss Foundation, which is dedicated to strengthening and improving, physically and spiritually, the children in America... In 2009, through the Washington Redskins Charitable Foundation participated in Hometown Huddle, played video games with U.S. troops stationed overseas with Pro vs. GI Joe, handed out coats to needy local youth with Randle El Warms Up Washington's Youth... In 2008, participated in a national public service announcement in conjunction with the National Football League and the United Way for the 1st Down for Fitness program - an initiative that promotes importance of young kids staying fit by exercising... Hosted the Moss Brothers Celebrity Weekend in Miami for the past decade along with his brother Sinorice - a weekend focused on visiting and spending time with youth in South Florida. The weekend includes a cookout, a football clinic, a charity basketball or softball game and an autograph session with current and former NFL and NBA players... In the offseason, Moss' training regimen includes martial arts and a kick-boxing program... Has two sons, Santana, Jr. and Savion, and two daughters, Saniya and Sienna.

CAREER HIGHS

SINGLE-GAME	
Receptions:	10, four times, last vs. Houston (09/19/10)
Receiving Yards:	178, at Detroit (09/27/09)
Long (Receiving):	78t, twice, last vs. Atlanta (10/07/12)
Receiving Touchdowns:	3, three times, last at JAX (10/01/06)
Carries:	3, at Minnesota (09/11/06)
Rushing Yards:	33, vs. Tennessee (10/15/06)
Long (Rushing):	35, vs. Tennessee (10/15/06)
Kick Returns:	1, twice, last vs. Cleveland (10/19/08)
Kick Return Yards:	26, vs. Cleveland (10/19/08)
Kick Return Long:	26, vs. Cleveland (10/19/08)
Punt Returns:	5, twice, last at NYG (12/29/13)
Punt Return Yards:	116, at San Diego (11/03/02)
Punt Return Long:	80t, at Detroit (10/26/08)
Punt Return Touchdowns:	1, three times, last at DET (10/26/08)
SINGLE-SEASON	02 (2010)
Receptions:	93 (2010)
Receiving Yards:	1,483 (2005)
Receiving Touchdowns:	10 (2003)
Carries:	10 (2003)
Rushing Yards:	82 (2006)
Kick Returns:	1 (twice, 2007 and 2008)
Kick Return Yards:	26 (2008)
Punt Returns:	30 (2003)
Punt Return Yards:	413 (2002)
Punt Return Touchdowns:	2 (2002)

POSTSEASON STATS										
POSTS	POSTSEASON RECEIVING									
Year	Team	GP	GS	No	Yds	Avg	Lg	TD		
2001	NYJ	1	0	1	20	20.0	20	0		
2002	NYJ	2	0	9	87	9.7	17	1		
2004	NYJ	2	2	8	131	16.4	47t	1		
2005	Was	2	2	9	121	13.4	39	1		
2007	Was	1	1	6	68	11.3	30t	1		
2012	Was	1	0	3	19	6.3	10	0		
NFL to	otals	9	5	36	446	12.4	47t	4		
	SEASON RUSH									
	Team	No	Yds	0	Lg	TD				
	NYJ	2	32	16.0						
	Was	2		6.0	11	0				
Career	•	4	44	11.0	25	0				
росто	SEASON KICK	DETI	IDNI							
Year	Team	KET		Arro	Ια	TD				
	NYI	2	40	20.0	Lg 21	0				
Career	· · · · · · · · · · · · · · · · · · ·	2	40	20.0	21	0				
Career		2	40	20.0	21	U				
POSTS	SEASON PUNT	RET	URN							
Year	Team	PR	Yds	Avg	Lg	TD				
2002	NYJ	2	6	3.0	6	0				
2004	NYJ	5	83	16.6	75t	1				

REDSKINS ALL-TIME RECEPTIONS

12.7 75t

PLAYER	TOTAL	YEARS
Art Monk	888	1980-93
Charley Taylor	649	1964-77
SANTANA MOSS	567	2005-13
Gary Clark	549	1985-92

REDSKINS ALL-TIME RECEIVING YARDS


PLAYER	TOTAL	YEARS
Art Monk	12,026	1980-93
Charley Taylor	9,110	1964-77
Gary Clark	8,732	1985-92
SANTANA MOSS	7,725	2005-13
Bobby Mitchell	6,492	1962-68

REDSKINS TEAM LEADER

Most seasons leading the Redskins in receiving yards:

PLAYER	TOTAL	YEARS
Charley Taylor	8	1966-69, 72-75
Art Monk	6	1980, 81, 84-85, 89, 91
SANTANA MOSS	6 *	2005-10
Hugh Taylor	6*	1949-54
*consecutive		

Career



TRENT MURPHY

LINEBACKER 6-5 | 258 DOB: 12/20/90



Rookie Stanford Brophy College Prep (Phoenix, Ariz.)

MILESTONES

NFL debut: 9/7/14 (at HOU)... **First NFL start:** 10/27/14 (at DAL)... First sack: 11/2/14 (at MIN, Teddy Bridgewater)

TRANSACTIONS

Selected by the Washington Redskins in the second round (47th overall) of the 2014 NFL Draft.

YEAR-BY-YEAR

2014 (REDSKINS)

Contributed on defense and special teams in NFL debut at HOU (9/7) and vs. JAX (9/14)... Made one solo tackle at PHI (9/21)... Recorded a careerhigh four tackles (one solo) vs. NYG (9/25)... Added a solo tackle vs. SEA (10/6)... Contributed on defense at ARI (10/12)... Made three tackles (one solo) vs. TEN (10/19)... Made first career start in an overtime win at DAL (10/27), adding a solo tackle and the first fumble recovery and pass defensed of his career... Started and contributed four tackles (three solo) including his first NFL sack at MIN (11/2)... Started and recorded a sack for a second consecutive game among his two tackles vs. TB (11/16).

COLLEGE

Played at Stanford from 2009-13, starting 42 of the 44 career games in which he appeared... Finished career with 32.5 career sacks (third in Stanford history) and 52.5 career tackles for loss (fifth)... Was a consensus All-American as a redshirt senior in 2013, earning first-team honors from Walter Camp, AFCA, FWAA, SI.com, ESPN.com, Phil Steele and The Sporting News, as well as second-team honors from the Associated Press, USA Today, Athlon Sports and CBSSports.com after leading the nation with 15.0 sacks. Team captain recorded 62 tackles (37 solo), two forced fumbles, six pass breakups and one blocked kick in addition to adding a 30-yard interception return for touchdown against Washington State... Was an All-Pac-12 performer at defensive end in 2012, starting all 14 games and leading the Cardinal with 10.0 sacks, the program's most since 2004. Notched his first career interception at Washington and returned it 40 yards for a touchdown. Earned the Jack Huston Award for exceptional performance and unheralded efforts... Started all 13 games and posted 40 tackles and 6.5 sacks in 2011... Limited by injury to two games in 2010 after not appearing in game action in 2009... Also participated in track and field in spring 2011, throwing a 158-5 in discus at the Payton Jordan Invitational.

PERSONAL

Attended Brophy College Preparatory in Phoenix, where he was the Arizona Republic All-State Defensive Player of the Year in 2008... Posted 59 tackles, 9.5 sacks, three fumble recoveries and two blocked field goals as a team captain as a senior... Helped team to runner-up Arizona Division 5A1 finish as a senior one year after winning a state title as a junior... Also lettered in basketball and track. Was a state champion in discus after throwing 193, a school record... Rated as the nation's 41st-best strong side defensive end and 19th-best recruit in Arizona by Rivals.com... Majored in science, technology and society and minored in political science... Hobbies include team roping, volunteering, steer wrestling, fishing and spending time with family... Full name: Trenton Allen Murphy... Son of Jerry and Laurie Murphy... Older sister, Kayli, played basketball at Arizona State... Born Dec. 20, 1990.

YEAR-BY-YEAR STATS

DEFENSE

Year	Team	G	GS	Tack	Solo	Sack	INT	PD
2014	Was	10	3	16	9	2	0	1
Caree	r	10	3	16	9	2	0	1

*Tackle stats according to STATS, LLC

ADDITIONAL

Fumbles Forced-Recovered: 1-1 in 2014



NILES PAUL

TIGHT END 6-1 | 241 DOB: 8/9/89



4th NFL Season Nebraska North H.S. (Omaha, Neb.)

MILESTONES

NFL debut: 9/11/11 (vs. NYG)... First reception: 10/23/11 (at CAR, 14 yards from John Beck)... First receiving TD: 11/22/12 (at DAL, 29 yards from Robert Griffin III)

TRANSACTIONS

Selected by the Washington Redskins in the fifth round (155th overall) of the 2011 NFL Draft.

PRO

Former wide receiver who made the transition to tight end in 2012 and is one of the league's premier gunners in punt coverage... Handled kick return duties down the stretch run of Washington's 2012 NFC East championship season... One of the league's most lethal punt coverage gunners... Enters 2014 having previously appeared in 44 games with 10 starts... Had 14 catches for 228 yards (16.3 avg.) and one touchdown through 2013.

YEAR-BY-YEAR

2014 (REDSKINS)

Registered career highs at HOU (9/7) with four receptions for 86 yards and a career-long 48-yard reception... Caught a two-yard touchdown pass in the midst of recording career highs in receptions (eight) and receiving yards (99) vs. JAX (9/14)... Caught six passes for 68 yards (11.3 avg.) at PHI (9/21)... Recorded three receptions for 60 yards before exiting the game with an injury vs. NYG (9/25). Became the first Redskins tight end to record at least 60 receiving yards in four consecutive games since Chris Cooley in Weeks 11-14 of the 2007 season... Started and caught one pass for six yards vs. SEA (10/6)... Started and caught one pass for seven yards at ARI (10/12)... Caught a career-long 50-yard reception among his two catches for 58 yards and also added a fumble recovery on special teams vs. TEN (10/19)... Started in an overtime win at DAL (10/27) and gained 27 yards on three receptions (9.0 avg.)... Caught two passes for 18 yards at MIN (11/2)... Gained 17 yards on three receptions in a start vs. TB (11/16).

2013 (REDSKINS)

Played in 15 games, making four starts... Caught four passes for 51 yards (12.8 avg.) and contributed significantly on special teams... Saw action in a reserve role and on special teams vs. PHI (9/9), at GB (9/15) and vs. DET (9/22)... Caught two passes for 20 yards (10.0 avg.) at OAK (9/29)... Had a nine-yard kick return at DAL (10/13)... Contributed on offense and special teams vs. CHI (10/20) and at DEN (10/27)... Started in a three-tight-end set vs. SD (11/3), catching one pass for six yards and adding a 24-yard kickoff return... Returned three kickoffs for 74 yards (24.7 avg.) at MIN (11/7)... Returned one kickoff for 23 yards at PHI (11/17)... Returned six kickoffs for 102 yards (17.0 avg.), both career highs, vs. SF (11/25)... Inactive with an illness vs. NYG (12/1)... Started at fullback and caught one pass for 25 yards vs. KC (12/8). Also returned eight kickoffs for 179 yards (22.4 avg.) including a season-long 39-yard return... Saw action at ATL (12/15), vs. DAL (12/22) and at NYG (12/29).

2012 (REDSKINS)

Played in 16 regular season games with four starts, posting career highs in

receptions (eight), receiving yards (152) and receiving touchdowns (one)... Saw action on special teams and at tight end in a season-opening win at NO (9/9)... Started at tight end — his first career start at that position — and had three receptions for 13 yards (4.3 avg.)... Saw action at tight end and on special teams vs. CIN (9/23)... Played at tight end and on special teams, catching one pass for 30 yards on a flea flicker at TB (9/30)... Started at tight end and played special teams vs. ATL (10/7)... Played tight end and special teams and had a highlight-reel hit on punt returner Marcus Sherels vs. MIN (10/14)... Saw action at tight end at NYG (10/21) and had his first career rushing attemp for -1 yard... Saw action as a reserve at PIT (10/28), catching one pass for a career-long 37 yards... Had one catch for 22 yards vs. CAR (11/4)... Started at tight end and played on special teams in a win vs. PHI (11/18)... Had one catch in a Thanksgiving Day win at DAL (11/22), hauling in a 29-yard pass from Robert Griffin III for the first touchdown of his career... Started and had one reception for no gain in a win vs. NYG on Monday Night Football (12/3). Also returned a kickoff 39 yards in the second quarter, a career long... Had two kick returns for 37 yards (18.5) in a win vs. BAL (12/9)... Saw action at tight end and on special teams in a win at CLE (12/16)... Had one catch for 21 yards and three kick returns for 56 yards (18.7 avg.) in a win at PHI (12/23)... Had three kick returns for 98 yards (30.7 avg.) with a long of 48 in a division-clinching win vs. DAL (12/30). The 48-yard return was the longest by an NFL player listed as a tight end since 1981 (56, Chicago's Emery Moorehead)... Had five kickoff returns for 97 yards (19.4 avg.) in NFC Wild Card Round vs. SEA (1/6).

2011 (REDSKINS)

Saw action on special teams in his first career game and fielded one punt for zero yards vs. NYG (9/11)... Saw action on special teams vs. ARI (9/18) and recorded one tackle... Saw action on special teams at DAL (9/26)... Saw action at wide receiver and on special teams (10/2) and recorded three special teams tackles (two solo)... Saw action on special teams vs. PHI (10/16)... Started at wide receiver at CAR (10/23) and caught two passes for 25 yards (12.5 avg.)... Saw action at wide receiver and on special teams at BUF (10/30)... Saw action at wide receiver and on special teams vs. SF (11/6) and had one kick return for 15 yards... Was inactive at MIA (11/13), vs. DAL (11/20) and at SEA (11/27) with an injury... Saw action at wide receiver and on special teams vs. NYJ (12/4)... Saw action at wide receiver and on special teams at NYG (12/18). Had the first rushing attempt of his career, gaining seven yards... Started at wide receiver vs. MIN (12/24) and was held without a catch... Saw action at wide receiver and on special teams at PHI (1/1/12).

COLLEGE

In four seasons at Nebraska, played in 46 games, with 29 starts and totaled 103 receptions for 1,532 yards (14.9 avg.) and five touchdowns... Ranks sixth in school history in receptions (103) and fifth in receiving yards (1,532)... Also had 77 kickoff returns for 1,887 yards (24.5 avg.) and two touchdowns and 60 punt returns for 647 yards (10.8 avg.) and one touchdown... Ranks fifth in school history with 4,122 all-purpose yards... As a senior, earned All-Big 12 Conference second team by the league's coaches... Started 12 games a wide receiver and finished second on the team with 39 receptions for 516 yards (13.2 avg.) and one touchdown... Gained 160 yards on 14 punt returns (11.4 avg.) and 464 kickoff return yards and one touchdown on 19 attempts (24.4 avg.)... His 100-yard kickoff return for a touchdown vs. Oklahoma State tied for the second-longest run back in

school history... Finished second on the team with 1,154 all-purpose yards (96.2 ypg)... As a junior, earned All-Big 12 Conference first-team honors as an all-purpose back by The NFL Draft Reports and second-team accolades from the Kansas City Star, Fort Worth Star-Telegram, San Antonio News-Express and Dallas Morning News... Totaled 40 receptions for 796 yards (19.9 avg.), which was the fifth-best yardage total in school history... Had nine receptions for 35 yards or longer... Returned 28 punts for 407 yards (10.7 avg.) and one touchdown... Also returned 16 kickoffs for 446 yards (27.9 avg.)... Totaled 1,697 all-purpose yards, the eighth-best season total in school history... Played in all 13 games, with four starts as a sophomore... Finished with 23 receptions for 214 yards (9.3 avg.)... Registered 969 kickoff return yards, which ranked third in school history and 10th in conference history... Played in seven games as a freshman, catching one pass for six yards. Also had an eight-yard kickoff return.

PERSONAL

Attended North (Neb.) H.S.... As a senior, caught 46 passes for 814 yards and 13 touchdowns, while also averaging more than 18 yards per punt return... Named a first-team All-Nebraska and first-team All-Metro selection by the Omaha World-Herald and a first-team Super-State pick by the Lincoln Journal Star... One of 58 players selected as a Parade All-American... As a junior, earned All-State honors from the Lincoln Journal Star and All-Metro accolades from the World-Herald... Rated as one of the top 20 receiving prospects in the nation by both Rivals.com and Scout.com... Led the West team in receiving in the U.S. Army All-American Game in San Antonio... In track, won the 110-meter dash as a senior... Led the Vikings to the Class A state track title in 2006 by winning four gold medals... Captured the Class A titles in the 110- and 300-meter hurdles and was part of all-class gold medal teams in the 4x100 and 4x400-meter relays... In 2013, participated in the Fuel Up To Play 60 Football Clinic and volunteered in the Macy's Back to School Shopping Spree... In 2012, joined fans at the annual Draft Day Party at FedExField as well as the team's 80th Anniversary Thank You Tour... Coached students at the WRCF and Coca-Cola "Play 60 Flag Football Clinic" as part of the Live Positively: Get the Ball Rolling initiative... Dressed up in costume and visited with children at the WRCF "Pediatric Halloween Party"... Joined WRCF and local Marines to distribute more than 1,000 "Touchdown for Tots" toys to underserved area youth at the annual "Skins Santa Shoppe"... In 2011, helped distribute 3,500 whole turkeys and Thanksgiving food baskets at FedExField to Prince George's County residents in need during the team's annual Harvest Feast... Helped the Washington Redskins Charitable Foundation collect new children's books for distribution to underprivileged children in the Washington, D.C. area... Majored in communication studies and sociology, earning secondteam Academic All-Big 12 in 2008 and was also on the Big 12 Commissioner's Spring Academic Honor Roll... Is the nephew of former Green Bay Packers running back Ahman Green.

	YE	AR-I	RY-Y	YFA	R ST	TATS		
		111	<i>1</i> .		I O I			
	IVING							
Year	Team	GP	GS	No	Yds	Avg	_	TD
2011	Was	13	2	2	25	12.5	14	0
2012		16	4	8	152	19	37	1
2013		15	4	4	51		25	0
2014		10	5	33		13.5		1
Caree	r	54	15	47	674	14.3	50	2
RUSH	IING							
Year	Team	GP	GS	No	Yds	Avg	Lg	TD
2011	Was	13	2	1	7	7	7	0
2012	Was	16	4	1	-1	-1	-1	0
2013	Was	15	4	0	0	0	0	0
2014	Was	10	5	0	0	0	0	0
Caree	r	54	15	2	6	3	7	0
KICK	RETURN							
	Team	KR	Yds	Avg		TD		
2011		1	0	15	15.0	0		
2012		13	0	283	21.8	0		
2013		20	0	411		0		
Caree	r	34	0	709	20.9	0		
דיו וו	RETURN							
Year	Team	PR	Yds	Avg	Lg	TD		
2011		1	0	0	Lg	0		
2011		0	0	-	-	0		
2012		0	0	_	_	0		
Caree		1	0	0	0	0		
Curce	•	•	U	U	J			
Fumb	TIONAL les-Lost: 1-0 in 1 les Forced-Reco							
	SEASON WAS): 1 G							

CAREER HIGHS

SINGLE-GAME	
Receptions:	8, vs. Jacksonville (9/14/14)
Receiving Yards:	99, vs. Jacksonville (9/14/14)
Long (Receiving):	48, at Houston (09/07/14)
Receiving Touchdowns:	1, twice, last vs. Jacksonville (9/14/14)
Carries:	1, at NY Giants (10/21/12)
Rushing Yards:	-1, at NY Giants (10/21/12)
Kick Returns:	6, vs. San Francisco (11/25/13)
Kick Return Yards:	102, vs. San Francisco (11/25/13)
Long (Kick Return):	48, vs. Dallas (12/30/12)

SINGLE-SEASON

 Receptions:
 33 (2014)

 Receiving Yards:
 446 (2014)

 Receiving Touchdowns:
 1 (2012 and 2014)



LOGAN PAULSEN

TIGHT END 6-5 | 261 DOB: 2/26/87



5TH NFL SEASON UCLA Chaminade College Prep (West Hills, Calie)

MILESTONES

NFL debut: 9/26/10 (at STL)... First reception: 12/05/10 (at NYG, 9 yards from Donovan McNabb)... First receiving TD: 12/12/10 (vs. TB, 1 yard from Donovan McNabb)... First postseason receiving TD: 1/6/13 (vs. SEA, 4 yards from Robert Griffin III)

TRANSACTIONS

Signed as a college free agent by the Washington Redskins on April 29, 2010... Re-signed with the Redskins as a restricted free agent on March 13, 2013.

PRO

Enters 2014 having played in 59 career regular season games with 30 starts in four seasons with the Redskins from 2010-13... Compiled 66 career receptions for 723 yards (11.0 avg.) and five touchdowns through the 2013 season... Also had a four-yard touchdown reception in his postseason debut (1/6/13 vs. SEA).

YEAR-BY-YEAR

2014 (REDSKINS)

Started and caught two passes at HOU (9/7)... Started vs. JAX (9/14), helping block for the Redskins 191 rushing yards... Started at PHI (9/21) and caught two passes for seven yards (3.5 avg.)... Caught three passes for 28 yards in a start vs. NYG (9/25)... Started and caught two passes for 11 yards vs. SEA (10/6)... Played on offense and special teams at ARI (10/12)... Started in a comeback win vs. TEN (10/19) and an overtime win at DAL (10/27)... Started at MIN (11/2)... Contributed on offense and special teams vs. TB (11/16).

2013 (REDSKINS)

Started at tight end vs. PHI (9/9)... Caught two passes for 13 yards (6.5 avg.) at GB (9/15)... Started and registered four receptions for 51 yards (12.8 avg.) vs. DET (9/22)... Started and caught two passes for 46 yards (23.0 avg.) including a career-long 33-yard reception at OAK (9/29)... Started at DAL (10/13), helping the Redskins compile more than 200 yards both passing and rushing... Started and helped the Redskins amass 499 total yards vs. CHI (10/20)... Started at DEN (10/27)... Started in a three-tight-end set vs. SD (11/3) and caught three passes for nine yards (3.0 avg.)... Started and gained three yards on two receptions including his first touchdown of the season at MIN (11/7)... Played on offense and special teams at PHI (11/17) and did so in a start vs. SF (11/25)... Started vs. NYG (12/1) and caught three passes for 41 yards, including a 19-yard touchdown... Started and caught three passes for 44 yards including a seven-yard touchdown vs. KC (12/8)... Started and caught three passes for 21 yards (7.0 avg.) at ATL (12/15)... Caught two passes for seven yards (3.5 avg.) vs. DAL (12/22)... Started and registered four receptions for 32 yards (8.0 avg.) at NYG (12/29).

2012 (REDSKINS)

Played in all 16 regular season games, starting 10... Set career highs in receptions (25) and receiving yards (308) and caught one touchdown...Played special teams and tight end in the season-opening win at NO (9/9), catching one pass for 22 yards for a crucial third-down conversion in the final

few minutes of an eight-point win... Saw action at tight end and on special teams at STL (9/16), vs. CIN (9/23), at TB (9/30), vs. ATL (10/7) and vs. MIN (10/14)... Started at NYG (10/21) and caught four passes for 76 yards (19.0 avg.), both career highs... Started at PIT (10/28) and caught four passes for 43 yards (10.8 avg.). Had a career-long 31-yard reception... Started and caught five passes for 59 yards (11.8 avg.) vs. CAR (11/4)... Started and caught one pass for a 17-yard touchdown, his first of the season, in a win vs. PHI (11/18). The touchdown was his first since 12/12/10 against Tampa Bay... Started and had two receptions for 11 yards in a Thanksgiving Day win at DAL (11/22)... Started and had one reception for 11 yards in a win vs. NYG on Monday Night Football (12/3)... Started and had one catch for eight yards in a win vs. BAL (12/9)... Started and caught four passes for 47 yards (11.8 avg.) in a win at CLE (12/16)... Started and had one catch for six yards in a win at PHI (12/23)... Started and had one catch for eight yards in a division-clinching win vs. DAL (12/30)... Made his first career playoff appearance vs. SEA (1/6) in the NFC Wild Card Round and caught two passes for 15 yards, including his first career postseason touchdown reception.

2011 (REDSKINS)

Saw action at tight end and on special teams vs. NYG (9/11), vs. ARI (9/18), at DAL (9/26), at STL (10/3) and vs. PHI (10/16)... Saw action at tight end at CAR (10/23) and caught two passes for 48 yards (24.0 avg.)... Saw action at tight end at BUF (10/30) and vs. SF (11/6)... Made first career start at tight end at MIA (11/13) and caught one pass for 16 yards (16.0 avg.)... Saw action at tight end vs. DAL (11/20) and caught two passes for 17 yards (8.5 avg.)... Saw action at tight end at SEA (11/27) and caught two passes for 14 yards (7.0 avg.)... Started at tight end vs. NYJ (12/4) and vs. NE (12/11)... Started at tight end at NYG (12/18) and caught one pass for nine yards... Saw action at tight end vs. MIN (12/24) and caught one pass for five yards... Started at tight end at PHI (1/1/12) and caught two passes for a then-career-high 29 yards (14.5 avg.).

2010 (REDSKINS)

Played in 11 games and was declared inactive for five games... Totaled two receptions for 10 yards and one touchdown... Declared inactive vs. DAL (9/12) and vs. HOU (9/19)... Made his NFL debut at STL (9/26), seeing action at tight end and on special teams... Declared inactive at PHI (10/3), vs. GB (10/10) and vs. IND (10/17)... Saw action on special teams at CHI (10/24)... Saw action at tight end and on special teams at DET (10/31)... Played tight end and on special teams vs. PHI (11/15), at TEN (11/21) and vs. MIN (11/28)... Played tight end and on special teams at NYG (12/5). Registered his first career reception, a nine-yard grab from quarterback Donovan McNabb... Saw action at tight end vs. TB (12/12). Caught his first career touchdown, a one-yard reception from quarterback Donovan McNabb... Saw action at tight end and on special teams at DAL (12/19)... Played tight end and on special teams at DAL (12/19)...

COLLEGE

Three-year starter at tight end for UCLA... Played in 46 career games with 39 starts and caught 71 passes for 888 yards (12.5 avg.) and one touchdown... Selected as a season captain for 2009... Named to the 2007, 2008 and 2009 John Mackey Award watch lists, which recognize college football's most outstanding tight end... As a fifth-year senior, started all 13 games and caught 29 passes for 362 yards (12.5 avg.)... Second-team selection to the Pac-10 All-Academic Team... Named a semifinalist for the Draddy Award

which is presented by the National Football Foundation for all-around excellence and academic achievement... Earned honorable mention Pac-10 All-Academic team honors... Played in one game in 2008 before injuring his right foot and redshirting... As a junior, started all 13 games and caught 12 passes for 144 yards (12 avg.) and one touchdown... Scored the first touchdown of his career in a win over California... As a sophomore, played in all 13 games at tight end and caught 27 passes for 331 yards (12.3 avg.)... Made his first career start against Utah and led the team with five receptions... Played in six games as a freshman and caught two passes for 33 yards.

PERSONAL

Lettered three seasons as a tight end, defensive end and punter at Chaminade College Preparatory School in Northridge Calif... Rated No. 15 tight end nationally by Scout.com... Named to the All-CIF-Southern Section Division III team as a senior... Named to the Los Angeles Times All-San Fernando Valley team... Named first-team All-Mission League as a junior and senior... Named Male Athlete of the Year as a senior, junior and sophomore at Chaminade... During his junior and senior seasons on offense, totaled 62 receptions for 829 yards and four touchdowns... On defense, totaled 89 tackles and 33 sacks... Established a school record for sacks (24) during his junior season... Lettered three seasons in track and four seasons in soccer... In 2013, participated in the Salute to Play 60 Military Challenge kickoff event at Joint Base Andrews and also served as a celebrity waiter for Ryan Kerrigan's first Blitz for the Better Foundation fundraising event... Has helped the WRCF and Macy's distribute coats, gloves and hats to underserved kids from the Washington, D.C. area at the annual "Covered for the Holidays" event several times... In 2011, helped distribute 3,500 whole turkeys and Thanksgiving food baskets at FedExField to Prince George's County residents in need at the team's annual Harvest Feast... In 2010, participated in the PLAY 60 Challenge Mini-Combine, Chad Rinehart Youth Football Camp and Skins Santa Shoppe... Son of James and Susan Paulsen and has one brother, Hunter... Married his wife, Kelly, in the 2012 offseason and the couple has one son.

	YEAR-BY-YEAR STATS												
RECEIVING	RECEIVING												
Year Team	GP	GS	No	Yds	Avg	Lg	TD						
2010 Was	11	0	2	10	5	9	1						
2011 Was	16	6	11	138	12.5	24	0						
2012 Was	16	10	25	308	12.3	31	1						
2013 Was	16	14	28	267	9.5	33	3						
2014 Was	10	8	9	46	5.1	13	0						
Career	69	38	75	769	10.3	33	5						
POSTSEASO	ON												
Year Team	GP	GS	No	Yds	Avg	Lg	TD						
2012 Was	1	1	2	15	7.5	11	1						
Career	1	1	2	15	7.5	11	1						
ADDITION Fumbles-Lo	AL st: 1-1 in 2013,	1-1 in	2014										

CAREER HIGHS

SINGLE-GAME	
Receptions:	5, vs. Carolina (11/04/12
Receiving Yards:	76, at NY Giants (10/21/12
I (D !!)	21 . (D:((-1,

Long (Receiving): 31, at Pittsburgh (10/28/12) **Receiving Touchdowns:** 1, five times, last vs. KC (12/8/13)

SINGLE-SEASON
Receptions: 28 (2013)
Receiving Yards: 308 (2012)

Receiving Touchdowns: 3 (2013)



TYLER POLUMBUS

TACKLE
6-8 | 308
DOB: 4/10/85



6th NFL Season Colorado Cherry Creek H.S. (Englewood, Colo.)

MILESTONES

NFL debut: 9/8/08 (at OAK)... First start: 11/9/09 (vs. PIT)... Redskins debut: 11/20/11 (vs. DAL)

TRANSACTIONS

Originally signed by Denver as an undrafted free agent on April 28, 2008... Released by Denver on August 24, 2010... Claimed off waivers by Detroit on August 26, 2010... Traded to Seattle for an undisclosed draft choice on August 31, 2010... Signed with Seattle as a restricted free agent on July 25, 2011... Released by Seattle on October 25, 2011... Signed by Washington on November 9, 2011... Re-signed with the Redskins as an unrestricted free agent on March 19, 2013.

PRO

Enters 2014 having appeared in 87 career games with 50 starts... Joined the Redskins during Week 10 of the 2011 season... Has played both guard and tackle with Washington, including starting 15 games at right tackle during Washington's NFC East championship season in 2012 and all 16 games for the team in 2013.

YEAR-BY-YEAR

2014 (REDSKINS)

Started at right tackle vs. HOU (9/7)... Started at right tackle vs. JAX (9/14), helping the Redskins to 41 points and 449 net yards... Started at right tackle and blocked for Kirk Cousins' 427-yard passing day at PHI (9/21)... Started at right tackle vs. NYG (9/25), vs. SEA (10/6) and at ARI (10/12)... Started at right tackle in a comeback win vs. TEN (10/19)... Inactive at DAL (10/27), at MIN (11/2) and vs. TB (11/16).

2013 (REDSKINS)

Started at right tackle and helped quarterback Robert Griffin III pass for 329 yards vs. PHI (9/9)... Started at right tackle and helped the Redskins produce a 300-yard passer and 100-yard rusher at GB (9/15)... Started at right tackle vs. DET (9/22) and helped Griffin III throw for 300 yards for a third consecutive week... Started at right tackle at OAK (9/29) and helped the team to its first win of the season... Started at right tackle at DAL (10/13), helping Washington post more than 200 yards both rushing and passing... Started at right tackle vs. CHI (10/20), helping the Redskins post 499 yards and 45 points... Started at right tackle at DEN (10/27)... Started at right tackle vs. SD (11/3) as the Redskins posted 500 yards of offense... Started at right tackle and helped the Redskins to 191 rushing yards at MIN (11/7)... Started at right tackle in another 400-yard offensive performance at PHI (11/17)... Started at right tackle vs. SF (11/25), vs. NYG (12/1) and vs. KC (12/8)... Started at right tackle at ATL (12/15) and helped Kirk Cousins throw for 381 yards... Started at right tackle vs. DAL (12/22) and at NYG (12/29).

2012 (REDSKINS)

Started all 15 regular season games in which he played... His 15 starts were a career high, surpassing his previous high of eight in Denver in 2009... Started at right tackle in a season-opening win at NO (9/9), helping protect Robert Griffin III, who threw for 320 yards in a season-opening win... Started at right tackle

and helped the Redskins rush for 176 rushing yards at STL (9/16)... Started at right tackle vs. CIN (9/23) and at TB (9/30). Started at right tackle vs. ATL (10/7) and helped Alfred Morris to his second consecutive 100-yard rushing game... Started and helped the Redskins rush for 183 yards vs. MIN (10/14)... Started at NYG (10/21), contributing to the team's 248 rushing yards and 480 yards of total offense... Started at PIT (10/28) and vs. CAR (11/4)... Started in a win vs. PHI (11/18) and helped Robert Griffin III post a perfect passer rating... Started at right tackle in a Thanksgiving Day win at DAL (11/22), helping Griffin III become the first player in team history to throw four touchdown passes in consecutive games... Started at right tackle in a win vs. NYG (12/3) on Monday Night Football and helped the Redskins rush for 207 yards while not allowing a sack... Started at right tackle and helped the Redskins rush for 172 yards in a win vs. BAL (12/9)... Started at right tackle before exiting with a concussion in a win at CLE (12/16)... Inactive (head) at PHI (12/23)... Returned from injury and started in a division-clinching win at DAL (12/30), helping Morris to the single-season team record for rushing yardage with a 200-yard effort in Week 17... Started at right tackle in the NFC Wild Card Round vs. SEA (1/6).

2011 (SEAHAWKS/REDSKINS)

Appeared in five games with Seattle before joining the Redskins in Week 10... Did not play at MIA (11/13)... Started at right tackle vs. DAL (11/20)... Was inactive at SEA (11/27)... Was inactive vs. NYJ (12/4)... Started at right tackle vs. NE (12/11)... Started at right tackle at NYG (12/18)... Saw action on special teams vs. MIN (12/24)... Started at right tackle at PHI (1/1/12).

2010 (SEAHAWKS)

Played in 15 games, starting seven... Ended the season as the team's starting left guard.

2009 (BRONCOS)

Played in 15 games, starting eight.


2008 (BRONCOS)

Played in all 16 games.

COLLEGE

Played 48 career games (28 starts) at Colorado from 2003-07 and earned second-team All-Big 12 Conference accolades as a senior after allowing one sack in 13 starts... Received CU's Eddie Crowder Award in recognition of his leadership as a senior and was the only Buffalo to play every down from scrimmage (961) on either side of the ball while totaling 68 knockdown blocks... Started 12 games as a junior.


PERSONAL



Founded Tyler's Kids Outreach with his wife, Liz, to enrich the lives of children through family, faith and personal growth. Held kids' football clinics at Redskins Park and meet and greets at Ashburn's INOVA Hospital as part of the organization's efforts in 2013... Outside of his foundation work, used the 2013 season to participate in the Fuel Up To Play 60 Football Clinic, and volunteer at the All-Star Survivors Celebration for

women battling breast cancer... Earned SuperPrep All-America honors and first-team all-state recognition from The Denver Post as a senior at Cherry Creek H.S. in Greenwood Village, Colo.... Did not allow a sack as a senior after giving up just one during his junior season... Also lettered twice in basketball and played baseball in high school... Attended the NFL's Business Management and Entrepreneurial Program at the Stanford Graduate School of Business in 2009... Earned a bachelor's degree in business management from Colorado... Married to his wife, Liz, and has two children, Noah (born May 2011) and Lydia (born October 2012).

	YEAR-BY-YEAR STATS								
GAMES/S	STARTS								
Year	Team	GP	GS						
2008	Den	16	0						
2009	Den	15	8						
2010	Sea	15	7						
2011	Sea/Was	10	4						
2012	Was	15	15						
2013	Was	16	16						
2014	Was	7	7						
Career		94	57						
POSTSEA	ASON								
Year	Team	GP	GS						
2010	Sea	2	2						
2012	Was	1	1						
Career		3	3						



TRACY PORTER

CORNERBACK 5-11 | 188 DOB: 8/11/86



7th NFL Season Indiana Port Allen (La.) H.S.

MILESTONES

NFL debut: 9/7/08 (vs. TB)... First NFL start: 9/7/08 (vs. TB)... Redskins debut: 9/25/14 (vs. NYG)... First INT: 9/28/08 (vs. SF, J.T. O'Sullivan)... First INT TD: 10/25/09 (at MIA, 54 yards off Chad Henne)... First FF: 11/8/09 (vs. CAR, Gary Barnidge)... First FR: 11/25/10 (at DAL, Will Smith fumble following Dez Bryant fumble)... First postseason INT: 1/24/10 (vs. MIN, NFC Championship, Brett Favre)... First postseason FF: 1/24/10 (vs. MIN, NFC Championship, Bernard Berrian)... First Super Bowl INT: 2/7/10 (vs. IND, Peyton Manning)... First Super Bowl INT TD: 2/7/10 (vs. IND, 74 yards off Peyton Manning)

TRANSACTIONS

Selected by the New Orleans Saints in second round (40th overall) of 2008 NFL Draft... Signed with the Denver Broncos as an unrestricted free agent on March 23, 2012... Signed with the Oakland Raiders as unrestricted free agent on April 3, 2013... Signed with the Washington Redskins as an unrestricted free agent on March 15, 2014.

PRO

Former Super Bowl XLIV hero who joined the Redskins as an unrestricted free agent in March 2014... Enters 2014 having previously appeared in 65 games with 59 starts, recording 283 tackles (228 solo), 51 passes defensed, 10 interceptions (three returned for touchdowns), four forced fumbles and three fumbles recovered and 2.5 sacks... Best known for his 74-yard fourth-quarter pick six of Peyton Manning in Super Bowl XLIV that sealed the title for the Saints... Prime-time performer who has 12 combined regular season and postseason interceptions entering 2014, 10 of which came in fourth quarters of games.

YEAR-BY-YEAR

2014 (REDSKINS)

Inactive at HOU (9/7), vs. JAX (9/14) and at PHI (9/21)... Made Redskins debut with two assisted tackles vs. NYG (9/25)... Inactive vs. SEA (10/6), at ARI (10/12) and vs. TEN (10/19)... Active but did not play at DAL (10/27) and at MIN (11/2)... Notched two solo tackles and a pass defensed vs. TB (11/16).

2013 (RAIDERS)

Played in and started all 16 games for the first time in his career in his first season in Oakland... Amassed career highs in total tackles (67), solo tackles (53), sacks (1.5) and matched a career high in passes defensed (12). Also added two interceptions, one of which he returned 43 yards for the third regular season touchdown of his career... Made Raiders debut in Week 1 at IND (9/8), registering five tackles (four solo) and an eight-yard sack of Andrew Luck... Had a season-high three passes defensed vs. JAX (9/15)... Secured his first interception as a member of the Raiders vs. PIT (10/27), picking off Ben Roethlisberger in Raider territory in the fourth quarter... Vs. NYG (11/10), picked off Giants quarterback Eli Manning and returned it 43 yards for a touchdown.

2012 (BRONCOS)

Played in six games with four starts, registering 21 tackles (16 solo) and six passes defensed, including an interception he returned 43 yards for a touchdown... Started four of the team's first five games, all at right corner, before an illness sidelined him for nine straight contests... Returned to play in Week 16 but sustained a concussion and missed the final three contests, including the team's playoff loss vs. BAL... In his Denver debut, garnered AFC Defensive Player of the Week honors after icing Denver's Game 1 triumph vs. PIT (9/9), picking off Ben Roethlisberger and scoring on a 43-yard return. Also tied for second on the team's single-game franchise list by matching a career high with five passes defensed... Initially suffered a seizure during the preseason and began feeling symptoms apparently related to the incident prior to Denver's Week 6 game at San Diego.

2011 (SAINTS)

Started 11 of 14 games in his final campaign with the Saints, helping the team to its second 13-3 division-winning season in three years and a third straight playoff berth... Totaled 63 tackles (54 solo), one interception, eight passes defensed, two forced fumbles and one fumble recovery... Also started both postseason games... Forced a Michael Turner fumble, which flew out of bounds, in the third quarter at ATL (11/13)... Racked up a career-high 14 tackles (11 solo) at NYG (11/28), one on which he forced a third-quarter fumble recovered by New Orleans to set up a Saints touchdown two plays later... Helped seal a 31-17 win vs. DET (12/4) by intercepting Matthew Stafford with under three minutes remaining.

2010 (SAINTS)

Registered 63 tackles (48 solo) in 12 games, all starts, as well as one interception, nine passes defensed and one fumble recovery, helping New Orleans to the postseason... Also returned punts (two returns for 6 yards) for the first time since college... Underwent knee surgery and missed games 5-8 before returning to the lineup... Preserved a fourth-quarter Saints lead in eventual 25-22 win on Monday Night Football by intercepting Alex Smith at the New Orleans 10-yard line at SF (9/20).

2009 (SAINTS)

Helped Saints to triumph in Super Bowl XLIV, starting 11 of 12 games played during the regular season and all three in the postseason... Recorded 69 tackles (50 solo), four interceptions and two forced fumbles to assist team to NFC South title, then added 19 stops (15 solo), another forced fumble and two more interceptions in the postseason... Overcame a knee injury that forced him out of four games from Weeks 11-14... Intercepted Kevin Kolb deep in Saints territory on the final play of the game at PHI (9/20)... Broke up three passes vs. NYG (10/18)... Defensed five Chad Henne passes at MIA (10/25), including one tipped into the arms of teammate Darren Sharper en route to a 42-yard touchdown return. Returned an interception of his own for a touchdown, the first of his career, with 1:53 remaining in a 40-34 game to put the game out of reach... Picked off a pass in a second straight game, intercepting Matt Ryan in the fourth quarter to set up a touchdown, the Saints' final points in a 35-27 win vs. ATL (11/2)... Intercepted Josh Freeman in the Saints' end zone vs. TB (12/27)... Played a key role in two fourth-quarter takeaways, helping send the NFC Championship to overtime and sustain New Orleans' playoff run vs. MIN (1/24). Forced a Bernard Berrian fumble, recovered by Jonathan Vilma, at the Saints' 10yard line with Vikings driving for game-tying touchdown. Intercepted Brett Favre with 19 seconds left at the Saints' 22-yard line with Minnesota in range for a game-winning FG... Sealed the Saints' Super Bowl XLIV win vs. IND (2/7) by returning a Peyton Manning interception 74 yards for a touchdown with 3:12 remaining, the Saints' final score in a 31-17 victory.

2008 (SAINTS)

Started the Saints' first five games before a wrist injury landed him on injured reserve, truncating his rookie season... Finished with 32 tackles (26 solo), including his first career sack. Also posted one interception among six passes defensed... Made his NFL debut vs. TB (9/7), starting the season opener and breaking up a pair of passes... Helped Saints to 31-17 win vs. SF (9/28), posting his first NFL sack and interception in the same contest. Sacked J.T. O'Sullivan late in the first half, then picked him off in the Saints' end zone... Dislocated his wrist and did not return vs. MIN (10/6)... Placed on injured reserve on Oct. 7.

COLLEGE

Started 43 career games at Indiana from 2004-07 and graduated with 16 interceptions, second in school history behind Tim Wilbur (19, 1978-82)... Racked up a school-record 413 interception return yards... Also finished with 212 tackles (175 solo), two forced fumbles and four fumble recoveries... Additionally, returned 35 punts for 477 yards (13.6 avg.), with one TD, becoming the first player in program history to score on a punt, fumble recovery and interception return... Named as a first-team All-Big Ten performer as a senior in 2007, starting every game and posting 83 tackles (63 total), with six interceptions... Majored in recreational sports management.

PERSONAL

Attended Port Allen (La.) H.S., lining up at quarterback, running back, wide receiver and cornerback in only two years of prep football... Earned first-team all-district and all-state recognition as a senior defensive back, with 11 interceptions (two returned for touchdowns)... Also lettered in basketball and track... Following Super Bowl XLIV, hometown temporarily renamed itself Porter Allen, La., then named a street in his honor... Has two children, Samari and Synai.

YEAR-BY-YEAR STATS

DEFE	NSE							
Year	Team	G	GS	Tack	Solo	Sack	INT	PD
2008	NO	5	5	25	23	1	1	5
2009	NO	12	11	58	49	0	4	12
2010	NO	12	12	60	45	0	1	7
2011	NO	14	11	52	42	0	1	9
2012	Den	6	4	21	16	0	1	6
2013	Oak	16	16	67	53	1.5	2	12
2014	Was	2	0	4	2	0	0	1
Caree	r	67	59	287	230	2.5	10	52

^{*}Tackle stats according to STATS, LLC

PUNT RETURN

Year	Team	PR	Yds	Avg	Lg	TD
2010	NO	2	6	3.0	4	0
Career		4	136	34	48	0

POSTSEASON

Year	Team	G	GS	Tack	Solo	Sack	INT	PD
2009	NO	3	3	17	17	0	2	3
2010	NO	1	1	5	4	0	0	0
2011	NO	2	2	11	11	0	0	0
Caree	r	6	6	33	32	0	2	3

ADDITIONAL

Fumbles Forced-Recovered: 2-0 in 2009, 0-2 in 2010, 2-1 in 2011

INT Touchdowns: 1 in 2009, 1 in 2012, 1 in 2013


Postseason INT Touchdowns: 1 in 2009

CAREER HIGHS

SINGLE-GAME	
Total Tackles:	10, vs. NY Giants (11/28/11)
Solo Tackles:	8, three times, last vs. Pittsburgh (09/09/12)
Interceptions:	1, 10 times, last at NY Giants (11/10/13)
Passes Defensed:	5, vs. Pittsburgh (09/09/12)
Forced Fumbles:	2, vs. Carolina (11/08/09)
Fumble Recoveries	2 at Dallas (11/25/10)

SINGLE-SEASON

SINGLE-SEASON	
Total Tackles:	67 (2013)
Solo Tackles:	53 (2013)
Interceptions:	4 (2009)
Passes Defensed:	12 (2009 and 2013)
Forced Fumbles:	2 (2009 and 2011)
Fumble Recoveries:	2 (2010)



SILAS REDD, JR.

RUNNING BACK 5-10 | 200 DOB: 3/1/92



ROOKIE SOUTHERN CALIFORNIA <u>KingLow Heywood Thomas H.S.</u> (Stamford, Conn.)

MILESTONES

NFL debut: 9/7/14 (at HOU)... **First rushing TD:** 9/14/14 (vs. JAX, 14 yards)

TRANSACTIONS

Originally entered the NFL with the Washington Redskins as a college free agent on May 14, 2014.

YEAR-BY-YEAR

2014 (REDSKINS)

Made NFL debut on special teams at HOU (9/7)... Saw his first snaps on offense vs. JAX (9/14), rushing eight times for 41 yards and scoring his first NFL touchdown on a 14-yard run... Played on special teams at PHI (9/21), vs. NYG (9/25), vs. SEA (10/6), at ARI (10/12) and vs. TEN (10/19)... Added a five-yard carry in an overtime win at DAL (10/27)... Inactive at MIN (11/2)... Rushed four times for 16 yards and caught two passes for nine yards vs. TB (11/16).


COLLEGE

Appeared in 43 career games during his collegiate career, including two seasons at Penn State (2010-11) and two at USC (2012-13)... Recorded 569 career rushing attempts for 2,959 yards and 19 rushing touchdowns. Also caught 32 passes for 225 receiving yards with two receiving touchdowns... Limited by injury to six games in 2013, compiling 376 rushing yards and one rushing touchdown on 81 carries. Also had 10 receptions for 45 yards and a touchdown... Transferred to USC prior to 2012 season and appeared in 12 games with six starts, leading the Trojans with 905 yards on 167 carries and nine rushing touchdowns, in addition to nine receptions for 113 yards and one receiving touchdown... As a sophomore in 2011, earned All-Big Ten second team honors at Penn State after appearing in all 13 games (with 11 starts) and running for 1,241 yards (10th most in a season in Penn State history) on 244 carries with seven TDs... Ran for 437 yards on 77 carries with two rushing touchdowns and had four receptions for 27 yards in 12 games as freshman at Penn State in 2010.

PERSONAL

Attended King Low Heywood Thomas School in Stamford, Conn., where he was a 2009 U.S. Army All-American and earned Rivals.com Connecticut Player of the Year honors... Ran for 1,924 yards on 137 carries with 25 touchdowns on offense and registered 47 tackles and an interception on defense in 2009... Rated by Rivals.com as Connecticut's top prep player in 2009, placing him as the nation's No. 4 prep running back... Helped his team to a 16-2 record during his junior and senior seasons... Also played basketball and lacrosse... Full name: Silas Raynard Redd, Jr... Son of Silas Sr. and Yvonne Redd... Born March 1, 1992... Has one son, Nico, born in November 2013.

YI	YEAR-BY-YEAR STATS											
RUSHING Year Team 2014 Was Career	GP 9 9	GS 0 0	Att 13 13	Yds 62 62		Lg 14t 14t	TD 1 1					
RECEIVING Year Team 2014 Was Career	GP 9 9	GS 0 0	Att 2 2	Yds 9 9	Avg 4.5 4.5	Lg 5 5	TD 0 0					



JORDAN REED

TIGHT END 6-2 | 237 DOB: 7/3/90



2nd NFL Season Florida New London H.S. (New London, Conn.)

HONOR ROLL

PFWA All-Rookie Team (2013)

MILESTONES

NFL debut: 9/9/13 (vs. PHI)... First NFL start: 10/27/13 (at DEN)... First reception: 9/9/13 (vs. PHI, 11 yards from Robert Griffin III)... First rec. TD: 9/15/13 (at GB, 3 yards from Robert Griffin III)

TRANSACTIONS

Selected by the Washington Redskins in the third round (85th overall) of the 2013 NFL Draft.

PRO

Played in nine games with four starts as a rookie in 2013... Named to PFWA All-Rookie Team in 2013 after setting team records in receptions (45) and receiving yards (499) by a rookie tight end.

YEAR-BY-YEAR

2014 (REDSKINS)

Caught one pass for four yards at HOU (9/7) before exiting with an injury... Inactive vs. JAX (9/14), at PHI (9/21), vs. NYG (9/25) and vs. SEA (10/6)... Returned at ARI (10/12), catching eight passes for 92 yards... Tied for the team lead with five receptions vs. TEN (10/19), gaining 54 yards... Caught a game-high seven passes for 40 yards in an overtime win at DAL (10/27)... Made one reception for 17 yards at MIN (11/2)... Started and caught two receptions for 22 yards vs. TB (11/16).

2013 (REDSKINS)

Appeared in nine games with four starts before an injury ended his season prematurely... Registered 45 receptions for 499 yards, both franchise records by a rookie tight end... Made his NFL debut vs. PHI (9/9), catching five passes for 38 yards (7.6 avg.)... Caught three passes for 18 yards (6.0 avg.) at GB (9/15), recording his first career touchdown on a three-yard pass from Robert Griffin III in the fourth quarter... Caught five passes for a career-high 50 yards (10.0 avg.) vs. DET (9/22) before leaving the game with a quad contusion... Inactive at OAK (9/29)... Compiled four receptions for a then-career-high 58 yards at DAL (10/13), including a career-long 29yard reception in the second quarter... Set career highs in receptions (nine) and receiving yards (134) and had a touchdown reception vs. CHI (10/20), setting the Redskins' mark for receiving yards in a game by a rookie tight end. The record was previously held by Jerry Smith, who registered 78 receiving yards on six catches vs. Dallas on Nov. 28, 1965. Was targeted nine times and caught all nine passes, becoming the first Redskin to be targeted at least nine times and catch every pass in records available dating back to 1991... Made his first NFL start at DEN (10/27), catching eight passes for 90 yards (11.3 avg.). His 90 yards pushed his season total past Stephen Alexander (383 in 1998) for the most yards by a rookie tight end in team history... Started in a three-tight-end set vs. SD (11/3), catching four passes for 37 yards. With his fourth reception, broke Alexander and Chris Cooley's team season record for receptions by a rookie tight end (37 in 1998 and 2004, respectively). Also added his first career NFL rushing attempt, gaining 18 yards... Started and caught six passes for 62 yards (10.3 avg.) and a touchdown at MIN (11/7)... Started and had one catch for 12 yards at PHI (11/17) before exiting the game with an injury... Inactive vs. SF (11/25), vs. NYG (12/1), vs. KC (12/8) and at ATL (12/15)... Placed on the Reserve/ Injured list on Dec. 20.

COLLEGE

Started 26-of-36 games played at Florida - 25 as a tight end and one at quarterback... Caught 79 passes for 945 yards (12.0 avg.) with six receiving touchdowns in his career and also gained 328 yards with five rushing touchdowns on 77 carries... Amassed 35 yards on a kickoff return and completed 26-of-47 passes for 252 yards, three touchdowns and one interception... Dressed as a quarterback for nine games... In 2012, was named All-SEC first-team by the Associated Press and second-team by the league's coaches after leading the team with a career-high 45 receptions for 559 yards with three touchdowns... His 45 receptions were the most by a Florida tight end since Aaron Hernandez set the school position season-record with 68 catches in 2009... Twenty-three of his grabs resulted in first downs, and 23 of his catches were for at least 10 yards, including 11 for 20 yards or longer... In 2011, appeared in 11 games, finishing second on the team with 28 receptions for 307 yards and a pair of touchdowns... Caught his first receiving touchdown of the season when he nabbed a 31-yard catch from John Brantley on fourth-and-19 vs. the Bulldogs... Played in 12 games in 2010, including starting at quarterback against Penn State in the Outback Bowl... Recorded six catches for 79 yards with one touchdown, gained 335 rushing yards on 77 attempts (4.3 avg.) with five touchdowns, and completed 26-of-46 passes (56.3 percent) for 252 yards, three touchdowns and one interception... Saw action for the first time as a Gator and had a two-yard touchdown reception for his first career catch vs. South Florida... Rushed for a team-high 68 yards on 24 carries and completed eight-of-13 passes for 60 yards in the Gators' win over Penn State in the Outback Bowl.

PERSONAL

Attended New London (Conn.) H.S., where he was a three-year starter at quarterback for the Whalers and led the team to an undefeated regular season record in 2007... Completed 122-of-222 passes for 1,706 yards and 28 touchdowns while throwing just two interceptions as a junior... Also rushed for 370 yards and eight touchdowns on 53 carries... Was a finalist for the 2008 Joe Montana High School Quarterback of the Year Award... Rated the nation's 10th-best dual-threat quarterback and the second-best prospect from the state of Connecticut by Rivals.com... Member of the ESPNU Top 150 squad in 2008... Participated in several community service events at Florida through the Goodwill Gators program, including twice assembling and distributing food during Thanksgiving and a video game challenge with a local youth club... Was a religion major at Florida... Born July 3, 1990 in New London, Conn.

YEAR-BY-YEAR STATS										
RECEIVING Year Team 2013 Was	GP 9	GS 4	No 45	Yds 499	Avg	Lg 38	TD			
2014 Was Career	6 15	1 5	24 69	229 728	9.5 10.6	22 38	0 3			
RUSHING										
Year Team	GP	GS	No	Yds	Avg	Lg	TD			
2013 Was	9	4	1	18	18	18	0			
2014 Was	6	1	0	0	0	0	0			
Career	15	5	1	18	18	18	0			

CAREER HIGHS SINGLE-GAME Receptions: 9, vs. Chicago (10/20/13) Receiving Yards: 134, vs. Chicago (10/20/13) Long (Receiving): 38, vs. Chicago (10/20/13) Receiving Touchdowns: 1, twice, last vs. Chicago (10/20/13) Carries: 1, vs. San Diego (11/03/13) Rushing Yards: 18, vs. San Diego (11/03/13) Long (Rushing): 18, vs. San Diego (11/03/13)



PERRY RILEY, JR.

LINEBACKER 6-0 | 238 DOB: 5/3/88



5th NFL Season LSU Stephenson H.S. (Ellenwood, Ga.)

MILESTONES

NFL debut: 9/26/10 (at STL)... First sack: 12/24/11 (vs. MIN, Joe Webb)... First FF: 9/16/12 (at STL, Danny Amendola)... First FR: 12/4/11 (vs. NYJ, Jeremy Kerley)... First postseason sack: 1/6/13 (vs. SEA, Russell Wilson)

TRANSACTIONS

Selected by the Washington Redskins in the fourth round (103rd overall) of the 2010 NFL Draft... Re-signed by the Redskins on March 11, 2014.

PRO

Enters 2014 having played in 56 career games and having started the team's last 40 regular season games and one postseason game... Credited by STATS, LLC with 301 tackles (174 solo), 7.5 sacks, 19 passes defensed, one forced fumble and four fumbles recovered through the 2013 season... In 2013, became the first player other than London Fletcher to lead the Redskins in tackles since 2006.

YEAR-BY-YEAR

2014 (REDSKINS)

Started and registered six tackles (four solo) at HOU (9/7)... Recorded six tackles (one solo) and posted a career-high 1.5 sacks in a start vs. JAX (9/14)... Started at PHI (9/21) and posted two tackles (one solo)... Started and made six tackles (four solo) vs. NYG (9/25)... Started and led team with 10 tackles (seven solo) vs. SEA (10/6)... Inactive with a knee injury at ARI (10/12) and vs. TEN (10/19)... Started and recorded four tackles (all solo), a sack and a pass defensed in an overtime victory at DAL (10/27)... Started and made a team-high nine tackles (six solo) at MIN (11/2)... Contributed four tackles (two solo) in a start vs. TB (11/16).

2013 (REDSKINS)

Started all 16 games for Washington for the second straight season and became the first Redskin other than London Fletcher to lead the team in tackles since 2006... Credited by the coaching staff with 153 tackles (94 solo). Also posted a career-high eight passes defensed, three sacks and the first interception of his career... Started at jack linebacker vs. PHI (9/9) and registered a team- and career-high 15 tackles (eight solo) and added a sack and a fumble recovery... Started at jack linebacker and posted four tackles (three solo) at GB (9/15)... Started at jack linebacker and had a game-high 10 tackles (three solo) vs. DET (9/22)... Started at jack linebacker at OAK (9/29) and contributed nine tackles (seven solo)... Started at jack linebacker and posted five tackles (four solo) and a sack at DAL (10/13)... Started at jack linebacker and led Washington with seven tackles (four solo) vs. CHI (10/20)... Started at jack linebacker at DEN (10/27), amassing a game-high 11 tackles (10 solo)... Started at jack linebacker and had six solo tackles and a pass defensed vs. SD (11/3)... Started at jack linebacker and recorded three tackles (one solo) at MIN (11/7)... Started at jack linebacker and added five solo tackles at PHI (11/17)... Started at jack linebacker and registered five tackles (two solo) and two passes defensed vs. SF (11/25)... Started at jack linebacker and recorded a team-high nine tackles and a pass defensed vs. NYG (12/1)... Started at jack linebacker and posted two tackles (one solo), a pass defensed and the first interception of his career vs. KC (12/8)... Started at jack linebacker and recorded eight tackles (six solo) at ATL (12/15). Stuffed Steven Jackson on fourth-and-goal from the 1-yard line in the third quarter... Started and had a team-high eight tackles (three solo) vs. DAL (12/22)... Started at jack linebacker at NYG (12/29), compiling four tackles (all solo), a sack and two passes defensed in the season finale.

2012 (REDSKINS)

Started all 16 regular season games... Was second on the team with 167 tackles (92 solo), according to the coaching staff... Added a career-high 3.5 sacks and was credited by the coaches with 14 quarterback pressures and eight passes defensed, as well as a forced fumble and a fumble recovery... Started at jack linebacker and had a team-high five tackles (four solo) in a season opening win at NO (9/9)... Started at jack linebacker at STL (9/16), registering five tackles, a pass defensed and the first forced fumble of his career... Started at jack linebacker vs. CIN (9/23) and registered 11 tackles and a sack... Started at jack linebacker at TB (9/30) and had one tackle... Started at jack linebacker and had 11 tackles and a fumble recovery vs. ATL (10/7)... Started at jack linebacker and led the Redskins with 13 tackles (six solo) vs. MIN (10/14)... Started at NYG (10/21) and led the Redskins with eight tackles (five solo) and added two passes defensed... Started at PIT (10/28) and compiled eight tackles (five solo)... Started and had five tackles (four solo) vs. CAR (11/4)... Started and had six tackles (all solo, three for loss), a sack and a pass defensed in a win vs. PHI (11/18)... Started and had a team-high eight tackles (six solo) in a Thanksgiving Day win at DAL (11/22)... In a win vs. NYG (12/3) on Monday Night Football, started at jack linebacker and registered six tackles (four solo)... Started and had a team-high 15 tackles (six solo) in a win vs. BAL (12/9)... Started and had five tackles (two solo) in a win at CLE (12/16)... Started and registered eight tackles (all solo) and a sack in a win at PHI (12/23)... Started and had nine tackles in a division-clinching win vs. DAL (12/30)... In his first postseason action in the NFC Wild Card Round vs. SEA (1/6), had eight tackles (seven solo) and his first career postseason sack.

2011 (REDSKINS)

Saw action on special teams vs. NYG (9/11)... Saw action at linebacker vs. ARI (9/18)... Saw action on special teams at DAL (9/26)... Saw action on special teams at STL (10/2) and recorded one solo tackle... Saw action on special teams vs. PHI (10/16)... Saw action on special teams at CAR (10/23)... Saw action on special teams at BUF (10/30)... Saw action on special teams vs. SF (11/6)... Started at linebacker at MIA (11/13) and recorded 14 tackles (nine solo)... Started at linebacker vs. DAL (11/20) and recorded 11 tackles (five solo)... Started at linebacker at SEA (11/27) and recorded 17 tackles (nine solo)... Started at linebacker vs. NYJ (12/4) and recorded eight tackles (five solo) and had a fumble recovery on special teams... Started at linebacker vs. NE (12/11) and recorded eight tackles (five solo) and one pass defensed... Started at linebacker at NYG (12/18) and recorded 12 tackles (five solo)... Started at linebacker vs. MIN (12/24) and recorded seven tackles (two solo) and one pass defensed... Started at linebacker at PHI (1/1/12) and recorded five tackles (four solo), two passes defensed and one fumble recovery.

2010 (REDSKINS)

Appeared in eight games, playing linebacker and on special teams... Totaled three tackles (two solo) and seven special teams stops (five solo)... Declared inactive vs. DAL (9/12) with a foot injury... Ruled inactive vs. HOU (9/19)... Made his NFL debut at STL (9/26) and had one special teams tackle... Declared inactive at PHI (10/3) and vs. GB (10/10)... Saw action at

linebacker and on special teams vs. IND (10/17) and had one tackle... Was declared inactive at CHI (10/24), at DET (10/31), vs. PHI (11/15) and at TEN (11/21)... Saw action on special teams vs. MIN (11/28) and had one special teams tackle... Played on special teams at NYG (12/5)... Saw action on special teams vs. TB (12/12) and had one special teams stop... Played inside linebacker and on special teams at DAL (12/19). Had two tackles (one solo) and one special teams stop... Played linebacker and special teams at JAX (12/26). Had three special teams tackles (two solo)... Played linebacker and on special teams vs. NYG (1/2).

COLLEGE

Played in 47 career games with 22 starts at Louisiana State... Was a two-year starter at linebacker and recorded 185 career tackles (88 solo), 13 tackles for a loss, two sacks, two interceptions and two fumbles recovered... As a senior, started in all 13 games and finished second on the team in tackles with 97... Recorded double-digit tackles in three games - 14 vs. Louisiana Tech, 12 vs. Florida and 11 vs. Mississippi State... Played in 13 games with nine starts during his junior year... Recorded 60 tackles (37 solo), seven tackles for a loss and 1.5 sacks... Finalist for the 2008 Butkus Award... Registered a team-high and career-best 11 tackles and had one tackle for a loss of a yard against Georgia Tech in the Chick-fil-A Bowl, earning Defensive MVP honors... Recorded first career interception against Arkansas (11/28/08), which represented the first interception by a Tiger linebacker since the 2007 SEC Championship Game.

PERSONAL

Played linebacker, running back and safety under Coach Ron Gartrell at Stephenson (Ga.) H.S.... As a senior, recorded 131 tackles, four interceptions, two sacks, five tackles for a loss and one defensive touchdown... Named to the Atlanta Journal-Constitution's Top 50 for Georgia and the Mobile Register's Super Southeast 120... Recorded 96 tackles, eight sacks and five forced fumbles as a junior in 2004... Volunteered at the team's annual Harvest Feast as well as the Adopt a Kid Shopping Spree throughout his time in Washington... Son of Perry and Fonda Riley... Has two siblings, Jasmin and Jordan... Majored in general studies with concentrations in African-American studies, communication studies and corrections.

YEAR-BY-YEAR STATS

DEFE	ENSE							
Year	Team	G	GS	Tack	Solo	Sack	INT	PD
2010	Was	8	0	1	1	0	0	0
2011	Was	16	8	63	34	1	0	4
2012	Was	16	16	125	70	3.5	0	7
2013	Was	16	16	112	69	3	1	9
2014	Was	8	8	46	29	2	0	1
Caree	er	64	48	347	203	9.5	1	20

^{*}Tackle stats according to STATS, LLC

ADDITIONAL

Fumbles Forced-Recovered: 0-2 in 2011, 1-1 in 2012, 0-1 in 2013

POSTSEASON

Year	Team	G	GS	Tack	Solo	Sack	INT	PD
2012	Was	1	1	8	7	1	0	0
Caree	r	1	1	8	7	1	0	0

CAREER HIGHS

SINGLE-GAME	
Total Tackles:	15, vs. Philadelphia (09/09/13)
Solo Tackles:	8, twice, last vs. Philadelphia (09/09/13)
Sacks:	1.5, vs. Jacksonville (09/14/14)
Passes Defensed	2 three times last vs SF (11/25/13)

Fumble Recoveries: 2, three times, last vs. SF (11/25/13)

Fumble Recoveries: 1, four times, last vs. Philadelphia (09/09/13)

Interceptions: 1, vs. Kansas City (12/08/13)

SINGLE-SEASON

 Total Tackles:
 125 (2012)

 Solo Tackles:
 70 (2012)

 Sacks:
 3.5 (2012)

 Passes Defensed:
 7 (2012 and 2013)

 Fumble Recoveries:
 2 (2011)



ANDRE ROBERTS

WIDE RECEIVER 5-11 | 187 DOB: 1/9/88



5TH NFL SEASON THE CITADEL SPRING VALLEY H.S. (COLUMBIA, S.C.)

MILESTONES

NFL debut: 9/19/10 (at ATL)... Redskins debut: 9/7/14 (at HOU)... First reception: 10/10/10 (vs. NO, 13 yards from Max Hall)... First receiving TD: 11/7/10 (at MIN, 30 yards from Derek Anderson)... First multi-TD game: 9/30/12 (vs. MIA, 2)... First 100-yard receiving game: 12/25/10 (vs. DAL, 111 yards)

TRANSACTIONS

Selected by the Arizona Cardinals in the third round (88th overall) of the 2010 NFL Draft... Signed with the Washington Redskins as an unrestricted free agent on March 12, 2014.

PRO

Agreed to terms with the Redskins on the first day of free agency in 2014... Enters the 2014 season having previously appeared in 62 games with 35 starts in four seasons with Arizona from 2010-13... Caught 182 passes for 2,123 yards and 11 touchdowns with the Cardinals before joining the Redskins.

YEAR-BY-YEAR

2014 (REDSKINS)

Made Redskins debut at HOU (9/7), catching one pass for 22 yards and adding 36 yards on two punt returns (18.0 avg.) and 56 yards on two kickoff returns (28.0 avg.)... Vs. JAX (9/14), caught four passes for 57 yards (14.3 avg.), added a career-long 19-yard rush and recorded seven punt returns for 59 yards including a career-long 37-yarder. Became the first member of the Redskins since 1999 to post a rush of 15-plus yards, a reception of 15-plus yards and a punt return of 15-plus yards in the same game (Brian Mitchell, Dec. 5, 1999)... Caught four passes for 38 yards (9.5 avg.) and added one punt return of six yards and two kick returns of 36 yards (18.0 avg.) at PHI (9/21)... Vs. NYG (9/25), caught one pass for an 18-yard touchdown — his first with the Redskins — from Kirk Cousins... Caught five passes for 29 yards including a six-yard touchdown reception vs. SEA (10/6)... Started and recorded five receptions for 55 yards at ARI (10/12)... Caught two passes for 18 yards and added two kickoff returns for 46 yards and a one-yard punt return vs. TEN (10/19)... Caught one pass for 11 yards and matched his season and career long with a 37-yard punt return in an overtime win at DAL (10/27)... Caught two passes for 18 yards at MIN (11/2) and posted a season-long 45-yard kickoff return, his longest since a 47-yard return at Carolina on Dec. 19, 2010 as a member of the Arizona Cardinals... Recorded a career-high 117 kickoff return yards on five returns in addition to catching two passes for 21 yards vs. TB (11/16).

2013 (CARDINALS)

Played in all 16 games with two starts and finished third on the team with 43 receptions for 471 yards and two touchdowns... Registered a team-high 97 yards on eight receptions at STL (9/8)... Caught three passes for 36 yards vs. DET (9/15)... Had one reception for six yards at NO (9/22)... Made first start of the season and caught one pass for six yards at TB (9/29)... Had one catch for five yards at SF (10/13)... Caught five passes for 33 yards vs. SEA (10/17)... Posted one catch for eight yards vs. ATL (10/27)... Led the team with five catches for 72 yards and caught his first touchdown of the season

vs. HOU (11/10)... Had three catches for 14 yards at JAX (11/17)... Caught three passes for 43 yards, including a season-long 32-yard reception in the fourth quarter vs. IND (11/24)... Had four receptions for 29 yards at PHI (12/1)... Had one catch for eight yards vs. STL (12/8)... Caught two passes for 15 yards at TEN (12/15)... Recorded two receptions for 25 yards at SEA (12/22)... Posted 74 yards on three catches, including a game-tying 34-yard touchdown on 3rd-and-13 vs. SF (12/29).

2012 (CARDINALS)

Started 15 games and established career highs in receptions (64), receiving yards (759) and receiving touchdowns (five). His five TD receptions were a team-high... Ran for 29 yards on four carries and returned three punts for 15 yards... Led the team with five catches for 54 yards and caught the game-winning TD in the fourth quarter vs. SEA (9/9). Also had a careerlong 15-yard run on an end-around in the first quarter... Had a two-yard touchdown reception at NE (9/16)... Caught three passes for 55 yards vs. PHI (9/23)... Posted a team-leading 118 yards and two touchdowns on six catches vs. MIA (9/30). Marked his first career multi-score game and his 118 yards established a new career high... Caught five passes for 39 yards at STL (10/4)... Set a then-career high with seven catches for 103 yards and a touchdown at MIN (10/21)... Matched his then-career high with a teamleading seven catches for 65 yards vs. SF (10/29)... Totaled a team-high 86 yards on four catches at GB (11/4)... Recorded a career-high nine catches for 92 yards vs. STL (11/25)... Inactive (ankle) at NYJ (12/2)... caught five passes for 44 yards vs. CHI (12/23).

2011 (CARDINALS)

Started all 16 games, posting 51 catches for 586 yards and two touchdowns... Added 27 rushing yards on three carries and 33 yards on two kickoff returns... Had two receptions for 21 yards in season opener vs. CAR (9/11)... Started vs. NYG (10/2) and also had one kickoff return for 21 yards... Totaled three receptions for 36 yards at MIN (10/9)... Collected five receptions for 55 yards vs. STL (11/6)... Gained 55 yards on four catches at PHI (11/13). Had first career rushing attempt for 12 yards and returned one kickoff for 12 yards... Recorded a team-high 51 yards on three receptions, including a season-long 45-yard catch in the third quarter at SF (11/20)... Posted 111 yards on six catches vs. DAL (12/4)... Had two catches for eight yards, including a three-yard touchdown in the fourth quarter that proved to be the game-winning score vs. SF (12/11)... Logged six receptions for 60 yards and a touchdown vs. CLE (12/18). Also had a seven-yard rush on a reverse... Caught six passes for 75 yards at CIN (12/24).

2010 (CARDINALS)

Served as the Cardinals primary punt returner and backup kick returner while also earning two starts at receiver in 15 games played... Finished fourth on the team with 24 receptions for 307 yards and two touchdowns... Inactive for the season opener at STL (9/12)... Gained six yards on two punt returns vs. OAK (9/26)... Registered first two receptions of his career vs. NO (10/10)... Made first career start as part of a three-receiver set and recorded 40 yards on two receptions at SEA (10/24). Also registered 37 yards on four punt returns (9.3 avg.), including a 22-yard return... Posted first career touchdown reception at MIN (11/7), a 30-yard catch-and-run... Had six receptions for 52 yards at KC (11/21). Also recorded first career kickoff return (20 yards)... Had one of his best games of the season as a return man vs. DEN (12/12), establishing career highs with five punt returns for 72 yards (14.4 avg.) and a career long of 25 yards... Returned two punts for

nine yards and two kicks for 72 yards, including a career-long of 47 yards at CAR (12/19)... Totaled 244 all-purpose yards vs. DAL (12/25), including team-high 110 receiving yards on five receptions with a career-long 74-yard touchdown, 25 yards on four punt returns (6.3 avg.) and a career-best 109 yards on five kickoff returns (21.8 avg.) with a long of 32 yards. His 110 receiving yards marked the first 100-yard receiving game of his career. 74-yarder was the longest touchdown reception by a Cards rookie since 12/10/88 (WR Ernie Jones: 93-yard TD rec. from Neil Lomax)... Earned second career start in the season finale at SF (1/2), recording four receptions for 23 yards as well as five kickoff returns for 104 yards.

COLLEGE

Started 35 of the 45 games he appeared in during his career from 2006-09 and holds virtually every school record as both a receiver and a punt returner at The Citadel... Established school records for career receptions (285), receiving yards (3,743), receiving touchdowns (37), 100-yard receiving games (17), punt return yards (1,160), punt return average (13.9) and all-purpose yards (5,215)... Also holds school single-season records for receptions (95), receiving yards (1,334), touchdown receptions (14), punt return yards (461) and punt return average (19.2)... As a junior in 2008, became the first Bulldog to lead the nation in punt returns, averaging 19.2 yards (second-best season average in Southern Conference history) on 24 attempts... Started all 11 games as a senior and was an All-Southern Conference first-team choice as a receiver, adding second-team honors as a return specialist. Served as team captain for the second straight year. Led team with 77 receptions for 792 yards (10.3 avg.) and eight touchdowns, rushed 12 times for 77 yards and added 217 yards on 14 punt returns (15.5 avg., led the Southern Conference)... As a junior, started all 12 games and was named a first-team All-American by the American Football Coaches Association, adding second-team honors from the Associated Press. Was a finalist for the Walter Payton Award, adding All-Southern Conference first-team recognition as a receiver and return specialist. Established school records with 95 receptions for 1,334 yards and 14 TDs... Became the first Bulldog to lead the nation in punt returns, averaging a school seasonrecord 19.2 yards per return on 24 attempts, setting another school mark with 461 yards. His three punts returned for touchdowns tied the school single-season record... As a sophomore, started 10 of 11 games and made 78 receptions and became the first Bulldog to gain over 1,000 yards receiving (1,060) in a season... Appeared in 11 games as a freshman, finishing second on the team with 35 receptions and led the squad with 557 yards and five touchdowns.

PERSONAI

Attended Spring Valley H.S. in Columbia, S.C., where he earned all-region and all-area honors as a senior and led the Vikings to the regional championship and state semi-finals... Earned MVP honors for his performance in the 2005 North-South All-Star game... Also lettered in track, leading his team to the state championship in 2003 and a second-place finish as a senior, the season he captured All-State recognition... Was an accounting major... Born Jan. 9, 1988 in Columbia, S.C.

	YEAR-BY-YEAR STATS											
RECE	IVING											
Year		GP	GS	No	Yds	Avg	Lg	TD				
2010	Ari	15	2	24				2				
2011	Ari	16	16	51	586	11.5	45	2				
2012	Ari	15	15	64	759	11.9	46t	5				
2013	Ari	16	2	43	471	11.0	34t	2				
2014	Was	10	2	27	287	10.6	31	2				
Caree	r	72	37	209	2410	11.5	74t	13				
RUSH	IING											
Year	Team	Att	Yds	Avσ	Lg	TD						
2010		0	0	0	0	0						
2010		3	27	-		0						
	Ari	4		7.3		0						
2013		0	0			0						
2014		2		10.5		0						
Caree		9	77	8.6	19	0						
KICK	RETURN											
Year	Team	KR	Yds	Avg	Lg	TD						
2010	Ari	14		23.3		0						
2011		2	33	16.5	21	0						
2012	Ari	0	0	-	-	0						
2014	Was	16	375	23.4	45	0						
Caree	r	32	734	22.9	47	0						
PHINT	T RETURN											
	Team	PR	Yds	Avg	Lg	TD						
2010		35			25	0						
2011		2		-1.5		0						
2012		3		5		0						
2014		19		8.5		0						
Caree	r	59	436	7.4	37	0						
	ADDITIONAL Fumbles-Lost: 2-1 in 2010, 1-0 in 2011, 1-0 in 2012, 1-0 in 2014											

CAREER HIGHS

SINGLE-GAME	
Receptions:	9, vs. St. Louis (11/25/12)
Receiving Yards:	118, vs. Miami (09/30/12)
Long (Receiving):	74t, vs. Dallas (12/25/10)
Receiving Touchdowns:	2, vs. Miami (09/30/12)
Carries:	1, many times
Rushing Yards:	15, vs. Seattle (09/09/12)
Long (Rushing):	15, vs. Seattle (09/09/12)

SINGLE-SEASON

 Receptions:
 64 (2012)

 Receiving Yards:
 759 (2012)

 Receiving Touchdowns:
 5 (2012)

 Receiving Average:
 12.8 (2010)



ALDRICK ROBINSON

WIDE RECEIVER 5-10 | 184 DOB: 11/24/88



4th NFL Season SMU Waxahachie H.S. (Waxahachie, Texas)

MILESTONES

NFL debut: 9/9/12 (at NO)... **First reception:** 9/9/12 (at NO, 5 yards from Robert Griffin III)... **First receiving TD:** 9/9/12 (at NO, 5 yards from Robert Griffin III)

TRANSACTIONS

Selected by the Washington Redskins in the sixth round (178th overall) of the 2011 NFL Draft... Re-signed with the Redskins as an exclusive rights free agent on February 6, 2014.

PRO

Deep threat who enters 2014 having appeared in 31 career games with three starts... Posted 29 career receptions for 602 yards (20.8 avg.) and five touchdowns through the 2013 season.

YEAR-BY-YEAR

2014 (REDSKINS)

Played as a reserve at HOU (9/7)... Caught one pass for six yards vs. JAX (9/14)... Appeared in reserve at PHI (9/21), vs. NYG (9/25) and vs. SEA (10/6)... Inactive at ARI (10/12), vs. TEN (10/19), at DAL (10/27), at MIN (11/2) and vs. TB (11/16).

2013 (REDSKINS)

Played in all 16 games, making one start in Week 17. Posted career highs in receptions (18) and receiving yards (365) during the season and added two touchdown receptions... Saw action at wide receiver and on special teams vs. PHI (9/9)... Caught one pass for 13 yards at GB (9/15)... Saw action vs. DET (9/22), at OAK (9/29) and at DAL (10/13)... Caught two passes for a careerhigh 75 yards (37.5 avg.) including a 45-yard touchdown vs. CHI (10/20)... Saw action in reserve at DEN (10/27)... Caught one pass for four yards vs. SD (11/3)... Saw action on offense at MIN (11/7)... Caught two passes for 60 yards (30.0 avg.) including a 41-yard touchdown at PHI (11/17)... Played on offense and special teams vs. SF (11/25)... Added a nine-yard rush vs. NYG (12/1)... Caught a season-high four passes for 67 yards (16.8 avg.) vs. KC (12/8)... Caught four passes for a career-high 99 yards including a 62-yarder at ATL (12/15)... Caught one pass for 14 yards vs. DAL (12/22)... Started and recorded three receptions for 33 yards (11.0 avg.) at NYG (12/29).

2012 (REDSKINS)

Played in 15 games, starting two... Caught 11 passes for 237 yards for a team-high 21.5-yard average... Caught three touchdown passes... Made his NFL debut at NO (9/9), catching four passes for 52 yards (13.0 avg.) and scored the first receiving touchdown of his career... Made his first career start in Week 2 at STL (9/16), catching two passes for 40 yards (20.0 avg.)... Caught one pass for 12 yards as a reserve receiver vs. CIN (9/23)... Inactive at TB (9/30)... Had one catch for 10 yards vs. ATL (10/7)... Saw action at wide receiver vs. MIN (10/14)... Saw action at wide receiver at NYG (10/21) and received his first career carry, rushing for 14 yards... Saw action at wide receiver at PIT (10/28)... Earned his second start of his career vs. CAR (11/4) and had one catch for six yards... Had one catch for a 49-yard touchdown, the second of his career, in a win vs. PHI (11/18)... Had one catch for a career long 68-yard touchdown in a Thanksgiving Day win at

DAL (11/22)... Saw action at wide receiver in a win vs. NYG on Monday Night Football (12/3), a win vs. BAL (12/9), a win at CLE (12/16) and a win at PHI (12/23)... Played wide receiver and special teams in a division-clinching win vs. DAL (12/30)... Saw action at wide receiver in his first career postseason game in the NFC Wild Card Round vs. SEA (1/6).

2011 (REDSKINS)

Spent the majority of the 2011 season on the practice squad before being activated in Week 17... Was inactive at PHI (1/1).

COLLEGE

Appeared in 46 games during his career and caught 181 passes for 3,313 yards (18.3 avg.) and 30 touchdowns at SMU from 2007-10... Ranks second in school history in receiving yards (3,313) and receiving touchdowns (30), and fourth in receptions (181)... Played in all 14 games as senior, and set a single season record for receiving touchdowns (14) and second most receiving yards (1,301) all-time, earning All-CUSA first-team honors... Ranked 12th in the nation with an average of 92.93 receiving yards per game... Totaled 182 yards receiving against Tulane, which is the fourth-highest singlegame total in school history... As a junior, played in 13 games and caught 65 passes for 800 yards (17.0 avg.) and five touchdowns... Caught a 96-yard touchdown pass against East Carolina, which tied for the longest pass play in school history... As a sophomore, played in 10 games and caught 59 passes for 1,047 yards (17.7 avg.) and 11 touchdowns, and earned All-C-USA honorable mentioned honors... Ranked sixth in the nation with an average of 104.7 receiving yards per game... Totaled 210 yards against UCF, which is the second-highest single-game total in school history... As a freshman, played in nine games and caught 10 passes for 166 yards (16.6 avg.).

PERSONAL

Was part of the Redskins' 80 Anniversary Thank You Tour throughout Virginia, Maryland and Washington, D.C. in 2012... Played football and ran track at Waxahachie H.S. (Texas)... Named to the All-District team in 2005 and 2006... As a senior, caught 29 passes for 647 yards and eight touchdowns, totaled 1,500 all-purpose yards, and was the team MVP... As a junior, caught 21 passes for 651 yards and eight touchdowns... Majored in philosophy... Married to the former Bianca Samples, with whom he welcomed their first child during the 2013 season.

CAREER HIGHS


SINGLE-GAME

Receptions: 4, three times, last at Atlanta (12/15/13) **Receiving Yards:** 99, at Atlanta (12/15/13)

Long (Receiving): 68t, at Dallas (11/22/12) Receiving Touchdowns: 1, five times, last at Philadelphia (11/17/13)

2014 WASHINGTON REDSKINS MEDIA GUIDE

YEAR-BY-YEAR STATS									
RECEIVING	RECEIVING								
Year Team	GP	GS	No	Yds	Avg	Lg	TD		
2012 Was	15	2	11	237	21.5	68t	3		
2013 Was	16	1	18	365	20.3	62	2		
2014 Was	5	0	1	6	6	6	0		
Career	36	3	30	608	20.3	68t	5		
RUSHING									
Year Team	GP	GS	No	Yds	Avg	Lg	TD		
2012 Was	15	2	1	14	14	14	0		
2013 Was	16	1	3	-4	-1.3	9	0		
2014 Was	5	0	0	0	0	0	0		
Career	36	3	4	10	2.5	14	0		
POSTSEASON 2012 (WAS): 1 G									



KEENAN ROBINSON

LINEBACKER 6-3 | 240 DOB: 7/7/89



3rd NFL Season Texas Plano East H.S. (Plano, Texas)

HONOR ROLL

Redskins Ed Block Courage Award (2014)

MILESTONES

NFL debut: 9/9/12 (at NO)... First NFL start: 9/7/14 (at HOU)... First FR: 9/7/14 (at HOU, Arian Foster)... First INT: 9/25/14 (vs. NYG, Eli Manning)

TRANSACTIONS

Selected by the Washington Redskins in the fourth round (119th overall) of the 2012 NFL Draft.

PRO

Enters 2014 having appeared in 11 games as a rookie in 2012 before missing the 2013 season due to injury.

YEAR-BY-YEAR

2014 (REDSKINS)

Recorded his first NFL start at HOU (9/7), making five tackles (all solo) and notching the first fumble recovery of his career... Tied for team lead with six tackles (four solo) in a start vs. JAX (9/14). Recorded the first partial sack of his career... Started at PHI (9/21), finishing tied second on the team with five tackles (four solo)... Started and made a then-career-high 13 tackles (seven solo) along with his first career interception vs. NYG (9/25)... Started and registered eight tackles (four solo) vs. SEA (10/6)... Registered six tackles (all solo) in a start at ARI (10/12)... Started and led the Redskins with a career-high 14 tackles (seven solo) vs. TEN (10/19), earning NFC Defensive Player of the Week honors for his performance... Started and led the Redskins with 10 tackles (six solo) and added a sack in an overtime win at DAL (10/27)... Started and notched eight tackles (six solo) at MIN (11/2)... Started and led team with seven tackles (five solo) vs. TB (11/16).

2013 (REDSKINS)

Placed on the Reserve/Injured list on Aug. 26 after sustaining a pectoral injury during training camp.

2012 (REDSKINS)

Played 11 games in his rookie season, getting credit for nine tackles (four solo) on defense and seven special teams tackles according to the coaching staff... Saw action on special teams in a season-opening win at NO (9/9)... Played at linebacker and on special teams at STL (9/16), vs. CIN (9/23), at TB (9/30), vs. ATL (10/7) and vs. MIN (10/14)... Had one tackle on defense and two special teams tackles at NYG (10/21)... Had two tackles (both solo) at PIT (10/28)... Saw action at linebacker and on special teams vs. CAR (11/4)... Had one tackle in a win vs. PHI (11/18)... Had two tackles (both solo) in a Thanksgiving Day win at DAL (11/22)... Placed on the Reserve/ Injured list with a torn pectoral on Nov. 27.

COLLEGE

Played in 51 games, including 39 starts, at outside linebacker during his five-year career... Was a two-time Butkus Award semifinalist... Graduated in December 2011 with a degree in sports management... Posted 317 tackles (172 solo), 5.5 sacks, 25 TFL, 14 pressures, two INTs, two fumble recoveries, three forced fumbles and 14 passes defensed during his career... Named the 2011 Holiday Bowl Defensive MVP... Started all 13 games in 2011, recording 106 tackles, 10 tackles for loss, one sack, one safety, 13 pressures, seven pass breakups and two caused fumbles... Started all 12 games at linebacker and appeared on special teams in 2010... Posted 113 tackles (61 solo), eight TFL, two sacks, two INTs, two fumble recoveries, one forced fumble, two passes defensed and one TD... Started 14 games at outside linebacker in 2009... Compiled 74 tackles (42 solo), 1.5 sacks, five TFL, a pressure and four passes defensed... Appeared in 12 games at outside linebacker in 2008... Notched 24 tackles (16 solo), a sack, two TFL, a pressure and a pass defensed.

PERSONAL

At Plano East (Texas) H.S., was named first-team All-American by both Parade Magazine and USA Today... Was a member of ESPNU's top 150 national prospects... Finished his high school career with 273 tackles... Won the district championship in the triple jump as a junior... Was a three-time member of UT's Athletics Director's Honor Roll... Graduated with a degree in physical culture and sport with a minor in business... Served as a mentor at local middle schools in the Brothers and Brothers program... In 2013, despite being on injured reserve, volunteered at the All-Stars Survivors Celebration at Redskins Park for women battling breast cancer... Was an active member at church functions at Texas... Brother, Aubrey Smith, played cornerback at NAIA Missouri Valley College... Enjoys video games and cooking... Born on July 7, 1989.

YEAR-BY-YEAR STATS

DEFE	NSE								
Year	Team	G	GS	Tack	Solo	Sack	INT	PD	
2012	Was	11	0	7	5	0	0	0	
2013 Was				Injured Reserve					
2014	Was	10	10	82	54	1.5	1	1	
Caree	r	21	10	89	59	1.5	1	1	
	Year 2012 2013 2014		Year Team G 2012 Was 11 2013 Was 2014 Was 10	Year Team G GS 2012 Was 11 0 2013 Was 2014 Was 10 10	Year Team G GS Tack 2012 Was 11 0 7 2013 Was Injure 2014 Was 10 10 82	Year Team G GS Tack Solo 2012 Was 11 0 7 5 2013 Was Injured Reser 2014 Was 10 10 82 54	Year Team G GS Tack Solo Sack 2012 Was 11 0 7 5 0 2013 Was Injured Reserve 2014 Was 10 10 82 54 1.5	Year Team G GS Tack Solo Sack INT 2012 Was 11 0 7 5 0 0 2013 Was Injured Reserve 82 54 1.5 1	

^{*}Tackle stats according to STATS, LLC

ADDITIONAL

Fumbles Forced-Recovered: 0-1 in 2014



TRENTON ROBINSON

SAFETY 5-9 | 195 DOB: 2/16/90



3rd NFL Season Michigan State Bay City Central H.S. (Bay City, Mich.)

MILESTONES

NFL debut: 9/9/12 (at GB)... **First NFL start:** 10/12/12 (at ARI)... **Redskins debut:** 10/20/13 (vs. CHI)... **First INT:** 9/14/14 (vs. JAX, Chad Henne)

TRANSACTIONS

Selected by the San Francisco 49ers in the sixth round (180th overall) of the 2012 NFL Draft... Released by the 49ers on August 31, 2013... Signed to the Philadephia Eagles' practice squad on September 2, 2013... Released by the Eagles on October 8, 2013... Signed by the Washington Redskins on October 15, 2013.

PRO

Joined the Redskins prior to Week 7 of the 2013 season... Enter 2014 having previously appeared in 14 NFL games in his career, three with the San Francisco 49ers in 2012 and 11 with Washington in 2013.

YEAR-BY-YEAR

2014 (REDSKINS)

Contributed on special teams at HOU (9/7)... Recorded his first career interception and made three tackles (two solo) vs. JAX (9/14)... Contributed on special teams at PHI (9/21)... Made two tackles (one solo) vs. NYG (9/25)... Inactive vs. SEA (10/6)... Recorded first career start at ARI (10/12), recording four tackles (three solo)... Contributed on special teams vs. TEN (10/19)... Played on special teams and played one snap on defense at DAL (10/27)... Contributed on defense and special teams at MIN (11/2)... Played special teams vs. TB (11/16).

2013 (EAGLES/REDSKINS)

Appeared in 11 games, primarily as a special teams contributor, after spending the first five weeks of the season on the Eagles' practice squad... Signed with the Redskins on Oct. 15... Made his Redskins debut on special teams vs. CHI (10/20)... Contributed on special teams at DEN (10/27), vs. SD (11/3) and at MIN (11/7)... Recorded two solo tackles at PHI (11/17)... Played on defense and special teams vs. SF (11/25), vs. NYG (12/1), vs. KC (12/8), at ATL (12/15) and vs. DAL (12/22)... Registered a solo tackle and two passes defensed at NYG (12/29).

2012 (49ERS)

Played in first three games of the season, adding one special teams tackle.... Made NFL debut at GB (9/9).

COLLEGE

Played in 46 games with 32 starts at Michigan State from 2008-11, registering 229 tackles, 9 INTs, 2 TFLs and 12 PDs... In 2011, earned first-team All-Big Ten honors and was elected team captain... Started all 14 games in 2011 and led the Spartans with 4 INTs, while adding 80 tackles and 2 TFLs... Helped Michigan State rank first in the Big Ten and sixth in the nation in total defense (277.4 avg.)... As a junior, earned Second-Team All-Big Ten honors, notching 76 tackles, 4 INTs and 8 PDs and was awarded the team's Outstanding Underclass Back Award... As a sophomore, played in 11 games

(seven starts), recording 67 tackles, 1 INT and 2 PDs. In 2008, played in 8 games and tallied 6 tackles... Majored in sociology.

PERSONAL

Attended Bay City Central (Mich.) H.S. and was named to Prep Star's All-Midwest team, as a senior... Was a three-year starter and was selected to The Detroit News and Detroit Free Press Dream Teams in 2007... As a senior, recorded 45 tackles, 4 INTs, 2 FRs and 14 PDs on defense. Also rushed for 472 yards and five TDs, while adding 16 catches for 238 yards and two TDs.... Participated with fellow defensive backs at the Wilson Reading Challenge Finale in 2013... Born Trenton Robinson on Feb. 16, 1990 in Bay City, Mich.

YEAK-BY-YEAK STATS												
DEFENSE												
Year	Team	G	GS	Tack	Solo	Sack	INT	PD				
2012	SF	3	0	0	0	0	0	0				
2013	Was	11	0	2	1	0	0	2				
2014	Was	9	1	8	5	0	1	1				
Caree	r	23	1	10	6	0	1	3				



NICK SUNDBERG

LONG SNAPPER 6-0 | 264 DOB: 7/29/87



5th NFL Season California North Canyon H.S. (Phoenix, Ariz.)

MILESTONES

NFL debut: 9/12/10 (vs. DAL)

TRANSACTIONS

Originally entered the NFL with the Carolina Panthers as a college free agent on May 1, 2009... Waived by the Panthers on August 7, 2009... Signed to the Baltimore Ravens' practice squad on December 23, 2009... Signed with the Washington Redskins as a free agent on January 28, 2010... Resigned with the Redskins as a restricted free agent on March 11, 2013.

PRO

Enters 2014 having appeared in 45 career regular season games, all with Washington... Became a cult hero in 2012 after snapping an entire half with a broken arm during the team's season-opening win at NO... Had an 8-0 record in regular season games in which he played in 2012.

YEAR-BY-YEAR

2014 (REDSKINS)

Handled long-snapping duties at HOU (9/7) and vs. JAX (9/14)... Snapped for kicks and punts at PHI (9/21) and helped kicker Kai Forbath push his career-long streak to 18 consecutive field goal attempts... Handled long snapping duties vs. NYG (9/25)... Snapped vs. SEA (10/6), including for punter Tress Way's eight punts for 399 yards.... Handled long snapping duties at ARI (10/12)... Snapped for Kai Forbath's career-high four field goals including a game-winning 22-yarder at the end of regulation vs. TEN (10/19)... Snapped for Kai Forbath's two field goals including a 40-yard game-winner in an overtime win at DAL (10/27)... Handled long snapping duties at MIN (11/2) and vs. TB (11/16).

2013 (REDSKINS)

Played in five games before suffering a season-ending injury... Snapped for all kicks and punts vs. PHI (9/9)... Snapped for all kicks and punts at GB (9/15), including the first point of kicker John Potter's career on a third-quarter PAT... Snapped for all kicks and punts, including Potter's first career made field goal vs. DET (9/22)... Snapped for all kicks and punts at OAK (9/29)... Snapped at DAL (10/13) before leaving the game with a knee injury... Placed on the Reserve/Injured list on Oct. 15.

2012 (REDSKINS)

Appeared in eight regular season games, with the Redskins finishing the regular season 8-0 in games in which he served as long snapper... Was the long snapper during the Redskins' 40-32 win at NO (9/9), snapping for all 16 points scored by kicker Billy Cundiff (4/4 FG, 4/4 PAT) despite playing with a broken arm for the entire second half... Placed on Reserve/Injured list following the game but was designated for return... Returned to action in Week 11 in a win vs. PHI (11/18)... Snapped in a Thanksgiving Day win at DAL (11/22), including snapping on Kai Forbath's fourth-quarter field goal that pushed Forbath to 10-for-10 in his career... Snapped in a win vs. NYG (12/3) on Monday Night Football... Snapped in a win vs. BAL (12/9)... Snapped in a win at CLE (12/16)... Snapped in a win at PHI (12/23), including for the 17th consecutive made field goal to open kick Kai Forbath's ca-

reer, setting an NFL record... Snapped in a division-clinching win vs. DAL (12/30)... Made his postseason debut in the NFC Wild Card Round vs. SEA (1/6).

2011 (REDSKINS)

Appeared in all 16 games at long snapper... Snapped for kicker Graham Gano's 4-for-4 performance on PATs vs. NYG (9/11)... Snapped for kicker Graham Gano's 3-for-4 field goal attempts and 1-for-1 PATs vs. ARI (9/18)... Snapped for kicker Graham Gano's 3-for-4 field goal attempts and 1-for-1 PATs at DAL (9/26)... Snapped for kicker Graham Gano's 1-for-1 on field goal attempts and 2-for-2 PATs at STL (10/2)... Snapped for kicker Graham Gano's 2-for-2 on field goal attempts and 1-for-1 PATs vs. PHI (10/16)... Snapped for kicker Graham Gano's 2-for-2 on field goal attempts and 2-for-2 PATs at CAR (10/23)... Snapped for kicker Graham Gano's 0-for-1 field goal attempts at BUF (10/30)... Snapped for kicker Graham Gano's 1-for-1 field goal attempts vs. SF (11/6)... Snapped for kicker Graham Gano's 3-for-5 field goal attempts at MIA (11/13)... Snapped for kicker Graham Gano's 1-for-2 field goal attempts at SEA (11/27)... Snapped for kicker Graham Gano's 4-for-4 field goal attempts vs. NYJ (12/4)... Snapped for kicker Graham Gano's 2-for-2 field goal attempts vs. NE (12/11)... Snapped for kicker Graham Gano's 3-for-3 field goal attempts at NYG (12/18)... Snapped for kicker Graham Gano's 4-for-4 field goal attempts vs. MIN (12/24)... Snapped for kicker Graham Gano's 1-for-2 field goal attempts at PHI (1/1/12)... Also spent the season snapping for punter Sav Rocca, who had the third-best net punting season in team history (39.0 net yards per punt).

2010 (REDSKINS)

Appeared in all 16 regular season games... Made his NFL debut vs. DAL (9/12) while handling all long snapping duties. ... Handled all long snapping duties vs. HOU (9/19), at STL (9/26) and at PHI (10/3). ... Handled long snapping duties vs. GB (10/10). Snapped for kicker Graham Gano's gametying and game-winning field goals. ... Handled all long snapping duties vs. IND (10/17), at CHI (10/24), at DET (10/31), vs. PHI (11/15), at TEN (11/21), vs. MIN (11/28), at NYG (12/5), vs. TB (12/12), at DAL (12/19) and at JAX (12/26)... Handled long snapping duties vs. NYG (1/2) and had one special teams tackle.

2009 (RAVENS)

Spent the final two weeks of the regular season and two playoff games as a member of the Baltimore Ravens' practice squad.

COLLEGE

Played in 52 consecutive games as the long snapper at California... Started at long snapper all four years at California.

PERSONAL

Attended North Canyon H.S. in Phoenix, serving as a team captain and earning all-region honorable mention his senior season. Also participated in track and wrestling... Majored in legal studies at California... Has been active with the Washington Redskins Charitable Foundation throughout his tenure with the Redskins... In 2013, helped with the Recess at Guilford Elementary School event, attended the annual Harvest Feast event and volunteered at the Adopt a Child Shopping Spree... In 2012, volunteered at the annual Redskins All-Star Survivors Celebration, an event that provides an afternoon of pampering for area women battling breast cancer... In 2011, worked with the Washington Redskins Charitable Foundation and the U.S. Marine Corps to provide 1,100 youth in need with a toy during the holiday season at the annual Skins Santa Shoppe... Helped distribute 3,500 whole turkeys and Thanksgiving food baskets at FedExField to Prince George's County residents in need at the team's annual Harvest Feast... Participated in Pros vs. GI Joes video game competition between Redskins players and troops stationed in Kandahar, Afghanistan... Was active with the Washington Redskins Charitable Foundation in 2010, participating in the PLAY 60 Challenge Mini-Combine, Hometown Huddle, Rehabbing with the Troops, Harvest Feast, Renaldo Wynn's Adopt a Child for the Holidays and Skins Santa Shoppe.

	YEAR-BY-YEAR STATS									
GAMES/	GAMES/STARTS									
Year	Team	GP	GS							
2010	Was	16	0							
2011	Was	16	0							
2012	Was	8	0							
2013	Was	5	0							
2014	Was	10	0							
Career		55	0							
	POSTSEASON 2012 (WAS): 1 G									



PHILLIP THOMAS

SAFETY 6-0 | 223 DOB: 3/1/89



2nd NFL Season Fresno State Bakersfield H.S. (Bakersfield, Calif.)

MILESTONES

NFL debut: 11/2/14 (at MIN)

TRANSACTIONS

Selected by the Washington Redskins in the fourth round (119th overall) of the 2013 NFL Draft... Waived by the Redskins on August 30, 2014... Signed to the Redskins' practice squad on August 31, 2014... Signed to the Redskins' active roster on November 1, 2014.

YEAR-BY-YEAR

2014 (REDSKINS)

Spent the first eight weeks on the team's practice squad before being promoted on Nov. 1... Made NFL debut on special teams at MIN (11/2)... Contributed on special teams vs. TB (11/16).

2013 (REDSKINS)

Placed on the Reserve/Injured list on Aug. 27 after sustaining a foot injury during the team's first preseason game.

COLLEGE

Started 24 of the 39 games in which he played at Fresno State... Recorded 178 tackles (125 solos) with four sacks, six fumbles forced and one fumble recovered... Deflected 15 passes and had 13 interceptions for 214 return yards and four return touchdowns... His four interception returns for touchdowns tied Kevin Thomas and Andre Dyson of Utah (1999-2000) for the conference all-time record and broke the old Fresno State all-time record of three scoring runbacks by Richard Marshall (2003-05)... In 2012, became the first player in Fresno State history to be an unanimous All-American first-team selection... Was one of three finalists for the Jim Thorpe Award given to the top defensive back in the nation... Named All-Mountain West Conference first-team and the league's Defensive Player of the Year... Started all 13 games, becoming the first defensive back to lead the Bulldogs in tackles (84, with 64 solo)... His eight interceptions led the nation and set a new league record... In 2010, started 11 games after moving to free safety, adding 64 tackles (39 solo), two forced fumbles, nine passes defensed and three interceptions... In 2009, appeared in 13 games at strong safety, recording 30 tackles (22 solo) and two interceptions (one returned for touchdown).

PERSONAL

Attended Bakersfield (Calif.) H.S., seeing action at wide receiver, quarterback, tailback and safety en route to the Drillers posting a 12-2 record and winning the Southeast Yosemite League title in his junior season... In his junior season, rushed for 1,104 yards on 150 carries (7.36 avg.) and 19 touchdowns, adding 418 yards and four scores on 15 receptions... Completed 28-of-57 passes (49.1 percent) for 295 yards and three touchdowns, and on defense, intercepted a pass, returned a fumble 80 yards for a score and posted 78 tackles with five interceptions... Earned All-League honors in both 2006 and 2007... As a senior, Thomas played in six games, piling up 762 yards and nine touchdowns on 110 carries (6.93 avg.), catching three balls for 26 yards and a score, along with hitting on 32-of-65 passes for 402 yards and three touchdowns... As a safety, he made 21 tackles and had two interceptions that season... Was a criminology major... Is the son of Janice Venus... Born on March 1, 1989.

YEAR-BY-YEAR STATS

D	\mathbf{F}	F	E	N	S	F
$\boldsymbol{\mathcal{L}}$	ı	т.	ы.	т. и	J	ı

Year	Team	G	GS	Tack	Solo	Sack	INT	PD
2014	Was	2	0	0	0	0	0	0
Caree	r	2	0	0	0	0	0	0



TRESS WAY

Punter 6-1 | 215 DOB: 4/18/90



1st NFL Season Oklahoma Union H.S. (Tulsa, Okla.)

MILESTONES

NFL debut: 9/7/14 (at HOU)

TRANSACTIONS

Originally entered the NFL with the Chicago Bears as a college free agent on April 28, 2013... Waived by the Bears on August 25, 2013... Signed with the Bears on January 1, 2014... Waived by the Bears on August 18, 2014... Claimed on waivers by the Washington Redskins on August 20, 2014.

YEAR-BY-YEAR

2014 (REDSKINS)

Joined the Redskins via waiver claim in the preseason... Made NFL debut at HOU (9/7), punting five times with an average of 49.2 yards with two downed inside the 20 and a long of 61... Punted four times for an average of 49.8 yards with a long of 61 vs. JAX (9/14)... Averaged 56.7 yards on three punts with a net of 41.0 yards per punt and a long of 65 at PHI (9/21)... Averaged a career-high 58.3 yards per punt on four punts vs. NYG (9/25), falling 1.1 yards shy of matching Pro Football Hall of Famer Sammy Baugh's team record for punting average in a single game (59.4 at Detroit on Oct. 27, 1940). Recorded a career-long 77-yard punt in the third quarter, tying Steve Cox for the third-longest punt in franchise history (Nov. 1, 1987 at Buffalo)... Punted eight times with an average of 49.9 yards per punt and a long of 59 vs. SEA (10/6)... Punted five times for an average of 47.4 yards with a long of 58 yards at ARI (10/12)... Punted three times with an average of 41.3 yards per punt vs. TEN (10/19)... Averaged 46.2 yards per punt on five punts and had three punts downed inside the 20 in an overtime win at DAL (10/27)... Punted three times at MIN (11/2), averaging 45.3 yards per punt with a long of 51... Punted four times with an average of 44.3 yards per punt and a long of 55 vs. TB (11/16).

2013 (BEARS)

Spent the offseason with the Bears before being released on Aug. 25.

COLLEGE

Appeared in 53 games at Oklahoma from 2008-12, punting 250 times for 10,988 yards (44.0 avg) with 36 touchbacks and 91 punts downed inside the 20... Had 71 punts of 50-plus yards during his career with a long of 85... Exited OU ranking No. 1 in school history with a 44.0 yards-per-punt average... Set Oklahoma career record with 71 punts of 50-plus yards... Named All-Big 12 Honorable Mention by coaches as a senior, placing 22 of his 53 punts inside the opponents' 20-yard line with just eight touchbacks... Named honorable mention All-Big 12 by AP and coaches as a junior after placing 34 of his 63 punts inside the opponents' 20-yard line with just six touchbacks... Was honorable mention All-American by Sports Illustrated, All-Big 12 second team by Phil Steele and All-Big 12 honorable mention by AP and the coaches as a sophomore. Rotated with kickoff duties as well and had nine touchbacks on 70 kickoffs while averaging 63.0 yards per kick... Named Sporting News third-team All-American and first-team All-Big 12 by the Waco Tribune Herald and second-team by AP, coaches, Dallas Morning News and Fort Worth Star-Telegram as a redshirt freshman. Led the Big 12 and ranked No. 3 nationally in punting average that season.

PERSONAL

Attended Union H.S. in Tulsa, Okla., where he was a member of all-state teams for both The Oklahoman and Tulsa World... Named district special teams player of the year as a senior... Handled kicking duties, converting all 42 extra point attempts and 14-of-19 field goal attempts... Selected to play in the 2008 Oil Bowl... Son of Debra and Leo Way... Born on April 18, 1990.

YEAR-BY-YEAR STATS

PUNT	PUNTING											
Year	Team	No.	Yds	Avg.	Lg	In 20	TB	Net				
2014	Was	44	2152	48.9	77	12	6	40.9				
Caree	r	44	2152	48.9	77	12	6	40.9				

CAREER HIGHS

SINGLE-GAME	
Punts:	8, vs. Seattle (10/06/14)
Punting Yards:	399, vs. Seattle (10/06/14)
Punting Average:	58.3, vs. NY Giants (09/25/14)
Punting Long:	77, vs. NY Giants (09/25/14)
Punts Downed Inside 20:	3, at Dallas (10/27/14)
Net Punting Average:	55.5, vs. NY Giants (09/25/14)



TRENT WILLIAMS

TACKLE 6-5 | 337 DOB: 7/19/88



5TH NFL SEASON OKLAHOMA LONGVIEW H.S. (LONGVIEW, TEXAS)

HONOR ROLL

Offensive Captain (2011-14) Two-time Pro Bowl selection (2012-13 seasons)

MILESTONES

NFL debut: 9/12/10 (vs. DAL)

TRANSACTIONS

Selected by the Washington Redskins in the first round (fourth overall) of the 2010 NFL Draft.

PRO

One of the game's preeminent left tackles who enters 2014 having played in 56 career regular season games with 55 starts... Earned his first career Pro Bowl selection following the 2012 season and followed it up with another berth in 2013. Joined Chris Samuels, Jim Lachey and Jow Jacoby as the only Redskins tackles to make consecutive trips to the Pro Bowl since the 1970 AFL-NFL merger... Was the first offensive tackle selected by the Redskins in the first round of the NFL Draft since Chris Samuels in 2000 (third overall).

YEAR-BY-YEAR

2014 (REDSKINS)

Named offensive captain by his teammates prior to the season... Started at left tackle at HOU (9/7)... Started at left tackle vs. JAX (9/14), helping the Redskins to 41 points and 449 net yards... Started at left tackle and blocked for Kirk Cousins' 427-yard passing day at PHI (9/21)... Started at left tackle vs. NYG (9/25), vs. SEA (10/6) and at ARI (10/12)... Started at left tackle in a comeback win vs. TEN (10/19)... Started at left tackle in an overtime win at DAL (10/27), helping Colt McCoy and the Redskins to 409 total yards... Started at left tackle at MIN (11/2)... Started but exited the game with an injury vs. TB (11/16).

2013 (REDSKINS)

Made his second consecutive Pro Bowl after starting all 16 games for the second straight seasons... Voted by his teammates as an offensive captain prior to the start of the season... Started at left tackle and helped quarterback Robert Griffin III pass for 329 yards vs. PHI (9/9)... Started at left tackle and helped the Redskins produce a 300-yard passer and 100-yard rusher at GB (9/15)... Started at left tackle vs. DET (9/22) and helped Griffin III throw for 300 yards for a third consecutive week... Started at left tackle at OAK (9/29) and helped the team to its first win of the season... Started at left tackle at DAL (10/13), helping Washington post more than 200 yards both rushing and passing... Started at left tackle vs. CHI (10/20), helping the Redskins post 499 yards and 45 points... Started at left tackle at DEN (10/27)... Started at left tackle vs. SD (11/3) as the Redskins posted 500 yards of offense... Started at left tackle and helped the Redskins to 191 rushing yards at MIN (11/7)... Started at left tackle in another 400-yard offensive performance at PHI (11/17)... Started at left tackle vs. SF (11/25), vs. NYG (12/1) and vs. KC (12/8)... Started at left tackle at ATL (12/15) and helped Kirk Cousins throw for 381 yards... Started at left tackle vs. DAL (12/22) and at NYG (12/29).

2012 (REDSKINS)

Started all 16 regular season games and earned his first career Pro Bowl nod for his performance at left tackle all season... Was named by his teammate as an offensive captain prior to the start of the season... Started at left tackle and helped Robert Griffin III throw for 320 yards in a season-opening win at NO (9/9)... Started at left tackle and helped the Redskins rush for 176 yards at STL (9/16)... Started at left tackle at CIN (9/23) and eventually left the game with a bone bruise in his knee... Started at left tackle at TB (9/30) and was specifically praised by Mike Shanahan for his toughness and his play in playing the entire game despite missing most of the week of practice with a bone bruise in his knee... Started at left tackle and helped Alfred Morris to his second consecutive 100-yard rushing game vs. ATL (10/7)... Started and helped the Redskins rush for 183 yards vs. MIN (10/14)... Started at NYG (10/21), contributing to the team's 248 rushing vards and 480 yards of total offense... Started at PIT (10/28) and vs. CAR (11/4)... Started in a win vs. PHI (11/18) and helped Robert Griffin III post a perfect passer rating... Started at left tackle in a Thanksgiving Day win at DAL (11/22), helping Griffin III become the first player in team history to throw four touchdown passes in consecutive games... Despite playing with a thigh bruise that significantly limited him during the week, started at left tackle in a win vs. NYG (12/3) on Monday Night Football and helped the Morris rush for a career-high 124 yards while also anchoring a unit that did not allow a sack... Started at left tackle and helped the Redskins rush for 172 yards in a win vs. BAL (12/9)... Started and blocked for Kirk Cousins' 329-yard starting debut in a win at CLE (12/16)... Started in a win at PHI (12/23)... Started and helped Morris to the single-season team record for rushing yardage with a 200-yard effort in a division-clinching win vs. DAL (12/30)... Started his first career postseason game in the NFC Wild Card Round vs. SEA (1/6).

2011 (REDSKINS)

Started 10 games at left tackle... Started at left tackle in a season-opening win vs. NYG (9/11)... Started at left tackle vs. ARI (9/18) and helped pave the way for a running attack that totaled 35 carries for 172 yards (4.9 avg.)... Started at left tackle at DAL (9/26) and helped protect quarterback Rex Grossman, who passed for 250 yards... Started at left tackle at STL (10/2) and helped blocked for a rushing attack that totaled 196 yards, a season high... Started at left tackle vs. PHI (10/16) before exiting with a knee injury... Was inactive at CAR (10/23) and at BUF (10/30)... Started at left tackle vs. SF (11/6) and at MIA (11/13)... Started at left tackle vs. DAL (11/20) and protected quarterback Rex Grossman, who passed for 292 yards and two touchdowns for a quarterback rating of 95.5... Started at left tackle at SEA (11/27) in a comeback road win. Blocked for Grossman, who passed for a season-high 314 yards, as well as running back Roy Helu, who rushed for 108 yards and a touchdown... Started at left tackle vs. NYJ (12/4), blocking for Helu, who rushed for more than 100 yards for the second consecutive game... Placed on Reserve/Suspended by Commissioner List on Dec. 6...

2010 (REDSKINS)

Appeared in 14 games, making 13 starts... Made his NFL debut starting at left tackle vs. DAL (9/12) and helped hold the Dallas defense to only one sack... Opened the game at left tackle vs. HOU (9/19) and helped provide protection for Donovan McNabb to throw for 426 yards, which is the fourth-highest total in team history. Also helped open up lanes for Clinton Portis to rush for two touchdowns for the first time since Oct. 12, 2008 vs. St. Louis. Left the game with 1:20 remaining in the fourth quarter with

a knee injury... Declared inactive at STL (9/26) and at PHI (10/3) with a knee/toe injury... Started at left tackle vs. GB (10/10) and provided protection for Donovan McNabb to throw for 357 yards and one touchdown... Started at left tackle vs. IND (10/17) and opened holes for Ryan Torain to gain the first 100-yard rushing game of his career. Held defensive end Dwight Freeney without a sack... Started at left tackle at CHI (10/24). Cleared the way for Ryan Torain to rush for 125 yards and average six yards per carry. Held Julius Peppers without a sack... Started at left tackle at DET (10/31)... Started at left tackle vs. PHI (11/15). Opened holes for running back Keiland Williams to set career highs with 16 rushes for 89 yards (5.6 avg.) and two touchdowns. Provided protection for Donovan McNabb to complete 17-of-31 passing attempts for 295 yards and a season-high two touchdowns... Started at left tackle at TEN (11/21). Provided protection for quarterback Donovan McNabb to complete 30-of-50 passing attempts for 376 yards and one touchdown... Started at left tackle vs. MIN (11/28)... Played at left tackle at NYG (12/5) and provided protection for quarterback Donovan McNabb to complete 26-of-44 passing attempts for 296 yards and one touchdown. Was limited by a shoulder injury... Started at left tackle vs. TB (12/12). Opened holes for running back Ryan Torain to set a career high with 172 yards on 24 carries (7.2 avg.), including 158 yards in the first half and 121 in the first quarter. Provided protection for Donovan McNabb to complete 22-of-35 passing attempts for 228 yards, two touchdowns and have a 100.7 passer rating... Started at left tackle at DAL (12/19) and provided protection for quarterback Rex Grossman to complete 25-of-43 passing attempts for 322 yards and a career-high four touchdowns... Opened the game at left tackle at JAX (12/26)... Started at left tackle vs. NYG (1/2). Provided protection for quarterback Rex Grossman to complete 26-of-44 passing attempts for 336 yards and two touchdowns.

COLLEGE

Started 39-of-50 games during his Oklahoma career, including 12 at left tackle and 27 on the right side... Was named first-team All-American as a senior in 2009, a third-team All-American as a junior in 2008 and a second-team Freshman All-American in 2006... Also earned first-team All-America honors by The NFL Draft Report, American Football Coaches Association, Walter Camp Football Foundation, Associated Press, Dallas Morning News, Fort Worth Star-Telegram, Kansas City Star and Waco Herald Tribune as a senior... Earned consensus first-team All-Big 12 Conference honors after he shifted to left tackle in his final season and allowed just two quarterback sacks... Played in 11 games as a senior before sustaining a concussion and did not play against Oklahoma State or in the Sun Bowl against Stanford... As the lone returning starter along the offensive line as a senior, the Sooners ranked 11th in the nation with an average of 289.23 passing yards per game and 16th nationally in fewest sacks allowed per game (1.15)... As a junior, started all 14 games, the first contest at left tackle and the remaining 13 games at right tackle... Earned All-Big 12 firstteam honors by the coaches, second-team honors by Dallas Morning News and San Antonio Express News and was an honorable mention selection by Associated Press as a junior... Allowed just a half-sack and two pressures in 517 pass plays while being penalized only twice... Was an instrumental member of an offensive line that helped Oklahoma finish third in the nation in passing (349.36 ypg), total offense (547.86 ypg) and fewest sacks allowed (0.93 spg), while leading the country in scoring (51.14 ppg)... As a sophomore, saw action in all 14 games and had seven starts at right tackle... Helped the Sooners rank fifth in the nation in scoring (42.29 ppg) and fewest sacks allowed (1.0 spg), while averaging 448.93 yards per game, good for 19th in the country... As a freshman, played in 11 games at right tackle and moved into the starting lineup his final six contests... Part of the unit that led the Big 12 and finished 11th in the nation in fewest sacks allowed per game (1.21)... Paved the way for a Sooners rushing attack to average 177.14 yards per game, while the offense averaged 30.29 points, the 19th-best mark in the country.

PERSONAL

Participated in Pros vs. GI Joes video game competition between Redskins players and troops stationed in Kandahar, Afghanistan in 2011... In his first season with the Redskins in 2010, participated in the Draft Day Fan Party and the Skins Santa Shoppe... Honored in his hometown of Longview, Texas, with "Trent Williams Day" on May 12, 2010 to celebrate his selection in the NFL Draft... Ran a 4.88 40-yard dash at the NFL Combine and boasts a personal best time of 4.78 seconds. Attended Longview H.S., where he played with former Redskins Malcolm Kelly and Robert Henson... Was a unanimous first-team All-District selection as a senior... Earned first-team All-East Texas and second-team Texas all-state... Played in the Max Emfinger All-Star game... Was a second-team all-district 12-5A as a junior... Considered a three-star recruit by Rivals.com as he was rated the 28th-best offensive guard prospect in the nation and also placed 63rd on its Texas Top 100 squad... Parents are Freddie and Veronica Williams... Born July 19, 1988 in Longview, Texas.

YEAR-BY-YEAR STATS									
GAMES/STARTS									
Year	Team	GP	GS						
2010	Was	14	13						
2011	Was	10	10						
2012	Was	16	16						
2013	Was	16	16						
2014	Was	10	10						
Career		66	65						
POSTSEASON 2012 (WAS): 1 G (GS)									



DARREL YOUNG

FULLBACK 5-11 | 251 DOB: 4/8/87



5th NFL Season Villanova Amityville H.S. (Amityville, N.Y.)

HONOR ROLL

Media Good Guy Award (2013)

MILESTONES

NFL debut: 9/19/10 (vs. HOU)... First rushing TD: 12/18/11 (at NYG, 6 yards)... First reception: 11/15/10 (vs. PHI, 3 yards from Donovan McNabb)... First receiving TD: 11/15/10 (vs. PHI, 3 yards from Donovan McNabb)

TRANSACTIONS

Entered the NFL with the Washington Redskins as a college free agent on May 6, 2009... Waived by the Redskins on September 5, 2009, but signed to the team's practice squad on September 7, 2009... Released from the Redskins' practice squad on September 24, 2009... Signed with the Redskins as a free agent on January 5, 2010... Re-signed with the Redskins as a restricted free agent on March 11, 2013.

PRO

One of the league's most dynamic fullbacks, who transitioned to the position after playing linebacker at Villanova... Enters 2014 having played in 58 career regular season games with 23 starts... Through 2013, has totaled 36 rushes for 153 yards (4.3 avg.) and four rushing touchdowns, as well as 28 receptions for 329 yards (11.8 avg.) and four receiving touchdowns in his career... Tied a Redskins single-game record with three rushing touchdowns in an overtime win vs. San Diego in 2013.

YEAR-BY-YEAR

2014 (REDSKINS)

Started at HOU (9/7), rushing one time for one yard for the team's first touchdown of the season. Also caught one pass for one yard... Started vs. JAX (9/14) and caught two passes for 27 yards including a 20-yard touchdown... Started at PHI (9/21), rushing once for one yard and catching one pass for a four-yard touchdown. Scored a touchdown in three consecutive games for the first time in his career... Rushed once for one yard and caught a pass for nine yards vs. NYG (9/25)... Contributed on offense and special teams vs. SEA (10/6) and at ARI (10/12)... Started and had a season-long 14-yard carry in addition to a 10-yard reception vs. TEN (10/19)... Started and caught one pass for 12 yards in an overtime win at DAL (10/27)... Started at MIN (11/2)... Caught one pass for four yards and recovered a muffed punt on special teams vs. TB (11/16).

2013 (REDSKINS)

Played in 13 games with seven starts, adding 12 carries for 41 yards (3.4 avg.) with three rushing touchdowns and four receptions for 71 yards (17.8 avg.) and one touchdown... Played offense and special teams vs. PHI (9/9)... Started and helped the Redskins produce a 300-yard passer and 100-yard rusher at GB (9/15)... Started and contributed on offense and special teams vs. DET (9/22)... Started and helped the team to its first win of the season at OAK (9/29)... Started and had one carry for a career-long 19 yards at DAL (10/13)... Started and had one carry for no gain vs. CHI (10/20)... Contributed on offense and special teams at DEN (10/27)... Tied a team record with

three rushing touchdowns including a four-yard game-winning score in an overtime win vs. SD (11/3). Scored his three touchdowns on only five carries, gaining 12 yards (2.4 avg.)... Had a carry for no gain at MIN (11/7)... Started at PHI (11/17), carrying twice for six yards (3.0 avg.) and catching one pass for a career-long 62-yard touchdown... Inactive vs. SF (11/25), vs. NYG (12/1) and vs. KC (12/8)... Contributed on offense at ATL (12/15)... Caught two passes for five yards vs. DAL (12/22)... Played on offense at NYG (12/29).

2012 (REDSKINS)

Played in 16 games with eight starts, becoming one of the most quietly efficient pieces of a Washington attack that was the first in NFL history with 3,600 passing yards and 1,700 rushing yards... Had career highs in rushes (14) and rushing yards (60) while also adding eight receptions for 109 yards (13.6 avg.) with a career-high two receiving touchdowns... Saw action at fullback and on special teams, carrying twice for three yards (1.5 avg.) in a season-opening win at NO (9/9)... Played at fullback and on special teams at STL (9/16)... Started at fullback vs. CIN (9/23)... Started at fullback and had two receptions and tied a career-high with 40 receiving yards at TB (9/30)... Saw action at fullback and on special teams vs. ATL (10/7)... Started at fullback vs. MIN (10/14) and caught the second touchdown reception of his career and first of the season on a six-yard pass from Robert Griffin III... Saw action at fullback at NYG (10/21) and posted career highs in carries (five) and rushing yards (26) and added one reception for six yards... Saw action at fullback and on special teams at PIT (10/28), carrying once for 10 yards... Had one carry for three yards on a fourth down conversion vs. CAR (11/4)... Helped block for the Redskins to rush for 169 yards in addition to catching one pass for a six-yard touchdown in a win vs. PHI (11/18)... Started in a Thanksgiving Day win at DAL (11/22)... Had two carries for eight yards (4.0 avg) and also recorded one reception for 15 yards in a Monday Night Football win vs. NYG (12/3)... Started and had a careerlong 28-yard reception in a win vs. BAL (12/9)... Started and had three carries for 10 yards (3.3 avg.) and one reception for eight yards in a win at CLE (12/16)... Started in a win at PHI (12/23)... Started and helped running back Alfred Morris break the single-season team record for rushing yardage with a 200-yard effort in a division-clinching win vs. DAL (12/30)... Started and had one carry for three yards in his first career postseason game in the NFC Wild Card Round vs. SEA (1/6).

2011 (REDSKINS)

Set career highs in rushing attempts and yards with six rushes for 33 yards. Also set career highs in receptions and receiving yards with 15 for 146... Saw action at fullback in the team's season-opening win vs. NYG (9/11)... Saw action at fullback vs. ARI (9/18) and helped pave the way for a running attack that totaled 35 carries for 172 yards (4.9 avg.)... Was inactive at DAL (9/26) and at STL (10/2)... Saw action at fullback vs. PHI (10/16) and at CAR (10/23)... Started at fullback at BUF (10/30)... Started at fullback vs. SF (11/6) and recorded one catch for 12 yards... Saw action at fullback at MIA (11/13) and caught one pass for -3 yards... Started at fullback vs. DAL (11/20) and caught one pass for 27 yards, a career long... Started at fullback at SEA (11/27) and caught two passes for 22 yards (11.0 avg.)... Was inactive vs. NYJ (12/4)... Started at fullback vs. NE (12/11) and caught one pass for eight yards and blocked for a 100-yard rushing performance by Roy Helu... Started at fullback at NYG (12/18) and had four rushing attempts for 14 yards (3.5 avg.), including the first rushing touchdown of his career. He also caught one pass for zero yards... Started at fullback vs. MIN (12/24) and recorded two receptions for a career-high 33 yards (16.5 avg.). Helped RB Evan Royster to his first 100-yard rushing performance... Started at fullback at PHI (1/1/12) and had one rushing attempt for 12 yards. Also had a single-game career high four receptions for 40 yards (10.0 avg.) and blocked for Royster to have another 100-yard rushing effort.

2010 (REDSKINS)

Appeared in 15 games, seeing action at fullback and on special teams... Amassed four rushes for 19 yards (4.8 avg.)... Caught one pass, a threeyard touchdown catch... Totaled 14 special teams tackles (11 solo)... Made NFL debut vs. DAL (9/12) in a win on Sunday Night Football... Played on special teams at STL (9/26)... Had one special teams tackle at PHI (10/3). ... Saw action on special teams vs. GB (10/10)... Played special teams vs. IND (10/17), at CHI (10/24) and at DET (10/31)... Saw action at fullback and on special teams vs. PHI (11/15). Had his first career carry (16 yards) and his first reception, a three-yard touchdown pass from quarterback Donovan McNabb. Also had one special teams tackle... Saw action at running back and on special teams at TEN (11/21). Had a career-high three carries for three yards. Also led the team with two special teams tackles... Saw action on special teams vs. MIN (11/28). Had one special teams tackle... Played on special teams at New York (12/5) and had one tackle... Saw action on special teams vs. TB (12/12) and at DAL (12/19)... Played special teams at JAX (12/26) and led the team with six special teams stops (five solo)... Played on special teams vs. NYG (1/2) and had two tackles.

2009 (REDSKINS)

Joined the Redskins as a college free agent on May 6, 2009... Spent training camp with Washington before being released on Sept. 5... A member of the Redskins' practice squad for the first two weeks of the regular season.

COLLEGE

Played in 44 games as a linebacker during his collegiate career at Villanova and totaled 244 total tackles (113 solo), 19.5 tackles for loss, six sacks, one interception, one forced fumble and three blocked kicks... Ranked second on the squad as a senior in 2008 with 73 tackles (41 solo), including two sacks, earning third team All-CAA honors after moving from safety to linebacker... Played in all 11 games as a junior in 2007 and had 78 tackles (second on team), four tackles for loss, one interception and two passes defensed... Recorded a game-high 12 tackles, two tackles for loss and one pass break-up versus Lehigh... As a sophomore, played in all 11 games and had 44 tackles, 4.5 tackles for loss, one sack, one forced fumble and two blocked kicks... Registered 10 tackles, one tackle for loss, one forced fumble and a pass break-up versus Towson... Recorded 13 tackles, three sacks, two tackles for loss, a pass defensed and a blocked kick during his freshman season... Blocked a punt and recovered it for a touchdown versus Northeastern.

PERSONAL

At Amityville (N.Y.) H.S., earned three varsity letters in football and four in track and basketball... Two-time team MVP, three-year captain, All-County and All-League player... Two-time First Team All-Long Island... All-State honoree (2004), Collatta Award winner in 2003 for top linebacker in county, All-County track runner, Team MVP (Basketball and Track), three-year honor roll student and All-County Academic Team for basketball... Majored in communications... Youngest of three children of David and Geneva Young... Born April 8, 1987 in Amityville, N.Y.

COMMUNITY

Is annually one of the team's stars in the community, frequently volunteering his time with the Washington Redskins Charitable Foundation... Was one of four Redskins, alongside backfield companion Alfred Morris, recognized for his commitment to contribute in the community each week of the 2013 season... In 2013, helped the Washington Redskins Charitable Foundation and Macy's send 200 children back to school in style at the Macy's Back to School Shopping Spree, helped with the Salute to Play 60 Military Challenge kickoff event at Joint Base Andrews, sat on a panel at the 4th & Life High School Football Forum, volunteered at All-Star Survivors Celebration for area women battling breast cancer, volunteered for the Redskins Read Across Prince George's County event, visited hospitalized children at the Georgetown Pediatric Halloween Party, participated in Coca-Cola's Get the Ball Rolling Flag Football Experience, volunteered in the Kaiser Thriving Schools Play 60 Mini-Combine, participated in the Macy's "Believe" Campaign Launch in partnership with the Make-A-Wish Foundation, raising over \$200,000 to grant wishes across America, made a Play 60 Super School visit to Glebe Elementary School, attended a Financial Literacy seminar by Washington Accounting Services at Friendship Collegiate Academy in Washington, D.C. and attended the Smashing Walnuts Foundation Fundraiser in honor of Gabriella Miller... In 2012, joined fans at the annual Draft Day Party at FedExField and participated in the team's 80th Anniversary Thank You Tour throughout Virginia, Maryland and Washington, D.C. Also led an exercise station at the WRCF Play 60 Mini-Combine... In 2011, worked with the Washington Redskins Charitable Foundation and the U.S. Marine Corps to provide 1,100 youth in need with a toy during the holiday season at the annual Skins Santa Shoppe. Also participated in the 4th & Life program, a program for high school athletes focusing on what it takes to be successful on the field, in the classroom, and in the workplace... Spoke to students about the importance of good health, and also lead kids in fitness activities, as part of NFL's PLAY 60 campaign, helping kids get 60 minutes of exercise a day... During the 2010 season, participated in Hometown Huddle, Rehabbing with the Troops, Harvest Feast and 4th & Life High School Football Forum.

	IING							
Year	Team	GP	GS	Att	Yds	Avg	Lg	TD
2010	Was	16	0	4	19	4.8	16	0
2011	Was	13	8	6	33	5.5	12	1
2012	Was	16	8	14	60	4.3	16	0
2013	Was	13	7	12	41	3.4	19	3
2014	Was	10	7	4	17	4.3	14	1
Caree	r	68	30	40	170	4.3	19	5
RECE	IVING							
Year	Team	GP	GS	No	Yds	Avg	Lg	TD
2010	Was	16	0	1	3	3	3t	1
2011	Was	13	8	15	146	9.7	27	0
2012	Was	16	8	8	109	13.6	28	2
2013	Was	13	7	4	71	17.8	62t	1
2014	Was	10	7	8	67	8.4	20t	2
Caree	r	68	30	36	396	11	62t	6
ADDITIONAL Fumbles Forced-Recovered: 0-1 in 2012, 0-2 in 2014								

2012 (WAS): 1 G (GS), 1 rush for 3 yds.

5, twice, last vs. San Diego (11/03/13)
26, at NY Giants (10/21/12)
19, at Dallas (10/13/13)
3, vs. San Diego (11/03/13)
4, at Philadelphia (01/01/12)
62, at Philadelphia (11/17/13)
62t, at Philadelphia (11/17/13)
1, six times, last at PHI (09/21/14)

CAREER HIGHS



PLAYER BIOS



PRACTICE SQUAD





STEVE BEAUHARNAIS

LINEBACKER 6-2 | 230 DOB: 5/2/90



2nd NFL season Rutgers Saint Joseph H.S. (Montvale, N.J.)

MILESTONES

NFL debut: 10/20/13 (at NYJ)

TRANSACTIONS

Originally selected by the New England Patriots in the seventh round (235th overall) of the 2013 NFL Draft... Waived by the Patriots on August 30, 2014... Signed to the Washington Redskins' practice squad on October 8, 2014.

YEAR-BY-YEAR

2013 (PATRIOTS)

Played in two regular-season games and made one tackle... Was active but did not play at BUF (9/8) and vs. NO (10/13)... Inactive for 12 regular-season games and both playoff contests... Made NFL debut on special teams at NYJ (10/20)... Posted his first career tackle at BAL (12/22).

COLLEGE

Played collegiately at Rutgers from 2009-12, starting 41-of-51 games in his college career beginning with the final three contests of his freshman campaign through his senior year... Was one of 12 semifinalists for the 2012 Butkus Award, given annually to the nation's top linebacker and was named Rutgers' team defensive MVP... Finished with 76 tackles (six for loss) as the captain of the nation's No. 10 total defense... Finished career with 268 tackles (35 for loss) and 12.5 sacks over his four years... Accepted invitation to play in the 2013 Senior Bowl.


PERSONAL

Attended Saint Joseph Regional High School in Montvale, N.J. for one season after spending three years at Saddle Brook (N.J.) H.S... Helped guide Saint Josetph to an 11-1 record and the Non-Public Group III state title... Named Defensive Player of the Year by The Record (Bergen County) after recording 99 tackles as a senior... Named a three-star recruit during high school by Rivals.com and was rated as the 71st best outside linebacker in the nation... Was a Star-Ledger second-team all-state honoree... Son of Reginald Beauharnais... Last name pronounced "Bo-HAR-ness"... Born May 2, 1990.

YEAR-BY-YEAR STATS

DEFENSE

Year	Team	G	GS	Tack	Solo	Sack	INT	PD
2013	NE	2	0	1	0	0	0	0
Caree	r	2	0	1	0	0	0	0



CHASE DIXON

TIGHT END 6-5 | 240 DOB: 5/30/91



Rookie Central Arkansas Southside H.S. (Fort Smith, <u>Ark.)</u>

TRANSACTIONS

Originally entered the NFL with the Seasttle Seahawks as a college free agent on May 10, 2014... Waived by the Seahawks on July 24, 2014... Signed to the Washington Redskins' practice squad on November 10, 2014.

COLLEGE

Played in 38 career games at Central Arkansas, seeing time at wide receiver and tight end for the Bears from 2010-13... Recorded 33 career receptions for 379 yards and 10 touchdowns... Recorded 22 receptions for 262 yards with six touchdown in an injury-shortened season as a senior in 2013... Redshirted in 2009.

PERSONAL

Attended Southside H.S. in Fort Smith, Ark., where he was a 7A West All-Conference selection at wide receiver after catching 35 passes for 686 yards and seven touchdowns... Was also a 7A West All-Conference selection in basketball... Father, Joe, played professionally for the Houston Oilers, Los Angeles Raiders and Atlanta Falcons... Born on May 30, 1991.



JE'RON HAMM

TIGHT END 6-3 | 236 DOB: 6/15/92



ROOKIE LOUISIANA-MONROE LEESVILLE (LA.) H.S.

TRANSACTIONS

Originally entered the NFL with the New Orleans Saints as a college free agent on May 12, 2014... Waived by the Saints on August 21, 2014... Signed to the Washington Redskins' practice squad on September 9, 2014.

COLLEGE

Appeared in 46 career games for Louisiana-Monroe from 2010-13, recording 111 career receptions for 1,587 yards and 10 touchdowns... As a senior in 2013, finished season with 24 receptions for 304 yards (12.7 avg.) and two touchdowns... As a junior in 2012, named All-Sun Belt honorable mention after recording 62 receptions for 915 yards (14.8 avg.) and six touchdowns... Caught 17 passes for 257 yards and a touchdown as a sophomore in 2011... Recorded eight receptions for 111 yards with one touchdown as a freshman in 2010.

PERSONAL

Attended Leesville (La.) H.S., where he earned All-District first-team honors as a senior... Earned All-Vernon Parish first team and All-Central Louisiana honors after setting single-season school records with 750 receiving yards and eight touchdowns as a senior... Also lettered in basketball.... Son of Ronald and Sonya Hamm, both of whom are pastors... Full name: Je'Ron Marquis Hamm... Born June 15, 1992 in Sulzbach-Rosenburg, Germany.



MICHAEL HUEY

TACKLE 6-5 | 310 DOB: 9/28/88



1st NFL Season Texas Kilgore (Texas) H.S.

TRANSACTIONS

Originally entered the NFL with the Seattle Seahawks as a free agent on July 26, 2011... Waived by the Seahawks on August 3, 2011... Signed with the San Diego Chargers on August 9, 2011... Waived by the Chargers on August 30, 2011... Signed to the Washington Redskins' practice squad on November 17, 2014.

YEAR-BY-YEAR

2014 (AFL/REDSKINS)

Earned First Team All-Arena honors after appearing in 16 games along the offensive line for the Arizona Rattlers.... Signed to the Washington Redskins' practice squad on Nov. 17.

2013 (AFL)

Selected Second Team All-Arena, starting all 17 games in which he played for the Arizona Rattlers.

2012 (AFL)

Selected First Team All-Arena, starting all 14 games played as a rookie for the Arizona Rattlers.

2011 (SEAHAWKS/CHARGERS)


Had brief offseason stints with Seattle and San Diego.

COLLEGE

Played collegiately at Texas from 2007-10, appearing in 47 games with 20 starts... Started all eight games in which he played in 2010, missing the last four games due to an injury... Appeared in 13 games, including nine starts, at right guard in 2009 and was an honorable mention All-Big 12 selection... Played in all 13 games, starting three, as a sophomore in 2008... Played in all 13 games at guard and on special teams as a true freshman in 2007... Was a three-time member of UT's Athletics Director's Honor Roll and was a second-team Academic All-Big 12 selection.

PERSONAL

Attended Kilgore (Texas) H.S., where he was an All-America and All-State performer... Started in the 2007 U.S. Army All-American Bowl... Member of ESPN's Top 150 and was a first-team member of *Dave Campbell's Texas Football* Super Team... Was named first-team 4A all-state by The Associated Press and the Texas Sports Writers Association as a senior and also earned all-district (12-4A) and all-region honors including District 12-4A Lineman of the Year... Led the Bulldogs to an 11-2 record and a berth in the Division II regional semifinals as a junior... Was a member of the 2004 Texas 4A State Championship team... Threw shot put as a junior... Earned degree in physical culture and sport... Born in Longview, Texas on Sept. 28, 1988.



JACKSON JEFFCOAT

LINEBACKER 6-3 | 253 DOB: 12/26/91



ROOKIE
TEXAS
PLANO WEST H.S. (PLANO, TEXAS)

MILESTONES

NFL debut: 10/19/14 (vs. TEN)

TRANSACTIONS

Originally entered the NFL with the Seattle Seahawks as a college free agent on May 10, 2014... Waived by the Seattle Seahawks on August 25, 2014... Signed to the Washington Redskins' practice squad on September 2, 2014... Signed to the Redskins' active roster from the practice squad on October 7, 2014... Waived on November 11, 2014... Signed to the Redskins' practice squad on November 13, 2014.

YEAR-BY-YEAR

2014 (REDSKINS)

Made NFL debut vs. TEN (10/19)... Inactive at DAL (10/27) and at MIN (11/2).

COLLEGE

Appeared in 40 career games with 33 starts at Texas from 2010-13, tallying 203 tackles (100 solo), including 27.5 sacks and 60 tackles for loss, 41 quarterback pressures, three forced fumbles and four fumble recoveries... As a senior in 2013, was a consensus All-American and captured the Ted Hendricks Award as the nation's top defensive end. Named first team All-American by Walter Camp, Associated Press and the American Football Coaches Association... Led the team in tackles (86), tackles for loss (22.0), sacks (13.0) and quarterback pressures (19), and tied for first in fumbles recovered (three) in 2013. Was the only FBS lineman to lead his team in tackles and ranked tied for third nationally in sacks (1.0 per game)... Earned the 2013 Big 12 Conference Defensive Player of the Year from the AP and San Antonio Express-News, and shared the coaches award with Jason Verrett of TCU.

PERSONAL

Attended Plano West (Texas) H.S., where he was a prep All-American, twotime first-team all-state and all-area selection and a three-time first-team all-district selection at defensive end... Named to PARADE's All-America High School Football Team and earned first-team All-USA honors by USA Today and EA SPORTS All-American first-team honors... Was a member of Rivals' top 100 and ESPNU's top 150 national prospects. Ranked as the best defensive end and second-best overall prospect by ESPNU and the best strong-side defensive end and 12th-best overall prospect by Rivals... Rated as the state's best defensive end by Dave Campbell's Texas Football... Recorded 259 tackles, 25.5 sacks, 56 tackles for loss, 42 pressures, four passes defensed, three forced fumbles, two interceptions, two blocked kicks and a touchdown over his final three seasons.... Also a four-year letterman in basketball and earned three letters in track and field.... Father, Jim, was a defensive lineman for the Dallas Cowboys (1983-94) and Buffalo Bills (1995-97), and is the current assistant coach/defensive line coach at the University of Colorado... Sister, Jacqueline, plays basketball for Texas State... Brother, Jaren, played basketball for Norwich University... Born on December 26, 1991.

YEAR-BY-YEAR STATS

DEFENSE

Year	Team	G	GS	Tack	Solo	Sack	INT	PD
2014	Was	1	0	0	0	0	0	0
Career	r	1	0	0	0	0	0	0



GABE MILLER

LINEBACKER 6-3 | 250 DOB: 12/5/87



2nd NFL Season Oregon State Lake Oswego (Ore.) H.S.

MILESTONES

NFL debut: 9/7/14 (at HOU)

TRANSACTIONS

Selected by the Kansas City Chiefs in the fifth round (140th overall) of the 2011 NFL Draft... Waived by the Chiefs on August 31, 2012... Added to the Seattle Seahawks' practice squad on September 6, 2012... Released by the Seahawks on September 11, 2012... Added to the Chicago Bears' practice squad on September 17, 2012... Waived by the Chicago Bears on August 25, 2013... Signed to the Washington Redskins' practice squad on December 24, 2013... Waived by the Redskins on September 26, 2014... Signed to the Redskins' practice squad on September 30, 2014.

YEAR-BY-YEAR

2014 (REDSKINS)

Contributed on special teams in his NFL debut at HOU (9/7), vs. JAX (9/14) and at PHI (9/21)... Made a solo tackle vs. NYG (9/25).

2013 (REDSKINS)

Signed to the Redskins' practice squad in Week 17 as a tight end. Moved to linebacker in the 2014 offseason.

2012 (SEAHAWKS/BEARS)

Spent the offseason with the Kansas City Chiefs before being released on Aug. 31... Spent one week in September on Seattle's practice squad... Signed to Chicago's practice squad on Sept. 17 and spent the rest of the season with the Bears.

2011 (CHIEFS)

Spent the season on the Chiefs' Reserve/Injured list after suffering a leg injury in the preseason.

COLLEGE


Played in 47 contests (24 starts) at Oregon State... Opened 17 contests at defensive end and seven at tight end... Compiled 67 tackles (29 solo), 13.0 stops for loss (-69.0 yards), 8.0 sacks (-58.0 yards), a forced fumble, three fumble recoveries and two passes defensed... Also caught eight passes for 124 yards (15.5 avg.) with a TD... Started 12 contests as a senior in 2010... Recorded 44 tackles (21 solo), 8.0 tackles for loss (-46.0 yards) and 5.0 sacks (-39.0 yards)... Also had one fumble recovery and two passes defensed... Earned honorable mention All-Pac-10 accolades... Named team co-captain... Played in 13 games (five starts) as a junior in 2009... Tallied 23 tackles (eight solo), 5.0 stops for loss (-23.0 yards) and 3.0 sacks (-19.0 yards)... Added one forced fumble and two fumble recoveries... Named secondteam All-Pac 10... Appeared in nine games, but did not record a reception in 2008 as a sophomore... Started "No Shave November" for the offensive line, tight ends and quarterbacks, leading to an ESPN College GameDay feature... Named Pac-10 Academic honorable mention... Saw action in 13 games (seven starts) as a redshirt freshman in 2007... Registered eight receptions for 124 yards (15.5 avg.) with a TD... Named All-Pac 10 academic honorable mention... Redshirted as a true freshman in 2006... Graduated with a degree in Construction Engineering.

PERSONAL

Attended Lake Oswego (Ore.) H.S., where he played linebacker, tight end and running back... Named the 4A Defensive Player of the Year as a linebacker and earned honorable mention accolades at tight end... Ranked a four-star athlete by Rivals.com... Also ran track... Born on Dec. 5, 1987.

YEAR-BY-YEAR STATS

DEFENSEYearTeamGGSTackSoloSackINTPD2014Was4011000										
Year	Team	G	GS	Tack	Solo	Sack	INT	PD		
2014	Was	4	0	1	1	0	0	0		
Caree	r	4		1			0	0		



CHASE MINNIFIELD

CORNERBACK
6-0 | 186
DOB: 3/31/89



2nd NFL Season Virginia Henry Clay H.S. (Lexington, Ky.)

MILESTONES

NFL debut: 9/25/14 (vs. NYG)

TRANSACTIONS

Originally entered the NFL with the Washington Redskins as a college free agent on May 3, 2012... Waived by the Redskins on August 31, 2013... Signed to the Redskins' practice squad on September 1, 2013... Signed to the Redskins' active roster on November 29, 2013... Waived by the Redskins on August 30, 2014... Signed to the Redskins' practice squad on August 31, 2014... Signed to the Redskins' active roster on September 22, 2014... Waived on November 4, 2014... Signed to Redskins' practice squad on November 6, 2014.

YEAR-BY-YEAR

2014 (REDSKINS)

Signed to active roster from practice squad on Sept. 22 and made NFL debut vs. NYG (9/25)... Contributed on defense and special teams vs. SEA (10/6)... Recorded a solo tackle at ARI (10/12)... Played on special teams vs. TEN (10/19), at DAL (10/27) and at MIN (11/2).

2013 (REDSKINS)

Promoted to the Redskins' active roster in Week 13... Inactive vs. NYG (12/1), vs. KC (12/8), at ATL (12/15), vs. DAL (12/22) and at NYG (12/29).

2012 (REDSKINS)

Spent the entire season on the Reserve/Injured list after sustaining a knee injury in the preseason.

COLLEGE

Played collegiately at University of Virginia, where he appeared in 48 games with 25 starts...As a senior in 2011, he finished second in the nation in interceptions among active players, with 13 career interceptions, and finished sixth all-time at UVA...Had 50 tackles (33 solo), eight pass breakups, three interceptions and blocked a FG attempt... Was the recipient of the Pop Warner National College Football award... Was voted second-team All-American by CBSSports.com and first-team All-ACC...As a junior in 2010, started all 12 games and finished No. 2 in the ACC and No. 5 nationally for most interceptions, 6 interceptions...Finished No. 8 on the team with 48 tackles and four deflected passes... Finished his final four games with an ankle injury...As a redshirt sophomore in 2009, he made a strong impact on special teams, as well as defense, ranking third on the team in all-purpose yards with 601... Returned a team-high 22 kickoffs for 513 yards...As a redshirt freshman in 2008, played every game... Recorded 25 tackles (21 solo) and four passes defensed.

PERSONAL

Attended Henry Clay (Lexington, Ky.) H.S. and received first team all-state honors as a defensive back his senior year... First team all-city selection as a junior and earned all-state academic honors... Born Chase Onassis Minnifield in Lexington, Ky.... Son of Diane and Frank Minnifield... Father, Frank, was a Pro Bowl cornerback for the Cleveland Browns from 1984-92.

YEAR-BY-YEAR STATS

DEFENSE									
Year	Team	G	GS	Tack	Solo	Sack	INT	PD	
2014	Was	6	0	1	1	0	0	0	
Career		6	0	1	1	0	0	0	



TEVITA STEVENS

OFFENSIVE LINEMAN 6-2 | 302 DOB: 7/4/87



1st NFL Season Utah Hemet H.S. (Hemet, Calif.)

TRANSACTIONS

Originally entered the NFL with the Washington Redskins as a college free agent on May 2, 2013... Waived on August 31, 2013... Signed to the Redskins' practice squad on September 1, 2013... Waived by the Redskins on August 29, 2014... Signed to the Redskins' practice squad on August 31, 2014... Released from the Redskins' practice squad on September 2, 2014... Signed to the Redskins' practice squad on September 23, 2014.

COLLEGE

Appeared in 51 games at Utah, starting the final 48 of his career... Was the starting center as a junior and senior and played right guard his first two seasons with Utah... As a senior in 2012, earned All-Pac 12 honors after ranking No. 2 on the team in pancake blocks (seven) and knockdowns (18)... Played every snap and led the offensive line in total plays (746)... In 2011, started all 13 games at center and led the offensive line in total plays (759)... Graded second among offensive linemen on the team by Utah coaches... Started 13 games in 2010, 12 at right guard and one at center... Did not allow a sack all season... In 2009, recorded 24 cuts and six pancake blocks in 13 games at right guard... Redshirted in 2008.

PERSONAL

Attended Hemet H.S. in Hemet, Calif... Was an all-region and all-league offensive and defensive lineman... Helped Hemet win two Tri-League Championships... Played in the 2006 Cali-Florida Bowl... Four-year letterman in track and wrestled for one year... All-league performer in track... Father, Ron, attended USC... Brother, Hamani, is a guard at Oregon and brother, Chris, played linebacker at BYU... Volunteered with the Washington Redskins Charitable Foundation at the annual Skins Santa Shoppe event in 2013... Full name is Ronald Tevita Stevens... Pronounced ta-vee-ta... Was a Spanish major... Born July 4, 1987.



ROBERT THOMAS

Nose Tackle 6-3 | 325 DOB: 2/18/91



Rookie Arkansas Muskogee (Okla.) H.S.

TRANSACTIONS


Originally entered the NFL with the Washington Redskins as a college free agent on May 14, 2014... Waived by the Redskins on August 29, 2014... Signed to the Redskins' practice squad on August 31, 2014... Signed to the Redskins' active roster on September 25, 2014... Waived by the Redskins on September 26, 2014... Signed to the Redskins' practice squad on September 30, 2014.

COLLEGE

Appeared in 31 career games at Arkansas from 2011-13 after transferring from Coffeyville (Kan.) Community College... Made 72 career tackles (30 solo) as a Razorback and added six career sacks... As a senior in 2013, recorded 31 tackles (16 solo) and 3.5 sacks despite being limited to seven games by a leg injury... In 2012, played in all 12 games, earning two starts, and compiling 18 tackles (six solo) with 2.5 sacks... Played in 12 games in his first season at Arkansas in 2011, making five starts and recording 23 tackles with one sack... Made 48 tackles, including 15 for loss, 4.5 sacks and two pass deflections at Coffeyville in 2010.

PERSONAL

Attended Muskogee (Okla.) H.S., where he registered 89 tackles (68 solo), five sacks, two forced fumbles, two fumble recoveries and two blocked field goals as a senior... Listed as the No. 71 defensive tackle in the nation and the No. 19 prospect in Oklahoma by Rivals.com... Named Muskogee Phoenix Defensive Player of the Year and also selected by the District 6A-3 coaches as the lineman of the year... Has a wife, Kayla, and son, Raylen... Son of Roslynn Thomas... Born Feb. 18, 1991.



CHRIS THOMPSON

RUNNING BACK 5-8 | 193 DOB: 10/20/90



2nd NFL Season Florida State Madison County H.S. (Madison, Fla.)

MILESTONES

NFL debut: 9/9/13 (vs. PHI)... First PR: 9/9/13 (vs. PHI, 5 yards)... First KR: 9/9/13 (vs. PHI, 14 yards)

TRANSACTIONS

Selected by the Washington Redskins in the fifth round (154th overall) of the 2013 NFL Draft... Waived by the Redskins on August 30, 2014... Signed to the Redskins' practice squad on August 31, 2014.

PRO

Potential scatback who played in four games during his rookie season in 2013.

YEAR-BY-YEAR

2013 (REDSKINS)

Appeared in four games as a rookie as a kick and punt returner. Returned eight kickoffs for 160 yards (20.0 avg.) and seven punts for 36 yards (5.1 avg.)... Made his NFL debut vs. PHI (9/9), returning three kickoffs for 56 yards (18.7 avg.) and one punt for five yards... Returned three kicks for 59 yards (19.7 avg.) and two punts for nine yards (4.5 avg.) at GB (9/15)... Vs. DET (9/22), had two punt returns for 11 yards (5.5 avg.) and recorded two kickoff returns for 45 yards (22.5 avg.)... Had two punt returns for 11 yards at OAK (9/29)... Inactive at DAL (10/13), vs. CHI (10/20), at DEN (10/27), vs. SD (11/3) and at MIN (11/7)... Placed on the Reserve/Injured list on Nov. 12.

COLLEGE

Appeared in 38 games with eight starts at Florida State, rushing 277 times for 1,735 yards with 14 rushing touchdowns as well as compiling 45 receptions for 430 yards with one receiving touchdown... As a senior in 2012, carried 91 times for 687 yards and five touchdowns in only eight games before suffering a season-ending knee injury. Before injury, was on pace to become FSU's first 1,000-yard back since Warrick Dunn in 1996... Was a co-winner of the ACC's Brian Piccolo Award as the Most Courageous player in 2012 after returning from two broken vertebrae in his back suffered at Wake Forest in early October of 2011... Earned All-ACC second team honors from the media and coaches... Turned in three 100-yard rushing performances in 2012, highlighted by his career-best 197 yards against Wake Forest, which included TD runs of 74 and 80 yards... Was given the Leadership Award on offense at the team's annual banquet... Played in the first five games and started twice in 2011... Was fourth on the team in carries (29) and yards (83)... In 2010, led the Seminoles in rushing with 845 yards on 134 carries, including six rushing touchdowns...Appeared in 14 games with six starts that season and was a home run threat, scoring on runs of 90, 83 and 70 yards. Named Chick-fil-A Bowl Offensive MVP after logging 147 yards on a career-high 25 carries against South Carolina.

PERSONAL

Ranked as the nation's second best all-purpose player coming out of Madison County (Fla.) H.S... Was a four-star prospect who earned PrepStar and Under Armour All-American honors... Battled ankle injuries throughout his senior season... Rushed for 2,300 yards and 33 TDs in leading his team to the state championship... Ran for 203 yards and two TDs in the 2007 state championship game... Born on Oct. 20, 1990.

YEAR-BY-YEAR STATS									
RUSHING	RUSHING								
Year Team	GP	GS	No	Yds	Avg	Lg	TD		
2013 Was	4	0	0	0	-	-	0		
Career	4	0	0	0	-	-	0		
KICK RETURN									
Year Team	KR	Yds	Avg	Lg	TD				
2013 Was	8	160	20	28	0				
Career	8	160	20	28	0				
PUNT RETURN									
Year Team	PR	Yds	Avg	Lg	TD				
2013 Was	7	36	5.1	11	0				
Career	7	36	5.1	11	0				







Sept. 7, 2014 GAME 1 NRG Stadium (Houston)

TEXANS 17, REDSKINS 6

HOUSTON – The Washington Redskins opened their 83rd season in franchise history on Sunday but fell to the Houston Texans, 17-6, in front of an announced crowd of 71,770 people at NRG Stadium.

The game was the NFL head coaching debut of Redskins Head Coach Jay Gruden, who began the 29th head coaching tenure in franchise history. Gruden and Texans Head Coach Bill O'Brien faced one another in the first NFL season opener between two first-year head coaches since Al Groh's New York Jets and Mike Sherman's Green Bay Packers faced one another in Week 1 of the 2000 season.

Quarterback Robert Griffin III started and completed 29-of-37 passes for 267 yards with a passer rating of 96.7. Griffin III completed 78.4 percent of his passes, the second-highest percentage of his career and his best since completing 93.3 percent of his passes vs. Philadelphia on Nov. 18, 2012. His completions were the second-most by a Redskins quarterback in a season opener in records dating back to 1960, trailing only his 30 completions in Week 1 a season ago.

Wide receiver Pierre Garçon added a team-high 10 receptions for 77 yards. Garçon extended his streak of consecutive games with five or more receptions to 17, already the longest streak in team history. Garçon's 10 receptions tied Alvin Garrett (Sept. 5, 1983 vs. Dallas) and Joe Washington (Sept. 6, 1981) for the most by a member of the Redskins in a season opener in records dating back to 1960.

Fullback Darrel Young scored the team's first points of the season, opening the day's scoring with a one-yard touchdown run in the second quarter.

TEAM	QTR	TIME	SCORING PLAY	DRIVE	WAS	HOU
WAS	2	6:06	D. Young 1 yd. run (kick blocked)	4-46, 1:37	6	0
HOU	2	4:15	D. Hopkins 76 yd. pass from R. Fitzpatrick (R. Bullock kick)	4-89, 1:51	6	7
HOU	2	2:09	A. Blue 5 yd. return of blocked punt (R.Bullock kick)		6	14
HOU	4	1:55	R. Bullock 42 yd. Field Goal	13-68; 6:32	6	17

PASSING

WAS: R. Griffin III 29-37 267 HOU: R. Fitzpatrick 14-22 206, 1 TD

RUSHING

WAS: A. Morris 14-91; R. Helu Jr. 4-46; R. Griffin 3-2; D. Young 1-1, 1 TD; D. Jackson 1--9

HOU: A. Foster 27-103; R. Fitzpatrick 4-10; J. Grimes 1-2; A. Blue 1-0

RECEIVING

WAS: P. Garçon 10-77; D. Jackson 8-62; N. Paul 4-86; R. Helu 2-15; L. Paulsen 2-0; A. Roberts 1-22; J. Reed 1-4; D. Young 1-1

HOU: A. Johnson 6-93; D. Hopkins 4-89; A. Foster 2-17; R. Griffin 1-6; D. Johnson 1-1

PUNT RETURNS

WAS: A. Roberts 2-36 HOU: D. Johnson 4-28

KICKOFF RETURNS

WAS: A. Roberts 2-56 HOU: D. Johnson 1-28

SACKS

WAS: J. Hatcher 1-5

HOU: B. Reed 1-12; D. Swearinger 1-8; J. Watt 1-6

Sept. 14, 2014 GAME 2 FedExField (Landover, Md.)

REDSKINS 41, JAGUARS 10

LANDOVER, Md. – The Redskins earned their first victory of the season in Week 2, defeating the Jacksonville Jaguars by a final margin of 41-10 in front of an announced crowd of 80,037 people at FedExField. The victory snapped a nine-game losing streak dating back to last season and represented the first in the head coaching career of Redskins Head Coach Jay Gruden.

The Redskins tied a team record with 10 sacks, set previously on Oct. 9, 1977. The 10 sacks were the most by the Redskins in a game since the NFL made sacks an official stat in 1982. Linebacker Ryan Kerrigan tied a team record with four sacks, tying Phillip Daniels (12/18/2005), Ken Harvey (11/23/1997), Dexter Manley (10/2/1988) and Brian Orakpo (12/13/2009).

Quarterback Kirk Cousins entered the game in relief of an injured Robert Griffin III and completed 22-of-33 passes of 250 yards with two touchdowns and a 109.4 passer rating. Cousins completed his first 12 passes, the longest consecutive completion streak of his career, surpassing his previous long when he completed 10 consecutive passes vs. Dallas in Week 16 of the 2013 season.

Running back Alfred Morris rushed for 85 yards on 22 carries. Morris eclipsed the 3,000-yard career rushing mark with his performance, accomplishing the feat in his 34th career game, the fastest in team history. The franchise's all-time leading rusher, John Riggins, did not break the 3,000-yard mark with Washington until his 38th game with the Redskins.

The Redskins' 31-point margin of victory was the team's largest since Oct. 7, 2007 vs. Detroit (34-3). Defensively, the Redskins held the Jaguars to 148 net offensive yards, the lowest total by a Redskins' opponent since Washington held Dallas to Dec. 30, 2007. The Redskins held the Jaguars to 25 rushing yards, the fewest since the Redskins held the Cowboys to one rushing yard in that same game in 2007.

TEAM	QTR	TIME	SCORING PLAY	DRIVE	JAX	WAS
WAS	1	8:12	D. Young 20 yd. pass from K. Cousins (K. Forbath kick)	7-76, 3:35	0	7
WAS	2	14:18	A. Morris 1 yd. run (K. Forbath kick)	7-66, 3:31	0	14
WAS	2	7:28	A. Morris 1 yd. run (K. Forbath kick)	10-92, 5:10	0	21
JAX	2	1:40	M. Lewis 63 yd. pass from C. Henne (J. Scobee kick)	5-71, 1:35	7	21
WAS	3	8:30	K. Forbath 36 yd. Field Goal	10-13, 4:21	7	24
WAS	4	14:12	N. Paul 2 yd. pass from K. Cousins (K. Forbath kick)	11-65, 4:40	7	31
WAS	4	10:40	K. Forbath 42 yd. Field Goal	6-5, 2:32	7	34
JAX	4	6:50	J. Scobee 36 yd. Field Goal	9-63, 3:50	10	34
WAS	4	1:52	S. Redd, Jr. 14 yd. run (K. Forbath kick)	8-41, 4:58	10	41

PASSING

WAS: K. Cousins 22-33 250, 2 TD; R. Griffin III 2-3 38

JAX: C. Henne 14-28 193, 1 TD, 1 INT

RUSHING

WAS: A. Morris 22-85, 2 TD; S. Redd Jr 8-41, 1 TD; R. Helu Jr. 8-25; R. Griffin 2-22; A. Roberts 1-19; K. Cousins 1--1

JAX: C. Henne 3-17; T. Gerhart 7-8

RECEIVING

WAS: N. Paul 8-99, 1 TD; R. Grant 5-57; A. Roberts 4-57; D. Young 2-27, 1 TD; R. Helu, Jr. 2-11; D. Jackson 1-19; P. Garcon 1-12; A. Robinson 1-6 JAX: A. Robinson 4-75; M. Lewis 2-71, 1 TD; D. Robinson 2-14; A. Hurns 2-13; M. Lee 2-11; T. Gerhart 2-9

PUNT RETURNS

WAS: A. Roberts 7-59 JAX: M. Brown 2-9

KICKOFF RETURNS

WAS: None

JAX: J. Todman 5-137

SACKS

WAS: R. Kerrigan 4-23; J. Hatcher 1.5-9; P. Riley Jr. 1.5-11; F. Kearse 1-8; B. Orakpo 1-11; R. Clark 0.5-4; K. Robinson 0.5-4 JAX: T. Smith 1-11; R. Davis 1-9; W. Guy 1-10

Sept. 21, 2014 GAME 3

Lincoln Financial Field (Philadelphia)

EAGLES 37, REDSKINS 34

PHILADELPHIA – The Washington Redskins fell to the Philadelphia Eagles, 37-34, in front of an announced crowd of 69,596 people at Lincoln Financial Field in Week 3.

Quarterback Kirk Cousins recorded his first start of the season and finished the game having completed 30-of-48 passes for 427 yards with three touchdowns and a passer rating of 103.4. Cousins recorded career highs in completions (30) and passing yards (427) and matched his high in passing touchdowns (three). The 400-yard passing day was the first of his career and the first by a Redskins quarterback since Donovan McNabb vs. Houston on Sept. 19, 2010 (426).

Wide receiver DeSean Jackson returned to Lincoln Financial Field after appearing in 87 career regular season games with the Eagles across the 2008-13 seasons. Jackson posted a 117 receiving yards on four receptions with one receiving touchdown in his return. The 100-yard receiving game was the 21st of Jackson's career and his first with the Redskins. Wide receiver Pierre Garçon posted season highs with a career-high-tying 11 receptions for 138 yards with one receiving touchdown. With their efforts, the Redskins had two receivers accumulate 100 receiving yards in the same game for the first time since Laveranues Coles (180) and Rod Gardner (118) accomplished the feat at Atlanta on Sept. 13, 2003.

The Redskins gained 511 net yards, a season high and the team's first 500-yard effort since posting 500 total yards vs. San Diego in Week 9 last season. Including a 449-yard effort In Week 2 vs. Jacksonville, the Redskins posted at least 400 yards of offense in two consecutive games for the first time since doing so in three straight games from Weeks 9-11 in 2013.

Running back Alfred Morris gained 77 yards on 23 carries and entered the Top 10 in career rushing yardage in Redskins history, surpassing Don Bosseler (3,112).

TEAM	QTR	TIME	SCORING PLAY	DRIVE	WAS	PHI
WAS	1	8:42	D. Young 4 yd. pass from K. Cousins (K. Forbath kick)	11-82, 6:18	7	0
PHI	1	8:29	C. Polk 102 yd. kickoff return (C. Parkey kick)	0-0, 0:13	7	7
WAS	1	2:09	P. Garçon 4 yd. pass from K. Cousins (K. Forbath kick)	12-87, 6:20	14	7
WAS	2	8:49	K. Forbath 49 yd. Field Goal	12-41, 5:34	17	7
PHI	2	5:48	J. Matthews 11 yd. pass from N. Foles (C. Parkey kick)	8-80, 3:01	17	14
WAS	2	1:15	K. Forbath 44 yd. Field Goal	11-54, 4:33	20	14
PHI	2	:09	J. Matthews 11 yd. pass from N. Foles (C. Parkey kick)	8-64, 1:06	20	21
PHI	3	12:03	C. Parkey 38 yd. Field Goal	7-60, 2:57	20	24
PHI	3	8:04	C. Parkey 33 yd. Field Goal	8-48, 3:05	20	27
WAS	3	2:04	D. Jackson 81 yd. pass from K. Cousins (K. Forbath kick)	1-81, 0:09	27	27
PHI	4	7:34	J. Maclin 27 yd. pass from N. Foles (C. Parkey kick)	7-76, 2:33	27	34
PHI	4	5:55	C. Parkey 51 yd. Field Goal	4-2, 1:32	27	37
WAS	4	4:16	R. Helu, Jr. 1 vd. run (K. Forbath kick)	5-80, 1:39	34	37

PASSING

WAS: K. Cousins 30-48 427 3 TD, 1 INT

PHI: N. Foles 27-41 325 3 TD

RUSHING

WAS: A. Morris 23-77; K. Cousins 3-5; R. Helu Jr. 1-1, 1 TD; D. Young 1-1

PHI: L. McCoy 19-22; D. Sproles 2-20; N. Foles 4-12

RECEIVING

WAS: P. Garçon 11-138, 1 TD; N. Paul 6-68; D. Jackson 5-117, 1 TD; A. Roberts 4-38; L. Paulsen 2-7; R. Helu, Jr. 1-55; D. Young 1-4, 1 TD

PHI: J. Maclin 8-154, 1 TD; J. Matthews 8-59 2 TD; R. Cooper 4-34; D. Sproles 3-30; Z. Ertz 2-14; J. Casey 1-19; J. Maehl 1-15

PUNT RETURNS

WAS: A. Roberts 1-6 PHI: D. Sproles 4-149

KICKOFF RETURNS

WAS: A. Roberts 2-36; D. Young 1-10 PHI: C. Polk 2-137, 1 TD; J. Casey 1-16

SACKS

WAS: None PHI: None

Sept. 25, 2014 GAME 4 FedExField (Landover, Md.)

GIANTS 45, REDSKINS 14

LANDOVER, Md. – The Washington Redskins fell to the New York Giants, 45-14, in front of an announced crowd of 80,573 people at FedExField on a Thursday night in Week 4. The Redskins played on a Thursday for the 15th time in team history and hosted a Thursday game for the first time since Dec. 6, 2007.

Running back Alfred Morris gained 63 yards on 12 carries. With the performance, Morris passed Ladell Betts (3,176) for ninth-most rushing yardage in franchise history (3,204). In the third quarter, Morris scored his third rushing touchdown of the season on a 20-yard run. The rushing touchdown was the 23rd of Morris' career, tying him with Cliff Battles for eighth in franchise history.

Morris also added three receptions for 27 receiving yards, including a career-long 26-yard reception in the third quarter. Morris matched his previous career high in receptions (three) and receiving yards (27), set previously against the Giants on Dec. 1, 2013.

Running back Roy Helu, Jr. led the Redskins in receptions (five) and receiving yards (78). It marked the first time a running back led the Redskins in receiving yards since Helu, Jr. did so in Week 17 of the 2011 season at Philadelphia. Helu, Jr. also recorded a 36-yard reception in the third quarter. Including a 55-yard reception at Philadelphia in Week 3, Helu, Jr. recorded receptions of 30-plus yards in consecutive games for the first time in his career.

Linebacker Ryan Kerrigan recorded his league-leading fifth sack of the season, dropping Giants quarterback Eli Manning for a five-yard loss in the second quarter. The sack moved Kerrigan past Bruce Smith (29.0) into eighth on the Redskins all-time sack list (29.5).

Punter Tress Way averaged a career-high 58.3 yards per punt on four punts, falling 1.1 yards shy of matching Pro Football Hall of Famer Sammy Baugh's team record for punting average in a single game (59.4 at Detroit on Oct. 27, 1940). Way recorded a career-long 77-yard punt in the third quarter, tying Steve Cox for the third-longest punt in franchise history (Nov. 1, 1987 at Buffalo).

TEAM	QTR	TIME	SCORING PLAY	DRIVE	WAS	NYG
NYG	1	7:35	L.Donnell 5 yd. pass from E.Manning (J.Brown kick)	6-24, 3:07	0	7
NYG	2	14:14	L.Donnell 6 yd. pass from E.Manning (J.Brown kick)	6-75, 2:45	0	14
WAS	2	8:50	A.Roberts 18 yd. pass from K.Cousins (K.Forbath kick)	10-80, 5:24	7	14
NYG	2	2:16	L.Donnell 6 yd. pass from E.Manning (J.Brown kick)	12-67, 6:34	7	21
NYG	2	0:00	J.Brown 29 yd. Field Goal	8-71, 1:16	7	24
WAS	3	12:57	A.Morris 20 yd. run (K.Forbath kick)	5-83, 2:03	14	24
NYG	3	4:19	D.Fells 2 yd. pass from E.Manning (J.Brown kick)	4-35, 1:19	14	31
NYG	4	14:07	E.Manning 1 yd. run (J.Brown kick)	5-22, 1:22	14	38
NYG	4	6:05	A.Williams 1 yd. run (J.Brown kick)	9-46, 5:25	14	45

PASSING

WAS: K. Cousins 19-22 257, 1 TD, 4 INT NYG: E. Manning 28-39 300, 4 TD, 1 INT

RUSHING

WAS: A. Morris 12-63, 1 TD; K. Cousins 1-12; R. Helu Jr. 2-8; A. Roberts 1-2; D. Young 1-1

NYG: A. Williams 15-66, 1 TD; R. Jennings 13-55; P. Hillis 8-31; E. Manning 1-1, 1 TD; H. Hynoski 1-1

RECEIVING

WAS: R. Helu 5-78; N. Paul 3-60; L. Paulsen 3-28; A. Morris 3-27; P. Garcon 2-28; A. Roberts 1-18, 1 TD; D. Jackson 1-9; D. Young 1-9

NYG: R. Randle 8-89; L. Donnell 7-54, 3 TD; V. Cruz 6-108; P. Parker 3-29; D. Fells 2-8; A. Robinson 1-15; R. Jennings 1--3

PUNT RETURNS

WAS: None

NYG: P. Parker 2-11

KICKOFF RETURNS

WAS: A. Roberts 2-33 NYG: P. Parker 1-34

SACKS

WAS: R. Kerrigan 1-5

NYG: M. Kiwanuka 1-8; D. Moore 1-6

Oct. 6, 2014 GAME 5 FedExField (Landover, Md.)

SEAHAWKS 27, REDSKINS 17

LANDOVER, Md. – The Washington Redskins fell to the Seattle Seahawks, 27-17, in front of an announced crowd of 79,522 people at FedExField on a Monday night in Week 5.

With the defeat, the Redskins fell to 4-1 against defending Super Bowl champions on <u>Monday Night Football</u>. The Redskins had previously won Monday night games against the Dallas Cowboys in 1978, the Cowboys in 1993, the St. Louis Rams in 2000 and the New York Giants in 2012. The game was the Redskins' 64th total appearance on Monday Night Football since the program's inception in 1970 and the first Monday night matchup between the Redskins and Seahawks.

Wide receiver DeSean Jackson posted a season-high 157 receiving yards on five receptions with one touchdown. Jackson's 31.4 yards per reception were his most in a game in which he caught at least five passes. Quarterback Kirk Cousins connected with Jackson for a 60-yard touchdown in the second quarter, Jackson's 19th total touchdowns of 50 yards or more since entering the league in 2008. The touchdown pass to Jackson was the Redskins' longest at FedExField since a 61-yard touchdown pass from Robert Griffin III to Santana Moss on Nov. 18, 2012.

Linebacker Ryan Kerrigan broke the 30-sack mark for his career in the first quarter, dropping Seahawks quarterback Russell Wilson for a seven-yard loss. Kerrigan became the eighth player to record 30 sacks with the Redskins, joining Dexter Manley, Charles Mann, Monte Coleman, Ken Harvey, Brian Orakpo, Dave Butz and Andre Carter.

The Redskins did not turn the ball over for the second time in five games this season. The Redskins had only one zero-turnover game a season ago.

TEAM	QTR	TIME	SCORING PLAY	DRIVE	WAS	SEA
SEA	1	12:44	J. Kearse 15 yd. pass from R. Wilson (S. Hauschka kick)	6-65, 2:16	0	7
SEA	2	9:04	S. Hauschka 41 yd. Field Goal	8-31, 4:49	0	10
SEA	2	4:37	R. Wilson 9 yd. run (S. Hauschka kick)	5-70, 2:44	0	17
WAS	2	2:32	D. Jackson 60 yd. pass from K. Cousins (K. Forbath kick)	4-60, 2:05	7	17
WAS	3	10:41	K. Forbath 27 yd. Field Goal	7-71, 4:19	10	17
SEA	4	6:31	M. Lynch 9 yd. pass from R. Wilson (S. Hauschka kick)	12-53, 7:33	10	24
WAS	4	3:35	A. Roberts 6 yd. pass from K. Cousins (K. Forbath)	11-80, 2:56	17	24

PASSING

WAS: K. Cousins 21-36 283, 2 TD SEA: R. Wilson 18-24 201, 2 TD

RUSHING

WAS: A. Morris 13-29; K. Cousins 2-4; R. Helu Jr. 2--1

SEA: R. Wilson 11-122, 1 TD; M. Lynch 17-72; R. Turbin 5-19; P. Harvin 2-7; J. Ryan 1-5

RECEIVING

WAS: D. Jackson 5-157, 1 TD; R. Helu, Jr. 5-59; A. Roberts 5-29; P. Garcon 2-23; L. Paulsen 2-11; N. Paul 1-6; A. Morris 1--2 SEA: M. Lynch 5-45, 1 TD; D. Baldwin 4-50; P. Harvin 4-27; L. Willson 3-28; C. Helfet 1-36; J. Kearse 1-15, 1 TD

PUNT RETURNS

WAS: None

SEA: B. Walters 5-54

KICKOFF RETURNS

WAS: A. Jordan 1-5

SEA: L. Willson 1-20; D. Baldwin 1-17; C. Helfet 1-0

SACKS

WAS: B. Meriweather 1-8; F. Kearse 1-8; R. Kerrigan 1-7

SEA: B. Wagner 1-8



Oct. 12, 2014 GAME 6

University of Phoenix Stadium (Glendale, Ariz.)

CARDINALS 30, REDSKINS 20

GLENDALE, Ariz. – The Washington Redskins fell to the Arizona Cardinals by a final score of 30-20 in front of an announced crowd of 61,159 people at University of Phoenix Stadium in Week 6.

Wide receiver DeSean Jackson led the Redskins with 115 receiving yards on three receptions (38.3 avg.) with a touchdown. Jackson's 38.3-yard receiving average was the highest by a member of the Redskins with at least three receptions since Gary Clark on Dec. 15, 1991 (43.0 vs. the New York Giants).

In the first quarter, quarterback Kirk Cousins connected with Jackson for a 64-yard touchdown. With the touchdown, Jackson joined Jerry Rice, Randy Moss, Terrell Owens, Steve Smith, Joey Galloway, Ken Burrough, Devin Hester, Mel Gray and Stanley Morgan as the only players to score 20 total touchdowns of 50 yards or more since the 1970 merger. He also became the first member of the Redskins to record three 50-plus-yard total touchdowns in a season since Santana Moss in 2008.

Including a 60-yard touchdown the week before, Jackson recorded touchdowns covering 50 yards or more in consecutive games for the first time since Weeks 6-7 of the 2009 season. It also gave Jackson 50-yard receptions in consecutive games for the first time since Weeks 9-10 of last season.

Tight end Jordan Reed – playing in his first game since Week 1 at Houston – led the Redskins in receptions with eight. Reed's eight receptions were one shy of matching his career high. Wide receiver Pierre Garçon caught a five-yard touchdown pass, the 27th of his career, from Cousins in the fourth quarter.

TEAM	QTR	TIME	SCORING PLAY	DRIVE	WAS	ARI
ARI	1	3:08	M.Floyd 20 yd. pass from C.Palmer (C.Catanzaro kick)	5-41, 2:13	0	7
WAS	2	14:03	D.Jackson 64 yd. pass from K.Cousins (K.Forbath kick)	7-82, 4:05	7	7
WAS	2	8:20	K.Forbath 28 yd. Field Goal	10-60, 4:09	10	7
ARI	2	0:31	L.Fitzgerald 24 yd. pass from C.Palmer (C.Catanzaro kick)	8-85, 2:18	10	14
WAS	2	0:02	K.Forbath 43 yd. Field Goal	4-55, 0:29	13	14
ARI	3	4:13	C.Catanzaro 33 yd. Field Goal	14-69, 7:23	13	17
ARI	4	12:54	C.Catanzaro 49 yd. Field Goal	8-39, 4:50	13	20
ARI	4	10:27	C.Catanzaro 37 yd. Field Goal	6-8, 2:13	13	23
WAS	4	2:17	P.Garcon 5 yd. pass from K.Cousins (K.Forbath kick)	4-64, 1:26	20	23
ARI	4	0:18	R.Johnson 28 yd. interception return (C.Catanzaro kick)	-	20	30

PASSING

WAS: K. Cousins 24-38, 354, 2 TD, 3 INT ARI: C. Palmer 28-44, 250, 2 TD

RUSHING

WAS: A. Morris 13-41; R. Helu 3-26; D. Jackson 1-5 ARI: A. Ellington 19-67; S. Taylor 3-10; C. Palmer 1--3

RECEIVING

WAS: J. Reed 8-92; A. Roberts 5-55; P. Garcon 4-31, 1 TD; D. Jackson 3-115, 1 TD; R. Helu 2-40; A. Morris 1-14

ARI: L. Fitzgerald 6-98, 1 TD; A. Ellington 6-26; M. Floyd 4-47, 1 TD; Jo. Brown 4-43; J. Carlson 4-14; R. Housler 2-15; R. Hughes 1-7; S. Taylor 1-0

PUNT RETURNS

WAS: A. Roberts 1-12 ARI: T. Ginn 3-37

KICKOFF RETURNS

WAS: A. Roberts 1-23 ARI: T. Ginn 1-21

SACKS

WAS: R. Kerrigan 0.5-3.5; J. Hatcher 0.5-3.5

ARI: A. Okafor 2-19

Oct. 19, 2014 GAME 7 FedExField (Landover, Md.)

REDSKINS 19, TITANS 17

LANDOVER, Md. – Kicker Kai Forbath converted a 22-yard field goal in the final seconds of the game to give the Washington Redskins a 19-17 victory against the Tennessee Titans in front of an announced crowd of 75,227 people at FedExField in Week 7.

The game-winning field goal was Forbath's second of his career and his first since Dec. 9, 2012 vs. Baltimore. Forbath set a career high with four made field goals. The game-winner was Forbath's first of his career in regulation; his first career game-winning field goal in 2012 came in overtime. The game-winner with no time remaining in regulation was the Redskins' first since Nick Novak's last-second 47-yard field goal to defeat the Dallas Cowboys, 22-19, on Nov. 5, 2006.

Quarterback Colt McCoy entered the game in the third quarter and completed 11-of-12 passes for 128 yards with one touchdown and a passer rating of 138.9. On his first career pass attempt as a member of the Redskins, McCoy connected with wide receiver Pierre Garçon for a 70-yard touchdown.

In the fourth quarter McCoy engineered a 10-play, 76-yard drive to set up Forbath's game-winner. The victory represented the second fourth-quarter comeback win of McCoy's career and his first since Sept. 25, 2011 vs. Miami as a member of the Cleveland Browns.

Quarterback Kirk Cousins started the game and completed 10-of-16 passes for 139 yards. McCoy and Cousins became the first quarterback duo to each complete at least 10 passes in the same game for the Redskins since Todd Collins (15) and Jason Campbell (10) accomplished the feat vs. Chicago on Dec. 6, 2007.

The win was the Redskins' first by scoring in the final two minutes of regulation since a 45-41 victory against the Chicago Bears on Oct. 20, 2013. Running back Roy Helu, Jr. scored on a three-yard run with 45 seconds remaining in that game to give the Redskins a victory.

TEAM	QTR	TIME	SCORING PLAY	DRIVE	TEN	WAS
WAS	1	10:08	K.Forbath 31 yd. Field Goal	9-67, 4:52	0	3
TEN	1	3:41	R.Succop 36 yd. Field Goal	43, 1:31	3	3
WAS	2	7:34	K.Forbath 31 yd. Field Goal	10-68, 5:18	3	6
TEN	2	1:04	K.Wright 14 yd. pass from C.Whitehurst (R.Succop kick)	5-37, 2:09	10	6
WAS	3	12:27	P.Garcon 70 yd. pass from C.McCoy (K.Forbath kick)	2-71, 0:48	10	13
WAS	4	13:27	K.Forbath 27 yd. Field Goal	5-15, 1:55	10	16
TEN	4	7:41	D.Hagan 38 yd. pass from C.Whitehurst (R.Succop kick)	8-80, 5:46	17	16
WAS	4	0:00	K.Forbath 22 vd. Field Goal	10-76, 3:14	17	19

PASSING

WAS: K. Cousins 10-16 139, 1 INT; C. McCoy 11-12 128, 1 TD

TEN: C. Whitehurst 17-26 160, 2 TD, 1 INT

RUSHING

WAS: A. Morris 18-54; R. Helu, Jr. 5-29; D. Young 1-14; C. McCoy 2-3

TEN: B. Sankey 16-56; C. Whitehurst 2-10; L. Washington 1-8; J. Battle 2-3; D. McCluster 1--1

RECEIVING

WAS: P. Garçon 5-87, 1 TD; J. Reed 5-54; D. Jackson 3-49; R. Helu, Jr. 3--9; N. Paul 2-58; A. Roberts 2-18; D. Young 1-10

TEN: K. Wright 6-68, 1 TD; D. Hagan 2-45, 1 TD; D. Walker 2-17; J. Battle 2-13; L. Washington 2--4; N. Washington 1-9; J. Hunter 1-6; D. McCluster 1-6

PUNT RETURNS

WAS: A. Roberts 1-1 TEN: D. McCluster 1-0

KICKOFF RETURNS

WAS: A. Roberts 2-46

TEN: L. Washington 2-50; K. Klug 1-12

SACKS

WAS: F. Kearse 1-0

TEN: M. Griffin 1-7; D. Morgan 1-8; S. Hill 1-1



Oct. 27, 2014 GAME 8

AT&T Stadium (Arlington, Texas)

REDSKINS 20, COWBOYS 17 (OT)

ARLINGTON, Texas – The Washington Redskins defeated the Dallas Cowboys, 20-17, in overtime in front of an announced crowd of 87,055 people at AT&T Stadium in Week 8.

Kicker Kai Forbath converted a 40-yard field goal attempt on the first possession of overtime. The Redskins' defense followed by forcing a turnover on downs to give the Redskins their first overtime victory since a 30-24 win vs. San Diego on Nov. 3, 2013. The win extended the Redskins' record to 25-14-1 all-time in overtime games, tying the Redskins with the Denver Broncos for the most all-time overtime wins in regular season play.

The game was the Redskins 65th all-ltime appearance on Monday Night Football. It was the 16th all-time meeting between the Redskins and Cowboys on Monday Night Football, the second-most played matchup in Monday Night Football history. The Redskins earned their first Monday night win against Dallas since the "Monday Night Miracle" on Sept. 19, 2005 and evened their all-time Monday night record against the Cowboys at 8-8 with the win.

Quarterback Colt McCoy made his first start as a member of the Redskins. It was McCoy's first NFL start since Dec. 8, 2011 as a member of the Cleveland Browns. He completed 25-of-30 passes for 299 yards and a passer rating of 94.3, and his 83.3 percent completion percentage was the highest of his career among games he has started. It marked the fourth-highest completion percentage by a Redskins quarterback with at least 20 attempts since the 1970 AFL-NFL merger. McCoy also scored on a seven-yard run in the third quarter, the second rushing touchdown of his career and his first since Nov. 7, 2010 as a member of the Browns.

The victory represented the Redskins' first overtime win against Dallas since Nov. 2, 1975. In that game, quarterback Billy Kilmer's one-yard touchdown run gave the Redskins a 30-24 overtime win.

TEAM	QTR	TIME	SCORING PLAY	DRIVE	WAS	DAL
WAS	1	9:48	K.Forbath 44 yd. Field Goal	6-22, 2:39	3	0
DAL	2	4:45	D.Bryant 5 yd. pass from T.Romo (D.Bailey kick)	8-80, 4:18	3	7
WAS	3	9:51	A.Morris 5 yd. run (K.Forbath kick)	8-80, 5:09	10	7
DAL	3	4:03	D.Bailey 21 yd. Field Goal	5-54, 1:40	10	10
WAS	4	13:38	C.McCoy 7 yd. run (K.Forbath kick)	9-80, 5:25	17	10
DAL	4	9:27	J.Witten 25 yd. pass from B.Weeden (D.Bailey kick)	8-80, 4:11	17	17
WAS	OT	9:43	K.Forbath 40 yd. Field Goal	9-58, 5:17	20	17

PASSING

WAS: C. McCoy 25-30 299, 1 INT

DAL: T. Romo 17-28 209, 1 TD; B. Weeden 4-6 69, 1 TD

RUSHING

WAS: A. Morris 18-73, 1 TD; R. Helu, Jr. 5-29; C. McCoy 7-16, 1 TD; S. Redd, Jr. 1-5 DAL: D. Murray 19-141; J. Randle 3-23, L. Dunbar 1-6; T. Romo1-1; B. Weeden 1--5

RECEIVING

WAS: J. Reed 7-40; D. Jackson 6-136; P. Garcon 4-47; N. Paul 3-27; R. Helu, Jr. 2-14; A. Morris 1-12; D. Young 1-12; A. Roberts 1-11 DAL: T. Williams 6-69; J. Witten 5-70, 1 TD; D. Murray 4-80; D. Bryant 3-30, 1 TD; L. Dunbar 1-11; C. Beasley 1-11; J. Hanna 1-7

PUNT RETURNS

WAS: A. Roberts 2-39 DAL: D. Harris 2-18

KICKOFF RETURNS

WAS: None

DAL: D. Harris 2-45

SACKS

WAS: B. Meriweather 2-19; K. Robinson 1-12; R. Kerrigan 1-12; P. Riley, Jr. 1-11

DAL: H. Melton 2-9; J. Mincey 1-4



Nov. 2, 2014 GAME 9

TCF Bank Stadium (Minneapolis)

VIKINGS 29, REDSKINS 26

MINNEAPOLIS – The Washington Redskins fell to the Minnesota Vikings, 29-26, in front of an announced crowd of 52,252 people at TCF Bank Stadium in Minneapolis in Week 9.

Quarterback Robert Griffin III made his first start since Week 2 and completed 18-of-28 passes for 251 yards and one touchdown. He also added 24 rushing yards on seven carries.

Wide receiver DeSean Jackson recorded a game-high 120 receiving yards on four receptions and caught one receiving touchdown. With the effort, Jackson became the first member of the Redskins to record five 100-yard receiving games in the first nine games of a season since Pro Football Hall of Famer Bobby Mitchell in 1962.

Jackson recorded consecutive 100-yard receiving games for the second time this season and recorded four in a five-game span for the first time in his career. He averaged 30.0 yards per catch on four receptions, marking the third time in this season he averaged at least 30 yards per reception with a minimum of three receptions. He entered the game responsible for two of the seven such previous games in the NFL this season and entered as the only player in the league to accomplish the feat multiple times this season.

Running back Alfred Morris gained a season-high 92 yards on 19 carries and matched his season high with two rushing touchdowns. The multi-touchdown game was the fifth of Morris' career and his second of the season, joining his two-touchdown effort vs. Jacksonville in Week 2. With the two scores, Morris passed Earnest Byner for sole possession of seventh place in team history with his 26th career rushing touchdown.

TEAM	QTR	TIME	SCORING PLAY	DRIVE	WAS	MIN
WAS	1	6:16	K.Forbath 36 yd. Field Goal	13-62, 7:49	3	0
WAS	2	14:46	A.Morris 14 yd. run (K.Forbath kick)	6-91, 2:22	10	0
MIN	2	0:36	C.Ford 20 yd. pass from T.Bridgewater (B.Walsh kick)	4-46, 0:23	10	7
MIN	3	10:44	M.Asiata 1 yd. run (B.Walsh kick)	6-56, 2:15	10	14
WAS	3	7:23	D.Jackson 13 yd. pass from R.Griffin III (K.Forbath kick)	7-56, 3:21	17	14
WAS	3	1:57	K.Forbath 26 yd. Field Goal	9-43, 3:26	20	14
MIN	4	13:00	M.Asiata 7 yd. run (B.Walsh kick)	10-76, 3:57	20	21
WAS	4	9:01	A.Morris 2 yd. run (run failed)	8-80, 3:59	26	21
MIN	4	3:27	M.Asiata 1 yd. run (M.Asiata run)	12-73, 5:34	26	29

PASSING

WAS: R. Griffin III 18-28 251, 1 TD, 1 INT MIN: T. Bridgewater 26-42 268, 1 TD

RUSHING

WAS: A. Morris 19-92, 2 TD; R. Griffin III 7-24; R. Helu Jr. 3-6 MIN: J. McKinnon 14-54; M. Asiata 10-26, 3 TD; T. Bridgewater 3-20

RECEIVING

WAS: D. Jackson 4-120, 1 TD; R.Helu 4-46; P. Garcon 3-15; A. Roberts 2-18; N. Paul 2-18; A. Morris 2-17; J. Reed 1-17

MIN: G. Jennings 6-76; C. Ford 5-66, 1 TD; M. Asiata 4-31; R. Ellison 4-30; J. McKinnon 3-14; J. Wright 2-29; C. Johnson 1-13; C. Patterson 1-9

PUNT RETURNS

WAS: A. Roberts 1-3 MIN: M. Sherels 1-8

KICKOFF RETURNS

WAS: A. Roberts 2-64

MIN: C. Patterson 3-70; M. Gray 1-14

SACKS

WAS: T. Murphy 1-9; J. Hatcher 1-7

MIN: C. Greenway 1-10; A. Barr 1-8; B. Robinson 1-4; S. Floyd .5-2; T. Johnson .5-2



Nov. 16, 2014 GAME 10 FedExField (Landover, Md.)

BUCCANEERS 27, REDSKINS 7

LANDOVER, Md. – The Washington Redskins fell to the Tampa Bay Buccaneers, 27-7, in front of an announced crowd of 77,442 people at FedExField in Week 11.

The Redskins rushed for 155 yards, their second highest rushing total this season (191 vs. Jacksonville in Week 2). Additionally, the team gained 5.0 yards per carry, the team's most since Week 1 at Houston (5.7).

Running back Alfred Morris posted a season-high 96 rushing yards on 20 carries. With the performance, Morris passed Cliff Battles (3,511) for seventh-most career rushing yards in team history. He also passed Don Bosseler (775) and Ladell Betts (776) for the ninth-most rushing attempts in team history.

Morris added a 24-yard reception in the second quarter, the second-longest of his career and his longest since a 26-yarder vs. the New York Giants in Week 4. He posted a career-high 36 yards on two receptions. His previous single-game high was 27 yards, set twice, including most recently in Week 4.

Running back Roy Helu, Jr. recorded his second career receiving touchdown, scoring on a 30-yard touchdown pass from Robert Griffin III late in the second quarter. The receiving touchdown was the second of Helu's career and his first since scoring via reception at Philadelphia in Week 17 of the 2011 season.

The Redskins' defense held the Buccaneers to 48 rushing yards on 21 carries. It marked the first time since Week 2 that the Redskins have held an opponent under 50 rushing yards in a game (25 yards vs. Jacksonville).

TEAM	QTR	TIME	SCORING PLAY	DRIVE	WAS	TB
TB	1	11:10	P. Murray 32 yd. Field Goal	7-15, 3:41	0	3
TB	1	3:56	J. Banks 19 yd. interception return (P. Murray kick)		0	10
TB	2	7:39	P. Murray 38 yd. Field Goal	6-43, 2:35	0	13
WAS	2	0:11	R. Helu, Jr. 30 yd. pass from Robert Griffin III (K. Forbath kick)	5-79, 0:55	7	13
TB	3	4:36	M. Evans 36 yd. pass from J. McCown (P. Murray kick)	4-60, 2:15	7	20
TB	4	14:07	M. Evans 56 yd. pass from J. McCown (P. Murray kick)	5-80, 2:48	7	27

PASSING

WAS: R. Griffin III 23-32 207, 1 TD, 2 INT

TB: J. McCown 15-23 288, 2 TD

RUSHING

WAS: A. Morris 20-96; R. Griffin III 6-41; S. Redd 4-16; D. Jackson 1-2

TB: C. Sims 13-36; J. McCown 3-8; B. Rainey 5-4

RECEIVING

WAS: R. Helu, Jr. 6-57, 1 TD; D. Jackson 4-35; N. Paul 3-17; A. Morris 2-36; J. Reed 2-22; A. Roberts 2-21; S. Redd 2-9; P. Garçon 1-6; D. Young 1-4 TB: M. Evans 7-209, 2TD; V. Jackson 3-43; C. Sims 3-8; B. Myers 1-21; A. Seferian-Jenkins 1-7

PUNT RETURNS

WAS: A. Roberts 2-7 TB: M. Thigpen 1-0

KICKOFF RETURNS

WAS: A. Roberts 5-117

TB: L. Johnson 1-18; J. Lane 1-9

SACKS

WAS: T. Murphy 1-5; B. Cofield 1-2

TB: J. Smith 2-15; G. McCoy 1.5-11.5; C. McDonald 1-6; M. Johnson 1-6; T. Fatinikun 0.5-1.5





REDSKINS RECORDS

100-YARD RUSHING GAMES

(Updated with 2014 results)

Date	. Player	.G	ame'	W/L/T	Att	Yds	TD
	Gerald Riggs						
10/8/1933	Cliff Battles	. vs	NY Giants	W	16	215	1
12/21/1985	George Rogers	. at	St Louis	W	34	206	1
1/31/1988	Timmy Smith	. vs	Denver	W	22	204	2
12/30/2012	. Alfred Morris	.vs	Dallas	W	33	200	3
11/4/2007	Clinton Portis	. at	NY Jets	W	36	196	1
11/21/1976	Mike Thomas	. at	St Louis	W	31	195	1
10/29/1972	Larry Brown	. at	Giants	W	29	191	1
11/15/1959	Johnny Olszewski Stephen Davis	. VS	Arizona	L	18	190	I
1/15/1983	John Riggins	. VS	Minnesota	VV TAT	37	109 185	1
11/21/1999	Stephen Davis	. vs	NY Giants	w W	33	183	1
10/19/2008	Clinton Portis	. vs	Cleveland	W	27	175	1
12/12/2010	Ryan Torain	. vs	Tampa Bay	L	24	172	0
10/17/2004	Clinton Portis	. at	Chicago	W	36	171	0
12/10/2006	Ladell Betts	. vs	Philadelphia	L	33	171	0
10/21/1945	Frank Akins	.vs	Philadelphia	W	24	168	2
11/1/1959	Don Bosseler	. at	Philadelphia	L	23	168	2
11/1/1942	Andy Farkas	. vs	Philadelphia	W	24	166	1
1/30/1983	John Riggins	. vs	Miami	W	38	166	1
	Cliff Battles						
10/19/1958	Johnny Olszewski	. vs	Green Bay	W	21	165	1
10/14/1984	John Riggins	. VS	Dallas	W	32	165	0
	Keith Griffin						
	Earnest Byner Ladell Betts						
	Earnest Byner						
9/19/1993	Reggie Brooks	. at	Philadelphia	⊥ T	31 22	134 154	0
12/17/1988	. Jamie Morris	.at	Cincinnati	L	45	152	0
12/16/1979	John Riggins	. at	Dallas	L	22	151	2
	Frank Akins						
10/17/1971	Larry Brown	. vs	St. Louis	W	25	150	0
12/16/1973	Larry Brown	. vs	Philadelphia	W	26	150	1
12/8/1985	George Rogers	. at	Philadelphia	W	36	150	1
	Earnest Byner						
11/25/1951	Rob Goode	. vs	Los Angeles	W	23	148	2
9/24/1972	Larry Brown	. vs	St. Louis	W	26	148	0
1/6/2002	Stephen Davis	. vs	Arizona	W	38	148	1
9/12/2004	Clinton Portis	. vs	Tampa Bay	W	29	148	1
12/5/2004	Clinton Portis	. VS	NY Giants	W	31	148	1
10/23/1983	Joe Washington Clinton Portis	. vs	Detroit	VV	24	14/	0
12/17/1961	Dick James	. at	Dallas	vv	27	146	3
9/15/1996	Terry Allen	at	NY Giants	w	27	146	1
12/7/1958	Don Bosseler	vs	Pittsburgh	,, T	25	145	2
10/5/2008	Clinton Portis	. at	Philadelphia	W	29	145	1
10/30/1932	. Cliff Battles	.vs	Chicago	T	24	144	0
	Joe Washington						
	Clinton Portis						
	Mike Thomas						
	Stephen Davis						
	Clinton Portis						
	Stephen Davis						
	Terry Allen						
	Stephen Davis John Riggins						
	John Riggins Kelvin Bryant						
	Larry Brown						
	Alfred Morris						
	. Larry Brown						
10/14/2012	. Robert Griffin III	.vs	Minnesota	W	13	138	2
11/11/2007	Clinton Portis	.vs	Philadelphia	L	30	137	0
12/14/1947	Jim Castiglia	.vs	Boston	W	19	136	2
	Leo Elter						
11/9/1958	Johnny Olszewski	. vs	Chi. Cardinals	W	19	136	1

	Don Bosseler						
9/19/1982	John Riggins Lionel Vital	at	Tampa Bay	. W	34	136	0
	Clinton Portis						
10/17/1937	Cliff Battles	vs	Pittsburgh	. W	18	135	3
12/21/1980	Bobby Hammond	at	St. Louis	. W	17	135	0
10/2/2011	Ryan Torain	at	St Louis	. W	19	135	1
12/6/1987	George Rogers	at	St. Louis	. W	29	133	1
10/13/1991	Ricky Ervins Stephen Davis	vs	Cleveland	. W	13	133	2
10/28/1933	Jim Musick	VS	Pittshurgh	. vv	23 21	133 132	1
11/19/1933	Jim Musick	vs	Green Bay		21	132	2
10/10/1937	Cliff Battles	vs	Philadelphia	L	26	132	0
9/11/1938	Max Krause	at	Philadelphia	. W	6	132	2
12/24/2011	Evan Royster	vs	Minnesota	L	19	132	0
9/3/1995	Terry Allen	VS	Arizona	. W	26	131	0
11/3/1935	Bill Shepherd Larry Brown	vs	Ciante	L	19	129	1
12/3/19/1	Ladell Betts	vs at	St Louis	. vv	29	129	2
	Clinton Portis						
	Alfred Morris						
	Wilbur Jackson						
10/11/1987	Lionel Vital	at	Giants	. W	27	128	1
12/5/1993	Reggie Brooks	at	Tampa Bay	. W	20	128	1
10/23/1938	Andy Farkas John Riggins	vs	Chicago	W	21	126	2
9/19/1999	Stephen Davis	at	NY Giante	. vv	23 23	120	2
12/16/2007	Clinton Portis	at	NY Giants	. W	25	126	1
	Clinton Portis						
12/11/2011	Roy Helu, Jr	vs	New England	L	27	126	0
9/20/1936	Cliff Battles	at	Philadelphia	. W	16	125	2
11/1/1987	George Rogers	at	Buffalo	. W	30	125	0
11/2/1997	Terry Allen	at	Chicago	. W	20	125	0
10/24/2010	Andy Farkas	at	Cnicago	. VV	21	125	0
10/26/1975	Mike Thomas	atat	Cleveland	. w	23 27	124 124	3 1
11/3/1985	George Rogers	at	Atlanta	. W	16	124	1
10/27/1996	Terry Allen	vs	Indianapolis	. W	22	124	3
11/10/1996	Terry Allen	vs	Arizona	L	31	124	2
	Stephen Davis						
9/24/2006	Ladell Betts Alfred Morris	at	Houston	. W	16	124	1
	Rob Goode						
11/9/1975	Mike Thomas	at	NY Giants	w	25	123	
1/8/1984	John Riggins	vs	San Francisco	. W	36	123	2
11/6/1932	Oran Pape	vs	Staten Island	. W	4	122	1
	Cliff Battles						
	John Riggins						
	Terry Allen Stephen Davis						
12/9/1990	Earnest Byner	at vs	Chicago	L	28	121	2
10/1/1995	Terry Allen	vs	Dallas	. W	30	121	1
	Clinton Portis						
9/28/2008	Clinton Portis	at	Dallas	. W	21	121	0
	Alfred Morris						
	Charley Justice						
	John Riggins Earnest Byner						
	Terry Allen						
	Stephen Davis						
	Alfred Morris						
	Larry Brown						
	John Riggins						
	John Riggins						
	Stephen Davis Ladell Betts						
	George Rogers						
	Kelvin Bryant						
1/2/2005	Ladell Betts	vs	Minnesota	. W	26	118	1
	Rock Cartwright						
	Dick Todd						
11/1/1993	Reggie Brooks	at	Buffalo	L	24	117	1

				26 0
				25 116 0
9/6/1993	Brian Mitchell	vs Dallas	W	21 2
				20 1
				13 1
12/22/19/3	Larry Brown	at Minnesota	L	29 1 23 1
				23 1 1 3
0/20/1006	John Riggins	at St. Louis	VV	25 115 2
12/20/1900	George Rogers	ve I A Dame	VV	29 1
11/30/2003	George Rogers Trung Canidate	vs New Orleans	vv T	16 1
				18 115 0
9/27/1970	Larry Brown	at St. Louis	L	17 1
9/24/1978	John Riggins	vs NY Jets	W	21 114 0
11/11/1984	Keith Griffin	vs Detroit	W	32 114 0
10/13/1985	John Riggins	vs Detroit	W	21 114 3
10/22/2000	Stephen Davis	at Jacksonville	W	24 2
11/15/2009	Ladell Betts	vs Denver	W	26 1
10/31/1971	Larry Brown	vs New Orleans	W	20 0
10/1/1972	Larry Brown	at New England	L	20 0
1/1/2012	Evan Royster	at Philadelphia	L	20 113 0
9/30/2012	Alfred Morris	at Tampa Bay	W	21 113 1
11/22/2012	Alirea Morris	at Claveland	VV	24 113 1 30 112 1
10/2//1985	Joiiii Kiggiiis Farnast Bynar	at Cleveland	VV	21 1
12/18/2005	Clinton Portis	ve Dallae	vv	23 112 0
				27 112 2
				27 1
10/3/1971	Charlie Harrawav	at Dallas	W	18 1
				24 1
9/11/1989	Gerald Riggs	vs NY Giants	L	24 0
9/1/1996	Terry Allen	vs Philadelphia	L	20 2
12/16/2001	Stephen Davis	vs Philadelphia	L	24 1
12/30/2001	Stephen Davis	at New Orleans	W	21 1
10/1/1967	Bobby Mitchell	vs NY Giants	W	21 1
10/4/1970	Larry Brown	at Philadelphia	W	27 1
	T			
10/25/1970	Larry Brown	vs Cincinnati	W	22 110 0
10/15/1972	Larry Brown	vs Cincinnati	W W	22 110 0 23 110 0
10/15/1972 10/5/1986	Larry Brown George Rogers	vs Cincinnati	W W W	22 110 0 23 110 0 31 110 1
10/15/1972 10/5/1986 10/22/1995	Larry Brown George Rogers Terry Allen	vs Cincinnati	W W W	22110 0
10/15/1972 10/5/1986 10/22/1995 12/9/2001 11/3/2002	Larry Brown	vs Cincinnati	W W W W W	
10/15/1972 10/5/1986 10/22/1995 12/9/2001 11/3/2002 12/22/2002	Larry Brown	vs Cincinnati	W W W W W	
10/15/1972 10/5/1986 10/22/1995 12/9/2001 11/3/2002 12/22/2002 12/18/2004	Larry Brown	vs Cincinnati	W W W W W W	
10/15/1972 10/5/1986 10/22/1995 12/9/2001 11/3/2002 12/22/2002 12/18/2004 9/15/1991	Larry Brown	vs Cincinnati	W W W W W W W	
10/15/1972 10/5/1986 10/22/1995 12/9/2001 11/3/2002 12/18/2004 9/15/1991	Larry Brown	vs Cincinnati	W W W W W W W	
10/15/1972 10/5/1986 10/22/1995 12/9/2001 11/3/2002 12/18/2004 9/15/1991 1/2/1993 9/12/1999	Larry Brown	vs Cincinnati	W W W W W W W W	
10/15/1972 10/5/1986 10/22/1995 12/9/2001 11/3/2002 12/18/2004 9/15/1991 1/2/1993 9/12/1999	Larry Brown	vs Cincinnati	W W W W W W W W W W W W W W W W W W U W W W W W U W U W U W W U W W W U W W	
10/15/1972 10/5/1986 10/22/1995 12/9/2001 11/3/2002 12/18/2004 12/18/2004 12/18/2009 1/2/1993 9/12/1999 10/18/2009 11/18/1951	Larry Brown	vs Cincinnati	W U W	
10/15/1972 10/5/1986 10/22/1995 12/9/2001 11/3/2002 12/18/2004 12/18/2004 1/2/1993 9/12/1999 10/18/2009 11/18/1951	Larry Brown	vs Cincinnati	W W W W W	
10/15/1972 10/5/1986 10/22/1995 12/9/2001 11/3/2002 12/18/2004 9/15/1991 1/2/1993 10/18/2009 11/18/1951 12/9/1951 9/17/1978	Larry Brown	vs Cincinnati	W W W W W W W W W W W W W W W L W	
10/15/1972 10/5/1986 10/22/1995 12/9/2001 11/3/2002 12/18/2004 9/15/1991 1/2/1993 9/12/1999 10/18/2009 11/18/1951 12/9/1951 9/17/1978 12/24/2005	Larry Brown	vs Cincinnati	W W W W W W W W W W W W W W W L W	
10/15/1972 10/5/1986 10/22/1995 12/9/2001 11/3/2002 12/18/2004 9/15/1991 1/2/1993 9/12/1999 11/18/2009 11/18/2009 11/18/2009 11/18/1951 12/9/1951 12/24/2005 11/27/2011 11/6/1949	Larry Brown	vs Cincinnati	W W	
10/15/1972 10/5/1986 10/22/1995 12/9/2001 11/3/2002 12/18/2004 9/15/1991 1/2/1993 9/12/1999 11/18/2009 11/18/2009 11/18/2009 11/18/1951 12/9/1951 12/24/2005 11/27/2011 11/6/1949 12/16/1951	Larry Brown	vs Cincinnati	W Y	
10/15/1972 10/5/1986 10/22/1995 12/9/2001 11/3/2002 12/18/2004 9/15/1991 1/2/1993 10/18/2009 11/18/1951 12/9/1951 12/24/2005 11/27/2011 11/6/1949 12/16/1951 11/22/1973	Larry Brown	vs Cincinnati	W W W W W W W W W W W W L W U W	
10/15/1972 10/5/1986 10/22/1995 12/9/2001 11/3/2002 12/18/2004 9/15/1991 1/2/1993 10/18/2009 11/18/1951 12/9/1951 12/24/2005 11/27/2011 11/6/1949 12/16/1951 9/18/1988	Larry Brown	vs Cincinnati	W W W W W W W W W W W W L W	
10/15/1972 10/5/1986 10/22/1995 12/9/2001 11/3/2002 12/18/2004 9/15/1991 1/2/1993 10/18/2009 11/18/1951 12/9/1951 12/24/2005 11/27/2011 11/6/1949 12/16/1951 11/22/1973 9/18/1988 10/28/2001	Larry Brown	vs Cincinnati	W W	
10/15/1972 10/5/1986 10/22/1995 12/9/2001 11/3/2002 12/22/2002 12/18/2004 9/15/1991 1/2/1993 9/12/1999 10/18/2009 11/18/1951 12/9/1951 9/17/1978 12/24/2005 11/27/2011 11/6/1949 12/16/1951 11/22/1973 9/18/1988 10/28/2001 9/15/2013	Larry Brown	vs Cincinnati		
10/15/1972 10/5/1986 10/22/1995 12/9/2001 11/3/2002 12/18/2004 9/15/1991 1/2/1993 9/12/1999 10/18/2009 11/18/1951 12/9/1951 9/17/1978 12/24/2005 11/27/2011 11/6/1949 11/2/1973 9/18/1988 10/28/2001 9/15/2013 11/12/1972	Larry Brown	vs Cincinnati	W L W U W	
10/15/1972 10/5/1986 10/22/1995 12/9/2001 11/3/2002 12/18/2004 9/15/1991 12/18/2009 11/18/1993 9/12/1999 11/18/1951 12/9/1951 12/9/1951 11/2/1978 12/24/2005 11/27/2011 11/6/1949 11/22/1973 11/22/1973 9/18/1988 10/28/2001 9/15/2013 11/12/1972 11/12/1972 11/14/1976	Larry Brown	vs Cincinnati		
10/15/1972 10/5/1986 10/22/1995 12/9/2001 11/3/2002 12/18/2004 12/18/2004 12/18/2009 1/2/1993 9/12/1999 11/18/1951 12/9/1951 11/2/1978 11/2/1978 11/2/1979 11/2/1973 9/18/1988 10/28/2001 9/15/2013 11/12/1972 11/12/1972 11/12/1972 11/14/1976	Larry Brown	vs Cincinnati		
10/15/1972 10/5/1986 10/22/1995 12/9/2001 11/3/2002 12/18/2004 9/15/1991 1/2/1993 1/2/1993 1/2/19951 11/18/1951 12/9/1951 11/2/1978 11/2/1978 11/2/1979 11/2/1979 11/2/1979 11/2/1979 11/2/1971 11/2/1973 9/18/1988 10/28/2001 9/15/2013 11/12/1972 11/14/1976 10/19/1969 9/18/1972	Larry Brown	vs Cincinnati		
10/15/1972 10/5/1986 10/22/1995 12/9/2001 11/3/2002 12/18/2004 9/15/1991 1/2/1993 9/12/1999 11/18/1951 12/9/1951 11/2/1978 11/27/2011 11/6/1949 11/22/1973 9/18/1988 10/28/2001 9/15/2013 11/12/1972 11/14/1976 10/19/1969 9/18/1972	Larry Brown	vs Cincinnati		
10/15/1972 10/5/1986 10/22/1995 12/9/2001 11/3/2002 12/18/2004 9/15/1991 1/2/1993 9/12/1999 11/18/1951 12/9/1951 11/2/1978 11/27/2011 11/6/1949 11/22/1973 9/18/1988 10/28/2001 9/15/2013 11/12/1972 11/14/1976 10/19/1969 9/18/1972 11/7/1993 11/7/1993 11/7/1993	Larry Brown	vs Cincinnati		
10/15/1972 10/5/1986 10/22/1995 12/9/2001 11/3/2002 12/18/2004 9/15/1991 1/2/1993 1/2/1993 9/12/19951 11/18/1951 12/9/1951 11/2/1973 11/2/1973 11/2/1973 9/18/1988 10/28/2001 11/12/1973 11/12/1973 11/12/1973 11/12/1973 11/12/1973 11/12/1973 11/12/1973 11/12/1973 11/12/1973 11/12/1973 11/12/1973 11/12/1973 11/12/1973 11/12/1973 11/12/1973 11/12/1973 11/12/1973 12/11/2005 10/21/1951 12/11/1955	Larry Brown	vs Cincinnati	W L W W W L W W L W W L W L W L W W L W	
10/15/1972 10/5/1986 10/22/1995 12/9/2001 11/3/2002 12/18/2004 9/15/1991 1/2/1993 9/12/1999 11/18/1951 11/2/1973 11/2/2011 11/6/1949 12/24/2005 11/27/2011 11/6/1949 12/16/1951 9/18/1988 10/28/2001 9/15/2013 11/12/1972 11/14/1976 11/14/1976 11/14/1976 11/7/1993 12/11/2005 11/21/1955 12/11/205 11/21/1955 12/11/1955	Larry Brown	vs Cincinnati	W L W W W W L W W L W W L W W L W W W L W W L W .	
10/15/1972 10/5/1986 10/22/1995 12/9/2001 11/3/2002 12/18/2004 9/15/1991 1/2/1993 9/12/1999 11/18/1951 11/2/1973 11/2/2011 11/6/1949 12/16/1951 9/18/1988 10/28/2001 9/15/2013 11/12/1972 11/14/1976 11/14/1976 11/14/1976 11/1993 12/11/2005 11/7/1993 12/11/2005 11/21/1951 12/11/1955 12/5/1976 10/13/1980	Larry Brown	vs Cincinnati	W L W W W L W W W L W W W L W	
10/15/1972 10/5/1986 10/22/1995 12/9/2001 11/3/2002 12/18/2004 12/18/2004 12/18/2004 12/18/2004 11/18/1991 11/18/1951 11/18/1951 11/18/1951 11/18/1951 11/18/1951 11/18/1951 11/18/1951 11/18/1951 11/18/1951 11/18/1951 11/18/1951 11/18/1951 11/18/1972 11/18/1973 11/19/1969 11/1/1975 11/1/1975 11/1/1975 11/1/1955 12/5/1976 10/13/1980 9/20/1981	Larry Brown	vs Cincinnati		
10/15/1972 10/5/1986 10/22/1995 12/9/2001 11/3/2002 12/18/2004 12/18/2004 12/18/2009 11/18/1993 9/12/1999 11/18/1951 12/9/1951 9/17/1978 12/24/2005 11/27/2011 11/6/1949 12/16/1951 11/22/1973 9/18/1988 10/28/2001 9/15/2013 11/12/1972 11/14/1976 10/19/1969 9/18/1972 11/7/1993 12/11/2005 10/21/1951 12/5/1976 10/13/1980 9/20/1981 9/30/1984	Larry Brown	vs Cincinnati		

9/7/1986George Rogers	vs Philadelphia	W	20	104	1
11/17/1986 George Rogers	vs San Francisco.	W	24	104	1
1/4/1992 Ricky Ervins	vs Atlanta	W	23	104	1
9/8/2002 Stephen Davis	vs Arizona	W	26	104	1
11/26/2006 Ladell Betts	vs Carolina	W	24	104	0
12/30/2007 Clinton Portis	vs Dallas	W	25	104	2
10/24/1937Cliff Battles	at Philadelphia	W	34	103	0
10/7/1985 John Riggins					
10/9/2006Clinton Portis	at Denver	L	20	103	0
9/24/1950Rob Goode					
11/23/1969 Larry Brown	vs Atlanta	W	23	102	1
12/15/1974 Duane Thomas	vs Chicago	W	8	102	1
10/29/1950Bill Dudley	at Philadelphia	L	11	101	0
10/11/1970 Larry Brown	vs Detroit	W	22	101	1
12/24/1972 Larry Brown					
9/9/1991 Earnest Byner					
9/29/1996 Terry Allen					
10/23/2005 Clinton Portis	vs San Francisco.	W	19	101	3
12/2/1951Rob Goode					
11/21/1954 Billy Wells					
10/13/1975 Mike Thomas					
9/11/1983 John Riggins					
11/5/1984 John Riggins					
9/5/1988Timmy Smith	at NY Giants	L	20	100	0
9/24/1989 Jamie Morris					
10/8/1989 Earnest Byner					
12/6/1992 Earnest Byner					
10/17/2010 Ryan Torain	vs Indianapolis	L	20	100	2
12/4/2011 Roy Helu, Jr	vs NY Jets	L	23	100	1
	Rookies bolded				

NO. OF 100-YARD RUSHING GAMES

RankPlayer Games
126
2 John Riggins25
321
4 Stephen Davis
512
5 George Rogers
512
8 Alfred Morris10
99
99
118
12 Mike Thomas6
13 Reggie Brooks4
13 Ryan Torain4
15 Andy Farkas3
15 Don Bosseler3
15 Johnny Olszewski3
15 Roy Helu3
15 Timmy Smith
15 Wilbur Jackson3
21 Brian Mitchell2
212
21 Evan Royster2
21 Frank Akins2
21 Gerald Riggs2
21 Jamie Morris2

212
212
21 Keith Griffin2
21 Kelvin Bryant2
21 Kenny Watson2
21 Lionel Vital2
21 Ricky Ervins2
34 Bill Dudley1
34 Bill Shepherd
34 Billy Wells1
34 Bobby Hammond1
34 Bobby Mitchell
34 Charley Justice
34 Dick James1
341
341
341
341
341
34 Max Krause1
34 Oran Pape1
341
341
341
341
NO. OF PLAYERS51
TOTAL GAMES239

ENTERING 2014

Record when a Redskin rushes for 100 yards or more: 179-55-1 Record when two Redskins rush for 100 yards or more: 4-0 Games with two Redskins rushing for 100 yards or more: 27-10 win vs. STL, 10/7/85 (G. Rogers 104, J. Riggins 103) 44-10 win at ATL, 11/3/85 (K. Griffin 164, G. Rogers 124) 26-10 win vs. HOU, 12/22/02 (L. Betts 116, K. Watson 110) 24-9 win at STL, 12/4/05 (C. Portis 136, R. Cartwright 118)

300-YARD PASSING GAMES

(UPDATED WITH 2014 RESULTS)

DatePlayer	Game	W/L/T	Att-Cmp-Yds-TD-INT
12/26/1999 Brad Johnson	at San Francisco	W	47-32-471-2-1
10/31/1948 Sammy Baugh			
11/10/1991 Mark Rypien			
9/11/1988 Doug Williams	vs Pittsburgh	W	52-30-430-2-1
9/21/2014 Kirk Cousins			
9/19/2010 Donovan McNabb .			
11/17/1963 Norm Snead			
10/27/1986 Jay Schroeder 11/26/1967 Sonny Jurgensen	at Glants	L T	50 22 410 2 1
10/2/1983 Joe Theismann	at Cleveland	L	20 22 417 2 0
11/28/1965 Sonny Jurgensen			
11/26/1989 Mark Rypien			
10/17/1983 Joe Theismann			
9/20/1981 Joe Theismann	at St. Louis	I	37-25-388-4-1
10/11/1964 Sonny Jurgensen			
9/20/1998 Trent Green	at Seattle	L	54-27-383-2-2
9/12/1999 Brad Johnson			
9/12/1982 Joe Theismann	at Philadephia	W	39-28-382-3-0
11/22/1998 Trent Green			
9/18/1994 John Friesz	at Giants	L	50-32-381-2-2
12/15/2013 Kirk Cousins	at Atlanta	L	45-29-381-3-2
11/2/1986 Jay Schroeder			
10/31/1943 Sammy Baugh			
11/21/2010 Donovan McNabb			
12/6/2009 Jason Campbell			
12/3/1967 Sonny Jurgensen			
9/28/1947 Sammy Baugh	at Philadephia	L	34-21-364-5-2
10/29/1989 Mark Rypien			
11/4/1990 Jeff Rutledge 1/12/1991 Mark Rypien			
10/10/2010 Donovan McNabb			
9/14/2003 Patrick Ramsey	at Atlanta	L	30 25 356 2 0
11/23/1947 Sammy Baugh	ve Cardinale	W	33-25-355-6-2
12/12/1948 Sammy Baugh			
10/12/2014 Kirk Cousins	at Arizona	I	38-24-354-2-3
12/8/1962 Norm Snead			
9/11/1989 Mark Rypien			
12/1/1985 Jay Schroeder	vs San Francisco	L	58-30-348-0-2
9/21/2003 Patrick Ramsey			
11/18/2007 Jason Campbell			
11/13/1966 Sonny Jurgensen			
12/21/2001 Tony Banks			
12/22/1996 Gus Frerotte			
10/28/1962 Norm Snead			
10/29/1995 Gus Frerotte			
12/14/1947 Sammy Baugh			
9/21/1986 Jay Schroeder 9/27/2009 Jason Campbell	at San Diego	VV	27 41 240 2 1
1/31/1988 Doug Williams			
12/13/1981 Joe Theismann			
11/2/1969 Sonny Jurgensen			
11/16/1969 Sonny Jurgensen			
10/3/1999 Brad Johnson			
1/2/2011 Rex Grossman			
10/4/1987Ed Rubbert			
10/22/1967 Sonny Jurgensen			
10/8/1989 Mark Rypien			
12/1/1963 Norm Snead	vs Baltimore	L	33-18-332-1-2
9/10/1984 Joe Theismann			
11/29/1987 Jay Schroeder			
10/16/2005 Mark Brunell			
10/1/2006 Mark Brunell			
12/16/2012Kirk Cousins			
9/9/2013 Robert Griffin III			
10/26/2008 Jason Campbell			
9/8/2002 Shane Matthews	vs Arizona	VV	40-28-32/-3-1

10/15/1967 Sonny Jurgensen at Atlanta	T	41-28-326-3-2
9/22/2013 Robert Griffin III vs Detroit.	L	50-32-326-0-1
11/17/1991 Mark Rypienat Pittsburg	zhW	28-21-325-2-0
11/23/1986 Jay Schroedervs Dallas		
9/5/1983 Joe Theismann vs Dallas		
9/27/2004 Mark Brunellvs Dallas		
9/17/1967 Sonny Jurgensen at Philader		
10/31/1983 Joe Theismann at San Dieg	goW	46-25-324-1-1
9/30/2012Robert Griffin IIIat Tampa	, Bav W	35-26-323-2-0
10/9/2005 Mark Brunell at Denver		
12/19/2010 Rex Grossman at Dallas		
9/14/2008 Jason Campbellvs New Or		
12/7/1975 Billy Kilmer at Atlanta	W	38-25-320-3-1
10/13/2002 Patrick Ramseyvs New Or	leansL	43-21-320-1-4
9/9/2012Robert Griffin IIIat New Or		
9/15/2013 Robert Griffin III at Green B		
11/29/1964 Sonny Jurgensen vs Giants	W	43-24-319-4-0
9/13/1981 Joe Theismannvs Giants	L	48-27-318-1-1
11/27/2011 Rex Grossman at Seattle		
11/14/1999 Brad Johnsonat Philadel		
11/25/1984 Joe Theismannvs Buffalo.		
11/18/1990 Mark Rypienvs New Or	leansW	38-26-311-4-0
10/20/1963 Norm Snead at Pittsburg	zhL	28-13-309-1-3
9/26/1971 Billy Kilmer at Giants		
12/7/1986 Jay Schroedervs Giants		
12/11/1966 Sonny Jurgensen at Dallas		
11/23/1987 Doug Williamsvs Rams		
12/11/1949 Sammy Baugh at Rams		
10/19/1980 Joe Theismannvs St. Louis		
11/22/1964 Sonny Jurgensen vs Dallas	W	33-20-307-1-1
11/9/1980 Joe Theismannat Chicago	L	34-24-305-2-2
9/11/2011 Rex Grossmanvs Giants		
11/22/2012Robert Griffin IIIat Dallas	W	27-19-304-4-1
10/16/1988 Mark Rypienvs Phoenix	W	27-15-303-4-1
10/13/1974 Sonny Jurgensen vs Miami		
9/25/1988Mark Rypienat Phoenix		
1/1/1984 Joe Theismannvs Rams		
11/7/1976 Joe Theismannat San Fran	nciscoW	32-20-302-3-2
12/10/1989 Mark Rypienvs San Die	goW	39-23-302-2-1
11/2/1975 Billy Kilmervs Dallas	W	39-21-301-3-4
11/25/2007 Jason Campbell at Tampa E	BayL	49-30-301-1-2
11/23/1969 Sonny Jurgensen vs Atlanta	W	32-26-300-2-1
Rookies bo		

NO. OF 300-YARD PASSING GAMES

NO. OF 300-TAKE
RankPlayer300-yd. Games
1 Sonny Jurgensen
2 Joe Theismann 14
3 Mark Rypien 11
4 Jay Schroeder
4 Sammy Baugh 7
6 Jason Campbell 6
6 Robert Griffin III6
8 Norm Snead 5
9 Brad Johnson 4
9 Mark Brunell 4
9 Rex Grossman 4
9 Kirk Cousins 4
13 Billy Kilmer
13 Donovan McNabb
13 Doug Williams
13 Patrick Ramsey 3
13 Gus Frerotte
13 Trent Green
19 Ed Rubbert 1
19 Jeff Rutledge 1
19 John Friesz 1
19 Shane Matthews 1
19 Tony Banks 1

NO. OF PLAYERS23	
TOTAL GAMES108	

Record when a Redskin passes for 300 yards or more: 54-51-3

Fewest attempts in a 300-yard game: 23, Joe Theismann (1/1/84, vs. LA Rams)

Fewest completions in a 300-yard game: 13, Norm Snead (10/20/63, at Pittsburgh)

100-YARD RECEIVING GAMES

(UPDATED WITH 2014 RESULTS)

	.Player					
10/4/1987	Anthony Allen	. vs St. Louis	W	7	255	3
10/27/1986	Gary Clark	at NY Giants	L	11	241	1
12/15/1985	Art Monk	vs Cincinnati	W	13	230	1
	Bobby Mitchell					
	Wilbur Moore					
9/28/1947	.Hugh Taylor	.at Philadelphia	I	8	212	3
10/22/2000	Albert Connell	at Iacksonville	W	7	211	3
10/21/2001	.Rod Gardner	ve Carolina	w	6	208	1
	Gary Clark					
	Art Monk					
9/10/1904	Frank Grant	at Sall FlallCisco	L	10	200	0
	Charley Taylor					
	Bobby Mitchell					
	Henry Ellard					
12/7/1952	Hugh Taylor	at NY Giants	W	6	196	3
12/12/1948	Hugh Taylor	. at NY Giants	W	9	194	2
1/31/1988	Ricky Sanders	. vs Denver	W	9	193	2
10/20/1985	.Gary Clark	.at NY Giants	L	11	193	0
12/11/1994	Henry Ellard	. at Arizona	L	8	191	1
12/13/1987	Gary Clark	. vs Dallas	W	9	187	1
10/11/1964	Bobby Mitchell	vs Philadelphia	W	12	183	2
	Charlie Brown					
	Laveranues Coles					
	Santana Moss					
	Art Monk					
	Bobby Mitchell					
10/20/1705	Santana Moss	at Vancae City	I	10	173	ວ
11/2/2012	Pierre Garçon	. at Kansas City	L	10 7	1/3	2
1/1/1004	Charlie Brown	. vs San Diego	VV	/	1/2	0
	Fred Dugan					
9/24/1961	Fred Dugan	at Philadelphia	L	6	168	1
	Bill Anderson					
	Art Monk					
	Ricky Sanders					
	Rod Gardner					
	Art Monk					
	Bobby Mitchell					
12/26/1987	Ricky Sanders	. at Minnesota	W	8	164	2
9/14/2008	Santana Moss	. vs New Orleans	W	7	164	1
1/12/1991	Art Monk	. at San Francisco	L	10	163	1
9/9/2007	Antwaan Randle El	. vs Miami	W	5	162	0
9/25/1994	Henry Ellard	. vs Atlanta	L	6	162	1
10/28/1945	Steve Bagarus	.at NY Giants	W	8	162	0
9/30/1990	Gary Clark	at Phoenix	W	8	162	2
12/12/1937	Wayne Millner	at Chicago	W	9	160	2
12/24/2005	Santana Moss	vs NY Giants	W	5	160	3
	Michael Westbrook					
	Santana Moss					
	Dick Todd					
	Bobby Mitchell					
	Bobby Mitchell					
	Ricky Sanders					
	.DeSean Jackson					
	.Charlie Brown					
	Charley Taylor					
	Charley Taylor					
	Gary Clark					
	Charley Taylor					
	Michael Westbrook					
11/23/1986	Gary Clark	. vs Dallas	W	8	152	1
10/13/1996	Henry Ellard	at New England	W	8	152	1
	Art Monk					
	Hugh Taylor					
	Bobby Mitchell					
	Art Monk					
	Gary Clark					
	Charley Taylor					
		200 111180100111111111			10	1

12/13/1981 Art Monk	vs Baltimore	W	7 148	1
9/30/1962 Bobby Mitchell				
11/27/1983 Charlie Brown				
10/21/1962 Bobby Mitchell	at Philadelphia	W	8 147	2
12/31/1972 Charley Taylor 11/19/1939 Andy Farkas	vs Dallas	VV	/ 146	2
12/11/1966 Charley Taylor	vs Cni. Cardinais at Dallae	vv	4 145	2
9/11/1988 Ricky Sanders				
11/8/1981Virgil Seay				
10/29/1989 Gary Clark	at LA Raiders	L	8 145	1
12/3/1967 Jerry Smith				
9/8/2008 Santana Moss	at Dallas	W	8 145	0
9/21/1986 Gary Clark	at San Diego	W	6 144	1
10/30/1949 Harold Crisler 9/17/1967 Charley Taylor	at N 1 Bulldogs	I I	8 144	0
12/23/2013 Pierre Garçon				
9/11/1989 Ricky Sanders				
10/26/1947 Eddie Saenz				
9/15/2013 Pierre Garçon	at Green Bay	L	8 143	1
10/4/1958 John Carson				
9/24/1950 Howie Livingston	at Green Bay	L	4 141	2
10/2/1988 Ricky Sanders	vs NY Giants	L	7 141	2
10/7/1984 Art Monk	at Indianapolis	W	8 141	3
12/16/1962 Dick James 11/20/1983 Charlie Brown				
10/3/1999 Michael Westbrook.				
10/26/2008 Santana Moss				
11/2/1952 Hugh Taylor	vs Pittsburgh	L	4 139	1
11/28/1965 Charley Taylor	vs Dallas	W	7 139	1
10/10/1976 Frank Grant				
10/1/2006 Santana Moss				
9/21/2014 Pierre Garçon	at Philadelphia	L	11 138	1
9/12/1999 Albert Connell 1/8/1984 Charlie Brown				
12/18/1966 Jerry Smith				
12/13/1971 Roy Jefferson				
10/9/1949 Hugh Taylor				
12/16/1984 Art Monk				
10/27/2014 DeSean Jackson				
12/7/1975 Frank Grant				
9/16/1962 Bobby Mitchell	at Dallas	T	6 135	2
10/29/1995 Leslie Shepherd 11/22/1998 Michael Westbrook.				
10/3/1999 Albert Connell				
10/1/1972 Charley Taylor				
9/12/1982 Art Monk				
9/30/1979 Danny Buggs				
10/20/2013Jordan Reed				
9/20/1998 Michael Westbrook.				
11/4/1990 Gary Clark				
9/23/1973 Charley Taylor 11/4/1990 Ricky Sanders				
12/17/1989 Art Monk				
9/8/2002 Rod Gardner				
11/18/1990 Gary Clark				
12/6/1987 Gary Clark				
12/4/1994 Desmond Howard				
9/26/1948 Harold Crisler				
11/18/1985 Art Monk 11/17/1991 Art Monk				
12/7/1986Kelvin Bryant				
12/15/1991 Gary Clark				
12/13/1986 Art Monk				
15/15/2013 Pierre Garçon	at Atlanta	L	7 129	1
9/20/1981 Art Monk				
12/4/1988 Ricky Sanders				
11/10/1940 Dick Todd				
11/24/1996 Michael Westbrook. 1/11/1987 Art Monk				
	at 1 1 O I a I I l 3			
9/26/1971 Charley Taylor	at NY Giants	W	6 125	2

12/26/1999 Michael Westbrook at San Francisco			
11/23/1997 Michael Westbrook vs NY Giants			
11/9/2003 Laveranues Coles vs Seattle			
11/28/1982 Charlie Brownvs Philadelphia	W	3	1241
11/27/1966 Charley Taylorvs NY Giants 10/11/1970 Charley Taylorvs Detroit	W	6	124 2
11/9/1980 Art Monk at Chicago 11/26/1989 Gary Clark vs Chicago	L	8	1240
9/6/1981 Joe Washington vs Chicago vs Chicago	VV	8	124 1
9/26/2010 Santana Moss at St. Louis			
9/27/1959 Bill Anderson at St. Louis			
11/2/1986 Gary Clarkvs Minnesota			
9/27/1981 Terry Metcalf at Philadelphia	, , I	8	123
11/26/1967 Charley Taylor at Cleveland			
12/3/2006 Santana Moss vs Atlanta	L	7	123 1
12/8/1962Leroy Jacksonat Baltimore	L	3	1221
9/15/1963 Bobby Mitchell at Cleveland	L	4	122 1
9/24/2000 Albert Connell at NY Giants	W	4	122 0
12/8/2002 Derrius Thompson vs NY Giants			
12/30/1984 Art Monkvs Chicagovs			
10/3/2004 Laveranues Coles at Cleveland			
10/22/1950 Hugh Taylorvs Chi. Cardinals	L	4	121 3
9/15/1968 Gerry Allen at Chicago			
10/10/1943 Wilbur Moorevs Brooklynvs	W	5	121 2
11/26/2000 James Thrashvs Philadelphia	L	5	121 1
11/9/1958 Jim Podoleyvs Chi. Cardinals			
11/18/2007 Santana Moss at Dallas at			
11/13/1988 Craig McEwenvs Chicagovs			
12/13/1970 Jon Hendersonvs Philadelphia			
12/17/1988 Ricky Sanders at Cincinnati	L	6	120 1
10/8/1961 Fred Dugan at Cleveland	L	7	120 0
11/2/2014 DeSean Jackson at Minnesota	L	4	120 1
12/15/1974 Frank Grant vs Chicago	W	4	119 0
11/19/1978 John McDaniel vs St. Louis 11/14/1948 Harold Crisler vs Detroit	L	4	119 1
11/14/1948 Harold Cristervs Detroit	VV	5	0
11/6/1967 Gary Clark at Filliaucipina	L	ن	117 1
10/20/1006 Henry Ellard ve NV Giante	7.47	5	110 0
10/20/1996 Henry Ellard	W	5	119 0
12/11/1983 Art Monk at Dallas at Dallas	W	5 6	119 0 119 1
12/11/1983 Art Monk at Dallas 9/18/1966 Bobby Mitchell at St. Louis	W L	5 6	119 0 119 1 119 1
12/11/1983 Art Monk	W L	5 6 9	119 0 119 1 119 1
12/11/1983 Art Monk at Dallas	W L L	5 6977	119 0 119 1 119 1 119 1
12/11/1983 Art Monk	W L L L	5 69 7 7	119 0 119 1 119 1 119 1 118 1 118 3
12/11/1983 Art Monk	W L L W	5 6 9 7 7 8	119 0 119 1 119 1 119 1 118 1 118 3
12/11/1983 Art Monk	W L L W W	569777	119 0 119 1 119 1 119 1 118 1 118 3 118 1 118 1
12/11/1983 Art Monk	W L L W L W	5	119 0 119 1 119 1 119 1 118 1 118 3 118 1 118 1 118 1
12/11/1983 Art Monk	WL	5	119 0 119 1 119 1 119 1 118 1 118 3 118 1 118 1 118 1 118 1 118 0
12/11/1983 Art Monk	WL	5	119 0 119 1 119 1 119 1 118 1 118 3 118 1 118 1 118 1 118 1 118 0
12/11/1983 Art Monk at Dallas 9/18/1966 Bobby Mitchell at St. Louis 11/7/2013 Pierre Garçon at Minnesota 12/7/1947 Eddie Saenz at NY Giants 10/16/1949 Harold Crisler vs NY Bulldogs 12/12/1965 Bobby Mitchell vs NY Giants 12/21/1985 Gary Clark at St. Louis 12/7/1980 Clarence Harmon vs San Diego 9/14/2003 Rod Gardner at Atlanta 10/10/2010 Santana Moss vs Green Bay 10/29/1944 Joe Aguirre vs Chi. Cardinals 11/25/1962 Dick James vs NY Giants	WL	5	
12/11/1983 Art Monk	WL	5	
12/11/1983 Art Monk	W L W W W W W W W W W L W L W L W L W L W L W L W L W L W L W W W W W W L W	5	
12/11/1983 Art Monk at Dallas 9/18/1966 Bobby Mitchell at St. Louis 11/7/2013 Pierre Garçon at Minnesota 12/7/1947 Eddie Saenz at NY Giants 10/16/1949 Harold Crisler vs NY Bulldogs 12/12/1965 Bobby Mitchell vs NY Giants 12/21/1985 Gary Clark at St. Louis 12/7/1980 Clarence Harmon vs San Diego 9/14/2003 Rod Gardner at Atlanta 10/10/2010 Santana Moss vs Green Bay 10/29/1944 Joe Aguirre vs Chi. Cardinals 11/25/1962 Dick James vs NY Giants 9/24/1937 Wayne Millner vs Chi. Cardinals 11/29/1964 Preston Carpenter vs NY Giants 9/21/2014 DeSean Jackson at Philadelphia	WL	5	
12/11/1983 Art Monk	WL	5	
12/11/1983 Art Monk at Dallas 9/18/1966 Bobby Mitchell at St. Louis 11/7/2013 Pierre Garçon at Minnesota 12/7/1947 Eddie Saenz at NY Giants 10/16/1949 Harold Crisler vs NY Bulldogs 12/12/1965 Bobby Mitchell vs NY Giants 12/21/1985 Gary Clark at St. Louis 12/7/1980 Clarence Harmon vs San Diego 9/14/2003 Rod Gardner at Atlanta 10/10/2010 Santana Moss vs Green Bay 10/29/1944 Joe Aguirre vs Chi. Cardinals 11/25/1962 Dick James vs NY Giants 9/24/1937 Wayne Millner vs Chi. Cardinals 11/29/1964 Preston Carpenter vs NY Giants 9/21/2014 DeSean Jackson at Philadelphia 11/28/1968 Jerry Smith at Dallas 12/13/1998 Albert Connell at Carolina	WL	5	
12/11/1983 Art Monk at Dallas 9/18/1966 Bobby Mitchell at St. Louis 11/7/2013 Pierre Garçon at Minnesota 12/7/1947 Eddie Saenz at NY Giants 10/16/1949 Harold Crisler vs NY Bulldogs 12/12/1965 Bobby Mitchell vs NY Giants 12/21/1985 Gary Clark at St. Louis 12/7/1980 Clarence Harmon vs San Diego 9/14/2003 Rod Gardner at Atlanta 10/10/2010 Santana Moss vs Green Bay 10/29/1944 Joe Aguirre vs Chi. Cardinals 11/25/1962 Dick James vs NY Giants 9/24/1937 Wayne Millner vs Chi. Cardinals 11/29/1964 Preston Carpenter vs NY Giants 9/21/2014 DeSean Jackson at Philadelphia 11/28/1968 Jerry Smith at Dallas 12/13/1988 Albert Connell at Carolina 12/1/1985 Gary Clark vs San Francisco	WL	5	
12/11/1983 Art Monk at Dallas 9/18/1966 Bobby Mitchell at St. Louis 11/7/2013 Pierre Garçon at Minnesota 12/7/1947 Eddie Saenz at NY Giants 10/16/1949 Harold Crisler vs NY Bulldogs 12/12/1965 Bobby Mitchell vs NY Giants 12/21/1985 Gary Clark at St. Louis 12/7/1980 Clarence Harmon vs San Diego 9/14/2003 Rod Gardner at Atlanta 10/10/2010 Santana Moss vs Green Bay 10/29/1944 Joe Aguirre vs NY Giants 9/24/1937 Wayne Millner vs Chi. Cardinals 11/29/1964 Preston Carpenter vs NY Giants 9/21/2014 DeSean Jackson at Philadelphia 11/28/1968 Jerry Smith at Dallas 12/13/1988 Albert Connell at Carolina 12/1/1985 Gary Clark vs San Francisco 10/9/2005 Santana Moss at Denver		5	
12/11/1983 Art Monk at Dallas 9/18/1966 Bobby Mitchell at St. Louis 11/7/2013 Pierre Garçon at Minnesota 12/7/1947 Eddie Saenz at NY Giants 10/16/1949 Harold Crisler vs NY Bulldogs 12/12/1965 Bobby Mitchell vs NY Giants 12/21/1985 Gary Clark at St. Louis 12/7/1980 Clarence Harmon vs San Diego 9/14/2003 Rod Gardner at Atlanta 10/10/2010 Santana Moss vs Green Bay 10/29/1944 Joe Aguirre vs Chi. Cardinals 11/25/1962 Dick James vs NY Giants 9/24/1937 Wayne Millner vs Chi. Cardinals 11/29/1964 Preston Carpenter vs NY Giants 9/21/2014 DeSean Jackson at Philadelphia 11/28/1968 Jerry Smith at Dallas 12/13/1988 Albert Connell at Carolina 12/1/1985 Gary Clark vs San Francisco 10/9/2005 Santana Moss at Denver 9/13/1964 Bobby Mitchell vs Cleveland <td></td> <td>5</td> <td></td>		5	
12/11/1983 Art Monk at Dallas 9/18/1966 Bobby Mitchell at St. Louis 11/7/2013 Pierre Garçon at Minnesota 12/7/1947 Eddie Saenz at NY Giants 10/16/1949 Harold Crisler vs NY Bulldogs 12/12/1965 Bobby Mitchell vs NY Giants 12/21/1985 Gary Clark at St. Louis 12/7/1980 Clarence Harmon vs San Diego 9/14/2003 Rod Gardner at Atlanta 10/10/2010 Santana Moss vs Green Bay 10/29/1944 Joe Aguirre vs Chi. Cardinals 11/25/1962 Dick James vs NY Giants 9/24/1937 Wayne Millner vs Chi. Cardinals 11/29/1964 Preston Carpenter vs NY Giants 9/21/2014 DeSean Jackson at Philadelphia 11/28/1968 Jerry Smith at Dallas 12/13/1988 Albert Connell at Carolina 12/1/1985 Gary Clark vs San Francisco 10/9/2005 Santana Moss at Denver 9/13/1964 Bobby Mitchell vs Cleveland			
12/11/1983 Art Monk at Dallas 9/18/1966 Bobby Mitchell at St. Louis 11/7/2013 Pierre Garçon at Minnesota 12/7/1947 Eddie Saenz at NY Giants 10/16/1949 Harold Crisler vs NY Bulldogs 12/12/1965 Bobby Mitchell vs NY Giants 12/21/1985 Gary Clark at St. Louis 12/7/1980 Clarence Harmon vs San Diego 9/14/2003 Rod Gardner at Atlanta 10/10/2010 Santana Moss vs Green Bay 10/29/1944 Joe Aguirre vs Chi. Cardinals 11/25/1962 Dick James vs NY Giants 9/24/1937 Wayne Millner vs Chi. Cardinals 11/29/1964 Preston Carpenter vs NY Giants 9/21/2014 DeSean Jackson at Philadelphia 11/28/1968 Jerry Smith at Dallas 12/13/1988 Albert Connell at Carolina 12/1/1985 Gary Clark vs San Francisco 10/9/2005 Santana Moss at Denver 9/13/1964 Bobby Mitchell vs Cleveland			
12/11/1983 Art Monk at Dallas 9/18/1966 Bobby Mitchell at St. Louis 11/7/2013 Pierre Garçon at Minnesota 12/7/1947 Eddie Saenz at NY Giants 10/16/1949 Harold Crisler vs NY Bulldogs 12/12/1965 Bobby Mitchell vs NY Giants 12/21/1985 Gary Clark at St. Louis 12/7/1980 Clarence Harmon vs San Diego 9/14/2003 Rod Gardner at Atlanta 10/10/2010 Santana Moss vs Green Bay 10/29/1944 Joe Aguirre vs Chi. Cardinals 11/25/1962 Dick James vs NY Giants 9/24/1937 Wayne Millner vs Chi. Cardinals 11/29/1964 Preston Carpenter vs NY Giants 9/21/2014 DeSean Jackson at Philadelphia 11/28/1968 Jerry Smith at Dallas 12/1/1985 Gary Clark vs San Francisco 10/9/2005 Santana Moss at Denver 9/13/1964 Bobby Mitchell vs Cleveland 11/29/1984 Calvin Muhammad at Minnesota <tr< td=""><td></td><td></td><td></td></tr<>			
12/11/1983 Art Monk at Dallas 9/18/1966 Bobby Mitchell at St. Louis 11/7/2013 Pierre Garçon at Minnesota 12/7/1947 Eddie Saenz at NY Giants 10/16/1949 Harold Crisler vs NY Bulldogs 12/12/1965 Bobby Mitchell vs NY Giants 12/21/1985 Gary Clark at St. Louis 12/7/1980 Clarence Harmon vs San Diego 9/14/2003 Rod Gardner at Atlanta 10/10/2010 Santana Moss vs Green Bay 10/29/1944 Joe Aguirre vs Chi. Cardinals 11/25/1962 Dick James vs NY Giants 9/24/1937 Wayne Millner vs Chi. Cardinals 11/29/1964 Preston Carpenter vs NY Giants 9/21/2014 DeSean Jackson at Philadelphia 11/28/1968 Jerry Smith at Dallas 12/13/1988 Albert Connell at Carolina 12/1/1985 Gary Clark vs San Francisco 10/9/2005 Santana Moss at Denver 9/13/1964 Bobby Mitchell vs Cleveland			
12/11/1983 Art Monk at Dallas 9/18/1966 Bobby Mitchell at St. Louis 11/7/2013 Pierre Garçon at Minnesota 12/7/1947 Eddie Saenz at NY Giants 10/16/1949 Harold Crisler vs NY Bulldogs 12/12/1965 Bobby Mitchell vs NY Giants 12/21/1985 Gary Clark at St. Louis 12/7/1980 Clarence Harmon vs San Diego 9/14/2003 Rod Gardner at Atlanta 10/10/2010 Santana Moss vs Green Bay 10/29/1944 Joe Aguirre vs Chi. Cardinals 11/25/1962 Dick James vs NY Giants 9/24/1937 Wayne Millner vs Chi. Cardinals 11/29/1964 Preston Carpenter vs NY Giants 9/21/2014 DeSean Jackson at Philadelphia 11/28/1968 Jerry Smith at Dallas 12/13/1988 Albert Connell at Carolina 12/11/1985 Gary Clark vs San Francisco 10/9/2005 Santana Moss at Denver 9/13/1964 Bobby Mitchell vs Cleveland			
12/11/1983 Art Monk at Dallas 9/18/1966 Bobby Mitchell at St. Louis 11/7/2013 Pierre Garçon at Minnesota 12/7/1947 Eddie Saenz at NY Giants 10/16/1949 Harold Crisler vs NY Bulldogs 12/12/1965 Bobby Mitchell vs NY Giants 12/21/1985 Gary Clark at St. Louis 12/7/1980 Clarence Harmon vs San Diego 9/14/2003 Rod Gardner at Atlanta 10/10/2010 Santana Moss vs Green Bay 10/29/1944 Joe Aguirre vs Chi. Cardinals 11/25/1962 Dick James vs NY Giants 9/24/1937 Wayne Millner vs Chi. Cardinals 11/29/1964 Preston Carpenter vs NY Giants 9/21/2014 DeSean Jackson at Philadelphia 11/28/1968 Jerry Smith at Dallas 12/1/1985 Gary Clark vs San Francisco 10/9/2005 Santana Moss at Denver 9/13/1964 Bobby Mitchell vs Cleveland 11/29/1984 Calvin Muhammad at Minnesota <tr< td=""><td></td><td></td><td></td></tr<>			
12/11/1983 Art Monk at Dallas 9/18/1966 Bobby Mitchell at St. Louis 11/7/2013 Pierre Garçon at Minnesota 12/7/1947 Eddie Saenz at NY Giants 10/16/1949 Harold Crisler vs NY Bulldogs 12/12/1965 Bobby Mitchell vs NY Giants 12/21/1985 Gary Clark at St. Louis 12/7/1980 Clarence Harmon vs San Diego 9/14/2003 Rod Gardner at Atlanta 10/10/2010 Santana Moss vs Green Bay 10/29/1944 Joe Aguirre vs Chi. Cardinals 11/25/1962 Dick James vs NY Giants 9/24/1937 Wayne Millner vs Chi. Cardinals 11/29/1964 Preston Carpenter vs NY Giants 9/21/2014 DeSean Jackson at Philadelphia 11/28/1968 Jerry Smith at Dallas 12/13/1998 Albert Connell at Carolina 12/1/1985 Gary Clark vs San Francisco 10/9/2005 Santana Moss at Denver 9/13/1964 Bobby Mitchell vs Dallas			
12/11/1983 Art Monk at Dallas 9/18/1966 Bobby Mitchell at St. Louis 11/7/2013 Pierre Garçon at Minnesota 12/7/1947 Eddie Saenz at NY Giants 10/16/1949 Harold Crisler vs NY Bulldogs 12/12/1965 Bobby Mitchell vs NY Giants 12/21/1985 Gary Clark at St. Louis 12/7/1980 Clarence Harmon vs San Diego 9/14/2003 Rod Gardner at Atlanta 10/10/2010 Santana Moss vs Green Bay 10/12/9/1944 Joe Aguirre vs Chi. Cardinals 11/25/1962 Dick James vs NY Giants 9/24/1937 Wayne Millner vs Chi. Cardinals 11/29/1964 Preston Carpenter vs NY Giants 9/21/2014 DeSean Jackson at Philadelphia 11/28/1968 Jerry Smith at Dallas 12/13/1998 Albert Connell at Carolina 12/13/1985 Gary Clark vs San Francisco 10/9/2005 Santana Moss at Denver 9/13/1964 Bobby Mitchell vs Dallas			
12/11/1983 Art Monk at Dallas 9/18/1966 Bobby Mitchell at St. Louis 11/7/2013 Pierre Garçon at Minnesota 12/7/1947 Eddie Saenz at NY Giants 10/16/1949 Harold Crisler vs NY Bulldogs 12/12/1965 Bobby Mitchell vs NY Giants 12/21/1985 Gary Clark at St. Louis 12/7/1980 Clarence Harmon vs San Diego 9/14/2003 Rod Gardner at Atlanta 10/10/2010 Santana Moss vs Green Bay 10/29/1944 Joe Aguirre vs Chi. Cardinals 11/25/1962 Dick James vs NY Giants 9/24/1937 Wayne Millner vs Chi. Cardinals 11/29/1964 Preston Carpenter vs NY Giants 9/21/2014 DeSean Jackson at Philadelphia 11/28/1968 Jerry Smith at Dallas 12/13/1998 Albert Connell at Carolina 12/1/1985 Gary Clark vs San Francisco 10/9/2005 Santana Moss at Denver <tr< td=""><td></td><td></td><td></td></tr<>			
12/11/1983 Art Monk at Dallas 9/18/1966 Bobby Mitchell at St. Louis 11/7/2013 Pierre Garçon at Minnesota 12/7/1947 Eddie Saenz at NY Giants 10/16/1949 Harold Crisler vs NY Bulldogs 12/12/1965 Bobby Mitchell vs NY Giants 12/21/1985 Gary Clark at St. Louis 12/7/1980 Clarence Harmon vs San Diego 9/14/2003 Rod Gardner at Atlanta 10/10/2010 Santana Moss vs Green Bay 10/12/9/1944 Joe Aguirre vs Chi. Cardinals 11/25/1962 Dick James vs NY Giants 9/24/1937 Wayne Millner vs Chi. Cardinals 11/29/1964 Preston Carpenter vs NY Giants 9/21/2014 DeSean Jackson at Philadelphia 11/28/1968 Jerry Smith at Dallas 12/13/1998 Albert Connell at Carolina 12/13/1985 Gary Clark vs San Francisco 10/9/2005 Santana Moss at Denver 9/13/1964 Bobby Mitchell vs Dallas			
12/11/1983 Art Monk at Dallas 9/18/1966 Bobby Mitchell at St. Louis 11/7/2013 Pierre Garçon at Minnesota 12/7/1947 Eddie Saenz at NY Giants 10/16/1949 Harold Crisler vs NY Bulldogs 12/12/1965 Bobby Mitchell vs NY Giants 12/21/1985 Gary Clark at St. Louis 12/7/1980 Clarence Harmon vs San Diego 9/14/2003 Rod Gardner at Atlanta 10/10/2010 Santana Moss vs Green Bay 10/29/1944 Joe Aguirre vs Chi. Cardinals 11/25/1962 Dick James vs NY Giants 9/24/1937 Wayne Millner vs Chi. Cardinals 11/29/1964 Preston Carpenter vs NY Giants 9/21/2014 DeSean Jackson at Philadelphia 11/28/1968 Jerry Smith at Dallas 12/13/1998 Albert Connell at Carolina 12/11/1985 Gary Clark vs San Francisco 10/9/2005 Santana Moss at Denver 9/13/1964 Bobby Mitchell vs Dallas			
12/11/1983 Art Monk at Dallas 9/18/1966 Bobby Mitchell at St. Louis 11/7/2013 Pierre Garçon at Minnesota 12/7/1947 Eddie Saenz at NY Giants 10/16/1949 Harold Crisler vs NY Bulldogs 12/12/1965 Bobby Mitchell vs NY Giants 12/21/1985 Gary Clark at St. Louis 12/7/1980 Clarence Harmon vs San Diego 9/14/2003 Rod Gardner at Atlanta 10/10/2010 Santana Moss vs Green Bay 10/29/1944 Joe Aguirre vs Chi. Cardinals 11/25/1962 Dick James vs NY Giants 9/24/1937 Wayne Millner vs Chi. Cardinals 11/29/1964 Preston Carpenter vs NY Giants 9/21/2014 DeSean Jackson at Philadelphia 11/28/1968 Jerry Smith at Dallas 12/13/1998 Albert Connell at Carolina 12/1/1985 Gary Clark vs San Francisco 10/9/2005 Santana Moss at Denver <tr< td=""><td></td><td></td><td></td></tr<>			
12/11/1983 Art Monk at Dallas 9/18/1966 Bobby Mitchell at St. Louis 11/7/2013 Pierre Garçon at Minnesota 12/7/1947 Eddie Saenz at NY Giants 10/16/1949 Harold Crisler vs NY Bulldogs 12/12/1965 Bobby Mitchell vs NY Giants 12/21/1985 Gary Clark at St. Louis 12/7/1980 Clarence Harmon vs San Diego 9/14/2003 Rod Gardner at Atlanta 10/10/2010 Santana Moss vs Green Bay 10/29/1944 Joe Aguirre vs Chi. Cardinals 11/25/1962 Dick James vs NY Giants 9/24/1937 Wayne Millner vs Chi. Cardinals 11/29/1964 Preston Carpenter vs NY Giants 9/21/2014 DeSean Jackson at Philadelphia 11/28/1968 Jerry Smith at Dallas 12/13/1988 Albert Connell at Carolina 12/11/1985 Gary Clark vs San Francisco 10/9/2005 Santana Moss at Denver 9/13/1964 Bobby Mitchell vs Cleveland			

10/15/1939 Andy Farkasvs Pittsburgh				
10/13/1963 Bobby Mitchellvs Philadelphia				
10/22/1995 Henry Ellardvs Detroit	W	6	112	1
11/29/1987 Gary Clarkvs NY Giants				
10/23/2005 Santana Moss vs San Francisco				
10/19/1952 Hugh Taylor at Pittsburgh				
10/3/1949 Hugh Taylor at Pittsburgh				
10/29/1995 Henry Ellardvs NY Giants	vv	5	111	٠ ٥
10/13/1974 Roy Jefferson vs Miami	W	7	111	1
10/2/1954 Hugh Taylor at Pittsburgh	I	8	111	0
11/6/1966 Charley Taylor at Baltimore				
12/18/2004 Rod Gardner at San Francisco	W	6	111	0
12/16/1984 Calvin Muhammad vs St. Louis				
10/8/1995 Henry Ellard at Philadelphia	L	5	110	2
11/23/1969 Charlie Harraway vs. Atlanta				
1/8/1983 Alvin Garrettvs Detroit				
11/29/1998 Stephen Davis at Oakland				
10/17/1999 Albert Connell at Arizona				
10/12/1969 Bob Longvs St. Louis	W	9	110	0
1/3/2010 Malcolm Kelly at San Diego				
11/21/1948 Harold Crisler at Philadelphia 11/9/1975 Frank Grant at NY Giants	L	2	109	2
11/29/1970 Walt Roberts vs NY Giants	VV	2	109	I
9/14/1998 Michael Westbrook vs San Francisco				
10/30/1949 Hugh Taylor at NY Bulldogs	Т	6	109	0
12/8/1985 Art Monk at Philadelphia	W	7	109	0
10/5/2008 Chris Cooley at Philadelphia				
9/9/2012 Pierre Garçon at New Orleans	W	4	109	2
12/26/1943 Wilbur Moore at Chicago at Chicago	L	5	108	0
12/6/1959 Bill Andersonvs Philadelphia				
12/5/1999 Michael Westbrook at Detroit	L	5	108	1
10/23/1994 Henry Ellard at Indianapolis	W	6	108	0
10/19/1987 Craig McEwenat Dallas				
11/23/1969 Bob Longvs Atlantavs Atlanta	W	10	108	0
11/22/1964 Angelo Coia vs Dallas				
9/1/1991 Gary Clark vs Detroit				
11/20/1994 Desmond Howard at Baltimore				
11/22/1998 Leslie Shepherd vs Arizona	I	7	107	1
10/4/1959 Bill Anderson at Pittsburgh	W	3	107	1
11/3/1940 James Johnstonvs Pittsburgh	W	4	106	2
11/2/1958 Joe Walton at Pittsburgh	L	4	106	1
10/4/1992 Gary Clark at Phoenix	L	4	106	0
12/12/1954 Hugh Taylorvs Chi. Cardinals	W	5	106	3
9/28/1975 Roy Jeffersonvs NY Giants				
12/26/1999 Albert Connell at San Francisco				
11/26/1967 Bobby Mitchell at Cleveland				
11/3/1985 Art Monk at Atlanta at Atlanta				
10/1/1967 Charley Taylor vs NY Giants				
9/20/1981 Ricky Thompson at St. Louis				
10/31/1983 Art Monk at San Diego				
10/13/1991 Art Monk vs Cleveland				
9/4/2003 Laveranues Coles vs NY Jets				
11/13/2011Leonard Hankersonat Miami				
11/21/2010 Santana Moss at Tennessee				
12/3/2012 Pierre Garçonvs NY Giantsvs				
12/14/1958Bill Andersonvs Philadelphia	W	3	105	1
10/9/1966 Charley Taylorvs Atlanta				
12/16/1973 Larry Brownvs Philadelphia				
10/17/1983 Art Monk at Green Bay				
11/2/1975 Frank Grant vs Dallas				
11/11/1984 Calvin Muhammad vs. Detroit				
9/4/1994 Henry Ellard vs Seattle				
10/14/2007 Chris Cooley at Green Bay				
9/11/2011 Fred Davis vs NY Giants				
11/6/2011Roy Helu, Jrvs San Francisco				
11/18/2001 Michael Westbrook at Denver	W	9	104	1
	_	2	104	1
10/13/1957Jim Podoleyvs NY Giants	L	5	104	1

12/11/1988 Terry Orr	vo Dallas	T	2	104	1
9/27/1998 Michael Westbrook					
10/28/1984 Art Monk					
10/6/1957 John Carson	at Cardinala	L		104	0
10/14/1984 Calvin Muhamma	at Carumais	VV	5	104	1
12/13/1981 Virgil Seay	u vs Dalias	VV	3	104	1
12/13/1981 virgii Seay	vs Baitimore	VV	/	104	I
10/4/1970 Jerry Smith 11/25/1984 Art Monk	at Philadelphia	VV	8	104	I
11/25/1984 Art Monk	vs Випаю	VV	11	104	1
10/31/1948 Tom Farmer	vs Boston	VV	5	103	0
11/12/1967 Bobby Mitchell	vs San Francisco	W	5	103	0
11/10/1985 Art Monk					
9/28/1986 Art Monk					
11/18/1945Steve Bagarus					
11/23/1947Paul McKee					
12/8/1968 Jerry Smith					
12/11/1988 Art Monk					
12/30/2006 Santana Moss					
10/1/1950 Hugh Taylor					
10/26/1947Joe Duckworth	vs Chicago	L	5	102	2
11/2/1986 Art Monk	vs Minnesota	W	6	102	1
11/5/2000 James Thrash	at Arizona	L	6	102	0
10/22/1967 Jerry Smith	at Los Angeles	T	7	102	3
10/19/1970 Charley Taylor	at Oakland	L	7	102	1
11/26/1967 A.D. Whitfield	at Cleveland	L	8	102	0
9/13/1987 Gary Clark	vs Philadelphia	W	8	102	0
10/8/1989 Art Monk					
10/13/1940 Dick Todd					
9/11/1989 Gary Clark					
10/31/1983 Charlie Brown					
11/12/1967 Jerry Smith	vs San Francisco	W	9	101	2
9/5/1983 Alvin Garrett	vs Dallas	Ι.	10	101	0
12/6/2009 Devin Thomas					
11/15/1953 Hugh Taylor					
10/31/1943 Joe Aguirre	at Brooklyn	1A7	1	100	1
11/3/1963 Bobby Mitchell	at Dallac	vv		100	2
11/15/1970 Charley Taylor	at NV Giante	I	5	100	0
10/13/1970 John Carson					
10/22/1972 Larry Brown					
12/5/1982 Art Monk	vs Dallas	۷۷	/	100	1
9/7/1986 Gary Clark	vs Dalias	L	/	100	0
1/9/1993 Gary Clark	vs rimaueipina	۷۷	/	100	0
11/10/2002 Rod Gardner	at Sail Francisco	L	/	100	0
11/10/2002 Rod Gardner 10/7/2007 Antwaan Randle E	at Jacksonville	L	/	100	1
10///200/ Antwaan Randle E	vs Derroit	VV	/	100	
12/10/2010 4 1	ng at Dallas	т	-	100	0

Rookies **bolded**

NO. OF 100-YARD RECEIVING GAMES

RankPlayerGames	
1 Art Monk36	25 Leslie Shepherd2
2 Gary Clark28	25 Steve Bagarus2
3 Bobby Mitchell	25 Virgil Seay2
4 Charley Taylor22	25 Wayne Millner2
5 Santana Moss17	44 A.D. Whitfield
615	43 Angelo Coia1
7 Michael Westbrook12	43 Anthony Allen1
8 Ricky Sanders11	43 Anthony Armstrong
9 Henry Ellard10	43 Bob Nussbaumer1
10 Pierre Garçon	431
108	431
12 Albert Connell	43 Derrius Thompson1
12 Jerry Smith7	43 Devin Thomas
14 Frank Grant6	431
14 Rod Gardner6	43 Gerry Allen1
16 Bill Anderson5	43 Howie Livingston1
165	43 Jabar Gaffney1
165	43 James Johnston1
16 DeSean Jackson5	43 Joe Duckworth
20 Calvin Muhammad4	43 Joe Walton1
21 Dick Todd3	43 Joe Washington1
21 John Carson3	43 John McDaniel1
21 Roy Jefferson	43 Jon Henderson1
21 Wilbur Moore3	43 Jordan Reed1
25 Alvin Garrett2	431
25 Andy Farkas2	431
25 Antwaan Randle El2	431
25 Bob Long2	43 Malcolm Kelly1
25 Chris Cooley2	43 Paul McKee1
25 Craig McEwen2	431
25 Danny Buggs2	431
25 Desmond Howard2	43 Roy Helu1
25 Dick James2	431
25 Eddie Saenz2	431
25 Fred Dugan2	431
25 James Thrash2	43 Tom Farmer1
252	43 Walt Roberts1
252	NO. OF PLAYERS76
25 Larry Brown2	TOTAL GAMES322

Record when at least one Redskin registers 100 or more receiving yards: 149-131-9

Record when only one Redskin registers 100 or more receiving yards:

Record when only two Redskins register 100 or more receiving yards: $16\mbox{-}12\mbox{-}2$

Record when three Redskins register 100 or more receiving yards: 1-1

Record when at least one Redskin registers 150 or more receiving yards: 36-25-2

Record when at least one Redskin registers 200 or more receiving yards: 7--4

*Asterisks indicate NFL records	
CHAMPIONS	ШОС
	IIIIS
League Championships 5	1937 42 82 87 91
3	
NFC Championships	
5	1972, 82-83, 87, 91
Division Championships	
141936-37, 40, 42-43,	45, 72, 82-84, 87, 91, 99, 2012
GAMES WO)N
Most Consecutive Games Won	
14	- ·
11	
11	1983 (includes playons)
Most Consecutive Games Without Defeat	
17(16 wins, 1 tie)	
11(all wins)	
11 (all wins)	1983 (includes playoffs)
Most Games Won, Season	
14	1983
14	1991
12	1986
Most Games Won, Season (Including Playoffs)	
16	
14	
14	1986
Most Consecutive Games Won, Season	4004
11	
9	1983
<i>7</i>	
Most Consecutive Games Won, Start of Season	1
11	1991
7	
5	
5	1971
Most Consecutive Games Won, End of Season	
9	
9	1983
7	2012
M (0	
Most Consecutive Games Without Defeat, Star	
11(all wins) 7(6 wins, 1 tie)	
7(0 wins, 1 tie)	
	1740
Most Consecutive Games Without Defeat, End	d of Season
9(all wins)	
9(all wins)	1942
/ - 11 i \	2012

Mα	st Consecutive Home Games Won	
VIO	11	10
	11	
	10	75
Mo	st Consecutive Home Games Without Defeat	
	14 (won 2, tied 1, won 11)	
	11(all wins)1990-9	
	10 (all wins)	′5
	(0 d D 10 W	
Vlo	st Consecutive Road Games Won	
	9	
	7	
	7	
	/	IJ
Mo	st Consecutive Road Games Without Defeat	
	9	33
	8(7 wins, 1 tie)	
	7	1)
Mo	st Shutout Games Won or Tied, Season	
	4(all wins)	
	3	1)
	ACCOUNTS TO THE I	
VIO	st Consecutive Shutout Games Won or Tied	2)
	2	J)
ar	gest Margin of Victory	
Lai	45vs Lions	1
	44vs Rams	
	42vs Bears	
	42 vs Dodgers	39
	· ·	
Ove	ertime Games, Played, Season	
	4	
	3))
_		
Ove	ertime Games, Won, Season	
	3	
	2	()
	GAMES LOST	
Mo	st Consecutive Games Lost	
	17	61
	9	4
	8	60
	8	5
Mo	st Consecutive Games Without Victory	
	23 (20 losses, 3 ties)	
	9	
	8(all losses)	
	8(all losses)	5
ı /r	ot Compa Loot Seesan	
vio	st Games Lost, Season 13	2
	13	. 3

Most Consecutive Games Lost, Season	Largest Margin of Defeat
91961	73 vs Bears
82013	59vs Browns11/07/5-
81950	53vs Giants11/05/6
8	
Most Consecutive Games Lost, Start of Season	TIE GAMES
9	Most Tie Games, Season
7	3
5	2
Most Consecutive Games Lost, End of Season	Most Consecutive Tie Games
8	2
8	2
5Three times(Last: 1978)	CCOPING
J(Last. 1770)	SCORING
Most Consecutive Games Without Victory, Season	Seasons Leading League, Scoring
13 (lost 9, tied 1, lost 3)	3
	3
8(all losses)	W (C) (C) T II T C C
8	Most Consecutive Seasons Leading League, Scoring 1
8 (an iosses)	1
Most Consecutive Games Without Victory, Start of Season	POINTS
13(lost 9, tied 1, lost 3)	
7 (all losses)	Most Points, Season
5	541
	485
Most Consecutive Games Without Victory, End of Season	443
82013	
81960	Fewest Points, Season
5(Last: 1978)	55193
	65
Most Consecutive Home Games Lost	103
10	
9	Most Points, Game
8	72* vs Giants
8	59vs Yanks
	56vs Falcons
Most Consecutive Home Games Without Victory	
11	Most Points, Both Teams, Game
9	113* Redskins (72) vs Giants (41)
8	95
8	87
0	87 Redskins (42) vs Eagles (45)
Most Consecutive Road Games Lost	07
9	Fewest Points, Both Teams, Game
9	0
9	ULast. vs Giants 10/01/39
8	Most Doints Chutaut Vistamy Come
0	Most Points, Shutout Victory Game
M (C) (' D 1C) Mild (N')	45
Most Consecutive Road Games Without Victory	42vs. Bears
18	42vs Dodgers
9	
8	Most Consecutive Games Scoring
	128
Most Shutout Games Lost or Tied, Season	117
5(4 losses, 1 tie)	116
5(4 losses, 1 tie)	
4(3 losses, 1 tie)	Fewest Points, Shutout Victory, Game
4(all losses)	3 vs Dodgers
	6 vs Eagles
Most Consecutive Shutout Games Lost or Tied	7
	,

Most Points Overcome to Win Game	8vs Falcons
21	8vs Yanks
21 vs Lions (trailed 35-13, won 41-38 in overtime)11/04/90	0
21 vs Cowboys (trailed 0-21, won 34-31)	Most Touchdowns, Both Teams, Game
18 vs Chargers (trailed 21-3, won 30-27)	16* Redskins (10) vs Giants (6)
18 vs Giants (trailed 3-21, won 27-24)	12 Redskins (4) vs Eagles (8)
10	12 Redskins (6) vs Eagles (6)
Most Points Overcome to Tie Game	12
21	Most Consecutive Games Scoring Touchdowns
21	86
Most Points, One Half	
43 vs Lions (2nd)	DOINTS AFTER TOUGHDOWN
38vs Rams (1st)01/01/84	POINTS AFTER TOUCHDOWN
38 vs Giants (2nd)	Most (One-Point) PATs, Season
38 vs Cardinals (1st)	62
(==,/,	56
Most Points, Both Teams, One Half	50
65 Redskins (38) vs Giants (27), 2nd	
55Redskins (13) vs Bears (42), 2nd	Fewest (One-Point) PATs, Season
52Redskins (14) vs Broncos (38), 2nd	8
52	12
52	13
52	15
32	Most (One-Point) PATs, Game
Most Points, One Quarter	9vs Giants
35vs Broncos (2nd)	8vs Falcons
28	8vs Yanks
Most Points, Each Quarter	Most (One-Point) PATs, Both Teams, Game
Q1: 21 Four times	14
Q2: 35 vs Broncos	
Q3: 28 at Eagles10/01/55	Most Two-Point Conversions, Season
Q4: 27 vs Lions	3
	2
Most Points, Both Teams, Each Quarter	
Q1: 28 Multiple times(Last: vs Eagles, 0-28, 11/15/10)	Most Two-Point Conversions, Game
Q2: 42 Redskins (21) vs Eagles (21)	2vs Philadelphia
Q3: 42 Redskins (28) vs Eagles (14)10/01/55	2 vs Dallas
Q4: 37 Redskins (24) vs Giants (13)11/27/66	2 vs San Francisco
Most Points, Both Teams, One Quarter	Most Two-Point Conversions, Both Teams, Game
42 Redskins (21) vs Eagles (21), 2nd	2
42Redskins (28) vs Eagles (14), 3rd10/01/55	
38Redskins (17) vs Falcons (21), 2nd	EIELD COALS
	FIELD GOALS
TOUCHDOWNS	Seasons Leading League, Field Goals
IOUCHDOWNS	8Last: 1992
Seasons Leading League, Touchdowns	
21940, 83	Most Consecutive Seasons Leading League, Field Goals
	2
Most Touchdowns, Season	
631983	Most Field Goals Attempted, Season
561991	49*1971
541999	471983
522012	43
Fewest Touchdowns, Season	Fewest Field Goals Attempted, Season
81932	51940
91935	71949
141933	71948
Most Touchdowns, Game	71943
10* vs Giants	

Most Field Coals Attempted Come	Fewest First Downs, Game
Most Field Goals Attempted, Game 7 10/10/71	4vs Browns (2 rush/1 pass/1 pen)11/07/54
6	4
0(Last. vs 11tans, 11/21/10)	Most First Downs, Both Teams, Game
Most Field Goal Attempts, Both Teams, Game	57
11* Redskins (6) vs Giants (5)	56
11* Redskins (6) vs Bears (5)	56
10	55Redskins (25) vs Cowboys (30)
Most Field Goals, Season	Fewest First Downs, Both Teams, Game
331983	10
312011	
31	Most First Downs, Rushing, Season
	165
Fewest Field Goals, Season	154
0	147
0	
	Fewest First Downs, Rushing, Season
Most Field Goals, Game	551961
5 Multiple times (Last: vs Jets, 11/04/07)	551943
	591962
Most Field Goals, Both Teams, Game	591944
9	
8	Most First Downs, Rushing, Game
8	17 vs Cowboys
	15 vs Bengals
Most Consecutive Games, Scoring Field Goals	15 vs Texans
28	15 vs Colts
SAFETIES	Fewest First Downs, Rushing, Game
	0
Most Safeties, Season	0vs Giants
3	0vs Cowboys
2	0vs Dolphins
M (C.C.)	0vs Saints
Most Safeties, Game	1
1(Last: vs Vikings, 12/23/07)	Most First Doving Bushing Both Tooms Come
Most Safeties Allowed, Game	Most First Downs, Rushing, Both Teams, Game
2	36* Redskins (11) vs Eagles (25)
2	31
FIRST DOMAIS	Fewest First Downs, Rushing, Both Teams, Game (since 1991)
FIRST DOWNS	4Redskins (2) vs Cowboys (2)
Seasons Leading League, First Downs	4
1	5Redskins (0) vs Bills (5)
<u> </u>	5Redskins (3) vs Cowboys (2)
Most First Downs, Season	5
353	
341	Most First Downs, Passing, Season
339	217
	204
Fewest First Downs, Season	202
95	
112	Fewest First Downs, Passing, Season
133	49
	62
Most First Downs, Game	64
39* vs Lions (14 rush/25 pass)	
35vs Bears (9 rush/22 pass/4 pen)1/26/89	Most First Downs, Passing, Game
33 vs Packers (12 rush/21 pass)	25vs Lions
33vs Browns (9 rush/22 pass/2 pen)11/26/67	23 vs Titans
1 1	22 vs Bears
	1

22vs Browns	
	Fewest Yards Gained, Game
Fewest First Downs, Passing, Game	64vs Browns
2vs Cardinals	82vs Giants
Most First Doving Possing Roth Tooms Come	85 vs Steelers
Most First Downs, Passing, Both Teams, Game	Mark Vanda Calmad Back Transa Comm
40	Most Yards Gained, Both Teams, Game
39	1,045 Redskins (504) vs Cowboys (541)
38Redskins (21) vs Packers (17)10/17/83	1,031 Redskins (416) vs Cardinals (615)
F (F' (D D ' D (LT C (' 1001)	1,027 Redskins (676) vs Lions (351)11/04/9
Fewest First Downs, Passing, Both Teams, Game (since 1991)	Toward Vanda Calmad Badk Tarana Cama
8	Fewest Yards Gained, Both Teams, Game 154 Redskins (103) vs Giants (51)
9	154
10	Most Consecutive Comes 400 on More Vanda Cained (cines 1040)
Most First Doving Donalty Conon	Most Consecutive Games, 400 or More Yards Gained (since 1940)
Most First Downs, Penalty, Season 34	3
31	3
29	3
29	J174
29	Most Consecutive Games, 300 or More Yards Gained (since 1950)
291987	17
Fewest First Downs, Penalty, Season	17
4	
6	RUSHING - ATTEMPTS
7	Seasons Leading League, Rushing Attempts
/	41951, 58, 83, 9
Most First Downs, Penalty, Game	1751, 50, 65, 7
6vs Packers	Most Rushing Attempts, Season
6vs Eagles	629
6vs Packers	609
6vs 49ers	588
0	300170
Fewest First Downs, Penalty, Game	Fewest Rushing Attempts, Season
0	304
0 mmmm 7 marip 10 mmmmmm (2 mon ac 30 % 00 / 0 10/2//11/)	315
Most First Downs, Penalty, Both Teams, Game	320
12Redskins (4) vs Cowboys (8)12/26/93	17.1
10	Most Rushing Attempts, Game
(,,,,,,,,,,,,,,,,,,,,,,,,,,,,,,,,,,,,,,	64vs Rams
Fewest First Downs, Penalty, Both Teams, Game	62 vs Packers
0	
	Most Rushing Attempts, Both Teams, Game
NET VADDE CAINED DIGHING AND DACCING	99
NET YARDS GAINED RUSHING AND PASSING	
Seasons Leading League, Net Yards Gained	Fewest Rushing Attempts, Both Teams, Game
11945	36
Most Yards Gained, Season	DUCHING - VADDE CAINED
6,253	RUSHING - YARDS GAINED
6,139	Seasons Leading League, Yards Gained, Rushing
6,1312012	21933, 201
Fewest Yards Gained, Season	Most Yards Gained Rushing, Season
1,432	2,709201
2,0381935	2,625
2,127	2,523
	Fewest Yards Gained Rushing, Season
Most Yards Gained, Game	904
676 vs Lions	1,037
625 vs Yanks	1,069
602 vs Broncos 01/31/88	

Most Yards Gained Rushing, Game	PASSING - ATTEMPTS
420 vs Giants	
352vs Rams11/25/51	Seasons Leading League, Passing Attempts
307 vs Falcons	61937-38, 43-44, 47, 67
Fewest Yards Gained Rushing, Game	Consecutive Seasons Leading League, Passing Attempts
5vs Bears	2
10vs Buccaneers	
14vs Eagles	Most Passes Attempted, Season
	6112013
Most Yards Gained Rushing, Both Teams, Game	6052010
558 Redskins (420) vs Giants (138)	592
531 Redskins (255) vs Browns (276)11/15/59	
	Fewest Passes Attempted, Season
Fewest Yards Gained Rushing, Both Teams, Game (since 1950)	921932
64Redskins (48) vs Bears (16)	106
65	152
76Redskins (18) vs Texans (58)09/19/10	
	Most Passes Attempted, Game
DUCHING AVED ACE CAIN	63vs Lions (43 comp)
RUSHING - AVERAGE GAIN	63 vs Raiders (32)
Highest Average Gain, Rushing, Season	60vs Giants (28)11/23/97
5.2	
4.8	Fewest Passes Attempted, Game
4.8	7
10	10vs Cowboys
Lowest Average Gain, Rushing, Season	
2.6	Most Pass Attempts, Both Teams, Game
2.7	100 Redskins (40) vs 49ers (60)
2.8	95Redskins (49) vs Packers (46)10/10/10
2.0	95
BUGUNA TOUGHBOUNG	94Redskins (63) vs Raiders (31)
RUSHING - TOUCHDOWNS	,
Seasons Leading League, Touchdowns, Rushing	Most Consecutive Passes Attempted, No Interceptions (reg. season)
41983, 91, 96, 99	3792007-08
Most Touchdowns, Rushing, Season	DACCINIC COMPLETIONIC
30	PASSING - COMPLETIONS
271996	Seasons Leading League, Passing Completions
23	91937, 41, 43-45, 47-49, 67
23	
2000	Consecutive Seasons Leading League, Passing Completions
Fewest Touchdowns, Rushing, Season	3
4	
4	Most Passes Completed, Season
5	3552013
· ····································	349
Most Touchdowns, Rushing, Game	346
6vs Steelers	
5vs Browns	Fewest Passes Completed, Season
0 1111111111 10 220 1120	331933
Most Touchdowns, Rushing, Both Teams, Game	44
7	
7	Most Passes Completed, Game
,	43vs Lions
	37vs Cardinals
	35vs Cardinals
	10/11/70
	Fewest Passes Completed, Game
	0vs Giants
	12/11/00

Most Passes Completed, Both Teams, Game	1
66	Most Times Sacked, Game
65	10 at Bills
58	9vs Cardinals
3012(13/13/13	9vs Cardinals
Fewest Passes Completed, Both Teams, Game (since 1950)	7 Sarahata
6	Most Times Sacked, Both Teams, Game
8	13 Redskins (10) vs Jaguars (3)
11	13
1110/10/37	13
DICCINIC MARRIED	13
PASSING - YARDS GAINED	DACCINIC COMPLETION DOT
Seasons Leading League, Passing Yardage	PASSING - COMPLETION PCT.
8	Seasons Leading League, Completion Percentage
	10
Most Consecutive Seasons Leading League, Passing Yardage	
2	Consecutive Seasons Leading League, Completion Percentage
	4
Most Net Yards Gained, Passing, Season	
4,349	Highest Completion Percentage, Season
4.136	65.8 (442 atts/291 comp)
3,926	64.0 (253 atts/162 comp)
3,720	64.0 (228 atts/146 comp)
Fewest Net Yards Gained, Passing, Season	01.0 mm (220 atts) 110 comp)
216	Lowest Completion Percentage, Season
459	18.5 (92 atts/17 comp)
514	25.4 (138 atts/35 comp)
3141733	27.4 (175 atts/48 comp)
Most Net Yards Gained, Passing, Game	27.4 (17.5 atts/46 comp)
501 vs Yanks	PLEANIC FOLICIPALING
482 vs Lions 11/04/90	PASSING - TOUCHDOWNS
452 vs Holis 11/04/90 454 vs 49ers 11/10/91	Most Touchdown Passes, Season
454 78 47618	33
Favort Varda Cainad Dassing Come	31
Fewest Yards Gained, Passing, Game -32 vs Steelers	30
-32 vs Steelers	301991
-28	Fewest Touchdowns Passes, Season
-13 VS Steelets	1
Mark Vanda Cainad Bassina Bath Tanna Cana	
Most Yards Gained, Passing, Both Teams, Game	1
871	M (T 11 P C
849	Most Touchdowns Passes, Game
821 Redskins (316) vs Giants (505)	6vs Falcons
T . W 1 C . 1 D . L D . 1 T . C . (1 . 1070)	6vs Cardinals
Fewest Yards Gained, Passing, Both Teams, Game (since 1950)	6vs Brooklyn10/31/43
52	
95	Most Touchdowns Passes, Both Teams, Game
100 Redskins (23) vs Steelers (77)	11
	9
PASSING - TIMES SACKED	9
Seasons Leading League, Fewest Times Sacked (since 1982)	PASSING - HAD INTERCEPTED
11991	
1	
	Most Passes Had Intercepted, Season
Most Times Sacked, Season	Most Passes Had Intercepted, Season 35
Most Times Sacked, Season 61	Most Passes Had Intercepted, Season 1935 34 1963
Most Times Sacked, Season 1998 52 1985	Most Passes Had Intercepted, Season 35
Most Times Sacked, Season 61	Most Passes Had Intercepted, Season 1935 35 1963 32 1954
Most Times Sacked, Season 1998 52 1985 52 1977	Most Passes Had Intercepted, Season 1935 35 1963 32 1954 Fewest Passes Had Intercepted, Season
Most Times Sacked, Season 1998 52 1985 52 1977 Fewest Times Sacked, Season	Most Passes Had Intercepted, Season 1935 35 1963 32 1954 Fewest Passes Had Intercepted, Season 6 2008
Most Times Sacked, Season 1998 52 1985 52 1977 Fewest Times Sacked, Season 9 1991	Most Passes Had Intercepted, Season 1935 35 1963 32 1954 Fewest Passes Had Intercepted, Season 6 2008 8 2012
Most Times Sacked, Season 1998 52 1985 52 1977 Fewest Times Sacked, Season	Most Passes Had Intercepted, Season 1935 35 1963 32 1954 Fewest Passes Had Intercepted, Season 6 2008

Most Passes Had Intercepted, Game	
8vs Bears	
7vs Eagles	
7vs Giants	
7vs Steelers	
	611975
Most Passes Had Intercepted, Both Teams, Game	571977
11	
11 Redskins (6) vs Pirates (5)	5
11 Eagles (7) vs Redskins (4)	5 Fewest Punt Returns, Season
	15
PUNTING	222003
runting	23
Seasons Leading League (Average Distance)	
6, most recently	8 Most Punt Returns, Game
•	11 vs Buccaneers
Most Consecutive Seasons Leading League (Average Distance)	10 vs Saints
4	
	Most Punt Returns, Both Teams, Game
Most Punts, Season	16
113	N. P. Committee of the
112	
103	
103	PUNI RETURNS - FAIR CATCHES
103177	Fewest Fair Catches, Season
Fewest Punts, Season (since 1940)	2
33	
45	
48	8 4
W (D (C	W (Fig. C) (1 C)
Most Punts, Game	Most Fair Catches, Season
14vs Eagles	
13 vs Giants	
12vs Eagles10/04/4	2 23
T T C	W. T. C. L. C.
Fewest Punts, Game	Most Fair Catches, Game
0 Many times(Last: vs Cardinals, 11/05/00	
	5vs Steelers11/03/08
Most Punts, Both Teams, Game	5vs Cardinals09/14/97
28 Redskins (14) vs Eagles (14)	9
	PUNT RETURNS - YARDS GAINED
Fewest Punts, Both Teams, Game	
2	
2	
2Redskins (1) vs Eagles (1)09/17/6	
	6151987
DUNTING - AVED ACE DISTANCE	
PUNTING - AVERAGE DISTANCE	Fewest Yards, Punt Returns, Season
Highest Average Distance, Punting, Season (since 1939)	451970
45.5	
45.4	
45.3	
20.0	Most Yards, Punt Returns, Game
Lowest Average Distance, Punting, Season (since 1939)	155 vs Rams
34.5	
37.3	
37.5	
	Fewest Yards, Punt Returns, Game
PUNT RETURNS	-28* vs Cowboys
	-10 vs Bills
Seasons Leading League (Average Return)	-9 vs Eagles
51957, 63, 76, 94-9	5

M (V I D (D) D (I T C		Mark V. La C Datarras Dath Transa Comm	
Most Yards, Punt Returns, Both Teams, Game	0/00/12	Most Kickoff Returns, Both Teams, Game	11/27/66
177		19* Redskins (7) vs Giants (12)	
177 Redskiiis (33) vs Packers (122)	7/24/30	17 Redskiiis (9) vs Packers (8)	10/1//63
Fewest Yards, Punt Returns, Both Teams, Game (since 1941)		VICU DETUDNE VADDE C	MED
-9 Redskins (-9) vs Eagles (0)	/15/10	KICK RETURNS - YARDS GA	MNED
-8		Most Yards, Kickoff Returns, Season	
-8		1,720	1062
-0	7/13/40	1,718	
		1,685	
PUNT RETURNS - AVERAGE YARD	DS	1,003	1774
Highest Average, Punt Returns, Season (since 1941)		Fewest Yards, Kickoff Returns, Season (since 1941)	
15.0	1941	580	1941
14.1	1994	616	1943
13.3	1991	628	1945
I		Mark Vanda Villa Chatanana Cama	
Lowest Average, Punt Returns, Season (since 1941)	1070	Most Yards, Kickoff Returns, Game 239vs Giants	11/25/62
1.7			
4.0		236vs Browns	
4.3	1960	236vs Eagles	09/28/47
		War I will on a natural of	
PUNT RETURNS - TOUCHDOWNS	S	Most Yards, Kickoff Returns, Both Teams, Game	
		453 Redskins (236) vs Eagles (217)	
Most Touchdowns, Punt Returns, Season	4044	401 Redskins (193) vs Packers (208)	10/17/83
3	1941		
Most Touchdowns, Punt Returns, Game		KICK RETURNS - AVERAGE Y	ARDS
1	(22/06)	Highest Average, Kickoff Returns, Season (since 1941)	
•		28.2 (61 returns/1720 yds)	1962
Most Touchdowns, Punt Returns, Both Teams, Game		27.8(23 returns/640 yds)	
2* Redskins (1) vs Eagles (1)	/09/52	26.8 (64 returns/1718 yds)	
KICKOFF RETURNS		Lowest Average, Kickoff Returns, Season (since 1941)	
		18.0 (62 returns/1113 yds)	
Seasons Leading League (Average Return)		18.3 (74 returns/1355 yds)	
8*1942, 47, 62-63, 73-74,	, 81, 95	18.4 (37 returns/682 yds)	1944
Most Consecutive Seasons Leading League (Average Return)		WICK DETUDNIC TOLICUDO	THING
2	, 73-74	KICK RETURNS - TOUCHDO	VV INS
		Most Touchdowns, Kickoff Returns, Game	
Most Kickoff Returns, Season		1	ions, 10/31/10)
78	2003		
74	1988	Most Touchdowns, Kickoff Returns, Both Teams, Game	
73	2010	2 Redskins (1) vs Eagles (1)	09/28/47
73	2006	2 Redskins (1) vs Eagles (1)	
71	1994		
The state of the s		FUMBLES	
Fewest Kickoff Returns, Season	1042		
23		Fewest Fumbles, Season	1002
26		13	
29		14	
29	1941	15	1982
Most Kickoff Returns, Game		Most Fumbles, Season	
9vs Packers)/17/83	36	1976
8 vs Chiefs 12		35	
8vs Giants		35	
8 vs Saints 12			
8vs Saints		Most Fumbles, Game	
U7	,,22,00	8vs Raiders	10/20/80
		8vs Pirates	
		7vs Chargers	
		/ vo Chalgero	

Most Fumbles, Both Teams, Game	Fewest Turnovers, Season
13	142012
13	16
13	17
FUMBLES LOST	Most Turnovers, Game
rumbles lost	10vs Giants
Most Fumbles Lost, Season	10vs Giants
23	9vs Bears
21	
	Fewest Turnovers, Game
Fewest Fumbles Lost, Season	0
62012	
6	Most Turnovers, Both Teams, Game
7	15
Most Fumbles Lost, Game	Highest Turnover/Takeaway Ratio, Season
5vs Falcons	+43
5vs Oilers	+221979
	+22
FUMBLES RECOVERED	
	Lowest Turnover/Takeaway Ratio, Season
Most Fumbles Recovered, Season, Own and Opponents'	-24
40 (own 18, opponents 22)	-22
35 (own 13, opponents 22)	-19
Fewest Fumbles Recovered, Season, Own and Opponents'	PENALTIES
12 (6 own, 6 opp)1994	
	Seasons Leading League, Fewest Penalties
Most Fumbles Recovered, Game, Own and Opponents'	41954, 57-58, 85
10* vs Cardinals (2 own, 8 opp)10/25/76	
	Most Consecutive Seasons Leading League, Fewest Penalties
Fewest Own Fumbles Recovered, Season	2
2	C T I' T M (D 10)
W (O F 11 P 16	Seasons Leading League, Most Penalties
Most Own Fumbles Recovered, Season 26	21945, 48
201740	Fewest Penalties, Season
Fewest Opponents' Fumbles Recovered, Season (since 1945)	40
52008	21
Most Opponents' Fumbles Recovered, Season	Most Penalties, Season
261983	1242003
	1221948
FUMBLES - TOUCHDOWN	116Three times(Last: 2012)
Most Touchdowns, Fumbles Recovered, Season, Own and Opponents'	Fewest Penalties, Game
3	0 (last vs Panthers, 11/16/03)
Most Touchdowns, Fumbles Recovered, Game, Own and Opponents'	Most Penalties, Game
2	17vs Giants
2vs Chargers	17vs Steelers
2	16 vs Giants 10/10/48
THENOUTE	16vs Eagles
TURNOVERS	16vs Yanks
Most Turnovers, Season	
46	Fewest Penalties, Both Teams, Game
461975	0
	2
	Most Penalties, Both Teams, Game
	most i charico, Dom Teams, Game

32......Redskins (17) vs Giants (15)......09/21/03

TEAM RECORDS/DEFENSIVE RECORDS

VADDO DENALIZED	Most Points Allowed, One Quarter
YARDS PENALIZED	31vs Broncos (4th)10/27/13
Seasons Leading League, Fewest Yards Penalized	31vs Bears (2nd)09/29/85
91953-54, 56-58, 70, 85, 93, 97	28vs Eagles (1st)
	28vs Chiefs (2nd)09/30/01
Most Consecutive Seasons Leading League, Fewest Yards Penalized	28vs Cardinals (2nd)
31956-58	
	Fewest Touchdowns Allowed, Season
Fewest Yards Penalized, Season	10
1661935	11
2751936	12
3211957	
	Fewest Touchdowns Allowed, Game
Most Yards Penalized, Season	0
1,110	
1,047	Most Touchdowns Allowed, Season
1,038	59
2,000	57
Fewest Yards Penalized, Game	51
0	27 1
U(Last. vs 1 antifers, 11/10/05)	Fewest Touchdowns Allowed, Season
Most Yards Penalized, Game	9
178 vs Giants	10
178 vs Grants 09/20/71 160 vs Steelers 10/10/48	10
100 vs Steelers 10/10/46 142 vs Giants 02/21/03	101930
142 VS Glaffts	
Most Youds Donalized Dath Tooms Come	POINTS AFTER TOUCHDOWN
Most Yards Penalized, Both Teams, Game	Fewest PATs Allowed, Season
226 Redskins (142) vs Cardinals (124) 11/08/53	12
	14
	16
DEFENSIVE RECORDS	M (DATE All 10
DEI EI ISI VE RECORDS	Most PATs Allowed, Season
	59
SCORING	54
Most Seasons Leading League, Fewest Points Allowed	49
2	M (DATE All 1.0
21943, 62	Most PATs Allowed, Game
Fewest Points Allowed, Season	8Multiple times(Last: vs Eagles, 11/15/10)
79	
	FIELD GOALS
94	
941934	Fewest Field Goals Allowed, Season
Francis Delinia Allered Come	1
Fewest Points Allowed, Game	2
0Multiple times(Last: vs Eagles, 09/30/91)	31948
W (D) (All 10	31946
Most Points Allowed, Season	
478	Most Field Goals Allowed, Season
432	342011
421	31
412	
	Most Field Goals Allowed, Game
Most Points Allowed, Game	6vs Cowboys09/26/12
73vs Bears	5
62vs Browns	
59vs Eagles11/15/10	FIRST DOWNS
	TIMST DOWNS
Most Points Allowed, One Half	Fewest First Downs Allowed, Season
45vs Eagles (1st)	791935
45vs Bears (2nd)12/08/40	821937

42vs Bears (2nd)

DEFENSIVE RECORDS

Most First Downs Allowed, Season	Fewest Yards Allowed, Season
358	1,926
Most First Downs Allowed, Game	RUSHING
34vs Patriots	Most Seasons Leading League, Fewest Yards Allowed
33	4
Fewest First Downs Allowed, Rushing, Season	
47	Most Consecutive Seasons Leading League, Fewest Yards Allowed
521942	2
W (F) (F) All I D I; C	n av latt in the
Most First Downs Allowed, Rushing, Season 149	Fewest Yards Allowed, Rushing, Season 8481942
146	946
Most First Downs Allowed, Rushing, Game	Fewest Yards Allowed, Rushing, Game
25vs Eagles12/02/51	-29vs Rams10/11/42
21vs Bills	-12vs Eagles
Fewest First Downs Allowed, Passing, Season	Most Yards Allowed, Rushing, Season
34	2,536
391945	2,5241980
Most First Downs Allowed, Passing, Season	Most Yards Allowed, Rushing, Game
223	382vs Bears
207	370VS Eagles
Most First Downs Allowed, Passing, Game	Fewest Rushing Attempts Allowed, Season
24vs Saints09/11/94	247
24vs Eagles09/17/89	3291933
Front Flort Danier Allered I Donalds Conserve	Francis Dealth a Assessment Allerta I Comp
Fewest First Downs Allowed, Penalty, Season 3	Fewest Rushing Attempts Allowed, Game 6vs Cardinals
J	9Two times(Last: vs Seahawks, 12/23/89)
Most First Downs Allowed, Penalty, Season	
36	Most Rushing Attempts Allowed, Season
321996	625
Most First Downs Allowed, Penalty, Game	585
7vs Cowboys	Most Rushing Attempts Allowed, Game
7	64
NET YARDS GAINED RUSHING AND PASSING	
	Fewest Touchdowns Allowed, Rushing, Season
Most Seasons Leading League, Fewest Yards Allowed	3
5	31936
Most Consecutive Seasons Leading League, Fewest Yards Allowed	Most Touchdowns Allowed, Rushing, Season
3*1935-37	261969
	24(Last: 1998)
Fewest Yards Allowed, Season	W. C. II. All In I. C.
1,950	Most Touchdowns Allowed, Rushing, Game 5
Fewest Yards Allowed, Game	Last: vs bills, 11/03/96)
51vs Giants (-1 rush/52 pass)	DACCINO
51vs Giants (1 rush/50 pass)09/27/42	PASSING
	Most Seasons Leading League, Fewest Yards Allowed
Most Yards Allowed, Season	7
6,228	Most Consecutive Seasons Leading League Engat Varia Allamai
	Most Consecutive Seasons Leading League, Fewest Yards Allowed

DEFENSIVE RECORDS

Fewest Yards Allowed, Passing, Season
682
9281935
Fewest Yards Allowed, Passing, Game
-12vs Cardinals11/21/80
-3vs Giants
Most Vanda Allawad Dassing Cassan
Most Yards Allowed, Passing, Season 4,5112012
4,187
2010
Most Yards Allowed, Passing, Game
507vs Cardinals11/10/96
505vs Giants10/28/62
n 11 12 0
Fewest Touchdowns Allowed, Passing, Season
4
5
Most Touchdowns Allowed, Passing, Season
37
351962
Most Touchdowns Allowed, Passing, Game
7vs Eagles10/17/54
7vs Giants
Forwart Dags Attomate Alleged Coccon
Fewest Pass Attempts Allowed, Season 159
162 1933
102
Fewest Pass Attempts Allowed, Game
1vs Giants
8vs Cowboys12/10/00
M (P 40 (All 10
Most Pass Attempts Allowed, Season
602 2007
0022007
Most Pass Attempts Allowed, Game
63vs Bears
62vs Cowboys11/22/12
Fewest Pass Completions Allowed, Season
45
62
Fewest Pass Completions Allowed, Game
0vs Eagles
1
(2000, 10 0121112)
Most Pass Completions Allowed, Season
3932012
3672010
W. D. G. Lit. III. 15
Most Pass Completions Allowed, Game
38
37(Last: vs Cowboys, 11/22/12)

SACKS	
Most Sacks, Season	
66	1084
55	
Fewest Sacks, Season	
18	
19	2006
Most Sacks, Game	
10vs Jaguars	
10at Buccaneers	
9vs Cardinals	12/21/80
Most Opponents Yards Lost Attempting to Pass, Season	1004
529	
424	
424	1900
Most Opponents Yards Lost Attempting to Pass, Game	
99vs Buccaneers	, -,,,,
81VS Browns	10/30/60
Fewest Opponents Yards Lost Attempting to Pass, Season	2006
110	
110	1750
INTERCEPTIONS BY	
Most Seasons Leading League, Interceptions	
3196	54, 71, 83
3196	54, 71, 83
3	
Most Passes Intercepted By, Season 34	1983
Most Passes Intercepted By, Season 34	1983
Most Passes Intercepted By, Season 34	1983
Most Passes Intercepted By, Season 34	1983
3	1983
3	1983 1966 1980
Most Passes Intercepted By, Season 34	1983 1966 1980
3	1983 1966 1980 11/03/35 10/31/83
3	1983 1966 1980 11/03/35 10/31/83
3	1983 1966 1980 11/03/35 10/31/83 2006 2009
3	1983 1966 1980 11/03/35 10/31/83 2006 2009
Most Passes Intercepted By, Season 34	1983 1966 1980 11/03/35 10/31/83 2006 2009 1982
3	1983 1966 1980 11/03/35 10/31/83 2006 2009 1982
Most Passes Intercepted By, Season 34	1983 1966 1980 11/03/35 10/31/83 2006 2009 1982
Most Passes Intercepted By, Season 34	1983 1966 1980 11/03/35 10/31/83 2006 2009 1982 1962-65
Most Passes Intercepted By, Season 34	1983 1966 1980 11/03/35 10/31/83 2006 2009 1982 1962-65
Most Passes Intercepted By, Season 34	1983 1966 1980 11/03/35 10/31/83 2006 2009 1982 1962-65 1973 1965
Most Passes Intercepted By, Season 34	1983 1966 1980 11/03/35 10/31/83 2006 2009 1982 1962-65 1973 1965
Most Passes Intercepted By, Season 34	1983 1966 1980 11/03/35 10/31/83 2006 2009 1982 1962-65 1973 1965
Most Passes Intercepted By, Season 34	1983 1966 1980 11/03/35 10/31/83 2006 2009 1982 1962-65 1973 1965
Most Passes Intercepted By, Season 34	1983 1966 1980 11/03/35 10/31/83 2006 2009 1982 1962-65 1973 1965
Most Passes Intercepted By, Season 34	1983 1966 1980 11/03/35 10/31/83 2006 2009 1982 1962-65 1973 1965 11/29/92 12/18/04

DEFENSIVE RECORDS

Most Yards Returning Interceptions, Both Teams, Game	Most Yards Allowed, Kickoff Returns, Season (since 1940)
206Redskins (23) vs Cardinals (183)11/08/42	1,772
	1,772
Most Touchdowns, Returning Interceptions, Season	Y
5	Lowest Average Allowed, Kickoff Returns, Season (since 1940) 16.3
4	16.8
17/3	10.0
Most Touchdowns, Returning Interceptions, Game	Highest Average Allowed, Kickoff Returns, Season
2vs Steelers12/19/65	28.2
2vs Cowboys11/22/64	27.7
2vs Yanks	
	Most Touchdowns Allowed, Kickoff Returns, Season
Most Touchdowns, Returning Interceptions, Both Teams, Game	2
3Redskins (0) vs Bears (3)12/08/40	
	FUMBLES
PUNT RETURNS	Most Opponents' Fumbles, Season
Fewest Opponents Punt Returns, Season	46
7*	42
14	
	Fewest Opponents' Fumbles, Season
Most Opponents Punt Returns, Season	9
65	9193
52	
	Most Opponents' Fumbles, Game
Fewest Yards Allowed, Punt Returns, Season	9vs Cardinals
34	
391972	Most Opponents' Fumbles Recovered, Season
M (V 1 All 1 D (D)	27
Most Yards Allowed, Punt Returns, Season 7272004	Most Opponents' Fumbles Deserved Come
655	Most Opponents' Fumbles Recovered, Game 8vs Cardinals
0332013	8VS Cardinais
Lowest Avg., Allowed, Punt Returns, Season	Fewest Opponents' Fumbles Recovered, Season
1.9	5
2.1	6Four times(Last: 200
Highest Avg. Allowed, Punt Returns, Season	Most Touchdown Returns, Fumbles Recovered, Game
16.82013	2
14.4	
	TURNOVERS
Most Touchdowns Allowed, Punt Returns, Season	
3	Fewest Opponents Turnovers, Season
3	12
2Multiple times(Last: 2008)	18
VII OU OFF DETUNATE	Most Opponents Turnovers, Season
KICKOFF RETURNS	61
Fewest Opponents Kickoff Returns, Season (since 1940)	55
26	
28	Most Opponent Turnovers, Game
	10vs Cardinals (9 ints/1 fum)
Most Opponents Kickoff Returns, Season (since 1940)	8vs Chargers (6 ints/2 fum)10/31/8
91	
771999	
Fewest Yards Allowed, Kickoff Returns, Season (since 1940)	

INDIVIDUAL RECORDS

*Asterisks indicate NFL records	
SERVICE	
Most Seasons	
20Darrell Green	002
16Monte Coleman	
16Sammy Baugh	
	-
Most Games Played, Career	
295Darrell Green	02
215Monte Coleman1979-	94
205Art Monk	93
Wales and a Maria	
Most Consecutive Games Played, Career	
196Len Hauss	
170Mark Moseley	
163Joe Theismann	85
Most Consecutive Games Started, Career	
192 Len Hauss	.77
172	,,
SCORING	
SCURING	
Most Seasons Leading League, Scoring	
1Chip Lohmiller19	
1Mark Moseley19	
1Sam Baker19	
1Andy Farkas19	139
M (C T I T (II (')	
Most Seasons Leading Team (all consecutive)	0.5
12Mark Moseley	
7	
5Curt Knight1969-	./3
DOINTC	
POINTS	
Most Points, Career	
1,206 Mark Moseley	-86
787Chip Lohmiller1988-	94
540Charley Taylor1964-	.77
W (P.) (0	
Most Points, Season	.02
161Mark Moseley	
149Chip Lohmiller	
144John Riggins19	83
Most Points, No Touchdowns, Season	
161Mark Moseley19	83
149Chip Lohmiller19	
131Chip Lohmiller	
1	
Most Seasons, 100 or More Points	
4Chip Lohmiller1989-	
3Mark Moseley	
2Graham Gano2010-	11
2Shaun Suisham2007-	-08
2Brett Conway1999, 20	01
2Curt Knight1971, 19	73

Most Points, Rookie Season	
118Scott Blanton	1996
105Charlie Gogolak	1966
97Chip Lohmiller	1988
Most Points, Game	
24Larry Brown vs Eagles (4 TDs)	12/16/73
24Dick James vs Cowboys (4 TDs)	
20Andy Farkas vs Rams (3 TDs, 2 PATs)	
20Andy Farkas vs Rams (5 1Ds, 2 PA1s)	09/25/38
Most Consecutive Games Scoring	
92Chip Lohmiller	
91Mark Moseley	1980-86
70Mark Moseley	1974-78
TOUCHDOWNS	
TOUCHDOWNS	
Most Seasons Leading League, Touchdowns	
1Stephen Davis	
1Terry Allen	
1George Rogers	
1John Riggins	1983
1Larry Brown	1973
1Richard Todd	1940
1Cliff Battles	1937
Most Seasons Leading Team	
5Clinton Portis	2004-08
5John Riggins	
5Hugh Taylor194	
4Stephen Davis	
4Gary Clark	
4Larry Brown	
4Charley Taylor	
4Bobby Mitchell	
4Andy Farkas	
·	
Most Consecutive Seasons Leading Team	
5Clinton Portis	
4Stephen Davis	
4Larry Brown	
4Charley Taylor	
4Bobby Mitchell	1962-65
Most Touchdowns, Career	
90Charley Taylor	1964-77
85John Riggins1976-7	
65Art Monk	
Mark Torontal January Constru	
Most Touchdowns, Season	1002
24John Riggins	
21Terry Allen	
10	1700
Most Touchdowns, Rookie, Season	2012
13Alfred Morris	
10Charley Taylor	
8Skip Hicks	
8Charlie Brown	1982

Most Touchdowns, Game	Most Two-Point Conversions, Career
4Larry Brown vs Eagles	3Chris Cooley
4Dick James vs Cowboys	2Darnerien McCants
3, Multiple times(Last: Darrel Young vs Chargers, 11/3/13)	2Stephen Davis
5, Multiple times (Last. Darret foung vs Chargers, 11/5/15)	2
Most Consecutive Games Scoring Touchdowns	Most Two-Point Conversions, Season
13George Rogers	2Darnierian McCants
	ZDat illet fall McCalits
13John Riggins	Most Two-Point Conversions, Game
	1Multiple times (Last: Robert Griffin III vs Eagles, 11/17/13)
POINTS AFTER TOUCHDOWN	1
Most Seasons Leading League, PATs	
	FIELD GOALS
1	Most Seasons Leading League
1Riley Smith	4Mark Moseley
1Riley Silliui1937	41970-77, 79, 82
Most (Wishing) DATe Attempted Consen	Most Consecutive Seasons Leading League
Most (Kicking) PATs Attempted, Career	2Chip Lohmiller
442Mark Moseley	
267Chip Lohmiller	2Mark Moseley
176Curt Knight	M (C T 1: 75 (11 (:)
No. of William Control of the Contro	Most Seasons Leading Team (all consecutive)
Most (Kicking) PATs Attempted, Season	12Mark Moseley
63Mark Moseley	7
56	5
51Mark Moseley1984	
	Most Field Goals Attempted, Career
Most (Kicking) PATs Attempted, Game	397Mark Moseley
10*	245
	175Curt Knight1969-73
Most (One-Point) PATs, Career	
417Mark Moseley	Most Field Goals Attempted, Season
262Chip Lohmiller	49*Curt Knight
172Curt Knight	47Mark Moseley
	43Chip Lohmiller
Most (One-Point) PATs, Season	
62Mark Moseley	Most Field Goals Attempted, Game
56Chip Lohmiller1991	7
49Brett Conway	6Graham Gano vs Titans11/21/10
	6Brett Conway vs Giants11/21/99
Most (One-Point) PATs, Game	6
9*Charlie Gogolak vs Giants11/27/66	6
8	610/26/80
8Dick Poillon vs Yanks	611/14/71
Most Consecutive (Kicking) PATs	Most Field Goals, Career
213Chip Lohmiller	263Mark Moseley1974-86
	175Chip Lohmiller1988-94
Highest (Kicking) PAT Percentage, Career (min. 200 PATs)	101Curt Knight1969-73
98.1Chip Lohmiller (262-267)1988-94	
94.6Mark Moseley (417-441)1974-86	Most Field Goals, Season
	33Mark Moseley1983
Most (Kicking) PATs, No Misses, Season	31Graham Gano2011
56Chip Lohmiller1991	31Chip Lohmiller1991
41Chip Lohmiller1990	30Chip Lohmiller
41	30Chip Lohmiller1990
•	
Most (Kicking) PATs, No Misses, Game	Most Field Goals, Rookie, Season
811/10/91	26Scott Blanton1996
7Nick Novak vs 49ers10/23/05	22Charlie Gogolak1966
7Mark Moseley vs Giants	19Chip Lohmiller
	1

Most Field Goals, Game	
5Shaun Suisham vs Jets	SAFETIES
5Chip Lohmiller vs Vikings	
5Chip Lohmiller vs Eagles	
5Chip Lohmiller vs Bills	
5Mark Moseley vs Saints	
5	
5Curt Knight vs Bears11/14	
5Curt Knight vs Oilers10/10	
	1Multiple players (Last: Kedric Golston vs Vikings, 12/23/07)
Most Field Goals, One Quarter	
4*Curt Knight vs Giants (2nd)11/15	RUSHING - ATTEMPTS
	MUSITING ATTEMITIS
Most Consecutive Games Scoring Field Goals	Most Seasons Leading Team, Attempts
28Chip Lohmiller1988	-90 61969-74
15Mark Moseley1976	-77 5Clinton Portis
·	5John Riggins1978-79, 1982-84
Most Consecutive Field Goals	
23Mark Moseley1981	-82 Most Consecutive Seasons Leading Team, Attempts
18Kai Forbath2013	
17Kai Forbath2	
14Graham Gano2	
14Chip Lohmiller1990	
141770	Most Attempts, Career
Most Consecutive Field Goals Made to Start a Career	1,988John Riggins1976-79, 1981-85
17*Kai Forbath	
1/Kai Fordatii	
r (P.110.1	1,530Larry Brown1969-76
Longest Field Goal	
59Graham Gano vs. 49ers11/06	
57Steve Cox vs Seahawks09/28	
56Chip Lohmiller vs Colts12/22	
	352Clinton Portis
Highest Field Goal Percentage, Career (min. 100 FGA)	
80.2Shaun Suisham (81/101)2006	-09 Most Attempts, Rookie, Season
71.4Chip Lohmiller (175/245)1988	-94 335Alfred Morris
66.2Mark Moseley (263/397)1974	-86 235Mike Thomas
	233Reggie Brooks1993
Highest Field Goal Percentage, Season (min. 20 FGA)	
95.2Mark Moseley (20/21)	982 Most Attempts, Game
85.7Shaun Suisham (18/21)	
82.9Shaun Suisham (29/35)	
02.7	38Stephen Davis vs Cardinals01/06/02
Most Field Cools, No Misses, Come	38Jamie Morris vs Eagles
Most Field Goals, No Misses, Game	
5Shaun Suisham vs Jets	/00
5Chip Lohmiller vs Vikings	
5Chip Lohmiller vs Bills12/30	790
Most Field Cools 50 on Mone Vanda Consen	Most Seasons Leading League, Yards Gained, Rushing
Most Field Goals, 50 or More Yards, Career	1Larry Brown
12Mark Moseley	
9Chip Lohmiller	
5Brett Conway	002 1Cliff Battles
Most Field Goals 50 or Mora Vards Sassan	Most Varde Cainad Dushing Caraca
Most Field Goals, 50 or More Yards, Season	Most Yards Gained, Rushing, Career
4Graham Gano	. 66
4Mark Moseley	
3Brett Conway	· · · · · · · · · · · · · · · · · · ·
3Chip Lohmiller1	990 5,790Stephen Davis
Most Field Coals 50 or More Vonds Come	
Most Field Goals, 50 or More Yards, Game	

2......Four times (Last: Brett Conway, vs Bears, 10/31/99)

Most Seasons, 1,000 or More Yards Rushing	Longest Run From Scrimmage
42004-05, 2007-08	88Billy Wells vs Cardinals
4John Riggins1978-79, 1983-84	85Reggie Brooks vs Eagles
3Stephen Davis	80Rob Goode vs Packers
3	00
Most Consecutive Seasons, 1,000 or More Yards Rushing	RUSHING - AVERAGE GAIN
3Stephen Davis	
2Alfred Morris	Highest Average Gain, Rushing, Career (min. 750 att.)
2Clinton Portis	4.58Alfred Morris (783-3,589)2012-14
2Clinton Portis	4.19Stephen Davis (1,383-5,790)1996-2002
2Terry Allen1995-96	4.18Cliff Battles (839-3,511)
2Earnest Byner	
2George Rogers	Highest Average Gain, Rushing, Season (min. 100 att.)
2John Riggins	6.79Robert Griffin III (120-815)2012
2John Riggins	5.42Frank Atkins (147-797)
	5.41Don Bosseler (119-644)
Most Yards Gained, Rushing, Season	
1,613Alfred Morris	Highest Average Gain, Rushing, Game (min 10 att.)
1,516 Clinton Portis	11.9Stephen Davis (12-143) vs Bears10/31/99
1,487Clinton Portis2008	10.6Robert Griffin III (13-138) vs Vikings10/14/12
	10.5Johnny Olszewski (18-190) vs Browns11/15/59
Most Yards Gained, Rushing, Rookie, Season	·
1,613 Alfred Morris	DUCHING TOUGHDOWNS
1,063Reggie Brooks	RUSHING - TOUCHDOWNS
919Mike Thomas	Most Seasons Leading League, Touchdowns, Rushing
	1Stephen Davis
Most Yards Gained, Rushing, Game	1Terry Allen
221Gerald Riggs vs Eagles	1George Rogers
215Cliff Battles vs NYG	1John Riggins
206 George Rogers vs Cardinals	1Rob Goode
204 Timmy Smith vs Broncos	1Andy Farkas
20401/31/00	1
Most Games, 200 or More Yards Rushing, Career (Regular Season)	1Oili Datties
1	Most Seasons Leading Team, Touchdowns, Rushing
1Gerald Riggs	7John Riggins
1Gerald Riggs	5Clinton Portis
1Cliff Battles	
11932-3/	4Stephen Davis
Mart Carray 200 and Marry Vanda Baraking Carray	4
Most Games, 200 or More Yards Rushing, Season	M (C) (C) T I T T T II D I
1Alfred Morris	Most Consecutive Seasons Leading Team, Touchdowns, Rushing
1Gerald Riggs	5
1George Rogers	5John Riggins
1Cliff Battles	4Stephen Davis
	41970-73
Most Games, 100 or More Yards Rushing, Career (Regular Season)	
26Clinton Portis	Most Touchdowns, Rushing, Career
19John Riggins1976-79, 81-85	79John Riggins
191969-76	46Clinton Portis
181996-2002	45Stephen Davis
	371995-98
Most Games, 100 or More Yards Rushing, Season	351970-73
9Clinton Portis2005	
7Alfred Morris2012	Most Touchdowns, Rushing, Season
7Rob Goode1951	24John Riggins
	211996
Most Consecutive Games, 100 or More Yards Rushing	18George Rogers
5	
5Ladell Betts2006	Most Touchdowns, Rushing, Rookie, Season
5Clinton Portis	13Alfred Morris
5Rob Goode	8Skip Hicks
1771	7Don Bosseler
	,

Most Touchdowns, Rushing, Game		Highest Passer Rating, Rookie, Season (min. 150 at	
3Darrel Young vs Chargers		102.4*Robert Griffin III	
3Roy Helu, Jr. vs Bears		76.5Jason Campbell	
3Alfred Morris vs Cowboys		71.8 Patrick Ramsey	200
3Clinton Portis vs 49ers			
3Stephen Davis vs Rams		PASSING - ATTEM	PTS
3Stephen Davis vs Jets			
3Stephen Davis vs Giants		Most Seasons Leading League, Attempts, Passing	100= 10 1= 1
3Skip Hicks vs Eagles		4Sammy Baugh	
3Terry Allen vs Colts		3Sonny Jurgensen	1966-67, 6
3Terry Allen vs Giants		Mark Commention Comment and its allowed Additions	A. Danima
3Gerald Riggs vs Bengals		Most Consecutive Seasons Leading League, Attemp	-
3Earnest Byner vs Dolphins		2Sonny Jurgensen	
3John Riggins vs Lions		2Sammy Baugh	1947-4
Otis Wonsley vs Lions		Most Passes Attempted, Career	
3Reggie Evans vs Lions		3,602 Joe Theismann	1974-8
3John Riggins vs Cardinals		3,155Sonny Jurgensen	
3Ray McDonald vs Saints		2,995Sammy Baugh	
3Dick James vs Cowboys		2,773Outility Budgit	
3Don Bosseler vs Eagles		Most Passes Attempted, Season	
3Andy Farkas vs Bears		541Jay Schroeder	198
3Andy Farkas vs Dodgers		519Brad Johnson	
3Andy Farkas vs Rams		509Trent Green	
3Cliff Battles vs Giants			
		Most Passes Attempted, Rookie, Season	
Most Consecutive Games Rushing for Touchdowns		393Robert Griffin III	201
13George Rogers	1985-86	375Norm Snead	196
13John Riggins	1982-83	265Heath Shuler	199
10Terry Allen	1995-96		
		Most Passes Attempted, Game	
PASSING - PASSER RA	TING	58Jay Schroeder vs 49ers	
		54Jason Campbell vs Cowboys	
Most Seasons Leading League, Passer Rating		54Trent Green vs Cardinals	
6*Sammy Baugh19		54 Mark Rypien vs Cowboys	11/22/9
2Sonny Jurgensen	1967, 69		
f (C) Y II M D D (I		PASSING - COMPLET	ΓIONS
Most Seasons Leading Team, Passer Rating	1025 42 1045 51		
14Sammy Baugh		Most Seasons Leading League, Completions	1025 42 45 45 4
8Joe Theismann		5Sammy Baugh	
8Sonny Jurgensen	1964-70, 74	4Sonny Jurgensen	1961, 66-6/, 6
Most Consecutive Seasons Leading Team, Passer Ratin	nα	Most Consecutive Seasons Leading League, Comple	otions
8Joe Theismann		2Sonny Jurgensen	
7Sonny Jurgensen		2Sammy Baugh	
7Sammy Baugh		Zoutility Daugit	
7Sammy Baugh		Most Seasons Leading Team, Completions	
, outility Duugit		13Sammy Baugh	1937-38, 40-43, 45-5
Highest Passer Rating, Career (min. 1500 att.)		8Joe Theismann	
85.0Sonny Jurgensen	1964-74	7Billy Kilmer	
82.3Jason Campbell		7Sonny Jurgensen	
80.2Mark Rypien		77 8	
77.4Joe Theismann		Most Consecutive Seasons Leading Team, Complete	ions
		8Joe Theismann	
Highest Passer Rating, Season (min. 150 att.)		7Billy Kilmer	
109.9Sammy Baugh	1945	7Sonny Jurgensen	
102.4Robert Griffin III		7Sammy Baugh	
97.9Mark Rypien			
		Most Passes Completed, Career	
		2,044Joe Theismann	
		1,831Sonny Jurgensen	1964-7
		1 (00 D 1	1005 5

Most Passes Completed, Season	Most Yards Gained, Passing, Career
327Jason Campbell2009	25,206 Joe Theismann
316Brad Johnson1999	22,585Sonny Jurgensen
315Jason Campbell	21,886Sammy Baugh
Most Passes Completed, Rookie, Season	Most Seasons, 3,000 or More Yards Passing
258Robert Griffin III	3
172Norm Snead	3Joe Theismann
120Heath Shuler1994	3Sonny Jurgensen1966-67, 69
Most Passes Completed, Game	Most Yards Gained, Passing, Season
33Jason Campbell vs Cowboys11/18/07	4,109 Jay Schroeder
32Robert Griffin III vs Lions	4,005 Brad Johnson
32Brad Johnson vs 49ers12/26/99	3,768 Mark Rypien
32John Friesz vs Giants	**
32Sonny Jurgensen vs Browns11/26/67	Most Yards Gained, Passing, Rookie, Season
	3,200Robert Griffin III
Most Consecutive Passes Completed	2,337 Norm Snead
22Mark Brunell vs Texans	1,658 Heath Shuler
DACCING COMPLETION DOT	Most Yards Gained, Passing, Game
PASSING - COMPLETION PCT.	471Brad Johnson vs 49ers
Most Seasons Leading League	446 Sammy Baugh vs Yanks
7Sammy Baugh	442Mark Rypien vs Falcons11/10/9
Most Consecutive Seasons Leading League	Most Games, 400 or More Passing Yards, Career
3Sammy Baugh1947-49	2Mark Rypien
, 0	2Sonny Jurgensen
Highest Completion Percentage, Career (min. 1,500 att.)	
61.2Jason Campbell2005-09	Most Games, 400 or More Passing Yards, Season
58.2Sonny Jurgensen1964-74	1Multiple times(Last: Donovan McNabb, 2010
56.7Joe Theismann1974-85	
56.5Sammy Baugh1937-52	Most Games, 300 or More Yards Passing, Career
	15Sonny Jurgensen1964-74
Highest Completion Percentage, Season (min. 150 att.)	14Joe Theismann
70.33Sammy Baugh (128-182)1945	10Mark Rypien1987-93
65.65Robert Griffin III (258-393)2012	
64.49Jason Campbell (327-507)2009	Most Games, 300 or More Yards Passing, Season 5Mark Rypien1989
Highest Completion Descentage Realtie Seesan	5Jay Schroeder
Highest Completion Percentage, Rookie, Season 65.7Robert Griffin III2012	5Sonny Jurgensen
53.1Jason Campbell	5
	Most Consecutive Games, 300 or More Yards Passing, Season
51.5Patrick Ramsey	3Robert Griffin III
Highest Completion Percentage, Game (min. 20 att.)	3Sonny Jurgensen
88.9Mark Brunell vs Texans (24-27)09/24/06	J
	Longest Pass Completion (all TDs)
PASSING - YARDS GAINED	99*Sonny Jurgensen (to Allen) vs Bears09/15/68
	99*George Izo (to Mitchell) vs Browns09/15/63
Most Seasons Leading League, Yards Gained, Passing, Passing	99*Frank Filchock (to Farkas) vs Steelers10/15/39
4 Sammy Baugh	
3Sonny Jurgensen1966-67, 69	PASSING - AVERAGE GAIN
Most Consecutive Seasons Leading League, Yards Gained, Passing, Passing	Most Seasons Leading League, Average Gain, Passing
2Sonny Jurgensen1966-67	3Sammy Baugh
2Sammy Baugh	
Most Seasons Leading Team, Yards Gained, Passing, Passing	Highest Average Gain, Career (1,500 att.) 7.31Sammy Baugh
	7.31Sammy Baugn
13Sammy Baugh	7.22
	7.101904-74
7Billy Kilmer	
7Sonny Jurgensen1964-70	

Highest Average Gain, Season (150 att.)	PASSING - HAD INTERCEPTED
9.17Sammy Baugh1945	
9.03Eddie LeBaron	Most Consecutive Passes Attempted, No Interceptions
8.47Mark Rypien1991	271Jason Campbell2007-08
	162Joe Theismann
Highest Average Gain, Rookie, Season	146Brad Johnson1999
8.14Robert Griffin III	
7.22Al Dorow1954	Most Passes Had Intercepted, Career
	203Sammy Baugh
Highest Average Gain, Game (20 att.)	138Joe Theismann
18.58*Sammy Baugh vs Yanks (24 att-446 yds)10/31/48	116Sonny Jurgensen1964-74
	Mark Danner IV. 1 Latermark 1 Comme
PASSING - TOUCHDOWNS	Most Passes Had Intercepted, Season
	27Norm Snead
Most Seasons Leading League, Touchdowns, Passing	23Sammy Baugh
2Sammy Baugh	22Jay Schroeder
2Frank Filchock	22Norm Snead
	22Norm Snead
Most Seasons Leading Team	
13Sammy Baugh	Most Passes Had Intercepted, Game
8Joe Theismann	6Jay Schroeder vs Giants
8Sonny Jurgensen1964-70, 74	6Sammy Baugh vs Giants11/11/51
Most Consecutive Seasons Leading Team	Most Attempts, No Interceptions, Game
8	50Doug Williams vs Giants
7Sonny Jurgensen	John Doug Williams vs Glants
7Sammy Baugh	Most Seasons Leading League, Lowest Percentage,
/	Passes Had Intercepted
Most Touchdown Passes, Career	5*
187Sammy Baugh	5
179Sonny Jurgensen	Lowest Percentage, Passes Had Intercepted, Career (min. 1,000 att.)
160Joe Theismann	2.3Jason Campbell
100	3.4Mark Rypien
Most Touchdown Passes, Season	3.6Jay Schroeder
31Sonny Jurgensen	3.8Joe Theismann
29Joe Theismann	3.6
28Mark Rypien	Lawart Darcontage Darcon Had Intercented Season (min 150 ett.)
**	Lowest Percentage, Passes Had Intercepted, Season (min. 150 att.)
28Sonny Jurgensen	1.19Jason Campbell (6-506)
M-4 T 1 1 D1: C	1.27Robert Griffin III (5-393)
Most Touchdown Passes, Rookie, Season	1.54Mark Brunell (4-250)
20Robert Griffin III	I ADA OCD HAIL A LD 11 C
14Eddie LeBaron	Lowest Pct. Of Passes Had Intercepted, Rookie, Season
11Norm Snead1961	1.3Robert Griffin III
	3.5Patrick Ramsey2002
Most Touchdown Passes, Game	4.2Sammy Baugh
6Mark Rypien vs Falcons11/10/91	
6Sammy Baugh vs Cardinals11/23/47	PASSING - TIMES SACKED
6Sammy Baugh vs Dodgers10/31/43	
	Most Times Sacked, Career
Most Games, Four or More Touchdown Passes, Career	340Joe Theismann
9Sonny Jurgensen	160Sonny Jurgensen
5Mark Rypien	117Billy Kilmer1971-78
Most Cames Four or More Touchdown Decese Cases	Most Times Secked Seesen
Most Games, Four or More Touchdown Passes, Season	Most Times Sacked, Season
2 Conny Jurganean 1074 77	40 Trant Cross
3Sonny Jurgensen	49Trent Green
	48Joe Theismann
Most Consecutive Games, Touchdown Passes	
Most Consecutive Games, Touchdown Passes 23	48Joe Theismann
Most Consecutive Games, Touchdown Passes	48Joe Theismann
Most Consecutive Games, Touchdown Passes 23	48Joe Theismann

PASS RECEPTIONS	Most Consecutive Seasons Leading Team, Yards Gained, Receiving
	6Santana Moss
Most Seasons Leading League, Receptions	6Hugh Taylor
2	4Gary Clark1989-9
	4
Most Seasons Leading Team, Receptions	4Bobby Mitchell
8	
6Santana Moss	Most Yards Gained, Pass Receiving, Career
6	12,026Art Monk
6Hugh Taylor1949-54	9,110 Charley Taylor
	8,742Gary Clark
Most Consecutive Seasons Leading Team, Receptions	Was a see way to be a see
6Santana Moss	Most Seasons, 1,000 or More Yards, Pass Receiving
6Hugh Taylor	5
4	5
4	3
4Bobby Mitchell	3Henry Ellard1994-9
Most Pass Receptions, Career	Most Yards Gained, Pass Receiving, Season
888Art Monk1980-93	1,483Santana Moss200
649Charley Taylor1964-77	1,436Bobby Mitchell
571Santana Moss	1,397Henry Ellard199
Most Seasons, 50 or More Pass Receptions	Most Yards Gained, Pass Receiving, Rookie, Season
91980-81, 84-86, 88-91	926Gary Clark
7	814Charley Taylor
6Santana Moss	797Art Monk
6Bobby Mitchell	,,,,,,,,,,,,,,,,,,,,,,,,,,,,,,,,,,,,,,,
5 Table 1 Tabl	Most Yards Gained, Pass Receiving, Game
Most Pass Receptions, Season	255Anthony Allen vs Cardinals (7 rec)
113Pierre Garçon2013	241Gary Clark vs Giants (11)10/27/8
106Art Monk	230 Art Monk vs Bengals (13)
93Santana Moss	<i>g</i> (, ,
	Most Games, 100 or More Yards Pass Receiving, Career
Most Pass Receptions, Rookie, Season	36Art Monk
72Gary Clark1985	28Gary Clark1985-9
58Art Monk	23
53	23Bobby Mitchell
	, and the second
Most Pass Receptions, Game	Most Games, 100 or More Yards Pass Receiving, Season
14Roy Helu, Jr. vs 49ers (105 yds)	7Bobby Mitchell
13Art Monk vs Lions (168 yds)11/04/90	6Art Monk
13Kelvin Bryant vs Giants (130 yds)	6Art Monk
13Art Monk vs Bengals (230 yds)12/15/85	6Bobby Mitchell196
Most Consecutive Games, Pass Receptions	Most Consecutive Games, 100 or More Yards Pass Receiving
164Art Monk	3Art Monk (weeks 9-11)
	3Art Monk (weeks 13-15)198
RECEIVING - YARDS GAINED	Longest Pass Reception (all TDs)
Most Seasons Leading League, Yards Gained, Receiving	99*Gerry Allen (from Jurgensen) vs Bears09/15/6
2Bobby Mitchell	99*Bobby Mitchell (from Izo) vs Browns
	99*
Most Consecutive Seasons Leading League, Yards Gained, Receiving	
2Bobby Mitchell1962-63	RECEIVING - AVERAGE GAIN
Mark Community of the C	
Most Seasons Leading Team, Yards Gained, Receiving	Highest Average Gain, Career (min. 200 rec.)
8	19.24 Hugh Taylor
6Santana Moss	18.19 Henry Ellard
6	16.52Bobby Mitchell
6Hugh Taylor1949-54	

Highest Average Gain, Season (min. 24 rec.)	Most Consecutive Games, Receiving Touchdown
23.44Hugh Taylor1952	6Santana Moss2007-08 (includes playoffs)
21.56 Charlie Brown	6Bobby Mitchell1964
21.36 Hugh Taylor	5Charlie Brown
Highest Average Gain, Game (min. 3 rec.)	VADDS EDOM SCDIMMACE
50.75Gary Clark vs Falcons (4/208)11/10/91	YARDS FROM SCRIMMAGE
49.33 Charley Taylor vs Rams (3/148)	Most Scrimmage Yards, Career
48.33 Andy Farkas vs Cardinals (3/145)11/19/39	12,358Art Monk1980-93
	10,628 Charley Taylor
RECEIVING - TOUCHDOWNS	8,796Gary Clark1985-92
Most Seasons Leading Team	Most Scrimmage Yards, Season
7Gary Clark1985-87, 89-92	1,732Clinton Portis
7Hugh Taylor1947, 49-54	1,705Clinton Portis
5Santana Moss	1,690Alfred Morris
5	
	Most Scrimmage Yards, Rookie, Season
Most Consecutive Seasons Leading Team	1,690 Alfred Morris
6Hugh Taylor1949-54	1,569 Charley Taylor
4Gary Clark1989-92	1,402Mike Thomas
4	
4Bobby Mitchell1962-65	Most Scrimmage Yards, Game
	255Larry Brown vs Eagles
Most Touchdowns, Career	
79	INTERCEPTIONS BY
65Art Monk	
60Jerry Smith	Most Seasons Leading League, Interceptions By
	1Barry Wilburn1987
Most Touchdowns, Season	1Mark Murphy
12Ricky Sanders1988	1Paul Krause
12Jerry Smith1967	1Dan Sandifer
12Charley Taylor1966	1Sammy Baugh
12Hugh Taylor1952	
	Most Seasons Leading Team, Interceptions By
Most Touchdowns, Rookie, Season	4Sammy Baugh
8Charlie Brown	3Multiple players(Last: DeAngelo Hall, 2009-11)
6	
6Hugh Taylor1947	Most Consecutive Seasons Leading Team, Interceptions By
	3DeAngelo Hall
Most Touchdowns, Game	3Fred Smoot
3Santana Moss vs Jaguars	3Norb Hecker
3Santana Moss vs Giants	3Sammy Baugh
3	M (C I I T
3	Most Seasons Leading Team
3Michael Westbrook vs Cardinals	4DeAngelo Hall
3	3Fred Smoot
3	3Darrell Green
3Art Monk vs Colts	3
3	3Vernon Dean
3Jean Fugett vs 49ers	3Ken Houston
3Larry Brown vs Eagles	3Brig Owens
3Jerry Smith vs Cowboys	3Paul Krause
3	3Norb Hecker
3Jerry Smith vs Rams	3Sammy Baugh1942-43, 45
3Hugh Taylor vs Cardinals	Most Interceptions By Comme
3Hugh Taylor vs Giants	Most Interceptions By, Career
3Hugh Taylor vs Cardinals	54Darrell Green
3Hugh Taylor vs Colts	36Brig Owens
3Hal Crisler vs Bulldogs	31Sammy Baugh
3Hugh Taylor vs Eagles09/28/47	

Most Interceptions By, Season		2Vernon Dean	198
13Dan Sandifer	1948	2Dale Hackbart	
12Paul Krause		2Dan Sandifer	
11Sammy Baugh		2Pug Rentner	
Most Interceptions By, Rookie, Season		Most Touchdowns, Rookie, Season	
13Dan Sandifer	1948	2Dan Sandifer	194
12Paul Krause		2	
7Brig Owens		Most Touchdowns, Game	
7Jim Kerr		2*Dan Sandifer vs Yanks	10/31/4
Most Interceptions By, Game			
4*DeAngelo Hall vs. Bears	10/24/10	PUNTING	
4*Dan Sandifer vs Yanks		Most Punts, Career	
4*Sammy Baugh vs Lions		896Mike Bragg	1968-7
1		388Matt Turk	
Most Consecutive Games, Passes Intercepted By		338Pat Richter	
7Paul Krause	1964	338Sammy Baugh	
6Barry Wilburn		336Sammy Daugh	1737-3
6Lemar Parrish		Most Dunta Sesson	
0Lemar Parrish	19/8-/9	Most Punts, Season	200
		103Tom Tupa	
INTERCEPTIONS - YARDS (GAINED	103Mike Bragg	
Most Yards Gained, Career		93Matt Turk	199
686Brig Owens	1966-72	Most Punts, Rookie, Season	
631 Darrell Green		76Mike Bragg	196
491Sammy Baugh		74Matt Turk	
27 2		54 Doug Elmore	
Most Yards Gained, Season			
258 Dan Sandifer		Most Punts, Game	
168George Cheverko		14Sammy Baugh vs Eagles	11/05/3
165Brig Owens	1966	Longest Punt	
Most Yards Gained, Rookie, Season		85Sammy Baugh vs Eagles	12/01/4
258Dan Sandifer	1948	81 Sammy Baugh vs Lions	
165Brig Owens		77Tress Way vs Giants	
140 Paul Krause		77Steve Cox vs Bills	
W . W . L . C . L . C			
Most Yards Gained, Game	00/00/00	PUNTING - AVERAGE YAR	LDAGE
110Jim Steffen vs Cowboys			
103Brad Edwards vs Cardinals		Highest Average, Punting, Career (min. 250 punts)	400= =
100Barry Wilburn vs Vikings	12/26/87	45.10Sammy Baugh	
- (411		43.77 Matt Turk	
Longest Return (All TDs)		41.96Pat Richter	1963-7
100 Barry Wilburn vs Vikings			
93Dick Poillon vs Eagles		Highest Average, Punting, Season (min. 30 punts)	
92DeAngelo Hall vs. Bears		51.40*Sammy Baugh	
92Andre Collins vs Buccaneers	12/04/94	48.73 Sammy Baugh	
		48.24Sammy Baugh	194
INTERCEPTIONS - TOUCHI	DOWNS	Highest Avg., Punting, Rookie, Season	
Most Touchdowns, Career		43.26 Mike Bragg	196
6Darrell Green	1983-2002	42.43 Matt Turk	
3DeAngelo Hall		42.16Eddie LeBaron	
3Monte Coleman			
3Andre Collins		Highest Average, Punting, Game (min. 4 punts)	
3Brig Owens		59.40 Sammy Baugh vs Lions (5-297)	10/27/4
3Mike Bass		2 2 2 2 2 2 2 2 2 2 2 2 2 2 2 2 2 2 2	
W 4T 11 6			
Most Touchdowns, Season 2DeAngelo Hall	2012		
2		The state of the s	

PUNTING - NET YARDAGE	Most Punt Returns, Career
I MINIMU INEI IARDAGE	317Brian Mitchell
Since 1976	212Mike Nelms
	129Antwaan Randle El
Highest Net Average, Punting, Career (min. 250 att.)	
38.3Matt Turk1995-99	Most Punt Returns, Season
	57Eddie Brown
Highest Net Average, Punting, Season	53Larry Jones
39.2Matt Turk1997	49Mike Nelms
39.2Matt Turk1996	
39.0Sav Rocca2011	Most Punt Returns, Rookie, Season
39.0Matt Turk	48Mike Nelms
	42Tony Green
Highest Net Punting Average, Rookie, Season	38Brandon Banks2010
37.7Matt Turk	
33.3Jeff Hayes1982	Most Punt Returns, Game
	11*Eddie Brown vs Buccaneers
Highest Net Average, Punting, Game (min. 4 att.)	10Mike Nelms vs Saints
55.5Tress Way vs Giants09/25/14	9Mike Nelms vs Cardinals12/21/80
49.8Matt Turk vs Broncos09/27/98	
48.0Reggie Roby vs Buccaneers	FAIR CATCHES
	Most Fair Catches, Career
PUNTING - HAD BLOCKED	151Brian Mitchell
	1511990-99
Most Punts Had Blocked, Career	Mart Frie Catalan Conne
8Mike Bragg	Most Fair Catches, Season
7Sammy Baugh	24Brian Mitchell
4Kelly Goodburn1990-93	23Brian Mitchell
	21Antwaan Randle El
Most Punts Had Blocked, Season	21Brian Mitchell
3Kelly Goodburn	Most Fair Catalage Come
3Sammy Baugh	Most Fair Catches, Game 5Andre Roberts at Cardinals
PUNTING - INSIDE 20	5Antwaan Randle El vs Steelers
Since 1976	5
Since 1770	DIINT DETLIDNG - VADDS CAINED
Most Punts Inside the 20, Career	PUNT RETURNS - YARDS GAINED
134Matt Turk	Most Seasons Leading League, Yards Gained, Punt Returns
79Mike Bragg (stat not tracked until 1976)1968-79	1Eddie Brown1976
76Sav Rocca	1Bert Zagers1957
	1Andy Farkas
Most Punts Inside the 20, Season	, '
33Matt Turk	Most Seasons Leading Team, Yards Gained, Punt Returns
32Matt Turk	9Brian Mitchell
30Tom Tupa	5Mike Nelms1980-84
2001	5Rickie Harris1965-69
Most Punts Inside the 20, Game	5Dick James1959-63
5(Last: Hunter Smith, 10/10/10)	
(2400 114110 011111, 10, 10, 10)	Most Yards Gained, Punt Returns, Career
DILLIE DETLIDAG	3,476Brian Mitchell
PUNT RETURNS	1,948 Mike Nelms
Most Seasons Leading League, Punt Returns	1,150 Eddie Brown
1Eddie Brown	17/3 //
1Larry Jones	Most Yards Gained, Punt Returns, Season
1Steve Bagarus	646Eddie Brown
1	600Brian Mitchell
11945	506Brian Mitchell
Most Seasons Leading Team (all consecutive)	200 mmm printi priceren
widel seasons leading leam (an consecutive)	

Most Yards Gained, Punt Returns, Rookie, Season		2Dan Sandifer	1948-49
487Mike Nelms	1980	1Brandon Banks	
443Tony Green	1978	1Larry Jones	
431Brandon Banks			
		Most Consecutive Seasons Leading League, Kick Returns	
Most Yards Gained, Punt Returns, Game		2Dan Sandifer	1948-49
146Rickie Harris vs Steelers	11/21/65		
142Ted Wilson vs Giants		Most Seasons Leading Team	
118Derrick Shepard vs Cardinals		9Brian Mitchell	1991-99
1		5Mike Nelms	
Longest Punt Return (All TDs)		5Dick James	
96Bill Dudley vs Steelers	12/03/50	C IIIIII Z ZZX) WZZZZZZ	
90Jacquez Green vs Eagles		Most Kickoff Returns, Career	
89Eric Metcalf vs Giants		421Brian Mitchell	1990-99
57ETE TICCON TO GIARCO		222Rock Cartwright	
DIINT DETIIDNE AVC VA	DDACE	175 Mike Nelms	
PUNT RETURNS - AVG. YA	ARDAGE		
Highest Average, Career (min. 40 returns)		Most Kickoff Returns, Season	
13.20 Dick Todd		64Rock Cartwright	
12.81Johnny Williams	1952-53	59Brian Mitchell	
12.11 Andy Farkas	1938-44	58Brian Mitchell	1994
Highort Avoyage Coscon (min 20 veturns)		Most Vickoff Datuma Dookia Sassan	
Highest Average, Season (min. 20 returns)	1052	Most Kickoff Returns, Rookie, Season 46Brandon Banks	2010
15.25Johnny Williams			
14.12 Brian Mitchell		38Mike Nelms	
13.46Eddie Brown	19/6	34Tony Green	19/8
Highest Average, Rookie, Season		Most Kickoff Returns, Game	
15.25Johnny Williams	1952	8Terry Metcalf vs Cardinals	09/20/81
12.16Rickie Harris		, ,	
11.95Steve Bagarus		KICK RETURNS - YARDS GA	INED
Highest Average, Game	4010410=	Most Yards Gained, Kickoff Returns Career	4000 00
39.3Derrick Shepard vs Cardinals		9,586Brian Mitchell	
34.0Pervis Atkins vs Eagles		5,332Rock Cartwright	
33.3Brian Mitchell vs Giants	11/01/92	4,128Mike Nelms	
DUNT DETUDNIC TOLICU	DOUNG	3,949Dick James	1956-63
PUNT RETURNS - TOUCH	DOWNS	Most Yards Gained, Kickoff Returns Season	
Most Touchdowns, Punt Returns, Career		1,541Rock Cartwright	2006
7Brian Mitchell	1990-99	1,478Brian Mitchell	1994
3Rickie Harris	1965-70	1,408Brian Mitchell	1995
3Dick Todd	1939-48		
		Most Yards Gained, Kickoff Returns Rookie, Season	
Most Touchdowns, Punt Returns, Season		1,155 Brandon Banks	
2Brian Mitchell		870 Tony Green	
2Brian Mitchell		810Mike Nelms	1980
2Mike Nelms			
2Bert Zagers		Most Yards Gained, Kickoff Returns Game	
2John Williams	1952	225Herb Mul-Key vs Cardinals	
		213Brandon Banks vs Lions	
Most Touchdowns, Punt Returns, Rookie, Season		189Brian Mitchell vs Chargers	12/06/98
2John Williams			
1Five players(Last: Desmo	ond Howard, 1992)	Longest Kickoff Return (All TDs)	
		102Larry Jones vs Eagles	
Most Touchdowns, Punt Returns, Game		101Brian Mitchell vs Chargers	
1Multiple times(Last: Santana Moss	vs Lions, 10/26/08)	100Rock Cartwright vs Dallas	09/17/06

KICKOFF RETURNS

Most Seasons Leading League, Kick Returns

KICK RETURNS - AVG. YARDAGE	4,743 Dick James	56-6
Most Seasons Leading League, Average Yardage, Kick Returns	Most Yards Returned, Season	
1Mike Nelms	1,930 Brian Mitchell	199
1Eddie Saenz	1,843Brian Mitchell	
1Eddie Saeliz	1,723 Brian Mitchell	
Highart Avarage Caroer (min 40 returns)	1,7 23 mm Ditui vitteleli mm	.177
Highest Average, Career (min. 40 returns)	Most Yards Returned, Game	
28.50Bobby Mitchell	271Brandon Banks vs Lions	31/1
27.87Herb Mul-key	240Brian Mitchell vs Broncos	
25.98Joe Scudero	226Brian Mitchell vs Chargers	
II: -1 (: 20	220	00/ 5
Highest Average, Season (min. 20 returns)		
29.70Mike Nelms	COMBINED KICK RETURNS - TD) S
29.38 Dick James	Most Touchdowns, Career	
29.22 Larry Jones	9Brian Mitchell	00.0
*** 1 · · · · · · · · · · · · · · · · ·		
Highest Average, Rookie, Season	3Rickie Harris	
29.22Larry Jones	3Bert Zagers	
25.96Dale Atkeson	3Dick Todd	
25.59Tony Green	3Andy Farkas	34-4
KICK RETURNS - TOUCHDOWNS	Most Touchdowns, Season	
	2Brian Mitchell	
Most Touchdowns, Career	2Brian Mitchell	
2Brian Mitchell1990-99	2Brian Mitchell	
2Bobby Mitchell1962-68	2Mike Nelms	198
2Eddie Saenz	2Tony Green	197
2Andy Farkas	2Bert Zagers	195
	2Joe Scudero	
Most Touchdowns, Season	2John Williams	
2Eddie Saenz	2Eddie Saenz	
Most Touchdowns, Rookie, Season 1Multiple times(Last: Brandon Banks, 2010) Most Touchdowns, Game 1Many players(Last: Brandon Banks vs Lions, 10/31/10)	1Multiple times(Last: Brandon Banks vs Lions, 10/3	31/10
	Most Fumbles, Career	
COMBINED KICK/PUNT RETURNS	47Sammy Baugh193	
COMBINED RICK/FUNT RETURNS	42Mark Rypien198	
Most Combined Kick/Punt Returns, Career	42Joe Theismann	74-8
738Brian Mitchell1990-99		
386Mike Nelms1980-84	Most Fumbles, Season	
253Dick James	15Sammy Baugh	194
	14Trent Green	199
Most Combined Kick/Punt Returns, Season	14Mark Rypien	198
103Brian Mitchell	13Jason Campbell	
100Larry Jones		
91Mike Nelms	Most Fumbles, Game	
91Eddie Brown	5Patrick Ramsey vs Packers10/2	20/0
71Eddic blowii	James Turier Turisey vo Lucreto	20,0
Most Combined Kick/Punt Returns, Game 12Eddie Brown vs Buccaneers (11/1)10/09/77	FUMBLES RECOVERED	
12Larry Jones vs Cowboys (P-6/K-6)12/13/75	Most Fumbles Recovered, Career, Own and Opponents'	
	21Sammy Baugh	37_5
11	16Brad Dusek	
11Larry Jones vs Raiders (6/5)11/23/75	16Brad Dusek	
	151910Hte Colenian	/ 2-9
COMBINED KICK RETURNS - YARDS	Most Fumbles Recovered, Season, Own and Opponents'	
	8Donovan McNabb	201
Most Yards Returned, Career		
13,062 Brian Mitchell	7Sammy Baugh	
6,076 Mike Nelms	6Joe Theismann	198

OWN FUMBLES RECOVERED	Most Seasons Leading Team, Net Yards Gained	
	7Brian Mitchell	
Most Own Fumbles Recovered, Career	6Larry Brown	
18Sammy Baugh	4Clinton Portis2004	1-05, 2007-08
16	Mark Commenting Comment and Program	
14Joe Theismann	Most Consecutive Seasons Leading Team	1002.00
Most Own Fumbles Recovered, Season	7Brian Mitchell	
8Donovan McNabb	UEdity Diowit	1505-74
7Sammy Baugh		MOTO
6	COMBINED NET YARDS - ATTE	MPIS
omming the incomming the same and the same a	Most Attempts, Career	
Most Own Fumbles Recovered, Game	2,109John Riggins19	76-79, 81-85
2Many players	1,834Clinton Portis	
71 7	1,768Larry Brown	
OPPONENTS' FUMBLES RECOVERED	, ,	
	Most Attempts, Season	
Most Opponents' Fumbles Recovered, Career	384Stephen Davis	
16Brad Dusek1974-81	383Clinton Portis	
16	382Clinton Portis	2005
14Monte Coleman1979-94		
14	Most Attempts, Game	
14John Paluck1956-65	45Jamie Morris vs Bengals	
	41Jamie Morris vs Eagles	
Most Opponents' Fumbles Recovered, Season	39Earnest Byner vs Patriots	12/15/90
5Ken Houston1973		
5Paul Krause1965	COMBINED NET YARDS - YAI	RDS
5Bob Toneff1959		
	Most Yards Gained, Career	
Most Opponents' Fumbles Recovered, Game	16,900Brian Mitchell	
2LaVar Arrington12/29/02	12,358 Art Monk	
2Shawn Barber12/03/00	10,803 Charley Taylor	1964-77
2Pat Eilers09/06/93		
2Danny Copeland	Most Yards Gained, Season	
	2,477Brian Mitchell	
YARDS RETURNING FUMBLES	2,357Brian Mitchell	
	2,348Brian Mitchell	1995
Longest Fumble Return (all TDs)		
78Darrell Green vs Colts	Most Yards Gained, Rookie, Season	
76John Paluck vs Giants	1,690 Alfred Morris	
75DeAngelo Hall vs Eagles09/09/13	1,602 Brandon Banks	
	1,589Charley Taylor	1964
FUMBLE RETURN TOUCHDOWNS		
	SACKS	
Most Touchdowns, Career Chris Haphyrgar 1965-78		
3	Most Seasons Leading Team	02 04 06 00
3Brad Dusek1974-79	5Dexter Manley	
Most Touch daying Cooper		
Most Touchdowns, Season 2	4Andre Carter	
1Multiple times (Last: DeAngelo Hall vs Eagles, 09/09/13)	3Ken Harvey	
1	3Coy Bacon	
COMPINED MET WARRED	JOoy Dacoii	12/0-00
COMBINED NET YARDS GAINED	Most Sacks, Career	
Rushing, Receiving, Returns	97.5Dexter Manley	1981-89
Twoining, Tecetiving, Tecturity	82.0Charles Mann	
Most Seasons Leading League, Net Yards Gained	59.5 Dave Butz	
4Brian Mitchell		
177 1- 70, 70	Most Sacks, Season	
Most Consecutive Seasons Leading League, Net Yards Gained	18.5Dexter Manley	1986
3Brian Mitchell	15.0Dexter Manley	
7774-70	15.0Coy Bacon	
		······································

INDIVIDUAL RECORDS/OPPONENT RECORDS

Most Sacks, Rookie, Season	Field Goals Attempted vs Redskins, Game
11.0Brian Orakpo2009	6Dan Bailey, Cowboys09/26/11
7.5Ryan Kerrigan2011	6Jay Feely, Giants10/30/05
6.0Andre Collins	6Ali Haji-Sheikh, Giants12/17/83
6.0Dean Hamel	
	Longest Field Goal vs Redskins
Most Sacks, Game	58
4.0Ryan Kerrigan vs Jaguars09/14/14	
4.0Brian Orakpo vs Raiders12/13/09	RUSHING
4.0Phillip Daniels vs Cowboys12/18/05	
4.0Ken Harvey vs Giants11/23/97	Most Yards Gained vs Redskins, Career
4.0Dexter Manley vs Giants	2,440 Emmitt Smith
4.0Diron Talbert vs Giants09/28/75	
	Most Yards Gained vs Redskins, Game
Most Seasons, 10 or More Sacks	234 Tiki Barber, Giants
5	234Bobby Mitchell, Browns11/15/59
4Dexter Manley	
3Coy Bacon	Most Rushing Attempts vs Redskins, Game
	40Errict Rhett, Buccaneers
Most Consecutive Seasons, 10 or More Sacks	
4Dexter Manley1983-86	Most Rushing Touchdowns vs Redskins, Game
3Charles Mann	3Multiple players(Last: Matt Forte, Bears, 10/20/13)
3Coy Bacon1978-80	
	PASSING
OPPONENT RECORDS	Most Passing Yards Gained vs Redskins, Career
OII OI (EI (I ILLO OILL)	4,559Jim Hart
SCORING	Most Passing Yards Gained vs Redskins, Game
	522Boomer Esiason, Cardinals11/10/96
Most Points vs Redskins, Career	W (D 1 40 0 D 11)
242Lou Groza	Most Passing Attempts vs Redskins, Career
M (D') D 11' C	703Jim Hart
Most Points vs Redskins, Game	Mart Daving Attainment on Dalaking Come
25Bobby Joe Conrad, Cardinals09/27/59	Most Passing Attempts vs Redskins, Game
Total design Delation Comme	62Tony Romo, Cowboys11/22/12
Touchdowns vs Redskins, Career 24Emmitt Smith	Most Completions vs Dadeline Conser
241990-2002	Most Completions vs Redskins, Career
Touch down a va Dadakina Coma	379Eli Manning
Touchdowns vs Redskins, Game	Most Completions vs Badelrine Comp
4Terrell Owens, Cowboys	Most Completions vs Redskins, Game
4Wilbert Montgomery, Eagles	38Matt Schaub, Texans09/19/10
4Wilbert Montgomery, Eagles	Most Passing Touch daymaya Padaking Canaan
4Ollie Matson, Cardinals	Most Passing Touchdowns vs Redskins, Career
4Bob Shaw, Rams	38
Doints After Touchdown vo Rodeling Corner	Most Passing Touchdowns vs Redskins, Game
Points After Touchdown vs Redskins, Career 101Lou Groza1950-67	7*Y.A Tittle, Giants
1011930-07	7*Adrian Burk, Eagles
Points After Touchdown vs Redskins, Game	Adrian Burk, Lagies10/17/34
7	Most Interceptions Thrown vs Redskins, Career
7	43Jim Hart
7Bobby Joe Conrad, Cardinals	±J170/-02
7	Most Interceptions Thrown vs Redskins, Game
/10/20/4/	6Ed Luther, Chargers
Field Goals vs Redskins, Career	010/31/03
45	Longest Pass Completion vs Redskins
151930-0/	99Jim Plunkett (to Cliff Branch), Raiders10/02/83
Field Goals vs Redskins, Game	7710/02/05
Freid Goals vs Redskins, Game	

6......Dan Bailey, Cowboys.......09/26/11

OPPONENT RECORDS

RECEIVING			
Most Receiving Yards Gained vs Redskins, Career			
1,437Roy Green			
Most Receiving Yards Gained vs Redskins, Game			
269Del Shofner, Giants (11 rec.)10/28/62			
Most Receptions vs Redskins, Career			
104Jason Witten2003-14			
Most Receptions vs Redskins, Game			
15Danny Amendola, Rams09/16/12			
Mart Danish a Tanah danmana Dadahina Canan			
Most Receiving Touchdowns vs Redskins, Career 15Pete Pihos1947-55			
Most Receiving Touchdowns vs Redskins, Game			
4Terrell Owens, Cowboys			
4Bob Shaw, Rams12/11/49			
Longest Reception 99tCliff Branch (from Jim Plunkett), Raiders10/02/83			
INTERCEPTIONS			
Most Interceptions vs Redskins, Career			
9Terence Newman			
9Everson Walls			
9Bill Bradley			
9Mel Renfro			
71701 ICHIIO			
Most Interceptions vs Redskins, Game			
-			
4Jerry Norton, Cardinals			
4Jack Butler, Steelers			
Most Interception Yards Gained vs Redskins, Career 157Aeneas Williams			
Most Interception Yards Gained vs Redskins, Game 121Mike Gaechter, Cowboys			
Market and the market of the m			
Most Interception Return Touchdowns vs Redskins, Career 3Larry Cole1968-80			
7 7 7 7 7 7 7 7 7 7 7 7 7 7 7 7 7 7 7			
Most Interception Return Touchdowns vs Redskins, Game 2Robert Massey, Cardinals10/04/92			
Longest Interception Return vs Redskins			
99tGeorge Buksar, Colts, ran 18, lateralled to Ernie Zaleski who			
ran 81 yds11/26/50			
96Dennis Thurman, Cowboys09/06/81			
KICKOFF RETURNS			
Most Vialroff Detume ve Dedelrine Comon			
Most Kickoff Returns vs Redskins, Career 36Vai Sikahema			
Most Kickoff Returns vs Redskins, Game			
8			
9 Freic Degram Falcone 11/10/01			

Most Kickoff Return Yards Gained vs Redskins, Career 795Vai Sikahema
Most Kickoff Return Yards Gained vs Redskins, Game 222Allen Rossum, Eagles11/14/99
Longest Kickoff Return vs Redskins 105tOllie Matson, Cardinals10/14/56
PUNT RETURNS
Most Punt Returns vs Redskins, Career 29Kelvin Martin1987-96
Most Punt Returns vs Redskins, Game
8Dedric Ward, Cowboys09/27/04
8Stump Mitchell, Cardinals
8Leon Bright, Giants09/13/81
Most Punt Return Yards Gained vs Redskins, Career
336Vai Sikahema
W. Ch. Ch. V. L. C. L. D. LL. C.
Most Punt Return Yards Gained vs Redskins, Game
140Alvin Haymond, Eagles
Longest Punt Return vs Redskins
98tCharlie West, Vikings
FUMBLE RETURNS
Longest Return vs Redskins
103tAeneas Williams, Cardinals

Largest Margin of Defeat, Game **TEAM POSTSEASON CHAMPIONSHIPS** Most Points, Shutout Victory, Game League Championships Most Points Overcome to Win Game **NFC Championships** 14.....vs Bears (trailed 14-0, won 21-17).....01/10/88 5......1972, 82-83, 87, 91 Most Points, One Half NFC East Championships Most Points, One Quarter 35.....vs Broncos (second quarter)......01/31/88 GAMES, VICTORIES, DEFEATS Seasons Participating in Postseason Games **TOUCHDOWNS** Most Touchdowns, Game 6......vs Broncos.......01/31/88 Most Consecutive Seasons Participating in Postseason Games Most Touchdowns, Both Teams, Game **Games Played** Fewest Touchdowns, Both Teams, Game Games Won POINTS AFTER TOUCHDOWN **Most Consecutive Games Won** Most (One-Point) Points After Touchdown, Game 6......vs Broncos.......01/31/88 **Games Lost** Most (One-Point) Points After Touchdown, Both Teams, Game **Most Consecutive Games Lost SCORING** Most Points, Game Fewest (One-Point) Points After Touchdown, Both Teams, Game Most Points, Both Teams, Game Most Two-Point Conversions, Game None..... FIELD GOALS Fewest Points, Both Teams, Game Most Field Goals, Game Most Field Goals, Both Teams, Game Largest Margin of Victory, Game

Most Safeties, Both Teams, Game	Fewest First Downs, Passing, Both Teams, Game	
1* Redskins (1) vs Bears (0)	7 Redskins (2) vs Bears (5)	12/13/42
	7 Redskins (3) vs Packers (4)	12/13/36
FIRST DOWNS	8 Redskins (4) vs Rams (4)	12/16/45
Most First Downs, Game	PENALTY FIRST DC	WNIC
25vs 49ers01/12/91	FENALI I TIKSI DO	/
25vs Broncos	Most First Downs, Penalty, Game	
Fewest First Downs, Game	3 Seven times (La	ast: vs Lions, 01/08/00
9 vs Buccaneers	Most First Downs, Penalty, Both Teams, Game	
9vs Bears	5 Redskins (2) vs Bills (3)	01/26/32
10vs Buccaneers	4	
Most First Downs, Both Teams, Game	NIET WINDS STANDS DISCUSSES	NID DAGGING
49	NET YARDS GAINED RUSHING A	AND PASSING
	Most Yards Gained, Game	
Fewest First Downs, Both Teams, Game	602vs Broncos	
19	445 vs Rams	
	441 vs 49ers	
RUSHING FIRST DOWNS	441vs Bears	12/12/37
Most First Downs, Rushing, Game	Fewest Yards Gained, Game	
14vs Dolphins01/30/83	120vs Buccaneers	01/07/06
13vs Broncos01/31/88	130 vs Packers	12/13/36
12vs Vikings01/02/93	166 vs Bears	12/13/42
12vs Vikings01/15/83		
	Most Yards Gained, Both Teams, Game	
Fewest First Downs, Rushing, Game	942 Redskins (441) vs Bears (501)	
1vs Buccaneers01/15/00	870 Redskins (415) vs Vikings (455)	
2	822 Redskins (602) vs Broncos (220)	01/31/88
3 Three times (Last: vs Seahawks, 01/14/06)	France Vanda Calmad Dadi Tarana Cama	
Most First Daying Bushing Both Tooms Come	Fewest Yards Gained, Both Teams, Game 358 Redskins (167) vs Buccaneers (191)	01/15/00
Most First Downs, Rushing, Both Teams, Game 21	362 Redskins (167) vs Buccaneers (191)	
19	409 Redskins (166) vs Bears (243)	
18	407 Redskiis (100) vs Deals (243)	12/13/42
10	RUSHING - ATTEM	IDTC
Fewest First Downs, Rushing, Both Teams, Game		ПТЭ
4	Most Attempts, Game	01/20/02
6	52vs Dolphins	
/ (Last: vs Seanawks, 01/05/08)	47vs Vikings	
PASSING FIRST DOWNS		
Most First Downs, Passing, Game	Fewest Attempts, Game 16vs Giantsvs	01/11/85
18vs 49ers	18vs Vikings	
16vs Seahawks	21 vs 49ers	
15 vs 49ers	21	
15vs Vikings	Most Attempts, Both Teams, Game	
	81 Redskins (52) vs Dolphins (29)	01/30/83
Fewest First Downs, Passing, Game	78 Redskins (39) vs 49ers (39)	
2vs Bears12/13/42	78 Redskins (34) vs Rams (44)	
3vs Packers		
4 Four times (Last: vs Buccaneers, 01/07/06)	Fewest Attempts, Both Teams, Game	
	48 Redskins (24) vs 49ers (24)	
Most First Downs, Passing, Both Teams, Game	50 Redskins (29) vs Seahawks (21)	
34Redskins (18) vs 49ers (16)	50 Redskins (23) vs Buccaneers (27)	01/15/00
30		
27		

27 Redskins (15) vs 49ers (12) 01/09/93

DUGUNG VADDOCAT	NIED	Fewest Attempts, Both Teams, Game	
RUSHING - YARDS GAI	NED	33 Redskins (13) vs Bears (20)	12/13/42
Most Yards Gained, Game		38 Redskins (14) vs Packers (24)	
280 vs Broncos	01/31/88	39 Redskins (28) vs Dolphins (11)	
276vs Dolphins		39 Redskins (18) vs Cowboys (21)	
223vs Lions		(10) to some of a (21)	
		PASSING - COMPLETIO	NS
Fewest Yards Gained, Game	12/00/40		
22vs Bears		Most Completions, Game	01/05/00
35vs Rams		29vs Seahawks	
39vs Packers	12/13/36	27vs 49ers	
Most Yards Gained, Both Teams, Game		26vs Vikings	12/18//6
404 Redskins (22) vs Bears (382)	12/08/40	Fewest Completions, Game	
377 Redskins (280) vs Broncos (97)		5vs Bears	12/13/42
372 Redskins (276) vs Dolphins (96)		7vs Buccaneers	
3/2 Redskiils (2/0) vs Doipiiliis (70)	01/30/03	7vs Buccaricers	
Fewest Yards Gained, Both Teams, Game		7vs Fackers	
90Redskins (46) vs Buccaneers (44)	01/15/00	/ VS Fackers	12/13/30
106Redskins (39) vs Packers (67)		Most Completions Poth Teams Come	
		Most Completions, Both Teams, Game 50	01/12/01
126 Redskins (80) vs 49ers (46)	01/12/91		
		49	
RUSHING - AVERAGE G	AIN	47 Redskins (18) vs Bills (29)	
Highest Average Gain, Game		Fewest Completions, Both Teams, Game	
7.0vs Broncos	01/31/88	15 Redskins (5) vs Bears (10)	12/13/42
5.3 vs Dolphins		16Redskins (7) vs Dolphins (9)	
4.9 vs Vikings		19 Redskins (15) vs Packers (4)	
0		19 Redskins (7) vs Dolphins (12)	
Lowest Average Gain, Game			
1.0vs Rams	12/16/45	PASSING - COMPLETION	DCT
1.2vs Packers		PASSING - COMPLETION	rci.
1.6vs Bears	12/08/40	Highest Completion Percentage, Game (min. 20 att.)	
		80.0vs Rams (25-20)	01/01/84
BUILDING TOUGHDON			
	MNIC	77.3 vs Giants (22-17)	12/19/43
RUSHING - TOUCHDOV	VNS	77.3 vs Giants (22-17) vs Vikings (23-17)	
RUSHING - TOUCHDOY Most Touchdowns, Game	VNS		
Most Touchdowns, Game	01/04/92	73.9 vs Vikings (23-17)	01/15/83
Most Touchdowns, Game 3vs Falcons	01/04/92	Lowest Completion Percentage, Game (min. 20 att.) 26.9 vs Packers (26-7)	01/15/83
Most Touchdowns, Game 3vs Falcons 3vs Rams	01/04/92	73.9 vs Vikings (23-17) Lowest Completion Percentage, Game (min. 20 att.)	01/15/83
Most Touchdowns, Game 3vs Falcons 3vs Rams 3vs Giants Most Touchdowns, Both Teams, Game		73.9 vs Vikings (23-17) Lowest Completion Percentage, Game (min. 20 att.) 26.9 vs Packers (26-7) 34.6 vs Vikings (26-9) 39.2 vs Bears (51-20)	01/15/83
Most Touchdowns, Game 3	01/04/9201/01/8412/19/4312/08/40	73.9 vs Vikings (23-17) Lowest Completion Percentage, Game (min. 20 att.) 26.9 vs Packers (26-7) 34.6 vs Vikings (26-9) 39.2 vs Bears (51-20)	01/15/83
Most Touchdowns, Game 3	01/04/9201/01/8412/19/4312/08/40	73.9 vs Vikings (23-17) Lowest Completion Percentage, Game (min. 20 att.) 26.9 vs Packers (26-7) 34.6 vs Vikings (26-9) 39.2 vs Bears (51-20) PASSING - YARDS GAIN	01/15/83
Most Touchdowns, Game 3	01/04/9201/01/8412/19/4312/08/40	73.9 vs Vikings (23-17) Lowest Completion Percentage, Game (min. 20 att.) 26.9 vs Packers (26-7) 34.6 vs Vikings (26-9) 39.2 vs Bears (51-20) PASSING - YARDS GAIN Most Yards Gained, Game	
Most Touchdowns, Game 3vs Falcons		73.9 vs Vikings (23-17) Lowest Completion Percentage, Game (min. 20 att.) 26.9 vs Packers (26-7) 34.6 vs Vikings (26-9) 39.2 vs Bears (51-20) PASSING - YARDS GAIN Most Yards Gained, Game 371 vs Bears	
Most Touchdowns, Game 3vs Falcons		73.9 vs Vikings (23-17) Lowest Completion Percentage, Game (min. 20 att.) 26.9 vs Packers (26-7) 34.6 vs Vikings (26-9) 39.2 vs Bears (51-20) PASSING - YARDS GAIN Most Yards Gained, Game 371 vs Bears	
Most Touchdowns, Game 3		73.9 vs Vikings (23-17) Lowest Completion Percentage, Game (min. 20 att.) 26.9 vs Packers (26-7) 34.6 vs Vikings (26-9) 39.2 vs Bears (51-20) PASSING - YARDS GAIN Most Yards Gained, Game 371 vs Bears	
Most Touchdowns, Game 3		73.9 vs Vikings (23-17) Lowest Completion Percentage, Game (min. 20 att.) 26.9 vs Packers (26-7) 34.6 vs Vikings (26-9) 39.2 vs Bears (51-20) PASSING - YARDS GAIN Most Yards Gained, Game 371 vs Bears 361 vs 49ers	
Most Touchdowns, Game 3		73.9 vs Vikings (23-17) Lowest Completion Percentage, Game (min. 20 att.) 26.9 vs Packers (26-7) 34.6 vs Vikings (26-9) 39.2 vs Bears (51-20) PASSING - YARDS GAIN Most Yards Gained, Game 371 vs Bears 361 vs 49ers	
Most Touchdowns, Game 3		73.9 vs Vikings (23-17) Lowest Completion Percentage, Game (min. 20 att.) 26.9 vs Packers (26-7) 34.6 vs Vikings (26-9) 39.2 vs Bears (51-20) PASSING - YARDS GAIN Most Yards Gained, Game 371 vs Bears 361 vs 49ers	
Most Touchdowns, Game 3		73.9 vs Vikings (23-17) Lowest Completion Percentage, Game (min. 20 att.) 26.9 vs Packers (26-7) 34.6 vs Vikings (26-9) 39.2 vs Bears (51-20) PASSING - YARDS GAIN Most Yards Gained, Game 371 vs Bears 361 vs 49ers 340 vs Broncos Fewest Yards Gained, Game 41 vs Buccaneers 65 vs Bears	
Most Touchdowns, Game 3		73.9 vs Vikings (23-17) Lowest Completion Percentage, Game (min. 20 att.) 26.9 vs Packers (26-7) 34.6 vs Vikings (26-9) 39.2 vs Bears (51-20) PASSING - YARDS GAIN Most Yards Gained, Game 371 vs Bears 361 vs 49ers	
Most Touchdowns, Game 3		73.9 vs Vikings (23-17) Lowest Completion Percentage, Game (min. 20 att.) 26.9 vs Packers (26-7) 34.6 vs Vikings (26-9) 39.2 vs Bears (51-20) PASSING - YARDS GAIN Most Yards Gained, Game 371 vs Bears	
Most Touchdowns, Game 3		73.9 vs Vikings (23-17) Lowest Completion Percentage, Game (min. 20 att.) 26.9 vs Packers (26-7) 34.6 vs Vikings (26-9) 39.2 vs Bears (51-20) PASSING - YARDS GAIN Most Yards Gained, Game 371 vs Bears	
Most Touchdowns, Game 3		73.9 vs Vikings (23-17) Lowest Completion Percentage, Game (min. 20 att.) 26.9 vs Packers (26-7) 34.6 vs Vikings (26-9) 39.2 vs Bears (51-20) PASSING - YARDS GAIN Most Yards Gained, Game 371 vs Bears 361 vs 49ers	
Most Touchdowns, Game 3		73.9 vs Vikings (23-17) Lowest Completion Percentage, Game (min. 20 att.) 26.9 vs Packers (26-7) 34.6 vs Vikings (26-9) 39.2 vs Bears (51-20) PASSING - YARDS GAIN Most Yards Gained, Game 371 vs Bears 361 vs 49ers 340 vs Broncos Fewest Yards Gained, Game 41 vs Buccaneers	
Most Touchdowns, Game 3 vs Falcons 3 vs Giants Most Touchdowns, Both Teams, Game 7 Redskins (0) vs Bears (7) 4 Redskins (3) vs Falcons (1) 3 Five times Last: vs V PASSING - ATTEMPT Most Attempts, Game 51 50 vs Bears 50 vs Giants Fewest Attempts, Game 13 vs Bears 14 vs Packers 16 vs Buccaneers		73.9 vs Vikings (23-17) Lowest Completion Percentage, Game (min. 20 att.) 26.9 vs Packers (26-7) 34.6 vs Vikings (26-9) 39.2 vs Bears (51-20) PASSING - YARDS GAIN Most Yards Gained, Game 371 vs Bears 361 vs 49ers	
Most Touchdowns, Game 3		73.9 vs Vikings (23-17) Lowest Completion Percentage, Game (min. 20 att.) 26.9 vs Packers (26-7) 34.6 vs Vikings (26-9) 39.2 vs Bears (51-20) PASSING - YARDS GAIN Most Yards Gained, Game 371 vs Bears 361 vs 49ers 340 vs Broncos Fewest Yards Gained, Game 41 vs Buccaneers	
Most Touchdowns, Game 3 vs Falcons 3 vs Giants Most Touchdowns, Both Teams, Game 7 Redskins (0) vs Bears (7) 4 Redskins (3) vs Falcons (1) 3 Five times Last: vs V PASSING - ATTEMPT Most Attempts, Game 51 vs Bears 50 vs Giants Fewest Attempts, Game 13 vs Bears 14 vs Packers 16 vs Buccaneers Most Attempts, Both Teams, Game		73.9 vs Vikings (23-17) Lowest Completion Percentage, Game (min. 20 att.) 26.9 vs Packers (26-7) 34.6 vs Vikings (26-9) 39.2 vs Bears (51-20) PASSING - YARDS GAIN Most Yards Gained, Game 371 vs Bears 361 vs 49ers 340 vs Broncos Fewest Yards Gained, Game 41 vs Buccaneers	

80......Redskins (48) vs 49ers (32)01/12/91

Fewest Yards Gained, Both Teams, Game	Fewest Net Yards Allowed
192	148vs Vikings
195	146
226	176vs Dolphins
220 Redskiis (70) vs Rains (130)	170
PASSING - TIMES SACKED	FIRST DOWNS
Most Times Sacked, Game	Most First Downs Allowed
7vs Bears	25vs Bills01/26/92
6vs Raiders01/22/84	22vs Seahawks01/06/12
5vs 49ers	22vs 49ers01/09/93
Most Times Sacked, Both Teams, Game	Fewest First Downs Allowed
12	7vs Packers12/13/36
8	8 vs Cowboys
8	8 vs Giants
PASSING - TOUCHDOWNS	RUSHING
Most Touchdowns, Game	Most Yards Allowed Rushing
4	382vs Bears
3vs Lions	231vs Raiders
3vs Bears	224vs Seahawks
Most Touchdowns, Both Teams, Game	Fewest Yards Allowed Rushing
7	43 vs Bills
5	43 vs Falcons
5	44vs Buccaneers01/15/00
5	
PASSING - HAD INTERCEPTED	PASSING
	Most Opponent Passes Attempted
Most Passes Had Intercepted, Game	59vs Bills01/26/92
8vs Bears	48vs 49ers01/08/84
4vs Bears	46vs Lions01/08/00
3 Four times(Last: vs 49ers, 01/12/91)	
	Fewest Opponent Passes Attempted
PENALTIES	10vs Bears
Most Penalties, Game	11 vs Dolphins
9vs Giants	14
8vs Bears	Most Opponent Passes Completed
8vs Bears	29vs Bills
0	27 vs 49ers
Most Yards Penalized, Game	25vs Buccaneers
83vs Giants	25vs Lions
82 vs Bills	20 111111111 (0 22010 111111111111111111
	Fewest Opponent Passes Completed
	4vs Dolphins01/30/83
DEFENSE POSTSEASON	4vs Giants
DEFENSE I OSTSENISON	6 vs Vikings
	Most Opponent Not Vards Passing
TOTAL NET YARDS	Most Opponent Net Yards Passing 347 vs 49ers
Most Net Yards Allowed, Game	292 vs 49ers 01/12/91
425vs 49ers	286vs Bears
401 vs 49ers 01/09/93	12/20/43
385 vs Raiders 01/22/84	Fewest Opponent Net Passing Yards
01/22/01	57 vs Giants
	69vs Dolphins
	73vs Cowboys

SCORING	
	INDIVIDUAL POSTSEASON
Most Opponent Points Scored	
73vs Bears	
41vs Bears	SERVICE
38vs Raiders	
Fewest Opponent Points Scored	Most Games, Career
0vs Giants	21 Joe Jacoby
3vs Cowboys	19
3vs Packers	18 Jeff Bostic
2 1 1 1 1 1 1 1 1 1 1 1 1 1 1 1 1 1 1 1	101702-71
Most Opponent Touchdowns Scored	Most Games, Head Coach
11* vs Bears	24Joe Gibbs
6vs Bears	
5vs Vikings	Most Championships Won, Head Coach
5vs Raiders01/22/84	3
Most Opponent Field Goals Scored	Most Games Won, Head Coach
2 Five times (Last: vs 49ers, 01/09/93)	17 Joe Gibbs
SACKS	Most Games Lost, Head Coach
	7
Most Sacks by Redskins, Game	
7vs Bears	POINTS
5 vs 49ers 01/09/93	
J	Most Points, Career
IN THE CEDITION IS	72 John Riggins
INTERCEPTIONS	55
Most Passes Intercepted by Redskins, Game	33
4vs Bills	Most Points, Game
4vs Falcons01/04/92	18
3vs Bears	18 Alvin Garrett vs Lions
	18 Andy Farkas vs Giants
PENALTIES	, ,
	Most Points, Single Postseason
Most Opponent Penalties	36 Gerald Riggs
12vs Lions01/08/00	36 John Riggins
8	
7	Most Points, No Touchdowns, Single Postseason
F (O (P Id)	30
Fewest Opponent Penalties 2	
2 vs Seanawks	TOUCHDOWNS
2vs Buccaneers	
2vs Vikings	Most Touchdowns, Career
2	12 John Riggins
	7 Gary Clark
	7
	7
	7
	Most Touchdowns, Game
	3John Riggins vs Rams
	3
	3
	Consecutive Games Scoring Touchdowns
	7

POINTS AFTER TOUCHDOWN	RUSHING - YARDS GAINED
Most (Kicking) PATs, Career	Most Yards Gained, Career
27 Mark Moseley	996 John Riggins
19	499 Larry Brown
11 Ali Haji-Sheikh1987	359 Earnest Byner
Most (Kicking) PATs, Game	Most Yards Gained, Game
6	204 Timmy Smith vs Broncos
6	185 John Riggins vs Vikings
5	166John Riggins vs Dolphins
Most (Kicking) PATs, No Misses, Career	Most Games, 100 or More Yards Rushing, Career
19 Chip Lohmiller	6
Most Two-Point Conversions, Career	Most Consecutive Games, 100 or More Yards Rushing
None	6
FIELD COALS	Longest Run From Scrimmage
FIELD GOALS	58Stephen Davis vs Lions
Most Field Goals Attempted, Career	58t Timmy Smith vs Broncos
18	44
Most Field Goals Attempted, Game	DUCHING AVED ACE CAIN
5	RUSHING - AVERAGE GAIN
	Highest Average Gain, Career (min. 100 att.)
Most Field Goals, Career	4.0 John Riggins
12	3.5 Earnest Byner
12 Mark Moseley	3.3 Larry Brown
Most Field Goals, Game	Highest Average Gain, Game (min 10 att.)
4 Jess Atkinson vs Rams	9.3 Timmy Smith vs Broncos
4	7.9 Stephen Davis vs Lions
Longest Field Goal	6.8 Brian Mitchell vs Vikings
52	
48	RUSHING - TOUCHDOWNS
47John Hall vs Buccaneers	Most Touchdowns, Career
47 Mark Moseley vs Vikings	12John Riggins
,	6Gerald Riggs
Highest Field Goal Percentage, Career (min. 10 FG)	5
73.3 Curt Knight (11-15)	·
	Most Touchdowns, Game
SAFETIES	3 John Riggins vs Rams
Most Safeties, Game	3
None	Most Consecutive Games Rushing for Touchdowns
	7
RUSHING - ATTEMPTS	
Most Attempts, Career	PASSING - PASSER RATING
251 John Riggins	Highest Passer Rating, Career (min. 150 att.)
151 Larry Brown	91.4 Joe Theismann
104 Earnest Byner	74.5 Mark Rypien
Most Attornate Come	68.6 Billy Kilmer
Most Attempts, Game 38	D. 1007-100-1-0-1-0-1
37 John Riggins vs Vikings	PASSING - ATTEMPTS
36John Riggins vs Vikings	Most Passes Attempted, Career
36John Riggins vs 47213	222 Mark Rypien
00	211Joe Theismann
	178Billy Kilmer

Most Passes Attempted, Game	Highest Average Gain, Game (20 attempts)	
50	13.13 Joe Theismann vs Rams	01/01/84
50	11.72 Doug Williams vs Broncos	
49 Billy Kilmer vs Vikings	10.15 Sammy Baugh vs Bears	12/12/37
PASSING - COMPLETIONS	PASSING - TOUCHDO	WNS
Most Passes Completed, Career	Most Touchdown Passes, Career	
128 Joe Theismann	11Joe Theismann	
121 Mark Rypien	8Mark Rypien	
92 Billy Kilmer 1971-76	8 Billy Kilmer	19/1-/6
Most Passes Completed, Game	Most Touchdown Passes, Game	
29	4Doug Williams vs Broncos	
27 Mark Rypien vs 49ers	3 Joe Theismann vs Lions	
26 Billy Kilmer vs Vikings	3 Sammy Baugh vs Bears	12/12/37
PASSING - COMPLETION PCT.	PASSING - HAD INTERO	CEPTED
Highest Completion Percentage, Career (min. 150 att.)	Lowest Percentage, Passes Had Intercepted, Career (n	
60.7 Joe Theismann	3.3 Joe Theismann	
54.5 Mark Rypien	3.9 Billy Kilmer	
51.7 Billy Kilmer 1971-76	4.1 Mark Rypien	1990-92
Highest Completion Percentage, Game (min. 15 comp.)	Most Attempts Without Interception, Game	
78.3 Joe Theismann vs Rams	37 Mark Brunell vs Seahawks	
76.2 Sammy Baugh vs Giants	26 Doug Williams vs Vikings	
73.9 Joe Theismann vs Vikings	23 Jay Schroeder vs Rams	
DACCINIC - VADDO CAINED	23 Joe Theismann vs Rams	01/01/84
PASSING - YARDS GAINED	Most Passes Had Intercepted, Career	
Most Yards Gained, Career	9 Mark Rypien	1990-92
1,782 Joe Theismann	W (D HILL (10)	
1,699 Mark Rypien	Most Passes Had Intercepted, Game 5Frankie Filchock vs Bears	12/08/40
1,000 Dilly Klillici	January Heriock vs Bears	12/00/40
Most Yards Gained, Game	RECEPTIONS	
361 Mark Rypien vs 49ers	Most Pass Receptions, Career	
335 Sammy Baugh vs Bears	69 Art Monk	1983-92
335 3ddiniy Badgii 10 Badii	56Gary Clark	
Most Games, 300 or More Yards Passing, Career	31Ricky Sanders	
1 Mark Rypien	31 Charlie Brown	1982-83
1 Doug Williams		
1	Most Pass Receptions, Game	
1 Sammy Baugh	10 Antwaan Randle El vs Seahawks	
Longest Pass Completion	10 Art Monk vs 49ers	
80t Doug Williams vs Broncos	10 Art Work vs Dears	12/30/04
60	DECEMBE VADDE C	AINIED
52 Mark Brunell vs Seahawks	RECEIVING - YARDS G	AINED
	Most Yards Gained, Career	1002.02
PASSING - AVERAGE GAIN	1,062 Art Monk	
Highest Average Gain, Career (150 att.)	643 Charlie Brown	
8.45 Joe Theismann	o 10 mmm. Ondrite Diowii	1702-73
7.65 Mark Rypien	Most Yards Gained, Game	
5.96 Billy Kilmer	193 Ricky Sanders vs Broncos	01/31/88
	171 Charlie Brown vs Rams	01/01/84
	163 Art Monk vs 49ers	01/12/91

Most Games, 100 or More Yards Pass Receiving, Career	DIINTING	
4	PUNTING	
2 Gary Clark	Most Punts, Career	
2	37 Steve Cox	87
	35 Jeff Hayes	84
Longest Pass Reception	35 Mike Bragg	76
80tRicky Sanders vs Broncos01/31/88		
60 Charlie Brown vs Rams	Most Punts, Game	
52	10	
	9 Kelly Goodburn vs Eagles	
RECEIVING - AVERAGE GAIN	9	87
Highest Average Gain, Career (min. 20 rec.)	Longest Punt	
20.7 Charlie Brown	66 Mike Bragg vs 49ers	71
16.7 Ricky Sanders	61	40
15.4 Art Monk	58 Mike Bragg vs Rams	74
Highest Average Gain, Game (min. 3 rec.)	DUNTING - AVED ACE VADDACE	
31.7 Steve Bagarus vs Rams	PUNTING - AVERAGE YARDAGE	
31.0 Charlie Brown vs Raiders01/22/84	Highest Average, Punting, Career (min. 25 punts)	
28.5 Charlie Brown vs Rams	39.5 Mike Bragg	76
	38.9 Steve Cox	87
RECEIVING - TOUCHDOWNS	36.9 Kelly Goodburn	92
Most Touchdowns, Career	Highest Average, Punting, Game (min. 4 punts)	
7	52.5 Sammy Baugh vs Bears	42
6 Gary Clark	48.3 Sav Rocca vs Seahawks	
5	46.5 Mike Bragg vs Packers	
	46.2 Mike Bragg vs 49ers	
Most Touchdowns, Game		
3*	PUNT RETURNS	
INTERCEPTIONS BY	Most Punt Returns, Career	
INTERCETIONS DI	18 Brian Mitchell	99
Most Interceptions By, Career	15 Mike Nelms	84
6	11 Eric Yarber	87
4 Barry Wilburn		
	Most Punt Returns, Game	
Most Interceptions By, Game	6 Mike Nelms vs Dolphins	
2 Six players(Last: LaRon Landry vs Seahawks, 01/05/08)	6 Eddie Brown vs Vikings	
INTERCEPTIONIC VARDE CAINED	5	00
INTERCEPTIONS - YARDS GAINED	PUNT RETURNS - YARDS GAINED	
Most Yards Gained, Career		
133 Darrell Green	Most Yards Gained, Career 204 Brian Mitchell	00
67	204 Brian Mitchell	
0/ Kurt Gouveia	104	
Most Yards Gained, Game		
77	Most Yards Gained, Game	
72 Darrell Green vs Rams	70 Brian Mitchell vs Vikings	
56 Brad Edwards vs Bills	60	
DEED CEDELONG TOLICUDOUNG	56 Nick Giaquinto vs Rams	84
INTERCEPTIONS - TOUCHDOWNS	Longest Punt Return	
Most Touchdowns, Career	34Darrell Green vs Raiders01/22/	
2	15 Brian Mitchell vs Buccaneers	
1	13 Antonio Brown vs Buccaneers	06
1		

Most Touchdowns, Game

PUNT RETURNS - AVG. YARDAGE	KICK RETURNS - TOUCHDOWNS
Highest Average, Career (min. 10 returns)	Most Touchdowns, Career
11.3 Brian Mitchell	1Brian Mitchell
10.3 Mike Nelms	
	Most Touchdowns, Game
Highest Average, Game	1* Brian Mitchell vs Buccaneers01/15/00
23.3 Brian Mitchell vs Vikings	
20.0 Mike Nelms vs Lions	FUMBLES
18.7 Nick Giaquinto vs Rams	
	Most Fumbles, Career 2Stephen Davis
PUNT RETURNS - TOUCHDOWNS	2
Most Touchdowns, Career	2 Dian viididi
1	Most Fumbles, Game
	2
Most Touchdowns, Game	
1*	YARDS RETURNING FUMBLES
KICKOFF RETURNS	Longest Fumble Return
	49 Mike Bass vs Dolphins
Most Kickoff Returns, Career	
14	FUMBLE RETURN TOUCHDOWNS
9	Most Touchdowns, Career
9 Aiviii Garrett	3
Most Kickoff Returns, Game	3
6	Caraca ranno di Seria
6 Eddie Brown vs Vikings	CACVC
5 Alvin Garrett vs Raiders	SACKS
	Most Sacks, Career
KICK RETURNS - YARDS GAINED	10.0 Charles Mann
	8.0 Dexter Manley
Most Yards Gained, Career	7.0 Fred Stokes
353 Brian Mitchell	V
308 Mike Nelms	Most Sacks, Game
178 Alvin Garrett	3.5
Most Yards Gained, Game	3.0 Fred Stokes vs Vikings
176 Rock Cartwright vs Seahawks	3.0 Charles Mann vs Bears
170 Speedy Duncan vs 49ers	3.0 Charles Haini vs Bears
136 Eddie Brown vs Vikings	INTERCEPTIONS DV
8	INTERCEPTIONS BY
Longest Return	Most Interceptions, Career
100t Brian Mitchell vs Buccaneers	6
	4Barry Wilburn
KICK RETURNS - AVG. YARDAGE	
	Most Interceptions, Game
Highest Average, Career (min. 10 returns)	2 Four times(Last: LaRon Landry vs Seahawks, 01/05/08)
25.2 Brian Mitchell	
23.7 Mike Nelms	
Highest Average Came (min 2 returns)	
Highest Average, Game (min. 3 returns) 56.7* Speedy Duncan vs 49ers	
30.7 Special Duncan vs 47c18	

TOP TENS - CAREER

				DUCKING TOLLOW ON IS						
	GA	MES PLAYED			RU	ISHING TOUCHDOWN	IS			
	PLAYER					YEARS				
1	Darrell Green			1		1976-85				
2	Monte Coleman			2		2004-10				
3	Art Monk Dave Butz			3		1996-02				
4	Len Hauss			4		1995-98				
5	Don Warren			5		1969-76				
6 7	Chris Hanburger			6 7		1985-87				
8	Jeff Bostic			8						
9	Mark Moseley			9		1932-37				
10	Mike Bragg			10		1957-64				
		SCORING			2 011 2 0 0 0 0 1 1 1 1 1 1 1	PASSING YARDS				
	PLAYERYEARS		ECM 2 DT		DLAVED		DOT TO INT			
1	Mark Moseley 1974-86			1		YEARS YDSATT COMP 1974-8525,206 3,602 2,044				
2	Chip Lohmiller 1988-94			2		19/4-8323,200 3,002 2,044 1964-7422,585 3,155 1,831				
3	Charley Taylor 1964-77			3		1937-5221,886 2,995 1,693				
4	John Riggins1976-85	510 85 0	0 0	$\frac{1}{4}$		1988-9315,928 2,207 1,244				
5	Curt Knight1969-73	475 0 172	101 0	5		1971-7812,352 1,791953				
6	Art Monk1980-93	390 65 0	0 0	6		2006-0910,860 1,637 1,002				
7	Jerry Smith1965-77	360 60 0	0 0	7		1994-989,769 1,422744				
8t	Gary Clark1985-92	348 58 0	0 0	8		1961-638,306 1,092531				
8t	Hugh Taylor1947-54			9	Eddie LeBaron	1952-598,068 1,104539	48.85988			
10	Larry Brown1969-76	55 0	0 0	10	Jay Schroeder	1985-877,445 1,017517	50.83937			
	TOTAL	TOUCHDOWNS				PASSING ATTEMPTS				
	PLAYER				PLAYER	YEARS	ATT.			
1	Charley Taylor			1		1974-85				
2	John Riggins	1976-85	85	2		1964-74				
3	Art Monk	1980-93	65	3		1937-52				
4	Jerry Smith			4	Mark Rypien	1988-93	2,207			
5t	Gary Clark			5		1971-78				
5t	Hugh Taylor			6	Jason Campbell	2006-09	1,637			
7	Larry Brown			7		1994-98				
8	Bobby Mitchell			8		1952-59				
9	Clinton Portis			9		1961-63				
10t 10t	Stephen Davis Santana Moss			10	Jay Schroeder	1985-87	1,017			
101			40			PASS COMPLETIONS				
		HING YARDS				YEARS				
	PLAYER YEARS			1		1974-85				
1	John Riggins1976-85			2		1964-74				
2	Clinton Portis2004-10			3		1937-52				
3 4	Larry Brown 1969-76 Stephen Davis 1996-02			4 5						
5	Terry Allen1995-98			6		1971-78				
6	Earnest Byner1989-93			7		1994-98				
7	Alfred Morris2012-14			8		2012-14				
8	Cliff Battles1932-37			9		1999-00				
9	Mike Thomas 1975-78			10		2004-06				
10	Ladell Betts2002-09					ASSING TOUCHDOWN				
	RUSH	ING ATTEMPTS				YEARS				
	PLAYER		ATT.	1		1937-52				
1	John Riggins			2		1964-74				
2	Clinton Portis			3		1974-85				
3	Larry Brown	1969-76	1,530	4		1971-78				
4	Stephen Davis	1996-02	1,383	5		1988-93				
5	Terry Allen			6	Eddie LeBaron	1952-59	59			
6	Earnest Byner			7		2006-09				
7	Mike Thomas			8		1994-98				
8	Cliff Battles			9		1961-63				
9 10	Alfred Morris		783	10	Jay Schroeder	1985-87	39			

TOP TENS - CAREER

	RECEIVING YARDS									
	PLAYER	YEARS	YDS.							
1	Art Monk	1980-93	12,026							
2	Charley Taylor	1964-77	9,110							
3	Gary Clark	1985-92	8,742							
4	Santana Moss	2005-1	7,751							
5		1962-68								
6		1986-93								
7	Jerry Smith	1965-77	5,496							
8	Hugh Taylor	1947-54	5,233							
9		2004-12								
10		1995-01								

	RECEPTIONS												
	PLAYER	YEARS	REC	YDS	AVG LG TD	,							
1	Art Monk	1980-93	888	12,026	13.5 79t 65								
2	Charley Taylor	1964-77	649	9,110	14.0 88t 79								
3	Santana Moss	2005-13	571	7,751	13.6 78t 47								
4	Gary Clark	1985-92	549	8,742	15.9 84t 58								
5	Chris Cooley	2004-12	429	4,711	11.0 66t 33								
6	Jerry Smith	1965-77	421	5,496	13.1 56 60								
7	Ricky Sanders												
8	Bobby Mitchell	1962-68	393	6,492	16.5 99t 49								
9	Michael Westbrook	1995-01	277	4,280	15.5 76t 24								
10	Hugh Taylor	1947-54	272	5,233	19.2 76t 58								

RECEIVING TOUCHDOWNS PLAYER YEARS TD 1 Charley Taylor 1964-77 79 2 Art Monk 1980-93 65 3 Jerry Smith 1965-77 60 4t Gary Clark 1985-92 58 4t Hugh Taylor 1947-54 58 6 Bobby Mitchell 1962-68 49 7 Santana Moss 2005-12 47 8 Ricky Sanders 1986-93 36 9 Chris Cooley 2004-12 33 10 Michael Westbrook 1995-01 24



	SACKS (SINCE 1982)								
	PLAYER	YEARS	SACKS						
1	Dexter Manley	1981-89	*91						
2		1983-93							
3		1979-94							
4	Ken Harvey	1994-98	41.5						
5		2009-14							
6		1975-88							
7		2006-10							
8	Ryan Kerrigan	2011-14	32						
9		2000-03							
10	Darryl Grant	1981-90	*27						
* In	* Incomplete Data (stat was not tracked during some included years)								
		INTEDCEDTIONS							

	INTERCEPTIONS												
	PLAYER	YEARS	INT	YDS	AVG	LG TI)						
1	Darrell Green	1983-02	54	621	11.5	*83t6							
2	Brig Owens	1966-77	36	686	19.1	*60t3							
3	Sammy Baugh	1937-52	*31	*491	*15.8	*740							
4	Mike Bass	1969-75	30	478	15.9	68t3							
5	Joe Lavender	1976-82	*29	*338	*11.7	*51t1							
6	Paul Krause	1964-67	28	333	11.9	431							
7t	Pat Fischer	1968-77	27	412	15.3	*671							
7t	Mark Murphy	1977-84	27	282	10.4	*480							
9	Ken Houston	1973-80	24	248	10.3	*370							
10	DeAngelo Hall	2008-13	23	369	16.0	92t3							

	TILLD GOAL I ERCENTAGE										
	PLAYER	YEARS	PCT. (min. 50 att.)								
1	Kai Forbath	2012-14	86.2 (50-58)								
2	Shaun Suisham	2006-09	80.2 (81-101)								
3	John Hall	2003-06	78.3 (54-69)								
4	Brett Conway	1998-02	75.4 (52-69)								
5	Graham Gano	2009-11	73.8 (36-59)								
6	Scott Blanton	1996-98	73.3 (44-60)								
7	Chip Lohmiller	1988-94	71.4 (175-245)								
8	Mark Moseley	1974-86	66.2 (263-397)								
9	Curt Knight	1969-73	57.7 (101-175)								
10	Sam Baker	1953-59	56.3 (54-96)								

	J	FIELD GUALS MADE	
	PLAYER	YEARS	FG
1	Mark Moseley	1974-86	263
2		1988-94	
3		1969-73	
4		2006-09	
5		2009-11	
6t	Sam Baker	1953-59	54
6t	John Hall	2003-06	54
8	Brett Conway	1998-02	52
9		2012-14	
10		1996-98	
	,	DINTING AVED ACE	

	I.	UNTING AVERA	GE
	PLAYER	YEARS	AVG. (min. 50 punt)
1		1937-52	
2	Reggie Roby	1993-94	44.3
3		2004	
4		1995-99	
5	Sam Baker	1953-59	43.4
6	Sav Rocca	2011-13	42.9
7t	Steve Cox	1985-88	42.0
7t	Eagle Day	1950-60	42.0
7t		1963-70	
10	Ryan Plackemeier	2008	41.7

TOP TENS - CAREER

	PUNTING YARDS									
	PLAYER	YEARS	YDS.							
1	Mike Bragg	1968-79	35,746							
2		1995-99								
3	Sammy Baugh	1937-52	15,245							
4	Pat Richter	1963-70	14,183							
5	Sam Baker	1953-59	9,673							
6	Derrick Frost	2005-07	9,617							
7	Sav Rocca	2011-13	9,352							
8	Bryan Barker	2001-03	9,048							
9		1985-88								
10	Ieff Haves	1982-85	8.232							

		PUNTS	
	PLAYER	YEARS	PUNTS
1	Mike Bragg	1968-79	896
2	Matt Turk	1995-99	388
3t	Sammy Baugh	1937-52	338
3t	Pat Richter	1963-70	338
5	Derrick Frost	2005-07	232
6	Sam Baker	1953-59	223
7	Bryan Barker	2001-03	222
8	Sav Rocca	2011-13	218
9	Jeff Hayes	1982-85	211
10	Steve Cox	1985-88	196

KICKOFF RETURN YARDS PLAYER YEARS YDS KR AVG LG TD 1 Brian Mitchell 1990-99 9,586 421 22.8 101t 2 2 Rock Cartwright 2002-09 5,332 222 24.4 100t 1 3 Mike Nelms 1980-84 4,128 175 23.6 84 .0 4 Dick James 1956-63 3,949 155 25.5 .72 .0 5 Brandon Banks 2010-12 2,856 119 24.0 .96t .1 6 Rickie Harris 1965-70 2,326 102 22.8 .54 .0 7 Eddie Saenz 1946-51 2,191 93 23.6 .94t .2 8 Ladell Betts 2002-09 2,062 86 24.0 .94t .1 9 James Thrash 1997-00,04-09 1,903 85 22.5 .95t .1

PUNI RETURN YARDS													
PLAYER	YEARS	YDS	PR	AVG	LG TD								
Brian Mitchell	1990-99	3,476	317	11.0	84t7								
Mike Nelms	1980-84	1,948	212	9.2	75t2								
Eddie Brown	1975-77	1,150	111	10.4	*71t1								
Rickie Harris	1965-70	1,005	119	8.4	86t3								
Brandon Banks	2010-12	937	100	9.4	550								
Antwaan Randle El	2006-09	907	129	7.0	87t1								
Dick James	1956-63	794	98	8.1	0								
Eddie Saenz	1946-51	643	59	10.9	*320								
Andy Farkas	1938-44	*630	*52	*12.1	*591								
Darrell Green	1983-02	611	51	12.0	*370								
	PLAYER	PLAYER YEARS Brian Mitchell 1990-99 Mike Nelms 1980-84 Eddie Brown 1975-77 Rickie Harris 1965-70 Brandon Banks 2010-12 Antwaan Randle El 2006-09 Dick James 1956-63 Eddie Saenz 1946-51 Andy Farkas 1938-44	PLAYER YEARS YDS Brian Mitchell 1990-99 3,476 Mike Nelms 1980-84 1,948 Eddie Brown 1975-77 1,150 Rickie Harris 1965-70 1,005 Brandon Banks 2010-12 937 Antwaan Randle El 2006-09 907 Dick James 1956-63 .794 Eddie Saenz 1946-51 .643 Andy Farkas 1938-44 *630	PLAYER YEARS YDS PR Brian Mitchell 1990-99 3,476 317 Mike Nelms 1980-84 1,948 212 Eddie Brown 1975-77 1,150 111 Rickie Harris 1965-70 1,005 119 Brandon Banks 2010-12 937 100 Antwaan Randle El 2006-09 907 129 Dick James 1956-63 794 98 Eddie Saenz 1946-51 643 59 Andy Farkas 1938-44 *630 *52	PUNT RETURN YARDS PLAYER								





TOP TENS - SEASON

			SCORIN	VG						PAS	SING	YAR	DS		
	DI AVIED	TITL A D			D.4 FF	DOM:	. DII		DI ATTER					mp.	*> ***
	PLAYER							١.	PLAYER						
1	Mark Moseley							1	Jay Schroeder						
2	Chip Lohmiller	1991	149	0	56	31	0	2	Brad Johnson						
3	John Riggins							3	Mark Rypien						
4	Chip Lohmiller	1990	131	0	41	30	0	4	Sonny Jurgensen						
5	Chip Lohmiller	1989	128	0	41	29	0	5	Joe Theismann						
6	Terry Allen							6	Jason Campbell						
7t	Chip Lohmiller							7	Joe Theismann						
7t	Mark Moseley							8	Mark Rypien						
9t	Graham Gano							9	Gus Frerotte						
9t	Scott Blanton (R)	1996	118	0	40	26	0	10	Trent Green	1998	3,441	509	278	23	11
	Т	OTAI	TOUC	HDOV	WNS					PASSI	NG A	ΓΤΕΝ	MPTS		
	PLAYER						TD		PLAYER						ATT
1	John Riggins							1	Jay Schroeder						
2	Terry Allen							2	Brad Johnson		1999)			519
3	George Rogers							3	Trent Green						
4	Stephen Davis		1999				. 17	4	Sonny Jurgensen						
5	Charley Taylor							5	Jason Campbell						
6t	Larry Brown							6	Jason Campbell						
_	John Riggins							7	Joe Theismann						
6t	John Riggins							8	Mark Rypien						
8t	Alfred Morris								Joe Theismann	•••••	1992		•••••		4/9
8t								9	Joe Theismann	•••••	1984	t \	•••••		4//
10t	Six players tied						. 12	10	Mark Rypien						4/0
		RU	SHING Y	YARD	S]	PASS (COMP	LETI	ONS		
	PLAYER	YEAR	YDS	ATT.	AVC	6LG	TD		PLAYER		YEAF	RS		•••••	COMP.
1	Alfred Morris							1	Jason Campbell						
2	Clinton Portis							2	Brad Johnson		1999)			316
3	Clinton Portis							3	Jason Campbell						
4	Stephen Davis							4	Joe Theismann						
5	Stephen Davis							5	Sonny Jurgensen						
6	Terry Allen							6	Joe Theismann						
7	John Riggins							7	Mark Rypien						
	Stephen Davis	2000	1,34/	3/3.	3.0	44	24	/ 0	Trent Green						
8								8							
9	Clinton Portis Terry Allen	2004	1,315	343 .	3.8	641	5	9t	Jay Schroeder Joe Theismann						
10	•					28	10	9t							2/6
			IING AT										OWNS		
	PLAYER								PLAYER						
1	John Riggins		1983				375	1	Sonny Jurgensen						
2	Stephen Davis		2001				356	2	Joe Theismann		1983	3			29
3	Clinton Portis		2005				352	3t	Sonny Jurgensen		1966				28
4	Terry Allen		1996				347	3t	Mark Rypien		1991				28
5	Clinton Portis		2004				343	5	Sammy Baugh		1947	⁷			25
6	Clinton Portis		2008				342	6t	Brad Johnson						
7	Terry Allen		1995				338	6t	Sonny Jurgensen						
8	Alfred Morris (R)							6t	Joe Theismann						
9	Stephen Davis							9t	Sammy Baugh						
10	John Riggins							9t	Mark Brunell						
10							327	9t	Trent Green						
	RU	ISHIN	IG TOU	CHDC	JWN	S		9t	Sonny Jurgensen						
	PLAYER		VEAR				TD	9t	Billy Kilmer						
1	John Riggins							'	Dilly Killiner	•••••	17/ 2	,	•••••	•••••	23
1															
2	Terry Allen														
3	George Rogers														
4	Stephen Davis														
5	John Riggins														
6t	John Riggins														
6t	Alfred Moris														
8t	Stephen Davis														
8t	Clinton Portis														
8t	Clinton Portis		2007				. 11								

TOP TENS - SEASON

					~		
		PASSER RATING			S	ACKS (SINCE 198	32)
		YEAR				YEAR	
1		1945		1		1986	
2		2012		2		1985	
3		1991		3		1985	
4 5		1983 1947		4t 4t		1994	
6		1947		6		2000	
7	Ine Theirmann	1970	91.3	7t		1983	
8		1999		7t		1991	
9		1989		9t		2009	
10	Sonny Jurgensen	1967	87.3	9t		2009	
	, , ,	ECEIVING YARDS		9t	LaVar Arrington	2002	11.0
				9t	Dexter Manley	1983	11.0
		YEAR		9t	Rich Owens	1996	11.0
1		20051963				INTERCEPTION	S
2		1963			DI AVED	YEAR	
4		1962		₁		1948	
5	Art Monk	1984	1.372	2		1964	
6		2013		3		1943	
7		1991		4		1953	
8		1986		5t		1954	
9	Gary Clark	1989	1,229	5t	Mark Murphy	1983	9
10	Art Monk	1985	1,226	5t		1979	
		RECEPTIONS		5t		1987	
				9t		1971	
		YEAR		9t		1956	
1		2013		9t		1967	
2		1984		9t		1976	
3		2010		9t		1968	
4 5		2004			FIEL	D GOAL PERCEN	NTAGE
6		1989			DI AVER	YEAR	PCT (min 1 FGA/G
7		2005		1		1982	
8		2008		2		2012	
9		2003		3	Shaun Suisham	2009	85.7 (18-21)
10	Larry Centers	2000	81	4	Shaun Suisham	2007	82.9 (29-35)
	DECEL	VING TOUCHDO	WNIC	5		2013	
				6		1996	
		YEAR		7	•	2001	
1t		1988		8		1984	
lt		1967		9		1951	
lt		1966		10t		2003	
1t 5		1952		101	•	1979	
5 6t	•	1962 1991			F	IELD GOALS MA	DE
6t		1964			PLAYER	YEAR	FG
8t		1989		1		1983	
8t		1966		2t		2011	
8t		2005		2t		1991	
8t	Pat Richter	1968	9	4t		1990	
8t		1969		4t	Chip Lohmiller	1992	30
8t		1970		6t		1971	
8t		1967		6t		1989	
8t		1949		6t		2007	
8t		1950		9		1995	
8t	Michael Westbrook	1999	9	10t		1996	
				10t 10t		2001	
				101	onaun ouisnalli		

TOP TENS - SEASON

	DI		O.E.
	PU	INTING AVERA	GE
	PLAYER	YEAR	AVG.
	Sammy Baugh	1940	51.4
2		1941	
3		1942	
Į.		1943	
,		1959	
		1958	
t		1997	
t		1996	
t		1946	
0		1994	
U			
	NET	PUNTING AVER	RAGE
	PLAYER	YEAR	AVG.
t		1997	
t		1996	
t		2011	
t		1998	
·		1995	
		1993	
	00 1	2012	
		2012	
_			
t		20062005	
t			
	P	UNTING YARD	S
	PLAYER	YEAR	YDS.
	Tom Tupa	2004	4,544
	Matt Turk	1998	4,103
	Mike Bragg	1978	4,056
		1997	
		1964	
	Bryan Barker	2001	3,747
		1994	
		2013	
		1976	
0		1977	
~	21110 21466		
		PUNTS	
		YEAR	
t		1978	
_		2004	
ι		1000	0.2
	Matt Turk	1998	95
		1998	
t	Mike Bragg		91
t t	Mike Bragg Pat Richter	1977	91 91
t t t	Mike Bragg Pat Richter Bryan Barker	1977	91 91 90

_			_			
	KICKO	OFF RE	TURN	AVER	AGE	
	PLAYER	YEAR	AVG	ATT	YDS	LG TD
1	Mike Nelms					
2	Dick James	1961	29.4	21	617	480
3	Larry Jones (R)	1974	29.2	23	672	102t1
4	Herb Mul-Key	1973	28.1	36	1,011	97t1
5	Joe Scudero					
6	Dick James					
7	Dick James					
8	Eddie Saenz					
9	Speedy Duncan					
10	Dale Atkeson (R)	1954	26.0	24	623	99t1
	KICK	COFF R	ETURN	N YAF	RDS	
	PLAYER		YEAR			YARDS
1	Rock Cartwright					
2	Brian Mitchell					
3	Brian Mitchell		1995			1,408
4	Rock Cartwright		2007			1,339
5	Brian Mitchell		1998			1,337
6	Rock Cartwright		2008			1,307
7	Brian Mitchell					
8	Brandon Banks					
9			2010			
10	Michael Bates		2001		•••••	1,150
	PUN	T RET	URN A	VERA	GE	
	PLAYER	YEAR	ATT	YDS	AVG	LG TD
1	Johnny Williams (R)					
2	Brian Mitchell	1994	32	452	14.1	78t2
3	Eddie Brown	1976	48	646	13.5	71t1
4	Brian Mitchell	1991	45	600	13.3	69t2
5	Eddie Saenz	1947	24	308	12.8	0
6	Brian Mitchell	400=				FO4 1
	Brian Mitchell	1995	25	315	12.6	591 1
7	Eric Metcalf	2001	33	412	12.5	89t1
7 8	Eric MetcalfRickie Harris (R)	2001 1965	33	412 377	12.5 12.2	89t1 57t1
8	Eric Metcalf Rickie Harris (R) Steve Bagarus (R)	2001 1965 1945	33 31 21	412 377 251	12.5 12.2 12.0	89t1 57t1 280
8	Eric MetcalfRickie Harris (R)	2001 1965 1945	33 31 21	412 377 251	12.5 12.2 12.0	89t1 57t1 280
8	Eric Metcalf Rickie Harris (R) Steve Bagarus (R) Dan Sandifer (R)	2001 1965 1945 1948	33 31 21	412 377 251 236	12.5 12.2 12.0 11.8	89t1 57t1 280
8	Eric Metcalf Rickie Harris (R) Steve Bagarus (R) Dan Sandifer (R)	2001 1965 1945 NT RE	33 31 21 20	412 377 251 236 YARI	12.5 12.2 12.0 11.8	89t1 57t1 280 350
8	Eric Metcalf	2001 1965 1945 1948 NT RE	33 31 21 20 YEAR	412 377 251 236 YARI	12.5 12.2 12.0 11.8	89t1 57t1 280 350
8 9 10 1 2	Eric Metcalf	2001 1965 1945 1948 NT RE	33	412 377 251 236 YARI	12.5 12.2 12.0 11.8	89t1 57t1 280 350
8 9 10	Eric Metcalf	2001 1965 1945 1948 NT RE	33	412 377 251 236 YARI	12.5 12.2 12.0 11.8	89t1 57t1 280 350 YARDS 646 600 506
8 9 10 1 2 3 4	Eric Metcalf	2001 1965 1945 1948 NT RE	33	412 377 251 236 YARI	12.5 12.2 12.0 11.8 DS	89t1 57t1 280 350 YARDS 646 600 506
8 9 10 1 2 3	Eric Metcalf	2001 1965 1945 1948 NT RE	33312020	412377251236	12.5	89t157t1280350 YARDS646600506492487
8 9 10 1 2 3 4 5 6t	Eric Metcalf	2001 1965 1945 1948 NT RE	33312120	412377251236 YARI	12.5	89t157t1280350 YARDS646600506492487452
8 9 10 1 2 3 4 5 6t 6t	Eric Metcalf	2001 1965 1945 1948 NT RE	33312120	412377251236	12.5	89t157t1280350 YARDS646600506492487452
8 9 10 1 2 3 4 5 6t	Eric Metcalf	2001 1965 1945 1948 NT RE	3331	412377251236	12.5	89t157t1280350 YARDS646600506492487452